

2012-13 **VIRGINIA TECH**WOMEN'S BASKETBALL GAME NOTES

Primary: April Goode, Associate Director of Athletics Communications • O: 540-231-8823 • C: 540-392-1336 Email: a.goode@vt.edu • Twitter: @VT_WBBall • Facebook.com/hokiesports • www.hokiesports.com Secondary: Kelly Shuman, Athletics Communications Intern • O: 540-231-1494 • Email: kellys3@vt.edu

GAME INFORMATION

Date/Time: March 7, 2013/11 a.m.

Opponent: Miami

Site: Greensboro, N.C. (Greensboro Coliseum)

Radio: 100.7 FM WNMX

Talent: Andrew Allegretta, play-by-play

TV: RSN

Live Stats: TheACC.com Live Video: ESPN3 Series: Miami leads 10-6 Blacksburg: 4-4 Coral Gables: VT is 2-6

Neutral: 0-0 First Meeting:

Jan. 7, 2001 - VT won 64-51 - Blacksburg

Last Meeting:

March 3, 2013 - Miami won 64-46 - Blacksburg

Last Tech Win:

Jan. 24, 2010 - 73-69 - Coral Gables

SCHEDULE/RESULTS

					Time/
Date	VT	OPP	Opponent	TV	Result
N9			Old Dominion		L, 35-55
N14			Appalachian State		W, 71-68
N18			at Michigan State		L, 29-57
N25			George Washington		W, 50-31

ACC/Big Ten Challenge - Blacksburg, Va. N28 Wisconsin W, 47-38 D1 Longwood W, 73-58 D5 at Richmond L, 51-65 D12 11/10 Penn State L, 41-60 D16 Florida Gulf Coast L, 56-63 D22 Wake Forest * W, 73-52 D28 North Carolina A&T W, 58-39 D30 Hampton W, 55-45 J3 at Virginia * L, 48-52 J6 15/23 at North Carolina * L, 45-48 J10 Boston College * L, 46-53 J13 10/10 Maryland * L, 45-74 J16 4/4 at Duke * L, 26-58 J24 at NC State * L, 39-58 J27 21/22 at Florida State * L, 56-70 J31 Clemson * L, 37-47 F3 at Miami * L, 42-68 F8 at Georgia Tech * RSN W, 63-61 F10 Virginia * L, 47-50 F14 5/4 Duke * ACCDN L, 33-77 F17 at Clemson * L, 46-51 F22 16/17 North Carolina * RSN L, 50-72 F24 19/20 Florida State * W, 71-52 F28 at Wake Forest * W, 62-52 M3 Miami * L, 46-64	N25			George Washington	W, 50-31
D1 Longwood W, 73-58 D5 at Richmond L, 51-65 D12 11/10 Penn State L, 41-60 D16 Florida Gulf Coast L, 56-63 D22 Wake Forest * W, 73-52 D28 North Carolina A&T W, 58-39 D30 Hampton W, 55-45 J3 at Virginia * L, 48-52 J6 15/23 at North Carolina * L, 45-48 J10 Boston College * L, 46-53 J13 10/10 Maryland * L, 45-74 J16 4/4 at Duke * L, 26-58 J24 at NC State * L, 39-58 J27 21/22 at Florida State * L, 56-70 J31 Clemson * L, 37-47 F3 at Miami * L, 42-68 F8 at Georgia Tech * RSN W, 63-61 F10 Virginia * L, 47-50 F14 5/4 Duke * ACCDN L, 33-77 F17 at Clemson * L, 46-51 F22 16/17 North Carolina * RSN L, 50-72 F24 19/20 Florida State * W, 71-52 F28 at Wake Forest * W, 62-52		AC	C/Big Te	en Challenge - Blacksburg,	Va.
D5 at Richmond L, 51-65 D12 11/10 Penn State L, 41-60 D16 Florida Gulf Coast L, 56-63 D22 Wake Forest * W, 73-52 D28 Wake Forest * W, 58-39 D30 Hampton W, 55-45 J3 at Virginia * L, 48-52 J6 15/23 at North Carolina * L, 45-48 J10 Boston College * L, 46-53 J13 10/10 Maryland * L, 26-58 J24 at NC State * L, 26-58 J27 21/22 at Florida State * L, 56-70 J31 clemson * L, 37-47 F3 at Miami * L, 42-68 F8 at Georgia Tech * RSN<	N28			Wisconsin	W, 47-38
D5 at Richmond L, 51-65 D12 11/10 Penn State L, 41-60 D16 Florida Gulf Coast L, 56-63 D22 Wake Forest * W, 73-52 D28 Wake Forest * W, 58-39 D30 Hampton W, 55-45 J3 at Virginia * L, 48-52 J6 15/23 at North Carolina * L, 45-48 J10 Boston College * L, 46-53 J13 10/10 Maryland * L, 26-58 J24 at NC State * L, 26-58 J27 21/22 at Florida State * L, 56-70 J31 clemson * L, 37-47 F3 at Miami * L, 42-68 F8 at Georgia Tech * RSN<					
D12 11/10 Penn State L, 41-60 D16 Florida Gulf Coast L, 56-63 D22 Wake Forest * W, 73-52 D28 Worth Carolina A&T W, 58-39 D30 Hampton W, 55-45 J3 at Virginia * L, 48-52 J6 15/23 at North Carolina * L, 45-48 J10 Boston College * L, 46-53 J13 10/10 Maryland * L, 45-74 J16 4/4 at Duke * L, 26-58 J24 at NC State * L, 39-58 J27 21/22 at Florida State * L, 56-70 J31 Clemson * L, 37-47 F3 at Georgia Tech * RSN W, 63-61 F10 Virginia *				•	W, 73-58
D16 Florida Gulf Coast L, 56-63 D22 Wake Forest * W, 73-52 D28 North Carolina A&T W, 58-39 D30 Hampton W, 55-45 J3 at Virginia * L, 48-52 J6 15/23 at North Carolina * L, 45-48 J10 Boston College * L, 46-53 J13 10/10 Maryland * L, 45-74 J16 4/4 at Duke * L, 26-58 J24 at NC State * L, 39-58 J27 21/22 at Florida State * L, 56-70 J31 clemson * L, 42-68 F8 at Miami * L, 47-50 F10 virginia * L, 47-50 F14 5/4 Duke * ACCDN	D5				
D22 Wake Forest * W, 73-52 D28 North Carolina A&T W, 58-39 D30 Hampton W, 55-45 J3 at Virginia * L, 48-52 J6 15/23 at North Carolina * L, 45-48 J10 Boston College * L, 46-53 J13 10/10 Maryland * L, 45-74 J16 4/4 at Duke * L, 26-58 J24 at NC State * L, 39-58 J27 21/22 at Florida State * L, 56-70 J31 Clemson * L, 37-47 F3 at Miami * L, 42-68 F8 at Georgia Tech * RSN W, 63-61 F10 Virginia * L, 47-50 F14 5/4 Duke *	D12		11/10		,
D28 North Carolina A&T W, 58-39 D30 Hampton W, 55-45 J3 at Virginia * L, 48-52 J6 15/23 at North Carolina * L, 45-48 J10 Boston College * L, 46-53 J13 10/10 Maryland * L, 45-74 J16 4/4 at Duke * L, 26-58 J24 at NC State * L, 39-58 J27 21/22 at Florida State * L, 56-70 J31 Clemson * L, 37-47 F3 at Miami * L, 42-68 F8 at Georgia Tech * RSN W, 63-61 F10 Virginia * L, 47-50 F14 5/4 Duke * ACCDN L, 33-77 F17 at Clemson * L, 46-51 F22 16/17 North Carolin	D16			Florida Gulf Coast	L, 56-63
D30 Hampton W, 55-45 J3 at Virginia * L, 48-52 J6 15/23 at North Carolina * L, 45-48 J10 Boston College * L, 46-53 J13 10/10 Maryland * L, 45-74 J16 4/4 at Duke * L, 26-58 J24 at NC State * L, 39-58 J27 21/22 at Florida State * L, 56-70 J31 Clemson * L, 42-68 F8 at Miami * L, 42-68 F8 at Georgia Tech * RSN W, 63-61 F10 Virginia * ACCDN L, 33-77 F17 at Clemson * L, 46-51 F22 16/17 North Carolina * RSN L, 50-72 F24 19/20 Florida State * W, 71-52 F28 <	D22			Wake Forest *	,
J3 at Virginia * L, 48-52 J6 15/23 at North Carolina * L, 45-48 J10 Boston College * L, 46-53 J13 10/10 Maryland * L, 45-74 J16 4/4 at Duke * L, 26-58 J24 at NC State * L, 39-58 J27 21/22 at Florida State * L, 56-70 J31 Clemson * L, 37-47 F3 at Miami * L, 42-68 F8 at Georgia Tech * RSN W, 63-61 F10 Virginia * L, 47-50 F14 5/4 Duke * ACCDN L, 33-77 F17 at Clemson * L, 46-51 F22 16/17 North Carolina * RSN L, 50-72 F24 19/20 Florida State * W, 71-52 F28 <	D28			North Carolina A&T	W, 58-39
J6 15/23 at North Carolina * L, 45-48 J10 Boston College * L, 46-53 J13 10/10 Maryland * L, 45-74 J16 4/4 at Duke * L, 26-58 J24 at NC State * L, 39-58 J27 21/22 at Florida State * L, 56-70 J31 Clemson * L, 37-47 F3 at Miami * L, 42-68 F8 at Georgia Tech * RSN W, 63-61 F10 Virginia * L, 47-50 F14 5/4 Duke * ACCDN L, 33-77 F17 at Clemson * L, 46-51 F22 16/17 North Carolina * RSN L, 50-72 F24 19/20 Florida State * W, 71-52 F28 at Wake Forest * W, 62-52	D30			Hampton	W, 55-45
J10 Boston College * L, 46-53 J13 10/10 Maryland * L, 45-74 J16 4/4 at Duke * L, 26-58 J24 at NC State * L, 39-58 J27 21/22 at Florida State * L, 56-70 J31 Clemson * L, 37-47 F3 at Miami * L, 42-68 F8 at Georgia Tech * RSN W, 63-61 F10 Virginia * L, 47-50 F14 5/4 Duke * ACCDN L, 33-77 F17 at Clemson * L, 46-51 F22 16/17 North Carolina * RSN L, 50-72 F24 19/20 Florida State * W, 71-52 F28 at Wake Forest * W, 62-52	13			at Virginia *	L, 48-52
J13 10/10 Maryland * L, 45-74 J16 4/4 at Duke * L, 26-58 J24 at NC State * L, 39-58 J27 21/22 at Florida State * L, 56-70 J31 Clemson * L, 37-47 F3 at Miami * L, 42-68 F8 at Georgia Tech * RSN W, 63-61 F10 Virginia * L, 47-50 F14 5/4 Duke * ACCDN L, 33-77 F17 at Clemson * L, 46-51 F22 16/17 North Carolina * RSN L, 50-72 F24 19/20 Florida State * W, 71-52 F28 at Wake Forest * W, 62-52	J6		15/23	at North Carolina *	L, 45-48
J16 4/4 at Duke * L, 26-58 J24 at NC State * L, 39-58 J27 21/22 at Florida State * L, 56-70 J31 Clemson * L, 37-47 F3 at Miami * L, 42-68 F8 at Georgia Tech * RSN W, 63-61 F10 Virginia * L, 47-50 F14 5/4 Duke * ACCDN L, 33-77 F17 at Clemson * L, 46-51 F22 16/17 North Carolina * RSN L, 50-72 F24 19/20 Florida State * W, 71-52 F28 at Wake Forest * W, 62-52	J10			Boston College *	L, 46-53
J24 at NC State * L, 39-58 J27 21/22 at Florida State * L, 56-70 J31 Clemson * L, 37-47 F3 at Miami * L, 42-68 F8 at Georgia Tech * RSN W, 63-61 F10 Virginia * L, 47-50 F14 5/4 Duke * ACCDN L, 33-77 F17 at Clemson * L, 46-51 F22 16/17 North Carolina * RSN L, 50-72 F24 19/20 Florida State * W, 71-52 F28 at Wake Forest * W, 62-52	J13		10/10	Maryland *	L, 45-74
J27 21/22 at Florida State * L, 56-70 J31 Clemson * L, 37-47 F3 at Miami * L, 42-68 F8 at Georgia Tech * RSN W, 63-61 F10 Virginia * L, 47-50 F14 5/4 Duke * ACCDN L, 33-77 F17 at Clemson * L, 46-51 F22 16/17 North Carolina * RSN L, 50-72 F24 19/20 Florida State * W, 71-52 F28 at Wake Forest * W, 62-52	J16		4/4	at Duke *	L, 26-58
J31 Clemson * L, 37-47 F3 at Miami * L, 42-68 F8 at Georgia Tech * RSN W, 63-61 F10 Virginia * L, 47-50 F14 5/4 Duke * ACCDN L, 33-77 F17 at Clemson * L, 46-51 F22 16/17 North Carolina * RSN L, 50-72 F24 19/20 Florida State * W, 71-52 F28 at Wake Forest * W, 62-52	J24			at NC State *	L, 39-58
F3 at Miami * L, 42-68 F8 at Georgia Tech * RSN W, 63-61 F10 Virginia * L, 47-50 F14 5/4 Duke * ACCDN L, 33-77 F17 at Clemson * L, 46-51 F22 16/17 North Carolina * RSN L, 50-72 F24 19/20 Florida State * W, 71-52 F28 at Wake Forest * W, 62-52	J27		21/22	at Florida State *	L, 56-70
F8 at Georgia Tech * RSN W, 63-61 F10 Virginia * L, 47-50 F14 5/4 Duke * ACCDN L, 33-77 F17 at Clemson * L, 46-51 F22 16/17 North Carolina * RSN L, 50-72 F24 19/20 Florida State * W, 71-52 F28 at Wake Forest * W, 62-52	J31			Clemson *	L, 37-47
F10 Virginia * L, 47-50 F14 5/4 Duke * ACCDN L, 33-77 F17 at Clemson * L, 46-51 F22 16/17 North Carolina * RSN L, 50-72 F24 19/20 Florida State * W, 71-52 F28 at Wake Forest * W, 62-52	F3			at Miami *	L, 42-68
F14 5/4 Duke * ACCDN L, 33-77 F17 at Clemson * L, 46-51 F22 16/17 North Carolina * RSN L, 50-72 F24 19/20 Florida State * W, 71-52 F28 at Wake Forest * W, 62-52	F8			at Georgia Tech * RSN	W, 63-61
F17 at Clemson * L, 46-51 F22 16/17 North Carolina * RSN L, 50-72 F24 19/20 Florida State * W, 71-52 F28 at Wake Forest * W, 62-52	F10			Virginia *	L, 47-50
F22 16/17 North Carolina * RSN L, 50-72 F24 19/20 Florida State * W, 71-52 F28 at Wake Forest * W, 62-52	F14		5/4	Duke * ACCDN	L, 33-77
F24 19/20 Florida State * W, 71-52 F28 at Wake Forest * W, 62-52	F17			at Clemson *	L, 46-51
F28 at Wake Forest * W, 62-52	F22		16/17	North Carolina * RSN	L, 50-72
, , , , , , , , , , , , , , , , , , , ,	F24		19/20	Florida State *	W, 71-52
M3 Miami * L, 46-64	F28			at Wake Forest *	W, 62-52
	M3			Miami *	L, 46-64

M3			Miami *		L, 46-64
	AC	C Tou	ırnament - Gree	ensboro, N.	C.
M7			Miami	RSN	11 a.m.
M8			Florida State		11 a.m.
M9			Semifinals		TBD
M10			Finals		TBD

Rankings: AP/USA Today-ESPN

Schedule subject to change

GAME 30 • MIAMI

BLACKSBURG, VA. (CASSELL COLISEUM)



VIRGINIA TECH Hokies (10-19, 4-14 ACC)

Atlantic Coast Conference

Head Coach: Dennis Wolff (Connecticut, 1978) - Second Season



MIAMI Hurricanes (20-9, 11-7 ACC)

Atlantic Coast Conference

Head Coach: Katie Meier (Duke, 1990) - Eighth Season

THE SERIES

- This marks the 17th meeting between the two teams.
- Miami holds the lead in the all-time series at 10-6. This is the first time that the two teams have met at a neutral site.
- The 'Canes claimed wins in both games this season, including four days ago in Blacksburg.
 Miami won 64-46 in the final regular season game for both teams.
- Alyssa Fenyn led the Hokies with 14 points. Uju Ugoka added 12 points and grabbed eight rebounds. Monet Tellier posted 10 points for Tech.
- Morgan Stroman led Miami with 18 points and 15 rebounds. Stefanie Yderstrom added 13 points while Suriya McGuire posted 12. Shawnice Wilson tallied 11 points and grabbed eight rebounds.

THE HOKIES

- Monet Tellier has been solid for the Hokies all season, averaging 13.3 points, 5.6 rebounds and 3.2 assists per game. Uju Ugoka is adding 12.6 points and pulling down a team-best 8.7 rebounds in 16 games played for the Hokies. Alyssa Fenyn is adding 6.9 ppg and handing out 2.7 apg.
- This marks the second consecutive year that the Hokies have faced the same opponent in the opening round of the tournament that they also faced in the final regular season game. Last year, Tech closed out the season against Wake Forest and faced the Deacs in the opening round of the ACC Tournament.

THE HURRICANES

FOR MIDCINIA TECH

- Morgan Stroman leads the team on the season with 13.0 points and 8.6 rebounds per game.
 In addition, Stroman has tallied a team-best 53 steals this season.
- Stefanie Yderstrom is adding 12.3 ppg and handing out a team-best 2.4 assists per game.
 Shawnice Wilson is totaling 9.3 points and 8.0 rebounds per game while Suriya McGuire is posting 7.2 ppg.

UP NEXT: With a win, the Hokies would advance to face #4 seeded Florida State on Friday, March 8 at 11 a.m.

POSSIBLE STARTERS (based on previous game)

FOR	VIRGINIA TECH								
No.	Name	Pos.	Ht.	Yr.	ppg	rpg	misc.	fg%	ft%
3	Aerial Wilson	G	5-5	Sr.	2.4	1.7	1.9 apg	.254	.357
10	Lauren Evans	G	6-0	Fr.	4.8	2.1	1.2 spg	.373	.708
13	Alyssa Fenyn	G	6-0	Sr.	6.9	3.8	2.7 apg	.370	.719
22	Porschia Hadley	F/C	6-3	r-Jr.	2.9	3.0	0.6 bpg	.339	.500
31	Monet Tellier	G	5-11	Jr.	13.3	5.6	3.2 apg	.382	.723
OFF	THE BENCH								
No.	Name	Pos.	Ht.	Yr.	ppg	rpg	misc.	fg%	ft%
2	Kerry Sarver	G	5-5	Sr.	0.2	0.2		.000	1.000
4	Hannah Young	F	6-1	Fr.	1.3	2.7	1.0 apg	.191	.667
12	Rachel Nichols	G	5-10	Sr.	0.2	0.1		.000	1.000
14	Uju Ugoka	F	6-1	Jr.	12.6	8.7	0.5 spg	.384	.600
20	Nia Evans	F	6-0	Jr.	3.6	3.2	0.5 spg	.381	.556
21	Alex Kiss-Rusk	F	6-4	Fr.	1.9	1.6	0.6 bpg	.351	.286
23	Larryqua Hall	G	5-10	So.	2.2	0.8	0.6 spg	.769	.571
24	Taijah Campbell	F	6-3	Fr.	4.7	4.5	1.4 bpg	.422	.375
32	Alexis Lloyd	G	5-9	Fr.	3.0	1.4	0.8 apg	.279	.400
33	Kelsey Conyers	G	5-9	So.	0.4	0.1		.250	.250

All times Eastern
* ACC Games

COMPARING THE TEAMS - OVERALL

Virginia Tech										
10-19	Record	20-9								
	Points Per Game	66.4 (8)								
56.5 (3) _	Points Allowed per Game	59.2 (5)								
-6.8 (11) _	Scoring Margin	+7.1 (5)								
.632 (10)	Free Throw Percentage	.701 (6)								
.357 (12)	Field Goal %	.394 (9)								
.378 (5) _	Field Goal % Defense	.363 (4)								
2.9 (11)	_3-Point FG Made per Game _	_ 4.4 (6)								
.272 (11)_	3-Point Field Goal %	.290 (8)								
.338 (11)_	3-Point Field Goal % Def	.279 (1)								
35.6	Rebounds Per Game	43.2								
35.9	Rebounds Against Avg	39.2								
-0.3 (9)	Rebound Margin	+4.0 (4)								
3.5 (8)	Blocks Per Game	_ 4.3 (4)								
11.8 (11)_	Assists Per Game	13.3 (8)								
6.5 (12) _	Steals Per Game	_ 9.6 (5)								
17.1	Turnovers Per Game	18.5								
15.6	_Turnovers Forced per Game _	19.4								
-1.59 (11)	Turnover Margin	+0.9 (5)								
0.7	A/TO Ratio	0.7								

COMPARING THE TEAMS - ACC

Virginia Tech M										
4-14	Record	11-7								
	Points Per Game									
58.8 (3) _	Points Allowed per Game	63.0 (6)								
-10.2 (11)	Scoring Margin	+2.3 (5)								
	Free Throw Percentage	.715 (4)								
.348 (12)	Field Goal %	.393 (8)								
.387 (4) _	Field Goal % Defense	.398 (6)								
3.0 (11)	_3-Point FG Made per Game _	_ 4.2 (7)								
.281 (11)_	3-Point Field Goal %	.298 (9)								
.330 (7) _	3-Point Field Goal % Def	.291 (4)								
35.3	Rebounds Per Game	41.2								
	Rebounds Against Avg	38.8								
-2.3 (8)	Rebound Margin	+2.4 (3)								
3.2 (7)	Blocks Per Game	_ 3.4 (6)								
11.3 (11)_	Assists Per Game	13.2 (8)								
6.7 (11)	Steals Per Game	_ 7.6 (9)								
17.5	Turnovers Per Game	17.4								
15.1	_Turnovers Forced per Game _	17.1								
-2.39 (11)	Turnover Margin	-0.33 (5)								
0.6	A/TO Ratio	0.8								

ALL-TIME SERIES RECORD

	Miami	
	Miami leads series 9-6	
	H: 4-4 A: 2-6 N: 0-0	
1/7/01	W, 64-51	Н
2/5/02	W, 72-60	Н
2/20/02	L, 53-55	Α
1/28/03	L, 66-67 OT	Α
2/14/04	L, 56-65	Н
2/6/05	L, 67-78	Α
2/27/05	W, 90-45	Н
1/29/06	L, 62-77	Α
1/25/07	W, 78-71	Н
2/11/08	W, 81-73 OT	Α
2/12/09	L, 56-59	Н
1/24/10	W, 73-69	Α
1/9/11	L, 56-69	Н
1/23/12	L, 48-79	Α
2/3/13	L, 42-68	Α
3/3/13	L, 46-64	Н

PREVIOUSLY...

In Blacksburg, 2012-13

Official Basketball Box Score -- Game Totals -- Final Statistics
Miami vs Virginia Tech
03/03/13 2:00 PM at Cassell Coliseum, Blacksburg, Va.

Miami 64 • 20-9, 11-7

			Total	3-Ptr		Re	bour	nds .							
**	Player		FG-FGA	FG-FGA	FT-FTA	Off	Def	Tot	PF	TP	A	TO	Blk	StI	Min
32	Morgan Stroman	f	5-9	0-0	8-10	3	12	15	2	18	3	2	1	1	28
40	Shawnice Wilson	С	4-8	0-0	3-4	4	4	8	4	11	0	3	0	0	26
03	Stefanie Yderstrom	g	4-13	3-6	2-2	1	0	1	1	13	1	1	0	0	35
12	Krystal Saunders	q	1-6	1-3	0-0	3	4	7	1	3	2	1	0	0	30
33	Suriya McGuire	g	4-11	0-2	4-5	2	2	4	3	12	2	1	1	2	26
10	Michelle Woods		1-5	0-1	1-1	1	0	1	3	3	4	2	0	0	19
20	Keyona Hayes		0-2	0-0	2-2	0	3	3	2	2	0	3	0	0	14
50	Maria Brown		0-2	0-0	2-2	0	5	5	4	2	0	1	0	0	22
	Team					2	2	4							
	Totals		19-56	4-12	22-26	16	32	48	20	64	12	14	2	3	200
3FG	% 1st Half: 0-3 0.0%	2nc	half: 4	-31 45.2 -9 44.4 -14 92.9	1% Gan	ne: :	4-12	33	.9% .3% .6%						Deadball ebound: 3,1

Vir	ginia Tech 46 •	10-19, 4	-14											
			Total	3-Ptr			ounds							
22	Player		FG-FGA	FG-FGA	FT-FTA	Off	Def To	PF	TP	Α	TO	Blk	Stl	Min
22	Porschia Hadley	f	0-1	0-0	0-0	1		2	0	1	0	2	0	16
02	Kerry Sarver	g	0-1	0-1	0-0	0		1	0	0	0	0	0	4
03	Aerial Wilson	g	0-5	0-2	1-4	0	3 :	3 2	1	2	1	0	2	29
12	Rachel Nichols	g	0-0	0-0	0-0	0		0	0	0	0	0	0	3
13	Alyssa Fenyn	g	5-12	2-3	2-2	0		2 2	14	0	3	0	1	30
04	Hannah Young		0-0	0-0	0-0	0		0	0	0	0	0	0	1
10	Lauren Evans		0-1	0-0	0-0	1		3 2	0	0	0	1	1	15
14	Uju Ugoka		2-13	0-0	8-11	6	2 1		12	0	2	0	0	30
20	Nia Evans		2-5	0-0	1-2	2	0 :	5	5	1	2	1	1	13
21	Alex Kiss-Rusk		1-1	0-0	0-0	0	0 (2	0	0	0	0	2
24	Taijah Campbell		0-1	0-0	0-0	0		0	0	0	0	0	0	4
31	Monet Tellier		3-11	1-1	3-4	0	3 :	3	10	3	2	0	0	29
32	Alexis Lloyd		1-4	0-3	0-0	1	1 2	2 2	2	2	2	0	1	24
	Team					2	4 (
	Totals		14-55	3-10	15-23	13	21 34	19	46	9	12	4	6	200
FG % 1st Helf: 7-25 28.0% 2nd helf: 7-30 23.3% Game: 14-55 25.5% Deadbal 3FG % 1st Helf: 2-5 40.0% 2nd helf: 1-5 20.0% Game: 3-10 30.0% Rebound FT % 1st Helf: 7-10 70.0% 2nd helf: 8-13 61.5% Game: 15-23 65.2% 3,1														

Score by periods	1st	2nd	Total
Miami	19	45	64
Virginia Tech	23	23	46

Last FG - UM 2nd-00:12, VT 2nd-01:02. Largest lead - UM by 18 2nd-00:12, VT by 6 1st-00:33.

In Coral Gables, 2012-13

Official Basketball Box Score -- Game Totals -- Final Statistics Virginia Tech vs Miami 02/03/13 2:05 p.m. at BankUnited Center - Coral Gables, Fla.

Virginia Tech 42 • 7-13, 1-8 ACC

			Total	3-Ptr		Re	bour	ıds .							
22	Player		FG-FGA	FG-FGA	FT-FTA	Off	Def	Tot	PF	TP	A	TO	Blk	Stl	Min
04	Hannah Young	*	0-4	0-2	0-0	1	1	2	2	0	3	3	0	0	27
10	Lauren Evans	*	5-10	0-2	2-2	1	1	2	2	12	1	1	1	2	33
13	Alyssa Fenyn	*	2-6	0-1	0-0	0	2	2	0	4	0	0	1	0	25
21	Alex Kiss-Rusk	*	3-4	0-0	0-0	0	3	3	3	6	0	3	1	1	17
31	Monet Tellier	*	0-2	0-0	2-4	2	6	8	4	2	2	4	0	3	30
03	Aerial Wilson		1-3	0-1	0-0	0	1	1	1	2	0	2	0	0	16
14	Uju Ugoka		3-9	0-1	6-8	3	10	13	1	12	2	4	0	0	30
22	Porschia Hadley		1-8	0-0	0-0	1	4	5	1	2	1	1	0	0	13
32	Alexis Lloyd		1-5	0-0	0-1	0	0	0	1	2	1	1	0	0	9
	Team					3	0	3				1			
	Totals		16-51	0-7	10-15	11	28	39	15	42	10	20	3	6	200
3FG	6 % 1st Half: 10-22 6 % 1st Half: 0-3 7 % 1st Half: 3-4	0.0% 2ni	d half: 0	-29 20.7)-4 0.0 -11 63.6	1% Gan	ne: : ne:	0-7	0	.4% .0% .7%						Deadball ebounds 3

mi 68 • 14-7, 5-5 ACC

			Total	3-Ptr			oun								
22	Player		FG-FGA	FG-FGA	FT-FTA	Off	Def	Tot	PF	TP	Α	TO	Blk	Stl	Min
03	Stefanie Yderstrom	*	4-8	1-3	2-2	1	0	1	2	11	0	0	0	3	29
12	Krystal Saunders	*	1-9	0-5	0-0	2	3	5	1	2	2	1	0	2	23
32	Morgan Stroman	*	1-7	0-0	2-3	1	3	4	2	4	1	0	0	0	16
33	Suriya McGuire	*	5-10	0-1	0-0	0	3	3	2	10	4	2	0	1	24
40	Shawnice Wilson	*	4-5	0-0	1-2	6	3	9	2	9	0	2	0	0	26
01	Caprice Dennis		1-4	1-3	0-0	0	0	0	0	3	1	0	0	1	13
10	Michelle Woods		5-11	3-8	2-4	2	3	5	2	15	6	1	0	2	23
20	Keyona Hayes		2-9	0-1	4-4	7	4	11	3	8	0	2	0	1	18
25	Jessica Capers		0-1	0-0	0-0	0	2	2	0	0	0	0	0	0	9
31	Macy Keen		0-3	0-0	0-0	0	0	0	1	0	0	0	2	0	6
50	Maria Brown		2-4	0-0	2-2	1	4	5	1	6	0	1	0	0	13
	Team					1	1	2				1			
	Totals		25-71	5-21	13-17	21	26	47	16	68	14	10	2	10	200
3FG	FG % 1st Half: 14-37 37.8% 2nd half: 11-34 32.4% Game: 25-71 35.2% Deadball 3f-5 % 1st Half: 4-16 25.0% 2nd half: 1-5 20.0% Game: 25-71 35.2% Rebounds FT % 1st Half: 7-10 70.0% 2nd half: 6-7 85.7% Game: 13-17 76.5% 1														

Officials: Denise Brooks, Wesley Dean, Lauren Holtkamp Technical fouls: Virginia Tech-None. Miami-None.

Score by periods	1st	2nd	Total
Virginia Tech	23	19	42
Miami	39	29	68

Last FG - VT 2nd-00:23, UM 2nd-01:34. Largest lead - VT by 4 1st-16:13, UM by 28 2nd-13:03.

In Off 2nd Fast Paint T/O Chance Break Bench 22 7 9 4 18 22 17 13 10 32

In Off 2nd Fast
Paint T/O Chance Break Bench
24 10 16 5 7
20 6 17 3 31

NOTEWORTHY

YOU LOOK FAMILIAR

For the second straight year, the Hokies will face their final regular season opponent in the opening round of the tournament. Tech played Miami just four days ago in Blacksburg. Last season the Hokies played Wake Forest to end the regular season and went on to face the Demon Deacons in the opening round.

RECORD SETTING

Junior Monet Tellier added a couple more honors on Sunday, March 3 against Miami. She became Tech's all-time leading scorer in ACC games with 549 points and set the Hokies' single-season ACC scoring record at 254.

On Thursday, Feb. 28 Virginia Tech defeated Wake Forest for the Hokies' fourth ACC win of the season. It marks the most ACC wins for Tech since winning four in the 2009-10 season.

MILESTONE MOMENT

On Sunday, Feb. 24 against Florida State, junior Monet Tellier became the 23rd player in Virginia Tech program history to reach the 1,000 point milestone. She reached the achievement at the 12:32 mark during the first half with a jumper that capped off a seven point run by the guard. Tellier is just the eighth player to reach the milestone during their junior season. The moment was highlighted by one of Tellier's best games of the season in which she finished with 24 points, five rebounds, six assists and a steal as the Hokies upset #19/20 FSU, 71-52.

FENYN GAME

Senior Alyssa Fenyn had a solid game against Clemson on Feb. 17. She recorded eight points, pulled down a season-best nine rebounds, handed out five assists and picked up a seasonhigh four steals.

HOT HANDS

Virginia Tech connected on 53.2 percent from the field, including a 70 percent (7-of-10) clip from outside the arc.

STREAK SNAPPED

The Hokies snapped a nine game losing streak when they beat Georgia Tech on Feb. 8 in Atlanta. Monet Tellier knocked down 24 points, grabbed five rebounds, handed out four assists and picked up two steals. Aerial Wilson tallied 11 points and Alyssa Fenyn had 10 points along with five assists. Porschia Hadley grabbed six rebounds.

ROAD TESTED

Beginning Jan. 3 with the game at Virginia through Feb. 8 (at Georgia Tech), the Hokies will have played seven of their 10 games in that span on the road.

SOLID DEFENSE

The Hokies held #4 Duke to 22 points below its season average on Jan. 16, allowing the Blue Devils just 56 points. Tech also held them below their shooting percentage for the season. Duke shot just 35.4 percent from the field, but is averaging 44.7 percent on the season.

NOTEWORTHY

SEEING DOUBLE

In her second game for the Hokies, **Uju Ugoka** recorded her first career double-double with 10 points and 12 rebounds against North Carolina A&T on Dec. 28.

FIRST IMPRESSIONS

Junior transfer **Uju Ugoka** made quite the first impression in her debut game. The Lagos, Nigeria native dropped in 28 points, pulled down eight rebounds and picked up a pair of steals against Wake Forest on Dec. 22. Ugoka's 28 points marked a Cassell Coliseum record for most points against an ACC opponent. It was also the most points scored by a Hokie in their debut game.

STRONG START

The Hokies got off to a strong start in ACC competition, defeating Wake Forest, 73-52 at home on Dec. 22. It marked the first ACC home win for Tech since defeating Clemson, 70-69 on Feb. 25, 2010.

TWO MORE SUIT UP

Uju Ugoka and **Hannah Young** took to the court for the first time as Hokies on Dec. 22, 2012 against Wake Forest. Ugoka sat out the first nine games of the season while Young is just joining the Hokies for the second semester.

DOUBLE-DOUBLE TIME

Freshman Lauren Evans recorded her first career double-double with 10 points and 10 assists against Longwood on Dec. 1.

CHALLENGE ACCEPTED

Virginia Tech defeated Wisconsin, 47-38 to secure a win in the 2012 ACC/Big Ten Challenge. **Monet Tellier** knocked down 17 points as the Hokies downed the Badgers. The win marked the first for Tech in the Challenge since defeating Minnesota in 2007.

NO POINTS FOR YOU

The Hokies held George Washington to just 31 points on Nov. 25 as Tech picked up a 50-31 win over the Colonials. The 31 point mark tied the team record for fewest points allowed. The original mark was set during the 2009-10 season against Presbyterian.

FROM OUTSIDE

Virginia Tech and Appalachian State combined to tie a Cassell Coliseum record on November 14 in three pointers made. The Hokies knocked down nine while the Mountaineers tallied eight. The record of 17 has been set two other times, in 2002 vs. UT-Martin and in 1993 vs. Southern Miss.

STARRING THE FRESHMEN

Lauren Evans and Alexis Lloyd were tabbed four-star recruits by ESPN HoopGurlz while Alex Kiss-Rusk and Taijah Campbell were recognized as three-star recruits.

ON THE NATIONAL STAGE

Alexis Lloyd played for Whitney Young High School in Chicago, Ill. Whitney Young finished the 2011-12 season as the No. 3 high school team in the country and claimed the Illinois 4A state title.

JUCO HONORS

Uju Ugoka was a standout JUCO athlete and was a top-3 finalist last season for the National JUCO Player of the Year honor.

ACC HONORS

Player of the Week

Dec. 24, 2010 Uju Ugoka

THE LAST TIME...

Team

Five players scored in double figures vs. Willam & Mary, 12/18/10

Six or more players scored in double figures vs. Wofford, 11/14/10

The team scored 100+ points 103 vs. High Point, 11/11/07

The team made 10+ 3-point field goals 10 vs. Radford, 12/11/96

The team shot 55-59.9 percent from the field .581 at Miami, 2/11/08

The team shot 60 percent or better from the field .652 vs. Wake Forest, 2/22/09

The team scored 50+ in the first half 53 vs. High Point, 11/11/07

The team scored 50+ in the second half 55 vs. Vanderbilt, 12/30/10

The team scored 60+ in the second half 63 vs. Western Carolina, 12/1/93

The team won by 30-39 points vs. UMBC (30, 74-44), 1/3/10

The team won by 40-49 points vs. Alcorn State (43, 87-44), 12/29/10

The team won by 50-59 points vs. UMBC (53, 89-36), 12/29/97

The team won by 60+ points vs. Southern Miss (65, 105-40), 12/28/04

A player scored 30+

Monet Tellier, 31 at Maryland, 1/26/12

A player scored 35+

Brittany Cook, 36 at Miami, 2/11/08

Two players scored 20+

Monet Tellier, 24 / Uju Ugoka 21 vs. Florida State, 2/24/13

Three players scored 20+

leva Kublina & Dawn Chriss, 21; Erin Gibson, 20 vs. Old Dominion, 12/3/03

Two players scored 25+

Christi Osborne, 27

Jenny Root, 25 vs. Oklahoma State, 12/20/94

A player had consecutive 20+ point games

Monet Tellier – 31 vs. William & Mary, 11/21/11 23 at St. Mary's, 11/26/11

A player had 20+ points, 10+ rebounds Brittany Cook – 26 points, 14 rebounds vs. Maryland, 2/4/08

A player had 30+ points, 15+ rebounds

Utahya Drye – 30 points, 16 rebounds vs. USC Upstate, 2/2/09

A Player scored 20+ points off the bench Uju Ugoka – 21 points vs. Florida State, 2/24/13

Two players had double-doubles Kerri Gardin – 10 points, 21 rebounds; Erin Gibson – 12 points, 11 rebounds

vs. Virginia, 2/13/05

Individual

Three players had double-doubles

Monet Tellier – 14 points, 10 rebounds; Nikki Davis – 16 points, 12 assists; Alyssa Fenyn – 10 points, 10 rebounds at William & Mary, 12/18/10

A player grabbed 15+ rebounds

LaTorri Hines-Allen, 16 vs. Clemson, 2/3/12

A player grabbed 20+ rebounds

Kerri Gardin, 21 vs. Virginia, 2/13/05

A player had 10+ assists

Lauren Evans, 10 vs. Longwood, 12/1/12

A player had 5+ steals

Alyssa Fenyn, 6 vs. NC Central, 12/11/11

A player had 5+ blocks

Eleanor Brentnall, 6 vs. North Carolina1/10/08

A player had 10+ field goals

Uju Ugoka, 13 vs. Wake Forest, 12/22/12

A player made 10+ free throws

Monet Tellier, 10 at Maryland, 1/26/12

A player made 5+ 3-point field goals

Monet Tellier, 5 at Maryland, 1/26/12

STATISTICAL LEADERS (number of games)

Players	10+ Pts	20+ Pts	30+ Pts	10+ Rebs	15+ Rebs	20+ Rebs	5+ Assts	10+ Assts	5+ Stls	5+ Blks	Double Doubles	Gan Pts	Single ne Lea Reb	e iders Asst
A. Wilson	1						2					1	1	6
H. Young														
L. Evans	6						2	1			1	3		4
A. Fenyn	8						6					5	3	9
U. Ugoka	12	3		5							5	5	12	
N. Evans													4	
A. Kiss-Rusk													1	
P. Hadley	1												2	
L. Hall														
T. Campbell	2			1								1	1	3
M. Tellier	24	6					8					15	9	10
A. Lloyd	1													1

RECORD BY STARTERS

Wilson, Tellier, Fenyn, Campbell, Hadley	0-1
L. Evans, Tellier, Fenyn, Campbell, Hadley	3-2
L. Evans, Tellier, Fenyn, Kiss-Rusk, Hadley	1-1
L. Evans, Tellier, Fenyn, Campbell, Kiss-Rusk	0-1
L. Evans, Tellier, Fenyn, Campbell, Ugoka	2-3
L. Evans, Young, Fenyn, Campbell, Hadley	1-0
L. Evans, Tellier, Young, Campbell, Ugoka	0-2
L. Evans, Lloyd, Fenyn, N. Evans, Ugoka	0-1
L. Evans, Tellier, Fenyn, N. Evans, Ugoka	0-1
L. Evans, Tellier, Fenyn, Kiss-Rusk, Ugoka	0-1
L. Evans, Tellier, Fenyn, Kiss-Rusk, Young	0-1
L. Evans, Tellier, Fenyn, Wilson, Hadley	3-4
Sarver, Nichols, Fenyn, Wilson, Hadley	0-1

GAI	GAME-BY-GAME STARTERS								
Date	Opponent	Result	Starter	Starter	Starter	Starter	<u>Starter</u>		
N9	Old Dominion	L, 35-55	Wilson - G	Tellier - G	Fenyn - G	Campbell - F	Hadley - F		
N14	Appalachian State	W, 71-68	L. Evans - G	Tellier - G	Fenyn - G	Campbell - F	Hadley - F		
N18	at Michigan State	L, 29-57	L. Evans - G	Tellier - G	Fenyn - G	Campbell - F	Hadley - F		
N25	George Washington	W, 50-31	L. Evans - G	Tellier - G	Fenyn - G	Campbell - F	Hadley - F		
N28	Wisconsin	W, 47-38	L. Evans - G	Tellier - G	Fenyn - G	Campbell - F	Hadley - F		
D1	Longwood	W, 73-58	L. Evans - G	Tellier - G	Fenyn - G	Kiss-Rusk - F	Hadley - F		
D5	at Richmond	L, 51-65	L. Evans - G	Tellier - G	Fenyn - G	Campbell - F	Hadley - F		
D12	#11/10 Penn State	L, 41-60	L. Evans - G	Tellier - G	Fenyn - G	Kiss-Rusk - F	Hadley - F		
D16	Florida Gulf Coast	L, 56-63	L. Evans - G	Tellier - G	Fenyn - G	Campbell - F	Kiss-Rusk - F		
D22	Wake Forest *	W, 73-52	L. Evans - G	Tellier - G	Fenyn - G	Campbell - F	Ugoka - F		
D28	North Carolina A&T	W, 58-39	L. Evans - G	Tellier - G	Fenyn - G	Campbell - F	Ugoka - F		
D30	Hampton	W, 55-45	L. Evans - G	Young - F	Fenyn - G	Campbell - F	Hadley - F		
13	at Virginia *	L, 48-52	L. Evans - G	Tellier - G	Fenyn - G	Campbell - F	Ugoka - F		
J6	at North Carolina *	L, 45-48	L. Evans - G	Tellier - G	Fenyn - G	Campbell - F	Ugoka - F		
J10	Boston College *	L, 46-53	L. Evans - G	Tellier - G	Fenyn - G	Campbell - F	Ugoka - F		
J13	Maryland *	L, 45-74	L. Evans - G	Tellier - G	Young - F	Campbell - F	Ugoka - F		
J16	at Duke *	L, 26-58	L. Evans - G	Tellier - G	Young - F	Campbell - F	Ugoka - F		
J24	at NC State *	L, 39-58	L. Evans - G	Lloyd - G	Fenyn - G	N. Evans - F	Ugoka - F		
J27	at Florida State *	L, 56-70	L. Evans - G	Tellier - G	Fenyn - G	N. Evans - F	Ugoka - F		
J31	Clemson *	L, 37-47	L. Evans - G	Tellier - G	Fenyn - G	Kiss-Rusk - F	Ugoka - F		
F3	at Miami *	L, 42-68	L. Evans - G	Tellier - G	Fenyn - G	Kiss-Rusk - F	Young - F		
F8	at Georgia Tech *	W, 63-61	L. Evans - G	Tellier - G	Fenyn - G	Wilson - G	Hadley - F		
F10	Virginia *	L, 47-50	L. Evans - G	Tellier - G	Fenyn - G	Wilson - G	Hadley - F		
F14	Duke *	L, 33-77	L. Evans - G	Tellier - G	Fenyn - G	Wilson - G	Hadley - F		
F17	at Clemson *	L, 46-51	L. Evans - G	Tellier - G	Fenyn - G	Wilson - G	Hadley - F		
F22	North Carolina *	L, 50-72	L. Evans - G	Tellier - G	Fenyn - G	Wilson - G	Hadley - F		
F24	Florida State *	W, 71-52	L. Evans - G	Tellier - G	Fenyn - G	Wilson - G	Hadley - F		
F28	at Wake Forest *	W, 62-52	L. Evans - G	Tellier - G	Fenyn - G	Wilson - G	Hadley - F		
M3	Miami *	L, 46-64	Sarver - G	Nichols - G	Fenyn - G	Wilson - G	Hadley - F		

VIR					
No.	Name	Cl.	Pos.	Ht.	Hometown/Previous School
2	Kerry Sarver	Sr.	G	5-5	Leesburg, Va./Loudon County
3	Aerial Wilson	Sr.	G	5-8	Cocoa, Fla./Rockledge
4	Hannah Young	Fr.	F	6-1	Newcastle, Australia/St. Francis Xavier College
10	Lauren Evans	Fr.	G	6-0	Phoenix, Ariz./Hamilton
12	Rachel Nichols	Sr.	G	5-10	Richmond, Va./Mills E. Godwin
13	Alyssa Fenyn	Sr.	G	6-0	Newark, N.Y./Newark
14	Uju Ugoka	Jr.	F	6-1	Lagos, Nigeria/Gulf Coast State
20	Nia Evans	Jr.	F	6-0	Decatur, Ga./Redan
21	Alex Kiss-Rusk	Fr.	F	6-4	Montreal, Quebec/Phillips Academy (Mass.)
22	Porschia Hadley	r-Jr.	F/C	6-3	Montezuma, Ga./Macon County
23	Larryqua Hall	So.	G	5-10	Marietta, Ga./Hillgrove
24	Taijah Campbell	Fr.	F	6-3	Ontario, Canada/Pickering
31	Monet Tellier	Jr.	G	5-11	Charlotte, N.C./East Mecklenburg
32	Alexis Lloyd	Fr.	G	5-9	Chicago, III./Whitney Young
33	Kelsey Conyers	So.	G	5-9	Chesterfield, Va./Cosby

Head Coach: Dennis Wolff (Connecticut, '78) First Year
Assistant Coaches: Billi Godsey (Hofstra, '03), Chantelle Anderson (Vanderbilt, '03),
Thomas Joyce (Boston College, '00)
Director of Basketball Operations: Bill Old (Randolph-Macon, '94)

Video Coordinator: Lisa Strack Strength & Conditioning Coach: Brandon Dillard

Athletic Trainer: Amy Kunigonis

HOKIES' PRONUNCIATION GUIDE

Taijah Campbell	Tay-juh
Alyssa Fenyn	Uh-liss-uh Fuh-nine
Porschia Hadley	Pour-shuh
Larryqua Hall	Luh-ree-qwa
Monet Tellier	Moe-nay Tell-ee-eh
Uju Ugoka	00-ju 00-go-ka

Chantelle Anderson Shaun-tell

NCAA NATIONAL RANKING SUMMARY - VIRGINIA TECH (TEAM & INDIVIDUAL, THROUGH 3/3/13)

Virginia Tech Ranking							
Category	Rank	Actual	National Leader	Actual			
Scoring Offense (343 ranked)	337	49.7	Connecticut	82.7			
Scoring Defense (343 ranked)	66	56.5	Connecticut	47.0			
Scoring Margin (343 ranked)	277	-6.8	Connecticut	35.6			
Field-Goal Percentage (343 ranked)	284	35.7	Baylor	50.6			
Field-Goal Percentage Defense (343 ranked)	124	37.8	Connecticut	30.5			
Free-Throw Percentage (343 ranked)	308	63.0	Utah St.	80.3			
Rebound Margin (343 ranked)	182	-0.3	Liberty	17.1			
Three-Point Field Goals Per Game (343 ranked)	328	2.9	Creighton	9.4			
Three-Point Field-Goal Percentage (257 ranked)			Duke	41.7			
Won-Lost Percentage (343 ranked)	262	34.5	Baylor	96.6			
Assists Per Game (343 ranked)	229	11.8	Baylor	21.4			
Blocked Shots Per Game (343 ranked)	149	3.5	High Point	8.1			
Steals Per Game (343 ranked)	305	6.5	Duquesne	14.2			
Turnovers Per Game (343 ranked)	171	17.1	Villanova	11.1			
Personal Fouls Per Game (343 ranked)	255	17.4	N.C. Central	10.3			
Assist Turnover Ratio (343 ranked)	209	0.69	Baylor	1.57			
Turnover Margin (343 ranked)	240	-1.59	Kentucky	8.9			
Three Pt FG Defense (343 ranked)	316	33.8	UALR	22.9			

Category	Player	Rank	Actual	National Leader	Actual
Points Per Game (250 ranked)	.,.			Jerica Coley, FlaInt	26.1
Rebounds Per Game (250 ranked)				Artemis Spanou, RMorrs	15.5
Assists Per Game (250 ranked)				Kacie Cassell, Akron	7.7
Blocked Shots Per Game (250 ranked)				Cheyenne Parker, HighPt	4.48
Steals Per Game (250 ranked)				Jocelyn Floyd, Duqsne	5.12
Field-Goal Percentage (250 ranked)				Stefanie Dolson, UConn	60.5
Free-Throw Percentage (250 ranked)	Monet Tellier	241	72.3	Jacqui Kalin, UNI	94.6
Three-Point Field-Goal Percentage (250	ranked)			K. Mosqueda-Lewis, UConr	50.3
Three-Point Field Goals Per Game (250	ranked)			Morgan Eye, Mo.	3.6
Assist Turnover Ratio (250 ranked)				Jonae Ervin, CalPly	3.03
Double Doubles (30 ranked)				Artemis Spanou, RMorrs	25.0
Triple Doubles (30 ranked)				Chelsea Hopkins, SDSt	3.0

AP	POLL		
Rk	Team	Record	Pts
1	Baylor (40)	28-1	1,000
2	Notre Dame	27-1	957
3	Connecticut	27-2	916
4	Stanford	28-2	881
5	California	27-2	840
6	Duke	27-2	797
7	Kentucky	25-4	742
8	Penn State	24-4	709
9	Tennessee	23-6	673
10	Maryland	23-6	622
11	Dayton	26-1	565
12	Georgia	24-5	499
13	Louisville	23-6	490
14	UCLA	23-6	484
15	North Carolina	26-5	436
16	Delaware	26-3	380
17	South Carolina	23-6	376
18	Colorado	24-5	354
19	Texas A&M	21-9	305
20	Green Bay	24-2	223
21	Nebraska	22-7	213
22	LSU	19-10	122
23	Florida State	21-8	93
24	Syracuse	22-6	70
25	Toledo	26-2	64

Others receiving votes: Iowa State 60, Purdue 38, Gonzaga 19, San Diego State 13, Texas Tech 11, Oklahoma State 11, Michigan State 10, Vanderbilt 8, Villanova 3, Oklahoma 3, Chattanooga 3, DePaul 2, FGCU 2, Charlotte 2, Miami (FL) 2, West Virginia 2

Dropped from rankings: Iowa State 23, Purdue 25

ESPN/USA TODAY COACHES POLL

Rk	Team	Record	Pts
1	Baylor	29-1	773
2	Notre Dame	28-1	745
3	Connecticut	27-3	709
4	Stanford	28-2	683
5	California	27-2	640
6	Duke	27-2	628
7	Kentucky	25-4	568
8	Penn State	24-4	560
9	Tennessee	23-6	510
10	Maryland	23-6	476
11	Dayton	26-1	462
12	Georgia	24-5	407
13	UCLA	23-6	360
14	South Carolina	23-6	360
15	Louisville	23-7	333
16	Delaware	26-3	305
17	North Carolina	26-5	298
18	Colorado	24-5	234
19	Texas A&M	21-9	224
20	Wisconsin-Green Bay	24-2	180
21	Syracuse	23-6	142
22	Iowa State	21-7	95
23	Florida State	21-8	90
24	Nebraska	22-7	68
25	Purdue	21-8	53

Others receiving votes: San Diego State (22-5) 35; Marist (23-6) 21; LSU (19-10) 17; Toledo (26-2) 15; Gonzaga (25-5) 13; Oklahoma State (20-9) 13; Oklahoma (21-9) 8; Princeton (19-6) 7; Middle Tennessee (22-7) 6; Texas Tech (21-9) 6; South Florida (20-9) 5; St. John's (17-11) 3; DePaul (20-10) 2; Bowling Green (19-9) 1; Liberty (24-6) 1; Villanova (20-9) 1.

ACC STATISTICAL LEADERS - OVERALL

(through 3/5/13, must have played 75% of games)

SCORING	rank	actual
Tianna Hawkins (MD)	1st	18.5
Monet Tellier	13th	13.3
ASSISTS	rank	actual
Chelsea Gray (Duke)	1st	5.4
Monet Tellier	14th	3.2
FREE THROW PCT	rank	actual
Stefanie Yderstrom (Miami)	1st	.890
Monet Tellier	15th	.723
THREE POINT FG PCT	rank	actual
Chloe Wells (Duke)	1st	.520
Monet Tellier	15th	.354

ACC STATISTICAL LEADERS - ACC

(through 3/5/13, must have played 75% of games)

SCORING	rank	actual
Alyssa Thomas (MD)	1st	19.7
Monet Tellier	9th	14.1
Uju Ugoka	17th	12.7
REBOUNDS	rank	actual
Alyssa Thomas (MD)	1st	11.0
Uju Ugoka	6th	8.5
ASSISTS	rank	actual
Alyssa Thomas (MD)	1st	5.3
Monet Tellier	14th	3.0
THREE POINT FG PCT	rank	actual
Chloe Wells (Duke)	1st	.488
Monet Tellier	4th	.404
ASSIST/TO RATIO	rank	actual
Morgan Toles (FSU)	1st	2.2
Monet Tellier	14th	0.8
OFFENSIVE REBOUNDS	rank	actual
Tianna Hawkins (MD)	1st	4.4
Uju Ugoka	4th	3.7
DEFENSIVE REBOUNDS	rank	actual
Alyssa Thomas (MD)	1st	7.9
Uju Ugoka	10th	4.8

VIRGINIA TECH'S RECORD WHEN:	
Virginia Tech wins the tip	6-6
Opponent wins the tip	4-13
Virginia Tech scores first Opponent scores first	4-7 6-12
Leading at halftime	6-3
Trailing at halftime	4-15
Tied at halftimePlaying at home	0-1 8-10
Playing on the road	2-9
Playing at a neutral site	
In overtime games Games are decided by 5 or fewer points	2-4
Decided by 6-10 points	3-3
Decided by 11-15 points	1-2
Decided by 16-19 points	3-4
Decided by 20+ points Virginia Tech scores 59 or fewer points	1-6 4-19
Scores 60-69 points	2-0
Scores 70-79 points	4-0
Scores 80-89 points	
Scores 90+ points Opponent scores 59 or fewer points	8-10
Scores 60-69 points	2-5
Scores 70-79 points	0-4
Scores 80-89 point	
Scores 90+ points	9-6
Opponent has more rebounds	0-13
Even on rebounds	1-0
Virginia Tech shoots more than 50% from the field	_ 3-0
Shoots 40-49.9% Shoots 30-39.9%	5-2 2-7
Shoots less than 30%	0-10
Opponent shoots more than 50% from the field	0-1
Shoots 40-49.9% Shoots 30-39.9%	2-7 5-11
Shoots less than 30%	3-0
Virginia Tech shoots more than 50% from 3	3-0
Shoots 40-49.9%	1-4
Shoots 30-39.9% Shoots less than 30%	3-3 3-12
Opponent shoots more than 50% from 3	0-4
Shoots 40-49.9%	2-2
Shoots 30-39.9% Shoots less than 30%	4-5 4-8
Virginia Tech shoots at least 80% from the line	1-3
Shoots 70-79.9%	4-2
Shoots 60-69.9% Shoots less than 60%	3-8 2-6
Opponent shoots at least 80% from the line	2-6 1-4
Shoots 70-79.9%	3-5
Shoots 60-69.9%	1-6
Shoots less than 60%	5-4 0-11
Has 10-15 assists	5-8
Has 16+ assists	5-0
Opponent has fewer than 10 assists	7-5
Has 10-15 assists Has 16+ assists	3-10
Virginia Tech commits fewer than 10 turnovers	0 +
Commits 10-15	4-7
Commits 16+ Opponent commits fewer than 10 turnovers	_ 6-12 0-1
Commits 10-15	5-8
Commits 16+	5-10
Virginia Tech has at least 10 steals	0-4
Has fewer than 10 steals Opponent has at least 10 steals	10-15 2-7
Has fewer than 10 steals	8-12
Playing on Monday	
Tuesday	
WednesdayThursday	2-3 1-5
Friday	2-2
Saturday	2-0
Sunday	3-9 3-2
December	4-3
January	0-8
February	3-5
March	0-1 8-8
Maroon	0-5
Orange	2-4
White/Pink	0-2

VIRGINIA TECH HEAD COACH DENNIS WOLFF



DENNIS WOLFF

Head Coach - Second Season Connecticut, 1978

Dennis Wolff was named the sixth head women's basketball coach at Virginia Tech on March

EDUCATION

22, 2011.

In his inaugural season with the Hokies, Wolff

guided Virginia Tech to an improved ACC record that featured a milestone win over then-ranked No. 8 Maryland. Tech's win over the 2012 ACC Champion Terrapins marked the first time in over a decade that the Hokies have defeated a team ranked eighth or better and just the third time in team history.

Prior to accepting the women's head coaching position, Wolff served one season as the Director of Men's Basketball Operations & Assistant to the Head Coach for the Virginia Tech men's basketball program. He assisted head coach Seth Greenberg in the day-to-day operations of the basketball program and also took on additional duties to better reflect a change in NCAA rules governing the operations position.

Before coming to Virginia Tech, Wolff served as the head men's basketball coach at Boston University from 1994-2009. Under Wolff's guidance, the Terriers won three straight conference titles (2002-2004) and made four consecutive postseason appearances (2002-05) for the first time in school history. He was a three-time America East Coach of the Year and a two-time NABC District 1 Coach of the Year selection.

THE WOLFF FILE

HEAD COACH EXPERIENCE at Connecticut College (Men's) 30-18 (2) at Boston University (Men's) 247-197 (15)

at Virginia Tech 7-23 (1) 284-238 (18) Career _

1978

Connecticut _

CAREER COACHING RECORDS	
1981 - Connecticut College	- 16-8
1982 - Connecticut College	14-10
1995 - Boston University	15-16
1996 - Boston University	18-11
1997 - Boston University	25-5
1998 - Boston University	_ 19-11
1999 - Boston University	9-18
2000 - Boston University	7-22
2001 - Boston University	_ 14-14
2002 - Boston University	_ 22-10
2003 - Boston University	_ 20-11
2004 - Boston University	23-6
2005 - Boston University	20-9
2006 - Boston University	_ 12-16
2007 - Boston University	_ 12-18
2008 - Boston University	_ 14-17
2009 - Boston University	_ 17-13
2011 - Virginia Tech	7-23

"I am very excited that Dennis Wolff has accepted our offer to become the head women's basketball coach at Virginia Tech," said Tech Director of Athletics Jim Weaver. "Coach Wolff has a great history of successful head coaching experience, and I have had the opportunity to get to know and observe him during this academic year. I believe he fits very nicely into the Virginia Tech athletics family and that he will return our women's program to the winning ways of recent years."

Wolff was 247-197 (.556) in 15 years at BU, and is the school's all-time leader in victories. Including two years at Connecticut College in the early 1980s, Wolff is 277-215 (.563) in 17 years as a head coach.

Wolff arrived at BU following a four-year (1990-94) stint as an assistant coach under head coach Jeff Jones at the University of Virginia. Prior to his tenure at Virginia, Wolff spent four years (1985-89) as an assistant coach at Wake Forest and one year (1989-90) at Southern Methodist University.

Wolff began his coaching career at Trinity College, a Division III school in Hartford, Conn., where he served as an assistant from 1978-80. At the age of 25, he was named the head coach at Connecticut College and guided the Camels to a two-year mark of 30-18, including a successful 16-8 record in 1980-81, his first year as a head coach. In 1982, he began his first of three years as an assistant coach at St. Bonaventure. In the last year, Wolff has been involved in the USO Operation Hardwood in Iraq and the USO Operation Hoop Talk in Afghanistan.

A 1978 graduate of the University of Connecticut, Wolff was a two-year letterman under head coaches Dee Rowe and Dom Perno after transferring from Louisiana State University in 1975. A native of New York City, Wolff was a standout guard for Holy Cross High School. In recognition of his scholastic efforts, Wolff has since been inducted into the Holy Cross Athletic Hall of Fame.

Wolff and his wife JoAnn have three children: Nicole, Matt, and Michael. Nicole, the 2002 McDonald's National Player of the Year, played basketball at the University of Connecticut. Matt played basketball at Boston University and Michael plays ice hockey for Brown.



KERRY **SARVER**

Guard • 5'5" • Senior Leesburg, Va. • Loudoun County High School

CAREER/SEASON HIGHS

Career: 2 vs. Wake Forest (12/22/12)

Season: same

Rebounds

Career: 1 (5x) last vs. NC A&T (12/28/12)

Season: 1 (2x) last vs. NC A&T (12/28/12)

Career: 1 (3x) last vs. Florida State (2/24/13) Season:

Blocks

Career: Season:

Steals

Career: Season:

Field Goals

Career: Season:

Field Goal Att.

Career: 4 at Wake Forest (2/26/12) Season: 1 (2x) last vs. Miami (3/3/13)

3-Point Field Goals

Career: Season:

3-Point Field Goal Att.

Career: 2 at Wake Forest (2/26/12) Season: 1 (2x) last vs. Miami (3/3/13)

Free Throws

Career: 2 vs. Wake Forest (12/22/12)

Season:

Free Throw Att. Career: 2 vs. Wake Forest (12/22/12)

Season:

Minutes Played

Career: 5 at Wake Forest (2/26/12) Season: 4 v. Miami (3/3/13)

GA	ME-BY-GAME ST	ATISTICS												
Date	Opponent	GS FG-FGA	3FG-FGA	FT-FTA	Off	Def	Tot	PF	TP	Α	то	В	s	Min
N9	Old Dominion			Did	Not	Play								
N14	Appalachian State			Did	Not	Play								
N18	at Michigan State	0-0	0-0	0-0	0	0	0	0	0	0	0	0	0	1
N25	George Washington	0-0	0-0	0-0	0	0	0	0	0	0	0	0	0	0+
N28	Wisconsin			Did	Not	Play								
D1	Longwood	0-0	0-0	0-0	0	0	0	0	0	0	0	0	0	1
D5	at Richmond			Did	Not	Play								
D12	Penn State			Did	Not	Play								
D16	Florida Gulf Coast			Did	Not	Play								
D22	Wake Forest *	0-0	0-0	2-2	0	1	1	0	2	0	1	0	0	1
D28	North Carolina A&T	0-0	0-0	0-0	0	1	1	0	0	0	0	0	0	2
D30	Hampton	0-0	0-0	0-0	0	0	0	0	0	0	0	0	0	0+
J3	at Virginia *			Did	Not	Play								
J6	at North Carolina *			Did	Not	Play								
J10	Boston College *			Did	Not	Play								
J13	Maryland *			Did	Not	Play								
J16	at Duke *	0-0	0-0	0-0	0	0	0	0	0	0	0	0	0	0+
J24	at NC State *			Did	Not	Play								
J27	at Florida State *			Did	Not	Play								
J31	Clemson *			Did	Not	Play								
F3	at Miami *			Did	Not	Play								
F8	at Georgia Tech *			Did	Not	Play								
F10	Virginia *			Did	Not	Play								
F14	Duke *			Did	Not	Play								
F17	at Clemson *			Did	Not	Play								
F22	North Carolina *			Did	Not	Play								
F24	Florida State *	0-1	0-1	0-0	0	0	0	0	0	1	0	0	0	1
F28	at Wake Forest *	0-0	0-0	0-0	0	0	0	0	0	0	0	0	0	0+
M3	Miami *	* 0-1	0-1	0-0	0	0	0	1	0	0	0	0	0	4

CAREER STATISTICS

									3pt FG	is					Rebo	ounds	•								
Year	GP	GS	Min	Avg	FG	FGA	Pct	FG	FGA	Pct	FT	FTA	Pct	Off	Def	Tot	Avg	PF	FO	Α	TO	Blk	Stl	Pts	Avg
2011-12	11	0	23	2.1	0	10	.000	0	5	.000	0	1	.000	0	3	3	0.3	1	0	2	4	0	0	0	0.0
2012-13	10	1	10	1.0	0	2	.000	0	2	.000	2	2	1.000	0	2	2	0.2	1	0	1	1	0	0	2	0.2
TOTAL	21	1	33	1.6	0	12	.000	0	7	.000	2	3	.667	0	5	5	0.2	2	0	3	5	0	0	2	0.1

CVDEI	ED STATI	CTICC . A	ערר טאוא
LARF	FR SIAII	1 1 1 1 1 A	

									3pt FC	is .					Rebo	ounds	;								
Year	GP	GS	Min	Avg	FG	FGA	Pct	FG	FGA	Pct	FT	FTA	Pct	Off	Def	Tot	Avg	PF	FO	Α	TO	Blk	Stl	Pts	Avg
2011-12	8	0	20	2.5	0	9	.000	0	4	.000	0	1	.000	0	2	2	0.3	1	0	1	3	0	0	0	0.0
2012-13	5	1	6	1.2	0	2	.000	0	2	.000	2	2	1.000	0	1	1	0.2	1	0	1	1	0	0	2	0.4
TOTAL	13	1	26	2.0	0	11	.000	0	6	.000	2	3	.667	0	3	3	0.2	2	0	2	4	0	0	2	0.2





AERIAL WILSON

Guard • 5'8" • Senior Cocoa, Fla. • Rockledge High School

CAREER/SEASON HIGHS

Career: 24 at Clemson (1/2/12) Season: 11 at Georgia Tech (2/8/13)

Career: 6 (3x) last vs. Virginia (2/19/12) Season: 5 vs. Duke (2/14/13)

Career: 8 vs. Alcorn State (12/29/10) Season: 6 (2x) last vs. Wake Forest (12/22/12)

Career: 1 (6x) last at Wake Forest (2/28/13) Season: 1 (3x) last at Wake Forest (2/28/13)

Career: 5 (2x) last at Wake Forest (1/13/11) Season: 2 (3x) last vs. Miami (3/3/13)

Field Goals

Career: 9 vs. Boston College (2/13/12) Season: 4 (3x) last at Wake Forest (2/28/13)

Field Goal Att.

Career: 27 at Duke (2/15/12) Season: 9 vs. Old Dominion (11/9/12)

3-Point Field Goals

Career: 4 vs. Clemson (2/3/12) Season: 3 at Georgia Tech (2/8/13)

3-Point Field Goal Att.

Career: 15 vs. Clemson (2/3/12)

Season: 4 (2x) last at Georgia Tech (2/8/13)

Free Throws Career: 8 at Clemson (1/2/12) Season: 2 (2x) last vs. Virginia (2/10/13)

Free Throw Att.

Career: 12 at Clemson (1/2/12) Season: 4 vs. Miami (3/3/13)

Minutes Played

Career: 45 vs. Clemson (2/3/12) Season: 34 at Wake Forest (2/28/13)

GA	ME-BY-GAME ST	ATI	STICS												
Date	Opponent	GS	FG-FGA	3FG-FGA	FT-FTA	Off	Def	Tot	PF	TP	Α	то	В	s	Min
N9	Old Dominion	*	1-9	0-2	0-0	0	0	0	2	2	2	3	0	1	25
N14	Appalachian State		4-7	1-3	0-0	0	1	1	3	9	2	3	0	1	29
N18	at Michigan State		3-7	2-4	0-0	1	1	2	5	8	1	3	0	1	26
N25	George Washington		0-2	0-1	0-0	0	1	1	4	0	3	2	1	0	22
N28	Wisconsin		0-3	0-1	0-0	0	3	3	0	0	1	3	0	0	12
D1	Longwood		0-1	0-0	0-0	0	1	1	4	0	0	2	0	0	6
D5	at Richmond		0-2	0-0	0-0	0	1	1	0	0	1	2	0	0	9
D12	Penn State		0-3	0-1	2-2	1	2	3	1	2	3	4	0	1	20
D16	Florida Gulf Coast		0-3	0-0	0-2	0	0	0	3	0	6	1	0	0	29
D22	Wake Forest *		1-5	0-1	0-0	3	0	3	3	2	6	1	1	0	18
D28	North Carolina A&T		1-3	0-2	0-0	0	1	1	1	2	2	4	0	0	_17
D30	Hampton		0-2	0-1	0-0	0	0	0	1	0	1	2	0	0	9
J3	at Virginia *		1-3	0-0	0-0	0	2	2	3	2	2	2	0	0	20
J6	at North Carolina *		1-2	0-0	0-0	1	0	1	2	2	2	0	0	1	13
J10	Boston College *		0-1	0-1	0-0	0	0	0	1	0	1	0	0	0	4
J13	Maryland *		1-2	0-1	0-0	0	2	2	1	2	3	1	0	1	15
J16	at Duke *		0-0	0-0	0-0	0	1	1	1	0	0	3	0	0	12
J24	at NC State *		1-6	0-3	0-0	1	0	1	2	2	3	0	0	2	20
J27	at Florida State *		0-1	0-1	0-0	0	0	0	2	0	3	0	0	1	_11_
J31	Clemson *		0-3	0-1	0-0	0	0	0	0	0	0	0	0	0	13
F3	at Miami *		1-3	0-1	0-0	0	1	1	1	2	0	2	0	0	16
F8	at Georgia Tech *	*	4-8	3-4	0-0	0	2	2	2	11	1	4	0	1	31
F10	Virginia *	*	3-7	1-1	2-2	1	3	4	3	9	1	1	0	0	30
F14	Duke *	*	1-8	0-0	0-1	2	3	5	1	2	1	2	0	1	26
F17	at Clemson *	*	0-3	0-2	0-2	2	0	2	1	0	3	4	0	0	18
F22	North Carolina *	*	1-6	0-3	0-1	0	4	4	1	2	2	3	0	0	21
F24	Florida State *	*	1-5	0-1	0-0	1	2	3	1	2	3	1	0	1	17
F28	at Wake Forest *	*	4-4	1-1	0-0	2	2	4	3	9	1	1	1	2	34
M3	Miami *	*	0-5	0-2	1-4	0	3	3	2	1	2	1	0	2	29

CAREER STATISTICS

									3pt FG	as .					Rebo	unds									
Year	GP	GS	Min	Avg	FG	FGA	Pct	FG	FGA	Pct	FT	FTA	Pct	Off	Def	Tot	Avg	PF	FO	Α	TO	Blk	Stl	Pts	Avg
2009-10	25	0	256	10.2	21	70	.300	4	18	.222	17	26	.654	8	9	17	0.7	27	0	15	33	0	6	63	2.5
2010-11	30	5	567	18.9	54	169	.320	11	46	.239	27	50	.540	14	33	47	1.6	39	0	52	60	0	31	146	4.9
2011-12	30	29	1068	35.6	139	408	.341	35	127	.276	49	85	.576	16	56	72	2.4	83	1	87	91	3	41	362	12.1
2012-13	29	9	552	19.0	29	114	.254	8	38	.211	5	14	.357	15	36	51	1.8	54	1	56	55	3	16	71	2.4
TOTAL	114	43	2443	21.4	243	761	.319	58	229	.253	98	175	.560	53	134	187	1.6	203	2	210	239	6	94	642	5.6

CAREER STATISTICS • ACC ONLY

PAGE 8

									3pt FG	is .					Rebo	unds									
Year	GP	GS	Min	Avg	FG	FGA	Pct	FG	FGA	Pct	FT	FTA	Pct	Off	Def	Tot	Avg	PF	FO	Α	TO	Blk	Stl	Pts	Avg
2009-10	11	0	104	9.5	7	24	.292	1	4	.250	4	6	.667	2	3	5	0.5	9	0	3	14	0	0	19	1.7
2010-11	14	4	270	19.3	22	73	.301	5	25	.200	2	8	.250	9	14	23	1.6	18	0	16	26	0	15	51	3.6
2011-12	16	16	566	35.4	80	244	.328	23	83	.277	25	45	.556	8	24	32	2.0	47	1	34	38	2	25	208	13.0
2012-13	18	8	348	19.3	20	72	.278	5	23	.217	3	10	.300	13	25	38	2.1	30	0	34	26	2	12	48	2.7
TOTAL	59	28	1288	21.8	129	413	.312	34	135	.252	34	69	.493	32	66	98	1.7	104	1	87	104	4	52	326	5.5

www.hokiesports.com





HANNAH YOUNG

Forward • 6'1" • Freshman Newcastle, Australia • St. Francis Xavier College

CAREER/SEASON HIGHS

Career: 6 at Florida State (1/27/13)

Season: same

Rebounds

Career: 6 (2x) last vs. Florida State (2/24/13)

Season: same

Career: 3 at Miami (2/3/13)

Season: same

Career: 2 vs. Duke (2/14/13)

Season: same

Career: 4 vs. Hampton (12/30/12)

Season: same

Field Goals

Career: 2 (3x) last vs. Duke (2/14/13) Season: samé

Field Goal Att.

Career: 10 vs. Duke (2/14/13) Season: same

3-Point Field Goals

Career: 2 at Florida State (1/27/13)

Season: same

3-Point Field Goal Att.

Career: 4 (2x) last vs. Duke (2/14/13)

Season: samé

Free Throws Career: 2 vs. Hampton (12/30/12)

Season: same

Free Throw Att.

Career: 2 vs. Hampton (12/30/12)

Season: same

Minutes Played Career: 29 (2x) last vs. Duke (2/14/13)

Season: same

GA	ME-BY-GAME ST	ATI	STICS												
Date	Opponent	GS	FG-FGA	3FG-FGA	FT-FTA	Off	Def	Tot	PF	TP	Α	то	В	s	Min
D22	Wake Forest *		0-2	0-2	0-0	0	0	0	1	0	1	2	0	0	10
D28	North Carolina A&T		0-1	0-1	0-0	0	1	1	1	0	0	2	0	0	5
D30	Hampton	*	0-2	0-1	2-2	1	2	3	4	2	1	0	0	4	21
13	at Virginia *		0-1	0-0	0-0	1	3	4	2	0	2	0	0	1	27
J6	at North Carolina *		0-0	0-0	0-0	1	1	2	0	0	0	2	0	1	16
J10	Boston College *		0-1	0-1	0-0	0	0	0	2	0	0	0	0	0	6
J13	Maryland *	*	0-2	0-1	0-0	2	4	6	2	0	2	1	0	0	24
J16	at Duke *	*	1-2	0-0	0-0	1	4	5	0	2	0	7	1	1	23
J24	at NC State *		1-4	1-2	0-0	1	3	4	2	3	2	4	1	1	28
J27	at Florida State *		2-4	2-2	0-0	1	1	2	3	6	2	3	1	1	29
J31	Clemson *		2-5	1-4	0-1	1	3	4	2	5	2	5	0	0	26
F3	at Miami *	*	0-4	0-2	0-0	1	1	2	2	0	3	3	0	0	27
F8	at Georgia Tech *		1-2	0-1	0-0	0	1	1	2	2	2	4	0	1	16
F10	Virginia *		0-3	0-1	0-0	2	3	5	1	0	2	0	1	0	19
F14	Duke *		2-10	1-4	0-0	1	1	2	2	5	1	1	2	0	29
F17	at Clemson *		0-0	0-0	0-0	2	2	4	1	0	0	3	0	2	14
F22	North Carolina *		0-1	0-0	0-0	0	0	0	5	0	0	0	0	1	17
F24	Florida State *		0-1	0-1	0-0	2	4	6	5	0	0	2	0	0	14
F28	at Wake Forest *		0-2	0-0	0-0	1	1	2	0	0	0	1	0	1	8
M3	Miami *		0-0	0-0	0-0	0	0	0	0	0	0	0	0	0	1

CAREER STATISTICS

									3pt FG	is .					Rebo	ounds	;								
Year	GP	GS	Min	Avg	FG	FGA	Pct	FG	FGA	Pct	FT	FTA	Pct	Off	Def	Tot	Avg	PF	FO	Α	TO	Blk	Stl	Pts	Avg
2012-13	20	4	360	18.0	9	47	.191	5	23	.217	2	3	.667	18	35	53	2.7	37	2	20	40	6	14	25	1.3
TOTAL	20	4	360	18.0	9	47	.191	5	23	.217	2	3	.667	18	35	53	2.7	37	2	20	40	6	14	25	1.3

									3pt FG	is .					Rebo	ounds	;								
Year	GP	GS	Min	Avg	FG	FGA	Pct	FG	FGA	Pct	FT	FTA	Pct	Off	Def	Tot	Avg	PF	FO	Α	TO	Blk	Stl	Pts	Avg
2012-13	18	3	334	18.6	9	44	.205	5	21	.238	0	1	.000	17	32	49	2.7	32	2	19	38	6	10	23	1.3
TOTAL	18	3	334	18.6	9	44	205	5	21	238	Ω	1	000	17	32	49	27	32	2	19	38	6	10	23	13



LAUREN EVANS Guard • 6'0" • Freshman Phoenix, Ariz. • Hamilton High School

CAREER/SEASON HIGHS

Career: 13 vs. Virginia (2/10/13) Season: same

Rebounds

Career: 5 vs. Wisconsin (11/28/12)

Season: same

Career: 10 vs. Longwood (12/1/12)

Season: same

Career: 2 (2x) last vs. North Carolina (2/22/13)

Season: same

Career: 3 (3x) last at Clemson (2/17/13)

Season: samé

Field Goals

Career: 5 (2x) last at Miami (2/3/13) Season: same

Field Goal Att.

Career: 15 vs. Florida Gulf Coast (12/16/12)

Season: same

3-Point Field Goals

Career: 2 vs. Virginia (2/10/13)

3-Point Field Goal Att.

Career: 3 (2x) last vs. Virginia (2/10/13) Season: same

Career: 4 at Richmond (12/5/12)

Season: same

Free Throw Att.

Career: 5 at Richmond (12/5/12)

Season: same

Minutes Played

Career: 40 vs. Hampton (12/30/12)

Season: same

CA	NAT DV CANAL CT	' A T.1	CTICC	_			_	_				_			
GA	ME-BY-GAME ST	AH	31163												
Date	Opponent	GS	FG-FGA	3FG-FGA	FT-FTA	Off	Def	Tot	PF	TP	Α	то	В	S	Min
N9	Old Dominion		1-5	0-0	1-2	0	0	0	1	3	0	2	0	2	24
N14	Appalachian State	*	0-2	0-0	2-2	0	0	0	0	1	0	0	0	0	14
N18	at Michigan State	*	2-5	0-1	0-0	0	3	3	1	4	0	2	0	0	32
N25	George Washington	*	0-2	0-1	0-0	0	1	1	0	0	0	2	0	1	16
N28	Wisconsin	*	2-4	0-1	1-3	1	4	5	3	5	0	2	0	0	34
D1	Longwood	*	4-8	0-0	2-2	2	1	3	1	10	10	5	1	2	38
D5	at Richmond	*	4-8	0-0	4-5	0	2	2	3	12	2	1	1	2	37
D12	Penn State	*	2-3	0-1	0-0	0	2	2	3	4	0	1	1	1	26
D16	Florida Gulf Coast	*	5-15	0-2	0-0	0	1	1	5	10	2	1	0	2	31
D22	Wake Forest *	*	1-3	0-0	0-0	0	2	2	3	2	6	1	0	0	28
D28	North Carolina A&T	*	3-9	0-0	0-0	2	0	2	4	6	4	1	0	2	31
D30	Hampton	*	4-8	1-1	0-0	0	4	4	3	9	2	1	2	3	40
J3	at Virginia *	*	0-1	0-0	0-0	0	1	1	0	0	0	4	0	0	15
J6	at North Carolina *	*	3-6	0-0	0-0	2	1	3	3	6	3	3	0	3	27
J10	Boston College *	*	1-6	0-1	0-0	1	1	2	1	2	1	3	0	2	36
J13	Maryland *	*	1-4	0-1	0-0	1	0	1	0	2	0	1	0	1	24
J16	at Duke *	*	0-1	0-0	0-0	0	1	1	1	0	1	3	0	0	14
J24	at NC State *	*	1-3	0-1	0-0	1	2	3	1	2	1	2	0	2	17
J27	at Florida State *	*	3-4	0-0	0-0	0	1	1	2	6	0	3	0	2	15_
J31	Clemson *	*	2-7	0-3	0-0	1	2	3	0	4	1	1	1	0	22
F3	at Miami *	*	5-10	0-2	2-2	1	1	2	2	12	1	1	1	2	33
F8	at Georgia Tech *	*	3-6	0-0	0-2	0	3	3	3	6	4	0	1	0	37
F10	Virginia *	*	4-9	2-3	3-4	0	2	2	3	13	0	1	0	0	36
F14	Duke *	*	3-9	0-2	0-0	1	1	2	3	6	0	4	0	2	31
F17	at Clemson *	*	4-8	0-2	2-2	0	2	2	2	10	2	2	0	3	35
F22	North Carolina *	*	0-7	0-1	0-0	1	3	4	1	0	0	3	2	0	23
F24	Florida State *	*	0-1	0-0	0-0	0	4	4	0	0	3	1	0	0	21
F28	at Wake Forest *	*	1-3	0-0	0-0	0	0	0	2	2	0	2	0	1	20
M3	Miami *		0-1	0-0	0-0	1	2	3	2	0	0	0	1	1	15

CAREER STATISTICS

									3pt FG	is .					Rebo	ounds	;								
Year	GP	GS	Min	Avg	FG	FGA	Pct	FG	FGA	Pct	FT	FTA	Pct	Off	Def	Tot	Avg	PF	FO	Α	TO	Blk	Stl	Pts	Avg
2012-13	29	27	772	26.6	59	158	.373	3	23	.130	17	24	.708	15	47	62	2.1	53	1	43	53	11	34	138	4.8
TOTAL	29	27	772	26.6	59	158	.373	3	23	.130	17	24	.708	15	47	62	2.1	53	1	43	53	11	34	138	4.8

CADEED	CTATI	CTICC -	ACC O	MILLY
CAREER	STAIL	21162.1	AUU U	INLY

									3pt FG	as .					Rebo	unds									
Year	GP	GS	Min	Avg	FG	FGA	Pct	FG	FGA	Pct	FT	FTA	Pct	Off	Def	Tot	Avg	PF	FO	Α	TO	Blk	Stl	Pts	Avg
2012-13	18	17	449	24.9	32	89	.360	2	16	.125	7	10	.700	10	29	39	2.2	29	0	23	35	6	19	73	4.1
TOTAL	18	17	449	24 9	32	89	360	2	16	125	7	10	700	10	29	39	22	29	Ω	23	35	6	19	73	4 1



RACHEL NICHOLS

Guard • 5'10" • Senior Richmond, Va. • Mills E. Godwin High School

CAREER/SEASON HIGHS

Career: 2 (2x) last vs. Hampton (12/30/12) Season: 2 vs. Hampton (12/30/12)

Career: 1 (4x) last vs. Longwood (12/1/12) Season: 1 vs. Longwood (12/1/12)

Assists Career: Season:

Blocks Career:

Season: Steals Career: Season:

Field Goals

Career: 1 vs. NC Central (12/11/11)

Season:

Career: 1 (3x) last at Wake Forest (2/26/12) Season:

3-Point Field Goals Career:

Season:

3-Point Field Goal Att.

Career: 1 (2x) last at Duke (1/16/13)

Season: 1 at Duke (1/16/13)

Free Throws Career: 2 vs. Hampton (12/30/12)

Season: same

Free Throw Att.

Career: 2 vs. Hampton (12/30/12)

Season: same

Minutes Played

Career: 3 (3x) last vs. Miami (3/3/13) Season: 3 vs. Miami (3/3/13)

GA	ME-BY-GAME ST	ATISTICS														
Date	Opponent	GS FG-FGA	3FG-FGA	FT-FTA	Off	Def	Tot	PF	TP	Α	то	В	s	Min		
N9	Old Dominion			Did	Not	Play										
N14	Appalachian State			Did	Not	Play										
N18	at Michigan State	0-0	0-0	0-0	0	0	0	0	0	0	0	0	0	2		
N25	George Washington	0-0	0-0	0-0	0	0	0	0	0	0	0	0	0	0+		
N28	Wisconsin			Did	Not	Play										
D1	Longwood	0-0	0-0	0-0	0	1	1	0	0	0	0	0	0	1		
D5	at Richmond			Did	Not	Play										
D12	Penn State			Did	Not	Play										
D16	Florida Gulf Coast	Did Not Play 0-0 0-0 0														
D22	Wake Forest *	0-0	0-0	0-0	0	0	0	0	0	0	0	0	0	1		
D28	North Carolina A&T	0-0	0-0	0-0	0	0	0	0	0	0	0	0	0	2		
D30	Hampton	0-0	0-0	2-2	0	0	0	0	2	0	0	0	0	0+		
J3	at Virginia *			Did	Not	Play										
J6	at North Carolina *			Did	Not	Play										
J10	Boston College *			Did	Not	Play										
J13	Maryland *			Did	Not	Play										
J16	at Duke *	0-1	0-1	0-0	0	0	0	0	0	0	0	0	0	0+		
J24	at NC State *			Did	Not	Play										
J27	at Florida State *			Did	Not	Play										
J31	Clemson *			Did	Not	Play										
F3	at Miami *			Did	Not	Play										
F8	at Georgia Tech *			Did	Not	Play										
F10	Virginia *			Did	Not	Play										
F14	Duke *				Not											
F17	at Clemson *			Did	Not	Play										
F22	North Carolina *			Did	Not	Play										
F24	Florida State *	0-1	0-0	0-0	0	0	0	1	0	0	0	0	0	1_		
F28	at Wake Forest *	0-0	0-0	0-0	0	0	0	0	0	0	0	0	0	0+		
M3	Miami *	* 0-0	0-0	0-0	0	0	0	0	0	0	0	0	0	3		

CAREER STATISTICS

									3pt FG	is					Rebo	ounds	;								
Year	GP	GS	Min	Avg	FG	FGA	Pct	FG	FGA	Pct	FT	FTA	Pct	Off	Def	Tot	Avg	PF	FO	Α	TO	Blk	Stl	Pts	Avg
2011-12	10	0	17	1.7	1	3	.333	0	1	.000	0	0	.000	1	2	3	0.3	1	0	0	1	0	0	2	0.2
2012-13	10	1	10	1.0	0	2	.000	0	1	.000	2	2	1.000	0	1	1	0.1	1	0	0	0	0	0	2	0.2
TOTAL	20	1	27	1.4	1	5	.200	0	2	.000	2	2	1.000	1	3	4	0.2	2	0	0	1	0	0	4	0.2

									3pt FG	is					Rebo	ounds	;								
Year	GP	GS	Min	Avg	FG	FGA	Pct	FG	FGA	Pct	FT	FTA	Pct	Off	Def	Tot	Avg	PF	FO	Α	TO	Blk	Stl	Pts	Avg
2011-12	9	0	15	1.7	0	2	.000	0	1	.000	0	0	.000	1	2	3	0.3	1	0	0	1	0	0	0	0.0
2012-13	5	1	5	1.0	0	2	.000	0	1	.000	0	0	.000	0	0	0	0.0	1	0	0	0	0	0	0	0.0
TOTAL	14	1	20	1.4	0	4	.000	0	2	.000	0	0	.000	1	2	3	0.2	2	0	0	1	0	0	0	0.0



ALYSSA FENYN Guard • 6'0" • Senior

Newark, N.Y. • Newark High School

CAREER/SEASON HIGHS

Career: 17 (4x) last vs. Longwood (12/1/12) Season: 17 vs. Longwood (12/1/12)

Rebounds

Career: 11 at George Washington (11/19/11)

Season: 9 at Clemson (2/17/13)

Career: 9 vs. Appalachian State (11/14/12)

Season: same

Career: 2 (2x) last at Penn State (12/6/11)

Season: 1 (5x) last vs. Duke (2/14/13)

Career: 6 vs. NC Central (12/11/11) Season: 4 at Clemson (2/17/13)

Field Goals Career: 6 (8x) last at Wake Forest (2/28/13) Season: 6 (2x) last at Wake Forest (2/28/13)

Field Goal Att.

Career: 15 at UCF (12/18/11)

Season: 12 (2x) last vs. Miami (3/3/13)

3-Point Field Goals

Career: 3 (3x) last at Wake Forest (2/28/13)

Season: 3 at Wake Forest (2/28/13)

3-Point Field Goal Att.

Career: 8 (2x) last vs. NC Central (12/11/11) Season: 5 (2x) last at Clemson (2/17/13)

Free Throws

Career: 7 (2x) last vs. Hampton (12/30/12)

Season: 7 vs. Hampton (12/30/12)

Free Throw Att.

Career: 10 (3x) last vs. Hampton (12/30/12) Season: 10 vs. Hampton (12/30/12)

Minutes Played

Career: 44 vs. Charlotte (11/16/11) Season: 39 at Clemson (2/17/13)

GA	ME-BY-GAME ST	ATI	STICS												
Date	Opponent	GS	FG-FGA	3FG-FGA	FT-FTA	Off	Def	Tot	PF	TP	Α	то	В	s	Min
N9	Old Dominion	*	2-5	0-0	2-3	1	4	5	3	6	3	0	1	0	25
N14	Appalachian State	*	5-8	2-4	1-1	0	2	2	3	13	9	2	0	0	29
N18	at Michigan State	*	2-6	1-2	2-2	0	4	4	0	7	1	1	0	0	26
N25	George Washington	*	1-6	0-2	2-2	0	2	2	0	4	6	2	0	1	30
N28	Wisconsin	*	2-7	1-3	1-2	1	2	3	0	6	1	4	0	1	27
D1	Longwood	*	6-12	1-3	4-6	2	2	4	1	17	7	4	0	0	34
D5	at Richmond	*	3-7	1-2	2-4	1	3	4	1	9	3	2	0	0	34
D12	Penn State	*	1-5	0-1	0-0	1	5	6	1	2	1	4	1	0	21
D16	Florida Gulf Coast	*	3-4	0-1	4-6	0	4	4	1	10	3	5	0	0	28
D22	Wake Forest *	*	0-4	0-2	2-2	0	4	4	2	2	4	2	0	2	26
D28	North Carolina A&T	*	5-10	2-5	0-0	1	3	4	0	12	3	2	1	0	28
D30	Hampton	*	2-7	0-4	7-10	0	4	4	1	11	2	2	0	1	31
J3	at Virginia *	*	1-4	0-1	0-0	0	3	3	1	2	2	2	0	0	22
J6	at North Carolina *	*	1-3	0-2	2-2	0	2	2	0	4	2	3	0	1	27
J10	Boston College *	*	1-8	0-3	2-2	1	7	8	1	4	2	2	0	0	33
J13	Maryland *		3-9	0-1	0-0	0	3	3	1	6	3	0	0	2	26
J16	at Duke *		3-6	0-0	0-0	1	0	1	1	6	1	1	0	0	24
J24	at NC State *	*	1-4	0-0	0-0	0	1	1	2	2	0	0	0	0	21
J27	at Florida State *	*	0-1	0-1	0-0	0	4	4	0	0	2	3	0	0	18
J31	Clemson *	*	0-4	0-3	0-0	1	5	6	4	0	2	1	0	2	21
F3	at Miami *	*	2-6	0-1	0-0	0	2	2	0	4	0	0	1	0	25
F8	at Georgia Tech *	*	4-8	1-1	1-2	0	4	4	0	10	5	3	0	1	32
F10	Virginia *	*	1-7	1-4	0-0	1	3	4	0	3	2	2	0	1	28
F14	Duke *	*	3-4	1-2	0-0	0	3	3	2	7	1	5	1	0	28
F17	at Clemson *	*	2-10	1-5	3-5	3	6	9	2	8	5	2	0	4	39
F22	North Carolina *	*	2-6	1-3	2-2	3	4	7	2	7	2	2	0	1	27
F24	Florida State *	*	3-7	2-3	1-2	0	0	0	3	9	2	3	0	1	27
F28	at Wake Forest *	*	6-9	3-4	1-2	1	4	5	3	16	5	2	0	2	33
M3	Miami *	*	5-12	2-3	2-2	0	2	2	2	14	0	3	0	1	30

CAREER STATISTICS

									3pt FG	is					Rebo	unds									
Year	GP	GS	Min	Avg	FG	FGA	Pct	FG	FGA	Pct	FT	FTA	Pct	Off	Def	Tot	Avg	PF	FO	Α	TO	Blk	Stl	Pts	Avg
2009-10	30	22	734	24.5	90	226	.398	1	15	.067	44	79	.557	51	78	129	4.3	51	0	48	51	5	29	225	7.5
2010-11	30	26	842	28.1	104	244	.426	20	66	.303	53	73	.726	33	76	109	3.6	35	0	67	74	4	35	281	9.4
2011-12	30	30	1062	35.4	84	247	.340	30	104	.288	35	56	.625	52	88	140	4.7	46	1	88	65	7	49	233	7.8
2012-13	29	27	800	27.6	70	189	.370	20	66	.303	41	57	.719	18	92	110	3.8	37	0	79	64	5	21	201	6.9
TOTAL	119	105	3438	28.9	348	906	.384	71	251	.283	173	265	.653	154	334	488	4.1	169	1	282	254	21	134	940	7.9

									3pt F0	is .					Rebo	unds									
Year	GP	GS	Min	Avg	FG	FGA	Pct	FG	FGA	Pct	FT	FTA	Pct	Off	Def	Tot	Avg	PF	FO	Α	TO	Blk	Stl	Pts	Avg
2009-10	14	8	324	23.1	30	92	.326	0	7	.000	18	29	.621	16	26	42	3.0	25	0	26	25	4	14	78	5.6
2010-11	14	13	408	29.1	47	113	.416	13	38	.342	33	39	.846	10	31	41	2.9	17	0	31	40	2	11	140	10.0
2011-12	16	16	549	34.3	36	118	.305	12	50	.240	19	29	.655	26	41	67	4.2	24	0	52	35	2	24	103	6.4
2012-13	18	16	487	27.1	38	112	.339	12	39	.308	16	21	.762	11	57	68	3.8	26	0	40	36	2	18	104	5.8
TOTAL	62	53	1768	28.5	151	435	.347	37	134	.276	86	118	.729	63	155	218	3.5	92	0	149	136	10	67	425	6.9



UJU UGOKA

Forward • 6'1" • Junior Lagos, Nigeria • Gulf Coast State

CAREER/SEASON HIGHS

Career: 28 vs. Wake Forest (12/22/12)

Season: same

Rebounds

Career: 14 vs. Clemson (1/31/13)

Season: same

Career: 2 at Miami (2/3/13)

Season: same

Career: 1 (2x) last vs. Clemson (1/31/13)

Season: samé

Steals

Career: 3 vs. N.C. A&T (12/28/12)

Season: same

Career: 13 vs. Wake Forest (12/22/12)

Season: same

Field Goal Att.

Career: 20 at Florida State (1/27/13)

3-Point Field Goals

Career: Season:

3-Point Field Goal Att.

Career: 1 (4x) last at Miami (2/3/13)

Season: same

Free Throws Career: 9 vs. Boston College (1/10/13)

Season: same

Free Throw Att. Career: 13 vs. Boston College (1/10/13)

Season: same

Minutes Played

Career: 36 at Virginia (1/3/13)

Season: same

GA	ME-BY-GAME ST	ATI	STICS													
Date	Opponent	GS	FG-FGA	3FG-FGA	FT-FTA	Off	Def	Tot	PF	TP	Α	то	В	s	Min	
N9	Old Dominion				Did	Not	Play									
N14	Appalachian State				Did	Not	Play									
N18	at Michigan State				Did	Not	Play									
N25	George Washington				Did	Not	Play									
N28	Wisconsin				Did	Not	Play									
D1	Longwood				Did	Not	Play									
D5	at Richmond				Did	Not	Play									
D12	Penn State															
D16	Florida Gulf Coast	* 13-18														
D22	Wake Forest *	*	13-18	0-1	2-6	3	5	8	2	28	1	3	0	2	33	
D28	North Carolina A&T	*	5-10	0-1	0-0	6	6	12	4	10	0	1	0	3	23	
D30	Hampton				Did N	Not P	lay -	Injur	У							
J3	at Virginia *	*	7-15	0-0	2-2	2	4	6	2	16	0	3	0	0	36	
J6	at North Carolina *	*	5-14	0-1	5-9	0	5	5	2	15	0	2	1	0	31	
J10	Boston College *	*	6-15	0-0	9-13	7	6	13	5	21	1	1	0	0	30	
J13	Maryland *	*	5-13	0-1	2-5	1	1	2	3	12	0	3	0	1	25	
J16	at Duke *	*	2-13	0-0	0-0	4	5	9	1	4	0	1	0	0	27	
J24	at NC State *	*	2-8	0-0	2-3	1	5	6	3	6	0	6	0	0	27	
J27	at Florida State *	*	5-20	0-0	0-0	4	5	9	3	10	1	1	0	1	34	
J31	Clemson *	*	3-14	0-0	1-2	8	6	14	1	7	0	3	1	0	33	
F3	at Miami *		3-9	0-1	6-8	3	10	13	1	12	2	4	0	0	30	
F8	at Georgia Tech *				Did N	Not P	lay -	Injur	У							
F10	Virginia *				Did N	Not P	lay -	Injur	У							
F14	Duke *				Did N	Not P	lay -	Injur	У							
F17	at Clemson *		2-5	0-0	2-4	4	4	8	3	6	0	2	0	1	26	
F22	North Carolina *		5-10	0-0	0-2	2	1	3	3	10	0	1	0	0	18	
F24	Florida State *		9-17	0-0	3-5	9	3	12	0	21	0	1	0	0	30	
F28	at Wake Forest *		4-9	0-0	3-5	1	10	11	3	11	0	5	0	0	27	
M3	Miami *		2-13	0-0	8-11	6	2	8	0	12	0	2	0	0	30	

CAREER STATISTICS

									3pt FG	is					Rebo	ounds									
Year	GP	GS	Min	Avg	FG	FGA	Pct	FG	FGA	Pct	FT	FTA	Pct	Off	Def	Tot	Avg	PF	FO	Α	TO	Blk	Stl	Pts	Avg
2012-13	16	10	460	28.8	78	203	.384	0	5	.000	45	75	.600	61	78	139	8.7	36	1	5	39	2	8	201	12.6
TOTAL	16	10	460	28.8	78	203	.384	0	5	.000	45	75	.600	61	78	139	8.7	36	1	5	39	2	8	201	12.6

CVDEI	ED STATI	CTICC . A	ערר טאוא
LARF	FR SIAII	1 1 1 1 1 A	

									3pt FG	is .					Rebo	unds									
Year	GP	GS	Min	Avg	FG	FGA	Pct	FG	FGA	Pct	FT	FTA	Pct	Off	Def	Tot	Avg	PF	FO	Α	TO	Blk	Stl	Pts	Avg
2012-13	15	9	437	29.1	73	193	.378	0	4	.000	45	75	.600	55	72	127	8.5	32	1	5	38	2	5	191	12.7
ΤΟΤΔΙ	15	a	127	20 1	72	102	272	Λ	1	000	15	75	600	55	72	127	2.5	22	1	5	38	2	5	101	12 7



NIA **EVANS** Forward • 6'0" • Junior Decatur, Ga. • Redan High School

CAREER/SEASON HIGHS

Career: 16 vs. Radford (12/21/10) Season: 9 (2x) last vs. Longwood (12/1/12)

Career: 12 vs. Radford (12/21/10) Season: 7 (4x) last vs. Maryland (1/13/13)

Career: 3 at Old Dominion (11/11/11) Season: 1 (8x) last vs. Miami (3/3/13)

Career: 3 (4x) last vs. Virginia (2/10/13) Season: 3 vs. Virginia (2/10/13)

Steals

Career: 3 (3x) last vs. Wake Forest (3/1/12) Season: 2 (4x) last at NC State (1/24/13)

Career: 7 vs. Radford (12/21/10) Season: 4 (3x) last vs. Longwood (12/1/12)

Career: 13 vs. Radford (12/21/10)

Season: 11 vs. George Washington (11/25/12)

3-Point Field Goals

Career: N/A Season:

3-Point Field Goal Att.

Career: 1 vs. Wisconsin (11/28/12) Season: same

Free Throws

Career: 5 at William & Mary (12/18/10)

Season: 3 (2x) last vs. Boston College (1/10/13)

Free Throw Att.

Career: 10 at William & Mary (12/18/10)

Season: 4 (2x) last vs. Boston College (1/10/13)

Minutes Played

Career: 29 vs. Presbyterian (11/12/10) Season: 25 vs. Longwood (12/1/12)

GA	ME-BY-GAME ST	ATISTICS												
Date	Opponent	GS FG-FGA	3FG-FGA	FT-FTA	Off	Def	Tot	PF	TP	Α	то	В	s	Min
N9	Old Dominion	4-4	0-0	0-0	0	1	1	1	8	0	1	0	0	19
N14	Appalachian State	3-6	0-0	0-0	3	1	4	3	6	1	2	0	0	13
N18	at Michigan State	0-2	0-0	0-0	0	2	2	3	0	0	2	1	0	11
N25	George Washington	4-11	0-0	1-2	2	5	7	4	9	1	0	0	1	24
N28	Wisconsin	0-4	0-1	0-0	1	2	3	3	0	0	2	0	0	22
D1	Longwood	4-8	0-0	1-2	1	6	7	1	9	0	0	0	2	25
D5	at Richmond	0-3	0-0	1-2	1	1	2	1	1	0	1	0	1	22
D12	Penn State	0-4	0-0	0-0	0	1	1	4	0	0	1	0	1	19
D16	Florida Gulf Coast	3-5	0-0	0-0	3	4	7	2	6	1	1	0	0	15
D22	Wake Forest *	1-1	0-0	2-2	0	2	2	3	4	1	1	0	0	9
D28	North Carolina A&T	2-4	0-0	2-2	0	2	2	0	6	0	0	0	0	12
D30	Hampton	2-6	0-0	3-4	2	3	5	1	7	1	1	1	0	20
J3	at Virginia *	0-0	0-0	0-0	0	0	0	3	0	0	0	0	0	5
J6	at North Carolina *	1-5	0-0	0-0	1	2	3	2	2	0	0	0	1	14
J10	Boston College *	0-0	0-0	3-4	2	2	4	2	3	0	2	0	0	11
J13	Maryland *	1-7	0-0	2-3	5	2	7	1	4	0	1	0	2	15
J16	at Duke *	0-1	0-0	0-2	0	3	3	2	0	0	1	1	2	15
J24	at NC State *	* 2-5	0-0	1-2	2	2	4	5	5	1	0	1	2	24
J27	at Florida State *	* 1-5	0-0	0-0	3	3	6	5	2	0	1	0	0	19
J31	Clemson *	2-3	0-0	1-2	1	0	1	1	5	0	0	0	1	10
F3	at Miami *			Did 1	Not P	lay - :	Sick							
F8	at Georgia Tech *	1-3	0-0	1-2	1	2	3	1	3	0	1	1	0	12
F10	Virginia *	2-2	0-0	0-1	3	3	6	2	4	0	0	3	0	12
F14	Duke *	1-1	0-0	0-0	0	1	1	5	2	0	1	1	0	9
F17	at Clemson *	1-1	0-0	0-0	0	0	0	4	2	0	0	0	0	3
F22	North Carolina *	1-4	0-0	1-3	1	1	2	1	3	0	0	0	0	15
F24	Florida State *	1-1	0-0	0-1	0	4	4	2	2	1	0	0	1	14
F28	at Wake Forest *	1-4	0-0	0-0	0	0	0	0	2	0	0	0	0	8
M3	Miami *	2-5	0-0	1-2	2	0	2	5	5	1	2	1	1	13

CAREER STATISTICS

									3pt FG	is					Rebo	ounds									
Year	GP	GS	Min	Avg	FG	FGA	Pct	FG	FGA	Pct	FT	FTA	Pct	Off	Def	Tot	Avg	PF	FO	Α	TO	Blk	Stl	Pts	Avg
2010-11	30	12	465	15.5	58	122	.475	0	0	.000	25	40	.625	50	45	95	3.2	82	3	12	47	18	21	141	4.7
2011-12	14	2	215	15.4	20	48	.417	0	0	.000	11	17	.647	14	16	30	2.1	30	1	5	21	11	10	51	3.6
2012-13	28	2	410	14.6	40	105	.381	0	1	.000	20	36	.556	34	55	89	3.2	67	4	8	21	10	15	100	3.6
TOTAL	72	16	1090	15.1	118	275	.429	0	1	.000	56	93	.602	98	116	214	3.0	179	8	25	89	39	46	292	4.1

CARFER	SULTSITATS	• ACC ONIV

PAGE 14

									3pt F0	as .					Rebo	unds									
Year	GP	GS	Min	Avg	FG	FGA	Pct	FG	FGA	Pct	FT	FTA	Pct	Off	Def	Tot	Avg	PF	FO	Α	TO	Blk	Stl	Pts	Avg
2010-11	14	3	180	12.9	14	37	.378	0	0	.000	9	10	.900	15	16	31	2.2	36	1	5	24	3	6	37	2.6
2011-12	3	0	40	13.3	4	8	.500	0	0	.000	0	0	.000	1	4	5	1.7	7	0	0	5	2	2	8	2.7
2012-13	17	2	208	12.2	18	48	.375	0	0	.000	12	24	.500	21	27	48	2.8	44	4	4	10	8	10	48	2.8
TOTAL	34	5	428	12.6	36	93	.387	0	0	.000	21	34	.618	37	47	84	2.5	87	5	9	39	13	18	93	2.7



ALEX KISS-RUSK

Forward • 6'4" • Freshman Montreal, Quebec - Phillips Academy (Mass.)

CAREER/SEASON HIGHS

Career: 8 (2x) last vs. Penn State (12/12/12)

Season: samé

Rebounds

Career: 5 at Richmond (12/5/12)

Season: same

Career: 1 vs. Clemson (1/31/13)

Season: same

Career: 3 vs. Penn State (12/12/12)

Season: same

Steals

Career: 1 (4x) last at Miami (2/3/13)

Season: samé

Career: 4 vs. Wisconsin (11/28/12)

Season: same

Field Goal Att.

Career: 14 vs. Penn State (12/12/12)

Season: same

3-Point Field Goals

Career: 2 vs. Penn State (12/12/12)

Season: same

3-Point Field Goal Att.

Career: 4 vs. Penn State (12/12/12)

Season: same

Free Throws

Career: 1 (2x) last vs. Florida Gulf Coast (12/16/12)

Season: same

Free Throw Att.
Career: 2 (3x) last at Duke (1/16/13)

Season: same

Minutes Played

Career: 37 vs. Penn State (12/12/12)

Season: same

GA	ME-BY-GAME ST	ATI	STICS												
Date	Opponent	GS	FG-FGA	3FG-FGA	FT-FTA	Off	Def	Tot	PF	TP	Α	то	В	s	Min
N9	Old Dominion		0-2	0-0	0-0	0	1	1	0	0	0	2	0	1	14
N14	Appalachian State		0-0	0-0	0-0	0	0	0	1	0	0	0	0	0	2
N18	at Michigan State		0-3	0-1	0-0	1	1	2	0	0	0	1	1	1	21
N25	George Washington				Did	Not	Play								
N28	Wisconsin		4-7	0-0	0-0	1	3	4	1	8	0	1	2	0	21
D1	Longwood	*	1-4	0-0	0-0	0	2	2	3	2	0	2	1	0	16
D5	at Richmond		1-3	0-0	1-2	0	5	5	1	3	0	0	1	0	15
D12	Penn State	*	3-14	2-4	0-0	1	2	3	3	8	0	1	3	1	37
D16	Florida Gulf Coast	*	1-3	0-1	1-2	1	3	4	0	3	0	1	1	0	8
D22	Wake Forest *		1-1	0-0	0-0	1	0	1	1	2	0	0	0	0	3
D28	North Carolina A&T		0-0	0-0	0-0	0	0	0	0	0	0	0	0	0	1
D30	Hampton		0-0	0-0	0-0	0	1	1	0	0	0	0	1	0	3
J3	at Virginia *				Did	Not	Play								
J6	at North Carolina *		0-0	0-0	0-0	0	0	0	0	0	0	0	0	0	2
J10	Boston College *		1-2	0-0	0-0	1	0	1	0	2	0	0	0	0	2
J13	Maryland *		0-1	0-0	0-0	0	0	0	0	0	0	0	0	0	4
J16	at Duke *		0-0	0-0	0-2	0	0	0	1	0	0	0	1	0	9
J24	at NC State *		0-2	0-0	0-0	0	0	0	0	0	0	1	0	0	6
J27	at Florida State *		2-3	0-1	0-0	1	3	4	1	4	0	2	1	0	13
J31	Clemson *	*	0-3	0-1	0-0	2	1	3	2	0	1	2	1	0	12
F3	at Miami *	*	3-4	0-0	0-0	0	3	3	3	6	0	3	1	1	17
F8	at Georgia Tech *				Did	Not	Play								
F10	Virginia *				Did	Not	Play								
F14	Duke *		1-3	0-0	0-1	1	1	2	0	2	0	1	0	0	7
F17	at Clemson *				Did	Not	Play								
F22	North Carolina *		0-0	0-0	0-0	0	0	0	0	0	0	0	0	0	4
F24	Florida State *		1-1	0-0	0-0	0	0	0	0	2	0	0	0	0	2
F28	at Wake Forest *				Did	Not	Play								
M3	Miami *		1-1	0-0	0-0	0	0	0	0	2	0	0	0	0	2

CAREER STATISTICS

									3pt FG	is					Rebo	unds									
Year	GP	GS	Min	Avg	FG	FGA	Pct	FG	FGA	Pct	FT	FTA	Pct	Off	Def	Tot	Avg	PF	FO	Α	TO	Blk	Stl	Pts	Avg
2012-13	23	5	221	9.6	20	57	.351	2	8	.250	2	7	.286	10	26	36	1.6	17	0	1	17	14	4	44	1.9
TOTAL	23	5	221	9.6	20	57	.351	2	8	.250	2	7	.286	10	26	36	1.6	17	0	1	17	14	4	44	1.9

$C \wedge D$	EED CT	'ATICTICS .	ACC ONLY
CAN	EEU 31	Alibiics -	ACC UNLI

									3pt F0	is .					Rebo	ounds	;								
Year	GP	GS	Min	Avg	FG	FGA	Pct	FG	FGA	Pct	FT	FTA	Pct	Off	Def	Tot	Avg	PF	FO	Α	TO	Blk	Stl	Pts	Avg
2012-13	13	2	83	6.4	10	21	.476	0	2	.000	0	3	.000	6	8	14	1.1	8	0	1	9	4	1	20	1.5
TOTAL	13	2	83	6.4	10	21	.476	0	2	.000	0	3	.000	6	8	14	1.1	8	0	1	9	4	1	20	1.5



PORSCHIA HADLEY

Forward/Center • 6'3" • r-Junior Montezuma, Ga. • Macon County High School

CAREER/SEASON HIGHS

Career: 18 at Florida State (2/5/12) Season: 10 vs. Appalachian State (11/14/12)

Career: 10 vs. N.C. Central (12/6/09) Season: 7 vs. Old Dominion (11/9/12)

Career: 3 (2x) last vs. Georgia Tech (2/23/12) Season: 2 (2x) last at Georgia Tech (2/8/13)

Career: 4 vs. North Carolina (1/14/10) Season: 2 (4x) last vs. Miami (3/3/13)

Career: 3 vs. Clemson (1/2/12) Season: 1 (10x) last vs. Virginia (2/10/13)

Career: 9 at Florida State (2/5/12) Season: 5 vs. Appalachian State (11/14/12)

Field Goal Att.

Career: 15 at Florida State (2/5/12) Season: 11 vs. Appalachian State (11/14/12)

3-Point Field Goals

Career: 1 vs. Virginia (2/10/13)

Season: same

3-Point Field Goal Att.

Career: 1 (4x) Last vs. Penn State (12/12/12) Season: 1 (3x) last vs. Virginia (2/10/13)

Free Throws Career: 5 vs. VCU (11/21/10) Season: 2 (2x) last at Virginia (1/3/13)

Free Throw Att.

Career: 7 vs. VCU (11/21/10) Season: 5 at Georgia Tech (2/8/13)

Minutes Played

Career: 43 vs. Clemson (2/3/12)

Season: 30 (2x) last at Georgia Tech (2/8/13)

GA	ME-BY-GAME ST	ATI	STICS												
Date	Opponent	GS	FG-FGA	3FG-FGA	FT-FTA	Off	Def	Tot	PF	TP	Α	то	В	s	Min
N9	Old Dominion	*	4-9	0-1	0-0	3	4	7	2	8	0	0	0	0	20
N14	Appalachian State	*	5-11	0-0	0-0	4	1	4	4	10	0	1	0	1	30
N18	at Michigan State	*	0-5	0-0	0-0	1	4	5	3	0	0	1	0	0	18
N25	George Washington	*	1-2	0-0	1-2	3	0	3	3	0	2	2	2	0	19
N28	Wisconsin	*	2-4	0-0	0-0	0	3	3	3	4	0	1	0	0	15
D1	Longwood	*	4-6	0-0	0-1	0	3	3	3	8	0	0	0	1	22
D5	at Richmond	*	0-2	0-0	0-0	0	1	1	4	0	0	2	0	0	12
D12	Penn State	*	1-5	0-1	0-0	1	2	3	0	2	0	1	1	1	25
D16	Florida Gulf Coast		0-0	0-0	0-0	0	0	0	0	0	0	0	0	0	0+
D22	Wake Forest *		2-4	0-0	2-2	1	3	4	1	6	0	2	1	1	16
D28	North Carolina A&T		1-2	0-0	0-0	1	2	3	1	2	0	0	1	0	8
D30	Hampton	*	2-4	0-0	0-0	3	2	5	2	4	1	1	1	0	15
J3	at Virginia *		0-1	0-0	2-2	2	1	3	2	2	0	0	0	0	9
J6	at North Carolina *		0-1	0-0	0-0	0	0	0	0	0	1	2	0	1	5
J10	Boston College *		0-0	0-0	0-0	0	1	1	0	0	0	0	0	0	3
J13	Maryland *		2-5	0-0	0-1	1	0	1	1	4	0	1	1	1	10
J16	at Duke *		0-1	0-0	0-1	0	2	2	1	0	0	2	0	0	19
J24	at NC State *		3-6	0-0	0-0	1	1	2	2	6	0	0	2	0	23
J27	at Florida State *		1-3	0-0	0-0	2	3	5	2	2	1	1	1	1	13
J31	Clemson *		0-1	0-0	0-0	0	1	1	2	0	0	0	0	1	5
F3	at Miami *		1-8	0-0	0-0	1	4	5	1	2	1	1	0	0	13
F8	at Georgia Tech *	*	2-4	0-0	1-5	2	4	6	3	5	2	0	1	1	30
F10	Virginia *	*	1-4	1-1	0-0	2	2	4	4	3	0	1	2	1	21
F14	Duke *	*	1-4	0-1	0-0	0	1	1	1	2	1	2	1	0	17
F17	at Clemson *	*	0-6	0-0	0-0	1	2	3	4	0	0	1	0	0	22
F22	North Carolina *	*	1-2	0-0	0-0	0	2	2	1	2	0	0	0	0	14
F24	Florida State *	*	1-3	0-0	2-2	0	3	3	1	4	0	0	0	0	10
F28	at Wake Forest *	*	2-5	0-0	0-0	0	1	1	1	4	0	0	0	0	12
M3	Miami *	*	0-1	0-0	0-0	1	4	5	2	0	1	0	2	0	16

CAREER STATISTICS

									3pt FC	GS .					Rebo	ounds									
Year	GP	GS	Min	Avg	FG	FGA	Pct	FG	FGA	Pct	FT	FTA	Pct	Off	Def	Tot	Avg	PF	FO	Α	TO	Blk	Stl	Pts	Avg
2009-10	28	0	350	12.5	52	105	.495	0	0	.000	19	31	.613	28	53	81	2.9	35	0	4	25	15	3	123	4.4
2010-11*	8	6	133	16.6	10	35	.286	0	0	.000	12	17	.706	14	25	39	4.9	15	0	1	12	8	1	32	4.0
2011-12	30	26	763	25.4	71	189	.376	0	1	.000	27	40	.675	48	69	117	3.9	81	3	10	31	15	21	169	5.6
2012-13	29	17	442	15.2	37	109	.339	1	4	.250	8	16	.500	29	57	86	3.0	54	0	8	22	16	10	83	2.9
TOTAL	95	49	1688	17.8	170	438	.388	1	5	.200	66	104	.635	119	204	323	3.4	185	3	23	90	54	35	407	4.3
* rodshirt																									

CAREER STATISTICS • ACC ONLY

									3pt FG	is					Rebo	ounds									
Year	GP	GS	Min	Avg	FG	FGA	Pct	FG	FGA	Pct	FT	FTA	Pct	Off	Def	Tot	Avg	PF	FO	Α	TO	Blk	Stl	Pts	Avg
2009-10	12	0	151	12.6	18	38	.474	0	0	.000	6	8	.750	8	14	22	1.8	12	0	3	6	9	0	42	3.5
2011-12	16	16	481	30.1	47	118	.398	0	1	.000	16	23	.696	30	31	61	3.8	47	2	7	22	8	13	110	6.9
2012-13	18	8	258	14.3	17	59	.288	1	2	.500	7	13	.538	14	35	49	2.7	29	0	7	13	11	7	42	2.3
TOTAL	46	24	890	19.3	82	215	.381	1	3	.333	29	44	.659	52	80	132	2.9	88	2	17	41	28	20	194	4.2



#23

LARRYQUA HALL

Guard • 5'10" • Sophomore
Marietta, Ga. • Rockledge High School

CAREER/SEASON HIGHS

Points

Career: 10 at Wake Forest (2/26/12) Season: 9 vs. Florida Gulf Coast (12/16/12)

Rebounds

Career: 11 vs. UMBC (12/29/11)

Season: 3 (2x) last vs. Florida Gulf Coast (12/16/12)

Assists

Career: 3 (2x) last vs. Cincinnati (12/28/11) Season: 1 at Michigan State (11/18/12)

Blocks

Career: 1 (6x) last vs. Longwood (12/1/12) Season: 1 vs. Longwood (12/1/12)

Steals

Career: 5 vs. NC Central (12/11/11) Season: 3 vs. Florida Gulf Coast (12/16/12)

Field Goals

Career: 4 vs. Florida Gulf Coast (12/16/12)

Season: same

Field Goal Att.

Career: 7 (2x) last vs. North Carolina (1/19/12) Season: 6 vs. Florida Gulf Coast (12/16/12)

3-Point Field Goals

Career: 1 (5x) last vs. Florida State (1/8/12)

Season:

3-Point Field Goal Att.

Career: 3 vs. NC Central (12/11/11)

Season:

Free Throws

Career: 4 at Wake Forest (2/26/12) Season: 2 vs. Longwood (12/1/12)

Free Throw Att.

Career: 5 at Wake Forest (2/26/12) Season: 2 (3x) last vs. Hampton (12/30/12)

Minutes Played

Career: 30 at lowa (11/30/11)

Season: 24 vs. Florida Gulf Coast (12/16/12)

Date	Opponent	GS FG-FGA	3FG-FGA	FT-FTA	Off	Dof	Tot	PF	TP	Δ	TΩ	R	S	Min
N9	Old Dominion	00 1 0-F0A	JI G-F GA		Not		101	T.T.	1.5		.0		3	141111
N14	Appalachian State				Not									
N18	at Michigan State	0-0	0-0	0-0	0	0	0	0	0	1	0	0	1	2
N25	George Washington	1-1	0-0	0-1	0	0	0	0	2	0	0	0	0	1
N28	Wisconsin			Did	Not	Plav								
D1	Longwood	3-4	0-0	2-2	1	2	3	1	8	0	1	1	1	16
D5	at Richmond	1-1	0-0	0-0	1	1	2	1	2	0	0	0	1	14
D12	Penn State	0-0	0-0	0-0	0	0	0	0	0	0	0	0	0	1
D16	Florida Gulf Coast	4-6	0-0	1-2	2	1	3	2	9	0	1	0	3	24
D22	Wake Forest *	0-0	0-0	0-0	0	0	0	0	0	0	0	0	0	1
D28	North Carolina A&T	0-0	0-0	0-0	0	0	0	1	0	0	1	0	1	2
D30	Hampton	0-0	0-0	1-2	0	0	0	0	1	0	0	0	0	0+
J3	at Virginia *			Did	Not	Play								
J6	at North Carolina *			Did	Not	Play								
J10	Boston College *			Did	Not	Play								
J13	Maryland *			Did	Not	Play								
J16	at Duke *	0-0	0-0	0-0	0	0	0	0	0	0	0	0	0	0+
J24	at NC State *			Did	Not	Play								
J27	at Florida State *			Did	Not	Play								
J31	Clemson *			Did	Not	Play								
F3	at Miami *			Did	Not	Play								
F8	at Georgia Tech *			Did	Not	Play								
F10	Virginia *			Did	Not	Play								
F14	Duke *			Did	Not	Play								
F17	at Clemson *			Did	Not	Play								
F22	North Carolina *			Did	Not	Play								
F24	Florida State *	1-1	0-0	0-0	1	0	1	0	2	0	0	0	0	1
F28	at Wake Forest *			Did	Not	Play								
M3	Miami *			Did	Not	Play								

CAREER STATISTICS

									3pt FG	is .					Rebo	ounds	;								
Year	GP	GS	Min	Avg	FG	FGA	Pct	FG	FGA	Pct	FT	FTA	Pct	Off	Def	Tot	Avg	PF	FO	Α	TO	Blk	Stl	Pts	Avg
2011-12	26	2	390	15.0	26	80	.325	5	21	.238	14	28	.500	44	33	77	3.0	45	1	11	30	5	32	71	2.7
2012-13	11	0	62	5.6	10	13	.769	0	0	.000	4	7	.571	5	4	9	0.8	5	0	1	3	1	7	24	2.2
TOTAL	37	2	452	12.2	36	93	.387	5	21	.238	18	35	.514	49	37	86	2.3	50	1	12	33	6	39	95	2.6

									3pt FG	as .					Rebo	ounds	;								
Year	GP	GS	Min	Avg	FG	FGA	Pct	FG	FGA	Pct	FT	FTA	Pct	Off	Def	Tot	Avg	PF	FO	Α	TO	Blk	Stl	Pts	Avg
2011-12	16	0	213	13.3	12	42	.286	2	12	.167	10	18	.556	20	14	34	2.1	30	1	3	18	3	17	36	2.3
2012-13	3	0	2	0.7	1	1	1.000	0	0	.000	0	0	.000	1	0	1	0.3	0	0	0	0	0	0	2	0.7
TOTAL	19	0	215	11.3	13	43	.302	2	12	.167	10	18	.556	21	14	35	1.8	30	1	3	18	3	17	38	2.0



TAIJAH CAMPBELL

Forward • 6'3" • Freshman Ontario, Canada • Pickering High School

CAREER/SEASON HIGHS

Career: 14 vs. Florida Gulf Coast (12/16/12)

Season: same

Rebounds

Career: 11 vs. George Washington (11/25/12)

Season: same

Career: 2 vs. Appalachian State (11/14/12)

Season: same

Career: 4 vs. Florida Gulf Coast (12/16/12)

Season: same

Steals

Career: 2 vs. Florida Gulf Coast (12/16/12)

Season: same

Career: 7 vs. Florida Gulf Coast (12/16/12)

Season: same

Field Goal Att. Career: 15 vs. Florida Gulf Coast (12/16/12)

3-Point Field Goals

Career: 1 vs. Appalachian State (11/14/12) Season: same

3-Point Field Goal Att.

Career: 1 vs. Appalachian State (11/14/12)

Season: same

Free Throws

Career: 2 vs. Appalachian State (11/14/12)

Season: same

Free Throw Att.

Career: 3 vs. Appalachian State (11/14/12)

Season: same

Minutes Played

Career: 36 vs. George Washington (11/25/12)

Season: same

GA	ME-BY-GAME ST	ΆΤΙ	STICS												
Date	Opponent			3FG-FGA	FT-FTA	Off	Def	Tot	PF	TP	Α	то	В	s	Min
N9	Old Dominion	*	2-3	0-0	1-2	2	5	7	4	5	0	1	2	1	28
N14	Appalachian State	*	4-9	1-1	2-3	5	3	8	3	11	2	3	2	0	35
N18	at Michigan State	*	2-4	0-0	0-0	2	4	6	3	4	0	2	1	1	30
N25	George Washington	*	4-9	0-0	0-1	6	5	11	3	8	1	2	1	0	36
N28	Wisconsin	*	2-2	0-0	0-0	1	4	5	0	4	0	0	0	1	13
D1	Longwood				Did	Not F	Play -	Injur	У						
D5	at Richmond	*	0-1	0-0	0-0	1	1	2	0	0	0	0	0	1	11
D12	Penn State				Did N	Not P	lay -	Injur	У						
D16	Florida Gulf Coast	*	7-15	0-0	0-1	4	3	7	1	14	0	0	4	2	31
D22	Wake Forest *	*	1-2	0-0	0-0	1	2	3	5	2	1	0	2	0	16
D28	North Carolina A&T	*	4-7	0-0	0-0	3	5	8	2	8	1	4	0	0	30
D30	Hampton	*	2-9	0-0	0-0	2	3	5	3	4	0	1	2	0	30
J3	at Virginia *	*	3-9	0-0	0-0	1	2	3	3	6	0	1	0	0	30
J6	at North Carolina *	*	2-4	0-0	0-0	1	3	4	5	4	1	1	3	0	28
J10	Boston College *	*	2-4	0-0	0-1	0	2	2	4	4	0	2	3	0	31
J13	Maryland *	*	2-6	0-0	0-0	2	2	4	2	4	0	1	1	0	25
J16	at Duke *	*	0-2	0-0	0-0	1	0	1	4	0	0	0	1	0	10
J24	at NC State *				Did N	Not P	lay -	Injur	У						
J27	at Florida State *				Did N	Not P	lay -	Injur	У						
J31	Clemson *		1-3	0-0	0-0	0	1	1	0	2	0	0	1	1	7
F3	at Miami *				Did N	Not P	lay -	Injur	У						
F8	at Georgia Tech *				Did N	Not P	lay -	Injur	У						
F10	Virginia *							Injur							
F14	Duke *				Did N	Not P	lay -	Injur	У						
F17	at Clemson *				Did N	Not P	lay -	Injur	У						
F22	North Carolina *							Injur							
F24	Florida State *				Did N	Not P	lay -	Injur	У						
F28	at Wake Forest *					Not P	lay -	Injur							
M3	Miami *		0-1	0-0	0-0	0	0	0	0	0	0	0	0	0	4

CAREER STATISTICS

									3pt F	Gs					Rebo	ounds	;								
Year	GP	GS	Min	Avg	FG	FGA	Pct	FG	FGA	Pct	FT	FTA	Pct	Off	Def	Tot	Avg	PF	FO	Α	TO	Blk	Stl	Pts	Avg
2012-13	17	15	395	23.2	38	90	.422	1	1	1.000	3	8	.375	32	45	77	4.5	42	2	6	18	23	7	80	4.7
TOTAL	17	15	395	23.2	38	90	.422	1	1	1.000	3	8	.375	32	45	77	4.5	42	2	6	18	23	7	80	4.7

C V D I	EED CT	ATICTICC -	ACC ONLY
CAN	CEN 31	ALISTICS -	ACC ONLY

									3pt FC	iS					Rebo	ounds	5								
Year	GP	GS	Min	Avg	FG	FGA	Pct	FG	FGA	Pct	FT	FTA	Pct	Off	Def	Tot	Avg	PF	FO	Α	TO	Blk	Stl	Pts	Avg
2012-13	8	6	151	18.9	11	31	.355	0	0	.000	0	1	.000	6	12	18	2.3	23	2	2	5	11	1	22	2.8
TOTAL	8	6	151	18.9	11	31	.355	0	0	.000	0	1	.000	6	12	18	2.3	23	2	2	5	11	1	22	2.8



MONET TELLIER

Guard • 5'11" • Junior

Charlotte, N.C. • East Mecklenburg High School

CAREER/SEASON HIGHS

Career: 31 (2x) last at Maryland (1/26/12) Season: 24 (2x) last vs. Florida State (2/24/13)

Career: 10 (3x) last at Wake Forest (1/13/11) Season: 9 (3x) last vs. Florida Gulf Coast (12/16/12)

Career: 9 vs. Wisconsin (11/28/12)

Season: same

Career: 2 (3x) last vs. Wake Forest (3/1/12) Season: 1 (6x) last at Wake Forest (2/28/13)

Career: 4 (2x) last at St. Mary's (11/25/11) Season: 3 (5x) last at Miami (2/3/13)

Field Goals

Career: 13 vs. William & Mary (11/21/11) Season: 9 (3x) last vs. Florida State (2/24/13)

Field Goal Att.

Career: 24 (2x) last vs. NC State (1/29/12) Season: 17 (3x) last at Clemson (2/17/13)

3-Point Field Goals

Career: 5 at Maryland (1/26/12) Season: 4 at Clemson (2/17/13)

3-Point Field Goal Att.

Career: 13 vs. Clemson (2/3/12) Season: 9 at Clemson (2/17/13)

Free Throws

Career: 10 at Maryland (1/26/12) Season: 9 vs. Wisconsin (11/28/12)

Free Throw Att. Career: 14 vs. UMBC (12/29/11) Season: 9 (2x) last vs. Penn State (12/12/12)

Minutes Played

Career: 40 (4x) last at Clemson (2/17/13) Season: 40 (2x) last at Clemson (2/17/13)

GA	ME-BY-GAME ST	ATI	STICS												
Date	Opponent	GS	FG-FGA	3FG-FGA	FT-FTA	Off	Def	Tot	PF	TP	Α	то	В	s	Min
N9	Old Dominion	*	0-9	0-4	1-2	0	9	9	1	1	2	3	0	1	26
N14	Appalachian State	*	4-9	3-5	1-2	1	3	4	3	12	6	3	0	2	33
N18	at Michigan State	*	1-9	0-1	1-1	1	1	2	1	3	2	4	1	0	13
N25	George Washington	*	8-13	0-1	3-3	1	8	9	2	19	0	7	0	1	36
N28	Wisconsin	*	4-11	0-3	9-9	1	5	6	2	17	9	4	0	3	32
D1	Longwood	*	5-8	1-2	2-2	3	4	7	3	13	8	3	0	0	23
D5	at Richmond	*	7-15	0-1	6-8	0	5	5	2	20	2	7	1	0	40
D12	Penn State	*	5-14	0-1	8-9	2	3	5	1	18	2	2	0	1	38
D16	Florida Gulf Coast	*	0-8	0-1	2-4	5	4	9	5	2	1	1	1	0	30
D22	Wake Forest *	*	9-15	3-4	2-4	3	5	8	0	23	2	4	0	2	36
D28	North Carolina A&T	*	5-11	2-4	0-0	2	5	7	2	12	5	0	1	0	34
D30	Hampton		4-8	0-2	6-7	2	4	6	2	14	2	4	0	1	28
J3	at Virginia *	*	6-13	2-4	6-7	1	3	4	2	20	6	3	0	0	36
J6	at North Carolina *	*	5-8	2-4	0-1	1	1	2	4	12	1	8	0	0	37
J10	Boston College *	*	3-13	1-4	3-5	3	3	6	2	10	1	4	0	2	39
J13	Maryland *	*	4-17	0-3	3-6	3	1	4	3	11	1	2	0	2	27
J16	at Duke *	*	4-12	1-3	1-3	3	3	6	2	10	3	7	0	3	30
J24	at NC State *		3-14	0-3	7-8	1	7	8	1	13	2	5	0	3	31
J27	at Florida State *	*	8-17	0-2	2-3	1	1	2	3	18	1	6	0	3	36
J31	Clemson *	*	4-10	0-2	6-6	2	2	4	2	14	3	2	1	0	34
F3	at Miami *	*	0-2	0-0	2-4	2	6	8	4	2	2	4	0	3	30
F8	at Georgia Tech *	*	9-14	3-4	3-5	2	3	5	2	24	4	4	0	2	33
F10	Virginia *	*	3-16	1-4	3-6	0	6	6	2	10	3	3	0	1	38
F14	Duke *	*	2-8	0-2	0-0	3	1	4	1	4	1	3	0	2	24
F17	at Clemson *	*	6-17	4-9	4-4	2	3	5	3	20	1	5	0	1	40
F22	North Carolina *	*	5-14	3-4	2-6	1	4	5	4	15	8	1	0	1	34
F24	Florida State *	*	9-14	2-3	4-4	1	4	5	0	24	6	2	0	1	36
F28	at Wake Forest *	*	5-13	0-1	4-7	5	3	8	2	14	6	1	1	0	38
M3	Miami *	*	3-11	1-1	3-4	0	3	3	3	10	3	2	0	0	29

CAREER STATISTICS

									3pt FG	is					Rebo	unds									
Year	GP G	S N	/lin	Avg	FG	FGA	Pct	FG	FGA	Pct	FT	FTA	Pct	Off	Def	Tot	Avg	PF	FO	Α	TO	Blk	Stl	Pts	Avg
2010-11	30 1	6 7	59	25.3	88	231	.381	13	41	.317	51	84	.607	40	84	124	4.1	40	0	52	102	7	41	240	8.0
2011-12	30 2	8 10	024	34.1	141	427	.330	43	149	.289	87	126	.690	42	93	135	4.5	74	2	73	117	12	46	412	13.7
2012-13	29 2	6 9	41	32.4	131	343	.382	29	82	.354	94	130	.723	52	110	162	5.6	64	1	93	104	6	35	385	13.3
TOTAL	89 7	0 27	724	30.6	360	1001	.360	85	272	.313	232	340	.682	134	287	421	4.7	178	3	218	323	25	122	1037	11.7

									3pt FG	GS .					Rebo	ounds									
Year	GP	GS	Min	Avg	FG	FGA	Pct	FG	FGA	Pct	FT	FTA	Pct	Off	Def	Tot	Avg	PF	FO	Α	TO	Blk	Stl	Pts	Avg
2010-11	14	7	354	25.3	30	104	.288	4	19	.211	27	50	.540	23	35	58	4.1	18	0	18	46	0	17	91	6.5
2011-12	16	15	557	34.8	69	236	.292	24	106	.226	42	58	.724	23	45	68	4.3	35	1	36	58	5	23	204	12.8
2012-13	18	16	608	33.8	88	228	.386	23	57	.404	55	83	.663	34	59	93	5.2	40	0	54	66	2	26	254	14.1
TOTAL	48	38	1519	31.6	187	568	.329	51	182	.280	124	191	.649	80	139	219	4.6	93	1	108	170	7	66	549	11.4



ALEXIS LLOYD

Guard • 5'9" • Freshman Chicago, Ill. • Whitney Young High School

CAREER/SEASON HIGHS

Career: 11 vs. North Carolina (2/22/13)

Season: same

Rebounds

Career: 4 (3x) last vs. Duke (2/14/13)

Season: same

Career: 3 (2x) last vs. Florida State (2/24/13)

Season: samé

Career: 1 (4x) last at Clemson (2/17/13)

Season: same

Career: 3 at Florida State (1/27/13)

Season: same

Field Goals

Career: 4 vs. North Carolina (2/22/13) Season: same

Field Goal Att.

Career: 9 vs. Old Dominion (11/9/12)

Season: same

3-Point Field Goals

Career: 3 vs. North Carolina (2/22/13)

Season: same

3-Point Field Goal Att.

Career: 5 vs. Old Dominion (11/9/12)

Season: same

Career: 2 vs. Old Dominion (11/9/12)

Season: same

Free Throw Att.

Career: 2 (3x) last vs. Duke (2/14/13)

Season: samé

Minutes Played Career: 29 vs. Duke (2/14/13)

Season: same

GA	ME-BY-GAME ST	ATISTICS												
Date	Opponent	GS FG-FGA	3FG-FGA	FT-FTA	Off	Def	Tot	PF	TP	Α	то	В	s	Min
N9	Old Dominion	0-9	0-5	2-2	1	2	3	2	2	0	3	0	1	14
N14	Appalachian State	3-7	2-4	0-0	2	0	2	1	8	1	0	0	0	15
N18	at Michigan State	1-2	1-1	0-0	0	4	4	2	3	1	2	0	0	13
N25	George Washington	1-5	0-2	0-0	0	4	4	1	2	1	0	0	1	15
N28	Wisconsin	1-5	1-4	0-1	0	1	1	1	3	2	1	0	1	21
D1	Longwood	2-7	2-4	0-0	0	2	2	1	6	0	1	0	0	14
D5	at Richmond	2-2	0-0	0-0	0	0	0	3	4	0	2	0	1	6
D12	Penn State	2-6	1-3	0-1	0	1	1	0	5	1	2	0	1	19
D16	Florida Gulf Coast	1-2	0-0	0-0	1	0	1	0	2	1	1	0	0	4
D22	Wake Forest *	0-0	0-0	0-0	0	0	0	0	0	0	0	0	0	1
D28	North Carolina A&T	0-2	0-0	0-0	0	0	0	0	0	0	0	0	0	3
D30	Hampton	0-2	0-1	0-0	0	0	0	0	0	0	1	0	0	3
13	at Virginia *			Did	Not	Play								
J6	at North Carolina *			Did	Not	Play								
J10	Boston College *	0-1	0-1	0-0	0	0	0	1	0	1	1	0	0	5
J13	Maryland *	0-2	0-0	0-0	0	0	0	1	0	0	0	0	0	5
J16	at Duke *	2-6	0-3	0-2	0	2	2	1	4	1	1	0	1	_17_
J24	at NC State *	* 0-1	0-1	0-0	0	0	0	0	0	0	1	1	0	3
J27	at Florida State *	3-8	2-4	0-0	0	2	2	1	8	0	3	0	3	_12_
J31	Clemson *	0-3	0-2	0-0	0	1	1	2	0	1	3	0	0	_17_
F3	at Miami *	1-5	0-0	0-1	0	0	0	1	2	1	1	0	0	9
F8	at Georgia Tech *	1-2	0-0	0-0	0	2	2	2	2	0	2	1	1	9
F10	Virginia *	2-4	1-1	0-0	0	1	1	2	5	1	2	1	0	16
F14	Duke *	1-7	0-2	1-2	1	3	4	4	3	3	3	0	2	29
F17	at Clemson *	0-0	0-0	0-0	0	0	0	1	0	0	1	1	0	3
F22	North Carolina *	4-6	3-4	0-0	0	1	1	1	11	0	3	0	2	25
F24	Florida State *	2-7	0-2	1-1	0	2	2	1	5	3	2	0	0	24
F28	at Wake Forest *	1-6	0-2	2-4	0	3	3	1	4	1	3	0	1	20
M3	Miami *	1-4	0-3	0-0	1	1	2	2	2	2	2	0	1	24

CAREER STATISTICS

									3pt FG	is					Rebo	unds	;								
Year	GP	GS	Min	Avg	FG	FGA	Pct	FG	FGA	Pct	FT	FTA	Pct	Off	Def	Tot	Avg	PF	FO	Α	TO	Blk	Stl	Pts	Avg
2012-13	27	1	340	12.6	31	111	.279	13	49	.265	6	14	.429	6	32	38	1.4	32	0	21	41	4	16	81	3.0
ΤΩΤΔΙ	27	1	340	12.6	31	111	279	13	49	265	6	14	429	6	32	38	1 4	32	Ω	21	41	4	16	81	3.0

١D	F 6	р ст	\sim	CTIC	C - A	\mathbf{c}	NIV
 •					, , ,		

PAGE 20

									3pt FG	is					Rebo	unds										
Year	GP	GS	Min	Avg	FG	FGA	Pct	FG	FGA	Pct	FT	FTA	Pct	Off	Def	Tot	Avg	PF	FO	Α	TO	Blk	Stl	Pts	Avg	
2012-13	16	1	219	13.7	18	62	.290	6	25	.240	4	10	.400	2	18	20	1.3	21	0	14	28	4	11	46	2.9	
ΤΩΤΔΙ	16	1	219	12 7	12	62	290	6	25	240	1	10	400	2	12	20	1 2	21	Λ	1/1	28	1	11	46	29	



KELSEY CONYERS

Guard • 5'9" • Sophomore Chesterfield, Va. • Cosby High School

CAREER/SEASON HIGHS

Career Highs

Points: 5 vs. Minnesota (11/26/11) Season: 3 vs. George Washington (11/25/12)

Rebounds

Career: 4 (2x) last at Duke (2/15/12) Season: 1 vs. Florida State (2/24/13)

Career:2 vs. Clemson (2/3/12) Season: 1 at Michigan State (11/18/12)

Career: 1 at Wake Forest (2/26/12)

Season:

Steals

Career: 4 at UCF (12/18/11) Season: 1 vs. Wake Forest (12/22/12)

Career: 2 (2x) last at UCF (12/18/11) Season: 1 vs. George Washington (11/25/12)

Field Goal Att.

Career: 4 (3x) last at Miami (1/23/12) Season: 1 (3x) last vs. Wisconsin (11/28/12)

3-Point Field Goals

Career: 1 (4x) last vs. George Washington (11/25/12) Season: 1 vs. George Washington (11/25/12)

3-Point Field Goal Att.

Career: 2 (4x) last at Miami (1/23/12)

Season: 1 (4x) last vs. N.C. A&T (12/28/12)

Free Throws Career: 2 vs. UMBC (12/29/11)

Season: 1 vs. Hampton (12/30/12)

Free Throw Att.

Career: 4 vs. UMBC (12/29/11) Season: 2 (2x) last vs. Hampton (12/30/12)

Minutes Played

Career: 24 (2x) last vs. Duke (1/15/12)

Season: 5 (2x) last at Michigan State (11/18/12)

GA	ME-BY-GAME ST	ATISTICS												
Date	Opponent	GS FG-FGA	3FG-FGA	FT-FTA	Off	Def	Tot	PF	TP	Α	то	В	s	Min
N9	Old Dominion	0-1	0-0	0-0	0	0	0	1	0	0	1	0	0	5
N14	Appalachian State			Did	Not	Play								
N18	at Michigan State	0-0	0-0	0-0	0	0	0	1	0	1	2	0	0	5
N25	George Washington	1-1	1-1	0-0	0	0	0	0	3	0	1	0	0	1
N28	Wisconsin	0-1	0-1	0-0	0	0	0	0	0	0	0	0	0	3
D1	Longwood	0-0	0-0	0-2	0	0	0	1	0	0	1	0	0	4
D5	at Richmond			Did	Not	Play								
D12	Penn State			Did	Not	Play								
D16	Florida Gulf Coast			Did	Not	Play								
D22	Wake Forest *	0-0	0-0	0-0	0	0	0	0	0	0	0	0	1	1
D28	North Carolina A&T	0-1	0-0	0-0	0	0	0	1	0	0	0	0	0	2
D30	Hampton	0-0	0-0	1-2	0	0	0	0	1	0	0	0	0	0+
J3	at Virginia *			Did	Not	Play								
J6	at North Carolina *			Did	Not	Play								
J10	Boston College *			Did	Not	Play								
J13	Maryland *			Did	Not	Play								
J16	at Duke *			Did	Not	Play								
J24	at NC State *			Did	Not	Play								
J27	at Florida State *			Did	Not	Play								
J31	Clemson *			Did	Not	Play								
F3	at Miami *			Did	Not	Play								
F8	at Georgia Tech *			Did	Not	Play								
F10	Virginia *			Did	Not	Play								
F14	Duke *			Did	Not	Play								
F17	at Clemson *			Did	Not	Play								
F22	North Carolina *	0-0	0-0	0-0	0	0	0	0	0	0	1	0	0	2
F24	Florida State *	0-0	0-0	0-0	0	1	1	0	0	0	0	0	0	2
F28	at Wake Forest *			Did	Not	Play								
M3	Miami *			Did	Not	Play								


CAREER STATISTICS


									3pt FG	GS .					Rebo	ounds	;								
Year	GP	GS	Min	Avg	FG	FGA	Pct	FG	FGA	Pct	FT	FTA	Pct	Off	Def	Tot	Avg	PF	FO	Α	TO	Blk	Stl	Pts	Avg
2011-12	29	2	319	11.0	7	37	.189	3	18	.167	4	15	.267	15	17	32	1.1	28	0	12	21	1	14	21	0.7
2012-13	10	0	25	2.5	1	4	.250	1	2	.500	1	4	.250	0	1	1	0.1	4	0	1	6	0	1	4	0.4
TOTAL	39	2	344	8.8	8	41	.195	4	20	.200	5	19	.263	15	18	33	0.8	32	0	13	27	1	15	25	0.6

									3pt FG	is .					Rebo	ounds									
Year	GP	GS	Min	Avg	FG	FGA	Pct	FG	FGA	Pct	FT	FTA	Pct	Off	Def	Tot	Avg	PF	FO	Α	TO	Blk	Stl	Pts	Avg
2011-12	15	1	166	11.1	2	18	.111	1	9	.111	1	4	.250	7	10	17	1.1	15	0	5	12	1	5	6	0.4
2012-13	3	0	5	1.7	0	0	.000	0	0	.000	0	0	.000	0	1	1	0.3	0	0	0	1	0	1	0	0.0
TOTAL	18	1	171	95	2	18	111	1	9	111	1	4	250	7	11	18	1.0	15	Ο	5	13	1	6	6	0.3

GAME-BY-GAME COMPARISON

Mignorn Mignor					SCORII	NG		TOTA	L	;	3-PTR	s				REBOL	JNDS					
VACINGINIATE 11/441/2 71-68 W 28 A3 A3 28 B A3 A3 B B A3 A3 B B A3 A3	Opponent	Date	Score	W/L	1st 2nd O	T Mar	FG	FGA	Pct	FG	FGA	Pct	FT	FTA	Pct.	Reb.	Mar	Α	то	Blk	Stl	Fouls
View Name Name Name Name Name Name Name Name	VIRGINIA TECH	11/9/12	35-55	L	13 22	-20	14	56	.250	0	12	.000	7	11	.636	37	-10	7	16	3	7	17
	vs. Old Dominion				21 34		19	54	.352	6	18	.333	11	18	.611	47		11	16	4	7	13
Machina Mach	VIRGINIA TECH	11/14/12	71-68	W	28 43	+3	28	59	.475	9	17	.529	6	8	.750	31	+6	21	14	2	4	21
Michical Part Michical Par	vs. Appalachian St	ate			31 37		20	44	.455	8	18	.444	20	23	.870	25		15	14	5	7	14_
VIRGINIA TECH 11/25/12 9-31 W 26 15 49 21 52 404 18 125 27 27 27 27 27 7 7 7	VIRGINIA TECH	11/18/12	29-57	L	16 13	-28	11	43	.256	4	10	.400	3	3	1.000	33	-1	7	21	4	4	19
No. 1.00 1	at Michigan State				30 27		22	52	.423	4	14	.286	9	18	.500	34		15	8	0	9	8
Medium	VIRGINIA TECH	11/25/12	50-31	W	26 15	+19	21	52	.404	1	8	.125	7	11	.636	44	+17	12	19	4	5	17
VINCINIAN TECH 12/1/12 73-58 VINCINIAN TECH	vs. George Washir	ngton			15 16		11	45	.244	3	8	.375	6	22	.273	27		7	17	5	6	12
VIRGINIA TECH 12/4/12 73-58 W 28 45 45 29 58 500 6 9 444 11 17 647 36 45 25 19 3 6 79 19 19 19 19 19 19 19	VIRGINIA TECH	11/28/12	47-38	W	19 28	+9	17	48	.354	2	14	.143	11	15	.733	36	+6	13	19	2	6	13
VERNINA TECH 12/51/2 51-65 2 22 14 18 44 409 18 3 33 18 21 605 18 21 605 18 18 18 18 19 18 18 18	vs. Wisconsin				20 18		15	50	.300	2	19	.105	6	8	.750	30		8	18	1	5	16
Marchina Heart 12/54/2 51-65 1.5 2.5	VIRGINIA TECH	12/1/12	73-58	W	28 45	+15	29	58	.500	4	9	.444	11	17	.647	36	+5	25	19	3	6	19
MRIGNIAN PROMISTRE 1711/171 21-06 1.0	vs. Longwood				26 32		20	54	.370	8	22	.364	10	13	.769	31		10	24	1	7	21_
NEGINIA TECH 12/12/12 14-60 L 21 20 20 29 38 28 29 30 12 23 33 30 37 38 48 17 38 38 39 39 50 50 39 39 39 50 50 39 39 39 39 50 50 39 39 39 30 50 30 30 30 30 30 30	VIRGINIA TECH	12/5/12	51-65	L	29 22	-14	18	44	.409	1	3	.333	14	21	.667	27	+1	8	17	3	6	17
Mathematical Math	at Richmond				41 24		22	47	.468	9	14	.643	12	14	.857	26		16	18	2	9	16
NEGINIA TECH 12/2/12 73-52 35 28 28 28 28 28 28 28 2	VIRGINIA TECH	12/12/12	41-60	L	21 20	-19	14	54	.259	3	12	.250	10	12	.833	30	-19	7	16	6	7	13
VIRGINIA TECH 12/22/12 73-52 W 35 38 *21 29 55 52 73 31 10 30 30 12 18 667 38 *12 21 71 43 73 74 74 75 74 75 75 74 75 75	vs. #11/10 Penn Si	tate			28 32		23	60	.383	4	12	.333	10	13	.769	49		8	17	3	8	13
NEGINIA TECH 12/21/12 73-52 W 35 38 94-11 29 55 527 3 10 300 12 18 667 38 942 21 7 4 8 71 72 73 74 74 75 75 75 75 75 75	VIRGINIA TECH	12/16/12	56-63	L	24 32	-7	24	61	.393	0	5	.000	8	17	.471	37	+6	14	12	6	7	19
VIRGINIA TECH 1/2/3/12 25-45 W 31 27 419 26 60 430 41 3 308 8 21 381 26 7 15 3 7 18 19 19 19 19 19 19 19	vs. Florida Gulf Co	ast			35 28		20	46	.435	6	19	.316	17	23	.739	31		13	17	1	5	14_
NGRIMA TECH 1/2/8/12 58-39 W 31 27 419 26 60 433 41 33 308 2 2 1,000 48 422 15 15 3 6 17 17 18 18 19 19 19 19 19 19	VIRGINIA TECH	12/22/12	73-52	W	35 38	+21	29	55	.527	3	10	.300	12	18	.667		+12	22	17	4	8	21
VIRGINIA TECH 1/3/13 2/5-4 1/4 1	vs. Wake Forest				20 32		20	54	.370	4	13	.308	8	21	.381	26		7	15	3	7	18
Vicinital Tech 12/30/12 55-45 W 10 45 +10 16 48 334 1 10 100 22 29 759 38 +0 10 14 7 9 17 17 18 19 19 18 19 19 18 19 19	VIRGINIA TECH	12/28/12	58-39	W	31 27	+19	26	60	.433	4	13	.308	2	2	1.000	48	+22	15	15	3	6	17
SHAMPHON 1/3/13 38-5 1.5 38-5 38	vs. North Carolina	A&T			18 21		11	45	.244	2	10	.200	15	23	.652	26		1	13	2	11	11
VIRGINIA TECH 1/3/13 48-52 L 14 34 -4 18 47 383 2 5 400 10 11 909 28 -5 12 15 0 1 1 1 1 1 1 1 1 1	VIRGINIA TECH	12/30/12	55-45	W	10 45	+10	16	48	.333	1	10	.100	22	29	.759	38	+0	10	14	7	9	17
VIRGINIATECH 1/6/13 45-88 1.2 2.2 2.3 3.1 4.8 4.8 4.9 2.5 7.1 4.8 4.8 4.9 2.5 7.1 4.8 4.	vs. Hampton				17 28		17	58	.293	6	13	.462	5	13	.385	38		7	17	6	6	22
VRGINIATECH 1/6/13 45-48 L 22 23 -3 18 43 .419 2 7 .286 7 12 .583 29 -3 10 24 4 8 18 at #15/23 North Carolina 22 26 16 48 .333 2 13 .154 14 21 .667 32 9 20 2 13 16 VRGINIATECH 1/10/13 46-53 1 16 30 -7 14 51 .275 1 11 .091 17 25 .680 40 +10 7 15 3 4 19 9 .80 12 19 9 .80 12 13 4 19 9 .80 12 19 9 .80 12 13 16 VRGINIATECH 1/10/13 46-53 1 16 30 -7 14 51 .275 1 11 .091 17 25 .680 40 +10 7 15 3 4 19 9 .80 15 15 .80 15	VIRGINIA TECH	1/3/13	48-52	L	14 34	-4	18	47	.383	2	5	.400	10	11	.909	28	-5	12	15	0	1	18
NRGINIA TECH 1/10/13 45-74 1.5 2.5 2.6 1.6 3.0 2.7 1.4 5.1 2.75 1.1 1.5 3.0 2.5 3.0	at Virginia				24 28		19	48	.396	2	11	.182	12	18	.667	33		5	13	0	11	13
VIRGINIA TECH 1/10/13 46-53 L 16 30 -7 14 51 .275 1 11 .091 17 25 .680 40 +10 7 15 3 4 19 \ \ \ \ \ \ \ \ \ \ \ \ \ \ \ \ \ \	VIRGINIA TECH	1/6/13	45-48	L	22 23	-3	18	43	.419	2	7	.286	7	12	.583	29	-3	10	24	4	8	18
VRGINATECH 1/31/31 45-74 L 22 23	at #15/23 North C	arolina			22 26		16	48	.333	2	13	.154	14	21	.667	32		9	20	2	13	16
VIRGINIA TECH 1/13/13 45-74 L 22 23 -29 19 68 279 0 8 .000 7 15 .467 33 -10 9 11 2 10 15 15 \(\) \\(\) \	VIRGINIA TECH	1/10/13	46-53	L	16 30	-7	14	51	.275	1	11	.091	17	25	.680	40	+10	7	15	3	4	19
VIRGINIA TECH 1/16/13 26-58 L 12 14 32 25 32 32 34 34 34 35 35 35 35 35	vs. Boston College	!			28 25		18	46	.391	5	15	.333	12	19	.632	30		14	13	0	5	21
VIRGINIA TECH 1/16/13 26-58 L 12 14 -32 12 45 267 1 7 143 1 10 1.00 34 -15 6 27 4 7 15 15 14 14 14 14 14 14	VIRGINIA TECH	1/13/13	45-74	L	22 23	-29	19	68	.279	0	8	.000	7	15	.467	33	-10	9	11	2	10	15
State Stat	vs. #10/10 Maryla	nd			37 37		27	50	.540	6	8	.750	14	18	.778	43		19	22	5	3	16
VIRGINIA TECH 1/24/13 39-58 L 18 21 -19 14 53 .264 1 10 .100 10 13 .769 36 -4 9 19 5 10 18 at NC State	VIRGINIA TECH	1/16/13	26-58	L	12 14	-32	12	45	.267	1	7	.143	1	10	.100	34	-15	6	27	4	7	15
AT NC State 1,0 2,	at #4/4 Duke				29 29		23	65	.354	2	9	.222	10	17	.588	49		8	16	5	19	12
VIRGINIA TECH 1/27/13 56-70 L 30 26 -14 25 66 379 4 11 364 2 3 .667 39 +4 10 23 3 12 22 at #22/21 Florida State 34 36 25 55 .455 1 7 .143 19 27 .704 35 11 17 3 10 10 VIRGINIA TECH 1/31/13 37-47 L 15 22 -10 14 56 .250 1 16 .063 8 11 .727 42 +6 10 18 5 5 16 VIRGINIA TECH 2/3/13 42-68 L 23 19 -26 16 51 .314 0 7 .000 10 15 .667 39 -8 10 20 3 6 15 at Miami 39 29 .25 71 .352 5 21 .238 13 17 .765 47 14 10 2 3 1 6 15 at Georgia Tech 33 28 .24 25 .47 .532 7 10 .700 6 16 .375 8 13 .41 1 18 18 18 4 7 .15 at Georgia Tech 33 28 .24 25 .47 .532 7 10 .700 6 16 .375 31 +1 18 18 18 4 7 .15 at Georgia Tech 2/10/13 47-50 L 30 17 -3 16 52 .308 7 15 .467 8 13 .615 34 -2 9 10 .7 3 17 VIRGINIA TECH 2/14/13 33-77 L 14 19 -44 15 54 .268 19 48 .369 2 12 .167 10 20 .500 36 .7 11 5 6 6 10 .10 VIRGINIA TECH 2/17/13 46-51 L 25 21 .5 15 .50 .300 5 18 .278 11 17 .647 35 .43 44 .7 15 .8 12 .10 VIRGINIA TECH 2/17/13 46-51 L 25 21 .5 15 .50 .300 5 18 .278 11 17 .647 35 .43 44 .7 15 .8 12 .10 VIRGINIA TECH 2/21/13 50-72 L 24 26 .22 19 56 .339 7 15 .467 20 24 .833 44 .1 12 11 21 1 11 21 .1 VIRGINIA TECH 2/21/13 50-72 L 24 26 .22 19 56 .339 7 15 .467 5 14 .357 35 .43 14 .1 11 11 21 .1 11 21 .1 VIRGINIA TECH 2/21/13 71-52 W 33 38 .419 28 .60 .467 4 11 .364 9 17 .529 30 .22 12 .21 5 1 11 .21 .21 .21 .21 .21 .21 .22 .22 .2	VIRGINIA TECH	1/24/13	39-58	L	18 21	-19	14	53	.264	1	10	.100	10	13	.769	36	-4	9	19	5	10	18
STATE STAT	at NC State				30 28		20	55	.364	7	12	.583	11	16	.688	40		12	15	4	11	11_
VIRGINIA TECH 1/31/13 37-47 L 15 22 -10 14 56 .250 1 16 .063 8 11 .727 42 +6 10 18 5 5 16 ys. Clemson 2/1 26 18 49 .367 3 8 .375 8 20 .400 36 12 13 1 8 13 VIRGINIA TECH 2/3/13 42-68 L 23 19 -26 16 51 .314 0 7 .000 10 15 .667 39 -8 10 20 3 6 15 at Miami 39 29 25 71 .352 5 21 .238 13 17 .765 47 14 10 2 10 16 VIRGINIA TECH 2/8/13 63-61 W 31 32 +2 25 47 .532 7 10 .700 6 16 .375 31 +1 18 18 4 7 .15 at Georgia Tech 33 28 24 55 .436 4 11 .364 9 17 .529 30 13 13 13 2 13 14 VIRGINIA TECH 2/10/13 47-50 L 30 17 -3 16 52 .308 7 15 .467 8 13 .615 34 -2 9 10 7 3 17 ys. Virginia 24 26 19 48 .396 2 12 .167 10 20 .500 36 7 11 5 6 16 VIRGINIA TECH 2/14/13 33-77 L 14 19 -44 15 54 .278 2 13 .154 1 4 .250 25 .19 8 23 5 7 19 ys. #15/4 Duke 40 37 25 54 .463 7 15 .467 20 24 .833 44 15 18 6 10 10 10 VIRGINIA TECH 2/17/13 46-51 L 25 21 -5 15 50 .300 5 18 .278 11 17 .647 35 +3 11 21 1 11 21 at Clemson 17 34 17 VIRGINIA TECH 2/22/13 50-72 L 24 26 -22 19 56 .339 7 15 .467 5 14 .357 35 -6 12 14 2 5 19 ys. #16/17 North Carolina 40 32 24 26 .24 58 .414 9 17 .529 15 25 .600 41 18 18 10 7 3 17 VIRGINIA TECH 2/24/13 71-52 W 33 38 +19 28 60 .467 4 11 .564 11 .573 34 4 +7 19 12 0 4 14 ys. #19/20 Florida State 22 30 21 64 .328 31 31 .231 7 .555 34 .67 37 66 11 5 .34 5 20 3 5 18 VIRGINIA TECH 2/28/13 62-52 W 26 36 +10 24 55 .436 4 8 .500 10 18 .556 40 +2 13 16 2 7 15 at Wake Forest 4 .834 4 .845 18 54 .845 18 .500 10 18 .556 40 +2 13 16 2 7 15 at Wake Forest 5 .848 40 4 .850 10 .300 15 23 .652 34 -14 9 12 4 6 19 VIRGINIA TECH 2/28/13 62-52 W 26 36 +10 24 55 .436 4 8 .500 10 18 .556 40 +2 13 16 2 7 15 at Wake Forest 5 .848 40 4 8 .500 10 18 .556 40 +2 13 16 2 7 15 at Wake Forest 5 .848 40 4 8 .500 10 18 .556 40 +2 13 16 2 7 15 at Wake Forest 5 .848 40 4 8 .500 10 18 .556 40 +2 13 16 2 7 15 at Wake Forest 5 .848 40 4 8 .500 10 18 .556 40 -2 4 5 12 4 6 6 19	VIRGINIA TECH	1/27/13	56-70	L	30 26	-14	25	66	.379	4	11	.364	2	3	.667	39	+4	10	23	3	12	22
VS. Clemson 21 26 18 49 3.67 3 8 3.75 8 20 400 36 12 13 1 8 13 VIRGINIA TECH 2/3/13 42-68 L 23 19 -26 16 51 314 0 7 0.00 10 15 6.67 39 -8 10 20 3 6 15 MIRGINIA TECH 2/8/13 63-61 W 31 32 +2 25 47 532 7 10 700 6 16 3.75 31 41 18 18 4 7 15 MIRGINIA TECH 2/9/10 47-50 L 33 28 -2 25 430 47 53 46 9 17 520 30 13 13 13 13 12 13 14 15 46 15 46 10 40 50 40 50<	at #22/21 Florida	State			34 36		25	55	.455	1	7	.143	19	27	.704	35		11	17	3	10	10
VIRGINIA TECH 2/3/13 42-68 L 23 19 -26 16 51 .314 0 7 .000 10 15 .667 39 -8 10 20 3 6 15 at Miami 39 29 25 71 .352 5 21 .238 13 17 .765 47 14 10 2 10 16 VIRGINIA TECH 2/8/13 63-61 W 31 32 +2 25 47 .532 7 10 .700 6 16 .375 31 +1 18 18 4 7 15 at Georgia Tech 33 28 24 55 .436 4 11 .364 9 17 .529 30 13 13 2 13 14 VIRGINIA TECH 2/10/13 47-50 L 30 17 -3 16 52 .308 7 15 .467 8 13 .615 34 -2 9 10 7 3 17 vs. Virginia 24 26 19 48 .396 2 12 .167 10 20 .500 36 7 11 5 6 10 10 VIRGINIA TECH 2/17/13 33-77 L 14 19 -44 15 54 .278 2 13 .154 1 4 .250 25 -19 8 23 5 7 19 vs. #5/4 Duke 40 37 25 54 .463 7 15 .467 20 24 .833 44 15 18 6 10 10 VIRGINIA TECH 2/17/13 46-51 L 25 21 -5 15 50 .300 5 18 .278 11 17 .647 35 +3 11 21 1 11 21 at Clemson 40 32 24 26 -22 19 56 .339 7 15 .467 5 14 .357 35 -6 12 14 2 5 19 vs. #16/17 North Carolina 40 32 24 26 -22 19 56 .339 7 15 .467 5 14 .357 35 -6 12 14 2 5 19 vs. #16/17 North Carolina 40 32 24 26 .24 58 .414 9 17 .529 15 .55 .600 41 18 10 7 3 17 VIRGINIA TECH 2/24/13 71-52 W 33 38 +19 28 60 .467 4 11 .364 11 15 .733 44 +7 19 12 0 4 14 Vs. #16/17 North Carolina 40 32 24 55 .436 4 8 .500 10 18 .556 40 +2 13 16 2 7 15 at Wake Forest 18 34 18 58 .310 3 11 .273 13 17 .765 38 5 5 20 3 5 18 UVIRGINIA TECH 2/28/13 62-52 W 26 36 +10 24 55 .436 4 8 .500 10 18 .556 40 +2 13 16 2 7 15 at Wake Forest 18 34 18 58 .310 3 11 .273 13 17 .765 38 5 5 20 3 5 18 UVIRGINIA TECH 3/3/13 46-64 L 23 23 -18 14 55 .255 3 10 .300 15 23 .652 34 -14 9 12 4 6 6 19	VIRGINIA TECH	1/31/13	37-47	L	15 22	-10	14	56	.250	1	16	.063	8	11	.727	42	+6	10	18	5	5	16
at Miami 39 29 25 71 352 5 21 238 13 17 765 47 14 10 2 10 16 VIRGINIA TECH 2/8/13 63-61 W 31 32 +2 25 47 .532 7 10 .700 6 16 .375 31 +1 18 18 4 7 15 at Georgia Tech	vs. Clemson				21 26		18	49	.367	3	8	.375	8	20	.400	36		12	13	1_	8	13_
VIRGINIA TECH 2/8/13 63-61 W 31 32 +2 25 47 .532 7 10 .700 6 16 .375 31 +1 18 18 4 7 15 at Georgia Tech	VIRGINIA TECH	2/3/13	42-68	L		-26	16	51	.314	0	7	.000	10	15	.667	39	-8	10	20	3	6	15
at Georgia Tech 33 28 24 55 436 4 11 364 9 17 529 30 13 2 13 14 VIRGINIA TECH 2/10/13 47-50 L 30 17 -3 16 52 308 7 15 467 8 13 615 34 -2 9 10 7 3 17 vs. Virginia - 24 26 19 48 396 2 12 167 10 25 -19 8 23 5 7 19 vs. #S6/4 Duke - 40 37 25 54 463 7 15 467 20 24 833 44 -15 18 6 10 10 VIRGINIA TECH 2/17/13 46-51 L 25 21 -5 15 50 300 5 18 27 15 46 20 800 <t< td=""><td>at Miami</td><td></td><td></td><td></td><td>39 29</td><td></td><td>25</td><td>71</td><td>.352</td><td>5</td><td>21</td><td>.238</td><td>13</td><td>17</td><td>.765</td><td>47</td><td></td><td>14</td><td>10</td><td>2</td><td>10</td><td>16_</td></t<>	at Miami				39 29		25	71	.352	5	21	.238	13	17	.765	47		14	10	2	10	16_
VIRGINIA TECH 2/10/13 47-50 L 30 17 -3 16 52 308 7 15 .467 8 13 .615 34 -2 9 10 7 3 17 vs. Virginia	VIRGINIA TECH	2/8/13	63-61	W	31 32	+2	25		.532	7	10	.700	6	16	.375	31	+1	18	18	4	7	15
VS. Virginia 24 26 19 48 396 2 12 167 10 20 500 36 7 11 5 6 16 VIRGINIA TECH 2/14/13 33-77 L 14 19 -44 15 54 278 2 13 154 1 4 250 25 -19 8 23 5 7 19 VS. #5/4 Duke	at Georgia Tech						24			4		.364	9	17	.529	30		13	13	2	13	14_
VIRGINIA TECH	VIRGINIA TECH	2/10/13	47-50	L	30 17	-3	16	52	.308	7	15	.467	8	13	.615	34	-2	9	10	7	3	17
VS. #5/4 Duke 40 37 25 54 .463 7 15 .467 20 24 .833 44 15 18 6 10 10 VIRGINIA TECH 2/17/13 46-51 L 25 21 -5 15 50 .300 5 18 .278 11 17 .647 35 +3 11 21 11 21 21 21 11 21 21 21 11 21 21 21 11 21 <td>vs. Virginia</td> <td></td> <td></td> <td></td> <td>24 26</td> <td></td> <td>19</td> <td>48</td> <td>.396</td> <td>2</td> <td>12</td> <td>.167</td> <td>10</td> <td>20</td> <td>.500</td> <td>36</td> <td></td> <td>7</td> <td>11</td> <td>5</td> <td>6</td> <td>16_</td>	vs. Virginia				24 26		19	48	.396	2	12	.167	10	20	.500	36		7	11	5	6	16_
VIRGINIA TECH 2/17/13 46-51 L 25 21 -5 15 50 .300 5 18 .278 11 17 .647 35 +3 11 21 1 11 21 at Clemson 17 34 17 42 .405 1 3 .250 16 20 .800 32 12 21 5 4 16 VIRGINIA TECH 2/22/13 50-72 L 24 26 -22 19 56 .339 7 15 .467 5 14 .357 35 -6 12 14 2 5 19 viriginia TECH 2/22/13 50-72 L 24 26 -22 19 56 .339 7 15 .467 5 14 .357 35 -6 12 14 2 5 19 viriginia TECH 2/24/13 71-52 W 33 38	VIRGINIA TECH	2/14/13	33-77	L	14 19	-44	15	54	.278	2	13	.154	1	4	.250	25	-19	8	23	5	7	19
at Clemson 17 34 17 42 .405 1 3 .250 16 20 .800 32 12 21 5 4 16 VIRGINIA TECH 2/22/13 50-72 L 24 26 -22 19 56 .339 7 15 .467 5 .14 .357 35 -6 12 14 2 5 .19 viriginia Tech 2/24/13 71-52 W 33 38 +19 28 60 .467 4 11 .364 11 .15 .733 .44 +7 19 12 0 4 14 viriginia Tech 2/24/13 71-52 W 33 38 +19 28 .60 .467 4 11 .364 .11 .5 .733 .44 +7 .19 .12 .0 .4 .14 .9 .23 .23 .15 .48 .23 .23	vs. #5/4 Duke						25			7			20			44				6		10_
VIRGINIA TECH 2/22/13 50-72 L 24 26 -22 19 56 .339 7 15 .467 5 14 .357 35 -6 12 14 2 5 19 vs. #16/17 North Carolina 40 32 24 58 .414 9 17 .529 15 25 .600 41 18 10 7 3 17 VIRGINIA TECH 2/24/13 71-52 W 33 38 +19 28 60 .467 4 11 .364 11 15 .733 44 +7 19 12 0 4 14 vs. #19/20 Florida State 22 30 21 64 .328 3 13 .231 7 15 .467 37 6 11 5 3 15 VIRGINIA TECH 2/28/13 62-52 W 26 36 +10 24 55 .436 4	VIRGINIA TECH	2/17/13	46-51	L	25 21	-5	15	50	.300	5	18	.278	11	17	.647	35	+3	11	21	1	11	21
VIRGINIA TECH 2/24/13 71-52 W 33 38 +19 28 60 .46 11 15 .733 .44 +7 19 12 0 4 14 9 17 .529 15 .500 .41 18 10 7 3 17 VIRGINIA TECH 2/24/13 71-52 W 33 38 +19 28 .60 .467 4 11 .364 11 .15 .733 .44 +7 19 12 0 4 14 9 17 .324 11 .364 11 .15 .733 .44 +7 19 12 0 4 14 9 17 .324 .323 .31 .323 .31 .323 .31 .323 .31 .323 .323 .323 .323 .323 .323 .323 .323 .323 .323 .323 .323 .323 .323 .323 .323 <td>at Clemson</td> <td></td> <td></td> <td></td> <td>17 34</td> <td></td> <td>17</td> <td>42</td> <td>.405</td> <td>1</td> <td>3</td> <td>.250</td> <td>16</td> <td>20</td> <td>.800</td> <td>32</td> <td></td> <td>12</td> <td>21</td> <td>5</td> <td>4</td> <td>16_</td>	at Clemson				17 34		17	42	.405	1	3	.250	16	20	.800	32		12	21	5	4	16_
VIRGINIA TECH 2/24/13 71-52 W 33 38 +19 28 60 .467 4 11 .364 11 15 .733 44 +7 19 12 0 4 14 vs. #19/20 Florida State 22 30 21 64 .328 3 13 .231 7 15 .467 37 6 11 5 3 15 VIRGINIA TECH 2/28/13 62-52 W 26 36 +10 24 55 .436 4 8 .500 10 18 .556 40 +2 13 16 2 7 15 at Wake Forest 18 34 18 58 .310 3 11 .273 13 17 .765 38 5 20 3 5 18 VIRGINIA TECH 3/3/13 46-64 L 23 23 -18 14 55 .255 3	VIRGINIA TECH	2/22/13	50-72	L	24 26	-22	19	56	.339	7	15	.467	5	14	.357	35	-6	12	14	2	5	19
vs. #19/20 Florida State 22 30 21 64 .328 3 13 .231 7 15 .467 37 6 11 5 3 15 VIRGINIA TECH 2/28/13 62-52 W 26 36 +10 24 55 .436 4 8 .500 10 18 .556 40 +2 13 16 2 7 15 at Wake Forest 18 34 18 58 .310 3 11 .273 13 17 .765 38 5 20 3 5 18 VIRGINIA TECH 3/3/13 46-64 L 23 23 -18 14 55 .255 3 10 .300 15 23 .652 34 -14 9 12 4 6 19	vs. #16/17 North (Carolina			40 32		24	58	.414	9	17	.529	15	25	.600	41		18	10	7	3	17_
VIRGINIA TECH 2/28/13 62-52 W 26 36 +10 24 55 .436 4 8 .500 10 18 .556 40 +2 13 16 2 7 15 at Wake Forest 18 34 18 58 .310 3 11 .273 13 17 .765 38 5 20 3 5 18 VIRGINIA TECH 3/3/13 46-64 L 23 23 -18 14 55 .255 3 10 .300 15 23 .652 34 -14 9 12 4 6 19	VIRGINIA TECH	2/24/13	71-52	W	33 38	+19	28	60	.467	4	11	.364	11	15	.733	44	+7	19	12	0	4	14
<u>at Wake Forest</u> 18 34 18 58 .310 3 11 .273 13 17 .765 38 5 20 3 5 18 VIRGINIA TECH 3/3/13 46-64 L 23 23 -18 14 55 .255 3 10 .300 15 23 .652 34 -14 9 12 4 6 19	vs. #19/20 Florida	State								3			7			37						<u>15</u>
VIRGINIA TECH 3/3/13 46-64 L 23 23 -18 14 55 .255 3 10 .300 15 23 .652 34 -14 9 12 4 6 19	VIRGINIA TECH	2/28/13	62-52	W	26 36	+10	24	55	.436	4	8	.500	10	18	.556	40	+2	13	16	2	7	15
	at Wake Forest				18 34		18	58	.310	3	11	.273	13	17	.765	38		5	20	3	5	18_
vs. Miami 19 45 19 56 .339 4 12 .333 22 26 .846 48 12 14 2 3 20	VIRGINIA TECH	3/3/13	46-64	L	23 23	-18	14	55	.255	3	10	.300	15	23	.652	34	-14	9	12	4	6	19
	vs. Miami				19 45		19	56	.339	4	12	.333	22	26	.846	48		12	14	2	3	20






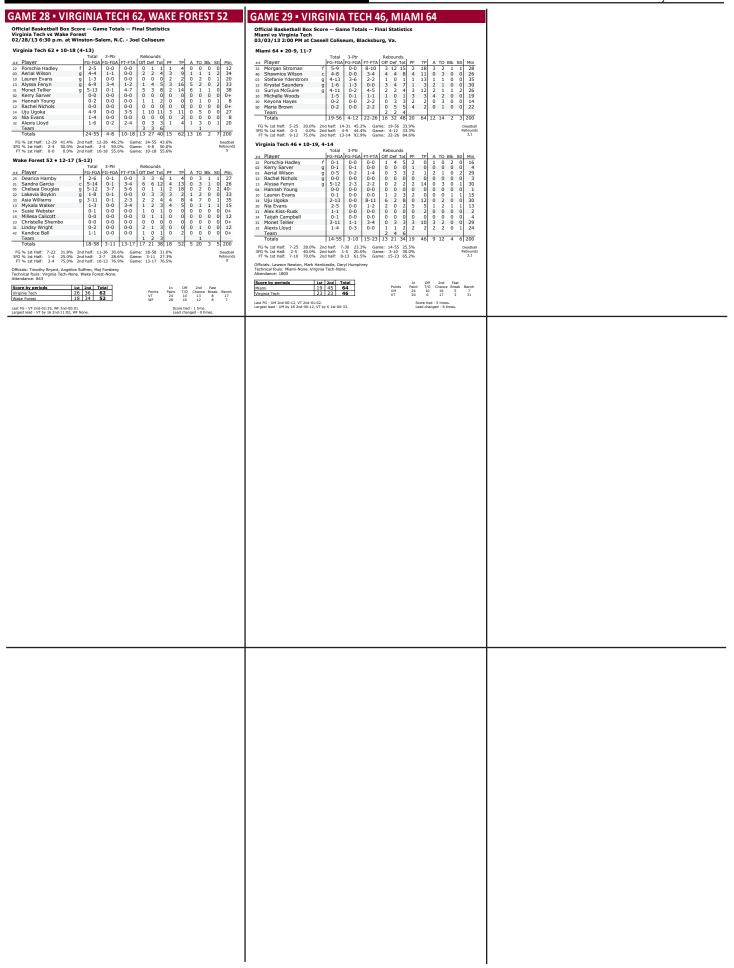
Last FG - MD 2nd-02:05, VT 2nd-02:29. Largest lead - MD by 29 2nd-02:58, VT None

Last FG - VT 2nd-01:51, DUKE 2nd-00:17. Largest lead - VT None, DUKE by 35 2nd-04:52.

Last FG - VT 2nd-00:25, ST 2nd-01:02. Largest lead - VT None, ST by 21 2nd-00:35.

Score tied - 1 time.





Blocked Shots

Opponent - GAME HIGHS

Turnovers

Fouls

Fouls

at Michigan State (11/18/12) at North Carolina (1/6/13)

at Michigan State (11/18/12)

OLD DOMINION (11/09/12) at Miami (2/3/13) MARYLAND (1/13/13)

OLD DOMINION (11/09/12) at Richmond (12/5/12) at Miami (2/3/13) MARYLAND (1/13/13)

at Richmond (12/05/12)

FLORIDA STATE (2/24/13)

FLORIDA GULF COAST (12/16/12)

FLORIDA GULF COAST (12/16/12) OLD DOMINION (11/09/12)

NORTH CAROLINA A&T (12/28/12)

		SEASON SU	JPERLATIVES
Virginia Tech - TEAM GAME I	HIGHS		Virginia Tech - C
Points	73	WAKE FOREST (12/22/12)	Points
	73	LONGWOOD (12/1/12)	Field Goals Made
Field Goals Made	29	WAKE FOREST (12/22/12)	Field Goal Attem
	29	LONGWOOD (12/1/2)	
Field Goal Attempts	68	MARYLAND (1/13/13)	Field Goal %
Field Goal %	.532 (25-47)	at Georgia Tech (2/8/13)	
3 PT FG Made	9	APPALACHIAN STATE (11/14/12)	3 PT FG Made
3 PT FG Attempts	18	at Clemson (2/17/13)	
3 PT FG % (min 10 att)	.700 (7-10)	at Georgia Tech (3/8/13)	
Free Throws Made	22	HAMPTON (12/30/12)	
Free Throw Attempts	29	HAMPTON (12/30/12)	3 PT FG Attempt
Free Throw % (min. 10 att)	.909 (10-11)	at Virginia (1/3/13)	3 PT FG %
Rebounds	48	NORTH CAROLINA A&T (12/28/12)	
Assists	25	LONGWOOD (12/01/12)	
Steals	12	at Florida State (1/27/13)	

VIRGINIA (2/10/13)

at Duke (1/16/13)

HAMPTON (12/30/12)

HAMPTON (12/30/12)

at Florida State (1/27/13)

	Virginia Tech - GAME LOWS		
	Points	26	at Duke (1/16/13)
	Field Goals Made	11	at Michigan State (11/
	Field Goal Attempts	43	at North Carolina (1/6/
		43	at Michigan State (11/
	Field Goal %	.250 (14-56)	CLEMSON (1/31/13)
		.250 (14-56)	OLD DOMINION (11/0
	3 PT FG Made	0	at Miami (2/3/13)
		0	MARYLAND (1/13/13)
		0	FLORIDA GULF COA
		0	OLD DOMINION (11/0
	3 PT FG Attempts	3	at Richmond (12/5/12)
	3 PT FG %	.000 (0-7)	at Miami (2/3/13)
2)_		.000 (0-8)	MARYLAND (1/13/13)
		.000 (0-5)	FLORIDA GULF COA
		.000 (0-12)	OLD DOMINION (11/0
	Free Throws Made	1	DUKE (2/14/13)
		1	at Duke (1/26/13)
	Free Throw Attempts	2	NORTH CAROLINA A
	Free Throw % (min. 10 att.)	.100 (1-10)	at Duke (1/16/13)
	Rebounds	27	at Richmond (12/05/12
	Assists	6	at Duke (1/16/13)
	Steals	11_	at Virginia (1/3/13)

OPPONENT INDIVIDUAL GAME HIGHS

Blocked Shots

DUKE (2/14/13) **Points** Field Goals Made MARYLAND (1/13/13) Field Goal Attempts 71 at Miami (2/3/13) MARYLAND (1/13/13) Field Goal % 540 (27-50) 3 PT FG Made NORTH CAROLINA (2/22/13) at Richmond (12/05/12) 3 PT FG Attempts LONGWOOD (12/01/12) 3 PT FG % (min. 5 made) .750 (6-8) MARYLAND (1/13/13) Free Throws Made MIAMI (3/3/13) Free Throw Attempts 27 at Florida State (1/27/13) 870 (20-23) APPALACHIAN STATE (11/14/12) Free Throw % (min. 10 att.) Rebounds at Duke (1/16/13) PENN STATE (12/12/12) <u>Assists</u> MARYLAND (1/13/13) at Duke (1/16/13) Steals **Blocked Shots** NORTH CAROLINA (2/22/13) **Turnovers** LONGWOOD (12/01/12)

	0	at Virginia (1/3/13)
Turnovers	10	VIRGINIA (2/10/13)
Fouls	13	PENN STATE (12/12/12)
	13	WISCONSIN (11/28/12)
Opponent - GAME LOWS		
Points	31	GEORGE WASHINGTON (11/25/12)
Field Goals Made	11	NORTH CAROLINA A&T (12/28/12)
	11	GEORGE WASHINGTON (11/25/12)
Field Goal Attempts	42	at Clemson (2/17/13)
Field Goal %	.244 (11-45)	NORTH CAROLINA A&T (12/28/12)
	.244 (11-45)	GEORGE WASHINGTON (11/25/12)
3 PT FG Made	1	at Clemson (2/17/13)
	1	at Florida State (1/27/13)
3 PT FG Attempts	4	at Clemson (2/17/13)
3 PT FG %	.105 (2-19)	WISCONSIN (11/28/12)
Free Throws Made	5	HAMPTON (12/30/12)
Free Throw Attempts	8	WISCONSIN (11/28/12)
Free Throw % (min. 10 att.)	.273 (6-22)	GEORGE WASHINGTON (11/25/12)
Rebounds	25	APPALACHIAN STATE (11/14/12)
Assists	1	NORTH CAROLINA A&T (12/28/12)
Steals	3	MIAMI (3/3/13)
	3	FLORIDA STATE (2/24/13)
	3	NORTH CAROLINA (2/22/13)
	3	MARYLAND (1/13/13)
Blocked Shots	0	BOSTON COLLEGE (1/10/13)
	0	at Virginia (1/3/13)
	0	at Michigan State (11/18/12)
Turnovers	8	at Michigan State (11/18/12)
Fouls	8	at Michigan State (11/18/12)
l		• '

Virginia Tech - INDIVIDU	AL GAME HIG	SHS
Points	28	Uju Ugoka vs Wake Forest (12/22/12)
Field Goals Made	13	Uju Ugoka vs Wake Forest (12/22/12)
Field Goal Att.	20	Uju Ugoka at Florida State (1/27/13)
FG Pct (min 5 made)	.722 (13-18)	Uju Ugoka vs Wake Forest (12/22/12)
3-Point FG Made	4	Monet Tellier at Clemson (2/17/13)
3-Point FG Att.	9	Monet Tellier at Clemson (2/17/13)
3-Pt FG Pct (min 4 made)	.444 (4-9)	Monet Tellier at Clemson (2/17/13)
Free Throws Made	9	Uju Ugoka vs Boston College (1/10/13)
	9	Monet Tellier vs Wisconsin (11/28/12)
Free Throw Att.	13	Uju Ugoka vs Boston College (1/10/13)
FT Pct (min 5 made)	1.000 (6-6)	Monet Tellier vs Clemson (1/31/13)
	1.000 (9-9)	Monet Tellier vs Wisconsin (11/28/12)
Rebounds	14	Uju Ugoka vs Clemson (1/31/13)
Assists	10	Lauren Evans vs Longwood (12/01/12)
Steals	4	Alyssa Fenyn at Clemson (2/17/13)
	4	Hannah Young vs Hampton (12/30/12)
Blocked Shots	4	Taijah Campbell vs Florida Gulf Coast (12/16/12)

(11/14/12)
(11/14/12)
(11/14/12)
12)
(11/14/12)
(11/14/12)
12/16/12)
12/16/12)
12/16/12) (11/14/12)
(11/14/12)
(11/14/12)
(11/14/12)
(11/14/12)
(11/14/12)
(11/14/12)
-

Virginia Tech Basketball Virginia Tech Combined Team Statistics (as of Mar 03, 2013) Conference games

RECORD:	OVERALL	HOME	AWAY	NEUTRAL
ALL GAMES	4-14	2-7	2-7	0-0
CONFERENCE	4-14	2-7	2-7	0-0
NON-CONFERENCE	0-0	0-0	0-0	0-0

					Total		3-Poi	nt	F-Thro	W		Rebou	ınds									
##	Player	gp-gs	min	avg	fg-fga	fg%	3fg-fga	3fg%	ft-fta	ft%	off	def	tot	avg	pf	dq	а	to	blk	stl	pts	avg
31	Monet Tellier	18-16	608	33.8	88-228	.386	23-57	.404	55-83	.663	34	59	93	5.2	40	0	54	66	2	26	254	14.1
14	Uju Ugoka	15-9	437	29.1	73-193	.378	0-4	.000	45-75	.600	55	72	127	8.5	32	1	5	38	2	5	191	12.7
13	Alyssa Fenyn	18-16	487	27.1	38-112	.339	12-39	.308	16-21	.762	11	57	68	3.8	26	0	40	36	2	18	104	5.8
10	Lauren Evans	18-17	449	24.9	32-89	.360	2-16	.125	7-10	.700	10	29	39	2.2	29	0	23	35	6	19	73	4.1
32	Alexis Lloyd	16-1	219	13.7	18-62	.290	6-25	.240	4-10	.400	2	18	20	1.3	21	0	14	28	4	11	46	2.9
20	Nia Evans	17-2	208	12.2	18-48	.375	0-0	.000	12-24	.500	21	27	48	2.8	44	4	4	10	8	10	48	2.8
24	Taijah Campbell	8-6	151	18.9	11-31	.355	0-0	.000	0-1	.000	6	12	18	2.3	23	2	2	5	11	1	22	2.8
03	Aerial Wilson	18-8	348	19.3	20-72	.278	5-23	.217	3-10	.300	13	25	38	2.1	30	0	34	26	2	12	48	2.7
22	Porschia Hadley	18-8	258	14.3	17-59	.288	1-2	.500	7-13	.538	14	35	49	2.7	29	0	7	13	11	7	42	2.3
21	Alex Kiss-Rusk	13-2	83	6.4	10-21	.476	0-2	.000	0-3	.000	6	8	14	1.1	8	0	1	9	4	1	20	1.5
04	Hannah Young	18-3	334	18.6	9-44	.205	5-21	.238	0-1	.000	17	32	49	2.7	32	2	19	38	6	10	23	1.3
23	Larryqua Hall	3-0	2	0.7	1-1	1.000	0-0	.000	0-0	.000	1	0	1	0.3	0	0	0	0	0	0	2	0.7
02	Kerry Sarver	5-1	6	1.2	0-2	.000	0-2	.000	2-2	1.000	0	1	1	0.2	1	0	1	1	0	0	2	0.4
33	Kelsey Conyers	3-0	5	1.7	0-0	.000	0-0	.000	0-0	.000	0	1	1	0.3	0	0	0	1	0	1	0	0.0
12	Rachel Nichols	5-1	5	1.0	0-2	.000	0-1	.000	0-0	.000	0	0	0	0.0	1	0	0	0	0	0	0	0.0
	Team										33	37	70					9				
	Total	18	3600		335-964	.348	54-192	.281	151-253	.597	223	413	636	35.3	316	9	204	315	58	121	875	48.6
	Opponents	18	3600		378-976	.387	70-212	.330	233-358	.651	236	441	677	37.6	272	-	199	272	60	144	1059	58.8

TEAM STATISTICS	VT	OPP
SCORING	875	1059
Points per game	48.6	58.8
Scoring margin	-10.2	-
FIELD GOALS-ATT	335-964	378-976
Field goal pct	.348	.387
3 POINT FG-ATT	54-192	70-212
3-point FG pct	.281	.330
3-pt FG made per game	3.0	3.9
FREE THROWS-ATT	151-253	233-358
Free throw pct	.597	.651
F-Throws made per game	8.4	12.9
REBOUNDS	636	677
Rebounds per game	35.3	37.6
Rebounding margin	-2.3	-
ASSISTS	204	199
Assists per game	11.3	11.1
TURNOVERŠ	315	272
Turnovers per game	17.5	15.1
Turnover margin	-2.4	-
Assist/turnover ratio	0.6	0.7
STEALS	121	144
Steals per game	6.7	8.0
BLOCKS	58	60
Blocks per game	3.2	3.3
ATTENDANCE	19535	18953
Home games-Avg/Game	9-2171	9-2106
Neutral site-Avg/Game	-	0-0

Score by Periods	1st	2nd	Totals
Virginia Tech	413	462	875
Opponents	497	562	1059

	Date	Opponent		Score	Att.
*	12/22/12	WAKE FOREST	W	73-52	4017
*	01/03/13	at Virginia	L	48-52	4031
*	01/06/13	at North Carolina	L	45-48	3015
*	01/10/13	BOSTON COLLEGE	L	46-53	2001
*	01/13/13	MARYLAND	L	45-74	1674
*	1-16-13	at Duke	L	26-58	4548
*	01/24/13	at NC State	L	39-58	1228
*	01/27/13	at Florida State	L	56-70	2843
*	01/31/13	CLEMSON	L	37-47	2913
*	02/03/13	at Miami	L	42-68	777
*	2/8/13	at Georgia Tech	W	63-61	756
*	02/10/13	VIRGINIA	L	47-50	2155
*	02/14/13	DUKE	L	33-77	1648
*	02/17/13	at Clemson	L	46-51	912
*	02/22/13	NORTH CAROLINA	L	50-72	1844
*	02/24/13	FLORIDA STATE	W	71-52	1483
*	02/28/13	at Wake Forest	W	62-52	843
*	03/03/13	MIAMI	L	46-64	1800

^{* -} Conference game

Virginia Tech Basketball Virginia Tech Combined Team Statistics (as of Mar 03, 2013) All games

RECORD:	OVERALL	HOME	AWAY	NEUTRAL
ALL GAMES	10-19	8-10	2-9	0-0
CONFERENCE	4-14	2-7	2-7	0-0
NON-CONFERENCE	6-5	6-3	0-2	0-0

	NON-C	OINI L	KLING	· L		0-5			0-3			0-2			U	-0						
					Total		3-Poir	nt	F-Thro	w		Rebou	nds									
##	Player	gp-gs	min	avg	fg-fga	fg%	3fg-fga	3fg%	ft-fta	ft%	off	def	tot	avg	pf	dq	а	to	blk	stl	pts	avg
31	Monet Tellier	29-26	941	32.4	131-343	.382	29-82	.354	94-130	.723	52	110	162	5.6	64	1	93	104	6	35	385	13.3
14	Uju Ugoka	16-10	460	28.8	78-203	.384	0-5	.000	45-75	.600	61	78	139	8.7	36	1	5	39	2	8	201	12.6
13	Alyssa Fenyn	29-27	800	27.6	70-189	.370	20-66	.303	41-57	.719	18	92	110	3.8	37	0	79	64	5	21	201	6.9
10	Lauren Evans	29-27			59-158	.373	3-23	.130	17-24	.708	15	47	62	2.1	53	1	43	53	11	34	138	4.8
24	Taijah Campbell	17-15		23.2		.422	1-1	1.000	3-8	.375	32	45	77	4.5	42	2	6	18	23	7	80	4.7
20	Nia Evans	28-2			40-105	.381	0-1	.000	20-36	.556	34	55	89	3.2	67	4	8	21			100	3.6
32	Alexis Lloyd	27-1			31-111	.279	13-49	.265	6-14	.429	6	32	38	1.4	32	0	21	41	4	16	81	3.0
22	Porschia Hadley	29-17			37-109	.339	1-4	.250	8-16	.500	29	57	86	3.0	54	0	8	22	16	10	83	2.9
	Aerial Wilson	29-9			29-114	.254	8-38	.211	5-14	.357	15	36	51	1.8	54	1	56	55	3	16	71	2.4
03							0-0			.571							1		1	7	24	
23	Larryqua Hall	11-0	62		10-13	.769		.000	4-7		5	4	9	0.8	5	0		3	-	-		2.2
21	Alex Kiss-Rusk	23-5	221	9.6	20-57	.351	2-8	.250	2-7	.286	10	26	36	1.6	17	0	1	17	14	4	44	1.9
04	Hannah Young	20-4		18.0	9-47	.191	5-23	.217	2-3	.667	18	35	53	2.7	37	2	20	40	6	14	25	1.3
33	Kelsey Conyers	10-0	25	2.5	1-4	.250	1-2	.500	1-4	.250	0	1	1	0.1	4	0	1	6	0	1	4	0.4
02	Kerry Sarver	10-1	10	1.0	0-2	.000	0-2	.000	2-2	1.000	0	2	2	0.2	1	0	1	1	0	0	2	0.2
12	Rachel Nichols	10-1	10	1.0	0-2	.000	0-1	.000	2-2	1.000	0	1	1	0.1	1	0	0	0	0	0	2	0.2
	Team										53	64	117		1			13				
	Total	29	5800		553-1547	.357	83-305	.272	252-399	.632	348	685	1033	35.6	505	12	343	497	101	188	1441	49.7
	Opponents	29	5800		578-1531	.378	128-379	.338	354-546	.648	348	693	1041	35.9	432	-	310	451	90	224	1638	56.5
SC	AM STATISTICS ORING			VT 441	OP 163	88			Date 11/09/12	0		OMINI					L		Scor 35-5		1	Att. 631
	oints per game			19.7	56	.5			11/14/12			ACHIA		ATE			W		71-6			786
	Coring margin			-6.8 5.47	E70 1E2	- 01			11/18/12			gan S		0.0.			L		29-5			334
	ELD GOALS-ATT		553-1	357	578-153 37.				11/25/12			SE WA	SHIN	GION	١		W		50-3			296
	ield goal pct POINT FG-ATT		83-		.37 128-37				11/28/12 12/01/12		ISCO	NOOD VOOD					W		47-3 73-5			832 134
	point FG pct			272	.33				12/01/12		Richr						W L		73-3 51-6			517
	pt FG made per game			2.9	4.				12/3/12			STATE					L		41-6			587
	EE THROWS-ATT		252-		354-54	6			12/16/12			A GU)AST			L		56-6			767
F	ree throw pct			632	.64	8		*	12/22/12			FORE					W		73-5			017
	Throws made per game			8.7	12.				12/28/12			CAR		A&T			W		58-3	9		741
	BOUNDS			033	104				12/30/12	H	AMPT	ON					W		55-4			872
	ebounds per game			35.6	35.	.9			01/03/13		Virgir						L		48-5			031
	ebounding margin SISTS			-0.3	31	_			01/06/13			Carol		_			L		45-4			015
	ssists per game			343 1.8	10.				01/10/13			N CO	LLEG	E			L		46-5			001
	RNOVERS			497	45				01/13/13		ARYL						L		45-7			674
	urnovers per game			7.1	15.			*	1-16-13 01/24/13		Duke NC S						L		26-5 39-5			548 228
	urnover margin			-1.6		-			01/24/13			iaie Ia Stat	Δ				L		56-7			843
	ssist/turnover ratio			0.7	0.	.7			01/21/13		LEMS						L		37-4			913
	EALS			188	22	24		*	02/03/13		Miam						L		42-6			777
	teals per game			6.5	7.			*	2/8/13			gia Te	ch				W		63-6			756
	OCKS			101		0			02/10/13		IRGIN						L		47-5			155
	locks per game			3.5	3.				02/14/13		UKE						L		33-7			648
	TENDANCE			181	2380			*	02/17/13		Clem						L		46-5			912
	ome games-Avg/Game eutral site-Avg/Game		18-2	000	11-216 0-			*	02/22/13			CAR		١			L		50-7			844
IN	eutrai site-Avy/Gairie			-	0-	.0		*	02/24/13	Fl.	LOKIL	A STA	AIE.				W		71-5	2	1	483

Score by Periods
Virginia Tech
Opponents 1st 2nd 658 783 1441 779 859 1638

Totals

at Wake Forest

MIAMI

62-52

46-64

W

843

1800

* 02/28/13

* 03/03/13

^{* -} Conference game