

2012-13 **VIRGINIA TECH**WOMEN'S BASKETBALL GAME NOTES

Primary: April Goode, Associate Director of Athletics Communications • O: 540-231-8823 • C: 540-392-1336 Email: a.goode@vt.edu • Twitter: @VT_WBBall • Facebook.com/hokiesports • www.hokiesports.com
Secondary: Kelly Shuman, Athletics Communications Intern • O: 540-231-1494 • Email: kellys3@vt.edu

GAME INFORMATION

Date/Time: March 3, 2013/2 p.m.

Opponent: Miami

Site: Blacksburg, Va. (Cassell Coliseum)

Radio: 100.7 FM WNMX

Talent: Andrew Allegretta, play-by-play

TV: None

Live Stats: HokieSports.com Live Video: HokieSports.com Series: Miami leads 9-6 Blacksburg: VT is 4-3 Coral Gables: VT is 2-6

Neutral: 0-0 First Meeting:

Jan. 7, 2001 - VT won 64-51 - Blacksburg

Last Meeting:

Feb. 3, 2013 - Miami won 68-42 - Coral Gables

Last Tech Win:

Jan. 24, 2010 - 73-69 - Coral Gables

SCHEDULE/RESULTS

					Time/
Date	VT	OPP	Opponent	TV	Result
N9			Old Dominion		L, 35-55
N14			Appalachian State		W, 71-68
N18			at Michigan State		L, 29-57
N25			George Washington		W, 50-31

INZS			George washington	vv, 50-51
	AC	C/Big Te	en Challenge - Blacksburg,	Va.
N28			Wisconsin	W, 47-38
D1			Longwood	W, 73-58
D5			at Richmond	L, 51-65
D12		11/10	Penn State	L, 41-60
D16			Florida Gulf Coast	L, 56-63
D22			Wake Forest *	W, 73-52
D28			North Carolina A&T	W, 58-39
D30			Hampton	W, 55-45
13			at Virginia *	L, 48-52
J6		15/23	at North Carolina *	L, 45-48
J10			Boston College *	L, 46-53
J13		10/10	Maryland *	L, 45-74
J16		4/4	at Duke *	L, 26-58
J24			at NC State *	L, 39-58
J27		21/22	at Florida State *	L, 56-70
J31			Clemson *	L, 37-47
F3			at Miami *	L, 42-68
F8			at Georgia Tech * RSN	W, 63-61
F10			Virginia *	L, 47-50
F14		5/4	Duke * ACCDN	L, 33-77
F17			at Clemson *	L, 46-51
F22		16/17	North Carolina * RSN	L, 50-72
F24		19/20	Florida State *	W, 71-52
F28			at Wake Forest *	W, 62-52
M3			Miami *	2 p.m.

	ACC Tournament - Greensboro, N.C.	
M7	First Round	TBD
M8 M9	Quarterfinals	TBD
M9	Semifinals	TBD
M10	Finals	TBD

All times Eastern Rankings: AP/USA Today-ESPN Schedule subject to change

GAME 29 • MIAMI

BLACKSBURG, VA. (CASSELL COLISEUM)



VIRGINIA TECH Hokies (10-18, 4-13 ACC)

Atlantic Coast Conference

Head Coach: Dennis Wolff (Connecticut, 1978) - Second Season



MIAMI Hurricanes (19-9, 10-7 ACC)

Atlantic Coast Conference

Head Coach: Katie Meier (Duke, 1990) - Eighth Season

THE SERIES

- This marks the 16th meeting between the two teams.
- Miami holds the lead in the all-time series at 9-6. The Hokies are 4-3 against the Hurrianes at Cassell Coliseum.
- The 'Canes claimed the win earlier this season in Coral Gables with a 68-42 decision at the BankUnited Center.
- Uju Ugoka had a double-double with 12 points and 13 rebounds. Lauren Evans also tallied 12 points.
- Michelle Woods led Miami with 15 points. Stefanie Yderstrom added 11 and Suriya McGuire posted 10. Keyona Hayes grabbed 11 boards.

THE HOKIES

- Virginia Tech defeated Wake Forest, 62-52, the last time out.
- The Hokies were led by Alyssa Fenyn with 16 points on 6-of-9 from the field including 3-of-4 from outside the arc. In addition, Fenyn grabbed five rebounds, handed out five assists and picked up two steals. Monet Tellier added 14 points and six assists. Uju Ugoka tallied her fifth double-double of the season with 11 points and 11 rebounds. Aerial Wilson added nine points.
- Tellier has been solid for the Hokies all season, averaging 13.4 points, 5.7 rebounds and 3.2 assists per game. Uju Ugoka is adding 12.6 points and pulling down a team-best 8.7 rebounds in 15 games played for the Hokies. Fenyn is adding 6.7 ppg and handing out 2.8 apg.

THE HURRICANES

COD VIDCINIA TECH

- Miami downed Duke, 69-65 in the team's last outing.
- Four players recorded double-digits for the 'Canes with Shawnice Wilson leading the way with a double-double, posting 16 points and 12 rebounds. Stefanie Yderstrom added 16 points while Krystal Saunders recorded 15 points. Morgan Stroman tallied 11 points.
- Stroman leads the team on the season with 12.9 points and 8.3 rebounds per game. Yderstrom is adding 12.3 ppg. Wilson is totaling 9.3 points and 8.0 rebounds per game.

UP NEXT: Virginia Tech will compete in the opening round of the ACC Tournament on Thursday, March 7. Seedings will be announced Sunday evening.

POSSIBLE STARTERS (based on previous game)

FOR	VIRGINIA TECH								
No.	Name	Pos.	Ht.	Yr.	ppg	rpg	misc.	fg%	ft%
3	Aerial Wilson	G	5-5	Sr.	2.5	1.7	1.9 apg	.266	.400
10	Lauren Evans	G	6-0	Fr.	4.9	2.1	1.2 spg	.376	.708
13	Alyssa Fenyn	G	6-0	Sr.	6.7	3.9	2.8 apg	.367	.709
22	Porschia Hadley	F/C	6-3	r-Jr.	3.0	2.9	0.5 bpg	.343	.500
31	Monet Tellier	G	5-11	Jr.	13.4	5.7	3.2 apg	.386	.722
OFF	THE BENCH								
No.	Name	Pos.	Ht.	Yr.	ppg	rpg	misc.	fg%	ft%
2	Kerry Sarver	G	5-5	Sr.	0.2	0.2			1.000
4	Hannah Young	F	6-1	Fr.	1.3	2.8	1.1 apg	.191	.667
12	Rachel Nichols	G	5-10	Sr.	0.2	0.1		.000	1.000
14	Uju Ugoka	F	6-1	Jr.	12.6	8.7	0.5 spg	.400	.578
20	Nia Evans	F	6-0	Jr.	3.5	3.2	0.5 spg	.380	.559
21	Alex Kiss-Rusk	F	6-4	Fr.	1.9	1.6	0.6 bpg	.339	.286
23	Larryqua Hall	G	5-10	So.	2.2	0.8	0.6 spg	.769	.571
24	Taijah Campbell	F	6-3	Fr.	5.0	4.8	1.4 bpg	.427	.375
32	Alexis Lloyd	G	5-9	Fr.	3.0	1.4	0.7 apg	.280	.429
33	Kelsey Conyers	G	5-9	So.	0.4	0.1		.250	.250

COMPARING THE TEAMS - OVERALL

Virginia To	ech	Miami
10-18	Record	19-9
	Points Per Game	66.5 (8)
56.2 (3) _	Points Allowed per Game	59.7 (5)
-6.4 (11) _	Scoring Margin	_ +6.8 (5)
.630 (10)	Free Throw Percentage	694 (6)
.361 (12)	Field Goal %	396 (9)
.379 (6) _	Field Goal % Defense	366 (4)
2.9 (11)	_3-Point FG Made per Game _	4.4 (6)
.271 (11)_	3-Point Field Goal %	.288 (9)
.338 (11)_	3-Point Field Goal % Def	279 (1)
35.7	Rebounds Per Game	43.0
35.5	Rebounds Against Avg	39.4
+0.2 (9) _	Rebound Margin	_ +3.6 (4)
3.5 (8)	Blocks Per Game	_ 4.4 (4)
11.9 (11)_	Assists Per Game	_ 13.4 (8)
6.5 (12) _	Steals Per Game	9.8 (5)
	Turnovers Per Game	
15.6	_Turnovers Forced per Game _	19.7
-1.71 (11)	Turnover Margin	_ +1.0 (5)
0.7	A/TO Ratio	0.7

COMPARING THE TEAMS - ACC

Virginia To	ech	Miami
4-13	Record	10-7
	Points Per Game	66.4 (6)
58.5 (2) _	Points Allowed per Game	65.0 (6)
-9.8 (10)_	Scoring Margin	+1.4 (5)
.591 (12)	Free Throw Percentage	.705 (4)
.353 (12)	Field Goal %	.396 (6)
.390 (4) _	Field Goal % Defense	.405 (7)
3.0 (11)	_3-Point FG Made per Game _	_ 4.2 (7)
.280 (12)	3-Point Field Goal %	.296 (8)
.330 (6) _	3-Point Field Goal % Def	.290 (4)
35.4	Rebounds Per Game	40.8
37.0	Rebounds Against Avg	39.1
-1.6 (8)	Rebound Margin	+1.8 (3)
3.2 (7)	Blocks Per Game	_ 3.5 (6)
11.5 (11)_	Assists Per Game	13.3 (7)
6.8 (11)	Steals Per Game	_ 7.9 (9)
17.8	Turnovers Per Game	17.6
15.2	_Turnovers Forced per Game _	17.4
-2.65 (11)	Turnover Margin	-0.24 (5)
0.6	A/TO Ratio	0.8

ALL-TIME SERIES RECORD

	Miami	
	Miami leads series 8-6	
	H: 4-3 A: 2-5 N: 0-0	
1/7/01	W, 64-51	Н
2/5/02	W, 72-60	Н
2/20/02	L, 53-55	Α
1/28/03	L, 66-67 OT	Α
2/14/04	L, 56-65	Н
2/6/05	L, 67-78	Α
2/27/05	W, 90-45	Н
1/29/06	L, 62-77	Α
1/25/07	W, 78-71	Н
2/11/08	W, 81-73 OT	Α
2/12/09	L, 56-59	Н
1/24/10	W, 73-69	Α
1/9/11	L, 56-69	Н
1/23/12	L, 48-79	Α
2/3/13	L, 42-68	Α

PREVIOUSLY...

In Coral Gables, 2012-13

Official Basketball Box Score -- Game Totals -- Final Statistics Virginia Tech vs Miami 02/03/13 2:05 p.m. at BankUnited Center - Coral Gables, Fla.

	**	Player		FG-FGA	FG-FGA	FT-FTA	Off	Def	Tot	PF	TP	A	TO	Blk	Stl	Min
	04	Hannah Young	*	0-4	0-2	0-0	1	1	2	2	0	3	3	0	0	27
	10	Lauren Evans	*	5-10	0-2	2-2	1	1	2	2	12	1	1	1	2	33
	13	Alyssa Fenyn	*	2-6	0-1	0-0	0	2	2	0	4	0	0	1	0	25
	21	Alex Kiss-Rusk	*	3-4	0-0	0-0	0	3	3	3	6	0	3	1	1	17
	31	Monet Tellier	*	0-2	0-0	2-4	2	6	8	4	2	2	4	0	3	30
	03	Aerial Wilson		1-3	0-1	0-0	0	1	1	1	2	0	2	0	0	16
	14	Uju Ugoka		3-9	0-1	6-8	3	10	13	1	12	2	4	0	0	30
	22	Porschia Hadley		1-8	0-0	0-0	1	4	5	1	2	1	1	0	0	13
	32	Alexis Lloyd		1-5	0-0	0-1	0	0	0	1	2	1	1	0	0	9
		Team					3	0	3				1			
		Totals		16-51	0-7	10-15	11	28	39	15	42	10	20	3	6	200
l	3FG	% 1st Half: 0-3	0.0% 2n	i half: 0	-29 20.7 I-4 0.0 -11 63.6	1% Gan		16-51 0-7 10-15		.4%).0% j.7%						Deadbal Sebound 3

Mia	ami 68 • 14-7, 5-5 ACC														
			Total	3-Ptr		Re	boun	nds .							
**	Player		FG-FGA	FG-FGA	FT-FTA	Off	Def	Tot	PF	TP	Α	TO	Blk	Stl	Min
03	Stefanie Yderstrom	*	4-8	1-3	2-2	1	0	1	2	11	0	0	0	3	29
12		*	1-9	0-5	0-0	2	3	5	1	2	2	1	0	2	23
32	Piorgan Scroman	*	1-7	0-0	2-3	1	3	4	2	4	1	0	0	0	16
33	Suriya McGuire	*	5-10	0-1	0-0	0	3	3	2	10	4	2	0	1	24
40	SHAWING WIISON	*	4-5	0-0	1-2	6	3	9	2	9	0	2	0	0	26
01	Caprice Dennis		1-4	1-3	0-0	0	0	0	0	3	1	0	0	1	13
10	Michelle Woods		5-11	3-8	2-4	2	3	5	2	15	6	1	0	2	23
20	Keyona Hayes		2-9	0-1	4-4	7	4	11	3	8	0	2	0	1	18
25	Jessica Capers		0-1	0-0	0-0	0	2	2	0	0	0	0	0	0	9
31	Macy Keen		0-3	0-0	0-0	0	0	0	1	0	0	0	2	0	6
50	Maria Brown		2-4	0-0	2-2	1	4	5	1	6	0	1	0	0	13
	Team					1	1	2				1			
	Totals		25-71	5-21	13-17	21	26	47	16	68	14	10	2	10	200
FG 3FG				-34 32.4 -5 20.0			25-71 5-21		.2%						Deadball Sebounds
FT	% 1st Half: 7-10 70.0% 2	nc	half: 6	-7 85.7	% Gan	ne:	13-17	7 76	.5%						1

Officials: Denise Brooks, Wesley Dean, Lauren Holtkamp Technical fouls: Virginia Tech-None. Miami-None.

Score by periods Virginia Tech	23	19	Total 42
Miami	39	29	68

| In Off 2nd Fast | Points | Paint T/O | Chance Break | Bench | VT | 22 | 7 | 9 | 4 | 18 | UM | 22 | 17 | 13 | 10 | 32 |

2011-12

Official Basketball Box Score -- Game Totals -- Final Statistics Virginia Tech vs Miami 01-23-12 7 p.m. at BankUnited Center - Coral Gables, Fla.

Virginia Tech 48 • 6-14, 2-5

			Total	3-Ptr		Rel	ooun	ds							
22	Player		FG-FGA	FG-FGA	FT-FTA	Off	Def	Tot	PF	TP	Α	TO	Blk	Stl	Min
43	LaTorri Hines-Allen	f	3-7	0-0	3-4	3	3	6	4	9	0	0	0	0	29
22	Porschia Hadley	С	0-3	0-0	0-0	0	3	3	3	0	0	1	0	2	31
03	Aerial Wilson	g	5-13	0-3	5-6	2	1	3	4	15	2	3	0	3	28
13	Alyssa Fenyn	q	0-5	0-3	1-2	3	3	6	0	1	2	3	0	1	25
31	Monet Tellier	q	6-17	1-8	5-6	2	2	4	4	18	1	8	0	2	37
02	Kerry Sarver		0-3	0-1	0-0	0	0	0	1	0	0	0	0	0	3
12	Rachel Nichols		0-0	0-0	0-0	1	0	1	0	0	0	1	0	0	3
21	Brittni Montgomery		0-0	0-0	0-0	0	1	1	2	0	0	0	0	0	7
23	Larryqua Hall		0-3	0-1	2-2	1	1	2	4	2	0	2	0	2	14
33	Kelsey Conyers		1-4	1-2	0-0	1	1	2	4	3	0	2	0	1	23
	Team					6	2	8				2			
	Totals		15-55	2-18	16-20	19	17	36	26	48	5	22	0	11	200
3FG	% 1st Half: 0-10 0.0% 2	nd	half: 2	28 32.1 -8 25.0 -12 83.3	1% Gan		5-55 2-18 6-20	11	.3% .1% .0%						Deadball ebounds 1

MIG	11111 /9 • 1/-3, 0-1														
			Total	3-Ptr		Rel	ooun	ıds .							
22	Player		FG-FGA	FG-FGA	FT-FTA	Off	Def	Tot	PF	TP	Α	TO	Blk	Stl	Min
34	Sylvia Bullock	f	0-0	0-0	1-2	0	1	1	3	1	2	0	2	1	15
40	Shawnice Wilson	С	5-8	0-0	2-6	2	3	5	1	12	1	1	1	1	22
03	Stefanie Yderstrom	g	7-10	4-6	4-6	0	3	3	2	22	3	1	0	2	19
12	Krystal Saunders	g	2-3	0-1	0-0	0	1	1	1	4	1	2	0	1	24
42	Shenise Johnson	g	7-12	2-5	2-2	2	2	4	1	18	4	2	1	6	27
01	Riquna Williams		0-2	0-2	4-4	0	0	0	1	4	0	0	0	0	10
10	Michelle Woods		0-3	0-2	1-2	1	1	2	3	1	1	2	0	3	22
15	Tyler Hobgood		1-1	0-0	0-0	1	2	3	0	2	0	0	1	0	3
23	Shanel Williams		1-3	0-0	2-4	0	1	1	1	4	0	1	0	1	14
24	Jessica Capers		2-2	0-0	1-5	3	1	4	1	5	0	1	0	1	15
33	Suriya McGuire		0-2	0-0	0-2	0	0	0	2	0	1	2	0	0	15
50	Maria Brown		1-2	0-0	4-6	0	2	2	0	6	2	1	2	0	14
	Team					3	7	10							
	Totals		26-48	6-16	21-39	12	24	36	16	79	15	13	7	16	200

FG % 1st Half: 14-29 48.3% 2nd half: 12-19 63.2% Game: 26-48 54.2% 37.5% 4 lst Half: 3-8 37.5% 2nd half: 3-8 37.5% Game: 6-16 37.5% FT % 1st Half: 11-16 68.8% 2nd half: 10-23 43.5% Game: 21-39 53.8%

Score by periods			Total
Virginia Tech	18	30	48
Miami	42	37	79
Last FG - VT 2nd-02:52. UM 2		, ,	,,,
rgest lead - VT None, UM b		:22.	



NOTEWORTHY

ACC WINS

On Thursday, Feb. 28 Virginia Tech defeated Wake Forest for the Hokies' fourth ACC win of the season. It marks the most ACC wins for Tech since winning four in the 2009-10 season.

MILESTONE MOMENT

On Sunday, Feb. 24 against Florida State, junior Monet Tellier became the 23rd player in Virginia Tech program history to reach the 1,000 point milestone. She reached the achievement at the 12:32 mark during the first half with a jumper that capped off a seven point run by the guard. Tellier is just the eighth player to reach the milestone during their junior season. The moment was highlighted by one of Tellier's best games of the season in which she finished with 24 points, five rebounds, six assists and a steal as the Hokies upset #19/20 FSU, 71-52.

FENYN GAME

Senior Alyssa Fenyn had a solid game against Clemson on Feb. 17. She recorded eight points, pulled down a season-best nine rebounds. handed out five assists and picked up a seasonhigh four steals.

HOT HANDS

Virginia Tech connected on 53.2 percent from the field, including a 70 percent (7-of-10) clip from outside the arc.

STREAK SNAPPED

The Hokies snapped a nine game losing streak when they beat Georgia Tech on Feb. 8 in Atlanta. Monet Tellier knocked down 24 points, grabbed five rebounds, handed out four assists and picked up two steals. Aerial Wilson tallied 11 points and Alyssa Fenyn had 10 points along with five assists. Porschia Hadley grabbed six rebounds.

ROAD TESTED

Beginning Jan. 3 with the game at Virginia through Feb. 8 (at Georgia Tech), the Hokies will have played seven of their 10 games in that span on the road.

SOLID DEFENSE

The Hokies held #4 Duke to 22 points below its season average on Jan. 16, allowing the Blue Devils just 56 points. Tech also held them below their shooting percentage for the season. Duke shot just 35.4 percent from the field, but is averaging 44.7 percent on the season.

SEEING DOUBLE

In her second game for the Hokies, Uju Ugoka recorded her first career double-double with 10 points and 12 rebounds against North Carolina A&T on Dec. 28.

FIRST IMPRESSIONS

Junior transfer Uju Ugoka made quite the first impression in her debut game. The Lagos, Nigeria native dropped in 28 points, pulled down eight rebounds and picked up a pair of steals against Wake Forest on Dec. 22. Ugoka's 28 points marked a Cassell Coliseum record for most points against an ACC opponent. It was also the most points scored by a Hokie in their debut game.

NOTEWORTHY

STRONG START

The Hokies got off to a strong start in ACC competition, defeating Wake Forest, 73-52 at home on Dec. 22. It marked the first ACC home win for Tech since defeating Clemson, 70-69 on Feb. 25, 2010.

TWO MORE SUIT UP

Uju Ugoka and **Hannah Young** took to the court for the first time as Hokies on Dec. 22, 2012 against Wake Forest. Ugoka set out the first nine games of the season while Young is just joining the Hokies for the second semester.

DOUBLE-DOUBLE TIME

Freshman Lauren Evans recorded her first career double-double with 10 points and 10 assists against Longwood on Dec. 1.

CHALLENGE ACCEPTED

Virginia Tech defeated Wisconsin, 47-38 to secure a win in the 2012 ACC/Big Ten Challenge. **Monet Tellier** knocked down 17 points as the Hokies downed the Badgers. The win marked the first for Tech in the Challenge since defeating Minnesota in 2007.

NO POINTS FOR YOU

The Hokies held George Washington to just 31 points on Nov. 25 as Tech picked up a 50-31 win over the Colonials. The 31 point mark tied the team record for fewest points allowed. The

original mark was set during the 2009-10 season against Presbyterian.

FROM OUTSIDE

Virginia Tech and Appalachian State combined to tie a Cassell Coliseum record on November 14 in three pointers made. The Hokies knocked down nine while the Mountaineers tallied eight. The record of 17 has been set two other times, in 2002 vs. UT-Martin and in 1993 vs. Southern Miss.

SUIT UP

Four freshmen newcomers made their Division I debut as **Taijah Campbell**, **Lauren Evans**, **Alex Kiss-Rusk** and **Alexis Lloyd** took to the floor for the first time in the Virginia Tech uniform in the season opener against Old Dominion. Campbell also recorded her first career start.

RETURNING CORE

The Hokies return their top four scorers from last season. Monet Tellier led the team, averaging 13.7 points per game. Aerial Wilson added 12.1 points per game and upped her averaged to 13.0 in ACC contests. Alyssa Fenyn added 7.8 ppg and led the team in assists with 88 and steals with 49. Porschia Hadley tallied 5.6 ppg.

WELCOME TO BLACKSBURG

The Hokies welcome five newcomers to the team this season. Freshmen Lauren Evans, Alexis

Lloyd, Alex Kiss-Rusk and **Taijah Campbell** as well as JUCO transfer **Uju Ugoka**.

STARRING THE FRESHMEN

Lauren Evans and Alexis Lloyd were tabbed four-star recruits by ESPN HoopGurlz while Alex Kiss-Rusk and Taijah Campbell were recognized as three-star recruits.

ON THE NATIONAL STAGE

Alexis Lloyd played for Whitney Young High School in Chicago, Ill. Whitney Young finished the 2011-12 season as the No. 3 high school team in the country and claimed the Illinois 4A state title.

JUCO HONORS

Uju Ugoka was a standout JUCO athlete and was a top-3 finalist last season for the National JUCO Player of the Year honor.

ACC HONORS

Player of the Week

Dec. 24, 2010

Uju Ugoka

THE LAST TIME...

Team

Five players scored in double figures vs. Willam & Mary, 12/18/10

Six or more players scored in double figures vs. Wofford, 11/14/10

The team scored 100+ points 103 vs. High Point, 11/11/07

The team made 10+ 3-point field goals 10 vs. Radford, 12/11/96

The team shot 55-59.9 percent from the field .581 at Miami, 2/11/08

The team shot 60 percent or better from the field .652 vs. Wake Forest, 2/22/09

The team scored 50+ in the first half 53 vs. High Point, 11/11/07

The team scored 50+ in the second half 55 vs. Vanderbilt, 12/30/10

The team scored 60+ in the second half 63 vs. Western Carolina, 12/1/93

The team won by 30-39 points vs. UMBC (30, 74-44), 1/3/10

The team won by 40-49 points vs. Alcorn State (43, 87-44), 12/29/10

The team won by 50-59 points vs. UMBC (53, 89-36), 12/29/97

The team won by 60+ points vs. Southern Miss (65, 105-40), 12/28/04

Individual

A player scored 30+ Monet Tellier, 31 at Maryland, 1/26/12

A player scored 35+ Brittany Cook, 36 at Miami, 2/11/08

Two players scored 20+

Monet Tellier, 24 / Uju Ugoka 21 vs. Florida State, 2/24/13

Three players scored 20+ leva Kublina & Dawn Chriss, 21; Erin Gibson, 20 vs. Old Dominion, 12/3/03

Two players scored 25+ Christi Osborne, 27

Jenny Root, 25 vs. Oklahoma State, 12/20/94

A player had consecutive 20+ point games Monet Tellier – 31 vs. William & Mary, 11/21/11 23 at St. Mary's, 11/26/11

A player had 20+ points, 10+ rebounds Brittany Cook – 26 points, 14 rebounds vs. Maryland, 2/4/08

A player had 30+ points, 15+ rebounds Utahya Drye – 30 points, 16 rebounds vs. USC Upstate, 2/2/09

A Player scored 20+ points off the bench Uju Ugoka – 21 points vs. Florida State, 2/24/13

Two players had double-doublesKerri Gardin – 10 points, 21 rebounds;
Erin Gibson – 12 points, 11 rebounds
vs. Virginia, 2/13/05

Three players had double-doubles

Monet Tellier – 14 points, 10 rebounds; Nikki Davis – 16 points, 12 assists; Alyssa Fenyn – 10 points, 10 rebounds at William & Mary, 12/18/10

A player grabbed 15+ rebounds LaTorri Hines-Allen, 16 vs. Clemson, 2/3/12

A player grabbed 20+ rebounds Kerri Gardin, 21 vs. Virginia, 2/13/05

A player had 10+ assists Lauren Evans, 10 vs. Longwood, 12/1/12

A player had 5+ steals Alyssa Fenyn, 6 vs. NC Central, 12/11/11

A player had 5+ blocks Eleanor Brentnall, 6 vs. North Carolina1/10/08

A player had 10+ field goals Uju Ugoka, 13 vs. Wake Forest, 12/22/12

A player made 10+ free throws Monet Tellier, 10 at Maryland, 1/26/12

A player made 5+ 3-point field goals Monet Tellier, 5 at Maryland, 1/26/12

STATISTICAL LEADERS (number of games)

Players	10+	20+	30+	10+	15+	20+	5+	10+	5+	5+	Double Doubles	Gan	Single ne Lea	e iders
	Pts	Pts	Pts	Rebs	Rebs	Rebs	Assts	Assts	Stls	Blks	Doubles	Pts	Reb	Asst
A. Wilson	1						2					1	1	6
H. Young														
L. Evans	6						2	1			1	3		4
A. Fenyn	7						6					4	3	9
U. Ugoka	11	3		5							5	5	11	
N. Evans													4	
A. Kiss-Rusk													1	
P. Hadley	1												2	
L. Hall														
T. Campbell	2			1								1	1	3
M. Tellier	23	6					8					15	9	9
A. Lloyd	1													1

RECORD BY STARTERS

Wilson, Tellier, Fenyn, Campbell, Hadley	0-1
L. Evans, Tellier, Fenyn, Campbell, Hadley	3-2
L. Evans, Tellier, Fenyn, Kiss-Rusk, Hadley	1-1
L. Evans, Tellier, Fenyn, Campbell, Kiss-Rusk	0-1
L. Evans, Tellier, Fenyn, Campbell, Ugoka	2-3
L. Evans, Young, Fenyn, Campbell, Hadley	1-0
L. Evans, Tellier, Young, Campbell, Ugoka	0-2
L. Evans, Lloyd, Fenyn, N. Evans, Ugoka	0-1
L. Evans, Tellier, Fenyn, N. Evans, Ugoka	0-1
L. Evans, Tellier, Fenyn, Kiss-Rusk, Ugoka	0-1
L. Evans, Tellier, Fenyn, Kiss-Rusk, Young	0-1
L. Evans, Tellier, Fenyn, Wilson, Hadley	3-4

GAI	ME-BY-GAME STAR	TERS					
Date	Opponent	Result	Starter	Starter	Starter	Starter	<u>Starter</u>
N9	Old Dominion	L, 35-55	Wilson - G	Tellier - G	Fenyn - G	Campbell - F	Hadley - F
N14	Appalachian State	W, 71-68	L. Evans - G	Tellier - G	Fenyn - G	Campbell - F	Hadley - F
N18	at Michigan State	L, 29-57	L. Evans - G	Tellier - G	Fenyn - G	Campbell - F	Hadley - F
N25	George Washington	W, 50-31	L. Evans - G	Tellier - G	Fenyn - G	Campbell - F	Hadley - F
N28	Wisconsin	W, 47-38	L. Evans - G	Tellier - G	Fenyn - G	Campbell - F	Hadley - F
D1	Longwood	W, 73-58	L. Evans - G	Tellier - G	Fenyn - G	Kiss-Rusk - F	Hadley - F
D5	at Richmond	L, 51-65	L. Evans - G	Tellier - G	Fenyn - G	Campbell - F	Hadley - F
D12	#11/10 Penn State	L, 41-60	L. Evans - G	Tellier - G	Fenyn - G	Kiss-Rusk - F	Hadley - F
D16	Florida Gulf Coast	L, 56-63	L. Evans - G	Tellier - G	Fenyn - G	Campbell - F	Kiss-Rusk - F
D22	Wake Forest *	W, 73-52	L. Evans - G	Tellier - G	Fenyn - G	Campbell - F	Ugoka - F
D28	North Carolina A&T	W, 58-39	L. Evans - G	Tellier - G	Fenyn - G	Campbell - F	Ugoka - F
D30	Hampton	W, 55-45	L. Evans - G	Young - F	Fenyn - G	Campbell - F	Hadley - F
J3	at Virginia *	L, 48-52	L. Evans - G	Tellier - G	Fenyn - G	Campbell - F	Ugoka - F
J6	at North Carolina *	L, 45-48	L. Evans - G	Tellier - G	Fenyn - G	Campbell - F	Ugoka - F
J10	Boston College *	L, 46-53	L. Evans - G	Tellier - G	Fenyn - G	Campbell - F	Ugoka - F
J13	Maryland *	L, 45-74	L. Evans - G	Tellier - G	Young - F	Campbell - F	Ugoka - F
J16	at Duke *	L, 26-58	L. Evans - G	Tellier - G	Young - F	Campbell - F	Ugoka - F
J24	at NC State *	L, 39-58	L. Evans - G	Lloyd - G	Fenyn - G	N. Evans - F	Ugoka - F
J27	at Florida State *	L, 56-70	L. Evans - G	Tellier - G	Fenyn - G	N. Evans - F	Ugoka - F
J31	Clemson *	L, 37-47	L. Evans - G	Tellier - G	Fenyn - G	Kiss-Rusk - F	Ugoka - F
F3	at Miami *	L, 42-68	L. Evans - G	Tellier - G	Fenyn - G	Kiss-Rusk - F	Young - F
F8	at Georgia Tech *	W, 63-61	L. Evans - G	Tellier - G	Fenyn - G	Wilson - G	Hadley - F
F10	Virginia *	L, 47-50	L. Evans - G	Tellier - G	Fenyn - G	Wilson - G	Hadley - F
F14	Duke *	L, 33-77	L. Evans - G	Tellier - G	Fenyn - G	Wilson - G	Hadley - F
F17	at Clemson *	L, 46-51	L. Evans - G	Tellier - G	Fenyn - G	Wilson - G	Hadley - F
F22	North Carolina *	L, 50-72	L. Evans - G	Tellier - G	Fenyn - G	Wilson - G	Hadley - F
F24	Florida State *	W, 71-52	L. Evans - G	Tellier - G	Fenyn - G	Wilson - G	Hadley - F
F28	at Wake Forest *	W, 62-52	L. Evans - G	Tellier - G	Fenyn - G	Wilson - G	Hadley - F
M3	Miami *						·

VIR	GINIA TECH 2012	-13 ROS	TER		
No.	Name	Cl.	Pos.	Ht.	Hometown/Previous School
2	Kerry Sarver	Sr.	G	5-5	Leesburg, Va./Loudon County
3	Aerial Wilson	Sr.	G	5-8	Cocoa, Fla./Rockledge
4	Hannah Young	Fr.	F	6-1	Newcastle, Australia/St. Francis Xavier College
10	Lauren Evans	Fr.	G	6-0	Phoenix, Ariz./Hamilton
12	Rachel Nichols	Sr.	G	5-10	Richmond, Va./Mills E. Godwin
13	Alyssa Fenyn	Sr.	G	6-0	Newark, N.Y./Newark
14	Uju Ugoka	Jr.	F	6-1	Lagos, Nigeria/Gulf Coast State
20	Nia Evans	Jr.	F	6-0	Decatur, Ga./Redan
21	Alex Kiss-Rusk	Fr.	F	6-4	Montreal, Quebec/Phillips Academy (Mass.)
22	Porschia Hadley	r-Jr.	F/C	6-3	Montezuma, Ga./Macon County
23	Larryqua Hall	So.	G	5-10	Marietta, Ga./Hillgrove
24	Taijah Campbell	Fr.	F	6-3	Ontario, Canada/Pickering
31	Monet Tellier	Jr.	G	5-11	Charlotte, N.C./East Mecklenburg
32	Alexis Lloyd	Fr.	G	5-9	Chicago, III./Whitney Young
33	Kelsey Conyers	So.	G	5-9	Chesterfield, Va./Cosby

Head Coach: Dennis Wolff (Connecticut, '78) First Year
Assistant Coaches: Billi Godsey (Hofstra, '03), Chantelle Anderson (Vanderbilt, '03),
Thomas Joyce (Boston College, '00)
Director of Basketball Operations: Bill Old (Randolph-Macon, '94)

Video Coordinator: Lisa Strack Strength & Conditioning Coach: Brandon Dillard

Athletic Trainer: Amy Kunigonis

HOKIES' PRONUNCIATION GUIDE

Taijah Campbell	Tay-juh
Alyssa Fenyn	Uh-liss-uh Fuh-nine
Porschia Hadley	Pour-shuh
Larryqua Hall	Luh-ree-qwa
Monet Tellier	Moe-nay Tell-ee-eh
Uju Ugoka	OO-ju OO-go-ka

Chantelle Anderson Shaun-tell

NCAA NATIONAL RANKING SUMMARY - VIRGINIA TECH (TEAM & INDIVIDUAL, THROUGH 2/28/13)

Virginia Tech Ranking						
Category	Rank	Actual	National Leader	Actual		
Scoring Offense (343 ranked)	337	49.8	Connecticut	82.6		
Scoring Defense (343 ranked)	65	56.2	Connecticut	46.9		
Scoring Margin (343 ranked)	272	-6.4	Connecticut	35.7		
Field-Goal Percentage (343 ranked)	277	36.1	Baylor	50.4		
Field-Goal Percentage Defense (343 ranked)	138	37.9	Connecticut	30.7		
Free-Throw Percentage (343 ranked)	306	63.0	Utah St.	80.0		
Rebound Margin (343 ranked)	162	0.2	Liberty	16.7		
Three-Point Field Goals Per Game (343 ranked)	327	2.9	Creighton	9.5		
Three-Point Field-Goal Percentage (254 ranked)			Duke	42.5		
Won-Lost Percentage (343 ranked)	254	35.7	Baylor	96.4		
Assists Per Game (343 ranked)	225	11.9	Baylor	21.5		
Blocked Shots Per Game (343 ranked)	152	3.5	High Point	7.9		
Steals Per Game (343 ranked)	304	6.5	Duquesne	14.3		
Turnovers Per Game (343 ranked)	184	17.3	Villanova	11.1		
Personal Fouls Per Game (343 ranked)	253	17.4	N.C. Central	10.3		
Assist Turnover Ratio (343 ranked)	210	0.69	Baylor	1.6		
Turnover Margin (343 ranked)	246	-1.71	Kentucky	8.54		
Three Pt FG Defense (343 ranked)	310	33.8	UALR	23.3 3.3		

Category	Player	Rank	Actual	National Leader	Actual
Points Per Game (250 ranked)				Jerica Coley, FlaInt	26.0
Rebounds Per Game (250 ranked)				Artemis Spanou, RMorrs	15.4
Assists Per Game (250 ranked)				Haley Steed, BYU	7.6
Blocked Shots Per Game (250 ranked)				Cheyenne Parker, HighPt	4.46
Steals Per Game (250 ranked)				Jocelyn Floyd, Dugsne	5.16
Field-Goal Percentage (250 ranked)				Stefanie Dolson, UConn	60.0
Free-Throw Percentage (250 ranked)	Monet Tellier	239	72.2	Jacqui Kalin, UNI	93.8
Three-Point Field-Goal Percentage (250	ranked)			K. Mosqueda-Lewis, UConr	50.3
Three-Point Field Goals Per Game (250	ranked)			Kate Thompson, Mich.	3.64
Assist Turnover Ratio (250 ranked)				Jonae Ervin, CalPly	3.03
Double Doubles (30 ranked)				Artemis Spanou, RMorrs	24.0
Triple Doubles (30 ranked)				Chelsea Hopkins, SDSt	3.0

AP	POLL		
Rk	Team	Record	Pts
1	Baylor (40)	26-1	1,000
2	Notre Dame	25-1	957
3	Connecticut	25-2	909
4	Stanford	26-2	875
5	Duke	26-1	850
6	California	25-2	804
7	Penn State	23-3	755
8	Tennessee	22-5	676
9	Maryland	22-5	665
10	Kentucky	23-4	634
11	Georgia	23-4	607
12	Dayton	24-1	492
13	Texas A&M	21-7	486
14	South Carolina	22-5	455
15	North Carolina	25-4	443
16	Louisville	22-6	426
17	UCLA	21-6	417
18	Delaware	24-3	319
19	Colorado	22-5	288
20	Nebraska	21-6	215
21	Green Bay	22-2	139
22	Syracuse	22-4	131
23	Iowa State	19-6	122
24	Florida State	20-7	90
25	Purdue	20-7	74

Others receiving votes: Oklahoma State 58, Toledo 34, South Florida 21, Vanderbilt 13, LSU 10, Southern Methodist 7, Texas Tech 6, San Diego State 6, Gonzaga 6, West Virginia 4, Chattanooga 3, Michigan State 2, FGCU 1

ESPN/USA TODAY COACHES POLL

Rk	Team	Record	Pts
1	Baylor	27-1	774
2	Notre Dame	25-1	744
3	Connecticut	25-2	712
4	Duke	26-1	671
5	Stanford	26-2	662
6	California	25-2	622
7	Penn State	23-3	583
8	Tennessee	22-5	524
9	Maryland	22-5	512
10	Kentucky	23-4	508
11	Georgia	23-4	458
12	Dayton	24-1	411
13	South Carolina	22-5	398
14	Louisville	22-6	359
15	Texas A&M	21-7	342
16	UCLA	21-6	315
17	North Carolina	25-4	298
18	Delaware	24-3	243
19	Colorado	22-5	182
20	Syracuse	22-4	161
21	Iowa State	19-6	139
22	Purdue	20-7	92
23	Wisconsin-Green Bay	22-2	83
24	Florida State	20-7	69
25	Nebraska	21-6	66

Others receiving votes: Oklahoma State (19-7) 63; Texas Tech (20-7) 23; Princeton (18-5) 17; South Florida (19-7) 12; San Diego State (21-5) 11; Kansas (16-10) 7; Marist (21-6) 3; Oklahoma (19-9) 3; Toledo (24-2) 3; Southern Methodist (20-6) 2; Gonzaga (24-5) 1; Liberty (22-6) 1; St. John's (15-10) 1.

ACC STATISTICAL LEADERS - OVERALL (through 2/28/13, must have played 75% of games)

SCORING actual rank Tianna Hawkins (MD) 18.5 Monet Tellier 13th 13.4 **ASSISTS** rank actual Chelsea Gray (Duke) 1st 5.4 Monet Tellier 15th 3.2 FREE THROW PCT <u>actual</u> rank Stefanie Yderstrom (Miami) 1st .887 Monet Tellier 14th .722 THREE POINT FG PCT rank actual Chloe Wells (Duke) 1st .520 Monet Tellier 15th .346

ACC STATISTICAL LEADERS - ACC

(through 2/28/13, must have played 75% of games)

SCORING	rank	actual
Alyssa Thomas (MD)	1st	19.9
Monet Tellier	9th	14.4
Uju Ugoka	19th	12.8
REBOUNDS	rank	actual
Alyssa Thomas (MD)	1st	11.2
Uju Ugoka	6th	8.5
ASSISTS	rank	actual
Alyssa Thomas (MD)	1st	5.2
Monet Tellier	15th	3.0
THREE POINT FG PCT	rank	actual
Chloe Wells (Duke)	1st	.488
Monet Tellier	6th	.393
THREE POINT MADE	rank	actual
Chelsea Douglas (Wake)	1st	2.6
Monet Tellier	15th	1.3
ASSIST/TO RATIO	rank	actual
Morgan Toles (FSU)	1st	2.1
Monet Tellier	15th	0.8
OFFENSIVE REBOUNDS	rank	actual
Tianna Hawkins (MD)	1st	4.5
Uju Ugoka	6th	3.5
DEFENSIVE REBOUNDS	rank	actual
Alyssa Thomas (MD)	1st	8.1
Uju Ugoka	7th	5.0

VIRGINIA TECH'S RECORD WHEN:	
Virginia Tech wins the tip	6-6
Opponent wins the tip	4-12
Virginia Tech scores first	4-7
Opponent scores first Leading at halftime	6-11 6-2
Trailing at halftime	4-15
Tied at halftime	0-1
Playing at home	8-9
Playing on the road	2-9
Playing at a neutral site	
In overtime games Games are decided by 5 or fewer points	2-4
Decided by 6-10 points	3-3
Decided by 11-15 points	1-2
Decided by 16-19 points	3-3
Decided by 20+ points	1-6
Virginia Tech scores 59 or fewer points	4-18
Scores 60-69 points	2-0
Scores 70-79 points Scores 80-89 points	4-0
Scores 90+ points	
Opponent scores 59 or fewer points	8-10
Scores 60-69 points	2-4
Scores 70-79 points	0-4
Scores 80-89 point	
Scores 90+ points	
Virginia Tech has more rebounds	9-6
Opponent has more rebounds Even on rebounds	0-12 1-0
Virginia Tech shoots more than 50% from the fiel	
Shoots 40-49.9%	5-2
Shoots 30-39.9%	2-7
Shoots less than 30%	0-9
Opponent shoots more than 50% from the field _	0-1
Shoots 40-49.9%	2-7
Shoots 30-39.9%	5-10
Shoots less than 30%	3-0
Virginia Tech shoots more than 50% from 3 Shoots 40-49.9%	3-0 1-4
Shoots 30-39.9%	3-2
Shoots less than 30%	3-12
Opponent shoots more than 50% from 3	0-4
Shoots 40-49.9%	2-2
Shoots 30-39.9%	4-4
Shoots less than 30%	4-8
Virginia Tech shoots at least 80% from the line Shoots 70-79.9%	1-3 4-2
Shoots 60-69.9%	4-2 3-7
Shoots less than 60%	2-6
Opponent shoots at least 80% from the line	1-3
Shoots 70-79.9%	3-5
Shoots 60-69.9%	1-6
Shoots less than 60%	5-4
Virginia Tech has fewer than 10 assists	0-10
Has 10-15 assists Has 16+ assists	5-8 5-0
Opponent has fewer than 10 assists	5-0 7-5
Has 10-15 assists	, 5 3-9
Has 16+ assists	0-4
Virginia Tech commits fewer than 10 turnovers_	
Commits 10-15	4-6
Commits 16+	6-12
()nnonent commits tower than 10 turnovers	0-1
Opponent commits fewer than 10 turnovers	5-7 5-10
Commits 10-15	
Commits 10-15 Commits 16+	0.4
Commits 10-15	
Commits 10-15	10-14
Commits 10-15	10-14 2-7
Commits 10-15	10-14 2-7
Commits 10-15	10-14 2-7 8-11
Commits 10-15	10-14 2-7 8-11 2-3
Commits 10-15	10-14 2-7 8-11 2-3 1-5
Commits 10-15 Commits 16+ Virginia Tech has at least 10 steals Has fewer than 10 steals Opponent has at least 10 steals Has fewer than 10 steals Playing on Monday Tuesday Wednesday Thursday Friday	2-7 8-11 2-3 1-5 2-2
Commits 10-15 Commits 16+ Virginia Tech has at least 10 steals Has fewer than 10 steals Opponent has at least 10 steals Has fewer than 10 steals Playing on Monday Tuesday Wednesday Thursday Friday Saturday Saturday	2-7 8-11 2-3 2-3 1-5 2-2 2-0
Commits 10-15 Commits 16+ Virginia Tech has at least 10 steals Has fewer than 10 steals Opponent has at least 10 steals Has fewer than 10 steals Playing on Monday Tuesday Wednesday Thursday Friday Saturday Saturday Sunday	2-3 2-3 1-5 2-2 2-0 3-8
Commits 10-15 Commits 16+ Virginia Tech has at least 10 steals Has fewer than 10 steals Opponent has at least 10 steals Has fewer than 10 steals Playing on Monday Tuesday Wednesday Thursday Friday Saturday Saturday	2-7 8-11 2-3 1-5 2-2 2-0 3-8 3-2
Commits 10-15 Commits 16+ Virginia Tech has at least 10 steals Has fewer than 10 steals Opponent has at least 10 steals Has fewer than 10 steals Has fewer than 10 steals Playing on Monday Tuesday Wednesday Thursday Friday Saturday Saturday Sunday Playing in November December January	2-3 8-11 2-3 1-5 2-2 2-0 3-8 3-2 4-3 0-8
Commits 10-15 Commits 16+ Virginia Tech has at least 10 steals Has fewer than 10 steals Opponent has at least 10 steals Has fewer than 10 steals Playing on Monday Tuesday Wednesday Thursday Friday Saturday Sunday Playing in November December January February	10-14 2-7 8-11 2-3 1-5 2-2 2-0 3-8 3-2 4-3
Commits 10-15 Commits 16+ Virginia Tech has at least 10 steals Has fewer than 10 steals Opponent has at least 10 steals Has fewer than 10 steals Playing on Monday Tuesday Wednesday Thursday Friday Saturday Saturday Sunday Playing in November December January February March	1-5 2-2 2-0 3-8 3-2 4-3 0-8 3-5
Commits 10-15 Commits 16+ Virginia Tech has at least 10 steals Has fewer than 10 steals Opponent has at least 10 steals Has fewer than 10 steals Playing on Monday Tuesday Wednesday Thursday Friday Saturday Saturday Sunday Playing in November December January February March Wearing white	10-14 2-7 8-11 2-3 1-5 2-2 2-0 3-8 3-2 4-3 0-8 3-5
Commits 10-15 Commits 16+ Virginia Tech has at least 10 steals Has fewer than 10 steals Opponent has at least 10 steals Has fewer than 10 steals Playing on Monday Tuesday Wednesday Thursday Friday Saturday Saturday Sunday Playing in November December January February March	10-14 2-7 8-11 2-3 1-5 2-2 2-0 3-8 3-2 4-3 0-8 3-5

VIRGINIA TECH HEAD COACH DENNIS WOLFF



DENNIS WOLFF

Head Coach - Second Season Connecticut, 1978

Dennis Wolff was named the sixth head women's basketball coach at Virginia Tech on March

EDUCATION

22, 2011.

In his inaugural season with the Hokies, Wolff

guided Virginia Tech to an improved ACC record that featured a milestone win over then-ranked No. 8 Maryland. Tech's win over the 2012 ACC Champion Terrapins marked the first time in over a decade that the Hokies have defeated a team ranked eighth or better and just the third time in team history.

Prior to accepting the women's head coaching position, Wolff served one season as the Director of Men's Basketball Operations & Assistant to the Head Coach for the Virginia Tech men's basketball program. He assisted head coach Seth Greenberg in the day-to-day operations of the basketball program and also took on additional duties to better reflect a change in NCAA rules governing the operations position.

Before coming to Virginia Tech, Wolff served as the head men's basketball coach at Boston University from 1994-2009. Under Wolff's guidance, the Terriers won three straight conference titles (2002-2004) and made four consecutive postseason appearances (2002-05) for the first time in school history. He was a three-time America East Coach of the Year and a two-time NABC District 1 Coach of the Year selection.

THE WOLFF FILE

HEAD COACH EXPERIENCE at Connecticut College (Men's) 30-18 (2) at Boston University (Men's) 247-197 (15)

at Virginia Tech 7-23 (1) 284-238 (18) Career

1978

Connecticut

AREER COACHING RECORDS	
1981 - Connecticut College	16-8
1982 - Connecticut College	14-10
1995 - Boston University	15-16
1996 - Boston University	18-11
1997 - Boston University	25-5
1998 - Boston University	19-11
1999 - Boston University	9-18
2000 - Boston University	7-22
2001 - Boston University	14-14
2002 - Boston University	22-10
2003 - Boston University	20-11
2004 - Boston University	23-6
2005 - Boston University	20-9
2006 - Boston University	12-16
2007 - Boston University	12-18
2008 - Boston University	14-17
2009 - Boston University	17-13
2011 - Virginia Tech	7-23

"I am very excited that Dennis Wolff has accepted our offer to become the head women's basketball coach at Virginia Tech," said Tech Director of Athletics Jim Weaver. "Coach Wolff has a great history of successful head coaching experience, and I have had the opportunity to get to know and observe him during this academic year. I believe he fits very nicely into the Virginia Tech athletics family and that he will return our women's program to the winning ways of recent years."

Wolff was 247-197 (.556) in 15 years at BU, and is the school's all-time leader in victories. Including two years at Connecticut College in the early 1980s, Wolff is 277-215 (.563) in 17 years as a head coach.

Wolff arrived at BU following a four-year (1990-94) stint as an assistant coach under head coach Jeff Jones at the University of Virginia. Prior to his tenure at Virginia, Wolff spent four years (1985-89) as an assistant coach at Wake Forest and one year (1989-90) at Southern Methodist University.

Wolff began his coaching career at Trinity College, a Division III school in Hartford, Conn., where he served as an assistant from 1978-80. At the age of 25, he was named the head coach at Connecticut College and guided the Camels to a two-year mark of 30-18, including a successful 16-8 record in 1980-81, his first year as a head coach. In 1982, he began his first of three years as an assistant coach at St. Bonaventure. In the last year, Wolff has been involved in the USO Operation Hardwood in Iraq and the USO Operation Hoop Talk in Afghanistan.

A 1978 graduate of the University of Connecticut, Wolff was a two-year letterman under head coaches Dee Rowe and Dom Perno after transferring from Louisiana State University in 1975. A native of New York City, Wolff was a standout guard for Holy Cross High School. In recognition of his scholastic efforts, Wolff has since been inducted into the Holy Cross Athletic Hall of Fame.

Wolff and his wife JoAnn have three children: Nicole, Matt, and Michael. Nicole, the 2002 McDonald's National Player of the Year, played basketball at the University of Connecticut. Matt played basketball at Boston University and Michael plays ice hockey for Brown.





KERRY **SARVER**

Guard • 5'5" • Senior Leesburg, Va. • Loudoun County High School

CAREER/SEASON HIGHS

Career: 2 vs. Wake Forest (12/22/12)

Season: same

Rebounds

Career: 1 (5x) last vs. NC A&T (12/28/12)

Season: 1 (2x) last vs. NC A&T (12/28/12)

Career: 1 (3x) last vs. Florida State (2/24/13) Season:

Career: Season:

Steals Career:

Season:

Field Goals

Career: Season:

Field Goal Att.

Career: 4 at Wake Forest (2/26/12)

Season:

3-Point Field Goals

Career: Season:

3-Point Field Goal Att.

Career: 2 at Wake Forest (2/26/12)

Season:

Free Throws

Career: 2 vs. Wake Forest (12/22/12)

Free Throw Att. Career: 2 vs. Wake Forest (12/22/12)

Season:

Minutes Played

Career: 5 at Wake Forest (2/26/12) Season: 2 vs. NC A&T (12/28/12)

GA	ME-BY-GAME ST	ATISTICS												
Date	Opponent	GS FG-FGA	3FG-FGA	FT-FTA	Off	Def	Tot	PF	TP	Α	то	В	s	Min
N9	Old Dominion			Did	Not	Play								
N14	Appalachian State			Did	Not	Play								
N18	at Michigan State	0-0	0-0	0-0	0	0	0	0	0	0	0	0	0	1
N25	George Washington	0-0	0-0	0-0	0	0	0	0	0	0	0	0	0	0+
N28	Wisconsin			Did	Not	Play								
D1	Longwood	0-0	0-0	0-0	0	0	0	0	0	0	0	0	0	1
D5	at Richmond			Did	Not	Play								
D12	Penn State			Did	Not	Play								
D16	Florida Gulf Coast			Did	Not	Play								
D22	Wake Forest *	0-0	0-0	2-2	0	1	1	0	2	0	1	0	0	1
D28	North Carolina A&T	0-0	0-0	0-0	0	1	1	0	0	0	0	0	0	2
D30	Hampton	0-0	0-0	0-0	0	0	0	0	0	0	0	0	0	0+
J3	at Virginia *			Did	Not	Play								
J6	at North Carolina *			Did	Not	Play								
J10	Boston College *			Did	Not	Play								
J13	Maryland *			Did	Not	Play								
J16	at Duke *	0-0	0-0	0-0	0	0	0	0	0	0	0	0	0	0+
J24	at NC State *			Did	Not	Play								
J27	at Florida State *			Did	Not	Play								
J31	Clemson *			Did	Not	Play								
F3	at Miami *			Did	Not	Play								
F8	at Georgia Tech *			Did	Not	Play								
F10	Virginia *			Did	Not	Play								
F14	Duke *			Did	Not	Play								
F17	at Clemson *			Did	Not	Play								
F22	North Carolina *			Did	Not	Play								
F24	Florida State *	0-1	0-1	0-0	0	0	0	0	0	1	0	0	0	1
F28	at Wake Forest *	0-0	0-0	0-0	0	0	0	0	0	0	0	0	0	0+
M3	Miami *													

									3pt FG	is					Rebo	ounds	5								
Year	GP	GS	Min	Avg	FG	FGA	Pct	FG	FGA	Pct	FT	FTA	Pct	Off	Def	Tot	Avg	PF	FO	Α	TO	Blk	Stl	Pts	Avg
2011-12	11	0	23	2.1	0	10	.000	0	5	.000	0	1	.000	0	3	3	0.3	1	0	2	4	0	0	0	0.0
2012-13	9	0	6	0.7	0	1	.000	0	1	.000	2	2	1.000	0	2	2	0.2	0	0	1	1	0	0	2	0.2
TOTAL	20	0	29	1.5	0	11	.000	0	6	.000	2	3	.667	0	5	5	0.3	1	0	3	5	0	0	2	0.1

CADEE	R STATISTICS	- ACC ONLY
LARFFI	R STATISTICS	• ALL UNITY

									3pt FG	is .					Rebo	ounds	;								
Year	GP	GS	Min	Avg	FG	FGA	Pct	FG	FGA	Pct	FT	FTA	Pct	Off	Def	Tot	Avg	PF	FO	Α	TO	Blk	Stl	Pts	Avg
2011-12	8	0	20	2.5	0	9	.000	0	4	.000	0	1	.000	0	2	2	0.3	1	0	1	3	0	0	0	0.0
2012-13	4	0	2	0.5	0	1	.000	0	1	.000	2	2	1.000	0	1	1	0.3	0	0	1	1	0	0	2	0.5
TOTAL	12	0	22	1.8	0	10	.000	0	5	.000	2	3	.667	0	3	3	0.3	1	0	2	4	0	0	2	0.2





AERIAL WILSON

Guard • 5'8" • Senior Cocoa, Fla. • Rockledge High School

CAREER/SEASON HIGHS

Career: 24 at Clemson (1/2/12) Season: 11 at Georgia Tech (2/8/13)

Career: 6 (3x) last vs. Virginia (2/19/12) Season: 5 vs. Duke (2/14/13)

Career: 8 vs. Alcorn State (12/29/10) Season: 6 (2x) last vs. Wake Forest (12/22/12)

Career: 1 (6x) last at Wake Forest (2/28/13)

Season: 1 (3x) last at Wake Forest (2/28/13)

Career: 5 (2x) last at Wake Forest (1/13/11) Season: 2 (2x) last at Wake Forest (2/28/13)

Field Goals

Career: 9 vs. Boston College (2/13/12) Season: 4 (3x) last at Wake Forest (2/28/13)

Field Goal Att.

Career: 27 at Duke (2/15/12) Season: 9 vs. Old Dominion (11/9/12)

3-Point Field Goals

Career: 4 vs. Clemson (2/3/12) Season: 3 at Georgia Tech (2/8/13)

3-Point Field Goal Att.

Career: 15 vs. Clemson (2/3/12)

Season: 4 (2x) last at Georgia Tech (2/8/13)

Free Throws Career: 8 at Clemson (1/2/12) Season: 2 (2x) last vs. Virginia (2/10/13)

Free Throw Att.

Career: 12 at Clemson (1/2/12) Season: 2 (3x) last vs. Virginia (2/10/13)

Minutes Played

Career: 45 vs. Clemson (2/3/12) Season: 34 at Wake Forest (2/28/13)

GA	ME-BY-GAME ST	ATI	STICS												
Date	Opponent	GS	FG-FGA	3FG-FGA	FT-FTA	Off	Def	Tot	PF	TP	Α	то	В	s	Min
N9	Old Dominion	*	1-9	0-2	0-0	0	0	0	2	2	2	3	0	1	25
N14	Appalachian State		4-7	1-3	0-0	0	1	1	3	9	2	3	0	1	29
N18	at Michigan State		3-7	2-4	0-0	1	1	2	5	8	1	3	0	1	26
N25	George Washington		0-2	0-1	0-0	0	1	1	4	0	3	2	1	0	22
N28	Wisconsin		0-3	0-1	0-0	0	3	3	0	0	1	3	0	0	12
D1	Longwood		0-1	0-0	0-0	0	1	1	4	0	0	2	0	0	6
D5	at Richmond		0-2	0-0	0-0	0	1	1	0	0	1	2	0	0	9
D12	Penn State		0-3	0-1	2-2	1	2	3	1	2	3	4	0	1	20
D16	Florida Gulf Coast		0-3	0-0	0-2	0	0	0	3	0	6	1	0	0	29
D22	Wake Forest *		1-5	0-1	0-0	3	0	3	3	2	6	1	1	0	18
D28	North Carolina A&T		1-3	0-2	0-0	0	1	1	1	2	2	4	0	0	17
D30	Hampton		0-2	0-1	0-0	0	0	0	1	0	1	2	0	0	9
J3	at Virginia *		1-3	0-0	0-0	0	2	2	3	2	2	2	0	0	20
J6	at North Carolina *		1-2	0-0	0-0	1	0	1	2	2	2	0	0	1	13_
J10	Boston College *		0-1	0-1	0-0	0	0	0	1	0	1	0	0	0	4
J13	Maryland *		1-2	0-1	0-0	0	2	2	1	2	3	1	0	1	15
J16	at Duke *		0-0	0-0	0-0	0	1	1	1	0	0	3	0	0	12
J24	at NC State *		1-6	0-3	0-0	1	0	1	2	2	3	0	0	2	20
J27	at Florida State *		0-1	0-1	0-0	0	0	0	2	0	3	0	0	1	11_
J31	Clemson *		0-3	0-1	0-0	0	0	0	0	0	0	0	0	0	13_
F3	at Miami *		1-3	0-1	0-0	0	1	1	1	2	0	2	0	0	16
F8	at Georgia Tech *	*	4-8	3-4	0-0	0	2	2	2	11	1	4	0	1	31
F10	Virginia *	*	3-7	1-1	2-2	1	3	4	3	9	1	1	0	0	30
F14	Duke *	*	1-8	0-0	0-1	2	3	5	1	2	1	2	0	1	26
F17	at Clemson *	*	0-3	0-2	0-2	2	0	2	1	0	3	4	0	0	18
F22	North Carolina *	*	1-6	0-3	0-1	0	4	4	1	2	2	3	0	0	21
F24	Florida State *	*	1-5	0-1	0-0	1	2	3	1	2	3	1	0	1	17
F28	at Wake Forest *	*	4-4	1-1	0-0	2	2	4	3	9	1	1	1	2	34
M3	Miami *														

CAREER STATISTICS

									3pt FG	is .					Rebo	ounds									
Year	GP	GS	Min	Avg	FG	FGA	Pct	FG	FGA	Pct	FT	FTA	Pct	Off	Def	Tot	Avg	PF	FO	Α	TO	Blk	Stl	Pts	Avg
2009-10	25	0	256	10.2	21	70	.300	4	18	.222	17	26	.654	8	9	17	0.7	27	0	15	33	0	6	63	2.5
2010-11	30	5	567	18.9	54	169	.320	11	46	.239	27	50	.540	14	33	47	1.6	39	0	52	60	0	31	146	4.9
2011-12	30	29	1068	35.6	139	408	.341	35	127	.276	49	85	.576	16	56	72	2.4	83	1	87	91	3	41	362	12.1
2012-13	28	8	523	18.7	29	109	.266	8	36	.222	4	10	.400	15	33	48	1.7	52	1	54	54	3	14	70	2.5
TOTAL	113	42	2414	21.4	243	756	.321	58	227	.256	97	171	.567	53	131	184	1.6	201	2	208	238	6	92	641	5.7

CAREER STATISTICS • ACC ONLY

PAGE 8

									3pt FG	is .					Rebo	unds									
Year	GP	GS	Min	Avg	FG	FGA	Pct	FG	FGA	Pct	FT	FTA	Pct	Off	Def	Tot	Avg	PF	FO	Α	TO	Blk	Stl	Pts	Avg
2009-10	11	0	104	9.5	7	24	.292	1	4	.250	4	6	.667	2	3	5	0.5	9	0	3	14	0	0	19	1.7
2010-11	14	4	270	19.3	22	73	.301	5	25	.200	2	8	.250	9	14	23	1.6	18	0	16	26	0	15	51	3.6
2011-12	16	16	566	35.4	80	244	.328	23	83	.277	25	45	.556	8	24	32	2.0	47	1	34	38	2	25	208	13.0
2012-13	17	7	319	18.8	20	67	.299	5	21	.238	2	6	.333	13	22	35	2.1	28	0	32	25	2	10	47	2.8
TOTAL	58	27	1259	21.7	129	408	.316	34	133	.256	33	65	.508	32	63	95	1.6	102	1	85	103	4	50	325	5.6

www.hokiesports.com





HANNAH YOUNG

Forward • 6'1" • Freshman Newcastle, Australia • St. Francis Xavier College

CAREER/SEASON HIGHS

Career: 6 at Florida State (1/27/13)

Season: same

Rebounds

Career: 6 (2x) last vs. Florida State (2/24/13)

Season: same

Career: 3 at Miami (2/3/13)

Season: same

Career: 2 vs. Duke (2/14/13)

Season: same

Career: 4 vs. Hampton (12/30/12)

Season: same

Field Goals

Career: 2 (3x) last vs. Duke (2/14/13) Season: samé

Field Goal Att.

Career: 10 vs. Duke (2/14/13) Season: same

3-Point Field Goals

Career: 2 at Florida State (1/27/13)

Season: same

3-Point Field Goal Att.

Career: 4 (2x) last vs. Duke (2/14/13)

Season: samé

Free Throws Career: 2 vs. Hampton (12/30/12)

Season: same

Free Throw Att.

Career: 2 vs. Hampton (12/30/12)

Season: same

Minutes Played Career: 29 (2x) last vs. Duke (2/14/13)

Season: same

GA	ME-BY-GAME ST	ΑΤΙ	STICS												
Date	Opponent	GS	FG-FGA	3FG-FGA	FT-FTA	Off	Def	Tot	PF	TP	Α	то	В	s	Min
D22	Wake Forest *		0-2	0-2	0-0	0	0	0	1	0	1	2	0	0	10
D28	North Carolina A&T		0-1	0-1	0-0	0	1	1	1	0	0	2	0	0	5
D30	Hampton	*	0-2	0-1	2-2	1	2	3	4	2	1	0	0	4	21
J3	at Virginia *		0-1	0-0	0-0	1	3	4	2	0	2	0	0	1	27
J6	at North Carolina *		0-0	0-0	0-0	1	1	2	0	0	0	2	0	1	16
J10	Boston College *		0-1	0-1	0-0	0	0	0	2	0	0	0	0	0	6
J13	Maryland *	*	0-2	0-1	0-0	2	4	6	2	0	2	1	0	0	24
J16	at Duke *	*	1-2	0-0	0-0	1	4	5	0	2	0	7	1	1	23
J24	at NC State *		1-4	1-2	0-0	1	3	4	2	3	2	4	1	1	28
J27	at Florida State *		2-4	2-2	0-0	1	1	2	3	6	2	3	1	1	29
J31	Clemson *		2-5	1-4	0-1	1	3	4	2	5	2	5	0	0	26
F3	at Miami *	*	0-4	0-2	0-0	1	1	2	2	0	3	3	0	0	27
F8	at Georgia Tech *		1-2	0-1	0-0	0	1	1	2	2	2	4	0	1	16
F10	Virginia *		0-3	0-1	0-0	2	3	5	1	0	2	0	1	0	19
F14	Duke *		2-10	1-4	0-0	1	1	2	2	5	1	1	2	0	29
F17	at Clemson *		0-0	0-0	0-0	2	2	4	1	0	0	3	0	2	14
F22	North Carolina *		0-1	0-0	0-0	0	0	0	5	0	0	0	0	1	17
F24	Florida State *		0-1	0-1	0-0	2	4	6	5	0	0	2	0	0	14
F28	at Wake Forest *		0-2	0-0	0-0	1	1	2	0	0	0	1	0	1	8
M3	Miami *														

CAREER STATISTICS

									3pt FG	is .					Rebo	ounds	;								
Year	GP	GS	Min	Avg	FG	FGA	Pct	FG	FGA	Pct	FT	FTA	Pct	Off	Def	Tot	Avg	PF	FO	Α	TO	Blk	Stl	Pts	Avg
2012-13	19	4	359	18.9	9	47	.191	5	23	.217	2	3	.667	18	35	53	2.8	37	2	20	40	6	14	25	1.3
TOTAL	19	4	359	18.9	9	47	.191	5	23	.217	2	3	.667	18	35	53	2.8	37	2	20	40	6	14	25	1.3

CAREER STATISTICS • ACC ONLY

									3pt FG	as .					Rebo	ounds	;								
Year	GP	GS	Min	Avg	FG	FGA	Pct	FG	FGA	Pct	FT	FTA	Pct	Off	Def	Tot	Avg	PF	FO	Α	TO	Blk	Stl	Pts	Avg
2012-13	17	3	333	19.6	9	44	.205	5	21	.238	0	1	.000	17	32	49	2.9	32	2	19	38	6	10	23	1.4
ΤΟΤΔΙ	17	3	333	196	9	44	205	5	21	238	Ω	1	000	17	32	49	29	32	2	19	38	6	10	23	1 4



LAUREN EVANS Guard • 6'0" • Freshman Phoenix, Ariz. • Hamilton High School

CAREER/SEASON HIGHS

Career: 13 vs. Virginia (2/10/13) Season: same

Rebounds

Career: 5 vs. Wisconsin (11/28/12)

Season: same

Assists

Career: 10 vs. Longwood (12/1/12)

Season: same

Career: 2 (2x) last vs. North Carolina (2/22/13)

Season: same

Career: 3 (3x) last at Clemson (2/17/13)

Season: samé

Field Goals

Career: 5 (2x) last at Miami (2/3/13) Season: same

Field Goal Att.

Career: 15 vs. Florida Gulf Coast (12/16/12)

Season: same

3-Point Field Goals

Career: 2 vs. Virginia (2/10/13)

3-Point Field Goal Att.

Career: 3 (2x) last vs. Virginia (2/10/13) Season: same

Career: 4 at Richmond (12/5/12)

Season: same

Free Throw Att.

Career: 5 at Richmond (12/5/12)

Season: same

Minutes Played

Career: 40 vs. Hampton (12/30/12)

Season: same

GA	ME-BY-GAME ST	ATI	STICS												
Date	Opponent	GS	FG-FGA	3FG-FGA	FT-FTA	Off	Def	Tot	PF	TP	Α	то	В	s	Min
N9	Old Dominion		1-5	0-0	1-2	0	0	0	1	3	0	2	0	2	24
N14	Appalachian State	*	0-2	0-0	2-2	0	0	0	0	1	0	0	0	0	14
N18	at Michigan State	*	2-5	0-1	0-0	0	3	3	1	4	0	2	0	0	32
N25	George Washington	*	0-2	0-1	0-0	0	1	1	0	0	0	2	0	1	16
N28	Wisconsin	*	2-4	0-1	1-3	1	4	5	3	5	0	2	0	0	34
D1	Longwood	*	4-8	0-0	2-2	2	1	3	1	10	10	5	1	2	38
D5	at Richmond	*	4-8	0-0	4-5	0	2	2	3	12	2	1	1	2	37
D12	Penn State	*	2-3	0-1	0-0	0	2	2	3	4	0	1	1	1	26
D16	Florida Gulf Coast	*	5-15	0-2	0-0	0	1	1	5	10	2	1	0	2	31
D22	Wake Forest *	*	1-3	0-0	0-0	0	2	2	3	2	6	1	0	0	28
D28	North Carolina A&T	*	3-9	0-0	0-0	2	0	2	4	6	4	1	0	2	31
D30	Hampton	*	4-8	1-1	0-0	0	4	4	3	9	2	1	2	3	40
J3	at Virginia *	*	0-1	0-0	0-0	0	1	1	0	0	0	4	0	0	15
J6	at North Carolina *	*	3-6	0-0	0-0	2	1	3	3	6	3	3	0	3	27
J10	Boston College *	*	1-6	0-1	0-0	1	1	2	1	2	1	3	0	2	36
J13	Maryland *	*	1-4	0-1	0-0	1	0	1	0	2	0	1	0	1	24
J16	at Duke *	*	0-1	0-0	0-0	0	1	1	1	0	1	3	0	0	14
J24	at NC State *	*	1-3	0-1	0-0	1	2	3	1	2	1	2	0	2	17
J27	at Florida State *	*	3-4	0-0	0-0	0	1	1	2	6	0	3	0	2	15
J31	Clemson *	*	2-7	0-3	0-0	1	2	3	0	4	1	1	1	0	22
F3	at Miami *	*	5-10	0-2	2-2	1	1	2	2	12	1	1	1	2	33
F8	at Georgia Tech *	*	3-6	0-0	0-2	0	3	3	3	6	4	0	1	0	37
F10	Virginia *	*	4-9	2-3	3-4	0	2	2	3	13	0	1	0	0	36
F14	Duke *	*	3-9	0-2	0-0	1	1	2	3	6	0	4	0	2	31
F17	at Clemson *	*	4-8	0-2	2-2	0	2	2	2	10	2	2	0	3	35
F22	North Carolina *	*	0-7	0-1	0-0	1	3	4	1	0	0	3	2	0	23
F24	Florida State *	*	0-1	0-0	0-0	0	4	4	0	0	3	1	0	0	21
F28	at Wake Forest *	*	1-3	0-0	0-0	0	0	0	2	2	0	2	0	1	20
M3	Miami *														

									3pt FG	is .					Rebo	ounds	;								
Year	GP	GS	Min	Avg	FG	FGA	Pct	FG	FGA	Pct	FT	FTA	Pct	Off	Def	Tot	Avg	PF	FO	Α	TO	Blk	Stl	Pts	Avg
2012-13	28	27	757	27.0	59	157	.376	3	23	.130	17	24	.708	14	45	59	2.1	51	1	43	53	10	33	138	4.9
TOTAL	28	27	757	27.0	59	157	.376	3	23	.130	17	24	.708	14	45	59	2.1	51	1	43	53	10	33	138	4.9

CADEED	CTATI	CTICC -	ACC O	MILLY
CAREER	STAIL	21162.1	AUU U	INLY

									3pt FG	is					Rebo	unds									
Year	GP	GS	Min	Avg	FG	FGA	Pct	FG	FGA	Pct	FT	FTA	Pct	Off	Def	Tot	Avg	PF	FO	Α	TO	Blk	Stl	Pts	Avg
2012-13	17	17	434	25.5	32	88	.364	2	16	.125	7	10	.700	9	27	36	2.1	27	0	23	35	5	18	73	4.3
TOTAL	17	17	434	25.5	32	88	.364	2	16	.125	7	10	.700	9	27	36	2.1	27	0	23	35	5	18	73	4.3



RACHEL NICHOLS

Guard • 5'10" • Senior Richmond, Va. • Mills E. Godwin High School

CAREER/SEASON HIGHS

Career: 2 (2x) last vs. Hampton (12/30/12) Season: 2 vs. Hampton (12/30/12)

Career: 1 (4x) last vs. Longwood (12/1/12) Season: 1 vs. Longwood (12/1/12)

Assists Career:

Season:

Blocks Career:

Season:

Steals Career: Season:

Field Goals

Career: 1 vs. NC Central (12/11/11)

Season:

Career: 1 (3x) last at Wake Forest (2/26/12) Season:

3-Point Field Goals Career:

Season:

3-Point Field Goal Att.

Career: 1 (2x) last at Duke (1/16/13)

Season: 1 at Duke (1/16/13)

Free Throws Career: 2 vs. Hampton (12/30/12)

Season: same

Free Throw Att.

Career: 2 vs. Hampton (12/30/12)

Season: same

Minutes Played Career: 3 (2x) last at Wake Forest (2/26/12) Season: 2 (2x) last vs. N.C. A&T (12/28/12)

GA	ME-BY-GAME ST	ATISTICS													
Date	Old Dominion Did Not Play														
N9	Old Dominion			Did	Not	Play									
N14	Appalachian State			Did	Not	Play									
N18	at Michigan State	0-0	0-0	0-0	0	0	0	0	0	0	0	0	0	2	
N25	George Washington	0-0	0-0	0-0	0	0	0	0	0	0	0	0	0	0+	
N28	Wisconsin			Did	Not	Play									
D1	Longwood	0-0	0-0	0-0	0	1	1	0	0	0	0	0	0	1	
D5	at Richmond			Did	Not	Play									
D12	Penn State Did Not Play Florida Gulf Coast Did Not Play														
D16	Florida Gulf Coast Did Not Play Wake Forest * 0-0 0-0 0-0 0 0 0 0 0 0 0 0 0 0 0 0 0														
D22	Wake Forest *	0-0	0-0	0-0	0	0	0	0	0	0	0	_	0	1	
D28	North Carolina A&T	0-0	0	0	0	0	0	0	0	0	2				
D30	Hampton	0-0	0-0	2-2	0	0	0	0	2	0	0	0	0	0+	
J3	at Virginia *			Did	Not	Play									
J6	at North Carolina *			Did	Not	Play									
J10	Boston College *			Did	Not	Play									
J13	Maryland *			Did	Not	Play									
J16	at Duke *	0-1	0-1	0-0	0	0	0	0	0	0	0	0	0	0+	
J24	at NC State *			Did	Not	Play									
J27	at Florida State *			Did	Not	Play									
J31	Clemson *			Did	Not	Play									
F3	at Miami *			Did	Not	Play									
F8	at Georgia Tech *			Did	Not	Play									
F10	Virginia *			Did	Not	Play									
F14	Duke *			Did	Not	Play									
F17	at Clemson *			Did	Not	Play									
F22	North Carolina *			Did	Not	Play									
F24	Florida State *	0-1	0-0	0-0	0	0	0	1	0	0	0	0	0	1	
F28	at Wake Forest *	0-0	0-0	0-0	0	0	0	0	0	0	0	0	0	0+	
M3	Miami *														

CAREER STATISTICS

									3pt FG	is .					Rebo	ounds	;								
Year	GP	GS	Min	Avg	FG	FGA	Pct	FG	FGA	Pct	FT	FTA	Pct	Off	Def	Tot	Avg	PF	FO	Α	TO	Blk	Stl	Pts	Avg
2011-12	10	0	17	1.7	1	3	.333	0	1	.000	0	0	.000	1	2	3	0.3	1	0	0	1	0	0	2	0.2
2012-13	9	0	7	0.8	0	2	.000	0	1	.000	2	2	1.000	0	1	1	0.1	1	0	0	0	0	0	2	0.2
TOTAL	19	0	24	1.3	1	5	.200	0	2	.000	2	2	1.000	1	3	4	0.2	2	0	0	1	0	0	4	0.2

CAREER STATISTICS • ACC ONLY

									3pt FG	is					Rebo	unds									
Year	GP	GS	Min	Avg	FG	FGA	Pct	FG	FGA	Pct	FT	FTA	Pct	Off	Def	Tot	Avg	PF	FO	Α	TO	Blk	Stl	Pts	Avg
2011-12	9	0	15	1.7	0	2	.000	0	1	.000	0	0	.000	1	2	3	0.3	1	0	0	1	0	0	0	0.0
2012-13	4	0	2	0.5	0	2	.000	0	1	.000	0	0	.000	0	0	0	0.0	1	0	0	0	0	0	0	0.0
TOTAL	13	0	17	1.3	0	4	.000	0	2	.000	0	0	.000	1	2	3	0.2	2	0	0	1	0	0	0	0.0



ALYSSA FENYN Guard • 6'0" • Senior Newark, N.Y. • Newark High School

CAREER/SEASON HIGHS

Career: 17 (4x) last vs. Longwood (12/1/12) Season: 17 vs. Longwood (12/1/12)

Rebounds

Career: 11 at George Washington (11/19/11)

Season: 9 at Clemson (2/17/13)

Assists

Career: 9 vs. Appalachian State (11/14/12)

Season: same

Career: 2 (2x) last at Penn State (12/6/11)

Season: 1 (5x) last vs. Duke (2/14/13)

Career: 6 vs. NC Central (12/11/11)

Season: 4 at Clemson (2/17/13)

Field Goals

Career: 6 (8x) last at Wake Forest (2/28/13) Season: 6 (2x) last at Wake Forest (2/28/13)

Field Goal Att.

Career: 15 at UCF (12/18/11) Season: 12 vs. Longwood (12/1/12)

3-Point Field Goals

Career: 3 (3x) last at Wake Forest (2/28/13)

Season: 3 at Wake Forest (2/28/13)

3-Point Field Goal Att.

Career: 8 (2x) last vs. NC Central (12/11/11) Season: 5 (2x) last at Clemson (2/17/13)

Free Throws

Career: 7 (2x) last vs. Hampton (12/30/12)

Season: 7 vs. Hampton (12/30/12)

Free Throw Att.

Career: 10 (3x) last vs. Hampton (12/30/12) Season: 10 vs. Hampton (12/30/12)

Minutes Played

Career: 44 vs. Charlotte (11/16/11) Season: 39 at Clemson (2/17/13)

GΔ	ME-BY-GAME ST	ΔΤΙ	STICS												
						0"					_		_	_	
Date	Opponent	<u>GS</u>		3FG-FGA	FT-FTA	Off		Tot	PF	TP	<u>A</u>	TO	В	S	Min
<u>N9</u>	Old Dominion	*	2-5	0-0	2-3	1	4_	5	3	6	3	0	1_	0	25
N14	Appalachian State	*	5-8	2-4	1-1	0	2	2	3	13	9	2	0	0	29
N18	at Michigan State	*	2-6	1-2	2-2	0	4	4	0	7	1	1	0	0	26
N25	George Washington	*	1-6	0-2	2-2	0	2	2	0	4	6	2	0	1	30
N28	Wisconsin	*	2-7	1-3	1-2	1	2	3	0	6	1	4	0	1	27
D1	Longwood		6-12	1-3	4-6	2	2	4	1	17	7	4	0	0	34
D5	at Richmond	*	3-7	1-2	2-4	1	3	4	1	9	3	2	0	0	34
D12	Penn State	*	1-5	0-1	0-0	1	5	6	1	2	1	4	1	0	21
D16	Florida Gulf Coast	*	3-4	0-1	4-6	0	4	4	1	10	3	5	0	0	28
D22	Wake Forest *	*	0-4	0-2	2-2	0	4	4	2	2	4	2	0	2	26
D28	North Carolina A&T	*	5-10	2-5	0-0	1	3	4	0	12	3	2	1	0	28
D30	Hampton	*	2-7	0-4	7-10	0	4	4	1	11	2	2	0	1	31
<u>13</u>	at Virginia *	*	1-4	0-1	0-0	0	3	3	1	2	2	2	0	0	22
<u>J6</u>	at North Carolina *	*	1-3	0-2	2-2	0	2	2	0	4	2	3	0	1	27
J10	Boston College *	*	1-8	0-3	2-2	1	7	8	1	4	2	2	0	0	33
J13	Maryland *		3-9	0-1	0-0	0	3	3	1	6	3	0	0	2	26
J16	at Duke *		3-6	0-0	0-0	1	0	1	1	6	1	1	0	0	24
J24	at NC State *	*	1-4	0-0	0-0	0	1	1	2	2	0	0	0	0	21
J27	at Florida State *	*	0-1	0-1	0-0	0	4	4	0	0	2	3	0	0	18
J31	Clemson *	*	0-4	0-3	0-0	1	5	6	4	0	2	1	0	2	21
F3	at Miami *	*	2-6	0-1	0-0	0	2	2	0	4	0	0	1	0	25
F8	at Georgia Tech *	*	4-8	1-1	1-2	0	4	4	0	10	5	3	0	1	32
F10	Virginia *	*	1-7	1-4	0-0	1	3	4	0	3	2	2	0	1	28
F14	Duke *	*	3-4	1-2	0-0	0	3	3	2	7	1	5	1	0	28
F17	at Clemson *	*	2-10	1-5	3-5	3	6	9	2	8	5	2	0	4	39
F22	North Carolina *	*	2-6	1-3	2-2	3	4	7	2	7	2	2	0	1	27
F24	Florida State *	*	3-7	2-3	1-2	0	0	0	3	9	2	3	0	1	27
F28	at Wake Forest *	*	6-9	3-4	1-2	1	4	5	3	16	5	2	0	2	33
M3	Miami *			-											
	-														

									3pt FG	is .					Rebo	ounds									
Year	GP	GS	Min	Avg	FG	FGA	Pct	FG	FGA	Pct	FT	FTA	Pct	Off	Def	Tot	Avg	PF	FO	Α	TO	Blk	Stl	Pts	Avg
2009-10	30	22	734	24.5	90	226	.398	1	15	.067	44	79	.557	51	78	129	4.3	51	0	48	51	5	29	225	7.5
2010-11	30	26	842	28.1	104	244	.426	20	66	.303	53	73	.726	33	76	109	3.6	35	0	67	74	4	35	281	9.4
2011-12	30	30	1062	35.4	84	247	.340	30	104	.288	35	56	.625	52	88	140	4.7	46	1	88	65	7	49	233	7.8
2012-13	28	26	770	27.5	65	177	.367	18	63	.286	39	55	.709	18	90	108	3.9	35	0	79	61	5	20	187	6.7
TOTAL	118 1	104	3408	28.9	343	894	.384	69	248	.278	171	263	.650	154	332	486	4.1	167	1	282	251	21	133	926	7.8

CAE	1-1-1) СТАТ	ICTICC .	. ACC ONLL	V/
LAK	422:	CALAL	יכטווכו	· ACC ONL	W.
				7100 0112	_

									3pt F0	as .					Rebo	unds									
Year	GP	GS	Min	Avg	FG	FGA	Pct	FG	FGA	Pct	FT	FTA	Pct	Off	Def	Tot	Avg	PF	FO	Α	TO	Blk	Stl	Pts	Avg
2009-10	14	8	324	23.1	30	92	.326	0	7	.000	18	29	.621	16	26	42	3.0	25	0	26	25	4	14	78	5.6
2010-11	14	13	408	29.1	47	113	.416	13	38	.342	33	39	.846	10	31	41	2.9	17	0	31	40	2	11	140	10.0
2011-12	16	16	549	34.3	36	118	.305	12	50	.240	19	29	.655	26	41	67	4.2	24	0	52	35	2	24	103	6.4
2012-13	17	15	457	26.9	33	100	.330	10	36	.278	14	19	.737	11	55	66	3.9	24	0	40	33	2	17	90	5.3
TOTAL	61	52	1738	28.5	146	423	.345	35	131	.267	84	116	.724	63	153	216	3.5	90	0	149	133	10	66	411	6.7



UJU UGOKA

Forward • 6'1" • Junior Lagos, Nigeria • Gulf Coast State

CAREER/SEASON HIGHS

Career: 28 vs. Wake Forest (12/22/12)

Season: same

Rebounds

Career: 14 vs. Clemson (1/31/13)

Season: same

Career: 2 at Miami (2/3/13)

Season: same

Career: 1 (2x) last vs. Clemson (1/31/13)

Season: samé

Steals

Career: 3 vs. N.C. A&T (12/28/12)

Season: same

Career: 13 vs. Wake Forest (12/22/12)

Season: same

Field Goal Att.

Career: 20 at Florida State (1/27/13)

3-Point Field Goals

Career: Season:

3-Point Field Goal Att.

Career: 1 (4x) last at Miami (2/3/13)

Season: same

Free Throws Career: 9 vs. Boston College (1/10/13)

Season: same

Free Throw Att. Career: 13 vs. Boston College (1/10/13)

Season: same

Minutes Played Career: 36 at Virginia (1/3/13)

Season: same

GA	ME-BY-GAME ST	ATI	STICS												
Date	Opponent	GS	FG-FGA	3FG-FGA	FT-FTA	Off	Def	Tot	PF	TP	Α	то	В	s	Min
N9	Old Dominion				Did	Not	Play								
N14	Appalachian State				Did	Not	Play								
N18	at Michigan State				Did	Not	Play								
N25	George Washington				Did	Not	Play								
N28	Wisconsin				Did	Not	Play								
D1	Longwood				Did	Not	Play								
D5	at Richmond Did Not Play Penn State Did Not Play The Control of C														
D12	Penn State Did Not Play Florida Gulf Coast Did Not Play														
D16	Florida Gulf Coast Did Not Play Wake Forest * * 13-18														
D22	Wake Forest *	*	13-18	0-1	2-6	3	5	8	2	28	1	3	0	2	33
D28	North Carolina A&T	*	5-10	0-1	0-0	6	6	12	4	10	0	1	0	3	23
D30	Hampton	Did Not Play Did Not Play													
J3	at Virginia *	*	7-15	0-0	2-2	2	4	6	2	16	0	3	0	0	36
J6	at North Carolina *	*	5-14	0-1	5-9	0	5	5	2	15	0	2	1	0	31
J10	Boston College *	*	6-15	0-0	9-13	7	6	13	5	21	1	1	0	0	30
J13	Maryland *	*	5-13	0-1	2-5	1	1	2	3	12	0	3	0	1	25
J16	at Duke *	*	2-13	0-0	0-0	4	5	9	1	4	0	1	0	0	27
J24	at NC State *	*	2-8	0-0	2-3	1	5	6	3	6	0	6	0	0	27
J27	at Florida State *	*	5-20	0-0	0-0	4	5	9	3	10	1	1	0	1	34
J31	Clemson *	*	3-14	0-0	1-2	8	6	14	1	7	0	3	1	0	33
F3	at Miami *		3-9	0-1	6-8	3	10	13	1	12	2	4	0	0	30
F8	at Georgia Tech *				Did N	Not P	lay -	Injury	У						
F10	Virginia *				Did N	Not P	lay -	Injury	У						
F14	Duke *				Did N	Not P	lay -	Injury							
F17	at Clemson *		2-5	0-0	2-4	4	4	8	3	6	0	2	0	1	26
F22	North Carolina *		5-10	0-0	0-2	2	1	3	3	10	0	1	0	0	18
F24	Florida State *		9-17	0-0	3-5	9	3	12	0	21	0	1	0	0	30
F28	at Wake Forest *		4-9	0-0	3-5	1	10	11	3	11	0	5	0	0	27
M3	Miami *														

									3pt FG	is .					Rebo	ounds									
Year	GP	GS	Min	Avg	FG	FGA	Pct	FG	FGA	Pct	FT	FTA	Pct	Off	Def	Tot	Avg	PF	FO	Α	TO	Blk	Stl	Pts	Avg
2012-13	15	10	430	28.7	76	190	.400	0	5	.000	37	64	.578	55	76	131	8.7	36	1	5	37	2	8	189	12.6
TOTAL	15	10	430	28.7	76	190	.400	0	5	.000	37	64	.578	55	76	131	8.7	36	1	5	37	2	8	189	12.6

$-c \wedge D$			TICC	ACC ONLY
LAK	EER	SIAIIS	יי כאוונ	ACC ONLY

									3pt FG	is					Rebo	unds									
Year	GP	GS	Min	Avg	FG	FGA	Pct	FG	FGA	Pct	FT	FTA	Pct	Off	Def	Tot	Avg	PF	FO	Α	TO	Blk	Stl	Pts	Avg
2012-13	14	9	407	29.1	71	180	.394	0	4	.000	37	64	.578	49	70	119	8.5	32	1	5	36	2	5	179	12.8
TOTAL	14	9	407	29 1	71	180	394	Ω	Δ	000	37	64	578	49	70	119	8.5	32	1	5	36	2	5	179	12 8



NIA **EVANS** Forward • 6'0" • Junior Decatur, Ga. • Redan High School

CAREER/SEASON HIGHS

Career: 16 vs. Radford (12/21/10) Season: 9 (2x) last vs. Longwood (12/1/12)

Career: 12 vs. Radford (12/21/10) Season: 7 (4x) last vs. Maryland (1/13/13)

Career: 3 at Old Dominion (11/11/11) Season: 1 (7x) last vs. Florida State (2/24/13)

Career: 3 (4x) last vs. Virginia (2/10/13) Season: 3 vs. Virginia (2/10/13)

Steals

Career: 3 (3x) last vs. Wake Forest (3/1/12) Season: 2 (4x) last at NC State (1/24/13)

Career: 7 vs. Radford (12/21/10) Season: 4 (3x) last vs. Longwood (12/1/12)

Career: 13 vs. Radford (12/21/10)

Season: 11 vs. George Washington (11/25/12)

3-Point Field Goals Career: N/A

Season:

3-Point Field Goal Att.

Career: 1 vs. Wisconsin (11/28/12) Season: same

Free Throws

Career: 5 at William & Mary (12/18/10) Season: 3 (2x) last vs. Boston College (1/10/13)

Free Throw Att.

Career: 10 at William & Mary (12/18/10) Season: 4 (2x) last vs. Boston College (1/10/13)

Minutes Played

Career: 29 vs. Presbyterian (11/12/10) Season: 25 vs. Longwood (12/1/12)

GA	ME-BY-GAME ST	ATISTICS												
Date	Opponent	GS FG-FG	A 3FG-FGA	FT-FTA	Off	Def	Tot	PF	TP	Α	то	В	s	Min
N9	Old Dominion	4-4	0-0	0-0	0	1	1	1	8	0	1	0	0	19
N14	Appalachian State	3-6	0-0	0-0	3	1	4	3	6	1	2	0	0	13
N18	at Michigan State	0-2	0-0	0-0	0	2	2	3	0	0	2	1	0	11
N25	George Washington	4-11	0-0	1-2	2	5	7	4	9	1	0	0	1	24
N28	Wisconsin	0-4	0-1	0-0	1	2	3	3	0	0	2	0	0	22
D1	Longwood	4-8	0-0	1-2	1	6	7	1	9	0	0	0	2	25
D5	at Richmond	0-3	0-0	1-2	1	1	2	1	1	0	1	0	1	22
D12	Penn State	0-4	0-0	0-0	0	1	1	4	0	0	1	0	1	19
D16	Florida Gulf Coast	3-5	0-0	0-0	3	4	7	2	6	1	1	0	0	15
D22	Wake Forest *	1-1	0-0	2-2	0	2	2	3	4	1	1	0	0	9
D28	North Carolina A&T	2-4	0-0	2-2	0	2	2	0	6	0	0	0	0	12
D30	Hampton	2-6	0-0	3-4	2	3	5	1	7	1	1	1	0	20
J3	at Virginia *	0-0	0-0	0-0	0	0	0	3	0	0	0	0	0	5
J6	at North Carolina *	1-5	0-0	0-0	1	2	3	2	2	0	0	0	1	14
J10	Boston College *	0-0	0-0	3-4	2	2	4	2	3	0	2	0	0	11
J13	Maryland *	1-7	0-0	2-3	5	2	7	1	4	0	1	0	2	15
J16	at Duke *	0-1	0-0	0-2	0	3	3	2	0	0	1	1	2	15
J24	at NC State *	* 2-5	0-0	1-2	2	2	4	5	5	1	0	1	2	24
J27	at Florida State *	* 1-5	0-0	0-0	3	3	6	5	2	0	1	0	0	19
J31	Clemson *	2-3	0-0	1-2	1	0	1	1	5	0	0	0	1	10
F3	at Miami *			Did I	Not P	lay -	Sick							
F8	at Georgia Tech *	1-3	0-0	1-2	1	2	3	1	3	0	1	1	0	12
F10	Virginia *	2-2	0-0	0-1	3	3	6	2	4	0	0	3	0	12
F14	Duke *	1-1	0-0	0-0	0	1	1	5	2	0	1	1	0	9
F17	at Clemson *	1-1	0-0	0-0	0	0	0	4	2	0	0	0	0	3
F22	North Carolina *	1-4	0-0	1-3	1	1	2	1	3	0	0	0	0	15
F24	Florida State *	1-1	0-0	0-1	0	4	4	2	2	1	0	0	1	14
F28	at Wake Forest *	1-4	0-0	0-0	0	0	0	0	2	0	0	0	0	8
M3	Miami *													

									3pt FG	is .					Rebo	ounds									
Year	GP	GS	Min	Avg	FG	FGA	Pct	FG	FGA	Pct	FT	FTA	Pct	Off	Def	Tot	Avg	PF	FO	Α	TO	Blk	Stl	Pts	Avg
2010-11	30	12	465	15.5	58	122	.475	0	0	.000	25	40	.625	50	45	95	3.2	82	3	12	47	18	21	141	4.7
2011-12	14	2	215	15.4	20	48	.417	0	0	.000	11	17	.647	14	16	30	2.1	30	1	5	21	11	10	51	3.6
2012-13	27	2	397	14.7	38	100	.380	0	1	.000	19	34	.559	32	55	87	3.2	62	3	7	19	9	14	95	3.5
TOTAL	71	16	1077	15.2	116	270	.430	0	1	.000	55	91	.604	96	116	212	3.0	174	7	24	87	38	45	287	4.0

	CTATICTICS	C - ACC ONLY
CAREER	STATISTICS	S • ACC ONLY

									3pt FG	is .					Rebo	ounds	;								
Year	GP	GS	Min	Avg	FG	FGA	Pct	FG	FGA	Pct	FT	FTA	Pct	Off	Def	Tot	Avg	PF	FO	Α	TO	Blk	Stl	Pts	Avg
2010-11	14	3	180	12.9	14	37	.378	0	0	.000	9	10	.900	15	16	31	2.2	36	1	5	24	3	6	37	2.6
2011-12	3	0	40	13.3	4	8	.500	0	0	.000	0	0	.000	1	4	5	1.7	7	0	0	5	2	2	8	2.7
2012-13	16	2	195	12.2	16	43	.372	0	0	.000	11	22	.500	19	27	46	2.9	39	3	3	8	7	9	43	2.7
TOTAL	33	5	415	12.6	34	88	.386	0	0	.000	20	32	.625	35	47	82	2.5	82	4	8	37	12	17	88	2.7



ALEX KISS-RUSK

Forward • 6'4" • Freshman Montreal, Quebec - Phillips Academy (Mass.)

CAREER/SEASON HIGHS

Career: 8 (2x) last vs. Penn State (12/12/12)

Season: samé

Rebounds

Career: 5 at Richmond (12/5/12)

Season: same

Career: 1 vs. Clemson (1/31/13)

Season: same

Career: 3 vs. Penn State (12/12/12)

Season: same

Steals

Career: 1 (4x) last at Miami (2/3/13)

Season: samé

Career: 4 vs. Wisconsin (11/28/12)

Season: same

Field Goal Att.

Career: 14 vs. Penn State (12/12/12)

Season: same

3-Point Field Goals

Career: 2 vs. Penn State (12/12/12)

Season: same

3-Point Field Goal Att.

Career: 4 vs. Penn State (12/12/12)

Season: same

Free Throws

Career: 1 (2x) last vs. Florida Gulf Coast (12/16/12)

Season: same

Free Throw Att.
Career: 2 (3x) last at Duke (1/16/13)

Season: same

Minutes Played

Career: 37 vs. Penn State (12/12/12)

Season: same

GA	ME-BY-GAME ST	ATI	STICS												
Date	Opponent	GS	FG-FGA	3FG-FGA	FT-FTA	Off	Def	Tot	PF	TP	Α	то	В	s	Min
N9	Old Dominion		0-2	0-0	0-0	0	1	1	0	0	0	2	0	1	14
N14	Appalachian State		0-0	0-0	0-0	0	0	0	1	0	0	0	0	0	2
N18	at Michigan State		0-3	0-1	0-0	1	1	2	0	0	0	1	1	1	21
N25	George Washington				Did	Not	Play								
N28	Wisconsin		4-7	0-0	0-0	1	3	4	1	8	0	1	2	0	21
D1	Longwood	*	1-4	0-0	0-0	0	2	2	3	2	0	2	1	0	16
D5	at Richmond		1-3	0-0	1-2	0	5	5	1	3	0	0	1	0	15
D12	Penn State	*	3-14	2-4	0-0	1	2	3	3	8	0	1	3	1	37
D16	Florida Gulf Coast	*	1-3	0-1	1-2	1	3	4	0	3	0	1	1	0	8
D22	Wake Forest *		1-1	0-0	0-0	1	0	1	1	2	0	0	0	0	3
D28	North Carolina A&T		0-0	0-0	0-0	0	0	0	0	0	0	0	0	0	1
D30	Hampton		0-0	0-0	0-0	0	1	1	0	0	0	0	1	0	3
J3	at Virginia *				Did	Not	Play								
J6	at North Carolina *		0-0	0-0	0-0	0	0	0	0	0	0	0	0	0	2
J10	Boston College *		1-2	0-0	0-0	1	0	1	0	2	0	0	0	0	2
J13	Maryland *		0-1	0-0	0-0	0	0	0	0	0	0	0	0	0	4
J16	at Duke *		0-0	0-0	0-2	0	0	0	1	0	0	0	1	0	9
J24	at NC State *		0-2	0-0	0-0	0	0	0	0	0	0	1	0	0	6
J27	at Florida State *		2-3	0-1	0-0	1	3	4	1	4	0	2	1	0	13
J31	Clemson *	*	0-3	0-1	0-0	2	1	3	2	0	1	2	1	0	12
F3	at Miami *	*	3-4	0-0	0-0	0	3	3	3	6	0	3	1	1	17
F8	at Georgia Tech *				Did	Not	Play								
F10	Virginia *				Did	Not	Play								
F14	Duke *		1-3	0-0	0-1	1	1	2	0	2	0	1	0	0	7
F17	at Clemson *				Did	Not	Play								
F22	North Carolina *		0-0	0-0	0-0	0	0	0	0	0	0	0	0	0	4
F24	Florida State *		1-1	0-0	0-0	0	0	0	0	2	0	0	0	0	2
F28	at Wake Forest *				Did	Not	Play								
M3	Miami *														

									3pt FG	is .					Rebo	ounds	5								
Year	GP	GS	Min	Avg	FG	FGA	Pct	FG	FGA	Pct	FT	FTA	Pct	Off	Def	Tot	Avg	PF	FO	Α	TO	Blk	Stl	Pts	Avg
2012-13	22	5	219	10.0	19	56	.339	2	8	.250	2	7	.286	10	26	36	1.6	17	0	1	17	14	4	42	1.9
TOTAL	22	5	219	10.0	19	56	.339	2	8	.250	2	7	.286	10	26	36	1.6	17	0	1	17	14	4	42	1.9

$C \wedge D$	EED CT	'ATICTICS .	ACC ONLY
CAN	EEU 31	Alibiics -	ACC UNLI

									3pt FG	is .					Rebo	ounds									
Year	GP	GS	Min	Avg	FG	FGA	Pct	FG	FGA	Pct	FT	FTA	Pct	Off	Def	Tot	Avg	PF	FO	Α	TO	Blk	Stl	Pts	Avg
2012-13	12	2	81	6.8	9	20	.450	0	2	.000	0	3	.000	6	8	14	1.2	8	0	1	9	4	1	18	1.5
TOTAL	12	2	81	6.8	9	20	.450	0	2	.000	0	3	.000	6	8	14	1.2	8	0	1	9	4	1	18	1.5



PORSCHIA **HADLEY**

Forward/Center • 6'3" • r-Junior Montezuma, Ga. • Macon County High School

CAREER/SEASON HIGHS

Career: 18 at Florida State (2/5/12) Season: 10 vs. Appalachian State (11/14/12)

Career: 10 vs. N.C. Central (12/6/09) Season: 7 vs. Old Dominion (11/9/12)

Career: 3 (2x) last vs. Georgia Tech (2/23/12) Season: 2 (2x) last at Georgia Tech (2/8/13)

Career: 4 vs. North Carolina (1/14/10) Season: 2 (3x) last vs. Virginià (2/10/13)

Career: 3 vs. Clemson (1/2/12) Season: 1 (10x) last vs. Virginia (2/10/13)

Career: 9 at Florida State (2/5/12) Season: 5 vs. Appalachian State (11/14/12)

Field Goal Att.

Career: 15 at Florida State (2/5/12) Season: 11 vs. Appalachian State (11/14/12)

3-Point Field Goals

Career: 1 vs. Virginia (2/10/13)

Season: same

3-Point Field Goal Att.

Career: 1 (4x) Last vs. Penn State (12/12/12) Season: 1 (3x) last vs. Virginia (2/10/13)

Free Throws Career: 5 vs. VCU (11/21/10) Season: 2 (2x) last at Virginia (1/3/13)

Free Throw Att.

Career: 7 vs. VCU (11/21/10) Season: 5 at Georgia Tech (2/8/13)

Minutes Played

Career: 43 vs. Clemson (2/3/12) Season: 30 (2x) last at Georgia Tech (2/8/13)

GAME-BY-GAME STATISTICS Date Opponent GS FG-FGA 3FG-FGA FT-FTA Off Def Tot PF TP A TO B S Min 4-9 0-1 8 0 N9 Old Dominion 0-0 0 0 20 N14 Appalachian State 5-11 0-0 0-0 4 Δ 10 0 0 30 N18 at Michigan State 0-5 0-0 0-0 0 0 0 0 18 0 N25 George Washington 1-2 0 - 01-2 3 3 0 2 0 19 2-4 N28 Wisconsin 0-0 0-0 0 4 0 0 15 D1 4-6 0-0 0-1 0 3 3 8 0 0 0 1 22 Longwood 3 D5 at Richmond 0-2 0-0 0-0 0 4 0 0 0 0 12 1 2 D12 Penn State 1-5 0-1 0-0 1 0 2 0 25 1 D16 Florida Gulf Coast 0-00 - 00-00 0 0 0 0 0 0 0 0 0+D22 Wake Forest * 2-4 0-0 2-2 3 6 0 16 North Carolina A&T 0-0 0-0 0 0 8 D28 1-2 2 0 1 D30 Hampton 2-4 0-0 0-0 4 0 15 3 9 J3 at Virginia * 0-1 0-0 2-2 0 0 0 0 J6 at North Carolina * 0 - 10-00-0 0 0 0 0 0 1 2 0 1 5 J10 Boston College * 0-0 0-0 0-0 0 0 0 0 0 Maryland * 0 0 10 J13 0-00 - 14 2-5 J16 at Duke * 0-1 0-0 0-1 0 0 0 2 0 0 19 2 J24 at NC State * 0-0 0-0 0 0 0 23 3-6 6 at Florida State * J27 1-3 0-0 0-0 3 2 1 13 J31 Clemson * 0-1 0-0 0-0 0 1 0 0 0 0 1 at Miami * 0-0 0 0 13 F3 1-8 0-01 4 1 F8 at Georgia Tech * 2-4 0-0 1-5 4 5 2 0 2 3 30 F10 Virginia 3 1-4 0-0 3 0 21 1-1 F14 Duke * 1-4 0-1 0-0 0 0 17 F17 at Clemson * 0-6 0-0 0-0 0 0 0 0 22 1 North Carolina * 2 0 0 0 F22 1-2 0-00-00 2 0 14 Florida State * 0-0 2-2 0 4 0 0 0 0 1-3 3 3 10 F28 at Wake Forest * 2-5 0-0 0-0 0 4 0 0 0 0 12 M3 Miami *

CAREER STATISTICS

									3pt FG	as .					Rebo	ounds									
Year	GP	GS	Min	Avg	FG	FGA	Pct	FG	FGA	Pct	FT	FTA	Pct	Off	Def	Tot	Avg	PF	FO	Α	TO	Blk	Stl	Pts	Avg
2009-10	28	0	350	12.5	52	105	.495	0	0	.000	19	31	.613	28	53	81	2.9	35	0	4	25	15	3	123	4.4
2010-11*	8	6	133	16.6	10	35	.286	0	0	.000	12	17	.706	14	25	39	4.9	15	0	1	12	8	1	32	4.0
2011-12	30	26	763	25.4	71	189	.376	0	1	.000	27	40	.675	48	69	117	3.9	81	3	10	31	15	21	169	5.6
2012-13	28	16	426	15.2	37	108	.343	1	4	.250	8	16	.500	28	53	81	2.9	52	0	7	22	14	10	83	3.0
TOTAL	94	48	1672	17.8	170	437	.389	1	5	.200	66	104	.635	118	200	318	3.4	183	3	22	90	52	35	407	4.3
* * o dobirt																									

CAREER STATISTICS • ACC ONLY

									3pt FG	is .					Rebo	ounds									
Year	GP	GS	Min	Avg	FG	FGA	Pct	FG	FGA	Pct	FT	FTA	Pct	Off	Def	Tot	Avg	PF	FO	Α	TO	Blk	Stl	Pts	Avg
2009-10	12	0	151	12.6	18	38	.474	0	0	.000	6	8	.750	8	14	22	1.8	12	0	3	6	9	0	42	3.5
2011-12	16	16	481	30.1	47	118	.398	0	1	.000	16	23	.696	30	31	61	3.8	47	2	7	22	8	13	110	6.9
2012-13	17	7	242	14.2	17	58	.293	1	2	.500	7	13	.538	13	31	44	2.6	27	0	6	13	9	7	42	2.5
TOTAL	45	23	874	19.4	82	214	.383	1	3	.333	29	44	.659	51	76	127	2.8	86	2	16	41	26	20	194	4.3



#23

LARRYQUA HALL

Guard • 5'10" • Sophomore
Marietta, Ga. • Rockledge High School

CAREER/SEASON HIGHS

Points

Career: 10 at Wake Forest (2/26/12) Season: 9 vs. Florida Gulf Coast (12/16/12)

Rebounds

Career: 11 vs. UMBC (12/29/11)

Season: 3 (2x) last vs. Florida Gulf Coast (12/16/12)

Assists

Career: 3 (2x) last vs. Cincinnati (12/28/11) Season: 1 at Michigan State (11/18/12)

Blocks

Career: 1 (6x) last vs. Longwood (12/1/12) Season: 1 vs. Longwood (12/1/12)

Steals

Career: 5 vs. NC Central (12/11/11) Season: 3 vs. Florida Gulf Coast (12/16/12)

Field Goals

Career: 4 vs. Florida Gulf Coast (12/16/12)

Season: same

Field Goal Att.

Career: 7 (2x) last vs. North Carolina (1/19/12) Season: 6 vs. Florida Gulf Coast (12/16/12)

3-Point Field Goals

Career: 1 (5x) last vs. Florida State (1/8/12)

Season:

3-Point Field Goal Att.

Career: 3 vs. NC Central (12/11/11)

Season:

Free Throws

Career: 4 at Wake Forest (2/26/12) Season: 2 vs. Longwood (12/1/12)

Free Throw Att.

Career: 5 at Wake Forest (2/26/12) Season: 2 (3x) last vs. Hampton (12/30/12)

Minutes Played

Career: 30 at lowa (11/30/11)

Season: 24 vs. Florida Gulf Coast (12/16/12)

		ATISTICS												
Date	Opponent	GS FG-FGA	3FG-FGA	FT-FTA	Off	Def	Tot	PF	TP	Α	то	В	s	Min
N9	Old Dominion			Did	Not	Play								
N14	Appalachian State			Did	Not	Play								
N18	at Michigan State	0-0	0-0	0-0	0	0	0	0	0	1	0	0	1	2
N25	George Washington	1-1	0-0	0-1	0	0	0	0	2	0	0	0	0	1
N28	Wisconsin			Did	Not	Play								
D1	Longwood	3-4	0-0	2-2	1	2	3	1	8	0	1	1	1	16
D5	at Richmond	1-1	0-0	0-0	1	1	2	1	2	0	0	0	1	14
D12	Penn State	0-0	0-0	0-0	0	0	0	0	0	0	0	0	0	1
D16	Florida Gulf Coast	4-6	0-0	1-2	2	1	3	2	9	0	1	0	3	24
	Wake Forest *	0-0	0-0	0-0	0	0	0	0	0	0	0	0	0	1
D28	North Carolina A&T	0-0	0-0	0-0	0	0	0	1	0	0	1	0	1	2
	Hampton	0-0	0-0	1-2	0	0	0	0	1	0	0	0	0	0+
	at Virginia *			Did	Not	Play								
J6	at North Carolina *			Did	Not	Play								
	Boston College *			Did	Not	Play								
J13	Maryland *			Did	Not	Play								
	at Duke *	0-0	0-0	0-0	0	0	0	0	0	0	0	0	0	0+
	at NC State *			Did	Not	Play								
	at Florida State *			Did	Not	Play								
	Clemson *				Not									
	at Miami *			Did	Not	Play								
	at Georgia Tech *			Did	Not	Play								
	Virginia *				Not									
	Duke *				Not									
	at Clemson *			Did	Not	Play								
F22	North Carolina *			Did	Not	Play								
	Florida State *	1-1	0-0	0-0	1	0	1	0	2	0	0	0	0	1
	at Wake Forest *			Did	Not	Play								
M3	Miami *													

									3pt FG	is					Rebo	ounds	;								
Year	GP	GS	Min	Avg	FG	FGA	Pct	FG	FGA	Pct	FT	FTA	Pct	Off	Def	Tot	Avg	PF	FO	Α	TO	Blk	Stl	Pts	Avg
2011-12	26	2	390	15.0	26	80	.325	5	21	.238	14	28	.500	44	33	77	3.0	45	1	11	30	5	32	71	2.7
2012-13	11	0	62	5.6	10	13	.769	0	0	.000	4	7	.571	5	4	9	0.8	5	0	1	3	1	7	24	2.2
TOTAL	37	2	452	12.2	36	93	.387	5	21	.238	18	35	.514	49	37	86	2.3	50	1	12	33	6	39	95	2.6

CAE	1-1-1) СТАТ	ICTICC .	. ACC ONLL	V/
LAK	422:	CALAL	יכטווכו	· ACC ONL	W.
				7100 0112	_

									3pt F0	as .					Rebo	ounds	;								
Year	GP	GS	Min	Avg	FG	FGA	Pct	FG	FGA	Pct	FT	FTA	Pct	Off	Def	Tot	Avg	PF	FO	Α	TO	Blk	Stl	Pts	Avg
2011-12	16	0	213	13.3	12	42	.286	2	12	.167	10	18	.556	20	14	34	2.1	30	1	3	18	3	17	36	2.3
2012-13	3	0	2	0.7	1	1	1.000	0	0	.000	0	0	.000	1	0	1	0.3	0	0	0	0	0	0	2	0.7
TOTAL	19	0	215	11.3	13	43	.302	2	12	.167	10	18	.556	21	14	35	1.8	30	1	3	18	3	17	38	2.0



#24

TAIJAH CAMPBELL

Forward • 6'3" • Freshman
Ontario, Canada • Pickering High School

CAREER/SEASON HIGHS

Points

Career: 14 vs. Florida Gulf Coast (12/16/12)

Season: same

Rebounds

Career: 11 vs. George Washington (11/25/12)

Season: same

Assists

Career: 2 vs. Appalachian State (11/14/12)

Season: same

Blocks

Career: 4 vs. Florida Gulf Coast (12/16/12)

Season: same

Steals

Career: 2 vs. Florida Gulf Coast (12/16/12)

Season: same

Field Goals

Career: 7 vs. Florida Gulf Coast (12/16/12)

Season: same

Field Goal Att.

Career: 15 vs. Florida Gulf Coast (12/16/12)

Season: same

3-Point Field Goals

Career: 1 vs. Appalachian State (11/14/12)

Season: same

3-Point Field Goal Att.

Career: 1 vs. Appalachian State (11/14/12)

Season: same

Free Throws

Career: 2 vs. Appalachian State (11/14/12)

Season: same

Free Throw Att.

Career: 3 vs. Appalachian State (11/14/12)

Season: same

Minutes Played

Career: 36 vs. George Washington (11/25/12)

Season: same

GA	ME-BY-GAME ST	ATI	STICS												
Date	Opponent	GS	FG-FGA	3FG-FGA	FT-FTA	Off	Def	Tot	PF	TP	Α	то	В	s	Min
N9	Old Dominion	*	2-3	0-0	1-2	2	5	7	4	5	0	1	2	1	28
N14	Appalachian State	*	4-9	1-1	2-3	5	3	8	3	11	2	3	2	0	35
N18	at Michigan State	*	2-4	0-0	0-0	2	4	6	3	4	0	2	1	1	30
N25	George Washington	*	4-9	0-0	0-1	6	5	11	3	8	1	2	1	0	36
N28	Wisconsin	*	2-2	0-0	0-0	1	4	5	0	4	0	0	0	1	13
D1	Longwood				Did	Not F	Play -	Injur	У						
D5	at Richmond	*	0-1	0-0	0-0	1	1	2	0	0	0	0	0	1	11
D12	Penn State				Did N	Not P	lay -	Injur	У						
D16	Florida Gulf Coast	*	7-15	0-0	0-1	4	3	7	1	14	0	0	4	2	31
D22	Wake Forest *	*	1-2	0-0	0-0	1	2	3	5	2	1	0	2	0	16
D28	North Carolina A&T	*	4-7	0-0	0-0	3	5	8	2	8	1	4	0	0	30
D30	Hampton	*	2-9	0-0	0-0	2	3	5	3	4	0	1	2	0	30
J3	at Virginia *	*	3-9	0-0	0-0	1	2	3	3	6	0	1	0	0	30
J6	at North Carolina *	*	2-4	0-0	0-0	1	3	4	5	4	1	1	3	0	28
J10	Boston College *	*	2-4	0-0	0-1	0	2	2	4	4	0	2	3	0	31
J13	Maryland *	*	2-6	0-0	0-0	2	2	4	2	4	0	1	1	0	25
J16	at Duke *	*	0-2	0-0	0-0	1	0	1	4	0	0	0	1	0	10
J24	at NC State *					Not P									
J27	at Florida State *					Not P	lay -	Injur	У						
J31	Clemson *		1-3	0-0	0-0	0	1	1	0	2	0	0	1	1	7
F3	at Miami *					Not P									
F8	at Georgia Tech *					Not P									
F10	Virginia *					Not P									
F14	Duke *					Not P									
F17	at Clemson *					Not P									
F22	North Carolina *					Not P									
F24	Florida State *					Not P									
F28	at Wake Forest *				Did N	Not P	lay -	Injur	У						
M3	Miami *														

									3pt F0	GS .					Rebo	unds	;								
Year	GP	GS	Min	Avg	FG	FGA	Pct	FG	FGA	Pct	FT	FTA	Pct	Off	Def	Tot	Avg	PF	FO	Α	TO	Blk	Stl	Pts	Avg
2012-13	16	15	391	24.4	38	89	.427	1	1	1.000	3	8	.375	32	45	77	4.8	42	2	6	18	23	7	80	5.0
TOTAL	16	15	391	24.4	38	29	427	1	1	1 000	3	8	375	32	45	77	48	42	2	6	18	23	7	80	5.0

C A D I	EED C	татісті	CC - VC	$c \circ o \circ $
CAN	EEN 3	IAHSH	103 - AC	C ONLY

									3pt FG	GS .					Rebo	ounds	;								
Year	GP	GS	Min	Avg	FG	FGA	Pct	FG	FGA	Pct	FT	FTA	Pct	Off	Def	Tot	Avg	PF	FO	Α	TO	Blk	Stl	Pts	Avg
2012-13	7	6	147	21.0	11	30	.367	0	0	.000	0	1	.000	6	12	18	2.6	23	2	2	5	11	1	22	3.1
ΤΟΤΔΙ	7	6	1/17	21 0	11	30	367	Ω	Λ	000	Λ	1	000	6	12	12	2.6	23	2	2	5	11	1	22	2 1



MONET **TELLIER**

Guard • 5'11" • Junior

Charlotte, N.C. • East Mecklenburg High School

CAREER/SEASON HIGHS

Career: 31 (2x) last at Maryland (1/26/12) Season: 24 (2x) last vs. Florida State (2/24/13)

Career: 10 (3x) last at Wake Forest (1/13/11) Season: 9 (3x) last vs. Florida Gulf Coast (12/16/12)

Career: 9 vs. Wisconsin (11/28/12)

Season: same

Career: 2 (3x) last vs. Wake Forest (3/1/12) Season: 1 (6x) last at Wake Forest (2/28/13)

Career: 4 (2x) last at St. Mary's (11/25/11) Season: 3 (5x) last at Miami (2/3/13)

Career: 13 vs. William & Mary (11/21/11) Season: 9 (3x) last vs. Florida State (2/24/13)

Field Goal Att.

Career: 24 (2x) last vs. NC State (1/29/12) Season: 17 (3x) last at Clemson (2/17/13)

3-Point Field Goals

Career: 5 at Maryland (1/26/12) Season: 4 at Clemson (2/17/13)

3-Point Field Goal Att.

Career: 13 vs. Clemson (2/3/12) Season: 9 at Clemson (2/17/13)

Free Throws

Career: 10 at Maryland (1/26/12) Season: 9 vs. Wisconsin (11/28/12)

Free Throw Att. Career: 14 vs. UMBC (12/29/11) Season: 9 (2x) last vs. Penn State (12/12/12)

Minutes Played

Career: 40 (4x) last at Clemson (2/17/13) Season: 40 (2x) last at Clemson (2/17/13)

GA	ME-BY-GAME ST	ATI	STICS												
Date	Opponent	GS	FG-FGA	3FG-FGA	FT-FTA	Off	Def	Tot	PF	TP	Α	то	В	s	Min
N9	Old Dominion	*	0-9	0-4	1-2	0	9	9	1	1	2	3	0	1	26
N14	Appalachian State	*	4-9	3-5	1-2	1	3	4	3	12	6	3	0	2	33
N18	at Michigan State	*	1-9	0-1	1-1	1	1	2	1	3	2	4	1	0	13
N25	George Washington	*	8-13	0-1	3-3	1	8	9	2	19	0	7	0	1	36
N28	Wisconsin	*	4-11	0-3	9-9	1	5	6	2	17	9	4	0	3	32
D1	Longwood	*	5-8	1-2	2-2	3	4	7	3	13	8	3	0	0	23
D5	at Richmond	*	7-15	0-1	6-8	0	5	5	2	20	2	7	1	0	40
D12	Penn State	*	5-14	0-1	8-9	2	3	5	1	18	2	2	0	1	38
D16	Florida Gulf Coast	*	0-8	0-1	2-4	5	4	9	5	2	1	1	1	0	30
D22	Wake Forest *	*	9-15	3-4	2-4	3	5	8	0	23	2	4	0	2	36
D28	North Carolina A&T	*	5-11	2-4	0-0	2	5	7	2	12	5	0	1	0	34
D30	Hampton		4-8	0-2	6-7	2	4	6	2	14	2	4	0	1	28
J3	at Virginia *	*	6-13	2-4	6-7	1	3	4	2	20	6	3	0	0	36
J6	at North Carolina *	*	5-8	2-4	0-1	1	1	2	4	12	1	8	0	0	37
J10	Boston College *	*	3-13	1-4	3-5	3	3	6	2	10	1	4	0	2	39
J13	Maryland *	*	4-17	0-3	3-6	3	1	4	3	11	1	2	0	2	27
J16	at Duke *	*	4-12	1-3	1-3	3	3	6	2	10	3	7	0	3	30
J24	at NC State *		3-14	0-3	7-8	1	7	8	1	13	2	5	0	3	31
J27	at Florida State *	*	8-17	0-2	2-3	1	1	2	3	18	1	6	0	3	36
J31	Clemson *	*	4-10	0-2	6-6	2	2	4	2	14	3	2	1	0	34
F3	at Miami *	*	0-2	0-0	2-4	2	6	8	4	2	2	4	0	3	30
F8	at Georgia Tech *	*	9-14	3-4	3-5	2	3	5	2	24	4	4	0	2	33
F10	Virginia *	*	3-16	1-4	3-6	0	6	6	2	10	3	3	0	1	38
F14	Duke *	*	2-8	0-2	0-0	3	1	4	1	4	1	3	0	2	24
F17	at Clemson *	*	6-17	4-9	4-4	2	3	5	3	20	1	5	0	1	40
F22	North Carolina *	*	5-14	3-4	2-6	1	4	5	4	15	8	1	0	1	34
F24	Florida State *	*	9-14	2-3	4-4	1	4	5	0	24	6	2	0	1	36
F28	at Wake Forest *	*	5-13	0-1	4-7	5	3	8	2	14	6	1	1	0	38
M3	Miami *														

CAREER STATISTICS

									3pt FG	is					Rebo	unds									
Year	GP	GS	Min	Avg	FG	FGA	Pct	FG	FGA	Pct	FT	FTA	Pct	Off	Def	Tot	Avg	PF	FO	Α	TO	Blk	Stl	Pts	Avg
2010-11	30	16	759	25.3	88	231	.381	13	41	.317	51	84	.607	40	84	124	4.1	40	0	52	102	7	41	240	8.0
2011-12	30	28	1024	34.1	141	427	.330	43	149	.289	87	126	.690	42	93	135	4.5	74	2	73	117	12	46	412	13.7
2012-13	28	26	912	32.6	128	332	.386	28	81	.346	91	126	.722	52	107	159	5.7	61	1	90	102	6	35	375	13.4
TOTAL	88	70	2695	30.6	357	990	.361	84	271	.310	229	336	.682	134	284	418	4.8	175	3	215	321	25	122	1027	11.7

CAREER STATISTICS • ACC ONLY

									3pt FG	GS .					Rebo	ounds									
Year	GP	GS	Min	Avg	FG	FGA	Pct	FG	FGA	Pct	FT	FTA	Pct	Off	Def	Tot	Avg	PF	FO	Α	TO	Blk	Stl	Pts	Avg
2010-11	14	7	354	25.3	30	104	.288	4	19	.211	27	50	.540	23	35	58	4.1	18	0	18	46	0	17	91	6.5
2011-12	16	15	557	34.8	69	236	.292	24	106	.226	42	58	.724	23	45	68	4.3	35	1	36	58	5	23	204	12.8
2012-13	17	16	579	34.1	85	217	.392	22	56	.393	52	79	.658	34	56	90	5.3	37	0	51	64	2	26	244	14.4
TOTAL	47	38	1490	31.7	184	557	.330	50	181	.276	121	187	.647	80	136	216	4.6	90	1	105	168	7	66	539	11.5



ALEXIS LLOYD

Guard • 5'9" • Freshman Chicago, Ill. • Whitney Young High School

CAREER/SEASON HIGHS

Career: 11 vs. North Carolina (2/22/13)

Season: same

Rebounds

Career: 4 (3x) last vs. Duke (2/14/13)

Season: same

Career: 3 (2x) last vs. Florida State (2/24/13)

Season: samé

Career: 1 (4x) last at Clemson (2/17/13)

Season: same

Career: 3 at Florida State (1/27/13)

Season: same

Field Goals

Career: 4 vs. North Carolina (2/22/13) Season: same

Field Goal Att.

Career: 9 vs. Old Dominion (11/9/12)

Season: same

3-Point Field Goals

Career: 3 vs. North Carolina (2/22/13)

Season: same

3-Point Field Goal Att.

Career: 5 vs. Old Dominion (11/9/12)

Season: same

Career: 2 vs. Old Dominion (11/9/12)

Season: same

Free Throw Att.

Career: 2 (3x) last vs. Duke (2/14/13)

Season: samé

Minutes Played Career: 29 vs. Duke (2/14/13)

Season: same

GA	ME-BY-GAME ST	ATISTICS												
Date	Opponent	GS FG-FGA	3FG-FGA	FT-FTA	Off	Def	Tot	PF	TP	Α	то	В	s	Min
N9	Old Dominion	0-9	0-5	2-2	1	2	3	2	2	0	3	0	1	14
N14	Appalachian State	3-7	2-4	0-0	2	0	2	1	8	1	0	0	0	15
N18	at Michigan State	1-2	1-1	0-0	0	4	4	2	3	1	2	0	0	13
N25	George Washington	1-5	0-2	0-0	0	4	4	1	2	1	0	0	1	15
N28	Wisconsin	1-5	1-4	0-1	0	1	1	1	3	2	1	0	1	21
D1	Longwood	2-7	2-4	0-0	0	2	2	1	6	0	1	0	0	14
D5	at Richmond	2-2	0-0	0-0	0	0	0	3	4	0	2	0	1	6
D12	Penn State	2-6	1-3	0-1	0	1	1	0	5	1	2	0	1	19
D16	Florida Gulf Coast	1-2	0-0	0-0	1	0	1	0	2	1	1	0	0	4
D22	Wake Forest *	0-0	0-0	0-0	0	0	0	0	0	0	0	0	0	1
D28	North Carolina A&T	0-2	0-0	0-0	0	0	0	0	0	0	0	0	0	3
D30	Hampton	0-2	0-1	0-0	0	0	0	0	0	0	1	0	0	3
J3	at Virginia *			Did	Not	Play								
J6	at North Carolina *			Did	Not	Play								
J10	Boston College *	0-1	0-1	0-0	0	0	0	1	0	1	1	0	0	5
J13	Maryland *	0-2	0-0	0-0	0	0	0	1	0	0	0	0	0	5
J16	at Duke *	2-6	0-3	0-2	0	2	2	1	4	1	1	0	1	_17
J24	at NC State *	* 0-1	0-1	0-0	0	0	0	0	0	0	1	1	0	3
J27	at Florida State *	3-8	2-4	0-0	0	2	2	1	8	0	3	0	3	12
J31	Clemson *	0-3	0-2	0-0	0	1	1	2	0	1	3	0	0	_17
F3	at Miami *	1-5	0-0	0-1	0	0	0	1	2	1	1	0	0	9
F8	at Georgia Tech *	1-2	0-0	0-0	0	2	2	2	2	0	2	1	1	9
F10	Virginia *	2-4	1-1	0-0	0	1	1	2	5	1	2	1	0	16
F14	Duke *	1-7	0-2	1-2	1	3	4	4	3	3	3	0	2	29
F17	at Clemson *	0-0	0-0	0-0	0	0	0	1	0	0	1	1	0	3
F22	North Carolina *	4-6	3-4	0-0	0	1	1	1	11	0	3	0	2	25
F24	Florida State *	2-7	0-2	1-1	0	2	2	1	5	3	2	0	0	24
F28	at Wake Forest *	1-6	0-2	2-4	0	3	3	1	4	1	3	0	1	20
M3	Miami *													

									3pt FG	is					Rebo	unds	;								
Year	GP	GS	Min	Avg	FG	FGA	Pct	FG	FGA	Pct	FT	FTA	Pct	Off	Def	Tot	Avg	PF	FO	Α	TO	Blk	Stl	Pts	Avg
2012-13	26	1	316	12.2	30	107	.280	13	46	.283	6	14	.429	5	31	36	1.4	30	0	19	39	4	15	79	3.0
ΤΩΤΔΙ	26	1	316	122	30	107	280	12	46	283	6	1/1	129	5	21	36	1 /	30	Λ	19	30	1	15	79	3 0

CAD	EED C	TATICT	ורכי א	CC ONIIV
CAN	EEV 5	IAHSI	163 - A	CC ONLY

									3pt FG	is .					Rebo	unds	;								
Year	GP	GS	Min	Avg	FG	FGA	Pct	FG	FGA	Pct	FT	FTA	Pct	Off	Def	Tot	Avg	PF	FO	Α	TO	Blk	Stl	Pts	Avg
2012-13	15	1	195	13.0	17	58	.293	6	22	.273	4	10	.400	1	17	18	1.2	19	0	12	26	4	10	44	2.9
TOTAL	15	1	195	13.0	17	58	.293	6	22	.273	4	10	.400	1	17	18	1.2	19	0	12	26	4	10	44	2.9



KELSEY CONYERS

Guard • 5'9" • Sophomore Chesterfield, Va. • Cosby High School

CAREER/SEASON HIGHS

Career Highs

Points: 5 vs. Minnesota (11/26/11) Season: 3 vs. George Washington (11/25/12)

Rebounds

Career: 4 (2x) last at Duke (2/15/12) Season: 1 vs. Florida State (2/24/13)

Career:2 vs. Clemson (2/3/12) Season: 1 at Michigan State (11/18/12)

Career: 1 at Wake Forest (2/26/12)

Season:

Steals

Career: 4 at UCF (12/18/11) Season: 1 vs. Wake Forest (12/22/12)

Career: 2 (2x) last at UCF (12/18/11) Season: 1 vs. George Washington (11/25/12)

Field Goal Att.

Career: 4 (3x) last at Miami (1/23/12) Season: 1 (3x) last vs. Wisconsin (11/28/12)

3-Point Field Goals

Career: 1 (4x) last vs. George Washington (11/25/12) Season: 1 vs. George Washington (11/25/12)

3-Point Field Goal Att.

Career: 2 (4x) last at Miami (1/23/12)

Season: 1 (4x) last vs. N.C. A&T (12/28/12)

Free Throws Career: 2 vs. UMBC (12/29/11)

Season: 1 vs. Hampton (12/30/12)

Free Throw Att.

Career: 4 vs. UMBC (12/29/11) Season: 2 (2x) last vs. Hampton (12/30/12)

Minutes Played

Career: 24 (2x) last vs. Duke (1/15/12)

Season: 5 (2x) last at Michigan State (11/18/12)

N9	GA	ME-BY-GAME ST	ATISTICS												
N14 Appalachian State Did Not Play	Date	Opponent	GS FG-FGA	3FG-FGA	FT-FTA	Off	Def	Tot	PF	TP	Α	то	В	S	Min
N18 at Michigan State 0-0 0-0 0-0 0 0 1 0 1 2 0 0 N25 George Washington 1-1 1-1 0-0 0 0 0 3 0 1 0 0 N28 Wisconsin 0-1 0-1 0-0 0<	N9	Old Dominion	0-1	0-0	0-0	0	0	0	1	0	0	1	0	0	5
N25 George Washington 1-1 1-1 1-1 0-0 0 0 0 0 3 0 1 0 0 0 0 0 0 0 0	N14	Appalachian State			Did	Not	Play								
N28 Wisconsin O-1 O-1 O-0 O O O O O O O O O	N18	at Michigan State	0-0	0-0	0-0	0	0	0	1	0	1	2	0	0	5
D1	N25	George Washington	1-1	1-1	0-0	0	0	0	0	3	0	1	0	0	1
Did Not Play	N28	Wisconsin	0-1	0-1	0-0	0	0	0	0	0	0	0	0	0	3
Did Not Play	D1	Longwood	0-0	0-0	0-2	0	0	0	1	0	0	1	0	0	4
Did Not Play Fa at Georgia Tech * Did Not Play Did Not Play Fa At Georgia Tech * Did Not Play Did Not Play Fa At Georgia Tech * Did Not Play Did Not Play Fa At Georgia Tech * Did Not Play Did Not Play Fa At Georgia Tech * Did Not Play Did Not Play Fa At Georgia Tech * Did Not Play Did Not Play Fa At Georgia Tech * Did Not Play Did Not Play Fa At Georgia Tech * Did Not Play Fa A	D5	at Richmond			Did	Not	Play								
D22 Wake Forest * O-0 O-0 O-0 O O O O O O O O O	D12	Penn State			Did	Not	Play								
D28 North Carolina A&T O-1 O-0 O-0 O O O O O O O O O	D16	Florida Gulf Coast			Did	Not	Play								
D30 Hampton O-0	D22	Wake Forest *	0-0	0-0	0-0	0	0	0	0	0	0	0	0	1	1
J3	D28	North Carolina A&T	0-1	0-0	0-0	0	0	0	1	0	0	0	0	0	2
J6	D30	Hampton	0-0	0-0	1-2	0	0	0	0	1	0	0	0	0	0+
Did Not Play Did	J3	at Virginia *			Did	Not	Play								
J13 Maryland * Did Not Play J16 at Duke * Did Not Play J24 at NC State * Did Not Play J27 at Florida State * Did Not Play J27 at Florida State * Did Not Play J28 J29 J2	J6	at North Carolina *			Did	Not	Play								
Did Not Play Did	J10	Boston College *			Did	Not	Play								
124 at NC State * Did Not Play	J13	Maryland *			Did	Not	Play								
127 at Florida State * Did Not Play	J16	at Duke *			Did	Not	Play								
Did Not Play F3 at Miami * Did Not Play F4 F5 At Georgia Tech * Did Not Play F6 F6 F7 F7 F7 F7 F7 F7	J24	at NC State *			Did	Not	Play								
F3 at Miami * Did Not Play F8 at Georgia Tech * Did Not Play F10 Virginia * Did Not Play F14 Duke * Did Not Play F17 at Clemson * Did Not Play F22 North Carolina * 0-0 0-0 0	J27	at Florida State *			Did	Not	Play								
F8 at Georgia Tech * Did Not Play F10 Virginia * Did Not Play F14 Duke * Did Not Play F17 at Clemson * Did Not Play F22 North Carolina * 0-0 0-0 0	J31	Clemson *			Did	Not	Play								
F10 Virginia * Did Not Play F14 Duke * Did Not Play F17 at Clemson * Did Not Play F22 North Carolina * 0-0 0-0 0	F3	at Miami *			Did	Not	Play								
F14 Duke * Did Not Play F17 at Clemson * Did Not Play F22 North Carolina * 0-0 0-0 0 0 0 0 0 0 1 0 0 F24 Florida State * 0-0 0-0 0 0 1 1 0<	F8	at Georgia Tech *			Did	Not	Play								
F17 at Clemson * Did Not Play F22 North Carolina * 0-0 0-0 0-0 0 0 0 0 0 0 1 0 0 F24 Florida State * 0-0 0-0 0-0 0 1 1 0 0 0 0 0 F28 at Wake Forest * Did Not Play	F10	Virginia *			Did	Not	Play								
F22 North Carolina * 0-0 0-0 0-0 0 0 0 0 0 0 0 1 0 0 F24 Florida State * 0-0 0-0 0-0 1 1 0 0 0 0 0 0 F28 at Wake Forest * Did Not Play	F14	Duke *			Did	Not	Play								
F24 Florida State * 0-0 0-0 0-0 0 1 1 0 0 0 0 0 0 F28 at Wake Forest * Did Not Play	F17	at Clemson *			Did	Not	Play								
F28 at Wake Forest * Did Not Play	F22	North Carolina *	0-0	0-0	0-0	0	0	0	0	0	0	1	0	0	2
	F24	Florida State *	0-0	0-0	0-0	0	1	1	0	0	0	0	0	0	2
M2 Miami *	F28	at Wake Forest *			Did	Not	Play								
IVIO	M3	Miami *													

CAREER STATISTICS


									3pt F0	is .					Rebo	ounds	;								
Year	GP	GS	Min	Avg	FG	FGA	Pct	FG	FGA	Pct	FT	FTA	Pct	Off	Def	Tot	Avg	PF	FO	Α	TO	Blk	Stl	Pts	Avg
2011-12	29	2	319	11.0	7	37	.189	3	18	.167	4	15	.267	15	17	32	1.1	28	0	12	21	1	14	21	0.7
2012-13	10	0	25	2.5	1	4	.250	1	2	.500	1	4	.250	0	1	1	0.1	4	0	1	6	0	1	4	0.4
ΤΩΤΔΙ	39	2	344	88	8	41	195	4	20	200	5	19	263	15	18	33	በ ጸ	32	Ω	13	27	1	15	25	0.6


CAREER STATISTICS • ACC ONLY

									3pt FG	as .					Rebo	ounds									
Year	GP	GS	Min	Avg	FG	FGA	Pct	FG	FGA	Pct	FT	FTA	Pct	Off	Def	Tot	Avg	PF	FO	Α	TO	Blk	Stl	Pts	Avg
2011-12	15	1	166	11.1	2	18	.111	1	9	.111	1	4	.250	7	10	17	1.1	15	0	5	12	1	5	6	0.4
2012-13	3	0	5	1.7	0	0	.000	0	0	.000	0	0	.000	0	1	1	0.3	0	0	0	1	0	1	0	0.0
TOTAL	18	1	171	9.5	2	18	.111	1	9	.111	1	4	.250	7	11	18	1.0	15	0	5	13	1	6	6	0.3

GAME-BY-GAME COMPARISON

					SCOR	ING		TOTA	L		3-PTR	rs				REBO	UNDS					
Opponent	Date	Score	W/L	1st	2nd	OT Mar	FG	FGA	Pct	FG	FGA	Pct	FT	FTA	Pct.	Reb.	Mar	Α	то	Blk	Stl	Fouls
VIRGINIA TECH	11/9/12	35-55	L	13	22	-20	14	56	.250	0	12	.000	7	11	.636	37	-10	7	16	3	7	17
vs. Old Dominion				21	34		19	54	.352	6	18	.333	11	18	.611	47		11	16	4	7	13
VIRGINIA TECH	11/14/12	71-68	W	28	43	+3	28	59	.475	9	17	.529	6	8	.750	31	+6	21	14	2	4	21
vs. Appalachian Sta	ate			31	37		20	44	.455	8	18	.444	20	23	.870	25		15	14	5	7	14
VIRGINIA TECH	11/18/12	29-57	L	16	13	-28	11	43	.256	4	10	.400	3	3	1.000	33	-1	7	21	4	4	19
at Michigan State				30	27		22	52	.423	4	14	.286	9	18	.500	34		15	8	0	9	8
VIRGINIA TECH	11/25/12	50-31	W	26	15	+19	21	52	.404	1	8	.125	7	11	.636	44	+17	12	19	4	5	17
vs. George Washin				15	16		11	45	.244	3	8	.375	6	22	.273	27		7	17	5	6	12
VIRGINIA TECH	11/28/12	47-38	W	19	28	+9	17	48	.354	2	14	.143	11	15	.733	36	+6	13	19	2	6	13
vs. Wisconsin	11, 20, 12	., 55	•••	20	18		15	50	.300	2	19	.105	6	8	.750	30		8	18	1	5	16
VIRGINIA TECH	12/1/12	73-58	W	28	45	+15	29	58	.500	4	9	.444	11	17	.647	36	+5	25	19	3	6	19
vs. Longwood	, _,	70 00	• • •	26	32	- 25	20	54	.370	8	22	.364	10	13	.769	31		10	24	1	7	21
VIRGINIA TECH	12/5/12	51-65	L	29	22	-14	18	44	.409	1	3	.333	14	21	.667	27	+1	8	17	3	6	17
at Richmond	12/3/12	31 03	-	41	24	14	22	47	.468	9	14	.643	12	14	.857	26		16	18	2	9	16
VIRGINIA TECH	12/12/12	41-60	L	21	20	-19	14	54	.259	3	12	.250	10	12	.833	30	-19	7	16	6	<u></u>	13
vs. #11/10 Penn St		41-00	L	28	32	-19	23	60	.383	3 4	12	.333	10	13	.769	49	-19	8	17	3	8	13
		F6 63		24		-7									.709 .471				12		<u> </u>	
VIRGINIA TECH	12/16/12	56-63	L		32	-/	24	61	.393	0	5	.000	8	17		37	+6	14		6		19
vs. Florida Gulf Coa		72.52	14/	35	28	. 24	20	46	.435	6	19	.316	17	23	.739	31	. 12	13	17	11	5	14
VIRGINIA TECH	12/22/12	73-52	W	35	38	+21	29	55	.527	3	10	.300	12	18	.667	38	+12	22	17	4	8	21
vs. Wake Forest				20	32		20	54	.370	4	13	.308	8	21	.381	26		7	15	3	7	18_
VIRGINIA TECH	12/28/12	58-39	W	31	27	+19	26	60	.433	4	13	.308	2	2	1.000	48	+22	15	15	3	6	17
vs. North Carolina				18	21		11	45	.244	2	10	.200	15	23	.652	26		1	13	2	11	11
VIRGINIA TECH	12/30/12	55-45	W	10	45	+10	16	48	.333	1	10	.100	22	29	.759	38	+0	10	14	7	9	17
vs. Hampton				17	28		17	58	.293	6	13	.462	5	13	.385	38		7	17	6	6	22
VIRGINIA TECH	1/3/13	48-52	L	14	34	-4	18	47	.383	2	5	.400	10	11	.909	28	-5	12	15	0	1	18
at Virginia				24	28		19	48	.396	2	11	.182	12	18	.667	33		5	13	0	11	13
VIRGINIA TECH	1/6/13	45-48	L	22	23	-3	18	43	.419	2	7	.286	7	12	.583	29	-3	10	24	4	8	18
at #15/23 North Ca	arolina			22	26		16	48	.333	2	13	.154	14	21	.667	32		9	20	2	13	16
VIRGINIA TECH	1/10/13	46-53	L	16	30	-7	14	51	.275	1	11	.091	17	25	.680	40	+10	7	15	3	4	19
vs. Boston College				28	25		18	46	.391	5	15	.333	12	19	.632	30		14	13	0	5	21
VIRGINIA TECH	1/13/13	45-74	L	22	23	-29	19	68	.279	0	8	.000	7	15	.467	33	-10	9	11	2	10	15
vs. #10/10 Marylar	nd			37	37		27	50	.540	6	8	.750	14	18	.778	43		19	22	5	3	16
VIRGINIA TECH	1/16/13	26-58	L	12	14	-32	12	45	.267	1	7	.143	1	10	.100	34	-15	6	27	4	7	15
at #4/4 Duke				29	29		23	65	.354	2	9	.222	10	17	.588	49		8	16	5	19	12
VIRGINIA TECH	1/24/13	39-58	L	18	21	-19	14	53	.264	1	10	.100	10	13	.769	36	-4	9	19	5	10	18
at NC State	, , -			30	28		20	55	.364	7	12	.583	11	16	.688	40		12	15	4	11	11
VIRGINIA TECH	1/27/13	56-70	L	30	26	-14	25	66	.379	4	11	.364	2	3	.667	39	+4	10	23	3	12	22
at #22/21 Florida			_	34	36		25	55	.455	1	7	.143	19	27	.704	35	-	11	17	3	10	10
VIRGINIA TECH	1/31/13	37-47	L	15	22	-10	14	56	.250	1	16	.063	8	11	.727	42	+6	10	18	5	5	16
vs. Clemson	1/31/13	37 17	-	21	26	10	18	49	.367	3	8	.375	8	20	.400	36	. 0	12	13	1	8	13
VIRGINIA TECH	2/3/13	42-68	L	23	19	-26	16	51	.314	0	7	.000	10	15	.667	39	-8	10	20	3	6	15
at Miami	2/3/13	42-00	_	39	29	-20	25	71	.352	5	21	.238	13	17	.765	47	-0	14	10	2	10	16
VIRGINIA TECH	2/8/13	63-61	W	31	32	+2	25	47	.532	<u></u>	10	.700		16	.375	31	+1	18	18	4	7	15
	2/0/13	03-01	VV	33		72		55		4			6 9	17			+1					
at Georgia Tech	2/40/42	47.50			28	2	24		.436		11	.364			.529	30	2	13	13	2	13	14_
VIRGINIA TECH	2/10/13	47-50	L	30		-3	16	52	.308	7	15	.467	8	13	.615	34	-2	9	10	7	3	17
vs. Virginia	- 1 1				26		19	48	.396	2	12	.167	10	20	.500	36		7	11	5	6	<u>16</u>
VIRGINIA TECH	2/14/13	33-77	L	14	19	-44	15	54	.278	2	13	.154	1	4	.250	25	-19	8	23	5	7	19
vs. #5/4 Duke	- 4			40	37		25	54	.463	7	15	.467	20	24	.833	44		15	18	6	10	10
VIRGINIA TECH	2/17/13	46-51	L		21	-5	15	50	.300	5	18	.278	11	17		35	+3	11	21	1	11	21
at Clemson				17	34		17	42	.405	1_	3	.250	16	20	.800	32		12	21	5	4	16
VIRGINIA TECH	2/22/13	50-72	L	24	26	-22	19	56	.339	7	15	.467	5	14	.357	35	-6	12	14	2	5	19
vs. #16/17 North C	arolina			40	32		24	58	.414	9	17	.529	15	25	.600	41		18	10	7	3	17
VIRGINIA TECH	2/24/13	71-52	W	33	38	+19	28	60	.467	4	11	.364	11	15	.733	44	+7	19	12	0	4	14
vs. #19/20 Florida	State			22	30		21	64	.328	3	13	.231	7	15	.467	37		6	11	5	3	15
VIRGINIA TECH	2/28/13	62-52	W	26	36	+10	24	55	.436	4	8	.500	10	18	.556	40	+2	13	16	2	7	15
at Wake Forest				18	34		18	58	.310	3	11	.273	13	17	.765	38		5	20	3	5	18






Last FG - MD 2nd-02:05, VT 2nd-02:29. Largest lead - MD by 29 2nd-02:58, VT None

Last FG - VT 2nd-01:51, DUKE 2nd-00:17. Largest lead - VT None, DUKE by 35 2nd-04:52.

Score tied - 0 times.

Last FG - VT 2nd-00:25, ST 2nd-01:02. Largest lead - VT None, ST by 21 2nd-00:35.

Score tied - 1 time.



2012-13 VIRGINIA TECH WOMEN'S BASK	KETBALL Game Notes	Game Twenty-Nine • Miami
GAME 28 • VIRGINIA TECH 62, WAKE FOREST 52		
Official Basketball Box Score Game Totals Final Statistics Virginia Tech vs Wake Forest 02/28/13 6:30 p.m. at Winston-Salem, N.C Joel Coliseum		
Virginia Tech 62 • 10-18 (4-13)		
22 Player FFGAI FF-FTA Off Def Tot PF TP A TO BIK Stl Min		
13 Alyssa Fenyn g 6-9 3-4 1-2 1 4 5 3 16 5 2 0 2 33		
14 Uiu Unoka 4-9 0-0 3-5 1 10 11 3 11 0 5 0 0 27		
20 Mia Evans 1-4 0-0 0-0 0 0 0 2 0 0 0 0 20 Alexis Lloyd 1-6 0-2 2-4 0 3 3 1 4 3 0 1 3 0 1 3 0 1 1 0		
FG % 1st Half: 12-29 41.4% 2nd half: 12-26 46.2% Game: 24-55 43.6% Deadball 3FG % 1st Half: 2-4 50.0% 2nd half: 2-4 50.0% Game: 4-8 50.0% Rebounds FT % 1st Half: 0-0 0.0% 2nd half: 10-18 55.6% Game: 10-18 55.6% 5		
Wake Forest 52 ◆ 12-17 (5-12) Total 3-Ptr Rebounds		
25 25 25 25 25 25 25 25		
25 Dearica Hamby f 2-6 0-1 0-0 3 3 6 1 4 0 3 1 1 27 28 Sandra Garcia c 5-14 0-1 3-4 6 6 12 4 13 0 3 1 1 27 28 Candra Garcia c 5-14 0-1 3-7 5-6 0 1 1 2 18 0 2 0 2 40 28 Lakeva Boykin g 1-8 0-1 0-0 0 3 3 3 2 1 2 0 0 3 30 Asia Sandra Sandra C 1 0 0 0 0 0 0 0 0 0 0 0 0 0 0 0 0 0 0		
27 Player		
Totals 18-58 3-11 13-17 17 21 38 18 52 5 20 3 5 200		
FG % Ist Helf: 7-22 31.8% 2nd helf: 13-6 30.6% Game: 18-58 31.0% Deschool FG % Ist Helf: 1-4 2.50% 2nd helf: 2-7 28.6% Game: 31-12 2.3% Pebounds FT % Ist Helf: 3-4 75.6% 2nd helf: 10-13 76.5% Game: 13-17 76.5% 0 0 Officials: Timothy Payert, Appelles Suffer, May Forebroom		
Officials: Timothy Bryant, Angelica Suffren, Maj Fontberg Technical folds: Virginia Tech-None. Wake Forest-None. Attendance: 843 Score by periods 1st 2nd Total Virginia Tech 26 36 62 Foints Fast 170 Chance Break Bench		
Score by periods 1st 2nd Orbit		
Largest lead - VT by 16 2nd-11:02, WF None. Lead changed - 0 times.		
		1.1.
PAGE 26		www.hokiesports.com

SEASON SUPERLATIVES | Virginia Tech - 0

Virginia Tech - TEAM GAME	HIGHS	
Points	73	WAKE FOREST (12/22/12)
	73	LONGWOOD (12/1/12)
Field Goals Made	29	WAKE FOREST (12/22/12)
	29	LONGWOOD (12/1/2)
Field Goal Attempts	68	MARYLAND (1/13/13)
Field Goal %	.532 (25-47)	at Georgia Tech (2/8/13)
3 PT FG Made	9	APPALACHIAN STATE (11/14/12)
3 PT FG Attempts	18	at Clemson (2/17/13)
3 PT FG % (min 10 att)	.700 (7-10)	at Georgia Tech (3/8/13)
Free Throws Made	22	HAMPTON (12/30/12)
Free Throw Attempts	29	HAMPTON (12/30/12)
Free Throw % (min. 10 att)	.909 (10-11)	at Virginia (1/3/13)
Rebounds	48	NORTH CAROLINA A&T (12/28/12)
Assists	25	LONGWOOD (12/01/12)
Steals	12	at Florida State (1/27/13)
Blocked Shots	7	VIRGINIA (2/10/13)
	7	HAMPTON (12/30/12)
Turnovers	27	at Duke (1/16/13)
Fouls	22	at Florida State (1/27/13)

Virginia Tech - GAME LOWS		
Points	26	at Duke (1/16/13)
Field Goals Made	11	at Michigan State (11/18/12)
Field Goal Attempts	43	at North Carolina (1/6/13)
	43	at Michigan State (11/18/12)
Field Goal %	.250 (14-56)	CLEMSON (1/31/13)
	.250 (14-56)	OLD DOMINION (11/09/12)
3 PT FG Made	0	at Miami (2/3/13)
	0	MARYLAND (1/13/13)
	0	FLORIDA GULF COAST (12/16/12)
	0	OLD DOMINION (11/09/12)
3 PT FG Attempts	3	at Richmond (12/5/12)
3 PT FG %	.000 (0-7)	at Miami (2/3/13)
	.000 (0-8)	MARYLAND (1/13/13)
	.000 (0-5)	FLORIDA GULF COAST (12/16/12)
	.000 (0-12)	OLD DOMINION (11/09/12)
Free Throws Made	1	DUKE (2/14/13)
	1	at Duke (1/26/13)
Free Throw Attempts	2	NORTH CAROLINA A&T (12/28/12)
Free Throw % (min. 10 att.)	.100 (1-10)	at Duke (1/16/13)
Rebounds	27	at Richmond (12/05/12)
Assists	6	at Duke (1/16/13)
Steals	1	at Virginia (1/3/13)
Blocked Shots	0	FLORIDA STATE (2/24/13)
	0	at Virginia (1/3/13)
Turnovers	10	VIRGINIA (2/10/13)
Fouls	13	PENN STATE (12/12/12)
	13	WISCONSIN (11/28/12)

Onnement CAME HIGHS		
Opponent - GAME HIGHS Points	77	DUKE (2/14/13)
Field Goals Made	27	MARYLAND (1/13/13)
Field Goal Attempts	71	at Miami (2/3/13)
Field Goal %	.540 (27-50)	MARYLAND (1/13/13)
3 PT FG Made	9	NORTH CAROLINA (2/22/13)
	9	at Richmond (12/05/12)
3 PT FG Attempts	22	LONGWOOD (12/01/12)
3 PT FG % (min. 5 made)	.750 (6-8)	MARYLAND (1/13/13)
Free Throws Made	20	DUKE (2/14/13)
	20	APPALACHIAN STATE (11/14/12)
Free Throw Attempts	27	at Florida State (1/27/13)
Free Throw % (min. 10 att.)	.870 (20-23)	APPALACHIAN STATE (11/14/12)
Rebounds	49	at Duke (1/16/13)
	49	PENN STATE (12/12/12)
Assists	19	MARYLAND (1/13/13)
Steals	19	at Duke (1/16/13)
Blocked Shots	7	NORTH CAROLINA (2/22/13)
Turnovers	24	LONGWOOD (12/01/12)
Fouls	22	HAMPTON (12/30/12)

Opponent - GAME LOWS		
Points	31	GEORGE WASHINGTON (11/25/12)
Field Goals Made	11	NORTH CAROLINA A&T (12/28/12)
	11	GEORGE WASHINGTON (11/25/12)
Field Goal Attempts	42	at Clemson (2/17/13)
Field Goal %	.244 (11-45)	NORTH CAROLINA A&T (12/28/12)
	.244 (11-45)	GEORGE WASHINGTON (11/25/12)
3 PT FG Made	1	at Clemson (2/17/13)
	1	at Florida State (1/27/13)
3 PT FG Attempts	4	at Clemson (2/17/13)
3 PT FG %	.105 (2-19)	WISCONSIN (11/28/12)
Free Throws Made	5	HAMPTON (12/30/12)
Free Throw Attempts	8	WISCONSIN (11/28/12)
Free Throw % (min. 10 att.)	.273 (6-22)	GEORGE WASHINGTON (11/25/12)
Rebounds	25	APPALACHIAN STATE (11/14/12)
Assists	1	NORTH CAROLINA A&T (12/28/12)
Steals	3	FLORIDA STATE (2/24/13)
	3	NORTH CAROLINA (2/22/13)
	3	MARYLAND (1/13/13)
Blocked Shots	0	BOSTON COLLEGE (1/10/13)
	0	at Virginia (1/3/13)
	0	at Michigan State (11/18/12)
Turnovers	8	at Michigan State (11/18/12)
Fouls	8	at Michigan State (11/18/12)

Field Goals Made	13	Uju Ugoka vs Wake Forest (12/22/12)
Field Goal Att.	20	Uju Ugoka at Florida State (1/27/13)
FG Pct (min 5 made)	.722 (13-18)	Uju Ugoka vs Wake Forest (12/22/12)
3-Point FG Made	4	Monet Tellier at Clemson (2/17/13)
3-Point FG Att.	9	Monet Tellier at Clemson (2/17/13)
3-Pt FG Pct (min 4 made)	.444 (4-9)	Monet Tellier at Clemson (2/17/13)
Free Throws Made	9	Uju Ugoka vs Boston College (1/10/13)
	9	Monet Tellier vs Wisconsin (11/28/12)
Free Throw Att.	13	Uju Ugoka vs Boston College (1/10/13)
FT Pct (min 5 made)	1.000 (6-6)	Monet Tellier vs Clemson (1/31/13)
	1.000 (9-9)	Monet Tellier vs Wisconsin (11/28/12)
Rebounds	14	Uju Ugoka vs Clemson (1/31/13)
Assists	10	Lauren Evans vs Longwood (12/01/12)
Steals	4	Alyssa Fenyn at Clemson (2/17/13)

28 Uju Ugoka vs Wake Forest (12/22/12)

Hannah Young vs Hampton (12/30/12)

Taijah Campbell vs Florida Gulf Coast (12/16/12)

OPPONENT INDIVIDUAL GAME HIGHS											
36	Anna Freeman vs Appalachian State (11/14/12)										
10	Anna Freeman vs Appalachian State (11/14/12)										
18	Anna Freeman vs Appalachian State (11/14/12)										
.778 (7-9)	Maggie Lucas vs. Penn State (12/12/12)										
6	Anna Freeman vs Appalachian State (11/14/12)										
11	Anna Freeman vs Appalachian State (11/14/12)										
e) .800 (4-5)	Haley Peters vs Duke (2/14/13)										
11	Sarah Hansen vs Florida Gulf Coast (12/16/12)										
13	Sarah Hansen vs Florida Gulf Coast (12/16/12)										
1.000 (10-10)	Anna Freeman vs Appalachian State (11/14/12)										
18	Alyssa Thomas vs Maryland (1/13/13)										
7	Chelsea Gray vs. Duke (2/14/13)										
7	Chelsea Gray at Duke (1/16/13)										
3	Waltiea Rolle vs North Carolina (2/22/13)										
3	Elizabeth Williams at Duke (1/16/13)										
3	Alyssa Thomas vs Maryland (1/13/13)										
3	Nicole Hamilton vs Hampton (12/30/12)										
	36 10 18 .778 (7-9) 6 11 e) .800 (4-5) 11 13 1.000 (10-10) 18 7 7										

Blocked Shots

Virginia Tech - INDIVIDUAL GAME HIGHS

3 Anjaleace White vs George Washington (11/25/12)

Virginia Tech Basketball Virginia Tech Combined Team Statistics (as of Mar 01, 2013) Conference games

RECORD:	OVERALL	HOME	AWAY	NEUTRAL
ALL GAMES	4-13	2-6	2-7	0-0
CONFERENCE	4-13	2-6	2-7	0-0
NON-CONFERENCE	0-0	0-0	0-0	0-0

					Total		3-Poi	nt	F-Thro	W		Rebou	ınds									
##	Player	gp-gs	min	avg	fg-fga	fg%	3fg-fga	3fg%	ft-fta	ft%	off	def	tot	avg	pf	dq	а	to	blk	stl	pts	avg
31	Monet Tellier	17-16	579	34.1	85-217	.392	22-56	.393	52-79	.658	34	56	90	5.3	37	0	51	64	2	26	244	14.4
14	Uju Ugoka	14-9	407	29.1	71-180	.394	0-4	.000	37-64	.578	49	70	119	8.5	32	1	5	36	2	5	179	12.8
13	Alyssa Fenyn	17-15	457	26.9	33-100	.330	10-36	.278	14-19	.737	11	55	66	3.9	24	0	40	33	2	17	90	5.3
10	Lauren Evans	17-17	434	25.5	32-88	.364	2-16	.125	7-10	.700	9	27	36	2.1	27	0	23	35	5	18	73	4.3
24	Taijah Campbell	7-6	147	21.0	11-30	.367	0-0	.000	0-1	.000	6	12	18	2.6	23	2	2	5	11	1	22	3.1
32	Alexis Lloyd	15-1	195	13.0	17-58	.293	6-22	.273	4-10	.400	1	17	18	1.2	19	0	12	26	4	10	44	2.9
03	Aerial Wilson	17-7	319	18.8	20-67	.299	5-21	.238	2-6	.333	13	22	35	2.1	28	0	32	25	2	10	47	2.8
20	Nia Evans	16-2	195	12.2	16-43	.372	0-0	.000	11-22	.500	19	27	46	2.9	39	3	3	8	7	9	43	2.7
22	Porschia Hadley	17-7	242	14.2	17-58	.293	1-2	.500	7-13	.538	13	31	44	2.6	27	0	6	13	9	7	42	2.5
21	Alex Kiss-Rusk	12-2	81	6.8	9-20	.450	0-2	.000	0-3	.000	6	8	14	1.2	8	0	1	9	4	1	18	1.5
04	Hannah Young	17-3	333	19.6	9-44	.205	5-21	.238	0-1	.000	17	32	49	2.9	32	2	19	38	6	10	23	1.4
23	Larryqua Hall	3-0	2	0.7	1-1	1.000	0-0	.000	0-0	.000	1	0	1	0.3	0	0	0	0	0	0	2	0.7
02	Kerry Sarver	4-0	2	0.5	0-1	.000	0-1	.000	2-2	1.000	0	1	1	0.3	0	0	1	1	0	0	2	0.5
33	Kelsey Conyers	3-0	5	1.7	0-0	.000	0-0	.000	0-0	.000	0	1	1	0.3	0	0	0	1	0	1	0	0.0
12	Rachel Nichols	4-0	2	0.5	0-2	.000	0-1	.000	0-0	.000	0	0	0	0.0	1	0	0	0	0	0	0	0.0
	Team										31	33	64					9				
	Total	17	3400		321-909	.353	51-182	.280	136-230	.591	210	392	602	35.4	297	8	195	303	54	115	829	48.8
	Opponents	17	3400		359-920	.390	66-200	.330	211-332	.636	220	409	629	37.0	252	-	187	258	58	141	995	58.5

TEAM STATISTICS	VT	OPP
SCORING	829	995
Points per game	48.8	58.5
Scoring margin	-9.8	-
FIELD ĞOALŠ-ATT	321-909	359-920
Field goal pct	.353	.390
3 POINT FĠ-ATT	51-182	66-200
3-point FG pct	.280	.330
3-pt FG made per game	3.0	3.9
FREE THROWS-ATT	136-230	211-332
Free throw pct	.591	.636
F-Throws made per game	8.0	12.4
REBOUNDS	602	629
Rebounds per game	35.4	37.0
Rebounding margin	-1.6	-
ASSISTS	195	187
Assists per game	11.5	11.0
TURNOVERŠ	303	258
Turnovers per game	17.8	15.2
Turnover margin	-2.6	-
Assist/turnover ratio	0.6	0.7
STEALS	115	141
Steals per game	6.8	8.3
BLOCKS	54	58
Blocks per game	3.2	3.4
ATTENDANČE	17735	18953
Home games-Avg/Game	8-2217	9-2106
Neutral site-Avg/Game	-	0-0

Score by Periods	1st	2nd	<u>Totals</u>
Virginia Tech	390	439	829
Opponents	478	517	995

	Date	Opponent		Score	Att.
_					
*	12/22/12	WAKE FOREST	W	73-52	4017
*	01/03/13	at Virginia	L	48-52	4031
*	01/06/13	at North Carolina	L	45-48	3015
*	01/10/13	BOSTON COLLEGE	L	46-53	2001
*	01/13/13	MARYLAND	L	45-74	1674
*	1-16-13	at Duke	L	26-58	4548
*	01/24/13	at NC State	L	39-58	1228
*	01/27/13	at Florida State	L	56-70	2843
*	01/31/13	CLEMSON	L	37-47	2913
*	02/03/13	at Miami	L	42-68	777
*	2/8/13	at Georgia Tech	W	63-61	756
*	02/10/13	VIRGINÏA	L	47-50	2155
*	02/14/13	DUKE	L	33-77	1648
*	02/17/13	at Clemson	L	46-51	912
*	02/22/13	NORTH CAROLINA	L	50-72	1844
*	02/24/13	FLORIDA STATE	W	71-52	1483
*	02/28/13	at Wake Forest	W	62-52	843

^{* -} Conference game

Virginia Tech Basketball Virginia Tech Combined Team Statistics (as of Mar 01, 2013) All games

RECORD:	OVERALL	HOME	AWAY	NEUTRAL
ALL GAMES	10-18	8-9	2-9	0-0
CONFERENCE	4-13	2-6	2-7	0-0
NON-CONFERENCE	6-5	6-3	0-2	0-0

					Total		3-Poir	nt	F-Thro	W		Rebou	ınds									
##	Player	gp-gs	min	avg	fg-fga	fg%	3fg-fga	3fg%	ft-fta	ft%	off	def	tot	avg	pf	dq	a	to	blk	stl	pts	avg
31	Monet Tellier	28-26	912	32.6	128-332	.386	28-81	.346	91-126	.722	52	107	159	5.7	61	1	90	102	6	35	375	13.4
14	Uju Ugoka	15-10	430	28.7	76-190	.400	0-5	.000	37-64	.578	55	76	131	8.7	36	1	5	37	2	8	189	12.6
13	Alyssa Fenyn	28-26	770	27.5	65-177	.367	18-63	.286	39-55	.709	18	90	108	3.9	35	0	79	61	5	20	187	6.7
24	Taijah Campbell	16-15	391	24.4	38-89	.427	1-1	1.000	3-8	.375	32	45	77	4.8	42	2	6	18	23	7	80	5.0
10	Lauren Evans	28-27	757	27.0	59-157	.376	3-23	.130	17-24	.708	14	45	59	2.1	51	1	43	53	10	33	138	4.9
20	Nia Evans	27-2	397	14.7	38-100	.380	0-1	.000	19-34	.559	32	55	87	3.2	62	3	7	19	9	14	95	3.5
32	Alexis Lloyd	26-1	316	12.2	30-107	.280	13-46	.283	6-14	.429	5	31	36	1.4	30	0	19	39	4	15	79	3.0
22	Porschia Hadley	28-16	426	15.2	37-108	.343	1-4	.250	8-16	.500	28	53	81	2.9	52	0	7	22	14	10	83	3.0
03	Aerial Wilson	28-8	523	18.7	29-109	.266	8-36	.222	4-10	.400	15	33	48	1.7	52	1	54	54	3	14	70	2.5
23	Larryqua Hall	11-0	62	5.6	10-13	.769	0-0	.000	4-7	.571	5	4	9	0.8	5	0	1	3	1	7	24	2.2
21	Alex Kiss-Rusk	22-5	219	10.0	19-56	.339	2-8	.250	2-7	.286	10	26	36	1.6	17	0	1	17	14	4	42	1.9
04	Hannah Young	19-4	359	18.9	9-47	.191	5-23	.217	2-3	.667	18	35	53	2.8	37	2	20	40	6	14	25	1.3
33	Kelsey Conyers	10-0	25	2.5	1-4	.250	1-2	.500	1-4	.250	0	1	1	0.1	4	0	1	6	0	1	4	0.4
02	Kerry Sarver	9-0	6	0.7	0-1	.000	0-1	.000	2-2	1.000	0	2	2	0.2	0	0	1	1	0	0	2	0.2
12	Rachel Nichols	9-0	7	0.8	0-2	.000	0-1	.000	2-2	1.000	0	1	1	0.1	1	0	0	0	0	0	2	0.2
	Team										51	60	111		1			13				
	Total	28	5600		539-1492	.361	80-295	.271	237-376	.630	335	664	999	35.7	486	11	334	485	97	182	1395	49.8
	Opponents	28	5600		559-1475	.379	124-367	.338	332-520	.638	332	661	993	35.5	412	-	298	437	88	221	1574	56.2
TE	ΔΜ SΤΔΤΙSΤΙCS			VT	ΩP	P			Date	Ο	nnone	nt							Scor	-Δ		Δtt

TEAM STATISTICS	VT	OPP		Date	Opponent		Score	Att.
SCORING	1395	1574		11/09/12	OLD DOMINION	L	35-55	1631
Points per game	49.8	56.2		11/14/12	APPALACHIAN STATE	W	71-68	1786
Scoring margin	-6.4	-		11/18/12	at Michigan State	L	29-57	4334
FIELD GOALS-ATT	539-1492	559-1475		11/25/12	GEORGE WASHINGTON	W	50-31	1296
Field goal pct	.361	.379		11/28/12	WISCONSIN	W	47-38	1832
3 POINT FG-ATT	80-295	124-367		12/01/12	LONGWOOD	W	73-58	2134
3-point FG pct	.271	.338		12/5/12	at Richmond	L	51-65	517
3-pt FG made per game	2.9	4.4		12/12/12	PENN STATE	L	41-60	3587
FREE THROWS-ATT	237-376	332-520		12/16/12	FLORIDA GULF COAST	L	56-63	1767
Free throw pct	.630	.638	*	12/22/12	WAKE FOREST	W	73-52	4017
F-Throws made per game	8.5	11.9		12/28/12	NORTH CAROLINA A&T	W	58-39	1741
REBOUNDS	999	993		12/30/12	HAMPTON	W	55-45	1872
Rebounds per game	35.7	35.5	*	01/03/13	at Virginia	L	48-52	4031
Rebounding margin	+0.2	-	*	01/06/13	at North Carolina	L	45-48	3015
ASSISTS	334	298	*	01/10/13	BOSTON COLLEGE	L	46-53	2001
Assists per game	11.9	10.6	*	01/13/13	MARYLAND	L	45-74	1674
TURNOVERS	485	437	*	1-16-13	at Duke	L	26-58	4548
Turnovers per game	17.3	15.6	*	01/24/13	at NC State	L	39-58	1228
Turnover margin	-1.7	-	*	01/27/13	at Florida State	L	56-70	2843
Assist/turnover ratio	0.7	0.7	*	01/31/13	CLEMSON	L	37-47	2913
STEALS	182	221	*	02/03/13	at Miami	L	42-68	777
Steals per game	6.5	7.9	*	2/8/13	at Georgia Tech	W	63-61	756
BLOCKS	97	88	*	02/10/13	VIRGINĬA	L	47-50	2155
Blocks per game	3.5	3.1	*	02/14/13	DUKE	L	33-77	1648
ATTENDANCE	35381	23804	*	02/17/13	at Clemson	L	46-51	912
Home games-Avg/Game	17-2081	11-2164	*	02/22/13	NORTH CAROLINA	L	50-72	1844
Neutral site-Avg/Game	-	0-0	*	02/24/13	FLORIDA STATE	W	71-52	1483
-			*	02/28/13	at Wake Forest	W	62-52	843
Score by Periods 1st	2nd Totals							

Score by Periods
 1st
 2nd
 Totals

 Virginia Tech
 635
 760
 1395

 Opponents
 760
 814
 1574

^{* -} Conference game