

# 2012-13 **VIRGINIA TECH**WOMEN'S BASKETBALL GAME NOTES

Primary: April Goode, Associate Director of Athletics Communications • O: 540-231-8823 • C: 540-392-1336 Email: a.goode@vt.edu • Twitter: @VT\_WBBall • Facebook.com/hokiesports • www.hokiesports.com Secondary: Kelly Shuman, Athletics Communications Intern • O: 540-231-1494 • Email: kellys3@vt.edu

# **GAME INFORMATION**

Date/Time: February 17, 2013/1 p.m.

**Opponent:** Clemson

Site: Clemson, S.C. (Littlejohn Coliseum)

Radio: 100.7 FM WNMX

Talent: Andrew Allegretta, play-by-play

TV: None

**Live Stats:** ClemsonTigers.com **Live Video:** ClemsonTigers.com

Series: Series tied 7-7 Blacksburg: VT is 3-4 Clemson: VT is 4-3 Neutral: 0-0 First Meeting:

Dec. 29, 1984 - CU won 101-90 - Clemson

Last Meeting:

Jan. 31, 2013 - CU won 47-37 - Blacksburg

Last Tech win:

Jan. 2, 2012 - 55-33 - Clemson

# SCHEDULE/RESULTS

					Time/
Date	VT	OPP	Opponent	TV	Result
N9			Old Dominion		L, 35-55
N14			Appalachian State		W, 71-68
N18			at Michigan State		L, 29-57
N25			George Washington	ı	W, 50-31

IVZS			George Washington	VV, 3U-31
	AC	C/Big Te	en Challenge - Blacksburg,	Va.
N28			Wisconsin	W, 47-38
D1			Longwood	W, 73-58
D5			at Richmond	L, 51-65
D12		11/10	Penn State	L, 41-60
D16			Florida Gulf Coast	L, 56-63
D22			Wake Forest *	W, 73-52
D28			North Carolina A&T	W, 58-39
D30			Hampton	W, 55-45
J3			at Virginia *	L, 48-52
J6		15/23	at North Carolina *	L, 45-48
J10			Boston College *	L, 46-53
J13		10/10	Maryland *	L, 45-74
J16		4/4	at Duke *	L, 26-58
J24			at NC State *	L, 39-58
J27		21/22	at Florida State *	L, 56-70
J31			Clemson *	L, 37-47
F3			at Miami *	L, 42-68
F8			at Georgia Tech * RSN	W, 63-61
F10			Virginia *	L, 47-50
F14		5/4	Duke * ACCDN	I L, 33-77
F17			at Clemson *	1 p.m.
F22			North Carolina * RSN	8:35 p.m.
F24			Florida State *	1 p.m.
F28			at Wake Forest *	6:30 p.m.
M3			Miami *	2 p.m.

	ACC Tournament - Greensboro, N.C.	
M7	First Round	TBD
M8	Quarterfinals	TBD
M9	Semifinals	TBD
M10	Finals	TBD

All times Eastern Rankings: AP/USA Today-ESPN
\* ACC Games Schedule subject to change

### **GAME 25 • CLEMSON**

# **CLEMSON, S.C. (LITTLEJOHN COLISEUM)**



VIRGINIA TECH Hokies (8-16, 2-11 ACC)

Atlantic Coast Conference

Head Coach: Dennis Wolff (Connecticut, 1978) - Second Season



**CLEMSON** Lady Tigers (6-18, 2-11 ACC)

Atlantic Coast Conference

Head Coach: Itoro Coleman (Clemson, 1999) - Third Season

#### THE SERIES

- This marks the 15th meeting between the two teams.
- The teams are tied in the all-time series at seven wins each. The Hokies hold the 4-3 advantage in Clemson.
- The Lady Tigers claimed the win earlier this season in Blacksburg, defeating the Hokies 47-37. Monet Tellier had 14 points. Uju Ugoka added seven points and pulled down 14 rebounds for the Hokies. Quinyotta Pettaway posted 14 points for Clemson and grabbed eight boards. Kelly Gramlich added 11 points and Charmaine Tay handed out four assists.

#### THE HOKIES

- Virginia Tech fell to No. 5/4 Duke, 77-33, the last time out.
- The Hokies were led by Alyssa Fenyn with seven points. Lauren Evans added six points. Aerial Wilson grabbed five rebounds and Alexis Lloyd handed out three assists.
- Tellier has been solid for the Hokies all season, averaging 12.6 points, 5.7 rebounds and 2.9 assists per game. Uju Ugoka is adding 12.8 points and pulling down a team-best 8.8 rebounds in 11 games played for the Hokies, but has been sidelined by injury the past three games. Fenyn is adding 6.1 ppg and handing out 2.7 apg.

#### THE LADY TIGERS

- Clemson fell to No. 7/8 Maryland, 75-45 in the team's last outing.
- Nikki Dixon led the Lady Tigers with 13 points. Aisha Turner added nine points and tallied four assists while Quinyotta Pettaway grabbed seven rebounds.
- Dixon leads Clemson on the season with 13.2 points per game. Pettaway is adding 10.2 ppg while pulling down 9.2 rebounds per game. Turner is averaging 3.4 assists per game.

**UP NEXT:** Virginia Tech will be back at home to host North Carolina in a TV game on Friday, Feb. 22. Game time is set for 8:35 p.m. at Cassell Coliseum.

### POSSIBLE STARTERS (based on previous game)

FOR	VIRGINIA TECH								
No.	Name	Pos.	Ht.	Yr.	ppg	rpg	misc.	fg%	ft%
3	Aerial Wilson	G	5-5	Sr.	2.4	1.5	1.9 apg	.253	.571
10	Lauren Evans	G	6-0	Fr.	5.3	2.0	1.3 spg	.391	.682
13	Alyssa Fenyn	G	6-0	Sr.	6.1	3.6	2.7 apg	.359	.727
22	Porschia Hadley	F/C	6-3	r-Jr.	3.0	3.0	0.6 bpg	.359	.429
31	Monet Tellier	G	5-11	Jr.	12.6	5.7	2.9 apg	.376	.733
OFF	THE BENCH								
No.	Name	Pos.	Ht.	Yr.	ppg	rpg	misc.	fg%	ft%
2	Kerry Sarver	G	5-5	Sr.	0.3	0.3			1.000
4	Hannah Young	F	6-1	Fr.	1.7	2.7	1.3 apg	.209	.667
12	Rachel Nichols	G	5-10	Sr.	0.3	0.1		.000	1.000
14	Uju Ugoka	F	6-1	Jr.	12.8	8.8	0.6 spg	.376	.604
20	Nia Evans	F	6-0	Jr.	3.7	3.5	0.6 spg	.378	.600
21	Alex Kiss-Rusk	F	6-4	Fr.	2.0	1.8	0.7 bpg	.327	.286
23	Larryqua Hall	G	5-10	So.	2.2	0.8	0.7 spg	.750	.571
24	Taijah Campbell	F	6-3	Fr.	5.0	4.8	1.4 bpg	.427	.375
32	Alexis Lloyd	G	5-9	Fr.	2.7	1.4	0.7 apg	.261	.333
33	Kelsey Conyers	G	5-9	So.	0.5	0.0		.250	.250

### **COMPARING THE TEAMS - OVERALL**

Virginia To	ech	Clemson
8-16	Record	6-18
	Points Per Game	_54.7 (11)
56.1 (3) _	Points Allowed per Game _	_ 64.0 (8)
-7.5 (11) _	Scoring Margin	9.4 (12)
.641 (9) _	Free Throw Percentage	657 (8)
.356 (12)	Field Goal %	366 (11)
.382 (6) _	Field Goal % Defense	_ 64.0 (8)
2.5 (11)	_3-Point FG Made per Game	_ 2.4 (12)
.247 (11)_	3-Point Field Goal %	.240 (12)
.335 (12)	3-Point Field Goal % Def	.335 (12)
35.2	Rebounds Per Game	36.7
25.2	Rebounds Against Avg	41.6
+0.0 (9) _	Rebound Margin	4.9 (12)
3.8 (5)	Blocks Per Game	4.9 (3)
11.6 (11)_	Assists Per Game	10.9 (12)
6.5 (12) _	Steals Per Game	8.3 (9)
17.6	Turnovers Per Game	19.4
15.6	_Turnovers Forced per Game	17.1
-1.96 (11)	Turnover Margin	-2.33 (12)
0.7	A/TO Ratio	0.6

### **COMPARING THE TEAMS - ACC**

Virginia Te	ech	Clemson
2-11	Record	2-11
46.2 (12)	Points Per Game	_51.2 (11)
59.1 (3) _	Points Allowed per Game _	70.2 (10)
-12.9 (11)	Scoring Margin	-19.0 (12)
.596 (12)	Free Throw Percentage	642 (11)
.342 (12)	Field Goal %	351 (11)
.400 (6)	Field Goal % Defense	430 (8)
2.4 (12) _	_3-Point FG Made per Game	2.5 (11)
.238 (12)	3-Point Field Goal %	271 (11)
.323 (7) _	3-Point Field Goal % Def	316 (5)
34.5	Rebounds Per Game	33.5
37.0	Rebounds Against Avg	42.3
-2.5 (10)_	Rebound Margin	8.8 (12)
3.8 (5)	Blocks Per Game	3.9 (3)
10.8 (12)	Assists Per Game	10.8 (12)
6.8 (12) _	Steals Per Game	_ 6.8 (12)
18.5	Turnovers Per Game	18.5
15.1	_Turnovers Forced per Game	15.1
-3.38	Turnover Margin	3.38
0.6	A/TO Ratio	0.5

### ALL-TIME SERIES RECORD

	Clemson								
	Series tied 7-7								
	H: 3-4   A: 4-3   N: 0-0								
12/29/84	L, 90-101	Α							
11/27/85	L, 76-77	H							
12/18/00	L, 59-80	Α							
1/3/02	W, 68-58	H							
1/20/05	W, 81-66	Α							
2/9/06	W, 82-70	H							
2/11/07	L, 69-73	A							
1/17/08	L, 73-84	H							
1/28/09	W, 65-61	Α							
2/25/10	W, 70-69	<u>H</u>							
2/14/11	W, 68-56	Α							
1/2/12	W, 55-33	A							
2/3/12	L, 51-55 OT	Н							
1/31/13	L, 37-47	Н							

### PREVIOUSLY...

### In Blacksburg, 2012-13

Official Basketball Box Score -- Game Totals -- Final Statistics Clemson vs Virginia Tech 01/31/13 7:00 PM at Cassell Coliseum, Blacksburg, Va.

#### Clemson 47 • 6-14, 2-7

**	Player	FG-FGA	FG-FGA	FT-FTA	Off	Def	Tot	PF	TP	Α	TO	Blk	StI	Min	
12	Quinyotta Pettaway f	7-14	0-0	0-4	5	3	8	2	14	0	1	1	1	38	
01	Charmaine Tay q	1-4	0-0	1-6	1	2	3	2	3	4	0	0	0	35	
10	Aisha Turner g	0-5	0-1	4-6	1	4	5	3	4	5	5	0	2	28	
21	Nikki Dixon g	3-5	0-1	0-0	0	1	1	3	6	0	1	0	2	22	
23	Chancie Dunn g	1-11	0-1	2-2	0	2	2	0	4	1	2	0	2	29	
05	Kelly Gramlich	4-7	3-5	0-0	1	5	6	1	11	1	1	0	1	34	
15	Nyilah Jamison-Myers	2-3	0-0	1-2	1	2	3	2	5	1	3	0	0	14	
	Team				2	6	8								
	Totals	18-49	3-8	8-20	11	25	36	13	47	12	13	1	8	200	
3FG	% 1st Half: 1-4 25.0% 2nd	half: 2	-21 42.9 -4 50.0	1% Gan	ne:	18-49 3-8	37	.7%						Deadball bebound: 6.3	

# Virginia Tech 37 • 7-13, 1-8 Total 3-Ptr

			l otal .	. 3-Ptr		. Kei	Dour	ias .							
22	Player		FG-FGA	FG-FGA	FT-FTA	Off	Def	Tot	PF	TP	Α	TO	Blk	Stl	Min
14	Uju Ugoka 1	f	3-14	0-0	1-2	8	6	14	1	7	0	3	1	0	33
21	Alex Kiss-Rusk	f	0-3	0-1	0-0	2	1	3	2	0	1	2	1	0	12
10	Lauren Evans	g	2-7	0-3	0-0	1	2	3	0	4	1	1	1	0	22
13		g	0-4	0-3	0-0	1	5	6	4	0	2	1	0	2	21
31		g	4-10	0-2	6-6	2	2	4	2	14	3	2	1	0	34
03	Aerial Wilson	- 1	0-3	0-1	0-0	0	0	0	0	0	0	0	0	0	13
04	Hannah Young	- 1	2-5	1-4	0-1	1	3	4	2	5	2	5	0	0	26
20	Nia Evans		2-3	0-0	1-2	1	0	1	1	5	0	0	0	1	10
22	Porschia Hadley		0-1	0-0	0-0	0	1	1	2	0	0	0	0	1	5
24	Taijah Campbell	- 1	1-3	0-0	0-0	0	1	1	0	2	0	0	1	1	7
32	Alexis Lloyd	- 1	0-3	0-2	0-0	0	1	1	2	0	1	3	0	0	17
	Team					1	3	4				1			
	Totals	7	14-56	1-16	8-11	17	25	42	16	37	10	18	5	-5	200
				-25 32.0		ne: 1			.0%						Deadball
				-7 14.3			1-16		.3%					R	ebounds 0.1
H	Г % 1st Half: 3-3 100.0 2i	.na	I half: 5	-8 62.5	% Gan	ne:	8-11	/2	.7%						0,1

Officials: Dee Kantner, Daryl Humphrey, Rachelle Jones Technical fouls: Clemson-None. Virginia Tech-None.

Score by periods	1st	2nd	Total		In	Off
Clemson	21	26	47	Points	Paint 26	T/0
Virginia Tech	15	22	37	VT	26 16	6

Score tied - 2 times. Lead changed - 1 time.

### In Clemson, 2011-12

Official Basketball Box Score -- Game Totals -- Final Statistics Virginia Tech vs Clemson 01/02/12 7:00 PM at Clemson, SC (Littlejohn Coliseum)

# Virginia Tech 55 • 5-9, 1-0 ACC

22	Player		FG-FGA	FG-FGA	FT-FTA	Off I	Def	Tot	PF	TP	A	TO	Blk	StI	Min
22	Porschia Hadley	f	4-7	0-0	0-0	1	1	2	2	8	0	0	0	2	23
43	LaTorri Hines-Allen	f	3-10	0-0	2-2	4	6	10	4	8	1	0	0	4	32
03	Aerial Wilson	g	7-15	2-4	8-12	0	4	4	1	24	3	4	0	2	37
13	Alyssa Fenyn	g	1-5	1-3	0-0	0	1	1	3	3	5	0	0	2	32
31	Monet Tellier	g	5-11	0-4	2-5	2	4	6	2	12	2	4	0	3	28
02	Kerry Sarver		0-0	0-0	0-0	0	0	0	0	0	0	1	0	0	2
12	Rachel Nichols		0-0	0-0	0-0	0	0	0	1	0	0	0	0	0	1
21	Brittni Montgomery		0-0	0-0	0-0	0	4	4	3	0	1	4	1	0	20
23	Larrygua Hall		0-2	0-0	0-0	0	0	0	1	0	1	0	0	2	15
33	Kelsey Conyers		0-0	0-0	0-0	1	1	2	2	0	0	0	0	1	10
	Team					1	2	3				1			
	Totals		20-50	3-11	12-19	9	23	32	19	55	13	14	1	16	200
3F0	% 1st Half: 2-5 40.0%	2nd	half: 1	24 33.3 -6 16.7 10 40.0	% Gan	ne: 2 ne: 3 ne: 1	3-11	27	.0% .3% .2%						Deadball ebounds 3
CL	mean 33 a 4-9 0-1 AC	r													

Ciellison 33	4-0, 0-1 ACC
Dlavor	

22	Player		FG-FGA	FG-FGA	FT-FTA	Off	Def	Tot	PF	TP	Α	TO	Blk	Stl	Min
12	PETTAWAY, QUINYOTTA	f	2-6	0-0	4-5	3	3	6	1	8	0	3	1	0	21
31	MASON,LINDSEY	С	1-5	0-0	1-1	3	2	5	1	3	0	1	0	0	19
02	LINDSAY, CHELSEA	g	1-4	0-1	0-0	1	6	7	3	2	2	4	0	1	37
21	DIXON,NIKKI	g	0-5	0-2	2-2	2	2	4	4	2	3	4	2	2	30
23	DUNN,CHANCIE	g	1-6	0-1	1-1	1	3	4	0	3	0	5	0	2	27
05	GRAMLICH, KELLY		2-7	0-2	2-2	0	1	1	2	6	0	3	0	0	24
34	FORD,NATIECE		2-8	2-3	2-2	1	3	4	3	8	0	2	0	0	22
44	PAULDO, SHANIQUA		0-3	0-0	1-2	0	2	2	0	1	1	3	1	0	20
	Team					1	3	4				1			
	Totals		9-44	2-9	13-15	12	25	37	14	33	6	26	4	5	200
3FG	% 1st Half: 1-3 33.3%	2nd	half: 1	22 18.2 -6 16.7 -11 90.9	% Gan		9-44 2-9 3-1	22	.5% .2% .7%						Deadball ebounds 2

Officials: Wesley Dean, Dan Outlaw, Angel Stanton Technical fouls: Virginia Tech-None. Clemson-None. Utendance: 622

Score by periods	1st	2nd	Total
Virginia Tech	34	21	55
Clemson	14	19	33

Last FG - VT 2nd-02:53, CU 2nd-06:35.

Score tied - 0 times. Lead changed - 0 times.

# **NOTEWORTHY**

#### **HOT HANDS**

Virginia Tech connected on 53.2 percent from the field, including a 70 percent (7-of-10) clip from outside the arc.

#### STREAK SNAPPED

The Hokies snapped a nine game losing streak when they beat Georgia Tech on Feb. 8 in Atlanta. Monet Tellier knocked down 24 points , grabbed five rebounds, handed out four assists and picked up two steals. Aerial Wilson tallied 11 points and Alyssa Fenyn had 10 points along with five assists. Porschia Hadley grabbed six rebounds.

#### **ROAD TESTED**

Beginning Jan. 3 with the game at Virginia through Feb. 8 (at Georgia Tech), the Hokies will have played seven of their 10 games in that span on the road.

#### **SOLID DEFENSE**

The Hokies held #4 Duke to 22 points below its season average on Jan. 16, allowing the Blue Devils just 56 points. Tech also held them below their shooting percentage for the season. Duke shot just 35.4 percent from the field, but is averaging 44.7 percent on the season.

#### **SEEING DOUBLE**

In her second game for the Hokies, Uju Ugoka recorded her first career double-double with 10 points and 12 rebounds against North Carolina A&T on Dec. 28.

#### FIRST IMPRESSIONS

Junior transfer Uju Ugoka made quite the first impression in her debut game. The Lagos, Nigeria native dropped in 28 points, pulled down eight rebounds and picked up a pair of steals against Wake Forest on Dec. 22. Ugoka's 28 points marked a Cassell Coliseum record for most points against an ACC opponent. It was also the most points scored by a Hokie in their debut game.

#### STRONG START

The Hokies got off to a strong start in ACC competition, defeating Wake Forest, 73-52 at home on Dec. 22. It marked the first ACC home win for Tech since defeating Clemson, 70-69 on Feb. 25, 2010.

### TWO MORE SUIT UP

Uju Ugoka and Hannah Young took to the court for the first time as Hokies on Dec. 22, 2012 against Wake Forest. Ugoka set out the first nine games of the season while Young is just joining the Hokies for the second semester.

#### **DOUBLE-DOUBLE TIME**

Freshman Lauren Evans recorded her first career double-double with 10 points and 10 assists against Longwood on Dec. 1.

#### **CHALLENGE ACCEPTED**

Virginia Tech defeated Wisconsin, 47-38 to secure a win in the 2012 ACC/Big Ten Challenge. Monet Tellier knocked down 17 points as the Hokies downed the Badgers. The win marked the first for Tech in the Challenge since defeating Minnesota in 2007.

### **NOTEWORTHY**

### NO POINTS FOR YOU

The Hokies held George Washington to just 31 points on Nov. 25 as Tech picked up a 50-31 win over the Colonials. The 31 point mark tied the team record for fewest points allowed. The original mark was set during the 2009-10 season against Presbyterian.

#### FROM OUTSIDE

Virginia Tech and Appalachian State combined to tie a Cassell Coliseum record on November 14 in three pointers made. The Hokies knocked down nine while the Mountaineers tallied eight. The record of 17 has been set two other times, in 2002 vs. UT-Martin and in 1993 vs. Southern Miss.

#### **SUIT UP**

Four freshmen newcomers made their Division I debut as **Taijah Campbell**, **Lauren Evans**, **Alex Kiss-Rusk** and **Alexis Lloyd** took to the floor for the first time in the Virginia Tech uniform in the season opener against Old Dominion. Campbell also recorded her first career start.

### **RETURNING CORE**

The Hokies return their top four scorers from last season. Monet Tellier led the team, averaging 13.7 points per game. Aerial Wilson added 12.1 points per game and upped her averaged to 13.0 in ACC contests. Alyssa Fenyn added 7.8 ppg and led the team in assists with 88 and steals with 49. Porschia Hadley tallied 5.6 ppg.

#### **IT'S MINE**

Virginia Tech protected the ball well last season, recording just 467 turnovers to its opponents 509. The tally marked the third fewest turnovers in a season by the Hokies in program history. The 1990-91 team holds the record with 454.

#### WELCOME TO BLACKSBURG

The Hokies welcome five newcomers to the team this season. Freshmen Lauren Evans, Alexis Lloyd, Alex Kiss-Rusk and Taijah Campbell as well as JUCO transfer Uju Ugoka.

#### STARRING THE FRESHMEN

**Lauren Evans** and **Alexis Lloyd** were tabbed four-star recruits by ESPN HoopGurlz while **Alex Kiss-Rusk** and **Taijah Campbell** were recognized as three-star recruits.

### ON THE NATIONAL STAGE

**Alexis Lloyd** played for Whitney Young High School in Chicago, Ill. Whitney Young finished the 2011-12 season as the No. 3 high school team in the country and claimed the Illinois 4A state title.

#### **JUCO HONORS**

**Uju Ugoka** was a standout JUCO athlete and was a top-3 finalist last season for the National JUCO Player of the Year honor.

# **ACC HONORS**

# Player of the Week

Dec. 24, 2010

Uju Ugoka

### THE LAST TIME...

**Team** 

Five players scored in double figures vs. Willam & Mary, 12/18/10

Six or more players scored in double figures vs. Wofford, 11/14/10

The team scored 100+ points 103 vs. High Point, 11/11/07

The team made 10+ 3-point field goals 10 vs. Radford, 12/11/96

The team shot 55-59.9 percent from the field .581 at Miami, 2/11/08

The team shot 60 percent or better from the field .652 vs. Wake Forest, 2/22/09

The team scored 50+ in the first half 53 vs. High Point, 11/11/07

The team scored 50+ in the second half 55 vs. Vanderbilt, 12/30/10

The team scored 60+ in the second half 63 vs. Western Carolina, 12/1/93

The team won by 30-39 points vs. UMBC (30, 74-44), 1/3/10

The team won by 40-49 points vs. Alcorn State (43, 87-44), 12/29/10

The team won by 50-59 points vs. UMBC (53, 89-36), 12/29/97

The team won by 60+ points vs. Southern Miss (65, 105-40), 12/28/04

### A player scored 30+

Monet Tellier, 31 at Maryland, 1/26/12

### A player scored 35+

Brittany Cook, 36 at Miami, 2/11/08

### Two players scored 20+

Uju Ugoka, 28 / Monet Tellier, 23 vs. Wake Forest, 12/22/12

#### Three players scored 20+

Ieva Kublina & Dawn Chriss, 21; Erin Gibson, 20 vs. Old Dominion, 12/3/03

# Two players scored 25+

vs. USC Upstate, 2/2/09

Christi Osborne, 27

Jenny Root, 25 vs. Oklahoma State, 12/20/94

# A player had consecutive 20+ point games

Monet Tellier – 31 vs. William & Mary, 11/21/11 23 at St. Mary's, 11/26/11

#### A player had 20+ points, 10+ rebounds Brittany Cook – 26 points, 14 rebounds vs. Maryland, 2/4/08

A player had 30+ points, 15+ rebounds Utahya Drye – 30 points, 16 rebounds

# A Player scored 20+ points off the bench

# Monet Tellier – 23 points vs. NC State, 2/17/11

Two players had double-doubles Kerri Gardin – 10 points, 21 rebounds; Erin Gibson – 12 points, 11 rebounds vs. Virginia, 2/13/05

#### Individual

Three players had double-doubles

Monet Tellier – 14 points, 10 rebounds; Nikki Davis – 16 points, 12 assists; Alyssa Fenyn – 10 points, 10 rebounds at William & Mary, 12/18/10

#### A player grabbed 15+ rebounds

LaTorri Hines-Allen, 16 vs. Clemson, 2/3/12

# A player grabbed 20+ rebounds

Kerri Gardin, 21 vs. Virginia, 2/13/05

### A player had 10+ assists

Lauren Evans, 10 vs. Longwood, 12/1/12

# A player had 5+ steals

Alyssa Fenyn, 6 vs. NC Central, 12/11/11

# A player had 5+ blocks

Eleanor Brentnall, 6 vs. North Carolina1/10/08

#### A player had 10+ field goals

Uju Ugoka, 13 vs. Wake Forest, 12/22/12

### A player made 10+ free throws

Monet Tellier, 10 at Maryland, 1/26/12

#### A player made 5+ 3-point field goals

Monet Tellier, 5 at Maryland, 1/26/12

# STATISTICAL LEADERS (number of games)

Players	10+ Pts	20+ Pts	30+ Pts	10+ Rebs	15+ Rebs	20+ Rebs	5+ Assts	10+ Assts	5+ Stls	5+ Blks	Double Doubles	Gam Pts	Single ne Lea Reb	ders Asst
A. Wilson	1						2					1	1	6
H. Young														
L. Evans	5						2	1			1	3		4
A. Fenyn	6						4					3	1	8
U. Ugoka	8	2		4							3	5	9	
N. Evans													4	
A. Kiss-Rusk													1	
P. Hadley	1												2	
L. Hall														
T. Campbell	2			1								1	1	3
M. Tellier	19	4					5					12	9	6
A. Lloyd														1

# **RECORD BY STARTERS**

Wilson, Tellier, Fenyn, Campbell, Hadley	0-1
L. Evans, Tellier, Fenyn, Campbell, Hadley	3-2
L. Evans, Tellier, Fenyn, Kiss-Rusk, Hadley	1-1
L. Evans, Tellier, Fenyn, Campbell, Kiss-Rusk	0-1
L. Evans, Tellier, Fenyn, Campbell, Ugoka	2-3
L. Evans, Young, Fenyn, Campbell, Hadley	1-0
L. Evans, Tellier, Young, Campbell, Ugoka	0-2
L. Evans, Lloyd, Fenyn, N. Evans, Ugoka	0-1
L. Evans, Tellier, Fenyn, N. Evans, Ugoka	0-1
L. Evans, Tellier, Fenyn, Kiss-Rusk, Ugoka	0-1
L. Evans, Tellier, Fenyn, Kiss-Rusk, Young	0-1
L. Evans, Tellier, Fenyn, Wilson, Hadley	1-2

GAME-BY-GAME STAF	RTERS					
Date Opponent	Result	Starter	Starter	Starter	Starter	<u>Starter</u>
N9 Old Dominion	L, 35-55	Wilson - G	Tellier - G	Fenyn - G	Campbell - F	Hadley - F
N14 Appalachian State	W, 71-68	L. Evans - G	Tellier - G	Fenyn - G	Campbell - F	Hadley - F
N18 at Michigan State	L, 29-57	L. Evans - G	Tellier - G	Fenyn - G	Campbell - F	Hadley - F
N25 George Washington	W, 50-31	L. Evans - G	Tellier - G	Fenyn - G	Campbell - F	Hadley - F
N28 Wisconsin	W, 47-38	L. Evans - G	Tellier - G	Fenyn - G	Campbell - F	Hadley - F
D1 Longwood	W, 73-58	L. Evans - G	Tellier - G	Fenyn - G	Kiss-Rusk - F	Hadley - F
D5 at Richmond	L, 51-65	L. Evans - G	Tellier - G	Fenyn - G	Campbell - F	Hadley - F
D12 #11/10 Penn State	L, 41-60	L. Evans - G	Tellier - G	Fenyn - G	Kiss-Rusk - F	Hadley - F
D16 Florida Gulf Coast	L, 56-63	L. Evans - G	Tellier - G	Fenyn - G	Campbell - F	Kiss-Rusk - F
D22 Wake Forest *	W, 73-52	L. Evans - G	Tellier - G	Fenyn - G	Campbell - F	Ugoka - F
D28 North Carolina A&T	W, 58-39	L. Evans - G	Tellier - G	Fenyn - G	Campbell - F	Ugoka - F
D30 Hampton	W, 55-45	L. Evans - G	Young - F	Fenyn - G	Campbell - F	Hadley - F
J3 at Virginia *	L, 48-52	L. Evans - G	Tellier - G	Fenyn - G	Campbell - F	Ugoka - F
J3 at Virginia * J6 at North Carolina *	L, 45-48	L. Evans - G	Tellier - G	Fenyn - G	Campbell - F	Ugoka - F
J10 Boston College *	L, 46-53	L. Evans - G	Tellier - G	Fenyn - G	Campbell - F	Ugoka - F
J13 Maryland *	L, 45-74	L. Evans - G	Tellier - G	Young - F	Campbell - F	Ugoka - F
J16 at Duke *	L, 26-58	L. Evans - G	Tellier - G	Young - F	Campbell - F	Ugoka - F
J24 at NC State *	L, 39-58	L. Evans - G	Lloyd - G	Fenyn - G	N. Evans - F	Ugoka - F
J27 at Florida State *	L, 56-70	L. Evans - G	Tellier - G	Fenyn - G	N. Evans - F	Ugoka - F
J31 Clemson *	Ĺ, 37-47	L. Evans - G	Tellier - G	Fenyn - G	Kiss-Rusk - F	Ugoka - F
F3 at Miami *	L, 42-68	L. Evans - G	Tellier - G	Fenyn - G	Kiss-Rusk - F	Young - F
F8 at Georgia Tech *	Ŵ, 63-61	L. Evans - G	Tellier - G	Fenyn - G	Wilson - G	Hadley - F
F10 Virginia *	L, 47-50	L. Evans - G	Tellier - G	Fenyn - G	Wilson - G	Hadley - F
F14 Duke *	Ĺ, 33-77	L. Evans - G	Tellier - G	Fenyn - G	Wilson - G	Hadley - F
F17 at Clemson *				•		,
F22 North Carolina *						
F24 Florida State *						
F28 at Wake Forest *						
M3 Miami *						

VIRGINIA TECH 2012-13 ROSTER											
No.	Name	Cl.	Pos.	Ht.	Hometown/Previous School						
2	Kerry Sarver	Sr.	G	5-5	Leesburg, Va./Loudon County						
3	Aerial Wilson	Sr.	G	5-8	Cocoa, Fla./Rockledge						
4	Hannah Young	Fr.	F	6-1	Newcastle, Australia/St. Francis Xavier College						
10	Lauren Evans	Fr.	G	6-0	Phoenix, Ariz./Hamilton						
12	Rachel Nichols	Sr.	G	5-10	Richmond, Va./Mills E. Godwin						
13	Alyssa Fenyn	Sr.	G	6-0	Newark, N.Y./Newark						
14	Uju Ugoka	Jr.	F	6-1	Lagos, Nigeria/Gulf Coast State						
20	Nia Evans	Jr.	F	6-0	Decatur, Ga./Redan						
21	Alex Kiss-Rusk	Fr.	F	6-4	Montreal, Quebec/Phillips Academy (Mass.)						
22	Porschia Hadley	r-Jr.	F/C	6-3	Montezuma, Ga./Macon County						
23	Larryqua Hall	So.	G	5-10	Marietta, Ga./Hillgrove						
24	Taijah Campbell	Fr.	F	6-3	Ontario, Canada/Pickering						
31	Monet Tellier	Jr.	G	5-11	Charlotte, N.C./East Mecklenburg						
32	Alexis Lloyd	Fr.	G	5-9	Chicago, III./Whitney Young						
33	Kelsey Conyers	So.	G	5-9	Chesterfield, Va./Cosby						

Head Coach: Dennis Wolff (Connecticut, '78) First Year
Assistant Coaches: Billi Godsey (Hofstra, '03), Chantelle Anderson (Vanderbilt, '03),
Thomas Joyce (Boston College, '00)
Director of Basketball Operations: Bill Old (Randolph-Macon, '94)

Video Coordinator: Lisa Strack Strength & Conditioning Coach: Brandon Dillard

Athletic Trainer: Amy Kunigonis

# **HOKIES' PRONUNCIATION GUIDE**

Taijah Campbell	Tay-juh
Alyssa Fenyn	Uh-liss-uh Fuh-nine
Porschia Hadley	Pour-shuh
Larryqua Hall	Luh-ree-qwa
Monet Tellier	Moe-nay Tell-ee-eh
Uju Ugoka	OO-ju OO-go-ka

Chantelle Anderson Shaun-tell

# NCAA NATIONAL RANKING SUMMARY - VIRGINIA TECH (TEAM & INDIVIDUAL, THROUGH 2/14/13)

Virginia Tech Ranking									
Category	Rank	Actual	National Leader	Actual					
Scoring Offense (343 ranked)	339	48.6	Connecticut	83.8					
Scoring Defense (343 ranked)	65	56.1	Connecticut	46.9					
Scoring Margin (343 ranked)	289	-7.5	Connecticut	36.9					
Field-Goal Percentage (343 ranked)	285	35.6	Baylor	50.7					
Field-Goal Percentage Defense (343 ranked)	153	38.2	Connecticut	30.5					
Free-Throw Percentage (343 ranked)	286	64.1	Notre Dame	79.7					
Rebound Margin (343 ranked)	174	0.0	Liberty	17.4					
Three-Point Field Goals Per Game (343 ranked)	330	2.5	Creighton	9.5					
Three-Point Field-Goal Percentage (252 ranked)			Duke	42.9					
Won-Lost Percentage (343 ranked)	275	33.3	Baylor, UConn, Duke, Notre I	Dame 95.8					
Assists Per Game (343 ranked)	241	11.6	Baylor	21.6					
Blocked Shots Per Game (343 ranked)	106	3.8	High Point	7.8					
Steals Per Game (343 ranked)	309	6.5	North Carolina	14.2					
Turnovers Per Game (343 ranked)	190	17.6	Villanova	11.2					
Personal Fouls Per Game (343 ranked)	256	17.4	N.C. Central	10.3					
Assist Turnover Ratio (343 ranked)	229	0.66	Baylor	1.58					
Turnover Margin (343 ranked)	254	-1.96	Kentucky	8.8					
Three Pt FG Defense (343 ranked)	302	33.5	Stanford	23.6					

Category	Player	Rank	Actual	National Leader	Actual
Points Per Game (250 ranked)				Jerica Coley, FlaInt	25.4
Rebounds Per Game (250 ranked)				Artemis Spanou, RMorrs	15.0
Assists Per Game (250 ranked)				Haley Steed, BYU	7.8
Blocked Shots Per Game (250 ranked)				Cheyenne Parker, HighPt	4.38
Steals Per Game (250 ranked)				Jocelyn Floyd, Duqsne	5.09
Field-Goal Percentage (250 ranked)				Stefanie Dolson, UConn	62.7
Free-Throw Percentage (250 ranked)	Monet Tellier	229	73.3	G. Washington, SHeart	95.3
Three-Point Field-Goal Percentage (250	ranked)			K. Mosqueda-Lewis, UConn	49.3
Three-Point Field Goals Per Game (250	ranked)			Morgan Eye, Mo.	3.8
Assist Turnover Ratio (250 ranked)				Adrienne Pratcher, TexA&N	1 2.9
Double Doubles (30 ranked)				Chastity Gooch, W.Ky	20.0
				Cheyenne Parker, HighPt	20.0
				Artemis Spanou, RMorrs	20.0
Triple Doubles (30 ranked)				Chelsea Hopkins, SDSt	3.0

AF	POLL		
Rk	Team	Record	Pts
1	Baylor (37)	22-1	997
2	Notre Dame	22-1	954
3	Connecticut (3)	22-1	929
4	Stanford	22-2	865
5	Duke	21-1	843
6	California	21-2	806
7	Maryland	19-3	753
8	Penn State	20-3	697
9	Kentucky	21-3	657
10	Louisville	20-4	578
11	Texas A&M	19-5	576
12	Tennessee	19-5	575
13	Georgia	20-4	505
14	North Carolina	22-3	471
15	UCLA	19-4	451
16	South Carolina	20-4	412
17	Dayton	21-1	398
18	Purdue	18-5	318
19	Florida State	19-4	266
20	Delaware	20-3	217
21	Colorado	18-5	188
22	Oklahoma	18-5	187
23	Syracuse	19-3	105
24	Iowa State	17-5	75
25	Oklahoma State	16-6	49

Others receiving votes: Green Bay 43, Nebraska 24, Michigan 11, Toledo 9, West Virginia 8, Michigan State 8, Duquesne 5, Southern Methodist 5, Washington 4, LSU 4, San Diego State 2, UTEP 2, Wyoming 2, DePaul 1

ECDAL	/USA TODAY COACHES POLL
FZFN	/USA TODAY COACHES POLL
	, 00, (100, (100, (01120 1022

Rk	Team	Record	Pts
1	Baylor (26)	22-1	768
2	Connecticut (4)	22-1	742
3	Notre Dame (1)	23-1	722
4	Duke	22-1	670
5	Stanford	22-2	658
6	California	21-2	623
7	Kentucky	21-3	564
8	Maryland	19-4	553
9	Penn State	20-3	542
10	Tennessee	19-5	454
11	Louisville	20-5	412
12	Georgia	20-4	407
13	Texas A&M	19-5	403
14	South Carolina	20-4	390
15	Dayton	21-1	374
16	UCLA	19-4	305
17	North Carolina	22-3	277
18	Purdue	18-5	255
19	Oklahoma	18-5	216
20	Florida State	19-4	196
21	Syracuse	19-3	149
22	Delaware	20-3	106
23	Iowa State	17-5	86
24	Oklahoma State	16-6	81
25	Colorado	18-5	60

Others receiving votes: Green Bay 31, Texas Tech 12, Kansas 5, Nebraska 4, Princeton 3, San Diego State 2, West Virginia 2, UTEP 1, South Florida 1, Southern Methodist 1

# **ACC STATISTICAL LEADERS - OVERALL**

(through 2/14/13, must have played 75% of games)

SCORING	rank	actual
Tianna Hawkins (MD)	1st	19.5
Monet Tellier	19th	12.6
FREE THROW PERCENTAGE	rank	actual
Stefanie Yderstrom (Miami)	1st	.881
Monet Tellier	15th	.733

League Leader Italicized

# **ACC STATISTICAL LEADERS - ACC**

(through 2/14/13, must have played 75% of games)

SCORING	rank	actual
Tianna Hawkins (MD)	1st	20.1
Monet Tellier	16th	13.2
Uju Ugoka	17th	13.1
REBOUNDS	rank	actual
Alyssa Thomas (MD)	1st	11.2
Uju Ugoka	7th	8.5
STEALS	rank	actual
Chelsea Gray (Duke)	1st	4.1
Monet Tellier	13th	1.8
THREE POINT FG PCT	rank	actual
Chloe Wells (Duke)	1st	.469
Monet Tellier	15th	.333
OFFENSIVE REBOUNDS	rank	actual
Tianna Hawkins (MD)	1st	4.8
Uju Ugoka	6th	3.3
DEFENSIVE REBOUNDS	rank	actual
Alyssa Thomas (MD)	1st	8.5
Uju Ugoka	7th	5.2

VIRGINIA TECH'S RECORD WHEN:	
Virginia Tech wins the tip	5-6 3-10
Opponent wins the tip Virginia Tech scores first	3-10
Opponent scores first	5-10
Leading at halftime	4-1
Trailing at halftimeTied at halftime	4-14 0-1
Playing at home	7-8
Playing on the road	1-8
Playing at a neutral site In overtime games	
Games are decided by 5 or fewer points	2-3
Decided by 6-10 points	2-3
Decided by 11-15 points	_ 1-2 2-3
Decided by 16-19 points Decided by 20+ points	2-5 1-5
Virginia Tech scores 59 or fewer points	4-16
Scores 60-69 points	_ 1-0
Scores 70-79 points Scores 80-89 points	3-0
Scores 90+ points	
Opponent scores 59 or fewer points	6-9
Scores 60-69 points	_ 2-4
Scores 70-79 points Scores 80-89 point	_ 0-3
Scores 90+ points	
Virginia Tech has more rebounds	7-5
Opponent has more rebounds	0-11 1-0
Even on rebounds	3-0
Shoots 40-49.9%	_ 3-2
Shoots 30-39.9%	_ 2-5
Shoots less than 30% Opponent shoots more than 50% from the field	0-9 0-1
Shoots 40-49.9%	2-5
Shoots 30-39.9%	3-10
Shoots less than 30%	_ 3-0
Virginia Tech shoots more than 50% from 3 Shoots 40-49.9%	_ 2-0 1-3
Shoots 30-39.9%	2-2
Shoots less than 30%	3-11
Opponent shoots more than 50% from 3 Shoots 40-49.9%	_ 0-3 2-2
Shoots 30-39.9%	4-4
Shoots less than 30%	2-7
Virginia Tech shoots at least 80% from the line Shoots 70-79.9%	<del>1-3</del> 3-2
Shoots 60-69.9%	3-6
Shoots less than 60%	_ 1-5
Opponent shoots at least 80% from the line	_ 1-2
Shoots 70-79.9% Shoots 60-69.9%	2-5 1-5
Shoots less than 60%	4-4
Virginia Tech has fewer than 10 assists	0-10
Has 10-15 assists	_ 4-6 4-0
Has 16+ assists Opponent has fewer than 10 assists	4-0 5-5
Has 10-15 assists	3-8
Has 16+ assists	0-3
Virginia Tech commits fewer than 10 turnovers Commits 10-15	3-5
Commits 16+	5-11
Opponent commits fewer than 10 turnovers	0-1
Commits 10-15	_ 4-6 4-9
Virginia Tech has at least 10 steals	4-9 0-3
Has fewer than 10 steals	8-13
Opponent has at least 10 steals	2-7
Has fewer than 10 steals Playing on Monday	6-9
Tuesday	
Wednesday	2-3
Thursday	0-5
FridaySaturday	_ <sup>2-1</sup> 2-0
Sunday	2-7
Playing in November	3-2
December	_ 4-3
January February	0-8 1-3
March	_ 1 3
Wearing white	7-6
Maroon Orange	0-4 1-4
White/Pink	1-4 0-2

# **VIRGINIA TECH HEAD COACH DENNIS WOLFF**



# **DENNIS WOLFF**

Head Coach - Second Season Connecticut, 1978

Dennis Wolff was named the sixth head women's basketball coach at Virginia Tech on March

**EDUCATION** 

Connecticut \_

22, 2011.

In his inaugural season with the Hokies, Wolff

guided Virginia Tech to an improved ACC record that featured a milestone win over then-ranked No. 8 Maryland. Tech's win over the 2012 ACC Champion Terrapins marked the first time in over a decade that the Hokies have defeated a team ranked eighth or better and just the third time in team history.

Prior to accepting the women's head coaching position, Wolff served one season as the Director of Men's Basketball Operations & Assistant to the Head Coach for the Virginia Tech men's basketball program. He assisted head coach Seth Greenberg in the day-to-day operations of the basketball program and also took on additional duties to better reflect a change in NCAA rules governing the operations position.

Before coming to Virginia Tech, Wolff served as the head men's basketball coach at Boston University from 1994-2009. Under Wolff's guidance, the Terriers won three straight conference titles (2002-2004) and made four consecutive postseason appearances (2002-05) for the first time in school history. He was a three-time America East Coach of the Year and a two-time NABC District 1 Coach of the Year selection.

# THE WOLFF FILE

### **HEAD COACH EXPERIENCE** at Connecticut College (Men's) 30-18 (2) at Boston University (Men's) 247-197 (15)

at Virginia Tech 7-23 (1) 284-238 (18) Career \_

1978

# CAREER COACHING RECORDS

AREER COACHING RECORDS	
1981 - Connecticut College	16-8
1982 - Connecticut College	14-10
1995 - Boston University	15-16
1996 - Boston University	18-11
1997 - Boston University	25-5
1998 - Boston University	19-11
1999 - Boston University	9-18
2000 - Boston University	7-22
2001 - Boston University	14-14
2002 - Boston University	22-10
2003 - Boston University	20-11
2004 - Boston University	23-6
2005 - Boston University	20-9
2006 - Boston University	12-16
2007 - Boston University	12-18
2008 - Boston University	14-17
2009 - Boston University	17-13
2011 - Virginia Tech	7-23

"I am very excited that Dennis Wolff has accepted our offer to become the head women's basketball coach at Virginia Tech," said Tech Director of Athletics Jim Weaver. "Coach Wolff has a great history of successful head coaching experience, and I have had the opportunity to get to know and observe him during this academic year. I believe he fits very nicely into the Virginia Tech athletics family and that he will return our women's program to the winning ways of recent years."

Wolff was 247-197 (.556) in 15 years at BU, and is the school's all-time leader in victories. Including two years at Connecticut College in the early 1980s, Wolff is 277-215 (.563) in 17 years as a head coach.

Wolff arrived at BU following a four-year (1990-94) stint as an assistant coach under head coach Jeff Jones at the University of Virginia. Prior to his tenure at Virginia, Wolff spent four years (1985-89) as an assistant coach at Wake Forest and one year (1989-90) at Southern Methodist University.

Wolff began his coaching career at Trinity College, a Division III school in Hartford, Conn., where he served as an assistant from 1978-80. At the age of 25, he was named the head coach at Connecticut College and guided the Camels to a two-year mark of 30-18, including a successful 16-8 record in 1980-81, his first year as a head coach. In 1982, he began his first of three years as an assistant coach at St. Bonaventure. In the last year, Wolff has been involved in the USO Operation Hardwood in Iraq and the USO Operation Hoop Talk in Afghanistan.

A 1978 graduate of the University of Connecticut, Wolff was a two-year letterman under head coaches Dee Rowe and Dom Perno after transferring from Louisiana State University in 1975. A native of New York City, Wolff was a standout guard for Holy Cross High School. In recognition of his scholastic efforts, Wolff has since been inducted into the Holy Cross Athletic Hall of Fame.

Wolff and his wife JoAnn have three children: Nicole, Matt, and Michael. Nicole, the 2002 McDonald's National Player of the Year, played basketball at the University of Connecticut. Matt played basketball at Boston University and Michael plays ice hockey for Brown.





# KERRY **SARVER**

Guard • 5'5" • Senior Leesburg, Va. • Loudoun County High School

# **CAREER/SEASON HIGHS**

Career: 2 vs. Wake Forest (12/22/12)

Season: same

Rebounds

Career: 1 (5x) last vs. NC A&T (12/28/12)

Season: 1 (2x) last vs. NC A&T (12/28/12)

Career: 1 (2x) last vs. Virginia (2/19/12) Season:

Career: Season:

Steals

Career: Season:

**Field Goals** 

Career: Season:

Field Goal Att.

Career: 4 at Wake Forest (2/26/12)

Season:

3-Point Field Goals

Career: Season:

3-Point Field Goal Att.

Career: 2 at Wake Forest (2/26/12)

Season:

**Free Throws** 

Career: 2 vs. Wake Forest (12/22/12)

Season:

Free Throw Att. Career: 2 vs. Wake Forest (12/22/12)

Season:

Minutes Played

Career: 5 at Wake Forest (2/26/12) Season: 2 vs. NC A&T (12/28/12)

GA	ME-BY-GAME ST	ATISTICS												
Date	Opponent	GS FG-FGA	3FG-FGA	FT-FTA	Off	Def	Tot	PF	TP	Α	то	В	s	Min
N9	Old Dominion			Did	Not	Play								
N14	Appalachian State			Did	Not	Play								
N18	at Michigan State	0-0	0-0	0-0	0	0	0	0	0	0	0	0	0	1
N25	George Washington	0-0	0-0	0-0	0	0	0	0	0	0	0	0	0	0+
N28	Wisconsin			Did	Not	Play								
D1	Longwood	0-0	0-0	0-0	0	0	0	0	0	0	0	0	0	1
D5	at Richmond			Did	Not	Play								
D12	Penn State			Did	Not	Play								
D16	Florida Gulf Coast			Did	Not	Play								
D22	Wake Forest *	0-0	0-0	2-2	0	1	1	0	2	0	1	0	0	1
D28	North Carolina A&T	0-0	0-0	0-0	0	1	1	0	0	0	0	0	0	2
D30	Hampton	0-0	0-0	0-0	0	0	0	0	0	0	0	0	0	0+
J3	at Virginia *			Did	Not	Play								
J6	at North Carolina *			Did	Not	Play								
J10	Boston College *			Did	Not	Play								
J13	Maryland *			Did	Not	Play								
J16	at Duke *	0-0	0-0	0-0	0	0	0	0	0	0	0	0	0	0+
J24	at NC State *			Did	Not	Play								
J27	at Florida State *			Did	Not	Play								
J31	Clemson *			Did	Not	Play								
F3	at Miami *			Did	Not	Play								
F8	at Georgia Tech *			Did	Not	Play								
F10	Virginia *			Did	Not	Play								
F14	Duke *			Did	Not	Play								
F17	at Clemson *													
F22	North Carolina *													
F24	Florida State *													
F28	at Wake Forest *													
M3	Miami *													

										3pt FG	is .					Rebo	ounds	;								
Year		GΡ	GS	Min	Avg	FG	FGA	Pct	FG	FGA	Pct	FT	FTA	Pct	Off	Def	Tot	Avg	PF	FO	Α	TO	Blk	Stl	Pts	Avg
2011-	12	11	0	23	2.1	0	10	.000	0	5	.000	0	1	.000	0	3	3	0.3	1	0	2	4	0	0	0	0.0
2012-	13	7	0	5	0.7	0	0	.000	0	0	.000	2	2	1.000	0	2	2	0.3	0	0	0	1	0	0	2	0.3
TOTAL	_	18	0	28	1.6	0	10	.000	0	5	.000	2	3	.667	0	5	5	0.3	1	0	2	5	0	0	2	0.1

CADEED	STATISTICS -	ACC ONLY
LARFER	NIAIINII N	

									3pt F0	is .					Rebo	ounds	;								
Year	GP	GS	Min	Avg	FG	FGA	Pct	FG	FGA	Pct	FT	FTA	Pct	Off	Def	Tot	Avg	PF	FO	Α	TO	Blk	Stl	Pts	Avg
2011-12	8	0	20	2.5	0	9	.000	0	4	.000	0	1	.000	0	2	2	0.3	1	0	1	3	0	0	0	0.0
2012-13	2	0	1	0.5	0	0	.000	0	0	.000	2	2	1.000	0	1	1	0.5	0	0	0	1	0	0	2	1.0
TOTAL	10	0	21	2.1	0	9	.000	0	4	.000	2	3	.667	0	3	3	0.3	1	0	1	4	0	0	2	0.2





# **AERIAL WILSON**

Guard • 5'8" • Senior Cocoa, Fla. • Rockledge High School

# **CAREER/SEASON HIGHS**

Career: 24 at Clemson (1/2/12) Season: 11 at Georgia Tech (2/8/13)

Career: 6 (3x) last vs. Virginia (2/19/12) Season: 5 vs. Duke (2/14/13)

Career: 8 vs. Alcorn State (12/29/10) Season: 6 (2x) last vs. Wake Forest (12/22/12)

Career: 1 (5x) last vs. Wake Forest (12/22/12)

Season: 1 (2x) last vs. Wake Forest (12/22/12)

Career: 5 (2x) last at Wake Forest (1/13/11)

Season: 2 at NC State (1/24/13)

**Field Goals** 

Career: 9 vs. Boston College (2/13/12) Season: 4 (2x) last at Georgia Tech (2/8/13)

Field Goal Att.

Career: 27 at Duke (2/15/12) Season: 9 vs. Old Dominion (11/9/12)

3-Point Field Goals

Career: 4 vs. Clemson (2/3/12)

Season: 3 at Georgia Tech (2/8/13)

3-Point Field Goal Att.

Career: 15 vs. Clemson (2/3/12)

Season: 4 (2x) last at Georgia Tech (2/8/13)

Free Throws Career: 8 at Clemson (1/2/12) Season: 2 (2x) last vs. Virginia (2/10/13)

Free Throw Att.

Career: 12 at Clemson (1/2/12)

Season: 2 (3x) last vs. Virginia (2/10/13)

**Minutes Played** 

Career: 45 vs. Clemson (2/3/12) Season: 31 at Georgia Tech (2/8/13)

Date	Opponent	GS FG-FGA	3FG-FGA	FT-FTA	Off	Def	Tot	PF	TP	Α	то	В	s	Min
N9	Old Dominion	* 1-9	0-2	0-0	0	0	0	2	2	2	3	0	1	25
N14	Appalachian State	4-7	1-3	0-0	0	1	1	3	9	2	3	0	1	29
N18	at Michigan State	3-7	2-4	0-0	1	1	2	5	8	1	3	0	1	26
N25	George Washington	0-2	0-1	0-0	0	1	1	4	0	3	2	1	0	22
N28	Wisconsin	0-3	0-1	0-0	0	3	3	0	0	1	3	0	0	12
D1	Longwood	0-1	0-0	0-0	0	1	1	4	0	0	2	0	0	6
D5	at Richmond	0-2	0-0	0-0	0	1	1	0	0	1	2	0	0	9
D12	Penn State	0-3	0-1	2-2	1	2	3	1	2	3	4	0	1	20
D16	Florida Gulf Coast	0-3	0-0	0-2	0	0	0	3	0	6	1	0	0	29
D22	Wake Forest *	1-5	0-1	0-0	3	0	3	3	2	6	1	1	0	18
D28	North Carolina A&T	1-3	0-2	0-0	0	1	1	1	2	2	4	0	0	17
D30	Hampton	0-2	0-1	0-0	0	0	0	1	0	1	2	0	0	9
J3	at Virginia *	1-3	0-0	0-0	0	2	2	3	2	2	2	0	0	20
J6	at North Carolina *	1-2	0-0	0-0	1	0	1	2	2	2	0	0	1	13
J10	Boston College *	0-1	0-1	0-0	0	0	0	1	0	1	0	0	0	4
J13	Maryland *	1-2	0-1	0-0	0	2	2	1	2	3	1	0	1	15
J16	at Duke *	0-0	0-0	0-0	0	1	1	1	0	0	3	0	0	12
J24	at NC State *	1-6	0-3	0-0	1	0	1	2	2	3	0	0	2	20
J27	at Florida State *	0-1	0-1	0-0	0	0	0	2	0	3	0	0	1	11
J31	Clemson *	0-3	0-1	0-0	0	0	0	0	0	0	0	0	0	13
F3	at Miami *	1-3	0-1	0-0	0	1	1	1	2	0	2	0	0	16
F8	at Georgia Tech *	* 4-8	3-4	0-0	0	2	2	2	11	1	4	0	1	31
F10	Virginia *	* 3-7	1-1	2-2	1	3	4	3	9	1	1	0	0	30
F14	Duke *	* 1-8	0-0	0-1	2	3	5	1	2	1	2	0	1	26
F17	at Clemson *													
F22	North Carolina *													
F24	Florida State *													
F28	at Wake Forest *													
M3	Miami *													

# **CAREER STATISTICS**

									3pt FG	is .					Rebo	ounds									
Year	GP	GS	Min	Avg	FG	FGA	Pct	FG	FGA	Pct	FT	FTA	Pct	Off	Def	Tot	Avg	PF	FO	Α	TO	Blk	Stl	Pts	Avg
2009-10	25	0	256	10.2	21	70	.300	4	18	.222	17	26	.654	8	9	17	0.7	27	0	15	33	0	6	63	2.5
2010-11	30	5	567	18.9	54	169	.320	11	46	.239	27	50	.540	14	33	47	1.6	39	0	52	60	0	31	146	4.9
2011-12	30	29	1068	35.6	139	408	.341	35	127	.276	49	85	.576	16	56	72	2.4	83	1	87	91	3	41	362	12.1
2012-13	24	4	433	18.0	23	91	.253	7	29	.241	4	7	.571	10	25	35	1.5	46	1	45	45	2	11	57	2.4
TOTAL	109	38	2324	21.3	237	738	.321	57	220	.259	97	168	.577	48	123	171	1.6	195	2	199	229	5	89	628	5.8

# **CAREER STATISTICS • ACC ONLY**

PAGE 8

									3pt FG	is .					Rebo	unds									
Year	GP	GS	Min	Avg	FG	FGA	Pct	FG	FGA	Pct	FT	FTA	Pct	Off	Def	Tot	Avg	PF	FO	Α	TO	Blk	Stl	Pts	Avg
2009-10	11	0	104	9.5	7	24	.292	1	4	.250	4	6	.667	2	3	5	0.5	9	0	3	14	0	0	19	1.7
2010-11	14	4	270	19.3	22	73	.301	5	25	.200	2	8	.250	9	14	23	1.6	18	0	16	26	0	15	51	3.6
2011-12	16	16	566	35.4	80	244	.328	23	83	.277	25	45	.556	8	24	32	2.0	47	1	34	38	2	25	208	13.0
2012-13	13	3	229	17.6	14	49	.286	4	14	.286	2	3	.667	8	14	22	1.7	22	0	23	16	1	7	34	2.6
TOTAL	54	23	1169	21.6	123	390	.315	33	126	.262	33	62	.532	27	55	82	1.5	96	1	76	94	3	47	312	5.8

www.hokiesports.com





# HANNAH YOUNG

Forward • 6'1" • Freshman Newcastle, Australia • St. Francis Xavier College

# **CAREER/SEASON HIGHS**

Career: 6 at Florida State (1/27/13)

Season: same

Rebounds

Career: 6 vs. Maryland (1/13/13)

Season: same

Career: 3 at Miami (2/3/13)

Season: same

Career: 2 vs. Duke (2/14/13)

Season: same

Career: 4 vs. Hampton (12/30/12)

Season: same

**Field Goals** 

Career: 2 (3x) last vs. Duke (2/14/13) Season: samé

Field Goal Att.

Career: 10 vs. Duke (2/14/13) Season: same

3-Point Field Goals

Career: 2 at Florida State (1/27/13)

Season: same

3-Point Field Goal Att.

Career: 4 (2x) last vs. Duke (2/14/13)

Season: samé

Free Throws Career: 2 vs. Hampton (12/30/12)

Season: same

Free Throw Att.

Career: 2 vs. Hampton (12/30/12)

Season: same

Minutes Played Career: 29 (2x) last vs. Duke (2/14/13)

Season: same

GA	ME-BY-GAME ST	ATI	STICS												
Date	Opponent	GS	FG-FGA	3FG-FGA	FT-FTA	Off	Def	Tot	PF	TP	Α	то	В	s	Min
D22	Wake Forest *		0-2	0-2	0-0	0	0	0	1	0	1	2	0	0	10
D28	North Carolina A&T		0-1	0-1	0-0	0	1	1	1	0	0	2	0	0	5
D30	Hampton	*	0-2	0-1	2-2	1	2	3	4	2	1	0	0	4	21
J3	at Virginia *		0-1	0-0	0-0	1	3	4	2	0	2	0	0	1	27
J6	at North Carolina *		0-0	0-0	0-0	1	1	2	0	0	0	2	0	1	16
J10	Boston College *		0-1	0-1	0-0	0	0	0	2	0	0	0	0	0	6
J13	Maryland *	*	0-2	0-1	0-0	2	4	6	2	0	2	1	0	0	24
J16	at Duke *	*	1-2	0-0	0-0	1	4	5	0	2	0	7	1	1	23
J24	at NC State *		1-4	1-2	0-0	1	3	4	2	3	2	4	1	1	28
J27	at Florida State *		2-4	2-2	0-0	1	1	2	3	6	2	3	1	1	29
J31	Clemson *		2-5	1-4	0-1	1	3	4	2	5	2	5	0	0	26
F3	at Miami *	*	0-4	0-2	0-0	1	1	2	2	0	3	3	0	0	27
F8	at Georgia Tech *		1-2	0-1	0-0	0	1	1	2	2	2	4	0	1	16
F10	Virginia *		0-3	0-1	0-0	2	3	5	1	0	2	0	1	0	19
F14	Duke *		2-10	1-4	0-0	1	1	2	2	5	1	1	2	0	29
F17	at Clemson *														
F22	North Carolina *														
F24	Florida State *														
F28	at Wake Forest *														
M3	Miami *														

# **CAREER STATISTICS**

									3pt FG	is .					Rebo	ounds	;								
Year	GP	GS	Min	Avg	FG	FGA	Pct	FG	FGA	Pct	FT	FTA	Pct	Off	Def	Tot	Avg	PF	FO	Α	TO	Blk	Stl	Pts	Avg
2012-13	15	4	306	20.4	9	43	.209	5	22	.227	2	3	.667	13	28	41	2.7	26	0	20	34	6	10	25	1.7
TOTAL	15	4	306	20.4	9	43	.209	5	22	.227	2	3	.667	13	28	41	2.7	26	0	20	34	6	10	25	1.7

# **CAREER STATISTICS • ACC ONLY**

									зрт ғс	ıS					Kebc	unas									
Year	GP	GS	Min	Avg	FG	FGA	Pct	FG	FGA	Pct	FT	FTA	Pct	Off	Def	Tot	Avg	PF	FO	Α	TO	Blk	Stl	Pts	Avg
2012-13	13	3	280	21.5	9	40	.225	5	20	.250	0	1	.000	12	25	37	2.8	21	0	19	32	6	6	23	1.8
TOTAL	13	3	280	21.5	9	40	.225	5	20	.250	0	1	.000	12	25	37	2.8	21	0	19	32	6	6	23	1.8



# LAUREN EVANS Guard • 6'0" • Freshman

Phoenix, Ariz. • Hamilton High School

# **CAREER/SEASON HIGHS**

Career: 13 vs. Virginia (2/10/13) Season: same

Rebounds

Career: 5 vs. Wisconsin (11/28/12)

Season: same

Career: 10 vs. Longwood (12/1/12)

Season: same

Career: 2 vs. Hampton (12/30/12)

Season: same

Career: 3 (2x) last at North Carolina (1/6/13)

Field Goals

Career: 5 (2x) last at Miami (2/3/13) Season: same

Field Goal Att.

Career: 15 vs. Florida Gulf Coast (12/16/12)

Season: same

**3-Point Field Goals** 

Career: 2 vs. Virginia (2/10/13)

3-Point Field Goal Att.

Career: 3 (2x) last vs. Virginia (2/10/13) Season: same

Career: 4 at Richmond (12/5/12)

Season: same

Free Throw Att.

Career: 5 at Richmond (12/5/12)

Season: same

**Minutes Played** 

Career: 40 vs. Hampton (12/30/12)

Season: same

GA	ME-BY-GAME ST	ΆΤΙ	STICS												
Date	Opponent	GS	FG-FGA	3FG-FGA	FT-FTA	Off	Def	Tot	PF	TP	Α	то	В	s	Min
N9	Old Dominion		1-5	0-0	1-2	0	0	0	1	3	0	2	0	2	24
N14	Appalachian State	*	0-2	0-0	2-2	0	0	0	0	1	0	0	0	0	14
N18	at Michigan State	*	2-5	0-1	0-0	0	3	3	1	4	0	2	0	0	32
N25	George Washington	*	0-2	0-1	0-0	0	1	1	0	0	0	2	0	1	16
N28	Wisconsin	*	2-4	0-1	1-3	1	4	5	3	5	0	2	0	0	34
D1	Longwood	*	4-8	0-0	2-2	2	1	3	1	10	10	5	1	2	38
D5	at Richmond	*	4-8	0-0	4-5	0	2	2	3	12	2	1	1	2	37
D12	Penn State	*	2-3	0-1	0-0	0	2	2	3	4	0	1	1	1	26
D16	Florida Gulf Coast	*	5-15	0-2	0-0	0	1	1	5	10	2	1	0	2	31
D22	Wake Forest *	*	1-3	0-0	0-0	0	2	2	3	2	6	1	0	0	28
D28	North Carolina A&T	*	3-9	0-0	0-0	2	0	2	4	6	4	1	0	2	31
D30	Hampton	*	4-8	1-1	0-0	0	4	4	3	9	2	1	2	3	40
J3	at Virginia *	*	0-1	0-0	0-0	0	1	1	0	0	0	4	0	0	15
J6	at North Carolina *	*	3-6	0-0	0-0	2	1	3	3	6	3	3	0	3	27
J10	Boston College *	*	1-6	0-1	0-0	1	1	2	1	2	1	3	0	2	36
J13	Maryland *	*	1-4	0-1	0-0	1	0	1	0	2	0	1	0	1	24
J16	at Duke *	*	0-1	0-0	0-0	0	1	1	1	0	1	3	0	0	14
J24	at NC State *	*	1-3	0-1	0-0	1	2	3	1	2	1	2	0	2	17
J27	at Florida State *	*	3-4	0-0	0-0	0	1	1	2	6	0	3	0	2	15
J31	Clemson *	*	2-7	0-3	0-0	1	2	3	0	4	1	1	1	0	22
F3	at Miami *	*	5-10	0-2	2-2	1	1	2	2	12	1	1	1	2	33
F8	at Georgia Tech *	*	3-6	0-0	0-2	0	3	3	3	6	4	0	1	0	37
F10	Virginia *	*	4-9	2-3	3-4	0	2	2	3	13	0	1	0	0	36
F14	Duke *	*	3-9	0-2	0-0	1	1	2	3	6	0	4	0	2	31
F17	at Clemson *														
F22	North Carolina *														
F24	Florida State *														
F28	at Wake Forest *														
M3	Miami *														

									3pt FG	as .					Rebo	ounds									
Year	GP	GS	Min	Avg	FG	FGA	Pct	FG	FGA	Pct	FT	FTA	Pct	Off	Def	Tot	Avg	PF	FO	Α	TO	Blk	Stl	Pts	Avg
2012-13	24	23	658	27.4	54	138	.391	3	20	.150	15	22	.682	13	36	49	2.0	46	1	38	45	8	29	126	5.3
TOTAL	24	23	658	27.4	54	138	.391	3	20	.150	15	22	.682	13	36	49	2.0	46	1	38	45	8	29	126	5.3

CADEEL	CTATI	CTICC - I	ACC ONLLY
CAREER	(	511C5 ' <i>F</i>	ACC ONLY

									3pt FG	is .					Rebo	unds									
Year	GP	GS	Min	Avg	FG	FGA	Pct	FG	FGA	Pct	FT	FTA	Pct	Off	Def	Tot	Avg	PF	FO	Α	TO	Blk	Stl	Pts	Avg
2012-13	13	13	335	25.8	27	69	.391	2	13	.154	5	8	.625	8	18	26	2.0	22	0	18	27	3	14	61	4.7
TOTAL	13	13	335	25.8	27	69	391	2	13	154	5	8	625	8	18	26	2.0	22	Ω	18	27	3	14	61	47



# RACHEL NICHOLS

Guard • 5'10" • Senior Richmond, Va. • Mills E. Godwin High School

# **CAREER/SEASON HIGHS**

Career: 2 (2x) last vs. Hampton (12/30/12) Season: 2 vs. Hampton (12/30/12)

Career: 1 (4x) last vs. Longwood (12/1/12) Season: 1 vs. Longwood (12/1/12)

**Assists** Career:

Season:

**Blocks** Career: Season:

Steals Career: Season:

**Field Goals** 

Career: 1 vs. NC Central (12/11/11)

Season:

Career: 1 (3x) last at Wake Forest (2/26/12) Season:

3-Point Field Goals

Career: Season:

3-Point Field Goal Att.

Career: 1 (2x) last at Duke (1/16/13)

Season: 1 at Duke (1/16/13)

Free Throws Career: 2 vs. Hampton (12/30/12)

Season: same

Free Throw Att.

Career: 2 vs. Hampton (12/30/12)

Season: same

**Minutes Played** Career: 3 (2x) last at Wake Forest (2/26/12) Season: 2 (2x) last vs. N.C. A&T (12/28/12)

GA	ME-BY-GAME ST	ATISTICS												
Date	Opponent	GS FG-FGA	3FG-FGA	FT-FTA	Off	Def	Tot	PF	TP	Α	то	В	S	Min
N9	Old Dominion			Did	Not	Play								
N14	Appalachian State			Did	Not	Play								
N18	at Michigan State	0-0	0-0	0-0	0	0	0	0	0	0	0	0	0	2
N25	George Washington	0-0	0-0	0-0	0	0	0	0	0	0	0	0	0	0+
N28	Wisconsin			Did	Not	Play								
D1	Longwood	0-0	0-0	0-0	0	1	1	0	0	0	0	0	0	1
D5	at Richmond			Did	Not	Play								
D12	Penn State			Did	Not	Play								
D16	Florida Gulf Coast			Did	Not	Play								
D22	Wake Forest *	0-0	0-0	0-0	0	0	0	0	0	0	0	0	0	1
D28	North Carolina A&T	0-0	0-0	0-0	0	0	0	0	0	0	0	0	0	2
D30	Hampton	0-0	0-0	2-2	0	0	0	0	2	0	0	0	0	0+
J3	at Virginia *			Did	Not	Play								
J6	at North Carolina *			Did	Not	Play								
J10	Boston College *			Did	Not	Play								
J13	Maryland *			Did	Not	Play								
J16	at Duke *	0-1	0-1	0-0	0	0	0	0	0	0	0	0	0	0+
J24	at NC State *			Did	Not	Play								
J27	at Florida State *			Did	Not	Play								
J31	Clemson *			Did	Not	Play								
F3	at Miami *			Did	Not	Play								
F8	at Georgia Tech *			Did	Not	Play								
F10	Virginia *			Did	Not	Play								
F14	Duke *			Did	Not	Play								
F17	at Clemson *													
F22	North Carolina *													
F24	Florida State *													
F28	at Wake Forest *													
M3	Miami *													

# **CAREER STATISTICS**

									3pt FG	is					Rebo	ounds	;								
Year	GP	GS	Min	Avg	FG	FGA	Pct	FG	FGA	Pct	FT	FTA	Pct	Off	Def	Tot	Avg	PF	FO	Α	TO	Blk	Stl	Pts	Avg
2011-12	10	0	17	1.7	1	3	.333	0	1	.000	0	0	.000	1	2	3	0.3	1	0	0	1	0	0	2	0.2
2012-13	7	0	6	0.9	0	1	.000	0	1	.000	2	2	1.000	0	1	1	0.1	0	0	0	0	0	0	2	0.3
TOTAL	17	0	23	1.4	1	4	.250	0	2	.000	2	2	1.000	1	3	4	0.2	1	0	0	1	0	0	4	0.2

# **CAREER STATISTICS • ACC ONLY**

									3pt FG	is					Rebo	unds	;								
Year	GP	GS	Min	Avg	FG	FGA	Pct	FG	FGA	Pct	FT	FTA	Pct	Off	Def	Tot	Avg	PF	FO	Α	TO	Blk	Stl	Pts	Avg
2011-12	9	0	15	1.7	0	2	.000	0	1	.000	0	0	.000	1	2	3	0.3	1	0	0	1	0	0	0	0.0
2012-13	2	0	1	0.5	0	1	.000	0	1	.000	0	0	.000	0	0	0	0.0	0	0	0	0	0	0	0	0.0
TOTAL	11	0	16	1.5	0	3	.000	0	2	.000	0	0	.000	1	2	3	0.3	1	0	0	1	0	0	0	0.0



# **ALYSSA FENYN** Guard • 6'0" • Senior

Newark, N.Y. • Newark High School

# **CAREER/SEASON HIGHS**

Career: 17 (4x) last vs. Longwood (12/1/12) Season: 17 vs. Longwood (12/1/12)

Rebounds

Career: 11 at George Washington (11/19/11) Season: 8 vs. Boston College (1/10/13)

Assists

Career: 9 vs. Appalachian State (11/14/12)

Season: same

Career: 2 (2x) last at Penn State (12/6/11)

Season: 1 (5x) last vs. Duke (2/14/13)

Career: 6 vs. NC Central (12/11/11) Season: 2 (3x) last vs. Clemson (1/31/13)

**Field Goals** 

Career: 6 (7x) last vs. Longwood (12/1/12) Season: 6 vs. Longwood (12/1/12)

Field Goal Att.

Career: 15 at UCF (12/18/11) Season: 12 vs. Longwood (12/1/12)

3-Point Field Goals

Career: 3 (2x) last vs. NC Central (12/11/11) Season: 2 (2x) last vs. N.C. A&T (12/28/12)

3-Point Field Goal Att.

Career: 8 (2x) last vs. NC Central (12/11/11) Season: 5 vs. N.C. A&T (12/28/12)

Free Throws

Career: 7 (2x) last vs. Hampton (12/30/12)

Season: 7 vs. Hampton (12/30/12)

Free Throw Att.

Career: 10 (3x) last vs. Hampton (12/30/12) Season: 10 vs. Hampton (12/30/12)

**Minutes Played** 

Career: 44 vs. Charlotte (11/16/11) Season: 34 (2x) last at Richmond (12/5/12)

GA	ME-BY-GAME ST	ATI	STICS												
Date	Opponent	GS	FG-FGA	3FG-FGA	FT-FTA	Off	Def	Tot	PF	TP	Α	то	В	s	Min
N9	Old Dominion	*	2-5	0-0	2-3	1	4	5	3	6	3	0	1	0	25
N14	Appalachian State	*	5-8	2-4	1-1	0	2	2	3	13	9	2	0	0	29
N18	at Michigan State	*	2-6	1-2	2-2	0	4	4	0	7	1	1	0	0	26
N25	George Washington	*	1-6	0-2	2-2	0	2	2	0	4	6	2	0	1	30
N28	Wisconsin	*	2-7	1-3	1-2	1	2	3	0	6	1	4	0	1	27
D1	Longwood	*	6-12	1-3	4-6	2	2	4	1	17	7	4	0	0	34
D5	at Richmond	*	3-7	1-2	2-4	1	3	4	1	9	3	2	0	0	34
D12	Penn State	*	1-5	0-1	0-0	1	5	6	1	2	1	4	1	0	21
D16	Florida Gulf Coast	*	3-4	0-1	4-6	0	4	4	1	10	3	5	0	0	28
D22	Wake Forest *	*	0-4	0-2	2-2	0	4	4	2	2	4	2	0	2	26
D28	North Carolina A&T	*	5-10	2-5	0-0	1	3	4	0	12	3	2	1	0	28
D30	Hampton	*	2-7	0-4	7-10	0	4	4	1	11	2	2	0	1	31
<u>13</u>	at Virginia *	*	1-4	0-1	0-0	0	3	3	1	2	2	2	0	0	22
<u>J6</u>	at North Carolina *	*	1-3	0-2	2-2	0	2	2	0	4	2	3	0	1	27
<u>J10</u>	Boston College *	*	1-8	0-3	2-2	1	7	8	1	4	2	2	0	0	33
<u>J13</u>	Maryland *		3-9	0-1	0-0	0	3	3	1	6	3	0	0	2	26
<u>J16</u>	at Duke *		3-6	0-0	0-0	1	0	1	1	6	1	1	0	0	24
J24	at NC State *	*	1-4	0-0	0-0	0	1	1	2	2	0	0	0	0	21
J27	at Florida State *	*	0-1	0-1	0-0	0	4	4	0	0	2	3	0	0	18_
<u>J31</u>	Clemson *	*	0-4	0-3	0-0	1	5	6	4	0	2	1	0	2	21
F3	at Miami *	*	2-6	0-1	0-0	0	2	2	0	4	0	0	1	0	25
F8	at Georgia Tech *	*	4-8	1-1	1-2	0	4	4	0	10	5	3	0	1	32
F10	Virginia *	*	1-7	1-4	0-0	1	3	4	0	3	2	2	0	1	28
F14	Duke *	*	3-4	1-2	0-0	0	3	3	2	7	1	5	1	0	28
F17	at Clemson *														
F22	North Carolina *														
F24	Florida State *														
F28	at Wake Forest *														
M3	Miami *														

								3pt FG	is .					Rebo	unds									
Year	GP GS	Min	Avg	FG	FGA	Pct	FG	FGA	Pct	FT	FTA	Pct	Off	Def	Tot	Avg	PF	FO	Α	TO	Blk	Stl	Pts	Avg
2009-10	30 22	734	24.5	90	226	.398	1	15	.067	44	79	.557	51	78	129	4.3	51	0	48	51	5	29	225	7.5
2010-11	30 26	842	28.1	104	244	.426	20	66	.303	53	73	.726	33	76	109	3.6	35	0	67	74	4	35	281	9.4
2011-12	30 30	1062	35.4	84	247	.340	30	104	.288	35	56	.625	52	88	140	4.7	46	1	88	65	7	49	233	7.8
2012-13	24 22	644	26.8	52	145	.359	11	48	.229	32	44	.727	11	76	87	3.6	25	0	65	52	5	12	147	6.1
TOTAL	114 100	3282	28.8	330	862	.383	62	233	.266	164	252	.651	147	318	465	4.1	157	1	268	242	21	125	886	7.8

CVDEED	STATICTICS	<ul><li>ACC ONLY</li></ul>

									3pt FG	as .					Rebo	unds									
Year	GP	GS	Min	Avg	FG	FGA	Pct	FG	FGA	Pct	FT	FTA	Pct	Off	Def	Tot	Avg	PF	FO	Α	TO	Blk	Stl	Pts	Avg
2009-10	14	8	324	23.1	30	92	.326	0	7	.000	18	29	.621	16	26	42	3.0	25	0	26	25	4	14	78	5.6
2010-11	14	13	408	29.1	47	113	.416	13	38	.342	33	39	.846	10	31	41	2.9	17	0	31	40	2	11	140	10.0
2011-12	16	16	549	34.3	36	118	.305	12	50	.240	19	29	.655	26	41	67	4.2	24	0	52	35	2	24	103	6.4
2012-13	13	11	331	25.5	20	68	.294	3	21	.143	7	8	.875	4	41	45	3.5	14	0	26	24	2	9	50	3.8
TOTAL	57	48	1612	28.3	133	391	.340	28	116	.241	77	105	.733	56	139	195	3.4	80	0	135	124	10	58	371	6.



# UJU UGOKA

Forward • 6'1" • Junior Lagos, Nigeria • Gulf Coast State

# **CAREER/SEASON HIGHS**

Career: 28 vs. Wake Forest (12/22/12)

Season: same

Rebounds

Career: 14 vs. Clemson (1/31/13)

Season: same

Career: 2 at Miami (2/3/13)

Season: same

Career: 1 (2x) last vs. Clemson (1/31/13)

Season: samé

Steals

Career: 3 vs. N.C. A&T (12/28/12)

Season: same

Career: 13 vs. Wake Forest (12/22/12)

Season: same

Field Goal Att.

Career: 20 at Florida State (1/27/13)

3-Point Field Goals

Career: Season:

3-Point Field Goal Att.

Career: 1 (4x) last at Miami (2/3/13)

Season: same

Free Throws Career: 9 vs. Boston College (1/10/13)

Season: same

Free Throw Att.

Career: 13 vs. Boston College (1/10/13)

Season: same

**Minutes Played** Career: 36 at Virginia (1/3/13)

Season: same

GA	ME-BY-GAME ST	ATI	STICS												
Date	Opponent	GS	FG-FGA	3FG-FGA	FT-FTA	Off	Def	Tot	PF	TP	Α	то	В	s	Min
N9	Old Dominion				Did	Not	Play								
N14	Appalachian State				Did	Not	Play								
N18	at Michigan State				Did	Not	Play								
N25	George Washington				Did	Not	Play								
N28	Wisconsin				Did	Not	Play								
D1	Longwood				Did	Not	Play								
D5	at Richmond				Did	Not	Play								
D12	Penn State				Did	Not	Play								
D16	Florida Gulf Coast				Did	Not	Play								
D22	Wake Forest *	*	13-18	0-1	2-6	3	5	8	2	28	1	3	0	2	33
D28	North Carolina A&T	*	5-10	0-1	0-0	6	6	12	4	10	0	1	0	3	23
D30	Hampton				Did N	Not P	lay -	Injur	У						
J3	at Virginia *	*	7-15	0-0	2-2	2	4	6	2	16	0	3	0	0	36
J6	at North Carolina *	*	5-14	0-1	5-9	0	5	5	2	15	0	2	1	0	31
J10	Boston College *	*	6-15	0-0	9-13	7	6	13	5	21	1	1	0	0	30
J13	Maryland *	*	5-13	0-1	2-5	1	1	2	3	12	0	3	0	1	25
J16	at Duke *	*	2-13	0-0	0-0	4	5	9	1	4	0	1	0	0	27
J24	at NC State *	*	2-8	0-0	2-3	1	5	6	3	6	0	6	0	0	27
J27	at Florida State *	*	5-20	0-0	0-0	4	5	9	3	10	1	1	0	1	34
J31	Clemson *	*	3-14	0-0	1-2	8	6	14	1	7	0	3	1	0	33
F3	at Miami *		3-9	0-1	6-8	3	10	13	1	12	2	4	0	0	30
F8	at Georgia Tech *				Did N	Not P	lay -	Injur	У						
F10	Virginia *				Did N	Not P	lay -	Injur	У						
F14	Duke *				Did N	Not P	lay -	Injur	У						
F17	at Clemson *														
F22	North Carolina *														
F24	Florida State *														
F28	at Wake Forest *														
M3	Miami *														

									3pt FG	is					Rebo	unds									
Year	GP	GS	Min	Avg	FG	FGA	Pct	FG	FGA	Pct	FT	FTA	Pct	Off	Def	Tot	Avg	PF	FO	Α	TO	Blk	Stl	Pts	Avg
2012-13	11	10	329	29.9	56	149	.376	0	5	.000	29	48	.604	39	58	97	8.8	27	1	5	28	2	7	141	12.8
TOTAL	11	10	220	20.0	56	1/0	276	Λ	_	$\Omega$	20	10	604	20	E 0	07	0 0	27	1	-	20	2	7	1/11	120

$-c \wedge D$	144.	о стл	TICTICS	- ACC ONIIA	//
LAR	E 6 1	кэга	כטווכוו	- ACC ONLY	

									3pt FG	is .					Rebo	unds									
Year	GP	GS	Min	Avg	FG	FGA	Pct	FG	FGA	Pct	FT	FTA	Pct	Off	Def	Tot	Avg	PF	FO	Α	TO	Blk	Stl	Pts	Avg
2012-13	10	9	306	30.6	51	139	.367	0	4	.000	29	48	.604	33	52	85	8.5	23	1	5	27	2	4	131	13.1
TOTAL	10	9	306	30.6	51	139	.367	0	4	.000	29	48	.604	33	52	85	8.5	23	1	5	27	2	4	131	13.1



# NIA **EVANS** Forward • 6'0" • Junior Decatur, Ga. • Redan High School

# **CAREER/SEASON HIGHS**

Career: 16 vs. Radford (12/21/10) Season: 9 (2x) last vs. Longwood (12/1/12)

Career: 12 vs. Radford (12/21/10) Season: 7 (4x) last vs. Maryland (1/13/13)

Career: 3 at Old Dominion (11/11/11) Season: 1 (6x) last at NC State (1/24/13)

Career: 3 (4x) last vs. Virginia (2/10/13) Season: 3 vs. Virginia (2/10/13)

Steals

Career: 3 (3x) last vs. Wake Forest (3/1/12) Season: 2 (4x) last at NC State (1/24/13)

Career: 7 vs. Radford (12/21/10) Season: 4 (3x) last vs. Longwood (12/1/12)

Career: 13 vs. Radford (12/21/10)

Season: 11 vs. George Washington (11/25/12)

3-Point Field Goals Career: N/A

Season:

3-Point Field Goal Att.

Career: 1 vs. Wisconsin (11/28/12) Season: same

**Free Throws** 

Career: 5 at William & Mary (12/18/10) Season: 3 (2x) last vs. Boston College (1/10/13)

Free Throw Att.

Career: 10 at William & Mary (12/18/10) Season: 4 (2x) last vs. Boston College (1/10/13)

**Minutes Played** 

Career: 29 vs. Presbyterian (11/12/10) Season: 25 vs. Longwood (12/1/12)

	ME-BY-GAME ST													
Date	Opponent	GS FG-FGA		FT-FTA		Def		PF	TP	Α	то	В	S	Min
N9	Old Dominion	4-4	0-0	0-0	0	1	1	1	8	0	1	0	0	19
N14	Appalachian State	3-6	0-0	0-0	3	1	4	3	6	1	2	0	0	13
N18	at Michigan State	0-2	0-0	0-0	0	2	2	3	0	0	2	1	0	11
N25	George Washington	4-11	0-0	1-2	2	5	7	4	9	1	0	0	1	24
N28	Wisconsin	0-4	0-1	0-0	1	2	3	3	0	0	2	0	0	22
D1	Longwood	4-8	0-0	1-2	1	6	7	1	9	0	0	0	2	25
D5	at Richmond	0-3	0-0	1-2	1	1	2	1	1	0	1	0	1	22
D12	Penn State	0-4	0-0	0-0	0	1	1	4	0	0	1	0	1	19
D16	Florida Gulf Coast	3-5	0-0	0-0	3	4	7	2	6	1	1	0	0	15
D22	Wake Forest *	1-1	0-0	2-2	0	2	2	3	4	1	1	0	0	9
D28	North Carolina A&T	2-4	0-0	2-2	0	2	2	0	6	0	0	0	0	12
D30	Hampton	2-6	0-0	3-4	2	3	5	1	7	1	1	1	0	20
J3	at Virginia *	0-0	0-0	0-0	0	0	0	3	0	0	0	0	0	5
J6	at North Carolina *	1-5	0-0	0-0	1	2	3	2	2	0	0	0	1	14
J10	Boston College *	0-0	0-0	3-4	2	2	4	2	3	0	2	0	0	11
J13	Maryland *	1-7	0-0	2-3	5	2	7	1	4	0	1	0	2	15
J16	at Duke *	0-1	0-0	0-2	0	3	3	2	0	0	1	1	2	15
J24	at NC State *	* 2-5	0-0	1-2	2	2	4	5	5	1	0	1	2	24
J27	at Florida State *	* 1-5	0-0	0-0	3	3	6	5	2	0	1	0	0	19
J31	Clemson *	2-3	0-0	1-2	1	0	1	1	5	0	0	0	1	10
F3	at Miami *				Di	d No	t Play	/ - Si	ck					
F8	at Georgia Tech *	1-3	0-0	1-2	1	2	3	1	3	0	1	1	0	12
F10	Virginia *	2-2	0-0	0-1	3	3	6	2	4	0	0	3	0	12
F14	Duke *	1-1	0-0	0-0	0	1	1	5	2	0	1	1	0	9
F17	at Clemson *													
F22	North Carolina *													
F24	Florida State *													
F28	at Wake Forest *													
M3	Miami *													

									3pt FG	is					Rebo	unds									
Year	GP	GS	Min	Avg	FG	FGA	Pct	FG	FGA	Pct	FT	FTA	Pct	Off	Def	Tot	Avg	PF	FO	Α	TO	Blk	Stl	Pts	Avg
2010-11	30	12	465	15.5	58	122	.475	0	0	.000	25	40	.625	50	45	95	3.2	82	3	12	47	18	21	141	4.7
2011-12	14	2	215	15.4	20	48	.417	0	0	.000	11	17	.647	14	16	30	2.1	30	1	5	21	11	10	51	3.6
2012-13	23	2	357	15.5	34	90	.378	0	1	.000	18	30	.600	31	50	81	3.5	55	3	6	19	9	13	86	3.7
TOTAL	67	16	1037	15.5	112	260	.431	0	1	.000	54	87	.621	95	111	206	3.1	167	7	23	87	38	44	278	4.1

CVDEED	STATISTI	$CC \cdot A$	תר ר	MILLA
CANLLN	JIAHJH	U3 - F		INFI

									3pt FG	is .					Rebo	ounds									
Year	GP	GS	Min	Avg	FG	FGA	Pct	FG	FGA	Pct	FT	FTA	Pct	Off	Def	Tot	Avg	PF	FO	Α	TO	Blk	Stl	Pts	Avg
2010-11	14	3	180	12.9	14	37	.378	0	0	.000	9	10	.900	15	16	31	2.2	36	1	5	24	3	6	37	2.6
2011-12	3	0	40	13.3	4	8	.500	0	0	.000	0	0	.000	1	4	5	1.7	7	0	0	5	2	2	8	2.7
2012-13	12	2	155	12.9	12	33	.364	0	0	.000	10	18	.556	18	22	40	3.3	32	3	2	8	7	8	34	2.8
TOTAL	29	5	375	12.9	30	78	.385	0	0	.000	19	28	.679	34	42	76	2.6	75	4	7	37	12	16	79	2.7



# **ALEX KISS-RUSK**

Forward • 6'4" • Freshman Montreal, Quebec - Phillips Academy (Mass.)

# **CAREER/SEASON HIGHS**

Career: 8 (2x) last vs. Penn State (12/12/12)

Season: samé

Rebounds

Career: 5 at Richmond (12/5/12)

Season: same

Career: 1 vs. Clemson (1/31/13)

Season: same

Career: 3 vs. Penn State (12/12/12)

Season: same

Steals

Career: 1 (4x) last at Miami (2/3/13)

Season: samé

Career: 4 vs. Wisconsin (11/28/12)

Season: same

Field Goal Att.

Career: 14 vs. Penn State (12/12/12)

Season: same

3-Point Field Goals

Career: 2 vs. Penn State (12/12/12)

Season: same

3-Point Field Goal Att.

Career: 4 vs. Penn State (12/12/12)

Season: same

Free Throws

Career: 1 (2x) last vs. Florida Gulf Coast (12/16/12)

Season: same

Free Throw Att.
Career: 2 (3x) last at Duke (1/16/13)

Season: same

**Minutes Played** 

Career: 37 vs. Penn State (12/12/12)

Season: same

GA	ME-BY-GAME ST	ATI	STICS												
Date	Opponent	GS	FG-FGA	3FG-FGA	FT-FTA	Off	Def	Tot	PF	TP	Α	то	В	s	Min
N9	Old Dominion		0-2	0-0	0-0	0	1	1	0	0	0	2	0	1	14
N14	Appalachian State		0-0	0-0	0-0	0	0	0	1	0	0	0	0	0	2
N18	at Michigan State		0-3	0-1	0-0	1	1	2	0	0	0	1	1	1	21
N25	George Washington					Di	d No	t Play	/						
N28	Wisconsin		4-7	0-0	0-0	1	3	4	1	8	0	1	2	0	21
D1	Longwood	*	1-4	0-0	0-0	0	2	2	3	2	0	2	1	0	16
D5	at Richmond		1-3	0-0	1-2	0	5	5	1	3	0	0	1	0	15
D12	Penn State	*	3-14	2-4	0-0	1	2	3	3	8	0	1	3	1	37
D16	Florida Gulf Coast	*	1-3	0-1	1-2	1	3	4	0	3	0	1	1	0	8
D22	Wake Forest *		1-1	0-0	0-0	1	0	1	1	2	0	0	0	0	3
D28	North Carolina A&T		0-0	0-0	0-0	0	0	0	0	0	0	0	0	0	1
D30	Hampton		0-0	0-0	0-0	0	1	1	0	0	0	0	1	0	3
J3	at Virginia *					Di	d No	t Play	/						
J6	at North Carolina *		0-0	0-0	0-0	0	0	0	0	0	0	0	0	0	2
J10	Boston College *		1-2	0-0	0-0	1	0	1	0	2	0	0	0	0	2
J13	Maryland *		0-1	0-0	0-0	0	0	0	0	0	0	0	0	0	4
J16	at Duke *		0-0	0-0	0-2	0	0	0	1	0	0	0	1	0	9
J24	at NC State *		0-2	0-0	0-0	0	0	0	0	0	0	1	0	0	6
J27	at Florida State *		2-3	0-1	0-0	1	3	4	1	4	0	2	1	0	13
J31	Clemson *	*	0-3	0-1	0-0	2	1	3	2	0	1	2	1	0	12
F3	at Miami *	*	3-4	0-0	0-0	0	3	3	3	6	0	3	1	1	17
F8	at Georgia Tech *					Di	d No	t Play	/						
F10	Virginia *					Di	d No	t Play	/						
F14	Duke *		1-3	0-0	0-1	1	1	2	0	2	0	1	0	0	7
F17	at Clemson *														
F22	North Carolina *														
F24	Florida State *														
F28	at Wake Forest *														
M3	Miami *														

									3pt FG	iS					Rebo	ounds	5								
Year	GP	GS	Min	Avg	FG	FGA	Pct	FG	FGA	Pct	FT	FTA	Pct	Off	Def	Tot	Avg	PF	FO	Α	TO	Blk	Stl	Pts	Avg
2012-13	20	5	213	10.7	18	55	.327	2	8	.250	2	7	.286	10	26	36	1.8	17	0	1	17	14	4	40	2.0
TOTAL	20	5	213	10.7	18	55	.327	2	8	.250	2	7	.286	10	26	36	1.8	17	0	1	17	14	4	40	2.0

$C \wedge D$	EED CT	ATICTICS .	· ACC ONLY
CAN	EEN 31	AIISIICS -	ACC UNLI

									3pt FG	is .					Rebo	ounds									
Year	GP	GS	Min	Avg	FG	FGA	Pct	FG	FGA	Pct	FT	FTA	Pct	Off	Def	Tot	Avg	PF	FO	Α	TO	Blk	Stl	Pts	Avg
2012-13	10	2	75	7.5	8	19	.421	0	2	.000	0	3	.000	6	8	14	1.4	8	0	1	9	4	1	16	1.6
TOTAL	10	2	75	7 5	8	19	421	Ο	2	000	Ο	3	000	6	8	14	1 4	8	Ο	1	9	4	1	16	1.6



# PORSCHIA **HADLEY**

Forward/Center • 6'3" • r-Junior Montezuma, Ga. • Macon County High School

### **CAREER/SEASON HIGHS**

Career: 18 at Florida State (2/5/12) Season: 10 vs. Appalachian State (11/14/12)

Career: 10 vs. N.C. Central (12/6/09) Season: 7 vs. Old Dominion (11/9/12)

Career: 3 (2x) last vs. Georgia Tech (2/23/12) Season: 2 (2x) last at Georgia Tech (2/8/13)

Career: 4 vs. North Carolina (1/14/10) Season: 2 (3x) last vs. Virginia (2/10/13)

Career: 3 vs. Clemson (1/2/12) Season: 1 (10x) last vs. Virginia (2/10/13)

Career: 9 at Florida State (2/5/12) Season: 5 vs. Appalachian State (11/14/12)

Field Goal Att.

Career: 15 at Florida State (2/5/12) Season: 11 vs. Appalachian State (11/14/12)

3-Point Field Goals

Career: 1 vs. Virginia (2/10/13)

Season: same

3-Point Field Goal Att.

Career: 1 (4x) Last vs. Penn State (12/12/12) Season: 1 (3x) last vs. Virginia (2/10/13)

Free Throws Career: 5 vs. VCU (11/21/10) Season: 2 (2x) last at Virginia (1/3/13)

Free Throw Att.

Career: 7 vs. VCU (11/21/10) Season: 5 at Georgia Tech (2/8/13)

Minutes Played

Career: 43 vs. Clemson (2/3/12) Season: 30 (2x) last at Georgia Tech (2/8/13)

**GAME-BY-GAME STATISTICS** Date Opponent GS FG-FGA 3FG-FGA FT-FTA Off Def Tot PF TP A TO B S Min 4-9 0-1 8 0 N9 Old Dominion 0-0 0 0 20 N14 Appalachian State 5-11 0-0 0-0 4 Δ 10 0 0 30 N18 at Michigan State 0-5 0-0 0-0 0 0 0 0 18 0 N25 George Washington 1-2 0 - 01-2 3 0 2 0 19 2-4 0 N28 Wisconsin 0-0 0-0 0 4 0 15 D1 4-6 0-0 0-1 0 3 3 8 0 0 0 1 22 Longwood 3 D5 at Richmond 0-2 0-0 0-0 0 4 0 0 0 0 12 D12 Penn State 1-5 0-1 0-0 1 0 2 0 25 1 D16 Florida Gulf Coast 0 - 00 - 00-00 0 0 0 0 0 0 0 0 0+D22 Wake Forest \* 2-4 0-0 2-2 3 6 0 16 D28 North Carolina A&T 0-0 0-0 0 0 8 1-2 2 0 1 2-4 D30 Hampton 0-0 0-0 3 4 0 15 9 J3 at Virginia \* 0-1 0-0 2-2 0 0 0 0 J6 at North Carolina \* 0-10-00-0 0 0 0 0 0 1 2 0 1 5 Boston College \* J10 0-0 0-0 0-0 0 0 0 Maryland \* 0 0 10 J13 0-00 - 14 2-5 J16 at Duke \* 0-1 0-0 0-1 0 0 0 2 0 0 19 2 J24 at NC State \* 0-0 0-0 0 0 0 23 3-6 6 at Florida State \* J27 1-3 0-0 0-0 3 2 1 13 J31 Clemson \* 0-1 0-0 0-0 0 1 0 0 0 0 1 at Miami \* 0-0 0 0 13 F3 1-8 0-01 4 1 F8 at Georgia Tech \* 2-4 0-0 1-5 4 3 5 2 0 2 6 1 30 F10 Virginia 3 1-4 1-1 0-0 3 0 1 21 F14 Duke \* 1-4 0-1 0-0 0 0 17 F17 at Clemson \* North Carolina \* F22

### CAREER STATISTICS

									3pt FG	as .					Rebo	ounds									
Year	GP	GS	Min	Avg	FG	FGA	Pct	FG	FGA	Pct	FT	FTA	Pct	Off	Def	Tot	Avg	PF	FO	Α	TO	Blk	Stl	Pts	Avg
2009-10	28	0	350	12.5	52	105	.495	0	0	.000	19	31	.613	28	53	81	2.9	35	0	4	25	15	3	123	4.4
2010-11*	8	6	133	16.6	10	35	.286	0	0	.000	12	17	.706	14	25	39	4.9	15	0	1	12	8	1	32	4.0
2011-12	30	26	763	25.4	71	189	.376	0	1	.000	27	40	.675	48	69	117	3.9	81	3	10	31	15	21	169	5.6
2012-13	24	12	368	15.3	33	92	.359	1	4	.250	6	14	.429	27	45	72	3.0	45	0	7	21	14	10	73	3.0
TOTAL	90	44	1614	17.9	166	421	.394	1	5	.200	64	102	.627	117	192	309	3.4	176	3	22	89	52	35	397	4.4
* * o dobirt																									

Florida State \*

Miami \*

at Wake Forest \*

F28

M3

# **CAREER STATISTICS • ACC ONLY**

									3pt FG	GS .					Rebo	ounds									
Year	GP	GS	Min	Avg	FG	FGA	Pct	FG	FGA	Pct	FT	FTA	Pct	Off	Def	Tot	Avg	PF	FO	Α	TO	Blk	Stl	Pts	Avg
2009-10	12	0	151	12.6	18	38	.474	0	0	.000	6	8	.750	8	14	22	1.8	12	0	3	6	9	0	42	3.5
2011-12	16	16	481	30.1	47	118	.398	0	1	.000	16	23	.696	30	31	61	3.8	47	2	7	22	8	13	110	6.9
2012-13	13	3	184	14.2	13	42	.310	1	2	.500	5	11	.455	12	23	35	2.7	20	0	6	12	9	7	32	2.5
TOTAL	41	19	816	19.9	78	198	.394	1	3	.333	27	42	.643	50	68	118	2.9	79	2	16	40	26	20	184	4.5



#23

# LARRYQUA HALL

Guard • 5'10" • Sophomore
Marietta, Ga. • Rockledge High School

# **CAREER/SEASON HIGHS**

Points

Career: 10 at Wake Forest (2/26/12) Season: 9 vs. Florida Gulf Coast (12/16/12)

Rebounds

Career: 11 vs. UMBC (12/29/11)

Season: 3 (2x) last vs. Florida Gulf Coast (12/16/12)

Assists

Career: 3 (2x) last vs. Cincinnati (12/28/11) Season: 1 at Michigan State (11/18/12)

Blocks

Career: 1 (6x) last vs. Longwood (12/1/12) Season: 1 vs. Longwood (12/1/12)

Chaola

Career: 5 vs. NC Central (12/11/11) Season: 3 vs. Florida Gulf Coast (12/16/12)

Field Goals

Career: 4 vs. Florida Gulf Coast (12/16/12)

Season: same

Field Goal Att.

Career: 7 (2x) last vs. North Carolina (1/19/12) Season: 6 vs. Florida Gulf Coast (12/16/12)

3-Point Field Goals

Career: 1 (5x) last vs. Florida State (1/8/12)

Season:

3-Point Field Goal Att.

Career: 3 vs. NC Central (12/11/11)

Season:

Free Throws

Career: 4 at Wake Forest (2/26/12)

Season: 2 vs. Longwood (12/1/12)

Free Throw Att.

Career: 5 at Wake Forest (2/26/12) Season: 2 (3x) last vs. Hampton (12/30/12)

Minutes Played

Career: 30 at lowa (11/30/11)

Season: 24 vs. Florida Gulf Coast (12/16/12)

GA	ME-BY-GAME ST	ATISTICS												
Date	Opponent	GS FG-FGA	3FG-FGA	FT-FTA	Off	Def	Tot	PF	TP	Α	то	В	s	Min
N9	Old Dominion			Did	Not	Play								
N14	Appalachian State			Did	Not	Play								
N18	at Michigan State	0-0	0-0	0-0	0	0	0	0	0	1	0	0	1	2
N25	George Washington	1-1	0-0	0-1	0	0	0	0	2	0	0	0	0	1
N28	Wisconsin			Did	Not	Play								
D1	Longwood	3-4	0-0	2-2	1	2	3	1	8	0	1	1	1	16
D5	at Richmond	1-1	0-0	0-0	1	1	2	1	2	0	0	0	1	14
D12	Penn State	0-0	0-0	0-0	0	0	0	0	0	0	0	0	0	1
D16	Florida Gulf Coast	4-6	0-0	1-2	2	1	3	2	9	0	1	0	3	24
D22	Wake Forest *	0-0	0-0	0-0	0	0	0	0	0	0	0	0	0	1
D28	North Carolina A&T	0-0	0-0	0-0	0	0	0	1	0	0	1	0	1	2
D30	Hampton	0-0	0-0	1-2	0	0	0	0	1	0	0	0	0	0+
J3	at Virginia *			Did	Not	Play								
J6	at North Carolina *			Did	Not	Play								
J10	Boston College *			Did	Not	Play								
J13	Maryland *			Did	Not	Play								
J16	at Duke *	0-0	0-0	0-0	0	0	0	0	0	0	0	0	0	0+
J24	at NC State *			Did	Not	Play								
J27	at Florida State *			Did	Not	Play								
J31	Clemson *			Did	Not	Play								
F3	at Miami *			Did	Not	Play								
F8	at Georgia Tech *			Did	Not	Play								
F10	Virginia *			Did	Not	Play								
F14	Duke *			Did	Not	Play								
F17	at Clemson *													
F22	North Carolina *													
F24	Florida State *													
F28	at Wake Forest *													
M3	Miami *													

									3pt FG	is					Rebo	ounds	5								
Year	GP	GS	Min	Avg	FG	FGA	Pct	FG	FGA	Pct	FT	FTA	Pct	Off	Def	Tot	Avg	PF	FO	Α	TO	Blk	Stl	Pts	Avg
2011-12	26	2	390	15.0	26	80	.325	5	21	.238	14	28	.500	44	33	77	3.0	45	1	11	30	5	32	71	2.7
2012-13	10	0	61	6.1	9	12	.750	0	0	.000	4	7	.571	4	4	8	0.8	5	0	1	3	1	7	22	2.2
TOTAL	36	2	451	12.5	35	92	.380	5	21	.238	18	35	.514	48	37	85	2.4	50	1	12	33	6	39	93	2.6

CAREER STATISTICS • AC	44	UNLY

									3pt FG	as .					Rebo	ounds	;								
Year	GP	GS	Min	Avg	FG	FGA	Pct	FG	FGA	Pct	FT	FTA	Pct	Off	Def	Tot	Avg	PF	FO	Α	TO	Blk	Stl	Pts	Avg
2011-12	16	0	213	13.3	12	42	.286	2	12	.167	10	18	.556	20	14	34	2.1	30	1	3	18	3	17	36	2.3
2012-13	2	0	1	0.5	0	0	.000	0	0	.000	0	0	.000	0	0	0	0.0	0	0	0	0	0	0	0	0.0
TOTAL	18	0	214	11.9	12	42	.286	2	12	.167	10	18	.556	20	14	34	1.9	30	1	3	18	3	17	36	2.0



# TAIJAH CAMPBELL

Forward • 6'3" • Freshman Ontario, Canada • Pickering High School

# **CAREER/SEASON HIGHS**

Career: 14 vs. Florida Gulf Coast (12/16/12)

Season: same

Rebounds

Career: 11 vs. George Washington (11/25/12)

Season: same

Career: 2 vs. Appalachian State (11/14/12)

Season: same

Career: 4 vs. Florida Gulf Coast (12/16/12)

Season: same

Steals

Career: 2 vs. Florida Gulf Coast (12/16/12)

Season: same

Career: 7 vs. Florida Gulf Coast (12/16/12)

Season: same

Field Goal Att.

Career: 15 vs. Florida Gulf Coast (12/16/12)

3-Point Field Goals

Career: 1 vs. Appalachian State (11/14/12) Season: same

3-Point Field Goal Att.

Career: 1 vs. Appalachian State (11/14/12)

Season: same

Free Throws

Career: 2 vs. Appalachian State (11/14/12)

Season: same

Free Throw Att.

Career: 3 vs. Appalachian State (11/14/12)

Season: same

**Minutes Played** 

Career: 36 vs. George Washington (11/25/12)

Season: same

GA	ME-BY-GAME ST	ΑΤΙ	STICS												
Date	Opponent			3FG-FGA	FT-FTA	Off	Def	Tot	PF	TP	Α	то	В	s	Min
N9	Old Dominion	*	2-3	0-0	1-2	2	5	7	4	5	0	1	2	1	28
N14	Appalachian State	*	4-9	1-1	2-3	5	3	8	3	11	2	3	2	0	35
N18	at Michigan State	*	2-4	0-0	0-0	2	4	6	3	4	0	2	1	1	30
N25	George Washington	*	4-9	0-0	0-1	6	5	11	3	8	1	2	1	0	36
N28	Wisconsin	*	2-2	0-0	0-0	1	4	5	0	4	0	0	0	1	13
D1	Longwood				Did	Not F	Play -	Injur	У						
D5	at Richmond	*	0-1	0-0	0-0	1	1	2	0	0	0	0	0	1	11
D12	Penn State				Did N	Not P	lay -	Injur	У						
D16	Florida Gulf Coast	*	7-15	0-0	0-1	4	3	7	1	14	0	0	4	2	31
D22	Wake Forest *	*	1-2	0-0	0-0	1	2	3	5	2	1	0	2	0	16
D28	North Carolina A&T	*	4-7	0-0	0-0	3	5	8	2	8	1	4	0	0	30
D30	Hampton	*	2-9	0-0	0-0	2	3	5	3	4	0	1	2	0	30
J3	at Virginia *	*	3-9	0-0	0-0	1	2	3	3	6	0	1	0	0	30
J6	at North Carolina *	*	2-4	0-0	0-0	1	3	4	5	4	1	1	3	0	28
J10	Boston College *	*	2-4	0-0	0-1	0	2	2	4	4	0	2	3	0	31
J13	Maryland *	*	2-6	0-0	0-0	2	2	4	2	4	0	1	1	0	25
J16	at Duke *	*	0-2	0-0	0-0	1	0	1	4	0	0	0	1	0	10
J24	at NC State *				Did N										
J27	at Florida State *					Not P	lay -	Injur	У						
J31	Clemson *		1-3	0-0	0-0	0	1	1	0	2	0	0	1	1	7
F3	at Miami *					Not P									
F8	at Georgia Tech *					Not P									
F10	Virginia *				Did N	Not P	lay -	Injur	У						
F14	Duke *				Did N	Not P	lay -	Injur	У						
F17	at Clemson *														
F22	North Carolina *														
F24	Florida State *														
F28	at Wake Forest *														
M3	Miami *														

									3pt F	Gs .					Rebo	ounds	;								
Year	GP	GS	Min	Avg	FG	FGA	Pct	FG	FGA	Pct	FT	FTA	Pct	Off	Def	Tot	Avg	PF	FO	Α	TO	Blk	Stl	Pts	Avg
2012-13	16	15	391	24.4	38	89	.427	1	1	1.000	3	8	.375	32	45	77	4.8	42	2	6	18	23	7	80	5.0
TOTAL	16	15	391	24.4	38	89	.427	1	1	1.000	3	8	.375	32	45	77	4.8	42	2	6	18	23	7	80	5.0

$C \wedge D$	EED CT	ATICTICS .	· ACC ONLY
CAN	EEN 31	AIISIICS -	ACC UNLI

									3pt FG	is .					Rebo	ounds	;								
Year	GP	GS	Min	Avg	FG	FGA	Pct	FG	FGA	Pct	FT	FTA	Pct	Off	Def	Tot	Avg	PF	FO	Α	TO	Blk	Stl	Pts	Avg
2012-13	7	6	147	21.0	11	30	.367	0	0	.000	0	1	.000	6	12	18	2.6	23	2	2	5	11	1	22	3.1
TOTAL	7	6	147	21.0	11	30	.367	0	0	.000	0	1	.000	6	12	18	2.6	23	2	2	5	11	1	22	3.1



# MONET **TELLIER**

Guard • 5'11" • Junior

Charlotte, N.C. • East Mecklenburg High School

# **CAREER/SEASON HIGHS**

Career: 31 (2x) last at Maryland (1/26/12) Season: 24 at Georgia Tech (2/8/13)

Rebounds

Career: 10 (3x) last at Wake Forest (1/13/11) Season: 9 (3x) last vs. Florida Gulf Coast (12/16/12)

Career: 9 vs. Wisconsin (11/28/12)

Season: same

Career: 2 (3x) last vs. Wake Forest (3/1/12) Season: 1 (5x) last vs. Clemson (1/31/13)

Career: 4 (2x) last at St. Mary's (11/25/11) Season: 3 (5x) last at Miami (2/3/13)

**Field Goals** 

Career: 13 vs. William & Mary (11/21/11) Season: 9 (2x) last at Georgia Tech (2/8/13)

Field Goal Att.

Career: 24 (2x) last vs. NC State (1/29/12) Season: 17 (2x) last at Florida State (1/27/13)

3-Point Field Goals

Career: 5 at Maryland (1/26/12) Season: 3 (3x) last at Georgia Tech (2/8/13)

3-Point Field Goal Att.

Career: 13 vs. Clemson (2/3/12) Season: 5 vs. Appalachian State (11/14/12)

Free Throws

Career: 10 at Maryland (1/26/12) Season: 9 vs. Wisconsin (11/28/12)

Free Throw Att. Career: 14 vs. UMBC (12/29/11) Season: 9 (2x) last vs. Penn State (12/12/12)

Minutes Played

Career: 40 (3x) last at Richmond (12/5/12) Season: 40 at Richmond (12/5/12)

GA	ME-BY-GAME ST	ATI	STICS												
Date	Opponent	GS	FG-FGA	3FG-FGA	FT-FTA	Off	Def	Tot	PF	TP	Α	то	В	s	Min
N9	Old Dominion	*	0-9	0-4	1-2	0	9	9	1	1	2	3	0	1	26
N14	Appalachian State	*	4-9	3-5	1-2	1	3	4	3	12	6	3	0	2	33
N18	at Michigan State	*	1-9	0-1	1-1	1	1	2	1	3	2	4	1	0	13
N25	George Washington	*	8-13	0-1	3-3	1	8	9	2	19	0	7	0	1	36
N28	Wisconsin	*	4-11	0-3	9-9	1	5	6	2	17	9	4	0	3	32
D1	Longwood	*	5-8	1-2	2-2	3	4	7	3	13	8	3	0	0	23
D5	at Richmond	*	7-15	0-1	6-8	0	5	5	2	20	2	7	1	0	40
D12	Penn State	*	5-14	0-1	8-9	2	3	5	1	18	2	2	0	1	38
D16	Florida Gulf Coast	*	0-8	0-1	2-4	5	4	9	5	2	1	1	1	0	30
D22	Wake Forest *	*	9-15	3-4	2-4	3	5	8	0	23	2	4	0	2	36
D28	North Carolina A&T	*	5-11	2-4	0-0	2	5	7	2	12	5	0	1	0	34
D30	Hampton		4-8	0-2	6-7	2	4	6	2	14	2	4	0	1	28
J3	at Virginia *	*	6-13	2-4	6-7	1	3	4	2	20	6	3	0	0	36
J6	at North Carolina *	*	5-8	2-4	0-1	1	1	2	4	12	1	8	0	0	37
J10	Boston College *	*	3-13	1-4	3-5	3	3	6	2	10	1	4	0	2	39
J13	Maryland *	*	4-17	0-3	3-6	3	1	4	3	11	1	2	0	2	27
J16	at Duke *	*	4-12	1-3	1-3	3	3	6	2	10	3	7	0	3	30
J24	at NC State *		3-14	0-3	7-8	1	7	8	1	13	2	5	0	3	31
J27	at Florida State *	*	8-17	0-2	2-3	1	1	2	3	18	1	6	0	3	36
J31	Clemson *	*	4-10	0-2	6-6	2	2	4	2	14	3	2	1	0	34
F3	at Miami *	*	0-2	0-0	2-4	2	6	8	4	2	2	4	0	3	30
F8	at Georgia Tech *	*	9-14	3-4	3-5	2	3	5	2	24	4	4	0	2	33
F10	Virginia *	*	3-16	1-4	3-6	0	6	6	2	10	3	3	0	1	38
F14	Duke *	*	2-8	0-2	0-0	3	1	4	1	4	1	3	0	2	24
F17	at Clemson *														
F22	North Carolina *														
F24	Florida State *														
F28	at Wake Forest *														
M3	Miami *														

# **CAREER STATISTICS**

									3pt FG	is					Rebo	unds									
Year	GP	GS	Min	Avg	FG	FGA	Pct	FG	FGA	Pct	FT	FTA	Pct	Off	Def	Tot	Avg	PF	FO	Α	TO	Blk	Stl	Pts	Avg
2010-11	30	16	759	25.3	88	231	.381	13	41	.317	51	84	.607	40	84	124	4.1	40	0	52	102	7	41	240	8.0
2011-12	30	28	1024	34.1	141	427	.330	43	149	.289	87	126	.690	42	93	135	4.5	74	2	73	117	12	46	412	13.7
2012-13	24	22	764	31.8	103	274	.376	19	64	.297	77	105	.733	43	93	136	5.7	52	1	69	93	5	32	302	12.6
TOTAL	84	66	2547	30.3	332	932	.356	75	254	.295	215	315	.683	125	270	395	4.7	166	3	194	312	24	119	954	11.4

# **CAREER STATISTICS • ACC ONLY**

									3pt FG	GS .					Rebo	ounds									
Year	GP	GS	Min	Avg	FG	FGA	Pct	FG	FGA	Pct	FT	FTA	Pct	Off	Def	Tot	Avg	PF	FO	Α	TO	Blk	Stl	Pts	Avg
2010-11	14	7	354	25.3	30	104	.288	4	19	.211	27	50	.540	23	35	58	4.1	18	0	18	46	0	17	91	6.5
2011-12	16	15	557	34.8	69	236	.292	24	106	.226	42	58	.724	23	45	68	4.3	35	1	36	58	5	23	204	12.8
2012-13	13	12	431	33.2	60	159	.377	13	39	.333	38	58	.655	25	42	67	5.2	28	0	30	55	1	23	171	13.2
TOTAL	43	34	1342	31.2	159	499	.319	41	164	.250	107	166	.645	71	122	193	4.5	81	1	84	159	6	63	466	10.8



# **ALEXIS LLOYD**

Guard • 5'9" • Freshman Chicago, Ill. • Whitney Young High School

# **CAREER/SEASON HIGHS**

Career: 8 (2x) last at Florida State (1/27/13)

Season: same

Rebounds

Career: 4 (3x) last vs. Duke (2/14/13)

Season: same

Career: 3 vs. Duke (2/14/13)

Season: same

Career: 1 (3x) last vs. Virginia (2/10/13)

Season: same

Career: 3 at Florida State (1/27/13)

Season: same

**Field Goals** 

Career: 3 (2x) last at Florida State (1/27/13) Season: same

Field Goal Att. Career: 9 vs. Old Dominion (11/9/12)

Season: same

3-Point Field Goals

Career: 2 (3x) last at Florida State (1/27/13)

3-Point Field Goal Att.

Career: 5 vs. Old Dominion (11/9/12)

Season: same

Career: 2 vs. Old Dominion (11/9/12)

Season: same

Free Throw Att.

Career: 2 (3x) last vs. Duke (2/14/13)

Season: samé

Minutes Played Career: 29 vs. Duke (2/14/13)

Season: same

GA	ME-BY-GAME ST	ATISTICS												
Date	Opponent	GS FG-FGA	3FG-FGA	FT-FTA	Off	Def	Tot	PF	TP	Α	то	В	s	Min
N9	Old Dominion	0-9	0-5	2-2	1	2	3	2	2	0	3	0	1	14
N14	Appalachian State	3-7	2-4	0-0	2	0	2	1	8	1	0	0	0	15
N18	at Michigan State	1-2	1-1	0-0	0	4	4	2	3	1	2	0	0	13
N25	George Washington	1-5	0-2	0-0	0	4	4	1	2	1	0	0	1	15
N28	Wisconsin	1-5	1-4	0-1	0	1	1	1	3	2	1	0	1	21
D1	Longwood	2-7	2-4	0-0	0	2	2	1	6	0	1	0	0	14
D5	at Richmond	2-2	0-0	0-0	0	0	0	3	4	0	2	0	1	6
D12	Penn State	2-6	1-3	0-1	0	1	1	0	5	1	2	0	1	19
D16	Florida Gulf Coast	1-2	0-0	0-0	1	0	1	0	2	1	1	0	0	4
D22	Wake Forest *	0-0	0-0	0-0	0	0	0	0	0	0	0	0	0	1
D28	North Carolina A&T	0-2	0-0	0-0	0	0	0	0	0	0	0	0	0	3
D30	Hampton	0-2	0-1	0-0	0	0	0	0	0	0	1	0	0	3
J3	at Virginia *				Di	d No	t Play	/						
J6	at North Carolina *				Di	d No	t Play	/						
J10	Boston College *	0-1	0-1	0-0	0	0	0	1	0	1	1	0	0	5
J13	Maryland *	0-2	0-0	0-0	0	0	0	1	0	0	0	0	0	5
J16	at Duke *	2-6	0-3	0-2	0	2	2	1	4	1	1	0	1	17
J24	at NC State *	* 0-1	0-1	0-0	0	0	0	0	0	0	1	1	0	3
J27	at Florida State *	3-8	2-4	0-0	0	2	2	1	8	0	3	0	3	12
J31	Clemson *	0-3	0-2	0-0	0	1	1	2	0	1	3	0	0	17
F3	at Miami *	1-5	0-0	0-1	0	0	0	1	2	1	1	0	0	9
F8	at Georgia Tech *	1-2	0-0	0-0	0	2	2	2	2	0	2	1	1	9
F10	Virginia *	2-4	1-1	0-0	0	1	1	2	5	1	2	1	0	16
F14	Duke *	1-7	0-2	1-2	1	3	4	4	3	3	3	0	2	29
F17	at Clemson *													
F22	North Carolina *													
F24	Florida State *													
F28	at Wake Forest *													
M3	Miami *													

									3pt FG	is					Rebo	unds									
Year	GP	GS	Min	Avg	FG	FGA	Pct	FG	FGA	Pct	FT	FTA	Pct	Off	Def	Tot	Avg	PF	FO	Α	TO	Blk	Stl	Pts	Avg
2012-13	22	1	244	11.1	23	88	.261	10	38	.263	3	9	.333	5	25	30	1.4	26	0	15	30	3	12	59	2.7
TOTAL	22	1	244	11 1	23	22	261	10	38	263	3	9	333	5	25	30	1 4	26	Ω	15	30	3	12	59	2.7

$C \Lambda \Gamma$	DEED CTA	TICTICC -	<b>ACC ONIV</b>
	CEER SIA		

									3pt FG	as .					Rebo	ounds									
Year	GP	GS	Min	Avg	FG	FGA	Pct	FG	FGA	Pct	FT	FTA	Pct	Off	Def	Tot	Avg	PF	FO	Α	TO	Blk	Stl	Pts	Avg
2012-13	11	1	123	11.2	10	39	.256	3	14	.214	1	5	.200	1	11	12	1.1	15	0	8	17	3	7	24	2.2
TOTAL	11	1	123	11.2	10	39	.256	3	14	.214	1	5	.200	1	11	12	1.1	15	0	8	17	3	7	24	2.2



# **KELSEY CONYERS**

Guard • 5'9" • Sophomore Chesterfield, Va. • Cosby High School

# **CAREER/SEASON HIGHS**

**Career Highs** 

Points: 5 vs. Minnesota (11/26/11) Season: 3 vs. George Washington (11/25/12)

Rebounds

Career: 4 (2x) last at Duke (2/15/12)

Season:

Career:2 vs. Clemson (2/3/12)

Season: 1 at Michigan State (11/18/12)

Career: 1 at Wake Forest (2/26/12)

Season:

Steals

Career: 4 at UCF (12/18/11) Season: 1 vs. Wake Forest (12/22/12)

Career: 2 (2x) last at UCF (12/18/11)

Season: 1 vs. George Washington (11/25/12)

Field Goal Att.

Career: 4 (3x) last at Miami (1/23/12)

Season: 1 (3x) last vs. Wisconsin (11/28/12)

3-Point Field Goals

Career: 1 (4x) last vs. George Washington (11/25/12) Season: 1 vs. George Washington (11/25/12)

3-Point Field Goal Att.

Career: 2 (4x) last at Miami (1/23/12)

Season: 1 (4x) last vs. N.C. A&T (12/28/12)

Free Throws Career: 2 vs. UMBC (12/29/11)

Season: 1 vs. Hampton (12/30/12)

Free Throw Att.

Career: 4 vs. UMBC (12/29/11) Season: 2 (2x) last vs. Hampton (12/30/12)

Minutes Played

Career: 24 (2x) last vs. Duke (1/15/12)

Season: 5 (2x) last at Michigan State (11/18/12)

GA	ME-BY-GAME ST	ATISTICS												
Date	Opponent	GS FG-FGA	3FG-FGA	FT-FTA	Off	Def	Tot	PF	TP	Α	то	В	S	Min
N9	Old Dominion	0-1	0-0	0-0	0	0	0	1	0	0	1	0	0	5
N14	Appalachian State				Di	d No	t Play	,						
N18	at Michigan State	0-0	0-0	0-0	0	0	0	1	0	1	2	0	0	5
N25	George Washington	1-1	1-1	0-0	0	0	0	0	3	0	1	0	0	1
N28	Wisconsin	0-1	0-1	0-0	0	0	0	0	0	0	0	0	0	3
D1	Longwood	0-0	0-0	0-2	0	0	0	1	0	0	1	0	0	4
D5	at Richmond				Di	d No	t Play	/						
D12	Penn State				Di	d No	t Play	/						
D16	Florida Gulf Coast				Di	d No	t Play	/						
D22	Wake Forest *	0-0	0-0	0-0	0	0	0	0	0	0	0	0	1	1
D28	North Carolina A&T	0-1	0-0	0-0	0	0	0	1	0	0	0	0	0	2
D30	Hampton	0-0	0-0	1-2	0	0	0	0	1	0	0	0	0	0+
J3	at Virginia *				Di	d No	t Play	/						
J6	at North Carolina *				Di	d No	t Play	/						
J10	Boston College *				Di	d No	t Play	/						
J13	Maryland *				Di	d No	t Play	/						
J16	at Duke *				Di	d No	t Play	/						
J24	at NC State *				Di	d No	t Play	/						
J27	at Florida State *				Di	d No	t Play	/						
J31	Clemson *				Di	d No	t Play	/						
F3	at Miami *				Di	d No	t Play	/						
F8	at Georgia Tech *				Di	d No	t Play	/						
F10	Virginia *				Di	d No	t Play	/						
F14	Duke *				Di	d No	t Play	/						
F17	at Clemson *													
F22	North Carolina *													
F24	Florida State *													
F28	at Wake Forest *													
M3	Miami *													

# **CAREER STATISTICS**


									3pt FG	as .					Rebo	ounds	5								
Year	GP	GS	Min	Avg	FG	FGA	Pct	FG	FGA	Pct	FT	FTA	Pct	Off	Def	Tot	Avg	PF	FO	Α	TO	Blk	Stl	Pts	Avg
2011-12	29	2	319	11.0	7	37	.189	3	18	.167	4	15	.267	15	17	32	1.1	28	0	12	21	1	14	21	0.7
2012-13	8	0	21	2.6	1	4	.250	1	2	.500	1	4	.250	0	0	0	0.0	4	0	1	5	0	1	4	0.5
TOTAL	37	2	340	92	8	41	195	4	20	200	5	19	263	15	17	32	0.9	32	Ω	13	26	1	15	25	0.7


# **CAREER STATISTICS • ACC ONLY**

									3pt FG	as .					Rebo	ounds									
Year	GP	GS	Min	Avg	FG	FGA	Pct	FG	FGA	Pct	FT	FTA	Pct	Off	Def	Tot	Avg	PF	FO	Α	TO	Blk	Stl	Pts	Avg
2011-12	15	1	166	11.1	2	18	.111	1	9	.111	1	4	.250	7	10	17	1.1	15	0	5	12	1	5	6	0.4
2012-13	1	0	1	1.0	0	0	.000	0	0	.000	0	0	.000	0	0	0	0.0	0	0	0	0	0	1	0	0.0
TOTAL	16	1	167	10.4	2	18	.111	1	9	.111	1	4	.250	7	10	17	1.1	15	0	5	12	1	6	6	0.4

# **GAME-BY-GAME COMPARISON**

					SCO	RING		TOTA	L		3-PTR	RS.				REBO	UNDS					
Opponent	Date	Score	W/L	1st	2nd	OT Mar	FG	FGA	Pct	FG	FGA	Pct	FT	FTA	Pct.	Reb.	Mar	Α	TO	Blk	Stl	Fouls
VIRGINIA TECH	11/9/12	35-55	L	13	22	-20	14	56	.250	0	12	.000	7	11	.636	37	-10	7	16	3	7	17
vs. Old Dominion				21	34		19	54	.352	6	18	.333	11	18	.611	47		11	16	4	7	13
VIRGINIA TECH	11/14/12	71-68	W	28	43	+3	28	59	.475	9	17	.529	6	8	.750	31	+6	21	14	2	4	21
vs. Appalachian Stat	te			31	37		20	44	.455	8	18	.444	20	23	.870	25		15	14	5	7	14
VIRGINIA TECH	11/18/12	29-57	L	16	13	-28	11	43	.256	4	10	.400	3	3	1.000	33	-1	7	21	4	4	19
at Michigan State				30	27		22	52	.423	4	14	.286	9	18	.500	34		15	8	0	9	8
VIRGINIA TECH	11/25/12	50-31	W	26	15	+19	21	52	.404	1	8	.125	7	11	.636	44	+17	12	19	4	5	17
vs. George Washing	ton			15	16		11	45	.244	3	8	.375	6	22	.273	27		7	17	5	6	12
VIRGINIA TECH	11/28/12	47-38	W	19	28	+9	17	48	.354	2	14	.143	11	15	.733	36	+6	13	19	2	6	13
vs. Wisconsin				20	18		15	50	.300	2	19	.105	6	8	.750	30		8	18	1	5	16
VIRGINIA TECH	12/1/12	73-58	W	28	45	+15	29	58	.500	4	9	.444	11	17	.647	36	+5	25	19	3	6	19
vs. Longwood	• •			26	32		20	54	.370	8	22	.364	10	13	.769	31		10	24	1	7	21
VIRGINIA TECH	12/5/12	51-65	L	29	22	-14	18	44	.409	1	3	.333	14	21	.667	27	+1	8	17	3	6	17
at Richmond				41	24		22	47	.468	9	14	.643	12	14	.857	26		16	18	2	9	16
VIRGINIA TECH	12/12/12	41-60	L	21	20	-19	14	54	.259	3	12	.250	10	12	.833	30	-19	7	16	6	7	13
vs. #11/10 Penn Sta				28	32		23	60	.383	4	12	.333	10	13	.769	49		8	17	3	8	13
VIRGINIA TECH	12/16/12	56-63	L	24	32	-7	24	61	.393	0	5	.000	8	17	.471	37	+6	14	12	6	7	19
vs. Florida Gulf Coas				35	28		20	46	.435	6	19	.316	17	23	.739	31		13	17	1	5	14
VIRGINIA TECH	12/22/12	73-52	W	35	38	+21	29	55	.527	3	10	.300	12	18	.667	38	+12	22	17	4	8	21
vs. Wake Forest	, ,			20	32		20	54	.370	4	13	.308	8	21	.381	26		7	15	3	7	18
VIRGINIA TECH	12/28/12	58-39	W	31	27	+19	26	60	.433	4	13	.308	2	2	1.000	48	+22	15	15	3	6	17
vs. North Carolina A				18	21		11	45	.244	2	10	.200	15	23	.652	26		1	13	2	11	11
VIRGINIA TECH	12/30/12	55-45	W	10	45	+10	16	48	.333	1	10	.100	22	29	.759	38	+0	10	14	7	9	17
vs. Hampton	,,			17	28		17	58	.293	6	13	.462	5	13	.385	38		7	17	6	6	22
VIRGINIA TECH	1/3/13	48-52	L	14	34	-4	18	47	.383	2	5	.400	10	11	.909	28	-5	12	15	0	1	18
at Virginia	, -, -			24	28		19	48	.396	2	11	.182	12	18	.667	33		5	13	0	11	13
VIRGINIA TECH	1/6/13	45-48	L	22	23	-3	18	43	.419	2	7	.286	7	12	.583	29	-3	10	24	4	8	18
at #15/23 North Car	rolina			22	26		16	48	.333	2	13	.154	14	21	.667	32		9	20	2	13	16
VIRGINIA TECH	1/10/13	46-53	L	16	30	-7	14	51	.275	1	11	.091	17	25	.680	40	+10	7	15	3	4	19
vs. Boston College	_, ,			28	25		18	46	.391	5	15	.333	12	19	.632	30		14	13	0	5	21
VIRGINIA TECH	1/13/13	45-74	L	22	23	-29	19	68	.279	0	8	.000	7	15	.467	33	-10	9	11	2	10	15
vs. #10/10 Marvland				37	37		27	50	.540	6	8	.750	14	18	.778	43		19	22	5	3	16
VIRGINIA TECH	1/16/13	26-58	L	12	14	-32	12	45	.267	1	7	.143	1	10	.100	34	-15	6	27	4	7	15
at #4/4 Duke	_, ,		_	29	29		23	65	.354	2	9	.222	10	17	.588	49		8	16	5	19	12
VIRGINIA TECH	1/24/13	39-58	L	18	21	-19	14	53	.264	1	10	.100	10	13	.769	36	-4	9	19	5	10	18
at NC State	_,,		=	30	28		20	55	.364	7	12	.583	11	16	.688	40	-	12	15	4	11	11
VIRGINIA TECH	1/27/13	56-70	L	30	26	-14	25	66	.379	4	11	.364	2	3	.667	39	+4	10	23	3	12	22
at #22/21 Florida St			=	34	36		25	55	.455	1	7	.143	19	27	.704	35	-	11	17	3	10	10
VIRGINIA TECH	1/31/13	37-47	L	15	22	-10	14	56	.250	1	16	.063	8	11	.727	42	+6	10	18	5	5	16
vs. Clemson	1/31/13	37 17	-	21	26	10	18	49	.367	3	8	.375	8	20	.400	36	. 0	12	13	1	8	13
VIRGINIA TECH	2/3/13	42-68	L	23	19	-26	16	51	.314	0	7	.000	10	15	.667	39	-8	10	20	3	6	15
at Miami	2/3/13	12 00	-	39	29	20	25	71	.352	5	21	.238	13	17	.765	47	Ü	14	10	2	10	16
VIRGINIA TECH	2/8/13	63-61	W	31	32	+2	25	47	.532	7	10	.700	6	16	.375	31	+1	18	18	4	7	15
at Georgia Tech	2,0,13	00 01	**	33	28		24	55	.436	4	11	.364	9	17	.529	30		13	13	2	13	14
VIRGINIA TECH	2/10/13	47-50	L	30	17	-3	16	52	.308	7	15	.467	8	13	.615	34	-2	9	10	7	3	17
vs. Virginia	2/10/13	<del>-</del> 1-30	_	24	26	-5	19	48	.396	2	12	.167	10	20	.500	36	-2	7	11	5	6	16
VIRGINIA TECH	2/14/13	33-77	L	14	19	-44	15	54	.278	2	13	.154	1	4	.250	25	-19	8	23	5	7	19
vs. #5/4 Duke	∠/ 1→/ 1J	33-11	_	40	37	-44	25	54	.463	7	15	.467	20	24	.833	44	13	15	18	6	10	10
vs. #3/4 DUKE				40	31		23	54	.405		13	.407	20	24	.033	44		13	10	U	10	10





| In Off 2nd Fast | Points | Paint T/O Chance Break Bench | VT 10 7 2 4 10 | DUKE 36 23 15 12 10 |

Officials: Dennis DeMayo, Mark Zentz, Angelica Suffren Technical fouls: Virginia Tech-None. Duke-None. Attendance: 4548

Last FG - VT 2nd-01:51, DUKE 2nd-00:17. Largest lead - VT None, DUKE by 35 2nd-04:52.

| In Off 2nd Fast | Points | Paint T/O Chance Break Bench | MD 32 12 12 6 23 | VT 22 12 6 4 16

Score tied - 0 times PAGE 24

Last FG - MD 2nd-02:05, VT 2nd-02:29. Largest lead - MD by 29 2nd-02:58, VT None

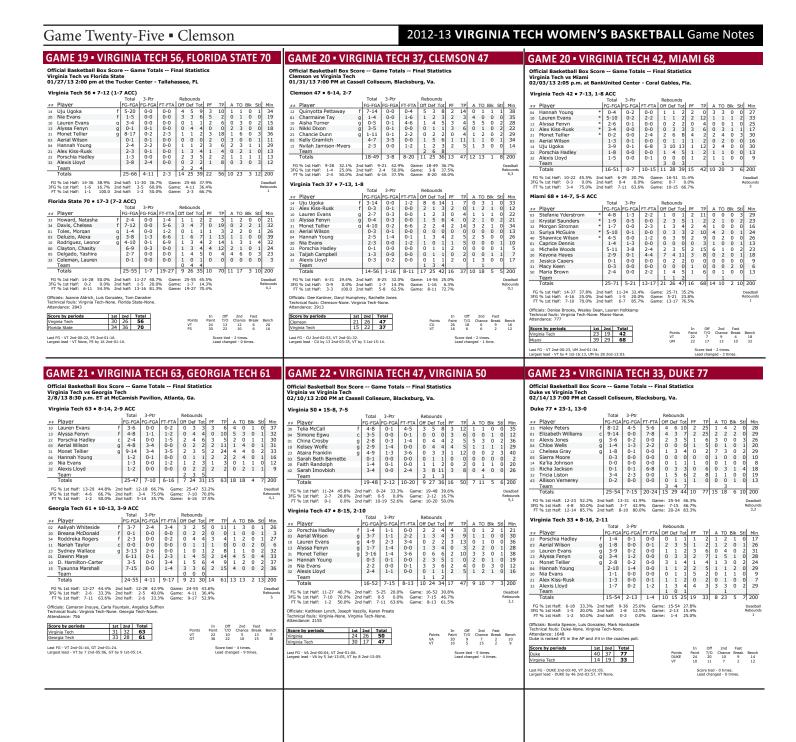
1st 2nd Total 12 14 26 29 29 58

Attendance: 1228
Fouled Out: VT: #20 Evans, N. @ 0:35.3 in 2nd half

Last FG - VT 2nd-00:25, ST 2nd-01:02. Largest lead - VT None, ST by 21 2nd-00:35.

| In Off 2nd Fast | Points | Paint T/O Chance Break Bench | VT 14 5 5 4 24 | ST 22 19 14 7 20 |

Score tied - 0 times.



		SEASON SU	JPERLATIVES
Virginia Tech - TEAM GAME	HIGHS		Virginia Tech - G
Points	73	WAKE FOREST (12/22/12)	Points
	73	LONGWOOD (12/1/12)	Field Goals Made
Field Goals Made	29	WAKE FOREST (12/22/12)	Field Goal Attemp
	29	LONGWOOD (12/1/2)	
Field Goal Attempts	68	MARYLAND (1/13/13)	Field Goal %
Field Goal %	.532 (25-47)	at Georgia Tech (2/8/13)	
3 PT FG Made	9	APPALACHIAN STATE (11/14/12)	3 PT FG Made
3 PT FG Attempts	17	APPALACHIAN STATE (11/14/12)	
3 PT FG % (min 10 att)	.700 (7-10)	at Georgia Tech (3/8/13)	
Free Throws Made	22	HAMPTON (12/30/12)	
Free Throw Attempts	29	HAMPTON (12/30/12)	3 PT FG Attempts
Free Throw % (min. 10 att)	.909 (10-11)	at Virginia (1/3/13)	3 PT FG %
Rebounds	48	NORTH CAROLINA A&T (12/28/12)	
Assists	25	LONGWOOD (12/01/12)	
Steals	12	at Florida State (1/27/13)	
Blocked Shots	7	VIRGINIA (2/10/13)	Free Throws Mad
	7	HAMPTON (12/30/12)	
Turnovers	27	at Duke (1/16/13)	Free Throw Atten
Fouls	22	at Florida State (1/27/13)	Free Throw % (m

Points         26         at Duke (1/16/13)           Field Goals Made         11         at Michigan State (11/18/12)           Field Goal Attempts         43         at North Carolina (1/6/13)           43         at Michigan State (11/18/12)           Field Goal %         .250 (14-56)         CLEMSON (1/31/13)           250 (14-56)         OLD DOMINION (11/09/12)           3 PT FG Made         0         at Miami (2/3/13)           0         MARYLAND (1/13/13)           0         FLORIDA GULF COAST (12/16/12)           0         OLD DOMINION (11/09/12)           3 PT FG Attempts         3         at Richmond (12/5/12)           3 PT FG %         .000 (0-7)         at Miami (2/3/13)           .000 (0-8)         MARYLAND (1/13/13)           .000 (0-5)         FLORIDA GULF COAST (12/16/12)           .000 (0-12)         OLD DOMINION (11/09/12)           Free Throws Made         1         DUKE (2/14/13)           1         at Duke (1/26/13)           Free Throw Attempts         2         NORTH CAROLINA A&T (12/28/12)           Free Throw % (min. 10 att.)         .100 (1-10)         at Duke (1/16/13)           Rebounds         27         at Richmond (12/05/12)           Assists         6	Virginia Tech - GAME LOWS		
Field Goal Attempts 43 at North Carolina (1/6/13) 43 at Michigan State (11/18/12) Field Goal % .250 (14-56) CLEMSON (1/31/13) .250 (14-56) OLD DOMINION (11/09/12) 3 PT FG Made 0 at Miami (2/3/13) 0 MARYLAND (1/13/13) 0 FLORIDA GULF COAST (12/16/12) 0 OLD DOMINION (11/09/12) 3 PT FG Attempts 3 at Richmond (12/5/12) 3 PT FG % .000 (0-7) at Miami (2/3/13) .000 (0-8) MARYLAND (1/13/13) .000 (0-8) MARYLAND (1/13/13) .000 (0-12) OLD DOMINION (11/09/12) Free Throws Made 1 DUKE (2/14/13) 1 at Duke (1/16/13) Free Throw Attempts 2 NORTH CAROLINA A&T (12/28/12) Free Throw % (min. 10 att.) .100 (1-10) at Duke (1/16/13) Rebounds 27 at Richmond (12/05/12) Assists 6 at Duke (1/16/13) Steals	Points	26	at Duke (1/16/13)
43 at Michigan State (11/18/12)   Field Goal %	Field Goals Made	11	at Michigan State (11/18/12)
Field Goal %  .250 (14-56) CLEMSON (1/31/13) .250 (14-56) OLD DOMINION (11/09/12)  3 PT FG Made  0 at Miami (2/3/13) 0 MARYLAND (1/13/13) 0 FLORIDA GULF COAST (12/16/12) 0 OLD DOMINION (11/09/12)  3 PT FG Attempts 3 at Richmond (12/5/12) 3 PT FG %  .000 (0-7) at Miami (2/3/13) .000 (0-8) MARYLAND (1/13/13) .000 (0-8) MARYLAND (1/13/13) .000 (0-12) OLD DOMINION (11/09/12)  Free Throws Made 1 DUKE (2/14/13) 1 at Duke (1/26/13)  Free Throw Attempts 2 NORTH CAROLINA A&T (12/28/12) Free Throw % (min. 10 att.) Rebounds 27 at Richmond (12/05/12) Assists 6 at Duke (1/16/13) Steals	Field Goal Attempts	43	at North Carolina (1/6/13)
250 (14-56) OLD DOMINION (11/09/12)  3 PT FG Made  0 at Miami (2/3/13) 0 MARYLAND (1/13/13) 0 FLORIDA GULF COAST (12/16/12) 0 OLD DOMINION (11/09/12)  3 PT FG Attempts 3 at Richmond (12/5/12) 3 PT FG %  0.000 (0-7) at Miami (2/3/13) 0.000 (0-8) MARYLAND (1/13/13) 0.000 (0-5) FLORIDA GULF COAST (12/16/12) 0.000 (0-12) OLD DOMINION (11/09/12)  Free Throws Made 1 DUKE (2/14/13) 1 at Duke (1/26/13)  Free Throw Attempts 2 NORTH CAROLINA A&T (12/28/12)  Free Throw % (min. 10 att.) 1.00 (1-10) at Duke (1/16/13)  Rebounds 27 at Richmond (12/05/12)  Assists 6 at Duke (1/16/13)  Steals		43	at Michigan State (11/18/12)
3 PT FG Made  0 at Miami (2/3/13) 0 MARYLAND (1/13/13) 0 FLORIDA GULF COAST (12/16/12) 0 OLD DOMINION (11/09/12) 3 PT FG Attempts 3 at Richmond (12/5/12) 3 PT FG % 0.000 (0-7) at Miami (2/3/13) 0.000 (0-8) MARYLAND (1/13/13) 0.000 (0-5) FLORIDA GULF COAST (12/16/12) 0.000 (0-12) OLD DOMINION (11/09/12)  Free Throws Made 1 DUKE (2/14/13) 1 at Duke (1/26/13)  Free Throw Attempts 2 NORTH CAROLINA A&T (12/28/12) Free Throw % (min. 10 att.) 1.00 (1-10) at Duke (1/16/13) Rebounds 27 at Richmond (12/05/12) Assists 6 at Duke (1/16/13) Steals	Field Goal %	.250 (14-56)	CLEMSON (1/31/13)
0 MARYLAND (1/13/13) 0 FLORIDA GULF COAST (12/16/12) 0 OLD DOMINION (11/09/12) 3 PT FG Attempts 3 at Richmond (12/5/12) 3 PT FG % .000 (0-7) at Miami (2/3/13) .000 (0-8) MARYLAND (1/13/13) .000 (0-5) FLORIDA GULF COAST (12/16/12) .000 (0-12) OLD DOMINION (11/09/12)  Free Throws Made 1 DUKE (2/14/13) 1 at Duke (1/26/13)  Free Throw Attempts 2 NORTH CAROLINA A&T (12/28/12) Free Throw % (min. 10 att.) .100 (1-10) at Duke (1/16/13) Rebounds 27 at Richmond (12/05/12) Assists 6 at Duke (1/16/13) Steals 1 at Virginia (1/3/13)		.250 (14-56)	OLD DOMINION (11/09/12)
0	3 PT FG Made	0	at Miami (2/3/13)
0         OLD DOMINION (11/09/12)           3 PT FG Attempts         3 at Richmond (12/5/12)           3 PT FG %         .000 (0-7) at Miami (2/3/13)           .000 (0-8) MARYLAND (1/13/13)         .000 (0-5) FLORIDA GULF COAST (12/16/12)           .000 (0-12) OLD DOMINION (11/09/12)         DUKE (2/14/13)           Free Throws Made         1 DUKE (2/14/13)           1 at Duke (1/26/13)         Tree Throw Attempts           2 NORTH CAROLINA A&T (12/28/12)           Free Throw % (min. 10 att.)         .100 (1-10) at Duke (1/16/13)           Rebounds         27 at Richmond (12/05/12)           Assists         6 at Duke (1/16/13)           Steals         1 at Virginia (1/3/13)		0	MARYLAND (1/13/13)
3 PT FG Attempts         3 at Richmond (12/5/12)           3 PT FG %         .000 (0-7) at Miami (2/3/13)           .000 (0-8) MARYLAND (1/13/13)         .000 (0-5) FLORIDA GULF COAST (12/16/12)           .000 (0-12) OLD DOMINION (11/09/12)         DUKE (2/14/13)           Free Throws Made         1 DUKE (2/14/13)           1 at Duke (1/26/13)         NORTH CAROLINA A&T (12/28/12)           Free Throw 4ttempts         2 NORTH CAROLINA A&T (12/28/12)           Free Throw % (min. 10 att.)         .100 (1-10) at Duke (1/16/13)           Rebounds         27 at Richmond (12/05/12)           Assists         6 at Duke (1/16/13)           Steals         1 at Virginia (1/3/13)		0	FLORIDA GULF COAST (12/16/12)
3 PT FG % .000 (0-7) at Miami (2/3/13) .000 (0-8) MARYLAND (1/13/13) .000 (0-8) MARYLAND (1/13/13) .000 (0-5) FLORIDA GULF COAST (12/16/12) .000 (0-12) OLD DOMINION (11/09/12) .000 (0-12) DUKE (2/14/13) at Duke (1/26/13) .000 (1/26/14/13) .000 (1/26/14/14/14/14/14/14/14/14/14/14/14/14/14/		0	OLD DOMINION (11/09/12)
.000 (0-8) MARYLAND (1/13/13) .000 (0-5) FLORIDA GULF COAST (12/16/12) .000 (0-12) OLD DOMINION (11/09/12)  Free Throws Made 1 DUKE (2/14/13) 1 at Duke (1/26/13)  Free Throw Attempts 2 NORTH CAROLINA A&T (12/28/12)  Free Throw % (min. 10 att.) .100 (1-10) at Duke (1/16/13)  Rebounds 27 at Richmond (12/05/12)  Assists 6 at Duke (1/16/13)  Steals 1 at Virginia (1/3/13)	3 PT FG Attempts	3	at Richmond (12/5/12)
.000 (0-5)   FLORIDA GULF COAST (12/16/12)   .000 (0-12)   OLD DOMINION (11/09/12)	3 PT FG %	.000 (0-7)	at Miami (2/3/13)
.000 (0-12)   OLD DOMINION (11/09/12)		.000 (0-8)	MARYLAND (1/13/13)
Free Throws Made         1         DUKE (2/14/13)           1         at Duke (1/26/13)           Free Throw Attempts         2         NORTH CAROLINA A&T (12/28/12)           Free Throw % (min. 10 att.)         .100 (1-10)         at Duke (1/16/13)           Rebounds         27         at Richmond (12/05/12)           Assists         6         at Duke (1/16/13)           Steals         1         at Virginia (1/3/13)		.000 (0-5)	FLORIDA GULF COAST (12/16/12)
1 at Duke (1/26/13)   Free Throw Attempts   2 NORTH CAROLINA A&T (12/28/12)   Free Throw % (min. 10 att.)   .100 (1-10)   at Duke (1/16/13)   Rebounds   27 at Richmond (12/05/12)   Assists   6 at Duke (1/16/13)   Steals   1 at Virginia (1/3/13)		.000 (0-12)	OLD DOMINION (11/09/12)
Free Throw Attempts         2         NORTH CAROLINA A&T (12/28/12)           Free Throw % (min. 10 att.)         .100 (1-10)         at Duke (1/16/13)           Rebounds         27         at Richmond (12/05/12)           Assists         6         at Duke (1/16/13)           Steals         1         at Virginia (1/3/13)	Free Throws Made	1	DUKE (2/14/13)
Free Throw % (min. 10 att.)     .100 (1-10)     at Duke (1/16/13)       Rebounds     27     at Richmond (12/05/12)       Assists     6     at Duke (1/16/13)       Steals     1     at Virginia (1/3/13)		11_	at Duke (1/26/13)
Rebounds         27         at Richmond (12/05/12)           Assists         6         at Duke (1/16/13)           Steals         1         at Virginia (1/3/13)	Free Throw Attempts	2	NORTH CAROLINA A&T (12/28/12)
Assists         6         at Duke (1/16/13)           Steals         1         at Virginia (1/3/13)	Free Throw % (min. 10 att.)	.100 (1-10)	at Duke (1/16/13)
Steals 1 at Virginia (1/3/13)	Rebounds	27	at Richmond (12/05/12)
	Assists	6	at Duke (1/16/13)
Blocked Shots 0 at Virginia (1/3/13)	Steals	1	at Virginia (1/3/13)
	Blocked Shots	0	at Virginia (1/3/13)
Turnovers 10 VIRGINIA (2/10/13)	Turnovers	10	VIRGINIA (2/10/13)
Fouls 13 PENN STATE (12/12/12)	Fouls	13	PENN STATE (12/12/12)
13 WISCONSIN (11/28/12)		13	WISCONSIN (11/28/12)

#### Opponent - GAME HIGHS 77 DUKE (2/14/13) Field Goals Made MARYLAND (1/13/13) 27 Field Goal Attempts 71 at Miami (2/3/13) Field Goal % .540 (27-50) MARYLAND (1/13/13) 3 PT FG Made at Richmond (12/05/12) 3 PT FG Attempts LONGWOOD (12/01/12) .750 (6-8) MARYLAND (1/13/13) 3 PT FG % (min. 5 made) Free Throws Made 20 DUKE (2/14/13) 20 APPALACHIAN STATE (11/14/12) Free Throw Attempts 27 at Florida State (1/27/13) Free Throw % (min. 10 att.) .870 (20-23) APPALACHIAN STATE (11/14/12) Rebounds 49 at Duke (1/16/13) PENN STATE (12/12/12) Assists 19 MARYLAND (1/13/13) Steals 19 at Duke (1/16/13) **Blocked Shots** DUKE (2/14/13) 6 HAMPTON (12/30/12) Turnovers 24 LONGWOOD (12/01/12) 22 HAMPTON (12/30/12) Fouls

Opponent - GAME LOWS		
Points	31	GEORGE WASHINGTON (11/25/12)
Field Goals Made	11	NORTH CAROLINA A&T (12/28/12)
	11	GEORGE WASHINGTON (11/25/12)
Field Goal Attempts	44	APPALACHIAN STATE (11/14/12)
Field Goal %	.244 (11-45)	NORTH CAROLINA A&T (12/28/12)
	.244 (11-45)	GEORGE WASHINGTON (11/25/12)
3 PT FG Made	1	at Florida State (1/27/13)
3 PT FG Attempts	7	at Florida State (1/27/13)
3 PT FG %	.105 (2-19)	WISCONSIN (11/28/12)
Free Throws Made	5	HAMPTON (12/30/12)
Free Throw Attempts	8	WISCONSIN (11/28/12)
Free Throw % (min. 10 att.)	.273 (6-22)	GEORGE WASHINGTON (11/25/12)
Rebounds	25	APPALACHIAN STATE (11/14/12)
Assists	1	NORTH CAROLINA A&T (12/28/12)
Steals	3	MARYLAND (1/13/13)
Blocked Shots	0	BOSTON COLLEGE (1/10/13)
	0	at Virginia (1/3/13)
	0	at Michigan State (11/18/12)
Turnovers	8	at Michigan State (11/18/12)
Fouls	8	at Michigan State (11/18/12)

Virginia Tech - INDIVIDUAL GAME HIGHS										
Points	28	Uju Ugoka vs Wake Forest (12/22/12)								
Field Goals Made	13	Uju Ugoka vs Wake Forest (12/22/12)								
Field Goal Att.	20	Uju Ugoka at Florida State (1/27/13)								
FG Pct (min 5 made)	.722 (13-18)	Uju Ugoka vs Wake Forest (12/22/12)								
3-Point FG Made	3	Aerial Wilson at Georgia Tech (2/8/13)								
	3	Monet Tellier at Georgia Tech (2/8/13)								
	3	Monet Tellier vs Wake Forest (12/22/12)								
	3	Monet Tellier vs Appalachian State (11/14/12)								
3-Point FG Att.	5	Monet Tellier vs Appalachian State (11/14/12)								
	5	Alexis Lloyd vs Old Dominion (11/09/12)								
	5	Alyssa Fenyn vs North Carolina A&T (12/28/12)								
3-Pt FG Pct (min 3 made)	.750 (3-4)	Aerial Wilson at Georgia Tech (2/8/13)								
	.750 (3-4)	Monet Tellier at Georgia Tech (2/8/13)								
Free Throws Made	9	Uju Ugoka vs Boston College (1/10/13)								
	9	Monet Tellier vs Wisconsin (11/28/12)								
Free Throw Att.	13	Uju Ugoka vs Boston College (1/10/13)								
FT Pct (min 5 made)	1.000 (6-6)	Monet Tellier vs Clemson (1/31/13)								
	1.000 (9-9)	Monet Tellier vs Wisconsin (11/28/12)								
Rebounds	14	Uju Ugoka vs Clemson (1/31/13)								
Assists	10	Lauren Evans vs Longwood (12/01/12)								
Steals	4	Hannah Young vs Hampton (12/30/12)								
Blocked Shots	4	Taijah Campbell vs Florida Gulf Coast (12/16/12)								

OPPONENT INDIVIDUAL GAME HIGHS										
Points 3	6	Anna Freeman vs Appalachian State (11/14/12)								
Field Goals Made 1	0	Anna Freeman vs Appalachian State (11/14/12)								
Field Goal Att. 1	8	Anna Freeman vs Appalachian State (11/14/12)								
FG Pct (min 5 made) .778 (7-9	9)	Maggie Lucas vs. Penn State (12/12/12)								
3-Point FG Made	6	Anna Freeman vs Appalachian State (11/14/12)								
3-Point FG Att. 1	1	Anna Freeman vs Appalachian State (11/14/12)								
3-Pt FG Pct (min 4 made) .800 (4-5	5)	Haley Peters vs Duke (2/14/13)								
Free Throws Made 1	1	Sarah Hansen vs Florida Gulf Coast (12/16/12)								
Free Throw Att. 1	3	Sarah Hansen vs Florida Gulf Coast (12/16/12)								
FT Pct (min 10 made) 1.000 (10-10	))	Anna Freeman vs Appalachian State (11/14/12)								
Rebounds 1	8	Alyssa Thomas vs Maryland (1/13/13)								
Assists	7	Chelsea Gray vs. Duke (2/14/13)								
Steals	7	Chelsea Gray at Duke (1/16/13)								
Blocked Shots	3	Elizabeth Williams at Duke (1/16/13)								
	3	Alyssa Thomas vs Maryland (1/13/13)								
	3	Nicole Hamilton vs Hampton (12/30/12)								
	3	Anjaleace White vs George Washington (11/25/12)								



# Virginia Tech Women's Basketball Virginia Tech Combined Team Statistics (as of Feb 16, 2013) Conference Games



RECORD:	OVERALL	HOME	AWAY	NEUTRAL
ALL GAMES	2-11	1-5	1-6	0-0
CONFERENCE	2-11	1-5	1-6	0-0
NON-CONFERENCE	0-0	0-0	0-0	0-0

					Tota	I	3-Poi	int	F-Thre	ow		Rebo	unds									
##	Player	gp-gs	min	avg	fg-fga	fg%	3fg-fga	3fg%	ft-fta	ft%	off	def	tot	avg	pf	dq	а	to	blk	stl	pts	avg
31	Monet Tellier	13-12	431	33.2	60-159	.377	13-39	.333	38-58	.655	25	42	67	5.2	28	0	30	55	1	23	171	13.2
14	Uju Ugoka	10-9	306	30.6	51-139	.367	0-4	.000	29-48	.604	33	52	85	8.5	23	1	5	27	2	4	131	13.1
10	Lauren Evans	13-13	335	25.8	27-69	.391	2-13	.154	5-8	.625	8	18	26	2.0	22	0	18	27	3	14	61	4.7
13	Alyssa Fenyn	13-11	331	25.5	20-68	.294	3-21	.143	7-8	.875	4	41	45	3.5	14	0	26	24	2	9	50	3.8
24	Taijah Campbell	7-6	147	21.0	11-30	.367	0-0	.000	0-1	.000	6	12	18	2.6	23	2	2	5	11	1	22	3.1
20	Nia Evans	12-2	155	12.9	12-33	.364	0-0	.000	10-18	.556	18	22	40	3.3	32	3	2	8	7	8	34	2.8
3	Aerial Wilson	13-3	229	17.6	14-49	.286	4-14	.286	2-3	.667	8	14	22	1.7	22	0	23	16	1	7	34	2.6
22	Porschia Hadley	13-3	184	14.2	13-42	.310	1-2	.500	5-11	.455	12	23	35	2.7	20	0	6	12	9	7	32	2.5
32	Alexis Lloyd	11-1	123	11.2	10-39	.256	3-14	.214	1-5	.200	1	11	12	1.1	15	0	8	17	3	7	24	2.2
4	Hannah Young	13-3	280	21.5	9-40	.225	5-20	.250	0-1	.000	12	25	37	2.8	21	0	19	32	6	6	23	1.8
21	Alex Kiss-Rusk	10-2	75	7.5	8-19	.421	0-2	.000	0-3	.000	6	8	14	1.4	8	0	1	9	4	1	16	1.6
2	Kerry Sarver	2-0	1	0.5	0-0	.000	0-0	.000	2-2	1.000	0	1	1	0.5	0	0	0	1	0	0	2	1.0
12	Rachel Nichols	2-0	1	0.5	0-1	.000	0-1	.000	0-0	.000	0	0	0	0.0	0	0	0	0	0	0	0	0.0
23	Larryqua Hall	2-0	1	0.5	0-0	.000	0-0	.000	0-0	.000	0	0	0	0.0	0	0	0	0	0	0	0	0.0
33	Kelsey Conyers	1-0	1	1.0	0-0	.000	0-0	.000	0-0	.000	0	0	0	0.0	0	0	0	0	0	1	0	0.0
	Total	13	2600		235-688	.342	31-130	.238	99-166	.596	156	292	448	34.5	228	6	140	240	49	88	600	46.2
	Opponent	13	2600		279-698	.400	50-155	.323	160-255	.627	165	316	481	37.0	186	3	146	196	38	126	768	59.1

TEAM STATISTICS	VT	OPP
SCORING	600	768
Starters	443	556
Bench	157	212
Points per game	46.2	59.1
Scoring margin	-12.9	-
FIELD GOALS-ATT	235-688	279-698
Field goal pct	.342	.400
3 POINT FG-ATT	31-130	50-155
3-point FG pct	.238	.323
3-point FG made per game	2.4	3.8
FREE THROWS-ATT	99-166	160-255
Free throw pct	.596	.627
F-Throws made per game	7.6	12.3
REBOUNDS	448	481
Rebounds per game	34.5	37.0
Rebounding margin	-2.5	-
ASSISTS	140	146
Assists per game	10.8	11.2
TURNOVERS	240	196
Turnovers per game	18.5	15.1
Turnover margin	-3.4	-
Assist/turnover ratio	0.6	0.7
STEALS	88	126
Steals per game	6.8	9.7
BLOCKS	49	38
Blocks per game	3.8	2.9
WINNING STREAK	0	-
Home win streak	0	-
ATTENDANCE	14,408	17,198
Home games-Avg/Game	6-2,401	7-2,457
Neutral site-Avg/Game	-	0-0

Score by Periods	1st	2nd	Totals
Virginia Tech	282	318	600
Opponents	381	387	768

	Date	Opponent		Score	Att.
*	12/22/12	WAKE FOREST	W	73-52	4017
*	01/03/13	at Virginia	L	48-52	4031
*	01/06/13	at (15) North Carolina	L	45-48	3015
*	01/10/13	BOSTON COLLEGE	L	46-53	2001
*	01/13/13	MARYLAND	L	45-74	1674
*	01/16/13	at Duke	L	26-58	4548
*	01/24/13	at NC State	L	39-58	1228
*	01/27/13	at (22) Florida State	L	56-70	2843
*	01/31/13	CLEMSON	L	37-47	2913
*	02/03/13	at Miami	L	42-68	777
*	02/08/13	at Georgia Tech	W	63-61	756
*	02/10/13	VIRGINIA	L	47-50	2155
*	02/14/13	(5) DUKE	L	33-77	1648

<sup>\* -</sup> Conference game



# Virginia Tech Women's Basketball Virginia Tech Combined Team Statistics (as of Feb 16, 2013) All Games



RECORD:	OVERALL	HOME	AWAY	NEUTRAL
ALL GAMES	8-16	7-8	1-8	0-0
CONFERENCE	2-11	1-5	1-6	0-0
NON-CONFERENCE	6-5	6-3	0-2	0-0

					Total	l	3-Poi	nt	F-Thre	ow		Rebo	unds									
##	Player	gp-gs	min	avg	fg-fga	fg%	3fg-fga	3fg%	ft-fta	ft%	off	def	tot	avg	pf	dq	а	to	blk	stl	pts	avg
14	Uju Ugoka	11-10	329	29.9	56-149	.376	0-5	.000	29-48	.604	39	58	97	8.8	27	1	5	28	2	7	141	12.8
31	Monet Tellier	24-22	764	31.8	103-274	.376	19-64	.297	77-105	.733	43	93	136	5.7	52	1	69	93	5	32	302	12.6
13	Alyssa Fenyn	24-22	644	26.8	52-145	.359	11-48	.229	32-44	.727	11	76	87	3.6	25	0	65	52	5	12	147	6.1
10	Lauren Evans	24-23	658	27.4	54-138	.391	3-20	.150	15-22	.682	13	36	49	2.0	46	1	38	45	8	29	126	5.3
24	Taijah Campbell	16-15	391	24.4	38-89	.427	1-1	1.000	3-8	.375	32	45	77	4.8	42	2	6	18	23	7	80	5.0
20	Nia Evans	23-2	357	15.5	34-90	.378	0-1	.000	18-30	.600	31	50	81	3.5	55	3	6	19	9	13	86	3.7
22	Porschia Hadley	24-12	368	15.3	33-92	.359	1-4	.250	6-14	.429	27	45	72	3.0	45	0	7	21	14	10	73	3.0
32	Alexis Lloyd	22-1	244	11.1	23-88	.261	10-38	.263	3-9	.333	5	25	30	1.4	26	0	15	30	3	12	59	2.7
3	Aerial Wilson	24-4	433	18.0	23-91	.253	7-29	.241	4-7	.571	10	25	35	1.5	46	1	45	45	2	11	57	2.4
23	Larryqua Hall	10-0	61	6.1	9-12	.750	0-0	.000	4-7	.571	4	4	8	0.8	5	0	1	3	1	7	22	2.2
21	Alex Kiss-Rusk	20-5	213	10.7	18-55	.327	2-8	.250	2-7	.286	10	26	36	1.8	17	0	1	17	14	4	40	2.0
4	Hannah Young	15-4	306	20.4	9-43	.209	5-22	.227	2-3	.667	13	28	41	2.7	26	0	20	34	6	10	25	1.7
33	Kelsey Conyers	8-0	21	2.6	1-4	.250	1-2	.500	1-4	.250	0	0	0	0.0	4	0	1	5	0	1	4	0.5
12	Rachel Nichols	7-0	6	0.9	0-1	.000	0-1	.000	2-2	1.000	0	1	1	0.1	0	0	0	0	0	0	2	0.3
2	Kerry Sarver	7-0	5	0.7	0-0	.000	0-0	.000	2-2	1.000	0	2	2	0.3	0	0	0	1	0	0	2	0.3
	Total	24	4800		453-1271	.356	60-243	.247	200-312	.641	281	564	845	35.2	417	9	279	422	92	155	1166	48.6
	Opponent	24	4800		479-1253	.382	108-322	.335	281-443	.634	277	568	845	35.2	346	6	257	375	68	206	1347	56.1

TEAM STATISTICS	VT	OPP
SCORING	1166	1347
Starters	843	993
Bench	323	354
Points per game	48.6	56.1
Scoring margin	-7.5	-
FIELD GOALS-ATT	453-1271	479-1253
Field goal pct	.356	.382
3 POINT FG-ATT	60-243	108-322
3-point FG pct	.247	.335
3-point FG made per game	2.5	4.5
FREE THROWS-ATT	200-312	281-443
Free throw pct	.641	.634
F-Throws made per game	8.3	11.7
REBOUNDS	845	845
Rebounds per game	35.2	35.2
Rebounding margin	0.0	-
ASSISTS	279	257
Assists per game	11.6	10.7
TURNOVERS	422	375
Turnovers per game	17.6	15.6
Turnover margin	-2.0	-
Assist/turnover ratio	0.7	0.7
STEALS	155	206
Steals per game	6.5	8.6
BLOCKS	92	68
Blocks per game	3.8	2.8
WINNING STREAK	0	-
Home win streak	0	-
ATTENDANCE	32,054	22,049
Home games-Avg/Game	15-2,137	9-2,450
Neutral site-Avg/Game	-	0-0

Score by Periods	1st	2nd	Totals
Virginia Tech	527	639	1166
Opponents	663	684	1347

	Date	Opponent		Score	Att.
_	11/09/12	OLD DOMINION	L	35-55	1631
	11/14/12	APPALACHIAN STATE	W	71-68	1786
	11/18/12	at Michigan State	L	29-57	4334
	11/25/12	GEORGE WASHINGTON	W	50-31	1296
	11/28/12	WISCONSIN	W	47-38	1832
	12/01/12	LONGWOOD	W	73-58	2134
	12/05/12	at Richmond	L	51-65	517
	12/12/12	(11) PENN STATE	L	41-60	3587
	12/16/12	FLORIDA GULF COAST	L	56-63	1767
*	12/22/12	WAKE FOREST	W	73-52	4017
	12/28/12	NORTH CAROLINA A&T	W	58-39	1741
	12/30/12	HAMPTON	W	55-45	1872
*	01/03/13	at Virginia	L	48-52	4031
*	01/06/13	at (15) North Carolina	L	45-48	3015
*	01/10/13	BOSTON COLLEGE	L	46-53	2001
*	01/13/13	MARYLAND	L	45-74	1674
*	01/16/13	at Duke	L	26-58	4548
*	01/24/13	at NC State	L	39-58	1228
*	01/27/13	at (22) Florida State	L	56-70	2843
*	01/31/13	CLEMSON	L	37-47	2913
*	02/03/13	at Miami	L	42-68	777
*	02/08/13	at Georgia Tech	W	63-61	756
*	02/10/13	VIRGINIA	L	47-50	2155
*	02/14/13	(5) DUKE	L	33-77	1648

<sup>\* -</sup> Conference game