

2012-13 VIRGINIA TECH WOMEN'S BASKETBALL GAME NOTES

Primary: April Goode, Associate Director of Athletics Communications • O: 540-231-8823 • C: 540-392-1336 Email: a.goode@vt.edu • Twitter: @VT_WBBall • Facebook.com/hokiesports • www.hokiesports.com Secondary: Kelly Shuman, Athletics Communications Intern • O: 540-231-1494 • Email: kellys3@vt.edu

GAME INFORMATION

Date/Time: February 14, 2013/7 p.m. **Opponent:** #5/4 Duke Site: Blacksburg, Va. (Cassell Coliseum) Radio: 100.7 FM WNMX Talent: Andrew Allegretta, play-by-play TV: None Live Stats: HokieSports.com Live Video: ACC Digital Network Series: Duke leads 20-2 Blacksburg: VT is 1-8 Durham: VT is 1-11 Neutral: VT is 0-1 First Meeting: Jan. 24, 1981 - VT won 65-55 - Blacksburg Last Meeting: Jan. 16, 2013 - Duke won 58-26 - Durham Last Tech win: Nov. 17, 1998 - 72-70 - Durham

SCHEDULE/RESULTS

				Time/			
Date	VT	OPP	Opponent TV	Result			
N9			Old Dominion	L, 35-55			
N14			Appalachian State	W, 71-68			
N18			at Michigan State	L, 29-57			
N25			George Washington	W, 50-31			
	AC	C/Big Te	en Challenge - Blacksburg				
N28			Wisconsin	W, 47-38			
D1			Longwood	W, 73-58			
D5			at Richmond	L, 51-65			
D12		11/10	Penn State	L, 41-60			
D12 D16			Florida Gulf Coast	L, 41-00 L, 56-63			
D22			Wake Forest *	W, 73-52			
D22			North Carolina A&T	W, 58-39			
D30			Hampton	W, 55-45			
J3			at Virginia *	L, 48-52			
J6		15/23	at North Carolina *	L, 45-48			
J10			Boston College *	L, 46-53			
J13		10/10	Maryland *	L, 45-74			
J16		4/4	at Duke *	L, 26-58			
J24			at NC State *	L, 39-58			
J27		21/22	at Florida State *	L, 56-70			
J31		/	Clemson *	L, 37-47			
F3			at Miami *	L, 42-68			
F8			at Georgia Tech * RSN	W, 63-61			
F10			Virginia *	L, 47-50			
F14			Duke * ACCDI	· ·			
F17			at Clemson *	1 p.m.			
F22			North Carolina * RSN	8:30 p.m.			
F24			Florida State *	1 p.m.			
F28			at Wake Forest *	6:30 p.m.			
M3			Miami *	2 p.m.			
	A	CC Tou	rnament - Greensboro, N				
M7			First Round	TBD			
M8			Quarterfinals	TBD			
M9			Semifinals	TBD			
M10			Finals	TBD			
All tim * ACC			Rankings: AP/USA Today-ESPN Schedule subject to change				

GAME 24 • DUKE

BLACKSBURG, VA. (CASSELL COLISEUM)



VIRGINIA TECH Hokies (8-15, 2-10 ACC)

Atlantic Coast Conference Head Coach: Dennis Wolff (Connecticut, 1978) - Second Season



#5/4 DUKE Blue Devils (22-1, 12-0 ACC) Atlantic Coast Conference

Head Coach: Joanne P. McCallie (Northwestern, 1987) - Sixth Season

THE SERIES

• This marks the 23rd meeting between the two teams.

- Duke holds the all-time series lead at 20-2. The Hokies are 1-8 in games against the Blue Devils in Blacksburg.
- The Blue Devils claimed the win earlier this season in Durham, defeating the Hokies 26-58. Monet Tellier had 10 points and Alyssa Fenyn added six. Uju Ugoka pulled down nine rebounds for the Hokies. Elizabeth Williams posted 20 points for Duke and pulled down eight rebounds. Chelsea Gray added 12 points while Haley Peters grabbed a game-high 10 boards.

THE HOKIES

• Virginia Tech was edged by rival Virginia, 50-47, the last time out.

• The Hokies were led by Lauren Evans with 13 points. Monet Tellier added 10 points, six rebounds and three assists. Aerial Wilson dropped in nine points. Nia Evans also grabbed six boards for the Hokies and tallied three blocks.

 Tellier has been solid for the Hokies all season, averaging 13.0 points, 5.7 rebounds and 3.0 assists per game. Uju Ugoka is adding 12.8 points and pulling down a team-best 8.8 rebounds in 11 games played for the Hokies, but has been sidelined by injury the past two games. Fenyn is adding 6.1 ppg and handing out 2.8 apg.

THE BLUE DEVILS

Duke defeated Maryland, 71-56 in the team's last outing.

• Chelsea Gray led three players in double-digits, dropping in 28 points while Tricia Liston added 17 points. Elizabeth Peters recorded a double-double with 16 points and 10 rebounds.

• Williams leads the Blue Devils on the season with 15 points and 7.1 rebounds per game. Gray is adding 13.6 ppg while handing out a league-best 5.6 assists per game. Liston is averaging 12.7 ppg and Haley Peters is knocking down 11.5 ppg and grabbing 6.9 rpg.

UP NEXT: Virginia Tech will return to the road for a trip to Clemson. Tech will face the Lady Tigers on Sunday, Feb. 17 in a 1 p.m. tip at Littlejohn Coliseum.

POSSIBLE STARTERS (based on previous game)

FOR VIRGINIA TECH									
No.	Name	Pos.	Ht.	Yr.	ppg	rpg	misc.	fg%	ft%
3	Aerial Wilson	G	5-5	Sr.	2.4	1.3	1.9 apg	.265	.667
10	Lauren Evans	G	6-0	Fr.	5.2	2.0	1.2 spg	.395	.682
13	Alyssa Fenyn	G	6-0	Sr.	6.1	3.7	2.8 apg	.348	.727
22	Porschia Hadley	F/C	6-3	r-Jr.	3.1	3.1	0.6 bpg	.364	.429
31	Monet Tellier	G	5-11	Jr.	13.0	5.7	3.0 apg	.380	.733
OFF	THE BENCH								
No.	Name	Pos.	Ht.	Yr.	ppg	rpg	misc.	fg%	ft%
2	Kerry Sarver	G	5-5	Sr.	0.3	0.3			1.000
4	Hannah Young	F	6-1	Fr.	1.4	2.8	1.4 apg	.212	.667
12	Rachel Nichols	G	5-10	Sr.	0.3	0.1		.000	1.000
14	Uju Ugoka	F	6-1	Jr.	12.8	8.8	0.6 spg	.376	.604
20	Nia Evans	F	6-0	Jr.	3.8	3.6	0.6 spg	.371	.600
21	Alex Kiss-Rusk	F	6-4	Fr.	2.0	1.8	0.7 bpg	.327	.333
23	Larryqua Hall	G	5-10	So.	2.2	0.8	0.7 spg	.750	.571
24	Taijah Campbell	F	6-3	Fr.	5.0	4.8	1.4 bpg	.427	.375
32	Alexis Lloyd	G	5-9	Fr.	2.7	1.2	0.6 apg	.272	.286
33	Kelsey Conyers	G	5-9	So.	0.5	0.0		.250	.250

www.hokiesports.com

2012-13 VIRGINIA TECH WOMEN'S BASKETBALL Game Notes

COMPARING THE TEAMS - OVERALL

Virginia T	Virginia Tech							
8-15	Record	22-1						
49.3 (12)	Points Per Game	_ 76.2 (2)						
55.2 (3) _	Points Allowed per Game	_ 50.2 (1)						
-6.0 (11) _	Scoring Margin	+26.0 (1)						
.646 (9) _	Free Throw Percentage	722 (4)						
.360 (12)	Field Goal %	467 (3)						
.379 (6) _	Field Goal % Defense	330 (1)						
2.5 (11)	_3-Point FG Made per Game	5.3 (3)						
.252 (11)_	3-Point Field Goal %	427 (1)						
.329 (11)_	3-Point Field Goal % Def	291 (6)						
35.7	Rebounds Per Game	41.8						
34.8	Rebounds Against Avg	34.0						
+0.8 (9) _	Rebound Margin	_ +7.8 (2)						
3.8 (6)	Blocks Per Game	5.3 (2)						
	Assists Per Game							
6.4 (12) _	Steals Per Game	_ 13.0 (2)						
17.3	Turnovers Per Game	16.2						
15.5	_Turnovers Forced per Game	22.6						
-1.83 (11)	Turnover Margin	+6.43 (1)						
0.7 (9)	A/TO Ratio	1.1 (1)						

COMPARING THE TEAMS - ACC

Virginia To	Duke	
	Record	12-0
		_ 74.5 (2)
57.6 (2) _	Points Allowed per Game	_ 48.5 (1)
-10.3 (11)	Scoring Margin	+26.0 (1)
.605 (12)	Free Throw Percentage	.707 (3)
.347 (12)	Field Goal %	460 (3)
.394 (5) _	Field Goal % Defense	319 (1)
2.4 (12) _	_3-Point FG Made per Game	5.7 (3)
.248 (12)	3-Point Field Goal %	389 (1)
.307 (5) _	3-Point Field Goal % Def	240 (1)
35.2	Rebounds Per Game	41.8
	Rebounds Against Avg	
-1.2 (7)	Rebound Margin	_ +7.5 (2)
3.7 (6)	Blocks Per Game	5.1 (1)
11.0 (11)_	Assists Per Game	_ 15.8 (2)
6.8 (12) _	Steals Per Game	_ 12.8 (2)
18.1	Turnovers Per Game	17.2
14.8	_Turnovers Forced per Game	22.6
	Turnover Margin	
0.6 (10) _	A/TO Ratio	0.9 (2)

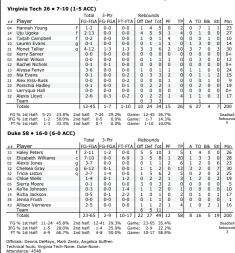
ALL-TIME SERIES RECORD

Duke								
	Duke leads series 20-2							
	H: 1-8 A: 1-11 N: 0-1							
1/24/81	W, 65-55	Н						
12/11/81	L, 58-71	Α						
12/5/92	L, 63-85	A ¹						
11/17/98	W, 72-70	Α						
12/8/99	L, 61-70	Н						
1/9/05	L, 67-88	Α						
2/6/06	L, 62-73	Н						
2/22/06	L, 51-93	A						
3/3/06	L, 56-69	N ²						
1/7/07	L, 54-86	Н						
1/29/07	L, 65-75	A						
2/1/08	L, 50-85	A						
2/22/08	L, 60-72	Н						
1/16/09	L, 52-57	Н						
2/19/09	L, 46-62	Α						
1/21/10	L, 38-69	A						
2/14/10	L, 53-65	Н						
1/16/11	L, 43-57	Н						
2/20/11	L, 40-90	A						
1/15/12	L, 34-61	Н						
2/15/12	L, 45-67	A						
1/16/13	L, 26-58	A						
1 - Duke Classic (Durham, N.C.) 2 - ACC Tournament (Greensboro, N.C.)								

PREVIOUSLY...

In Durham, 2012-13

Official Basketball Box Score -- Game Totals -- Final Statistics Virginia Tech vs Duke 1-16-13 7:00 PM at Durham, N.C. (Cameron Indoor Stadium)



 1st
 2nd
 Total

 12
 14
 26

 29
 29
 58
 Score by periods Virginia Tech Last FG - VT 2nd-01:51, DUKE 2nd-00:17. Largest lead - VT None, DUKE by 35 2nd-04:52.

In Blacksburg, 2011-12

ficial Basketball Box Score -- Game Totals -- Final Statistics Duke vs Virginia Tech 01/15/12 2:00 PM at Cassell Coliseum, Blacksburg, Va.

ko 61 e 14-2 E-0

Duke 61 • 14-2, 5-0												
	Total	3-Ptr			ounds							
## Player	FG-FGA	FG-FGA	FT-FTA	Off [Def Tot	PF	TP	A	то	Blk	Stl	Min
15 Richa Jackson	f 5-8	0-0	1-1	1	3 4	3	11	1	2	0	0	21
33 Haley Peters	f 2-6	0-1	1-1	1	1 2	1	5	1	3	0	1	17
01 Elizabeth Williams	c 5-9	0-0	10-12	2	5 7	2	20	1	2	4	0	25
12 Chelsea Gray	g 3-8	0-2	0-0	0	3 3	2	6	4	3	1	1	31
	g 3-7	0-3	1-2	1	2 3	1	7	0	1	0	0	29
03 Shay Selby	0-3	0-1	1-2	0	4 4	2	1	1	4	0	2	23
14 Ka'lia Johnson	0-0	0-0	0-0	0	0 0	1	0	0	0	0	0	10
24 Kathleen Scheer	0-2	0-0	2-2	5	2 7	1	2	0	2	0	0	21
35 Jenna Frush	0-1	0-1	0-0	0	0 0	0	0	0	0	0	1	2
43 Allison Vernerey	3-6	0-0	3-6	4	3 7	1	9	0	0	0	0	21
Team				2	5 7				1			
Totals	21-50	0-8	19-26	16	28 44	14	61	8	18	5	5	200
FG % 1st Half: 14-30 46.7% 2	nd half: 7	-20 35.0	0% Gar	ne: 2	1-50 42	2.0%						Deadball
		0-3 0.0				0.0%					R	ebounds
FT % 1st Half: 5-7 71.4% 2	nd half: 14	-19 73.3	7% Gar	ne: 1	9-26 73	3.1%						3
Virginia Tech 34 • 6-12, 2												
virginia recii 34 • 6-12, 2	-3 Total	3-Ptr		Deb	ounds							
## Player		3-Ptr IFG-FGA			ounas Def Tot	PF	тр		-	Blk	Sti	
								A				Min
	f 3-12	0-0	0-0	2	2 4	2	6	0	0	0	1	35
	f 3-5	0-0	0-0	1	1 2	4	6	0	1	0	1	27
	g 1-7	0-1	0-0	1	0 1	3	2	4	4	0	0	21
	g 4-11	1-4	2-2	0			11	3	2	1		38
	g 3-9	1-4	2-2	1	5 6	3				0	1	37
02 Kerry Sarver	0-1	0-1	0-1	0	1 1		0	0	0	0	0	2
12 Rachel Nichols	0-0	0-0	0-0	0	1 1	0	0	0	0	0	0	2
23 Larryqua Hall	0-3	0-2	0-2	2	2 4	2	0	0	4	0	2	14
33 Kelsey Conyers	0-1	0-0	0-0	1	0 1	1	0	0	1	0	1	24
Team				1	3 4				2			
Totals	14-49	2-12	4-7	9	17 26	16	34	10	20	1	8	200
		-24 37.5		ne: 1		3.6%						Deadball
)-5 0.0				5.7%					R	ebounds 1
FT % 1st Half: 4-4 100.0 2	nd half: 0	0-3 0.0	0% Gar	ne:	4-7 53	7.1%						1
Officials: Edward Sidlasky, Billy Smi	th, Mark Ha	rdcastle										
Technical fouls: Duke-None. Virginia												
Attendance: 2785												
Duke is ranked 7th in the AP and 6t	n in the Col	aches Poll										
Score by periods 1st		otal				In	0		2nd		st	
Duke 33		51			Points	Paint 28	T/		Chance 12		eak R	Bench
Virginia Tech 16	18 .	34			DUKE VT	28 16	2		12		8 2	12 0
		_										
Last FG - DUKE 2nd-02:15, VT 2nd-05:0 Largest lead - DUKE by 27 2nd-02:15. V							core t ad ch					

Last FG - DUKE 2nd-02:15, VT 2nd-05:09. Largest lead - DUKE by 27 2nd-02:15, VT None

Game Twenty-Four • Duke

NOTEWORTHY

HOT HANDS

Virginia Tech connected on 53.2 percent from the field, including a 70 percent (7-of-10) clip from outside the arc.

STREAK SNAPPED

The Hokies snapped a nine game losing streak when they beat Georgia Tech on Feb. 8 in Atlanta. Monet Tellier knocked down 24 points , grabbed five rebounds, handed out four assists and picked up two steals. Aerial Wilson tallied 11 points and Alyssa Fenyn had 10 points along with five assists. Porschia Hadley grabbed six rebounds.

ROAD TESTED

Beginning Jan. 3 with the game at Virginia through Feb. 8 (at Georgia Tech), the Hokies will have played seven of their 10 games in that span on the road.

SOLID DEFENSE

0ff 2nd Fast T/0 Chance Break Bench 7 2 4 10 23 15 12 10

Score tied - 1 time.

Paint 10 36 Points VT DUKE

The Hokies held #4 Duke to 22 points below its season average on Jan. 16, allowing the Blue Devils just 56 points. Tech also held them below their shooting percentage for the season. Duke shot just 35.4 percent from the field, but is averaging 44.7 percent on the season.

SEEING DOUBLE

In her second game for the Hokies, Uju Ugoka recorded her first career double-double with 10 points and 12 rebounds against North Carolina A&T on Dec. 28.

FIRST IMPRESSIONS

Junior transfer Uju Ugoka made quite the first impression in her debut game. The Lagos, Nigeria native dropped in 28 points, pulled down eight rebounds and picked up a pair of steals against Wake Forest on Dec. 22. Ugoka's 28 points marked a Cassell Coliseum record for most points against an ACC opponent. It was also the most points scored by a Hokie in their debut game.

STRONG START

The Hokies got off to a strong start in ACC competition, defeating Wake Forest, 73-52 at home on Dec. 22. It marked the first ACC home win for Tech since defeating Clemson, 70-69 on Feb. 25, 2010.

TWO MORE SUIT UP

Uju Ugoka and Hannah Young took to the court for the first time as Hokies on Dec. 22, 2012 against Wake Forest. Ugoka set out the first nine games of the season while Young is just joining the Hokies for the second semester.

DOUBLE-DOUBLE TIME

Freshman Lauren Evans recorded her first career double-double with 10 points and 10 assists against Longwood on Dec. 1.

CHALLENGE ACCEPTED

Virginia Tech defeated Wisconsin, 47-38 to secure a win in the 2012 ACC/Big Ten Challenge. Monet Tellier knocked down 17 points as the Hokies downed the Badgers. The win marked the first for Tech in the Challenge since defeating Minnesota in 2007.

www.hokiesports.com

NOTEWORTHY

NO POINTS FOR YOU

The Hokies held George Washington to just 31 points on Nov. 25 as Tech picked up a 50-31 win over the Colonials. The 31 point mark tied the team record for fewest points allowed. The original mark was set during the 2009-10 season against Presbyterian.

FROM OUTSIDE

Virginia Tech and Appalachian State combined to tie a Cassell Coliseum record on November 14 in three pointers made. The Hokies knocked down nine while the Mountaineers tallied eight. The record of 17 has been set two other times, in 2002 vs. UT-Martin and in 1993 vs. Southern Miss.

SUIT UP

Four freshmen newcomers made their Division I debut as Taijah Campbell, Lauren Evans, Alex Kiss-Rusk and Alexis Lloyd took to the floor for the first time in the Virginia Tech uniform in the season opener against Old Dominion. Campbell also recorded her first career start.

RETURNING CORE

The Hokies return their top four scorers from last season. Monet Tellier led the team, averaging 13.7 points per game. Aerial Wilson added 12.1 points per game and upped her averaged to 13.0 in ACC contests. Alyssa Fenyn added 7.8 ppg and led the team in assists with 88 and steals with 49. Porschia Hadley tallied 5.6 ppg.

IT'S MINE

Virginia Tech protected the ball well last season, recording just 467 turnovers to its opponents 509. The tally marked the third fewest turnovers in a season by the Hokies in program history. The 1990-91 team holds the record with 454.

WELCOME TO BLACKSBURG

The Hokies welcome five newcomers to the team this season. Freshmen Lauren Evans, Alexis Lloyd, Alex Kiss-Rusk and Taijah Campbell as well as JUCO transfer Uju Ugoka.

STARRING THE FRESHMEN

Lauren Evans and Alexis Lloyd were tabbed four-star recruits by ESPN HoopGurlz while Alex Kiss-Rusk and Taijah Campbell were recognized as three-star recruits.

ON THE NATIONAL STAGE

Alexis Lloyd played for Whitney Young High School in Chicago, Ill. Whitney Young finished the 2011-12 season as the No. 3 high school team in the country and claimed the Illinois 4A state title.

JUCO HONORS

Uju Ugoka was a standout JUCO athlete and was a top-3 finalist last season for the National JUCO Player of the Year honor.

ACC HONORS

Player of the Week Dec. 24, 2010

Uju Ugoka

THE LAST TIME...

Team

Five players scored in double figures vs. Willam & Mary, 12/18/10

Six or more players scored in double figures vs. Wofford, 11/14/10

The team scored 100+ points 103 vs. High Point, 11/11/07

The team made 10+ 3-point field goals 10 vs. Radford, 12/11/96

The team shot 55-59.9 percent from the field .581 at Miami, 2/11/08

The team shot 60 percent or better from the field .652 vs. Wake Forest, 2/22/09

The team scored 50+ in the first half 53 vs. High Point, 11/11/07

The team scored 50+ in the second half 55 vs. Vanderbilt, 12/30/10

The team scored 60+ in the second half 63 vs. Western Carolina, 12/1/93

The team won by 30-39 points vs. UMBC (30, 74-44), 1/3/10

The team won by 40-49 points vs. Alcorn State (43, 87-44), 12/29/10

The team won by 50-59 points vs. UMBC (53, 89-36), 12/29/97

The team won by 60+ points vs. Southern Miss (65, 105-40), 12/28/04

www.hokiesports.com

A player scored 30+ Monet Tellier, 31 at Maryland, 1/26/12

A player scored 35+ Brittany Cook, 36 at Miami, 2/11/08

Two players scored 20+ Uju Ugoka, 28 / Monet Tellier, 23 vs. Wake Forest, 12/22/12

Three players scored 20+ leva Kublina & Dawn Chriss, 21; Erin Gibson, 20 vs. Old Dominion, 12/3/03

Two players scored 25+ Christi Osborne, 27 Jenny Root, 25 vs. Oklahoma State, 12/20/94

A player had consecutive 20+ point games Monet Tellier - 31 vs. William & Mary, 11/21/11 23 at St. Mary's, 11/26/11

A player had 20+ points, 10+ rebounds Brittany Cook - 26 points, 14 rebounds vs. Maryland, 2/4/08

A player had 30+ points, 15+ rebounds Utahya Drye - 30 points, 16 rebounds vs. USC Upstate, 2/2/09

A Player scored 20+ points off the bench Monet Tellier - 23 points vs. NC State, 2/17/11

Two players had double-doubles Kerri Gardin - 10 points, 21 rebounds; Erin Gibson - 12 points, 11 rebounds vs. Virginia, 2/13/05

Individual

Three players had double-doubles Monet Tellier - 14 points, 10 rebounds; Nikki Davis - 16 points, 12 assists; Alyssa Fenyn - 10 points, 10 rebounds at William & Mary, 12/18/10

A player grabbed 15+ rebounds LaTorri Hines-Allen, 16 vs. Clemson, 2/3/12

A player grabbed 20+ rebounds Kerri Gardin, 21 vs. Virginia, 2/13/05

A player had 10+ assists Lauren Evans, 10 vs. Longwood, 12/1/12

A player had 5+ steals Alyssa Fenyn, 6 vs. NC Central, 12/11/11

A player had 5+ blocks Eleanor Brentnall, 6 vs. North Carolina1/10/08

A player had 10+ field goals Uju Ugoka, 13 vs. Wake Forest, 12/22/12

A player made 10+ free throws Monet Tellier, 10 at Maryland, 1/26/12

A player made 5+ 3-point field goals Monet Tellier, 5 at Maryland, 1/26/12

2012-13 VIRGINIA TECH WOMEN'S BASKETBALL Game Notes

STATISTICAL LEADERS (number of games)

Players	10+ Pts	20+ Pts	30+ Pts	10+ Rebs	15+ Rebs	20+ Rebs	5+ Assts	10+ Assts	5+ Stls	5+ Blks	Double Doubles	Gan Pts	Single ne Lea Reb	e ders Asst
A. Wilson	1						2					1		6
H. Young														
L. Evans	5						2	1			1	3		4
A. Fenyn	6						4					2	1	8
U. Ugoka	8	2		4							3	5	9	
N. Evans													4	
A. Kiss-Rusk													1	
P. Hadley	1												2	
L. Hall														
T. Campbell	2			1								1	1	3
M. Tellier	19	4					5					12	9	6
A. Lloyd														

Game Twenty-Four • Duke

RECORD BY STARTERS	
Wilson, Tellier, Fenyn, Campbell, Hadley	0-1
L. Evans, Tellier, Fenyn, Campbell, Hadley	3-2
L. Evans, Tellier, Fenyn, Kiss-Rusk, Hadley	1-1
L. Evans, Tellier, Fenyn, Campbell, Kiss-Rusk	0-1
L. Evans, Tellier, Fenyn, Campbell, Ugoka	2-3
L. Evans, Young, Fenyn, Campbell, Hadley	1-0
L. Evans, Tellier, Young, Campbell, Ugoka	0-2
L. Evans, Lloyd, Fenyn, N. Evans, Ugoka	0-1
L. Evans, Tellier, Fenyn, N. Evans, Ugoka	0-1
L. Evans, Tellier, Fenyn, Kiss-Rusk, Ugoka	0-1
L. Evans, Tellier, Fenyn, Kiss-Rusk, Young	0-1
L. Evans, Tellier, Fenyn, Wilson, Hadley	1-1

GAME-BY-GAME STARTERS

. .	a .		<u>.</u>	<u>.</u>	<u>.</u>	<u>.</u>	<u>.</u>
	Opponent	Result	Starter	Starter	Starter	Starter	Starter
N9	Old Dominion	L, 35-55	Wilson - G	Tellier - G	Fenyn - G	Campbell - F	Hadley - F
N14	Appalachian State	W, 71-68	L. Evans - G	Tellier - G	Fenyn - G	Campbell - F	Hadley - F
N18	at Michigan State	L, 29-57	L. Evans - G	Tellier - G	Fenyn - G	Campbell - F	Hadley - F
N25	George Washington	W, 50-31	L. Evans - G	Tellier - G	Fenyn - G	Campbell - F	Hadley - F
N28	Wisconsin	W, 47-38	L. Evans - G	Tellier - G	Fenyn - G	Campbell - F	Hadley - F
D1	Longwood	W, 73-58	L. Evans - G	Tellier - G	Fenyn - G	Kiss-Rusk - F	Hadley - F
D5	at Richmond	L, 51-65	L. Evans - G	Tellier - G	Fenyn - G	Campbell - F	Hadley - F
D12	#11/10 Penn State	L, 41-60	L. Evans - G	Tellier - G	Fenyn - G	Kiss-Rusk - F	Hadley - F
D16	Florida Gulf Coast	L, 56-63	L. Evans - G	Tellier - G	Fenyn - G	Campbell - F	Kiss-Rusk - F
D22	Wake Forest *	W, 73-52	L. Evans - G	Tellier - G	Fenyn - G	Campbell - F	Ugoka - F
D28	North Carolina A&T	W, 58-39	L. Evans - G	Tellier - G	Fenyn - G	Campbell - F	Ugoka - F
D30	Hampton	W, 55-45	L. Evans - G	Young - F	Fenyn - G	Campbell - F	Hadley - F
13	at Virginia *	L, 48-52	L. Evans - G	Tellier - G	Fenyn - G	Campbell - F	Ugoka - F
J6	at North Carolina *	L, 45-48	L. Evans - G	Tellier - G	Fenyn - G	Campbell - F	Ugoka - F
J10	Boston College *	L, 46-53	L. Evans - G	Tellier - G	Fenyn - G	Campbell - F	Ugoka - F
113	Maryland *	L, 45-74	L. Evans - G	Tellier - G	Young - F	Campbell - F	Ugoka - F
16	at Duke *	L, 26-58	L. Evans - G	Tellier - G	Young - F	Campbell - F	Ugoka - F
24	at NC State *	L, 39-58	L. Evans - G	Lloyd - G	Fenyn - G	N. Evans - F	Ugoka - F
27	at Florida State *	L, 56-70	L. Evans - G	Tellier - G	Fenyn - G	N. Evans - F	Ugoka - F
31	Clemson *	L, 37-47	L. Evans - G	Tellier - G	Fenyn - G	Kiss-Rusk - F	Ugoka - F
-3	at Miami *	L, 42-68	L. Evans - G	Tellier - G	Fenyn - G	Kiss-Rusk - F	Young - F
-8	at Georgia Tech *	W, 63-61	L. Evans - G	Tellier - G	Fenyn - G	Wilson - G	Hadley - F
-10	Virginia *	L, 47-50	L. Evans - G	Tellier - G	Fenyn - G	Wilson - G	Hadley - F
14	Duke *				•		
-17	at Clemson *						
-22	North Carolina *						
24	Florida State *						

F28 at Wake Forest *

M3 Miami *

HOKIES' PRONUNCIATION GUIDE VIRGINIA TECH 2012-13 ROSTER No Name CI. Pos Ht. Hometown/Previous School Taijah Campbell Tay-juh 2 Kerrv Sarver Sr. 5-5 Leesburg, Va./Loudon County G Alyssa Fenyn Uh-liss-uh Fuh-nine Cocoa, Fla./Rockledge 3 Aerial Wilson Sr. G 5-8 4 Hannah Young Fr. F 6-1 Newcastle, Australia/St. Francis Xavier College Porschia Hadley Pour-shuh 10 Lauren Evans Fr. G 6-0 Phoenix, Ariz./Hamilton Larryqua Hall Luh-ree-qwa Richmond, Va./Mills E. Godwin 12 **Rachel Nichols** G 5-10 Sr. **Monet Tellier** Moe-nay Tell-ee-eh Alyssa Fenyn 6-0 Newark, N.Y./Newark 13 Sr. G F 14 Uju Ugoka Jr. 6-1 Lagos, Nigeria/Gulf Coast State Uju Ugoka 00-ju 00-go-ka 20 F 6-0 Decatur, Ga./Redan Nia Evans Jr. 21 Alex Kiss-Rusk Fr. F 6-4 Montreal, Quebec/Phillips Academy (Mass.) F/C Chantelle Anderson Shaun-tell 6-3 Montezuma, Ga./Macon County 22 Porschia Hadley r-Jr. 23 Larrygua Hall So. G 5-10 Marietta, Ga./Hillgrove 24 Taijah Campbell Fr. F 6-3 Ontario, Canada/Pickering 31 Monet Tellier G 5-11 Charlotte, N.C./East Mecklenburg Ir. 32 Alexis Lloyd Fr. G 5-9 Chicago, Ill./Whitney Young 5-9 33 **Kelsey Conyers** G Chesterfield, Va./Cosby So. Head Coach: Dennis Wolff (Connecticut, '78) First Year Assistant Coaches: Billi Godsey (Hofstra, '03), Chantelle Anderson (Vanderbilt, '03), Thomas Joyce (Boston College, '00) Director of Basketball Operations: Bill Old (Randolph-Macon, '94) Video Coordinator: Lisa Strack Strength & Conditioning Coach: Brandon Dillard Athletic Trainer: Amy Kunigonis

NCAA NATIONAL

2012-13 VIRGINIA TECH WOMEN'S BASKETBALL Game Notes

RANKING SUMMARY - VIRGINIA TECH (TEAM & INDIVIDUAL, THROUGH 2/10/13)	ACC STATISTICAL LEADERS - OVERALL
----------------------------------------------------------------------	-----------------------------------

Virgin	ia Tech R	anking			(through 2/13/13, must have played 75% of game		
Category	Rank	Actual	National Leader	Actual			
Scoring Offense (343 ranked)	338	49.3	Connecticut	82.9	SCORING	rank	actual
Scoring Defense (343 ranked)	50	55.2	Connecticut	46.8	Tianna Hawkins (MD)	1st	19.0
Scoring Margin (343 ranked)	259	-6.0	Connecticut	36.0	Monet Tellier	18th	13.0
Field-Goal Percentage (343 ranked)	279	36.0	Baylor	50.9			
Field-Goal Percentage Defense (343 ranked)	140	37.9	Connecticut	30.4	FREE THROW PERCENTAGE	rank	actual
Free-Throw Percentage (343 ranked)	275	64.6	Notre Dame	80.1	Stefanie Yderstrom (Miami)	1st	.881
Rebound Margin (343 ranked)	147	0.8	Liberty	18.1	Monet Tellier	14th	.733
Three-Point Field Goals Per Game (343 ranked)	330	2.5	Creighton	9.5			
Three-Point Field-Goal Percentage (254 ranked)			Duke	43.4			
Won-Lost Percentage (343 ranked)	265	34.8	Baylor, UConn, Notre	Dame 95.7			
Assists Per Game (343 ranked)	229	11.8	Baylor, UConn	21.2			
Blocked Shots Per Game (343 ranked)	109	3.8	High Point	7.8	League Leader Italicized		
Steals Per Game (343 ranked)	309	6.4	North Carolina	14.3			
Turnovers Per Game (343 ranked)	174	17.3	Villanova	11.2			
Personal Fouls Per Game (343 ranked)	249	17.3	N.C. Central	10.2			
Assist Turnover Ratio (343 ranked)	214	0.68	Baylor	1.56			
Turnover Margin (343 ranked)	250	-1.83	Kentucky	8.63			
Three Pt FG Defense (343 ranked)	284	32.9	Stanford	23.6			
Category Player		Rank Actual	National Leader	Actual			

Category	Player	капк	Actual	National Leader	Actual	
Points Per Game (250 ranked)				Jerica Coley, FlaInt	25.5	
Rebounds Per Game (250 ranked)				Artemis Spanou, RMorrs	15.0	
Assists Per Game (250 ranked)				Kacie Cassell, Akron	7.7	
Blocked Shots Per Game (250 ranked)				Cheyenne Parker, HighPt	4.43	
Steals Per Game (250 ranked)				Jocelyn Floyd, Duqsne	5.0	
Field-Goal Percentage (250 ranked)				Stefanie Dolson, UConn	62.3	
Free-Throw Percentage (250 ranked)	Monet Tellier	228	73.3	Liz Donohoe, OklaSt	95.0	
				G. Washington, SHeart	95.0	
Three-Point Field-Goal Percentage (250 r	anked)			K. Mosqueda-Lewis, UConr	n 50.0	
Three-Point Field Goals Per Game (250 ra	anked)			Morgan Eye, Mo.	3.83	
Assist Turnover Ratio (250 ranked)	Adrienne Pratcher, TexA&N	1 2.84				
Double Doubles (30 ranked)				Chastity Gooch, W.Ky	20.0	
Triple Doubles (30 ranked)				Chelsea Hopkins, SDSt	3.0	Ľ
						Ľ
						Ľ

SCORING	rank	actual
Alyssa Thomas (MD)	1st	19.4
Monet Tellier	13th	13.9
Uju Ugoka	18th	13.1
REBOUNDS	rank	actual
Alyssa Thomas (MD)	1st	11.4
Uju Ugoka	6th	8.5
THREE POINT FG PCT	rank	actual
Chloe Wells (Duke)	1st	.483
Monet Tellier	15th	.351
OFFENSIVE REBOUNDS	rank	actual
Tianna Hawkins (MD)	1st	4.5
Uju Ugoka	6th	3.3
DEFENSIVE REBOUNDS	rank	actual
Alyssa Thomas (MD)	1st	8.8

7th

5.2

ACC STATISTICAL LEADERS - ACC (through 2/13/13, must have played 75% of games)

AP	POLL		
Rk	Team	Record	Pts
1	Baylor (37)	22-1	997
2	Notre Dame	22-1	954
3	Connecticut (3)	22-1	929
4	Stanford	22-2	865
5	Duke	21-1	843
6	California	21-2	806
7	Maryland	19-3	753
8	Penn State	20-3	697
9	Kentucky	21-3	657
10	Louisville	20-4	578
11	Texas A&M	19-5	576
12	Tennessee	19-5	575
13	Georgia	20-4	505
14	North Carolina	22-3	471
15	UCLA	19-4	451
16	South Carolina	20-4	412
17	Dayton	21-1	398
18	Purdue	18-5	318
19	Florida State	19-4	266
20	Delaware	20-3	217
21	Colorado	18-5	188
22	Oklahoma	18-5	187
23	Syracuse	19-3	105
24	Iowa State	17-5	75
25	Oklahoma State	16-6	49

Others receiving votes: Green Bay 43, Nebraska 24, Michigan 11, Toledo 9, West Virginia 8, Michigan State 8, Duquesne 5, Southern Methodist 5, Washington 4, LSU 4, San Diego State 2, UTEP 2, Wyoming 2, DePaul 1

ES	PN/USA TODAY	COACHES POLL	
Rk	Team	Record	Pts
1	Baylor (26)	22-1	768
2	Connecticut (4)	22-1	742
3	Notre Dame (1)	23-1	722
4	Duke	22-1	670
5	Stanford	22-2	658
6	California	21-2	623
7	Kentucky	21-3	564
8	Maryland	19-4	553
9	Penn State	20-3	542
10	Tennessee	19-5	454
	Louisville	20-5	412
12	Georgia	20-4	407
13	Texas A&M	19-5	403
	South Carolina	20-4	390
15	Dayton	21-1	374
16	UCLA	19-4	305
17		22-3	277
18	Purdue	18-5	255
19		18-5	216
	Florida State	19-4	196
21	Syracuse	19-3	149
22		20-3	106
	Iowa State	17-5	86
24	Oklahoma State	16-6	81
25	Colorado	18-5	60

Others receiving votes: Green Bay 31, Texas Tech 12, Kansas 5, Nebraska 4, Princeton 3, San Diego State 2, West Virginia 2, UTEP 1, South Florida 1, Southern Methodist 1

1.7.1.7.1.7.1.7	ho	kiesports.co	m
vv vv vv.	110	Kiesports.co	111

Uju Ugoka

2012-13 VIRGINIA TECH WOMEN'S BASKETBALL Game Notes

VIRGINIA TECH'S RECORD WHEN:

Virginia Tach wing that in	5-6
Virginia Tech wins the tip	
Opponent wins the tip	3-9
Virginia Tech scores first	3-6
Opponent scores first	5-9
Leading at halftime	4-1
Trailing at halftime	4-13
Tied at halftime	0-1
Playing at home	_ 7-7
Playing on the road	1-8
Playing at a neutral site	
In overtime games	
Games are decided by 5 or fewer points	2-3
Decided by 6-10 points	2-3
Decided by 11-15 points	1-2
Decided by 16-19 points	2-3
Decided by 20+ points	1-4
Virginia Tech scores 59 or fewer points	4-15
Scores 60-69 points	1-0
Scores 70-79 points	3-0
Scores 80-89 points	
Scores 90+ points	
Opponent scores 59 or fewer points	6-9
Scores 60-69 points	2-4
Scores 70-79 points	0-2
	_ 02
Scores 80-89 point	
Scores 90+ points	
Virginia Tech has more rebounds	7-5
Opponent has more rebounds	0-10
Even on rebounds	
	1-0
Virginia Tech shoots more than 50% from the field _	3-0
Shoots 40-49.9%	3-2
Shoots 30-39.9%	2-5
Shoots less than 30%	0-8
Opponent shoots more than 50% from the field	_ 0-1
Shoots 40-49.9%	2-4
Shoots 30-39.9%	3-10
Shoots less than 30%	3-0
Virginia Tech shoots more than 50% from 3	2-0
Shoots 40-49.9%	1-3
Shoots 30-39.9%	2-2
Shoots less than 30%	3-10
	-
Opponent shoots more than 50% from 3	_ 0-3
Shoots 40-49.9%	2-1
Shoots 30-39.9%	4-4
Shoots less than 30%	2-7
Virginia Tech shoots at least 80% from the line	_ 1-3
Shoots 70-79.9%	3-2
Shoots 60-69.9%	3-6
Shoots less than 60%	1-4
Opponent shoots at least 80% from the line	1-1
· · · · · · · · · · · · · · · · · · ·	
Shoots 70-79.9%	2-5
Shoots 60-69.9%	1-5
Shoots less than 60%	4-4
Virginia Tech has fewer than 10 assists	0-9
Has 10-15 assists	4-6
Has 16+ assists	4-0
Opponent has fewer than 10 assists	5-5
Has 10-15 assists	3-7
Has 16+ assists	0-3
Virginia Tech commits fewer than 10 turnovers	
Commits 10-15	3-5
Commits 16+	5-10
Opponent commits fewer than 10 turnovers	0-1
	4-6
Commits 10-15	
Commits 16+	4-8
Virginia Tech has at least 10 steals	0-3
Has fewer than 10 steals	8-12
	-
Opponent has at least 10 steals	_ 2-6
Has fewer than 10 steals	6-9
Playing on Monday	
Tuesday	
	2.2
Wednesday	2-3
	0-4
Wednesday	
Wednesday Thursday Friday	0-4
Wednesday Thursday Friday Saturday	0-4 2-1 2-0
Wednesday Thursday Friday Saturday Sunday	0-4 2-1 2-0 2-7
Wednesday Thursday Friday Saturday Sunday Playing in November	0-4 2-1 2-0 2-7 3-2
Wednesday Thursday Friday Saturday Sunday	0-4 2-1 2-0 2-7
Wednesday	0-4 2-1 2-0 2-7 3-2 4-3
Wednesday Thursday Friday Saturday Sunday Playing in November December January	0-4 2-1 2-0 2-7 3-2 4-3 0-8
Wednesday Thursday Friday Saturday Sunday Playing in November December January February	0-4 2-1 2-0 2-7 3-2 4-3
Wednesday Thursday Friday Saturday Sunday Playing in November December January February March	0-4 2-1 2-0 2-7 3-2 4-3 0-8 1-2
Wednesday Thursday Friday Saturday Sunday Playing in November December January February	0-4 2-1 2-0 2-7 3-2 4-3 0-8
Wednesday	0-4 2-1 2-0 2-7 3-2 3-2 3-2 3-2 3-2 3-2 3-2 3-2 3-2 3-2 3-2 3-2 3-2 3-2 3-2 3-2 3-2 3-2 3-2 3-2 3-2 3-2 3-2 3-2 3-2 3-2 3-2 3-2 3-2 3-2 3-2 3-2 3-2 3-2 3-2 3-2 3-2 3-2 3-2 3-2 3-2 3-2 3-2 3-2 3-2 3-2 3-2 3-2 3-2 3-2 3-2 3-2 3-2 3-2 3-2 3-2 3-2 3-2 3-2 3-2 3-2 3-2 3-2 3-2 3-2 3-2 3-2 3-2 3-2 3-2 3-2 3-2 3-2 3-2 3-2 3-2 3-2 3-2 3-2 3-2 3-2 3-2 3-2 3-2 3-2 3-2 3-2 3-2 3-2 3-2 3-2 3-2 3-2 3-2 3-2 3-2 3-2 3-2 3-2 3-2 3-2 3-2 3-2 3-2 3-2 3-2 3-2 3-2 3-2 3-2 3-2 3-2 3-2 3-2 3-2 3-2 3-2 3-2 3-2 3-2 3-2 3-2 3-2 3-2 3-2 3-2 3-2 3-2 3-2 3-2 3-2 3-2 3-2 3-2 3-2 3-2 3-2 3-2 3-2 3-2 3-2 3-2 3-2 3-2 3-2 3-2 3-2 3-2 3-2 3-2 3-2 3-2 3-2 3-2 3-2 3-2 3-2 3-2 3-2 3-2 3-2 3-2 3-2 3-2 3-2 3-2 3-2 3-2 3-2 3-2 3-2 3-2 3-2 3-2 3-2 3-2 3-2 3-2 3-2 3-2 3-2 3-2 3-2 3-2 3-2 3-2 3-2 3-2 3-2 3-2 3-2 3-2 3-2 3-2 3-2 3-2 3-2 3-2 3-2 3-2 3-2 3-2 3-2 3-2 3-2 3-2 3-2 3-2 3-2 3-2 3-2 3-2 3-2 3-2 3-2 3-2 3-2 3-2 3-2 3-2 3-2 3-2 3-2 3-2 3-2 3-2 3-2 3-2 3-2 3-2 3-2 3-2 3-2 3-2 3-2 3-2 3-2 3-2 3-2 3-2 3-2 3-2 3-2 3-2 _3-2
Wednesday	0-4 2-1 2-0 2-7 3-2 3-2 4-3 0-8 1-2 7-6 0-4
Wednesday Thursday Friday Saturday Sunday Playing in November December January February March Wearing white Marcon Orange	0-4 2-1 2-0 2-7 3-2 4-3 0-8 1-2 7-6 0-4 1-4
Wednesday	0-4 2-1 2-0 2-7 3-2 3-2 4-3 0-8 1-2 7-6 0-4
Wednesday Thursday Friday Saturday Sunday Playing in November December January February March Wearing white Marcon Orange	0-4 2-1 2-0 2-7 3-2 4-3 0-8 1-2 7-6 0-4 1-4

VIRGINIA TECH HEAD COACH DENNIS WOLFF

DENNIS WOLFF

Head Coach • Second Season Connecticut, 1978

Dennis Wolff was named the sixth head women's basketball coach at Virginia Tech on March 22, 2011.

In his inaugural season with the Hokies, Wolff

guided Virginia Tech to an improved ACC record that featured a milestone win over then-ranked No. 8 Maryland. Tech's win over the 2012 ACC Champion Terrapins marked the first time in over a decade that the Hokies have defeated a team ranked eighth or better and just the third time in team history.

Prior to accepting the women's head coaching position, Wolff served one season as the Director of Men's Basketball Operations & Assistant to the Head Coach for the Virginia Tech men's basketball program. He assisted head coach Seth Greenberg in the day-to-day operations of the basketball program and also took on additional duties to better reflect a change in NCAA rules governing the operations position.

Before coming to Virginia Tech, Wolff served as the head men's basketball coach at Boston University from 1994-2009. Under Wolff's guidance, the Terriers won three straight conference titles (2002-2004) and made four consecutive postseason appearances (2002-05) for the first time in school history. He was a three-time America East Coach of the Year and a two-time NABC District 1 Coach of the Year selection.

THE WOLFF FILE

at Connecticut College (Men's	5) _ 30-18 (2)
at Boston University (Men's)	247-197 (15)
at Virginia Tech	7-23 (1)
Career	284-238 (18)
EDUCATION	
Connecticut	1978
CAREER COACHING RECORDS	
1981 - Connecticut College	16-8
1982 - Connecticut College	14-10
1995 - Boston University	15-16
1996 - Boston University	18-11
1997 - Boston University	25-5
1998 - Boston University	19-11
1999 - Boston University	9-18

2000 - Boston University 7-22 2001 - Boston University 14-14 2002 - Boston University 22-10 2003 - Boston University 20-11 2004 - Boston University 23-6 2005 - Boston University 20-9 2006 - Boston University 12-16 2007 - Boston University 12-18 2008 - Boston University 14-17 2009 - Boston University 17-13 2011 - Virginia Tech 7-23

"I am very excited that Dennis Wolff has accepted our offer to become the head women's basketball coach at Virginia Tech," said Tech Director of Athletics Jim Weaver. "Coach Wolff has a great history of successful head coaching experience, and I have had the opportunity to get to know and observe him during this academic year. I believe he fits very nicely into the Virginia Tech athletics family and that he will return our women's program to the winning ways of recent years."

Wolff was 247-197 (.556) in 15 years at BU, and is the school's all-time leader in victories. Including two years at Connecticut College in the early 1980s, Wolff is 277-215 (.563) in 17 years as a head coach.

Wolff arrived at BU following a four-year (1990-94) stint as an assistant coach under head coach Jeff Jones at the University of Virginia. Prior to his tenure at Virginia, Wolff spent four years (1985-89) as an assistant coach at Wake Forest and one year (1989-90) at Southern Methodist University.

Wolff began his coaching career at Trinity College, a Division III school in Hartford, Conn., where he served as an assistant from 1978-80. At the age of 25, he was named the head coach at Connecticut College and guided the Camels to a two-year mark of 30-18, including a successful 16-8 record in 1980-81, his first year as a head coach. In 1982, he began his first of three years as an assistant coach at St. Bonaventure. In the last year, Wolff has been involved in the USO Operation Hardwood in Iraq and the USO Operation Hoop Talk in Afghanistan.

A 1978 graduate of the University of Connecticut, Wolff was a two-year letterman under head coaches Dee Rowe and Dom Perno after transferring from Louisiana State University in 1975. A native of New York City, Wolff was a standout guard for Holy Cross High School. In recognition of his scholastic efforts, Wolff has since been inducted into the Holy Cross Athletic Hall of Fame.

Wolff and his wife JoAnn have three children: Nicole, Matt, and Michael. Nicole, the 2002 McDonald's National Player of the Year, played basketball at the University of Connecticut. Matt played basketball at Boston University and Michael plays ice hockey for Brown.

GS FG-FGA 3FG-FGA FT-FTA Off Def Tot PF TP A TO B S Min

Did Not Play

Did Not Play

0 0

Did Not Play

Did Not Play

Did Not Play

Did Not Play

0

0 1 1 0 0 0 0 0 0 2

0

Did Not Play

Did Not Play

Did Not Play

Did Not Play

Did Not Play

Did Not Play

Did Not Play

Did Not Play

Did Not Play

Did Not Play

0 0

0 0

1 1

0 0

0 0 0

0

0

0 0 0 0 0 0

0 0 0 0 0 0

0 0 0 0 0 0 0 0+

0 0 0 0 0 0+

0 0 0 0

0

0 2 0 1 0 0 1

0

1

1

0+

0

0-0

0-0

0-0

2-2

0-0

0-0

0-0





KERRY SARVER

GAME-BY-GAME STATISTICS

Date Opponent

Old Dominion

Wisconsin

Longwood

Penn State

Hampton

at Virginia *

Maryland *

at NC State *

at Duke *

Clemson *

at Miami *

Virginia *

at Clemson *

Florida State *

North Carolina *

at Wake Forest *

Duke *

Miami *

at Richmond

Wake Forest *

Appalachian State

at Michigan State

Florida Gulf Coast

North Carolina A&T

at North Carolina *

Boston College *

at Florida State *

at Georgia Tech *

George Washington

N9

N14

N18

N25

N28

D1

D5

D12

D16

D22

D28

D30

<u>J3</u>

J6

J10

J13

J16

J24

J27

J31

F3

F8

F10

F14

F17

F22

F24

F28

M3

Guard = 5'5" = Senior Leesburg, Va. = Loudoun County High School

0-0

0-0

0-0

0-0

0-0

0-0

0-0

0-0

0-0

0-0

0-0

0-0

0-0

0-0

CAREER/SEASON HIGHS

Points Career: 2 vs. Wake Forest (12/22/12) Season: same

Rebounds Career: 1 (5x) last vs. NC A&T (12/28/12) Season: 1 (2x) last vs. NC A&T (12/28/12)

Assists Career: 1 (2x) last vs. Virginia (2/19/12) Season:

Blocks Career: Season:

Steals Career: Season:

Field Goals Career: Season:

Field Goal Att. Career: 4 at Wake Forest (2/26/12) Season:

3-Point Field Goals Career: Season:

3-Point Field Goal Att. Career: 2 at Wake Forest (2/26/12) Season:

Free Throws Career: 2 vs. Wake Forest (12/22/12) Season:

Free Throw Att. Career: 2 vs. Wake Forest (12/22/12) Season:

Minutes Played Career: 5 at Wake Forest (2/26/12) Season: 2 vs. NC A&T (12/28/12)

CAREER STATISTICS

						3pt FGs											;								
Year	GP	GS	Min	Avg	FG	FGA	Pct	FG	FGA	Pct	FT	FTA	Pct	Off	Def	Tot	Avg	PF	FO	Α	то	Blk	Stl	Pts	Avg
2011-12	11	0	23	2.1	0	10	.000	0	5	.000	0	1	.000	0	3	3	0.3	1	0	2	4	0	0	0	0.0
2012-13	7	0	5	0.7	0	0	.000	0	0	.000	2	2	1.000	0	2	2	0.3	0	0	0	1	0	0	2	0.3
TOTAL	18	0	28	1.6	0	10	.000	0	5	.000	2	3	.667	0	5	5	0.3	1	0	2	5	0	0	2	0.1

CAREER STATISTICS • ACC ONLY

									3pt FC		Rebo	ounds	5												
Year	GP	GS	Min	Avg	FG	FGA	Pct	FG	FGA	Pct	FT	FTA	Pct	Off	Def	Tot	Avg	PF	FO	Α	то	Blk	Stl	Pts	Avg
2011-12	8	0	20	2.5	0	9	.000	0	4	.000	0	1	.000	0	2	2	0.3	1	0	1	3	0	0	0	0.0
2012-13	2	0	1	0.5	0	0	.000	0	0	.000	2	2	1.000	0	1	1	0.5	0	0	0	1	0	0	2	1.0
TOTAL	10	0	21	2.1	0	9	.000	0	4	.000	2	3	.667	0	3	3	0.3	1	0	1	4	0	0	2	0.2

www.hokiesports.com

0 0 0 2 2 2 3 0 1 25

www.hokiesports.com





AERIAL WILSON

GAME-BY-GAME STATISTICS

Guard • 5'8" • Senior Cocoa, Fla. • Rockledge High School

1-9

4-7

0-2

1-3

CAREER/SEASON HIGHS

Points Career: 24 at Clemson (1/2/12) Season: 11 at Georgia Tech (2/8/13)

Rebounds Career: 6 (3x) last vs. Virginia (2/19/12) Season: 4 vs. Virginia (2/10/13)

Assists Career: 8 vs. Alcorn State (12/29/10) Season: 6 (2x) last vs. Wake Forest (12/22/12)

Blocks Career: 1 (5x) last vs. Wake Forest (12/22/12) Season: 1 (2x) last vs. Wake Forest (12/22/12)

Steals Career: 5 (2x) last at Wake Forest (1/13/11) Season: 2 at NC State (1/24/13)

Field Goals Career: 9 vs. Boston College (2/13/12) Season: 4 (2x) last at Georgia Tech (2/8/13)

Field Goal Att. Career: 27 at Duke (2/15/12) Season: 9 vs. Old Dominion (11/9/12)

3-Point Field Goals Career: 4 vs. Clemson (2/3/12) Season: 3 at Georgia Tech (2/8/13)

3-Point Field Goal Att. Career: 15 vs. Clemson (2/3/12) Season: 4 (2x) last at Georgia Tech (2/8/13)

Free Throws Career: 8 at Clemson (1/2/12) Season: 2 (2x) last vs. Virginia (2/10/13)

Free Throw Att. Career: 12 at Clemson (1/2/12) Season: 2 (3x) last vs. Virginia (2/10/13)

Minutes Played Career: 45 vs. Clemson (2/3/12) Season: 31 at Georgia Tech (2/8/13)

CAREER	CAREER STATISTICS																								
									3pt FG	is					Rebo	ounds									
Year	GP	GS	Min	Avg	FG	FGA	Pct	FG	FGA	Pct	FT	FTA	Pct	Off	Def	Tot	Avg	PF	FO	Α	то	Blk	Stl	Pts	Avg
2009-10	25	0	256	10.2	21	70	.300	4	18	.222	17	26	.654	8	9	17	0.7	27	0	15	33	0	6	63	2.5
2010-11	30	5	567	18.9	54	169	.320	11	46	.239	27	50	.540	14	33	47	1.6	39	0	52	60	0	31	146	4.9
2011-12	30	29	1068	35.6	139	408	.341	35	127	.276	49	85	.576	16	56	72	2.4	83	1	87	91	3	41	362	12.1
2012-13	23	3	407	17.7	22	83	.265	7	29	.241	4	6	.667	8	22	30	1.3	45	1	44	43	2	10	55	2.4
TOTAL	108	37	2298	21.3	236	730	.323	57	220	.259	97	167	.581	46	120	166	1.5	194	2	198	227	5	88	626	5.8

CAREER STATISTICS • ACC ONLY

									3pt FG	ŝs					Rebo	ounds									
Year	GP	GS	Min	Avg	FG	FGA	Pct	FG	FGA	Pct	FT	FTA	Pct	Off	Def	Tot	Avg	PF	FO	Α	то	Blk	Stl	Pts	Avg
2009-10	11	0	104	9.5	7	24	.292	1	4	.250	4	6	.667	2	3	5	0.5	9	0	3	14	0	0	19	1.7
2010-11	14	4	270	19.3	22	73	.301	5	25	.200	2	8	.250	9	14	23	1.6	18	0	16	26	0	15	51	3.6
2011-12	16	16	566	35.4	80	244	.328	23	83	.277	25	45	.556	8	24	32	2.0	47	1	34	38	2	25	208	13.0
2012-13	12	2	203	16.9	13	41	.317	4	14	.286	2	2	1.000	6	11	17	1.4	21	0	22	14	1	6	32	2.7
TOTAL	53	22	1143	21.6	122	382	.319	33	126	.262	33	61	.541	25	52	77	1.5	95	1	75	92	3	46	310	5.8

N14	Appalachian State	
N18	at Michigan State	
N25	George Washington	

Old Dominion

Date Opponent

N9

	rippalaolinali otate				00	•	-	-	<u> </u>	-	_	<u> </u>	<u> </u>	-	
N18	at Michigan State		3-7	2-4	0-0	1	1	2	5	8	1	3	0	1	26
N25	George Washington		0-2	0-1	0-0	0	1	1	4	0	3	2	1	0	22
N28	Wisconsin		0-3	0-1	0-0	0	3	3	0	0	1	3	0	0	12
D1	Longwood		0-1	0-0	0-0	0	1	1	4	0	0	2	0	0	6
D5	at Richmond		0-2	0-0	0-0	0	1	1	0	0	1	2	0	0	9
D12	Penn State		0-3	0-1	2-2	1	2	3	1	2	3	4	0	1	20
D16	Florida Gulf Coast		0-3	0-0	0-2	0	0	0	3	0	6	1	0	0	29
D22	Wake Forest *		1-5	0-1	0-0	3	0	3	3	2	6	1	1	0	18
D28	North Carolina A&T		1-3	0-2	0-0	0	1	1	1	2	2	4	0	0	17
D30	Hampton		0-2	0-1	0-0	0	0	0	1	0	1	2	0	0	9
J3	at Virginia *		1-3	0-0	0-0	0	2	2	3	2	2	2	0	0	20
J6	at North Carolina *		1-2	0-0	0-0	1	0	1	2	2	2	0	0	1	13
J10	Boston College *		0-1	0-1	0-0	0	0	0	1	0	1	0	0	0	4
J13	Maryland *		1-2	0-1	0-0	0	2	2	1	2	3	1	0	1	15
J16	at Duke *		0-0	0-0	0-0	0	1	1	1	0	0	3	0	0	12
J24	at NC State *		1-6	0-3	0-0	1	0	1	2	2	3	0	0	2	20
J27	at Florida State *		0-1	0-1	0-0	0	0	0	2	0	3	0	0	1	11
J31	Clemson *		0-3	0-1	0-0	0	0	0	0	0	0	0	0	0	13
F3	at Miami *		1-3	0-1	0-0	0	1	1	1	2	0	2	0	0	16
F8	at Georgia Tech *	*	4-8	3-4	0-0	0	2	2	2	11	1	4	0	1	31
F10	Virginia *	*	3-7	1-1	2-2	1	3	4	3	9	1	1	0	0	30
F14	Duke *														
F17	at Clemson *														
F22	North Carolina *														
F24	Florida State *														
F28	at Wake Forest *														
M3	Miami *														

GS FG-FGA 3FG-FGA FT-FTA Off Def Tot PF TP A TO B S Min

0 1 1 3 9 2 3 0 1 29

0-0

0-0

GS FG-FGA 3FG-FGA FT-FTA Off Def Tot PF TP A TO B S Min

2

4

4

1 2

1 1 2

3

3 4

2 0 0 0

6 2

5

5

1 2

1

2 1

0

3 3 0 0 27

2

0 0 4 21

2

7 1 1

4

0 0 2

2

0

2

6 2 3

0

2

0 2 0

1

0

3

0 0 10

1

0 0

16

24

23

28

29

26

16

0 0 5

0

1 1

1 1

0

1

1

0 19

0 0 0 1 0

0 1

1

1 3 4 2 0 2 0 0 1 27

1 1

0 0 0 2 0 0 0 0 6

2

1

1 3 4 2 3 2 4

1

1 3 4 2 5 2 5 0 0

1 1 2 2

0

2





HANNAH YOUNG

GAME-BY-GAME STATISTICS

Date Opponent

D30 Hampton

Wake Forest *

at Virginia *

Maryland *

at NC State *

Clemson *

at Miami *

Virginia *

at Clemson *

North Carolina *

Florida State *

at Wake Forest Miami *

Duke *

at Duke

North Carolina A&T

at North Carolina

Boston College *

at Florida State *

at Georgia Tech *

D22

D28

J3

J6

J10

J13

J16

J24

J27

J31

F3

F8

F10

F14

F17

F22

F24

F28

M3

Forward • 6'1" • Freshman Newcastle, Australia • St. Francis Xavier College

0-2

0-1

0-2

0-1

0-0

0-1

0-2

1-2

1-4

2-4

2-5

0-4

1-2

0-3

0-2

0-1

0-1

0-0

0-0

0-1

0-1

0-0

1-2

2-2

1-4

0-2

0-1

0-1

0-0

0-0

2-2

0-0

0-0

0-0

0-0

0-0

0-0

0-0

0-1

0-0

0-0

0-0

CAREER/SEASON HIGHS

Points Career: 6 at Florida State (1/27/13) Season: same

Rebounds Career: 6 vs. Maryland (1/13/13) Season: same

Assists Career: 3 at Miami (2/3/13) Season: same

Blocks Career: 1 (4x) last vs. Virginia (2/10/13) Season: same

Steals Career: 4 vs. Hampton (12/30/12) Season: same

Field Goals Career: 2 (2x) vs. Clemson (1/31/13) Season: same

Field Goal Att. Career: 5 vs. Clemson (1/31/13) Season: same

3-Point Field Goals Career: 2 at Florida State (1/27/13) Season: same

3-Point Field Goal Att. Career: 4 vs. Clemson (1/31/13) Season: same

Free Throws Career: 2 vs. Hampton (12/30/12) Season: same

Free Throw Att. Career: 2 vs. Hampton (12/30/12) Season: same

Minutes Played Career: 29 at Florida State (1/27/13) Season: same

CAREER STATISTICS

									3pt FG	ŝs					Rebo	ounds									
Year	GP	GS	Min	Avg	FG	FGA	Pct	FG	FGA	Pct	FT	FTA	Pct	Off	Def	Tot	Avg	PF	FO	Α	то	Blk	Stl	Pts	Avg
2012-13	14	4	277	19.8	7	33	.212	4	18	.222	2	3	.667	12	27	39	2.8	24	0	19	33	4	10	20	1.4
TOTAL	14	4	277	19.8	7	33	.212	4	18	.222	2	3	.667	12	27	39	2.8	24	0	19	33	4	10	20	1.4

									3pt FG	is					Rebo	ounds									
Year	GP	GS	Min	Avg	FG	FGA	Pct	FG	FGA	Pct	FT	FTA	Pct	Off	Def	Tot	Avg	PF	FO	Α	то	Blk	Stl	Pts	Avg
2012-13	12	3	251	20.9	7	30	.233	4	16	.250	0	1	.000	11	24	35	2.9	19	0	18	31	4	6	18	1.5
TOTAL	12	3	251	20.9	7	30	.233	4	16	.250	0	1	.000	11	24	35	2.9	19	0	18	31	4	6	18	1.5

www.hokiesports.com





LAUREN EVANS

Guard • 6'0" • Freshman Phoenix, Ariz. • Hamilton High School

CAREER/SEASON HIGHS

Points Career: 13 vs. Virginia (2/10/13) Season: same

Rebounds Career: 5 vs. Wisconsin (11/28/12) Season: same

Assists Career: 10 vs. Longwood (12/1/12) Season: same

Blocks Career: 2 vs. Hampton (12/30/12) Season: same

Steals Career: 3 (2x) last at North Carolina (1/6/13) Season: same

Field Goals Career: 5 (2x) last at Miami (2/3/13) Season: same

Field Goal Att. Career: 15 vs. Florida Gulf Coast (12/16/12) Season: same

3-Point Field Goals Career: 2 vs. Virginia (2/10/13) Season:

3-Point Field Goal Att. Career: 3 (2x) last vs. Virginia (2/10/13) Season: same

Free Throws Career: 4 at Richmond (12/5/12) Season: same

Free Throw Att. Career: 5 at Richmond (12/5/12) Season: same

Minutes Played Career: 40 vs. Hampton (12/30/12) Season: same

CAREER STATISTICS

									3pt FG	is					Rebo	ounds									
Year	GP	GS	Min	Avg	FG	FGA	Pct	FG	FGA	Pct	FT	FTA	Pct	Off	Def	Tot	Avg	PF	FO	Α	то	Blk	Stl	Pts	Avg
2012-13	23	22	627	27.3	51	129	.395	3	18	.167	15	22	.682	12	35	47	2.0	43	1	38	41	8	27	120	5.2
TOTAL	23	22	627	27.3	51	129	.395	3	18	.167	15	22	.682	12	35	47	2.0	43	1	38	41	8	27	120	5.2

CAREER STATISTICS • ACC ONLY

									3pt FG	ŝs					Rebo	ounds									
Year	GP	GS	Min	Avg	FG	FGA	Pct	FG	FGA	Pct	FT	FTA	Pct	Off	Def	Tot	Avg	PF	FO	Α	то	Blk	Stl	Pts	Avg
2012-13	12	12	304	25.3	24	60	.400	2	11	.182	5	8	.625	7	17	24	2.0	19	0	18	23	3	12	55	4.6
TOTAL	12	12	304	25.3	24	60	.400	2	11	.182	5	8	.625	7	17	24	2.0	19	0	18	23	3	12	55	4.6

GAME-BY-GAME	E STATISTICS
 Date Opponent	GS EG-EGA 3E

1

ſ

ſ

F

F

F

F

F

ſ

Date	Opponent	GS	FG-FGA	3FG-FGA	FT-FTA	Off	Def	Tot	PF	ΤР	Α	то	в	s	Min
N9	Old Dominion		1-5	0-0	1-2	0	0	0	1	3	0	2	0	2	24
N14	Appalachian State	*	0-2	0-0	2-2	0	0	0	0	1	0	0	0	0	14
N18	at Michigan State	*	2-5	0-1	0-0	0	3	3	1	4	0	2	0	0	32
N25	George Washington	*	0-2	0-1	0-0	0	1	1	0	0	0	2	0	1	16
N28	Wisconsin	*	2-4	0-1	1-3	1	4	5	3	5	0	2	0	0	34
D1	Longwood	*	4-8	0-0	2-2	2	1	3	1	10	10	5	1	2	38
D5	at Richmond	*	4-8	0-0	4-5	0	2	2	3	12	2	1	1	2	37
D12	Penn State	*	2-3	0-1	0-0	0	2	2	3	4	0	1	1	1	26
D16	Florida Gulf Coast	*	5-15	0-2	0-0	0	1	1	5	10	2	1	0	2	31
D22	Wake Forest *	*	1-3	0-0	0-0	0	2	2	3	2	6	1	0	0	28
D28	North Carolina A&T	*	3-9	0-0	0-0	2	0	2	4	6	4	1	0	2	31
D30	Hampton	*	4-8	1-1	0-0	0	4	4	3	9	2	1	2	3	40
13	at Virginia *	*	0-1	0-0	0-0	0	1	1	0	0	0	4	0	0	15
J6	at North Carolina *	*	3-6	0-0	0-0	2	1	3	3	6	3	3	0	3	27
J10	Boston College *	*	1-6	0-1	0-0	1	1	2	1	2	1	3	0	2	36
J13	Maryland *	*	1-4	0-1	0-0	1	0	1	0	2	0	1	0	1	24
J16	at Duke *	*	0-1	0-0	0-0	0	1	1	1	0	1	3	0	0	14
J24	at NC State *	*	1-3	0-1	0-0	1	2	3	1	2	1	2	0	2	17
J27	at Florida State *	*	3-4	0-0	0-0	0	1	1	2	6	0	3	0	2	15
J31	Clemson *	*	2-7	0-3	0-0	1	2	3	0	4	1	1	1	0	22
F3	at Miami *	*	5-10	0-2	2-2	1	1	2	2	12	1	1	1	2	33
F8	at Georgia Tech *	*	3-6	0-0	0-2	0	3	3	3	6	4	0	1	0	37
F10	Virginia *	*	4-9	2-3	3-4	0	2	2	3	13	0	1	0	0	36
F14	Duke *														
F17	at Clemson *														
F22	North Carolina *														
F24	Florida State *														
F28	at Wake Forest *														
M3	Miami *														





RACHEL NICHOLS

Guard • 5'10" • Senior Richmond, Va. • Mills E. Godwin High School

CAREER/SEASON HIGHS

Points Career: 2 (2x) last vs. Hampton (12/30/12) Season: 2 vs. Hampton (12/30/12)

Rebounds Career: 1 (4x) last vs. Longwood (12/1/12) Season: 1 vs. Longwood (12/1/12)

Assists Career: Season:

Blocks Career: Season:

Steals Career: Season:

Field Goals Career: 1 vs. NC Central (12/11/11) Season:

Career: 1 (3x) last at Wake Forest (2/26/12) Season:

3-Point Field Goals Career: Season:

3-Point Field Goal Att. Career: 1 (2x) last at Duke (1/16/13) Season: 1 at Duke (1/16/13)

Free Throws Career: 2 vs. Hampton (12/30/12) Season: same

Free Throw Att. Career: 2 vs. Hampton (12/30/12) Season: same

Minutes Played Career: 3 (2x) last at Wake Forest (2/26/12) Season: 2 (2x) last vs. N.C. A&T (12/28/12)

CAREER STATISTICS

									3pt FG	ŝs					Rebo	ounds	;								
Year	GP	GS	Min	Avg	FG	FGA	Pct	FG	FGA	Pct	FT	FTA	Pct	Off	Def	Tot	Avg	PF	FO	Α	то	Blk	Stl	Pts	Avg
2011-12	10	0	17	1.7	1	3	.333	0	1	.000	0	0	.000	1	2	3	0.3	1	0	0	1	0	0	2	0.2
2012-13	7	0	6	0.9	0	1	.000	0	1	.000	2	2	1.000	0	1	1	0.1	0	0	0	0	0	0	2	0.3
TOTAL	17	0	23	1.4	1	4	.250	0	2	.000	2	2	1.000	1	3	4	0.2	1	0	0	1	0	0	4	0.2

CAREER STATISTICS • ACC ONLY

									3pt FC	ŝs					Rebo	ounds	5								
Year	GP	GS	Min	Avg	FG	FGA	Pct	FG	FGA	Pct	FT	FTA	Pct	Off	Def	Tot	Avg	PF	FO	Α	то	Blk	Stl	Pts	Avg
2011-12	9	0	15	1.7	0	2	.000	0	1	.000	0	0	.000	1	2	3	0.3	1	0	0	1	0	0	0	0.0
2012-13	2	0	1	0.5	0	1	.000	0	1	.000	0	0	.000	0	0	0	0.0	0	0	0	0	0	0	0	0.0
TOTAL	11	0	16	1.5	0	3	.000	0	2	.000	0	0	.000	1	2	3	0.3	1	0	0	1	0	0	0	0.0

www.hokiesports.com	www.	hoki	espo	orts.	com
---------------------	------	------	------	-------	-----

GAME-BY-GAME STATISTICS

Date	Opponent	GS FG-FGA	3FG-FGA	FT-FTA	Off	Def	Tot	PF	ΤР	Α	то	в	s	Min
N9	Old Dominion			Did	Not	Play								
N14	Appalachian State			Did	Not	Play								
N18	at Michigan State	0-0	0-0	0-0	0	0	0	0	0	0	0	0	0	2
N25	George Washington	0-0	0-0	0-0	0	0	0	0	0	0	0	0	0	0+
N28	Wisconsin			Did	Not	Play								
D1	Longwood	0-0	0-0	0-0	0	1	1	0	0	0	0	0	0	1
D5	at Richmond			Did	Not	Play								
D12	Penn State			Did	Not	Play								
D16	Florida Gulf Coast			Did	Not	Play								
D22	Wake Forest *	0-0	0-0	0-0	0	0	0	0	0	0	0	0	0	1
D28	North Carolina A&T	0-0	0-0	0-0	0	0	0	0	0	0	0	0	0	2
D30	Hampton	0-0	0-0	2-2	0	0	0	0	2	0	0	0	0	0+
<u>J3</u>	at Virginia *			Did	Not	Play								
J6	at North Carolina *			Did	Not	Play								
J10	Boston College *			Did	Not	Play								
J13	Maryland *			Did	Not	Play								
J16	at Duke *	0-1	0-1	0-0	0	0	0	0	0	0	0	0	0	0+
J24	at NC State *			Did	Not	Play								
J27	at Florida State *			Did	Not	Play								
<u>J31</u>	Clemson *			Did	Not	Play								
F3	at Miami *			Did	Not	Play								
F8	at Georgia Tech *			Did	Not	Play								
F10	Virginia *			Did	Not	Play								
F14	Duke *													
F17	at Clemson *													
F22	North Carolina *													
F24	Florida State *													
F28	at Wake Forest *													
M3	Miami *													

PAGE 11





ALYSSA FENYN

Guard • 6'0" • Senior Newark, N.Y. • Newark High School

CAREER/SEASON HIGHS

Points Career: 17 (4x) last vs. Longwood (12/1/12) Season: 17 vs. Longwood (12/1/12)

Rebounds Career: 11 at George Washington (11/19/11) Season: 8 vs. Boston College (1/10/13)

Assists Career: 9 vs. Appalachian State (11/14/12) Season: same

Blocks Career: 2 (2x) last at Penn State (12/6/11) Season: 1 (4x) last at Miami (2/3/13)

Steals Career: 6 vs. NC Central (12/11/11) Season: 2 (3x) last vs. Clemson (1/31/13)

Field Goals Career: 6 (7x) last vs. Longwood (12/1/12) Season: 6 vs. Longwood (12/1/12)

Field Goal Att. Career: 15 at UCF (12/18/11) Season: 12 vs. Longwood (12/1/12)

3-Point Field Goals Career: 3 (2x) last vs. NC Central (12/11/11) Season: 2 (2x) last vs. N.C. A&T (12/28/12)

3-Point Field Goal Att. Career: 8 (2x) last vs. NC Central (12/11/11) Season: 5 vs. N.C. A&T (12/28/12)

Free Throws Career: 7 (2x) last vs. Hampton (12/30/12) Season: 7 vs. Hampton (12/30/12)

Free Throw Att. Career: 10 (3x) last vs. Hampton (12/30/12) Season: 10 vs. Hampton (12/30/12)

Minutes Played Career: 44 vs. Charlotte (11/16/11) Season: 34 (2x) last at Richmond (12/5/12)

CAREER STATISTICS

									3pt FG	ŝs					Rebo	ounds									
Year	GP	GS	Min	Avg	FG	FGA	Pct	FG	FGA	Pct	FT	FTA	Pct	Off	Def	Tot	Avg	PF	FO	Α	то	Blk	Stl	Pts	Avg
2009-10	30	22	734	24.5	90	226	.398	1	15	.067	44	79	.557	51	78	129	4.3	51	0	48	51	5	29	225	7.5
2010-11	30	26	842	28.1	104	244	.426	20	66	.303	53	73	.726	33	76	109	3.6	35	0	67	74	4	35	281	9.4
2011-12	30	30	1062	35.4	84	247	.340	30	104	.288	35	56	.625	52	88	140	4.7	46	1	88	65	7	49	233	7.8
2012-13	23	21	616	26.8	49	141	.348	10	46	.217	32	44	.727	11	73	84	3.7	23	0	64	47	4	12	140	6.1
TOTAL	113	99	3254	28.8	327	858	.381	61	231	.264	164	252	.651	147	315	462	4.1	155	1	267	237	20	125	879	7.8

CAREER STATISTICS • ACC ONLY

									3pt FG	S					Rebo	ounds									
Year	GP	GS	Min	Avg	FG	FGA	Pct	FG	FGA	Pct	FT	FTA	Pct	Off	Def	Tot	Avg	PF	FO	Α	то	Blk	Stl	Pts	Avg
2009-10	14	8	324	23.1	30	92	.326	0	7	.000	18	29	.621	16	26	42	3.0	25	0	26	25	4	14	78	5.6
2010-11	14	13	408	29.1	47	113	.416	13	38	.342	33	39	.846	10	31	41	2.9	17	0	31	40	2	11	140	10.0
2011-12	16	16	549	34.3	36	118	.305	12	50	.240	19	29	.655	26	41	67	4.2	24	0	52	35	2	24	103	6.4
2012-13	12	10	303	25.3	17	64	.266	2	19	.105	7	8	.875	4	38	42	3.5	12	0	25	19	1	9	43	3.6
TOTAL	56	47	1584	28.3	130	387	.336	27	114	.237	77	105	.733	56	136	192	3.4	78	0	134	119	9	58	364	6.5

GAME-BY-GAME STATISTICS

Date	Opponent	GS	FG-FGA	3FG-FGA	FT-FTA	Off	Def	Tot	PF	ΤР	Α	то	в	s	Min
N9	Old Dominion	*	2-5	0-0	2-3	1	4	5	3	6	3	0	1	0	25
N14	Appalachian State	*	5-8	2-4	1-1	0	2	2	3	13	9	2	0	0	29
N18	at Michigan State	*	2-6	1-2	2-2	0	4	4	0	7	1	1	0	0	26
N25	George Washington	*	1-6	0-2	2-2	0	2	2	0	4	6	2	0	1	30
N28	Wisconsin	*	2-7	1-3	1-2	1	2	3	0	6	1	4	0	1	27
D1	Longwood	*	6-12	1-3	4-6	2	2	4	1	17	7	4	0	0	34
D5	at Richmond	*	3-7	1-2	2-4	1	3	4	1	9	3	2	0	0	34
D12	Penn State	*	1-5	0-1	0-0	1	5	6	1	2	1	4	1	0	21
D16	Florida Gulf Coast	*	3-4	0-1	4-6	0	4	4	1	10	3	5	0	0	28
D22	Wake Forest *	*	0-4	0-2	2-2	0	4	4	2	2	4	2	0	2	26
D28	North Carolina A&T	*	5-10	2-5	0-0	1	3	4	0	12	3	2	1	0	28
D30	Hampton	*	2-7	0-4	7-10	0	4	4	1	11	2	2	0	1	31
J3	at Virginia *	*	1-4	0-1	0-0	0	3	3	1	2	2	2	0	0	22
J6	at North Carolina *	*	1-3	0-2	2-2	0	2	2	0	4	2	3	0	1	27
J10	Boston College *	*	1-8	0-3	2-2	1	7	8	1	4	2	2	0	0	33
J13	Maryland *		3-9	0-1	0-0	0	3	3	1	6	3	0	0	2	26
J16	at Duke *		3-6	0-0	0-0	1	0	1	1	6	1	1	0	0	24
J24	at NC State *	*	1-4	0-0	0-0	0	1	1	2	2	0	0	0	0	21
J27	at Florida State *	*	0-1	0-1	0-0	0	4	4	0	0	2	3	0	0	18
J31	Clemson *	*	0-4	0-3	0-0	1	5	6	4	0	2	1	0	2	21
F3	at Miami *	*	2-6	0-1	0-0	0	2	2	0	4	0	0	1	0	25
F8	at Georgia Tech *	*	4-8	1-1	1-2	0	4	4	0	10	5	3	0	1	32
F10	Virginia *	*	1-7	1-4	0-0	1	3	4	0	3	2	2	0	1	28
F14	Duke *														
F17	at Clemson *														
F22	North Carolina *														
F24	Florida State *														
F28	at Wake Forest *														
M3	Miami *														





UJU UGOKA

Forward • 6'1" • Junior Lagos, Nigeria • Gulf Coast State

CAREER/SEASON HIGHS

Points Career: 28 vs. Wake Forest (12/22/12) Season: same

Rebounds Career: 14 vs. Clemson (1/31/13) Season: same

Assists Career: 2 at Miami (2/3/13) Season: same

Blocks Career: 1 (2x) last vs. Clemson (1/31/13) Season: same

Steals Career: 3 vs. N.C. A&T (12/28/12) Season: same

Field Goals Career: 13 vs. Wake Forest (12/22/12) Season: same

Field Goal Att. Career: 20 at Florida State (1/27/13) Season: same

3-Point Field Goals Career: Season:

3-Point Field Goal Att. Career: 1 (4x) last at Miami (2/3/13) Season: same

Free Throws Career: 9 vs. Boston College (1/10/13) Season: same

Free Throw Att. Career: 13 vs. Boston College (1/10/13) Season: same

Minutes Played Career: 36 at Virginia (1/3/13) Season: same

CAREER STATISTICS

									3pt FG	is					Rebo	ounds									
Year	GP	GS	Min	Avg	FG	FGA	Pct	FG	FGA	Pct	FT	FTA	Pct	Off	Def	Tot	Avg	PF	FO	Α	то	Blk	Stl	Pts	Avg
2012-13	11	10	329	29.9	56	149	.376	0	5	.000	29	48	.604	39	58	97	8.8	27	1	5	28	2	7	141	12.8
TOTAL	11	10	329	29.9	56	149	.376	0	5	.000	29	48	.604	39	58	97	8.8	27	1	5	28	2	7	141	12.8

CAREER STATISTICS • ACC ONLY

									3pt FG	is					Rebo	ounds									
Year	GP	GS	Min	Avg	FG	FGA	Pct	FG	FGA	Pct	FT	FTA	Pct	Off	Def	Tot	Avg	PF	FO	Α	то	Blk	Stl	Pts	Avg
2012-13	10	9	306	30.6	51	139	.367	0	4	.000	29	48	.604	33	52	85	8.5	23	1	5	27	2	4	131	13.1
TOTAL	10	9	306	30.6	51	139	.367	0	4	.000	29	48	.604	33	52	85	8.5	23	1	5	27	2	4	131	13.1

IS GAME-BY-GAME STATISTICS

Date	Opponent	GS	FG-FGA	3FG-FGA	FT-FTA	Off	Def	Tot	PF	TP	Α	то	В	s	Min
N9	Old Dominion				Did	Not	Play								
N14	Appalachian State				Did	Not	Play								
N18	at Michigan State				Did	Not	Play								
N25	George Washington				Did	Not	Play								
N28	Wisconsin				Did	Not	Play								
D1	Longwood				Did	Not	Play								
D5	at Richmond				Did	Not	Play								
D12	Penn State				Did	Not	Play								
D16	Florida Gulf Coast				Did	Not	Play								
D22	Wake Forest *	*	13-18	0-1	2-6	3	5	8	2	28	1	3	0	2	33
D28	North Carolina A&T	*	5-10	0-1	0-0	6	6	12	4	10	0	1	0	3	23
D30	Hampton				Did N	Not P	lay -	Injur	У						
J3	at Virginia *	*	7-15	0-0	2-2	2	4	6	2	16	0	3	0	0	36
J6	at North Carolina *	*	5-14	0-1	5-9	0	5	5	2	15	0	2	1	0	31
J10	Boston College *	*	6-15	0-0	9-13	7	6	13	5	21	1	1	0	0	30
J13	Maryland *	*	5-13	0-1	2-5	1	1	2	3	12	0	3	0	1	25
J16	at Duke *	*	2-13	0-0	0-0	4	5	9	1	4	0	1	0	0	27
J24	at NC State *	*	2-8	0-0	2-3	1	5	6	3	6	0	6	0	0	27
J27	at Florida State *	*	5-20	0-0	0-0	4	5	9	3	10	1	1	0	1	34
J31	Clemson *	*	3-14	0-0	1-2	8	6	14	1	7	0	3	1	0	33
F3	at Miami *		3-9	0-1	6-8	3	10	13	1	12	2	4	0	0	30
F8	at Georgia Tech *				Did N	Not P	lay -	Injur	У						
F10	Virginia *				Did N	Not P	lay -	Injur	У						
F14	Duke *														
F17	at Clemson *														
F22	North Carolina *														
F24	Florida State *														
F28	at Wake Forest *						_								
M3	Miami *														

www.hokiesports.com





NIA EVANS

Forward • 6'0" • Junior Decatur, Ga. • Redan High School

CAREER/SEASON HIGHS

Points Career: 16 vs. Radford (12/21/10) Season: 9 (2x) last vs. Longwood (12/1/12)

Rebounds Career: 12 vs. Radford (12/21/10) Season: 7 (4x) last vs. Maryland (1/13/13)

Assists Career: 3 at Old Dominion (11/11/11) Season: 1 (6x) last at NC State (1/24/13)

Blocks Career: 3 (4x) last vs. Virginia (2/10/13) Season: 3 vs. Virginia (2/10/13)

Steals Career: 3 (3x) last vs. Wake Forest (3/1/12) Season: 2 (4x) last at NC State (1/24/13)

Field Goals Career: 7 vs. Radford (12/21/10) Season: 4 (3x) last vs. Longwood (12/1/12)

Field Goal Att. Career: 13 vs. Radford (12/21/10) Season: 11 vs. George Washington (11/25/12)

3-Point Field Goals Career: N/A Season:

3-Point Field Goal Att. Career: 1 vs. Wisconsin (11/28/12) Season: same

Free Throws Career: 5 at William & Mary (12/18/10) Season: 3 (2x) last vs. Boston College (1/10/13)

Free Throw Att. Career: 10 at William & Mary (12/18/10) Season: 4 (2x) last vs. Boston College (1/10/13)

Minutes Played Career: 29 vs. Presbyterian (11/12/10) Season: 25 vs. Longwood (12/1/12)

CAREER STATISTICS

									3pt FG	is					Rebo	ounds									
Year	GP	GS	Min	Avg	FG	FGA	Pct	FG	FGA	Pct	FT	FTA	Pct	Off	Def	Tot	Avg	PF	FO	Α	то	Blk	Stl	Pts	Avg
2010-11	30	12	465	15.5	58	122	.475	0	0	.000	25	40	.625	50	45	95	3.2	82	3	12	47	18	21	141	4.7
2011-12	14	2	215	15.4	20	48	.417	0	0	.000	11	17	.647	14	16	30	2.1	30	1	5	21	11	10	51	3.6
2012-13	22	2	348	15.8	33	89	.371	0	1	.000	18	30	.600	31	49	80	3.6	50	2	6	18	8	13	84	3.8
TOTAL	66	16	1028	15.6	111	259	.429	0	1	.000	54	87	.621	95	110	205	3.1	162	6	23	86	37	44	276	4.2

CAREER STATISTICS • ACC ONLY

									3pt FG	ŝs					Rebo	ounds									
Year	GP	GS	Min	Avg	FG	FGA	Pct	FG	FGA	Pct	FT	FTA	Pct	Off	Def	Tot	Avg	PF	FO	Α	то	Blk	Stl	Pts	Avg
2010-11	14	3	180	12.9	14	37	.378	0	0	.000	9	10	.900	15	16	31	2.2	36	1	5	24	3	6	37	2.6
2011-12	3	0	40	13.3	4	8	.500	0	0	.000	0	0	.000	1	4	5	1.7	7	0	0	5	2	2	8	2.7
2012-13	11	2	146	13.3	11	32	.344	0	0	.000	10	18	.556	18	21	39	3.5	27	2	2	7	6	8	32	2.9
TOTAL	28	5	366	13.1	29	77	.377	0	0	.000	19	28	.679	34	41	75	2.7	70	3	7	36	11	16	77	2.8

IS GAME-BY-GAME STATISTICS

Date	Opponent	GS FG-FGA	3FG-FGA	FT-FTA	Off	Def	Tot	PF	TP	Α	то	В	S	Min
N9	Old Dominion	4-4	0-0	0-0	0	1	1	1	8	0	1	0	0	19
N14	Appalachian State	3-6	0-0	0-0	3	1	4	3	6	1	2	0	0	13
N18	at Michigan State	0-2	0-0	0-0	0	2	2	3	0	0	2	1	0	11
N25	George Washington	4-11	0-0	1-2	2	5	7	4	9	1	0	0	1	24
N28	Wisconsin	0-4	0-1	0-0	1	2	3	3	0	0	2	0	0	22
D1	Longwood	4-8	0-0	1-2	1	6	7	1	9	0	0	0	2	25
D5	at Richmond	0-3	0-0	1-2	1	1	2	1	1	0	1	0	1	22
D12	Penn State	0-4	0-0	0-0	0	1	1	4	0	0	1	0	1	19
D16	Florida Gulf Coast	3-5	0-0	0-0	3	4	7	2	6	1	1	0	0	15
D22	Wake Forest *	1-1	0-0	2-2	0	2	2	3	4	1	1	0	0	9
D28	North Carolina A&T	2-4	0-0	2-2	0	2	2	0	6	0	0	0	0	12
D30	Hampton	2-6	0-0	3-4	2	3	5	1	7	1	1	1	0	20
J3	at Virginia *	0-0	0-0	0-0	0	0	0	3	0	0	0	0	0	5
J6	at North Carolina *	1-5	0-0	0-0	1	2	3	2	2	0	0	0	1	14
J10	Boston College *	0-0	0-0	3-4	2	2	4	2	3	0	2	0	0	11
J13	Maryland *	1-7	0-0	2-3	5	2	7	1	4	0	1	0	2	15
J16	at Duke *	0-1	0-0	0-2	0	3	3	2	0	0	1	1	2	15
J24	at NC State *	* 2-5	0-0	1-2	2	2	4	5	5	1	0	1	2	24
J27	at Florida State *	* 1-5	0-0	0-0	3	3	6	5	2	0	1	0	0	19
J31	Clemson *	2-3	0-0	1-2	1	0	1	1	5	0	0	0	1	10
F3	at Miami *				Di	d No	t Play	/ - Si	ck					
F8	at Georgia Tech *	1-3	0-0	1-2	1	2	3	1	3	0	1	1	0	12
F10	Virginia *	* 2-2	0-0	0-1	3	3	6	2	4	0	0	3	0	12
F14	Duke *													
F17	at Clemson *													
F22	North Carolina *													
F24	Florida State *													
F28	at Wake Forest *													
M3	Miami *													





ALEX KISS-RUSK

-GAME STATISTICS

Forward • 6'4" • Freshman Montreal, Quebec • Phillips Academy (Mass.)

CAREER/SEASON HIGHS

Points Career: 8 (2x) last vs. Penn State (12/12/12) Season: same

Rebounds Career: 5 at Richmond (12/5/12) Season: same

Assists Career: 1 vs. Clemson (1/31/13) Season: same

Blocks Career: 3 vs. Penn State (12/12/12) Season: same

Steals Career: 1 (4x) last at Miami (2/3/13) Season: same

Field Goals Career: 4 vs. Wisconsin (11/28/12) Season: same

Field Goal Att. Career: 14 vs. Penn State (12/12/12) Season: same

3-Point Field Goals Career: 2 vs. Penn State (12/12/12) Season: same

3-Point Field Goal Att. Career: 4 vs. Penn State (12/12/12) Season: same

Free Throws Career: 1 (2x) last vs. Florida Gulf Coast (12/16/12) Season: same

Free Throw Att. Career: 2 (3x) last at Duke (1/16/13) Season: same

Minutes Played Career: 37 vs. Penn State (12/12/12) Season: same

CAREER STATISTICS

									3pt FG	is					Rebo	ounds									
Year	GP	GS	Min	Avg	FG	FGA	Pct	FG	FGA	Pct	FT	FTA	Pct	Off	Def	Tot	Avg	PF	FO	Α	то	Blk	Stl	Pts	Avg
2012-13	19	5	206	10.8	17	52	.327	2	8	.250	2	6	.333	9	25	34	1.8	17	0	1	16	14	4	38	2.0
TOTAL	19	5	206	10.8	17	52	.327	2	8	.250	2	6	.333	9	25	34	1.8	17	0	1	16	14	4	38	2.0

CAREER STATISTICS • ACC ONLY

									3pt FG	ŝs					Rebo	ounds									
Year	GP	GS	Min	Avg	FG	FGA	Pct	FG	FGA	Pct	FT	FTA	Pct	Off	Def	Tot	Avg	PF	FO	Α	то	Blk	Stl	Pts	Avg
2012-13	9	2	68	7.6	7	16	.438	0	2	.000	0	2	.000	5	7	12	1.3	8	0	1	8	4	1	14	1.6
TOTAL	9	2	68	7.6	7	16	.438	0	2	.000	0	2	.000	5	7	12	1.3	8	0	1	8	4	1	14	1.6

N HIGHS	GAME-BY
	Date Oppone

Date	Opponent	GS	FG-FGA	3FG-FGA	FT-FTA	Off	Def	Tot	PF	ΤР	Α	то	в	S	Min
N9	Old Dominion		0-2	0-0	0-0	0	1	1	0	0	0	2	0	1	14
N14	Appalachian State		0-0	0-0	0-0	0	0	0	1	0	0	0	0	0	2
N18	at Michigan State		0-3	0-1	0-0	1	1	2	0	0	0	1	1	1	21
N25	George Washington					Di	d No	t Play	/						
N28	Wisconsin		4-7	0-0	0-0	1	3	4	1	8	0	1	2	0	21
D1	Longwood	*	1-4	0-0	0-0	0	2	2	3	2	0	2	1	0	16
D5	at Richmond		1-3	0-0	1-2	0	5	5	1	3	0	0	1	0	15
D12	Penn State	*	3-14	2-4	0-0	1	2	3	3	8	0	1	3	1	37
D16	Florida Gulf Coast	*	1-3	0-1	1-2	1	3	4	0	3	0	1	1	0	8
D22	Wake Forest *		1-1	0-0	0-0	1	0	1	1	2	0	0	0	0	3
D28	North Carolina A&T		0-0	0-0	0-0	0	0	0	0	0	0	0	0	0	1
D30	Hampton		0-0	0-0	0-0	0	1	1	0	0	0	0	1	0	3
J3	at Virginia *					Di	d No	t Play	/						
J6	at North Carolina *		0-0	0-0	0-0	0	0	0	0	0	0	0	0	0	2
J10	Boston College *		1-2	0-0	0-0	1	0	1	0	2	0	0	0	0	2
J13	Maryland *		0-1	0-0	0-0	0	0	0	0	0	0	0	0	0	4
J16	at Duke *		0-0	0-0	0-2	0	0	0	1	0	0	0	1	0	9
J24	at NC State *		0-2	0-0	0-0	0	0	0	0	0	0	1	0	0	6
J27	at Florida State *		2-3	0-1	0-0	1	3	4	1	4	0	2	1	0	13
J31	Clemson *	*	0-3	0-1	0-0	2	1	3	2	0	1	2	1	0	12
F3	at Miami *	*	3-4	0-0	0-0	0	3	3	3	6	0	3	1	1	17
F8	at Georgia Tech *					Di	d No	t Play	/						
F10	Virginia *					Di	d No	t Play	/						
F14	Duke *														
F17	at Clemson *														
F22	North Carolina *														
F24	Florida State *														
F28	at Wake Forest *														
M3	Miami *														

www.hokiesports.com





PORSCHIA HADLEY

Forward/Center = 6'3" = r-Junior Montezuma, Ga. = Macon County High School

CAREER/SEASON HIGHS

Points Career: 18 at Florida State (2/5/12) Season: 10 vs. Appalachian State (11/14/12)

Rebounds Career: 10 vs. N.C. Central (12/6/09) Season: 7 vs. Old Dominion (11/9/12)

Assists Career: 3 (2x) last vs. Georgia Tech (2/23/12) Season: 2 (2x) last at Georgia Tech (2/8/13)

Blocks Career: 4 vs. North Carolina (1/14/10) Season: 2 (3x) last vs. Virginia (2/10/13)

Steals Career: 3 vs. Clemson (1/2/12) Season: 1 (10x) last vs. Virginia (2/10/13)

Field Goals Career: 9 at Florida State (2/5/12) Season: 5 vs. Appalachian State (11/14/12)

Field Goal Att. Career: 15 at Florida State (2/5/12) Season: 11 vs. Appalachian State (11/14/12)

3-Point Field Goals Career: 1 vs. Virginia (2/10/13) Season: same

3-Point Field Goal Att. Career: 1 (4x) Last vs. Penn State (12/12/12) Season: 1 (3x) last vs. Virginia (2/10/13)

Free Throws Career: 5 vs. VCU (11/21/10) Season: 2 (2x) last at Virginia (1/3/13)

Free Throw Att. Career: 7 vs. VCU (11/21/10) Season: 5 at Georgia Tech (2/8/13)

Minutes Played Career: 43 vs. Clemson (2/3/12) Season: 30 (2x) last at Georgia Tech (2/8/13)

CAREER STATISTICS

									3pt FG	ŝs					Rebo	ounds									
Year	GP	GS	Min	Avg	FG	FGA	Pct	FG	FGA	Pct	FT	FTA	Pct	Off	Def	Tot	Avg	PF	FO	Α	то	Blk	Stl	Pts	Avg
2009-10	28	0	350	12.5	52	105	.495	0	0	.000	19	31	.613	28	53	81	2.9	35	0	4	25	15	3	123	4.4
2010-11*	8	6	133	16.6	10	35	.286	0	0	.000	12	17	.706	14	25	39	4.9	15	0	1	12	8	1	32	4.0
2011-12	30	26	763	25.4	71	189	.376	0	1	.000	27	40	.675	48	69	117	3.9	81	3	10	31	15	21	169	5.6
2012-13	23	11	351	15.3	32	88	.364	1	3	.333	6	14	.429	27	44	71	3.1	44	0	6	19	13	10	71	3.1
TOTAL	89	43	1597	17.9	165	417	.396	1	4	.250	64	102	.627	117	191	308	3.5	175	3	21	87	51	35	395	4.4

* redshirt

CAREER STATISTICS • ACC ONLY

									3pt FC	SS					Rebo	ounds									
Year	GP	GS	Min	Avg	FG	FGA	Pct	FG	FGA	Pct	FT	FTA	Pct	Off	Def	Tot	Avg	PF	FO	Α	то	Blk	Stl	Pts	Avg
2009-10	12	0	151	12.6	18	38	.474	0	0	.000	6	8	.750	8	14	22	1.8	12	0	3	6	9	0	42	3.5
2011-12	16	16	481	30.1	47	118	.398	0	1	.000	16	23	.696	30	31	61	3.8	47	2	7	22	8	13	110	6.9
2012-13	12	2	167	13.9	12	38	.316	1	1	1.000	5	11	.455	12	22	34	2.8	19	0	5	10	8	7	30	2.5
TOTAL	40	18	799	20.0	77	194	.397	1	2	.500	27	42	.643	50	67	117	2.9	78	2	15	38	25	20	182	4.6

HS GAME-BY-GAME STATISTICS

Date Opponent GS FG-FGA 3FG-FGA FT-TA Off Def To PF TP A TO B S Min N9 Old Dominion * 4-9 0-1 0-0 3 4 7 2 8 0 0 0 0 0 1 30 N14 Appalachian State * 5-11 0-0 0-0 1 4 4 10 0 1 30 0 1 0 0 18 at Michigan State * 0-5 0-0 0 3 3 3 0 2 2 2 0 19 N28 Wisconsin * 2-4 0-0 0 0 3 3 3 4 0 0 0 12 2 0 1 1 1 2 0 0 1 1 1 1 1 1 1 1 1 1<	- OA		F ALL	51105												
N14 Appalachian State * 5-1 0-0 0-0 4 1 4 4 10 0 1 30 N14 Appalachian State * 5-11 0-0 0-0 4 1 4 4 10 0 1 30 N18 at Michigan State * 0-5 0-0 0-0 1 4 5 3 0 0 1 0 0 18 N25 George Washington * 1-2 0-0 1-2 3 0 3 3 3 0 2 2 2 0 19 N28 Wisconsin * 2-4 0-0 0-0 0 3 3 3 4 0 1 0 0 1 1 0 1 12 0 0 0 0 0 0 1 1 1 2 2 0 0 1 1 1 1 2 2 0 1 1 1 1 1 1					3FG-FGA			Def						В	S	Min
N11 Applaidmin State * 0-5 0-0 0-1 1 0 1 0 1 0 1 0 1 0 1 0 1 0 1 0 0 1 0 0 1 0 0 1 0 0 1 0 0 1 0 0 1 0 0 1 0 0 1 0 0 1 0 0 1 1 0 0 1 1 0 0 1 1 0 0 1 1 0 0 1 1 0 0 1 1 0 0 1 1 0 0 1 1 0 0 1 1 1 0 1 1 1 1 1 1 1 1 1 1 1 1 1 1 1 1 1 1 1 1 1 1 1 1 1 1 1 1 1 1 1 1 </td <td>N9</td> <td></td> <td></td> <td>4-9</td> <td>0-1</td> <td>0-0</td> <td></td> <td>4</td> <td>7</td> <td>2</td> <td>8</td> <td>0</td> <td>0</td> <td>0</td> <td>0</td> <td>20</td>	N9			4-9	0-1	0-0		4	7	2	8	0	0	0	0	20
N25George Washington*1-20-01-230330222019N28Wisconsin*2-40-00-003334010015D1Longwood*4-60-00-10333401001122D5at Richmond*0-20-00-011400200122D12Penn State*1-50-10-01230201122D16Florida Gulf Coast0-00-00-0000000000000000000000000000000000000000000000000000000000000000000000000000000000000000000000000000000 <td>N14</td> <td>Appalachian State</td> <td></td> <td>-</td> <td>0-0</td> <td>0-0</td> <td></td> <td>1</td> <td></td> <td></td> <td></td> <td>0</td> <td>1</td> <td></td> <td>1</td> <td>30</td>	N14	Appalachian State		-	0-0	0-0		1				0	1		1	30
N28 Wisconsin * 2-4 0-0 0-0 0 3 3 3 4 0 1 0 0 15 D1 Longwood * 4-6 0-0 0-1 0 3 3 3 4 0 1 2 0 0 1 22 D5 at Richmond * 0-2 0-0 0 1 1 4 0 0 2 0 0 1 2 D1 Penn State * 1-5 0-1 0-0 1 2 3 0 2 0 1 1 1 2 5 0 1 1 1 1 1 1 1 1 1 1 0 0 0 0 0 0 0 0 0 0 0 0 0 0 0 0 0 0 0 0 0 0 0 0 0 0 0 0 0 0 0 0 0 0	N18	at Michigan State		0-5	0-0	0-0								-	0	18
$\begin{array}{c ccccccccccccccccccccccccccccccccccc$	N25	George Washington			0-0	1-2					0	2	2	2	0	19
D5 at Richmond * 0-2 0-0 0-0 0 1 1 4 0 0 2 0 0 12 D12 Penn State * 1-5 0-1 0-0 1 2 3 0 2 0 0 1 1 4 0 0 2 0 0 1 1 1 2 5 0 0 0 0 0 0 0 0 0 0 0 0 0 0 0 0 0 0 0 0 0 0 0 0 0 0 0 0 0 0 0 0 0 0 0 0 0 0 0 0 0 0 0 0 0 0 0 0 0 0 0 0 0 0 0 0 0 0 0 0 0 0 0 0 0 0 0 0 0 0 0 0 0 0	N28	Wisconsin			0-0	0-0								-	-	
DS at Richmond D-2 D-0 D-0 1 1 4 0 D 1 1 4 0 0 1 1 4 0 0 1 1 4 0 0 1 1 4 0 0 1 1 1 1 1 1 1 1 1 1 1 1 1 1 1 1 1 1 1 1 1 1 1 1 1 1 1 1 1 1 1 1 1 1 1 1 1 1 1 1 1 1 1 1 1 1 1 1 1 1 1 1 1 1 1 1 1 1 1 1 1 1 1 1 1 1 1 1 1 1 1 1 1 1 1 1 1 1 1 1 1 1 1 1 1 <th1< th=""> <th1< th=""> 1</th1<></th1<>	-				0-0	0-1						-		-	1	22
D16 Florida Gulf Coast 0-0 0-0 0-0 0 0 0 0 0 0 0 0 0 0 0 0 0 0 0 0 0 0 0 0 0 0 0 0 0 0 0 0 0 0 0 0 0 0 0 0 0 0 0 0 0 0 0 0 0 0 0 0 0 0 0 0 0 0 0 0 0 0 0 0 0 0 0 0 0 0 0 0 0 0 0 0 0 0 0 0 0 0 0 0 0 0 0 0 0 0 0 0 0 0 0 0 0 0 0 0 0 0 0 0 0 0 0 0 0 0 0 0 0 0 0 0 0		at Richmond		-	0-0	0-0							2	0	0	
D22 Wake Forest * 2-4 0-0 2-2 1 3 4 1 6 0 2 1 1 16 D28 North Carolina A&T 1-2 0-0 0-0 1 2 3 1 2 0 0 1 0 8 D30 Hampton * 2-4 0-0 0-0 3 2 5 2 4 1 1 1 0 15 J3 at Virginia * 0-1 0-0 2-2 2 1 3 2 2 0 0 0 0 9 J6 at North Carolina * 0-1 0-0 0 0 0 0 0 0 0 0 0 0 0 0 0 0 0 0 0 0 0 0 0 0 0 0 0 0 0 0 0 0 0 0 0 0 0 0 0 0 0 0 0 0 0 0 0<	-	Penn State	*	-	-	0-0									1	25
D28North Carolina A&T1-20-00-01231200108D30Hampton*2-40-00-032524111015J3at Virginia *0-10-02-2213220009J6at North Carolina *0-10-00-0000012015J10Boston College *0-00-00-0011000003J13Maryland *2-50-00-110114011110J16at Duke *0-10-00-00112200003J24at NC State *3-60-00-011226002023J27at Florida State *1-30-00-0011200015J31Clemson *0-10-00-011200015J33at Miami *1-80-00-011200015J33at Georgia Tech **2-40-01-524635	D16	Florida Gulf Coast		0-0	0-0	0-0			-					0	0	
D30 Hampton * 2-4 0-0 0-0 3 2 5 2 4 1 1 1 0 15 J3 at Virginia * 0-1 0-0 2-2 2 1 3 2 2 0 0 0 9 9 J6 at North Carolina * 0-1 0-0 0-0 0 0 0 1 2 0 1 5 J10 Boston College * 0-0 0-0 0-1 1 1 4 0 1 1 1 1 1 1 1 1 1 1 1 1 1 1 1 1 1 1 1 1 1 1 1 1 1 1 1 1 1 1 1 1 1 1 1 1 1 1 1 1 1 1 1 1 1 1 1 1 1 1 1 1 1 1 1 1 1 1	-				0-0	2-2	1			1				1		
J3 at Virginia * 0-1 0-0 2-2 2 1 3 2 2 0 0 0 9 J6 at North Carolina * 0-1 0-0 0-0 0 0 0 0 1 2 0 1 5 J10 Boston College * 0-0 0-0 0-0 0 1 1 0 0 0 0 0 0 0 0 0 0 0 0 0 0 0 0 0 0 0 0 0 0 0 0 0 0 0 0 0 0 0 0 0 0 0 0 0 0 0 0 0 0 0 0 0 0 0 0 0 0 0 0 0 0 0 0 0 0 0 0 0 0 0 0 0 0 0 0 0 1 1 1 1 1 1 1 1		North Carolina A&T			0-0	0-0						0	0	1	0	
J10 Boston College * 0-0 0-0 0-0 0 1 1 0 0 0 0 0 3 J13 Maryland * 2-5 0-0 0-1 1 0 1 1 4 0 1 1 1 1 1 1 1 1 1 1 1 1 1 1 1 1 1 1 1 1 1 1 1 1 1 1 1 1 1 1 1 1 1 1 1 1 1 1 1 1 1 1 1 1 1 1 1 1 1 1 1 1 1 1 1 1 1 1 1 1 1 1 1 1 1 1 1 1 1 1 1 1 1 1 1 1 1 1 1 1 1 1 1 1 1 1 1 1 1 1 1	D30		*	2-4	0-0	0-0		2	-			1	1	1	0	
J10 Boston College * 0-0 0-0 0-0 0 1 1 0 0 0 0 0 3 J13 Maryland * 2-5 0-0 0-1 1 0 1 1 4 0 1 1 1 1 1 1 1 1 1 1 1 1 1 1 1 1 1 1 1 1 1 1 1 1 1 1 1 1 1 1 1 1 1 1 1 1 1 1 1 1 1 1 1 1 1 1 1 1 1 1 1 1 1 1 1 1 1 1 1 1 1 1 1 1 1 1 1 1 1 1 1 1 1 1 1 1 1 1 1 1 1 1 1 1 1 1 1 1 1 1 1				0-1	0-0	2-2						0		-		9
J13 Maryland * 2-5 0-0 0-1 1 0 1 1 4 0 1 1 1 1 1 1 1 1 1 1 1 1 1 1 1 1 1 1 1 1 1 1 1 1 1 1 1 1 1 1 1 1 1 1 1 1 1 1 1 1 1 1 1 1 1 1 1 1 1 1 1 1 1 1 1 1 1 1 1 1 1 1 1 1 1 1 1 1 1 1 1 1 1 1 1 1 1 1 1 1 1 1 1 1 1 1 1 1 1 1 1 1 1 1 1 1 1 1 1 1 1 1 1 1 1 1 1	<u>J6</u>	at North Carolina *		0-1	0-0	0-0			0							5
J16 at Duke * 0-1 0-0 0-1 0 2 2 1 0 0 2 0 0 19 J24 at NC State * 3-6 0-0 0-0 1 1 2 2 6 0 0 2 0 2 3 3 J27 at Florida State * 1-3 0-0 0-0 2 3 5 2 2 1 1 1 1 13 J31 Clemson * 0-1 0-0 0-0 0 1 1 2 0 0 0 1 5 F3 at Miami * 1-8 0-0 0-0 1 4 5 1 2 1 1 0 0 13 F8 at Georgia Tech * * 2-4 0-0 1-5 2 4 6 3 5 2 0 1 1 30 F10 Virginia * * 1-4 1-1 0-0 2 2 4 4 3 0	J10			0-0	0-0	0-0	0		1	0			0	0	0	
J24at NC State *3-60-00-011226002023J27at Florida State *1-30-00-023522111113J31Clemson *0-10-00-00112000015F3at Miami *1-80-00-014512110013F8at Georgia Tech **2-40-01-524635201130F10Virginia **1-41-10-022443012121F14Duke *212121212121F17at Clemson *1301212121212121212121212121212121212121212121212121212121212121212121212121212121 <td< td=""><td>J13</td><td></td><td></td><td>2-5</td><td>0-0</td><td>0-1</td><td></td><td>-</td><td></td><td>1</td><td></td><td></td><td></td><td></td><td>1</td><td>10</td></td<>	J13			2-5	0-0	0-1		-		1					1	10
J27 at Florida State * 1-3 0-0 0-0 2 3 5 2 2 1 1 1 1 1 1 1 1 1 1 1 1 1 1 1 1 1 1 1 1 1 1 1 1 1 1 1 1 1 1 1 1 1 1 1 1 1 1 1 1 1 1 1 1 1 1 1 1 1 1 1 1 1 1 1 1 1 1 1 1 1 1 1 1 1 1 1 1 1 1 1 1 1 1 1 1 1 1 1 1 1 1 1 1 1 1 1 1 1 1 1 1 1 1 1 1 1 1 1 1 1 1 1 1 1 1 1 1	J16			-	0-0	0-1								-	0	
J31 Clemson * 0-1 0-0 0-0 0 1 1 2 0 0 0 1 5 F3 at Miami * 1-8 0-0 0-0 1 4 5 1 2 1 1 0 0 13 F8 at Georgia Tech * * 2-4 0-0 1-5 2 4 6 3 5 2 0 1 1 30 F10 Virginia * * 1-4 1-1 0-0 2 2 4 4 3 0 1 2 1 1 0 0 13 F14 Duke *		at NC State *		3-6	0-0	0-0						0	0		0	
F3 at Miami * 1-8 0-0 0-0 1 4 5 1 2 1 1 0 0 13 F8 at Georgia Tech * * 2-4 0-0 1-5 2 4 6 3 5 2 0 1 1 30 F10 Virginia * * 1-4 1-1 0-0 2 2 4 4 3 0 1 2 1 1 30 F10 Virginia * * 1-4 1-1 0-0 2 2 4 4 3 0 1 2 1 21 1 1 30 1 2 1 21 21 21 21 21 21 21 21 21 21 21 21 21 21 21 21 21 21 21 21 21 21 21 21 21 21 21 21 21 21 21 21 21 21 21 21 21 21 21 <td>J27</td> <td></td> <td></td> <td>1-3</td> <td>0-0</td> <td>0-0</td> <td></td> <td>-</td> <td>-</td> <td></td> <td></td> <td></td> <td></td> <td></td> <td></td> <td></td>	J27			1-3	0-0	0-0		-	-							
F8 at Georgia Tech* * 2-4 0-0 1-5 2 4 6 3 5 2 0 1 1 30 F10 Virginia* * 1-4 1-1 0-0 2 2 4 4 3 0 1 2 1 21 F14 Duke*		Clemson *		0-1	0-0	0-0	0			2		0	0	0	1	
F10 Virginia* * 1-4 1-1 0-0 2 2 4 3 0 1 2 1 21 F14 Duke*				-	0-0	0-0			-				1	0	0	
F10 Vinginia 1-4 1-1 0-0 2 2 4 4 5 0 1 2 1 21 F14 Duke * F17 at Clemson * F22 North Carolina * F24 Florida State * F28 at Wake Forest *	F8	at Georgia Tech *		2-4	0-0	1-5							0	1	1	30
F17 at Clemson * F22 North Carolina * F24 Florida State * F28 at Wake Forest *	F10		*	1-4	1-1	0-0	2	2	4	4	3	0	1	2	1	21
F22 North Carolina * F24 Florida State * F28 at Wake Forest *	-															
F24 Florida State * F28 at Wake Forest *																
F28 at Wake Forest *	F22															
	F24	Florida State *														
M3 Miami *	F28															
	M3	Miami *														





LARRYQUA HALL

Guard • 5'10" • Sophomore Marietta, Ga. • Rockledge High School

CAREER/SEASON HIGHS

Points Career: 10 at Wake Forest (2/26/12) Season: 9 vs. Florida Gulf Coast (12/16/12)

Rebounds Career: 11 vs. UMBC (12/29/11) Season: 3 (2x) last vs. Florida Gulf Coast (12/16/12)

Assists Career: 3 (2x) last vs. Cincinnati (12/28/11) Season: 1 at Michigan State (11/18/12)

Blocks Career: 1 (6x) last vs. Longwood (12/1/12) Season: 1 vs. Longwood (12/1/12)

Steals Career: 5 vs. NC Central (12/11/11) Season: 3 vs. Florida Gulf Coast (12/16/12)

Field Goals Career: 4 vs. Florida Gulf Coast (12/16/12) Season: same

Field Goal Att. Career: 7 (2x) last vs. North Carolina (1/19/12) Season: 6 vs. Florida Gulf Coast (12/16/12)

3-Point Field Goals Career: 1 (5x) last vs. Florida State (1/8/12) Season:

3-Point Field Goal Att. Career: 3 vs. NC Central (12/11/11) Season:

Free Throws Career: 4 at Wake Forest (2/26/12) Season: 2 vs. Longwood (12/1/12)

Free Throw Att. Career: 5 at Wake Forest (2/26/12) Season: 2 (3x) last vs. Hampton (12/30/12)

Minutes Played Career: 30 at Iowa (11/30/11) Season: 24 vs. Florida Gulf Coast (12/16/12)

CAREER STATISTICS

									3pt FG	ŝs					Rebo	ounds	;								
Year	GP	GS	Min	Avg	FG	FGA	Pct	FG	FGA	Pct	FT	FTA	Pct	Off	Def	Tot	Avg	PF	FO	Α	то	Blk	Stl	Pts	Avg
2011-12	26	2	390	15.0	26	80	.325	5	21	.238	14	28	.500	44	33	77	3.0	45	1	11	30	5	32	71	2.7
2012-13	10	0	61	6.1	9	12	.750	0	0	.000	4	7	.571	4	4	8	0.8	5	0	1	3	1	7	22	2.2
TOTAL	36	2	451	12.5	35	92	.380	5	21	.238	18	35	.514	48	37	85	2.4	50	1	12	33	6	39	93	2.6

									3pt FG	ŝs					Rebo	ounds									
Year	GP	GS	Min	Avg	FG	FGA	Pct	FG	FGA	Pct	FT	FTA	Pct	Off	Def	Tot	Avg	PF	FO	Α	то	Blk	Stl	Pts	Avg
2011-12	16	0	213	13.3	12	42	.286	2	12	.167	10	18	.556	20	14	34	2.1	30	1	3	18	3	17	36	2.3
2012-13	2	0	1	0.5	0	0	.000	0	0	.000	0	0	.000	0	0	0	0.0	0	0	0	0	0	0	0	0.0
TOTAL	18	0	214	11.9	12	42	.286	2	12	.167	10	18	.556	20	14	34	1.9	30	1	3	18	3	17	36	2.0

ì	GAME-BY-0	SAME STATISTICS
	Date Opponen	t GS FG-FGA

Date	Opponent	GS FG-FGA	3FG-FGA	FT-FTA	Off	Def	Tot	PF	ΤР	Α	то	в	s	Min
N9	Old Dominion			Did	Not	Play								
N14	Appalachian State			Did	Not	Play								
N18	at Michigan State	0-0	0-0	0-0	0	0	0	0	0	1	0	0	1	2
N25	George Washington	1-1	0-0	0-1	0	0	0	0	2	0	0	0	0	1
N28	Wisconsin			Did	Not	Play								
D1	Longwood	3-4	0-0	2-2	1	2	3	1	8	0	1	1	1	16
D5	at Richmond	1-1	0-0	0-0	1	1	2	1	2	0	0	0	1	14
D12	Penn State	0-0	0-0	0-0	0	0	0	0	0	0	0	0	0	1
D16	Florida Gulf Coast	4-6	0-0	1-2	2	1	3	2	9	0	1	0	3	24
D22	Wake Forest *	0-0	0-0	0-0	0	0	0	0	0	0	0	0	0	1
D28	North Carolina A&T	0-0	0-0	0-0	0	0	0	1	0	0	1	0	1	2
D30	Hampton	0-0	0-0	1-2	0	0	0	0	1	0	0	0	0	0+
13	at Virginia *			Did	Not	Play								
J6	at North Carolina *			Did	Not	Play								
J10	Boston College *			Did	Not	Play								
J13	Maryland *			Did	Not	Play								
J16	at Duke *	0-0	0-0	0-0	0	0	0	0	0	0	0	0	0	0+
J24	at NC State *			Did	Not	Play								
J27	at Florida State *			Did	Not	Play								
J31	Clemson *			Did	Not	Play								
F3	at Miami *			Did	Not	Play								
F8	at Georgia Tech *			Did	Not	Play								
F10	Virginia *			Did	Not	Play								
F14	Duke *													
F17	at Clemson *													
F22	North Carolina *													
F24	Florida State *													
F28	at Wake Forest *													
M3	Miami *													





TAIJAH CAMPBELL

GAME-BY-GAME STATISTICS

Forward • 6'3" • Freshman Ontario, Canada • Pickering High School

CAREER	SFASON	HIGHS
CANELN	JLAJUN	IIIUIIJ

Points Career: 14 vs. Florida Gulf Coast (12/16/12) Season: same

Rebounds Career: 11 vs. George Washington (11/25/12) Season: same

Assists Career: 2 vs. Appalachian State (11/14/12) Season: same

Blocks Career: 4 vs. Florida Gulf Coast (12/16/12) Season: same

Steals Career: 2 vs. Florida Gulf Coast (12/16/12) Season: same

Field Goals Career: 7 vs. Florida Gulf Coast (12/16/12) Season: same

Field Goal Att. Career: 15 vs. Florida Gulf Coast (12/16/12) Season: same

3-Point Field Goals Career: 1 vs. Appalachian State (11/14/12) Season: same

3-Point Field Goal Att. Career: 1 vs. Appalachian State (11/14/12) Season: same

Free Throws Career: 2 vs. Appalachian State (11/14/12) Season: same

Free Throw Att. Career: 3 vs. Appalachian State (11/14/12) Season: same

Minutes Played Career: 36 vs. George Washington (11/25/12) Season: same

CAREER STATISTICS

									3pt F	Gs					Rebo	ounds									
Year	GP	GS	Min	Avg	FG	FGA	Pct	FG	FGA	Pct	FT	FTA	Pct	Off	Def	Tot	Avg	PF	FO	Α	то	Blk	Stl	Pts	Avg
2012-13	16	15	391	24.4	38	89	.427	1	1	1.000	3	8	.375	32	45	77	4.8	42	2	6	18	23	7	80	5.0
TOTAL	16	15	391	24.4	38	89	.427	1	1	1.000	3	8	.375	32	45	77	4.8	42	2	6	18	23	7	80	5.0


Miami *

M3

									3pt FG	ŝs					Rebo	ounds									
Year	GP	GS	Min	Avg	FG	FGA	Pct	FG	FGA	Pct	FT	FTA	Pct	Off	Def	Tot	Avg	PF	FO	Α	то	Blk	Stl	Pts	Avg
2012-13	7	6	147	21.0	11	30	.367	0	0	.000	0	1	.000	6	12	18	2.6	23	2	2	5	11	1	22	3.1
TOTAL	7	6	147	21.0	11	30	.367	0	0	.000	0	1	.000	6	12	18	2.6	23	2	2	5	11	1	22	3.1

Date	Opponent	GS	FG-FGA	3FG-FGA	FT-FTA	Off	Def	Tot	PF	ΤР	Α	то	в	s	Min
N9	Old Dominion	*	2-3	0-0	1-2	2	5	7	4	5	0	1	2	1	28
N14	Appalachian State	*	4-9	1-1	2-3	5	3	8	3	11	2	3	2	0	35
N18	at Michigan State	*	2-4	0-0	0-0	2	4	6	3	4	0	2	1	1	30
N25	George Washington	*	4-9	0-0	0-1	6	5	11	3	8	1	2	1	0	36
N28	Wisconsin	*	2-2	0-0	0-0	1	4	5	0	4	0	0	0	1	13
D1	Longwood				Did	Not F	Play -	Injur	Ņ						
D5	at Richmond	*	0-1	0-0	0-0	1	1	2	0	0	0	0	0	1	11
D12	Penn State				Did I	Not P	lay -	Injur	y						
D16	Florida Gulf Coast	*	7-15	0-0	0-1	4	3	7	1	14	0	0	4	2	31
D22	Wake Forest *	*	1-2	0-0	0-0	1	2	3	5	2	1	0	2	0	16
D28	North Carolina A&T	*	4-7	0-0	0-0	3	5	8	2	8	1	4	0	0	30
D30	Hampton	*	2-9	0-0	0-0	2	3	5	3	4	0	1	2	0	30
J3	at Virginia *	*	3-9	0-0	0-0	1	2	3	3	6	0	1	0	0	30
J6	at North Carolina *	*	2-4	0-0	0-0	1	3	4	5	4	1	1	3	0	28
J10	Boston College *	*	2-4	0-0	0-1	0	2	2	4	4	0	2	3	0	31
J13	Maryland *	*	2-6	0-0	0-0	2	2	4	2	4	0	1	1	0	25
J16	at Duke *	*	0-2	0-0	0-0	1	0	1	4	0	0	0	1	0	10

J10	Boston College *	*	2-4	0-0	0-1	0	2	2	4	4	0	2	3	0	31
J13	Maryland *	*	2-6	0-0	0-0	2	2	4	2	4	0	1	1	0	25
J16	at Duke *	*	0-2	0-0	0-0	1	0	1	4	0	0	0	1	0	10
J24	at NC State *				Did	Not P	lay -	Injur	у						
J27	at Florida State *				Did	Not P	lay -	Injur	у						
J31	Clemson *		1-3	0-0	0-0	0	1	1	0	2	0	0	1	1	7
F3	at Miami *				Did	Not P	lay -	Injur	у						
F8	at Georgia Tech *				Did	Not P	lay -	Injur	у						
F10	Virginia *				Did	Not P	lay -	Injur	у						
F14	Duke *														
F17	at Clemson *														
F22	North Carolina *														
F24	Florida State *														
F28	at Wake Forest *														





MONET TELLIER

GAME-BY-GAME STATISTICS

Guard • 5'11" • Junior Charlotte, N.C. • East Mecklenburg High School

CAREER/SEASON HIGHS

Points Career: 31 (2x) last at Maryland (1/26/12) Season: 24 at Georgia Tech (2/8/13)

Rebounds Career: 10 (3x) last at Wake Forest (1/13/11) Season: 9 (3x) last vs. Florida Gulf Coast (12/16/12)

Assists Career: 9 vs. Wisconsin (11/28/12) Season: same

Blocks Career: 2 (3x) last vs. Wake Forest (3/1/12) Season: 1 (5x) last vs. Clemson (1/31/13)

Steals Career: 4 (2x) last at St. Mary's (11/25/11) Season: 3 (5x) last at Miami (2/3/13)

Field Goals Career: 13 vs. William & Mary (11/21/11) Season: 9 (2x) last at Georgia Tech (2/8/13)

Field Goal Att. Career: 24 (2x) last vs. NC State (1/29/12) Season: 17 (2x) last at Florida State (1/27/13)

3-Point Field Goals Career: 5 at Maryland (1/26/12) Season: 3 (3x) last at Georgia Tech (2/8/13)

3-Point Field Goal Att. Career: 13 vs. Clemson (2/3/12) Season: 5 vs. Appalachian State (11/14/12)

Free Throws Career: 10 at Maryland (1/26/12) Season: 9 vs. Wisconsin (11/28/12)

Free Throw Att. Career: 14 vs. UMBC (12/29/11) Season: 9 (2x) last vs. Penn State (12/12/12)

Minutes Played Career: 40 (3x) last at Richmond (12/5/12) Season: 40 at Richmond (12/5/12)

CAREER STATISTICS

Date	Opponent		FG-FGA	3FG-FGA	FT-FTA	Off	Def	Tot	PF	ΤР	Α	то	в	s	Min
N9	Old Dominion	*	0-9	0-4	1-2	0	9	9	1	1	2	3	0	1	26
N14	Appalachian State	*	4-9	3-5	1-2	1	3	4	3	12	6	3	0	2	33
N18	at Michigan State	*	1-9	0-1	1-1	1	1	2	1	3	2	4	1	0	13
N25	George Washington	*	8-13	0-1	3-3	1	8	9	2	19	0	7	0	1	36
N28	Wisconsin	*	4-11	0-3	9-9	1	5	6	2	17	9	4	0	3	32
D1	Longwood	*	5-8	1-2	2-2	3	4	7	3	13	8	3	0	0	23
D5	at Richmond	*	7-15	0-1	6-8	0	5	5	2	20	2	7	1	0	40
D12	Penn State	*	5-14	0-1	8-9	2	3	5	1	18	2	2	0	1	38
D16	Florida Gulf Coast	*	0-8	0-1	2-4	5	4	9	5	2	1	1	1	0	30
D22	Wake Forest *	*	9-15	3-4	2-4	3	5	8	0	23	2	4	0	2	36
D28	North Carolina A&T	*	5-11	2-4	0-0	2	5	7	2	12	5	0	1	0	34
D30	Hampton		4-8	0-2	6-7	2	4	6	2	14	2	4	0	1	28
J3	at Virginia *	*	6-13	2-4	6-7	1	3	4	2	20	6	3	0	0	36
J6	at North Carolina *	*	5-8	2-4	0-1	1	1	2	4	12	1	8	0	0	37
J10	Boston College *	*	3-13	1-4	3-5	3	3	6	2	10	1	4	0	2	39
J13	Maryland *	*	4-17	0-3	3-6	3	1	4	3	11	1	2	0	2	27
J16	at Duke *	*	4-12	1-3	1-3	3	3	6	2	10	3	7	0	3	30
J24	at NC State *		3-14	0-3	7-8	1	7	8	1	13	2	5	0	3	31
J27	at Florida State *	*	8-17	0-2	2-3	1	1	2	3	18	1	6	0	3	36
J31	Clemson *	*	4-10	0-2	6-6	2	2	4	2	14	3	2	1	0	34
F3	at Miami *	*	0-2	0-0	2-4	2	6	8	4	2	2	4	0	3	30
F8	at Georgia Tech *	*	9-14	3-4	3-5	2	3	5	2	24	4	4	0	2	33
F10	Virginia *	*	3-16	1-4	3-6	0	6	6	2	10	3	3	0	1	38
F14	Duke *														
F17	at Clemson *														
F22	North Carolina *														
F24	Florida State *														
147															
F28	at Wake Forest *														

									3pt FC	ŝs					Rebo	ounds									
Year	GP	GS	Min	Avg	FG	FGA	Pct	FG	FGA	Pct	FT	FTA	Pct	Off	Def	Tot	Avg	PF	FO	Α	то	Blk	Stl	Pts	Avg
2010-11	30	16	759	25.3	88	231	.381	13	41	.317	51	84	.607	40	84	124	4.1	40	0	52	102	7	41	240	8.0
2011-12	30	28	1024	34.1	141	427	.330	43	149	.289	87	126	.690	42	93	135	4.5	74	2	73	117	12	46	412	13.7
2012-13	23	21	740	32.2	101	266	.380	19	62	.306	77	105	.733	40	92	132	5.7	51	1	68	90	5	30	298	13.0
TOTAL	83	65	2523	30.4	330	924	.357	75	252	.298	215	315	.683	122	269	391	4.7	165	3	193	309	24	117	950	11.4

									3pt FC	ŝs					Rebo	ounds	;							
Year	GP	GS	Min	Avg	FG	FGA	Pct	FG	FGA	Pct	FT	FTA	Pct	Off	Def	Tot	Avg	PF	FO	Α	то	Blk	Stl	Pts Avg
2010-11	14	7	354	25.3	30	104	.288	4	19	.211	27	50	.540	23	35	58	4.1	18	0	18	46	0	17	91 6.5
2011-12	16	15	557	34.8	69	236	.292	24	106	.226	42	58	.724	23	45	68	4.3	35	1	36	58	5	23	204 12.8
2012-13	12	11	407	33.9	58	151	.384	13	37	.351	38	58	.655	22	41	63	5.3	27	0	29	52	1	21	167 13.9
TOTAL	42	33	1318	31.4	157	491	.320	41	162	.253	107	166	.645	68	121	189	4.5	80	1	83	156	6	61	462 11.0





ALEXIS LLOYD Guard • 5'9" • Freshman

Chicago, Ill. • Whitney Young High School

CAREER/SEASON HIGHS

Points Career: 8 (2x) last at Florida State (1/27/13) Season: same

Rebounds Career: 4 (2x) last vs. George Washington (11/25/12) Season: same

Assists Career: 2 vs. Wisconsin (11/28/12) Season: same

Blocks Career: 1 (3x) last vs. Virginia (2/10/13) Season: same

Steals Career: 3 at Florida State (1/27/13) Season: same

Field Goals Career: 3 (2x) last at Florida State (1/27/13) Season: same

Field Goal Att. Career: 9 vs. Old Dominion (11/9/12) Season: same

3-Point Field Goals Career: 2 (3x) last at Florida State (1/27/13) Season: samé

3-Point Field Goal Att. Career: 5 vs. Old Dominion (11/9/12) Season: same

Free Throws Career: 2 vs. Old Dominion (11/9/12) Season: same

Free Throw Att. Career: 2 (2x) last at Duke (1/16/13) Season: same

Minutes Played Career: 21 vs. Wisconsin (11/28/12) Season: same

CAREER STATISTICS

									3pt FG	is					Rebo	ounds									
Year	GP	GS	Min	Avg	FG	FGA	Pct	FG	FGA	Pct	FT	FTA	Pct	Off	Def	Tot	Avg	PF	FO	Α	то	Blk	Stl	Pts	Avg
2012-13	21	1	215	10.2	22	81	.272	10	36	.278	2	7	.286	4	22	26	1.2	22	0	12	27	3	10	56	2.7
TOTAL	21	1	215	10.2	22	81	.272	10	36	.278	2	7	.286	4	22	26	1.2	22	0	12	27	3	10	56	2.7

CAREER STATISTICS • ACC ONLY

									3pt FG	ŝs					Rebo	ounds									
Year	GP	GS	Min	Avg	FG	FGA	Pct	FG	FGA	Pct	FT	FTA	Pct	Off	Def	Tot	Avg	PF	FO	Α	то	Blk	Stl	Pts	Avg
2012-13	10	1	94	9.4	9	32	.281	3	12	.250	0	3	.000	0	8	8	0.8	11	0	5	14	3	5	21	2.1
TOTAL	10	1	94	9.4	9	32	.281	3	12	.250	0	3	.000	0	8	8	0.8	11	0	5	14	3	5	21	2.1

GAME-BY-GAME STATISTICS

Date	Opponent	GS FG-FGA	3FG-FGA	FT-FTA	Off	Def	Tot	PF	ΤР	Α	то	в	s	Min
N9	Old Dominion	0-9	0-5	2-2	1	2	3	2	2	0	3	0	1	14
N14	Appalachian State	3-7	2-4	0-0	2	0	2	1	8	1	0	0	0	15
N18	at Michigan State	1-2	1-1	0-0	0	4	4	2	3	1	2	0	0	13
N25	George Washington	1-5	0-2	0-0	0	4	4	1	2	1	0	0	1	15
N28	Wisconsin	1-5	1-4	0-1	0	1	1	1	3	2	1	0	1	21
D1	Longwood	2-7	2-4	0-0	0	2	2	1	6	0	1	0	0	14
D5	at Richmond	2-2	0-0	0-0	0	0	0	3	4	0	2	0	1	6
D12	Penn State	2-6	1-3	0-1	0	1	1	0	5	1	2	0	1	19
D16	Florida Gulf Coast	1-2	0-0	0-0	1	0	1	0	2	1	1	0	0	4
D22	Wake Forest *	0-0	0-0	0-0	0	0	0	0	0	0	0	0	0	1
D28	North Carolina A&T	0-2	0-0	0-0	0	0	0	0	0	0	0	0	0	3
D30	Hampton	0-2	0-1	0-0	0	0	0	0	0	0	1	0	0	3
J3	at Virginia *				Di	d No	t Play	/						
J6	at North Carolina *				Di	d No	t Play	/						
J10	Boston College *	0-1	0-1	0-0	0	0	0	1	0	1	1	0	0	5 5
J13	Maryland *	0-2	0-0	0-0	0	0	0	1	0	0	0	0	0	5
J16	at Duke *	2-6	0-3	0-2	0	2	2	1	4	1	1	0	1	17
J24	at NC State *	* 0-1	0-1	0-0	0	0	0	0	0	0	1	1	0	3
J27	at Florida State *	3-8	2-4	0-0	0	2	2	1	8	0	3	0	3	12
J31	Clemson *	0-3	0-2	0-0	0	1	1	2	0	1	3	0	0	17
F3	at Miami *	1-5	0-0	0-1	0	0	0	1	2	1	1	0	0	9
F8	at Georgia Tech *	1-2	0-0	0-0	0	2	2	2	2	0	2	1	1	9
F10	Virginia *	2-4	1-1	0-0	0	1	1	2	5	1	2	1	0	16
F14	Duke *													
F17	at Clemson *													
F22	North Carolina *													
F24	Florida State *													
F28	at Wake Forest *													
M3	Miami *													





KELSEY CONYERS

Guard • 5'9" • Sophomore Chesterfield, Va.
Cosby High School

CAREER/	SEASON HIGHS

Career Highs Points: 5 vs. Minnesota (11/26/11) Season: 3 vs. George Washington (11/25/12)

Rebounds Career: 4 (2x) last at Duke (2/15/12) Season:

Assists Career:2 vs. Clemson (2/3/12) Season: 1 at Michigan State (11/18/12)

Blocks Career: 1 at Wake Forest (2/26/12) Season:

Steals Career: 4 at UCF (12/18/11) Season: 1 vs. Wake Forest (12/22/12)

Field Goals Career: 2 (2x) last at UCF (12/18/11) Season: 1 vs. George Washington (11/25/12)

Field Goal Att. Career: 4 (3x) last at Miami (1/23/12) Season: 1 (3x) last vs. Wisconsin (11/28/12)

3-Point Field Goals Career: 1 (4x) last vs. George Washington (11/25/12) Season: 1 vs. George Washington (11/25/12)

3-Point Field Goal Att. Career: 2 (4x) last at Miami (1/23/12) Season: 1 (4x) last vs. N.C. A&T (12/28/12)

Free Throws Career: 2 vs. UMBC (12/29/11) Season: 1 vs. Hampton (12/30/12)

Free Throw Att. Career: 4 vs. UMBC (12/29/11) Season: 2 (2x) last vs. Hampton (12/30/12)

Minutes Played Career: 24 (2x) last vs. Duke (1/15/12) Season: 5 (2x) last at Michigan State (11/18/12)

CAREER	STA	TIST	TICS																						
									3pt FG	ŝs					Rebo	ounds									
Year	GP	GS	Min	Avg	FG	FGA	Pct	FG	FGA	Pct	FT	FTA	Pct	Off	Def	Tot	Avg	PF	FO	Α	то	Blk	Stl	Pts	Avg
2011-12	29	2	319	11.0	7	37	.189	3	18	.167	4	15	.267	15	17	32	1.1	28	0	12	21	1	14	21	0.7
2012-13	8	0	21	2.6	1	4	.250	1	2	.500	1	4	.250	0	0	0	0.0	4	0	1	5	0	1	4	0.5
TOTAL	37	2	340	9.2	8	41	.195	4	20	.200	5	19	.263	15	17	32	0.9	32	0	13	26	1	15	25	0.7

									3pt FG	ŝs					Rebo	ounds	;								
Year	GP	GS	Min	Avg	FG	FGA	Pct	FG	FGA	Pct	FT	FTA	Pct	Off	Def	Tot	Avg	PF	FO	Α	то	Blk	Stl	Pts	Avg
2011-12	15	1	166	11.1	2	18	.111	1	9	.111	1	4	.250	7	10	17	1.1	15	0	5	12	1	5	6	0.4
2012-13	1	0	1	1.0	0	0	.000	0	0	.000	0	0	.000	0	0	0	0.0	0	0	0	0	0	1	0	0.0
TOTAL	16	1	167	10.4	2	18	.111	1	9	.111	1	4	.250	7	10	17	1.1	15	0	5	12	1	6	6	0.4


GA	ME-BY-GAME ST	ATISTICS												
Date	Opponent	GS FG-FGA	3FG-FGA	FT-FTA	Off	Def	Tot	PF	ΤР	Α	то	в	s	Min
N9	Old Dominion	0-1	0-0	0-0	0	0	0	1	0	0	1	0	0	5
N14	Appalachian State				Di	d No	t Play	/						
N18	at Michigan State	0-0	0-0	0-0	0	0	0	1	0	1	2	0	0	5
N25	George Washington	1-1	1-1	0-0	0	0	0	0	3	0	1	0	0	1
N28	Wisconsin	0-1	0-1	0-0	0	0	0	0	0	0	0	0	0	3
D1	Longwood	0-0	0-0	0-2	0	0	0	1	0	0	1	0	0	4
D5	at Richmond				Di	d No	t Play	/						
D12	Penn State				Di	d No	t Play	/						
D16	Florida Gulf Coast				Di	d No	t Play	/						
D22	Wake Forest *	0-0	0-0	0-0	0	0	0	0	0	0	0	0	1	1
D28	North Carolina A&T	0-1	0-0	0-0	0	0	0	1	0	0	0	0	0	2
D30	Hampton	0-0	0-0	1-2	0	0	0	0	1	0	0	0	0	0+
J3	at Virginia *				Di	d No	t Play	/						
J6	at North Carolina *				Di	d No	t Play	/						
J10	Boston College *				Di	d No	t Play	/						
J13	Maryland *				Di	d No	t Play	/						
J16	at Duke *				Di	d No	t Play	/						
J24	at NC State *				Di	d No	t Play	/						
J27	at Florida State *				Di	d No	t Play	/						
J31	Clemson *				Di	d No	t Play	/						
F3	at Miami *				Di	d No	t Play	/						
F8	at Georgia Tech *				Di	d No	t Play	/						
F10	Virginia *				Di	d No	t Play	/						
F14	Duke *													
F17	at Clemson *													
F22	North Carolina *													
F24	Florida State *													
F28	at Wake Forest *													
M3	Miami *													

GAME-BY-GAME COMPARISO	DN
------------------------	----

					sco	RING		ΤΟΤΑΙ	_		3-PTR	s				REBOU	JNDS					
Opponent D	ate	Score	W/L	1st	2nd	OT Mar	FG	FGA	Pct	FG	FGA	Pct	FT	FTA	Pct.	Reb.	Mar	Α	то	Blk	Stl	Fouls
VIRGINIA TECH 11/	9/12	35-55	L	13	22	-20	14	56	.250	0	12	.000	7	11	.636	37	-10	7	16	3	7	17
vs. Old Dominion				21	34		19	54	.352	6	18	.333	11	18	.611	47		11	16	4	7	13
VIRGINIA TECH 11/1	14/12	71-68	W	28	43	+3	28	59	.475	9	17	.529	6	8	.750	31	+6	21	14	2	4	21
vs. Appalachian State				31	37		20	44	.455	8	18	.444	20	23	.870	25		15	14	5	7	14
VIRGINIA TECH 11/1	18/12	29-57	L	16	13	-28	11	43	.256	4	10	.400	3	3	1.000	33	-1	7	21	4	4	19
at Michigan State				30	27		22	52	.423	4	14	.286	9	18	.500	34		15	8	0	9	8
VIRGINIA TECH 11/2	25/12	50-31	W	26	15	+19	21	52	.404	1	8	.125	7	11	.636	44	+17	12	19	4	5	17
vs. George Washington				15	16		11	45	.244	3	8	.375	6	22	.273	27		7	17	5	6	12
	28/12	47-38	W	19	28	+9	17	48	.354	2	14	.143	11	15	.733	36	+6	13	19	2	6	13
vs. Wisconsin	,			20	18	-	15	50	.300	2	19	.105	6	8	.750	30	-	8	18	1	5	16
	/1/12	73-58	W	28	45	+15	29	58	.500	4	9	.444	11	17	.647	36	+5	25	19	3	6	19
vs. Longwood	-,			26	32	- 10	20	54	.370	8	22	.364	10	13	.769	31		10	24	1	7	21
	/5/12	51-65	L	29	22	-14	18	44	.409	1	3	.333	14	21	.667	27	+1	8	17	3	6	17
at Richmond	5/12	51 05	-	41	24	11	22	47	.468	9	14	.643	12	14	.857	26		16	18	2	9	16
	12/12	41-60	L	21	20	-19	14	54	.259	3	12	.250	10	12	.833	30	-19	7	16	6	7	13
vs. #11/10 Penn State	12/12	41 00	-	28	32	15	23	60	.383	4	12	.333	10	13	.769	49	15	8	17	3	8	13
	16/12	56-63	L	24	32	-7	24	61	.393	0	5	.000	8	17	.471	37	+6	14	12	6	7	19
vs. Florida Gulf Coast	10/12	50-05	L	35	28	-7	20	46	.435	6	19	.316	17	23	.739	31	10	13	17	1	5	14
-	22/12	73-52	W	35	38	+21	29	55	.527	3	10	.300	12	18	.667	38	+12	22	17	4	8	21
vs. Wake Forest	22/12	75-52	vv	20	32	121	20	54	.370	4	13	.308	8	21	.381	26	112	7	15	3	7	18
	28/12	58-39	W	31	27	+19	26	<u> </u>	.433	4	13	.308	2	21	1.000	48	+22	15	15	3	6	17
vs. North Carolina A&T	20/12	20-29	vv	18	27	+19	20 11	45	.455	2	10	.200	15	23	.652	40 26	τZZ	15	13	2	11	11
	30/12	55-45	W	10	45	+10	16	43	.333	1	10	.100	22	29	.759	38	+0	10	14	7	9	17
/-	30/12	55-45	vv	10	45 28	+10	10	48 58	.333	1 6	13	.100	5	29 13	.385		+0	7	14	6	9 6	
vs. Hampton	2/12	40.52			<u>28</u> 34	4		<u>58</u> 47	.383	-		.462	-		. <u>385</u> .909	38	-5	12		0	<u> </u>	22
	3/13	48-52	L	14		-4	18			2	5		10	11		28	-5		15			18
at Virginia	c /4 2	45 40		24	28	2	19	48	.396	2		.182	12	18	.667	33	2	5	13	0		13
	5/13	45-48	L	22	23	-3	18	43	.419	2	7	.286	7	12	.583	29	-3	10	24	4	8	18
at #15/23 North Carolina		16 50		22	26		16	48	.333	2	13	.154	14	21	.667	32	10	9	20	2	13	16
	.0/13	46-53	L	16	30	-7	14	51	.275	1	11	.091	17	25	.680	40	+10	7	15	3	4	19
vs. Boston College	- /			28	25		18	46	.391	5	15	.333	12	19	.632	30		14	13	0	5	21
,	3/13	45-74	L	22	23	-29	19	68	.279	0	8	.000	7	15	.467	33	-10	9	11	2	10	15
vs. #10/10 Maryland				37	37		27	50	.540	6	8	.750	14	18	.778	43		19	22	5	3	16
	.6/13	26-58	L	12	14	-32	12	45	.267	1	7	.143	1	10	.100	34	-15	6	27	4	7	15
at #4/4 Duke				29	29		23	65	.354	2	9	.222	10	17	.588	49		8	16	5	19	12
•	4/13	39-58	L	18	21	-19	14	53	.264	1	10	.100	10	13	.769	36	-4	9	19	5	10	18
at NC State				30	28		20	55	.364	7	12	.583	11	16	.688	40		12	15	4	11	11
/	7/13	56-70	L	30	26	-14	25	66	.379	4	11	.364	2	3	.667	39	+4	10	23	3	12	22
at #22/21 Florida State				34	36		25	55	.455	1	7	.143	19	27	.704	35		11	17	3	10	10
VIRGINIA TECH 1/3	1/13	37-47	L	15	22	-10	14	56	.250	1	16	.063	8	11	.727	42	+6	10	18	5	5	16
vs. Clemson				21	26		18	49	.367	3	8	.375	8	20	.400	36		12	13	1	8	13
VIRGINIA TECH 2/3	3/13	42-68	L	23	19	-26	16	51	.314	0	7	.000	10	15	.667	39	-8	10	20	3	6	15
<u>at Miami</u>				39	29		25	71	.352	5	21	.238	13	17	.765	47		14	10	2	10	16
VIRGINIA TECH 2/8	8/13	63-61	W	31	32	+2	25	47	.532	7	10	.700	6	16	.375	31	+1	18	18	4	7	15
at Georgia Tech				33	28		24	55	.436	4	11	.364	9	17	.529	30		13	13	2	13	14
VIRGINIA TECH 2/1	0/13	47-50	L	30	17	-3	16	52	.308	7	15	.467	8	13	.615	34	-2	9	10	7	3	17
vs. Virginia				24	26		19	48	.396	2	12	.167	10	20	.500	36		7	11	5	6	16

Game Twenty-Four • Duke GAME 2 • VIRGINIA TECH 71, APP. STATE 68 GAME 1 • VIRGINIA TECH 35, OLD DOMINION 55 GAME 3 • VIRGINIA TECH 29, MICHIGAN STATE 57 Official Basketball Box Score -- Game Totals -- Final Statistics Old Dominion vs Virginia Tech 11/09/12 2:00 PM at Cassell Coliseum, Blacksburg, Va. Official Basketball Box Score -- Game Totals -- Final Statistics Appalachian State vs Virginia Tech 11/14/12 7:00 PM at Cassell Coliseum, Blacksburg, Va. Official Basketball Box Score -- Game Totals -- Final Statistics Virginia Tech vs Michigan State 11/18/12 4 p.m. at Breslin Center (East Lansing, Mich.) ve Dominion 55 • 1 Payar Kalay, Shae Kalay, Shae Kalay, Shae Kalay, Kasa Kalay, Kasa Kalay, Kasa Kasaa Kasaa Kasaa Kasaa K Old Dominion 55 • 1-0 Virginia Tech 29 • 1-2 Appalachian State 68 • 1-1 ## Player 10 Lauren Evans 13 Alyssa Fenyn 22 Porschia Hadley 24 Taijah Campbell 31 Monet Tellier 32 Kerry Sarver 33 Aerial Wilson 12 Rachel Nichols 20 Nia Evans 21 Jarryoua Hall TP A TO 4 0 2 7 1 1 0 0 1 4 0 2 3 2 4 0 0 0 8 1 0 0 0 2 0 0 2 0 0 2 0 1 1 3 1 2 0 1 1 2 1 2 ## Player // State of the set of th Min 31 17 28 11 33 23 27 12 2 4 12 7 200 Alexis Lloyd Kelsey Conyers FG % 1st Half: 11-21 52.4% 2nd half: 9-23 39.1% Game: 20-44 45.5% 3FG % 1st Half: 3-7 42.9% 2nd half: 5-11 45.5% Game: 8-18 44.4% FT % 1st Half: 6-7 85.7% 2nd half: 14-16 87.5% Game: 20-23 87.0% Deadball Rebounds 7 200 Team 4 200 29 7 21 /irginia Tech 71 • 1-1 FG % 1st Half: 8-27 29.6% 2nd half: 11-27 40.7% Game: 19-54 35.2% 3FG % 1st Half: 1-6 16.7% 2nd half: 5-12 41.7% Game: 11-83.3.3% FT % 1st Half: 4-7 57.1% 2nd half: 5-11 63.6% Game: 11-18 61.1% Deadball Rebounds FG % 1st Half: 6-26 23.1% 2nd half: 5-17 29.4% Game: 11-43 25.6% 3FG % 1st Half: 3-7 42.9% 2nd half: 1-3 33.3% Game: 4-10 40.0% FT % 1st Half: 1-1 100.0 2nd half: 2-2 100.0 Game: 3-3 100.0 Deadball Rebound ## Player 22 Porschia Hadley 24 Taijah Campbell 10 Lauren Evans 13 Alyssa Fenyn 31 Monet Tellier Virginia Tech 35 • 0-1 Michigan State 57 • 3-0 Player Tajah Campbell Zaraba Campbell Zorschia Hadley Garal Wilson Garal Wilson Sonot Tellier Sonot Telli Total 3-Ptr FG-FGA FG-FGA F 2-3 0-0 1 1-9 0-2 2 2-5 0-0 0 0-9 0-4 1 1-5 0-0 0-0 4-4 0-0 0 0-2 0-0 0-9 0-9 0-5 0-0 0-9 0-5 0-0 Rebunds OF ber to get to the state Set to the state Min 28 20 25 25 26 24 19 14 14 5 ## Player 1-2 0-0 2-3 1-2 1-2 0-0 0-0 2-2 0-0 Monet Tellier Aerial Wilson Nia Evans Alex Kiss-Rusk Alexis Lloyd Team Totals Thomas, Jasmine Pickrel, Annalise Bell, Klarissa Schiffauer, Courtney Mills, Becca Miller, Cara Hines, Jasmine Harris, Mariah Noqle, Tracy Morrissey, Anna Team FG % 1st Half: 12-29 41.4% 2nd half: 16-30 53.3% Game: 28-59 47.5% 3FG % 1st Half: 4-8 50.0% 2nd half: 5-9 55.6% Game: 9-17 52.9% FT % 1st Half: 0-0 0.0% 2nd half: 6-8 75.0% Game: 6-8 75.0% 2 1 3 22-52 4-14 9-18 9 25 34 8 57 15 8 0 14-56 0-12 7-11 2 2 4 9 28 37 17 35 Team Totals 7 16 3 7 200 icials: Wesley Dean, Mark Hardcastle, Dawn Marsh chnical fouls: Appalachian State-None. Virginia Tech-None endance: 1786 9 200 FG % 1st Half: 6-31 19.4% 2nd half: 8-25 32.0% Game: 14-56 25.0% 3FG % 1st Half: 0-8 0.0% 2nd half: 0-4 0.0% Game: 0-12 0.0% FT % 1st Half: 1-1 100.0 2nd half: 6-10 60.0% Game: 7-11 63.6% FG % 1st Half: 12-24 50.0% 2nd half: 10-28 35.7% Game: 22-52 42.3% 3FG % 1st Half: 1-2 50.0% 2nd half: 3-12 25.0% Game: 4-14 28.6% FT % 1st Half: 5-10 50.0% 2nd half: 4-8 50.0% Game: 9-18 50.0% Deadball Rebounds Deadball Rebounds 3 core by periods 1st 2nd Total 31 37 68 28 43 71 In Off 2nd Fast Points Paint T/O Chance Break Bench APP 22 26 11 7 8 VT 20 17 13 4 23 Officials: Susan Blauch, Karen Preato, Bob Enterline Technical fouls: Old Dominion-None. Virginia Tech-None. Attendance: 1631 Officials: Barb Smith, Rod Creech, Bruce Morris Technical fouls: Virginia Tech-None. Michigan State-None. Attendance: 4334 Appalachian State Virginia Tech ds 1st 2nd Total 21 34 55 13 22 35 Score tied - 9 times. Lead changed - 7 times 1st 2nd Total 16 13 29 30 27 57 Score by periods ast FG - APP 2nd-00:42, VT 2nd-00:19. argest lead - APP by 8 1st-04:23, VT by 7 2nd-14:56. Score by periods In Off 2nd Fast Points Paint T/O Chance Break Bench VT 10 5 2 0 11 MSU 30 23 4 6 14 In Off 2nd Fast Points Paint T/O Chance Break Bench ODU 20 14 11 10 24 VT 20 4 3 6 13 Virginia Tech Michigan State Virginia Tech Score tied - 0 times. Lead changed - 4 time Last FG - ODU 2nd-03:55, VT 2nd-03:32. Largest lead - ODU by 21 2nd-03:55, VT by 2 1st-07:09. Score tied - 1 time. Lead changed - 6 time Last FG - VT 2nd-00:45, MSU 2nd-06:30. Largest lead - VT by 1 1st-16:42, MSU by 30 2nd-06:30. GAME 4 • VIRGINIA TECH 50, GW 31 GAME 5 • VIRGINIA TECH 47, WISCONSIN 38 GAME 6 • VIRGINIA TECH 73, LONGWOOD 58 Official Basketball Box Score -- Game Totals -- Final Statistics George Washington vs Virginia Tech 11/25/12 3:00 PM at Cassell Coliseum, Blacksburg, Va. Official Basketball Box Score -- Game Totals -- Final Statistics Wisconsin vs Virginia Tech 11/28/12 7:00 PM at Cassell Coliseum, Blacksburg, Va. Official Basketball Box Score -- Game Totals -- Final Statistics Longwood vs Virginia Tech 12/01/12 4:40 PM at Cassell Coliseum, Blacksburg, Va. George Washington 31 • 3-2 Wisconsin 38 a 3-3 Longwood 58 • 1-6 ## Player 35 Jacki Gulczynski 43 Cassie Rochel 40 Nicole Bauman 05 Morgan Paige 24 Tiera Stephen 05 Morgan Malone 03 AnnMarie Brown 10 Dakota Whyte 12 Lindsay Smith Teatal Totals ## Player Prooke Wilson A TO Blk Stl 1 1 0 0 0 2 1 0 1 1 0 1 1 3 0 2 2 6 0 1 0 1 0 0 0 1 0 1 3 2 0 0 0 1 0 0 FG-FGA FG-FGA FT-FTA Off Def Tot ** Player -- COWARD, Chelsea ΤР A TO Blk Stl Player Brooke Wilson Megan Nipe Sara Mostafa Danni Jackson Tara Booker Chakecia Miller Aaliyah Brown Shi-Heria Shipp Dalacy Anderson Anjaleace White Alexis Chandler Team Off Def Tot 1 3 4 1 4 5 2 0 2 1 1 1 2 3 0 0 2 2 1 0 1 1 1 2 3 0 0 0 2 2 1 0 1 1 1 1 2 2 0 1 1 1 2 2 0 0 2 2 1 1 1 2 2 2 4 Min 22 31 18 34 21 26 6 10 7 20 5 Min 21 33 27 40 34 1 24 18 2 2-3 2-9 1-4 2-10 0-4 2-7 COWARD, Chelsea ALI, Khalilah SMITH, Crystal ELKINGTON, Mieke NEAL, Erin BROWN, Daeisha WILLIAMS, Raven BUBNJEVIC, Milena Team 5 6 4 5 0 7 0 0 0 4 0 0020101002 1 2 1 0 4 1 1 1 0 1 0 1-2 2-6 0-0 0-2 3-4 0-0 0-0 0-0 0-2 0-2 0-4 0-0 05 10 01 04 33 2-7 0-1 0-2 2-3 0-1 Team Totals 15-50 2-19 6-8 8 18 1 5 200 FG % 1st Half: 8-26 30.8% 2nd half: 12-28 42.9% Game: 20-54 37.0% 3FG % 1st Half: 4-10 40.9% 2nd half: 4-12 33.3% Game: 8-22 36.4% FT % 1st Half: 6-6 100.0 2nd half: 4-7 57.1% Game: 10-13 76.9% Deadball Rebounds 1,2 Team Totals 11-45 3-8 6-22 11 16 27 12 31 6 200 FG % 1st Half: 7-21 33.3% 2nd half: 8-29 27.6% Game: 15-50 30.0% 3FG % 1st Half: 2-9 22.2% 2nd half: 0-10 0.0% Game: 2-19 10.5% FF % 1st Half: 4-6 6.7% 2nd half: 0-10 0.0% Game: 6-8 75.0% Deadball Rebounds 1,1 Virginia Tech 73 • 4-2 FG % 1st Half: 6-23 26.1% 2nd half: 5-22 22.7% Game: 11-45 24.4% 3FG % 1st Half: 2-4 50.0% 2nd half: 1-4 25.0% Game: 3-8 37.5% FT % 1st Half: 1-2 50.0% 2nd half: 5-20 25.0% Game: 6-22 27.3% Deadball Rebounds 10.2 Virginia Tech 47 • 3-2 Player Alex Kiss-Rusk Porschia Hadley Lauren Evans Alyssa Fenyn Monet Tellier Total 3-Pt FTA Off Def Tot Player 22 Porschia Hadley 24 Taijah Campbell 10 Lauren Evans 13 Alyssa Fenyn 14 Monet Tellier 03 Aerial Wilson 201 Alexes Kiss-Rusk 21 Alex Kiss-Rusk 22 Alexis Lloyd 33 Kelsey Conyers Team Team PF TP A TO Blk Stl 3 4 0 1 0 0 0 4 0 0 0 0 1 3 5 0 2 0 0 0 6 1 4 0 1 0 1 2 1 7 9 4 0 3 0 0 1 3 0 0 3 0 0 3 0 0 2 0 0 1 3 0 0 1 3 0 0 1 3 0 0 2 0 0 1 3 0 0 2 0 0 1 3 0 0 2 0 0 1 3 0 0 0 0 0 0 1 1 0 0 0 0 0 0 0 0 0 0 0 0 Virginia Tech 50 • 2-2 zech 50 zz Player Porschia Hadley A Taijah Campbel Lauren Evans Alyssa F Min 15 13 34 27 32 12 22 21 21 3 lotal Abrichia Hadley Forschia Hadley Taijah Campbell Lauren Evans Alyssa Fenyn Monet Tellier Kerry Sarver Kerry Sarver Arrial Wilson Rachel Nichols Nia Evans Larryqua Hall Alexis Lloyd Kelsey Conyers Team f q g g Monet Tellier Kerry Sarver Aerial Wilson Rachel Nichols Nia Evans Larryqua Hall Alexis Lloyd Kelsey Conyers 12 20 23 32 33 Team Totals 2 1 3 1 17-48 2-14 11-15 8 28 36 13 47 13 19 6 200 2 Team FG % 1st Half: 8-21 38.1% 2nd half: 9-27 33.3% Game: 17-48 35.4% JFG % 1st Half: 0-5 0.0% 2nd half: 2-9 22.2% Game: 12-14 14.3% FT % 1st Half: 3-4 75.0% 2nd half: 8-11 72.7% Game: 11-15 73.3% Deadball Rebounds 3.1 FG % 1st Half: 12-29 41.4% 2nd half: 17-29 58.6% Game: 29-58 50.0% 3FG % 1st Half: 3-6 50.0% 2nd half: 1-3 33.3% Game: 1-4-9 44.4% FT % 1st Half: 1-5 20.0% 2nd half: 10-12 83.3% Game: 11-17 64.7% Deadball Rebounds 2 Team Totals 3 3 6 1 21-52 1-8 7-11 15 29 44 17 50 12 19 5 200 Officials: Joe Cunningham, Joseph Vaszily, Rachelle Jones Technical fouls: Wisconsin-None. Virginia Tech-None. Attendance: 1832 2012 ACC/BIG Challenge Officials: Angela Lewis, Angel Stanton, Tiara Cruse Technical fouls: Longwood-BROWN, Daeisha. Virginia Tech-Alexis Lloyd. Attendance: 2134 Deadball Rebounds 2 FG % 1st Half: 11-30 36.7% 2nd half: 10-22 45.5% Game: 21-52 40.4% 3FG % 1st Half: 0-5 0.0% 2nd half: 1-3 33.3% Game: 1-8 12.5% FT % 1st Half: 4-4 100.0 2nd half: 3-7 42.9% Game: 7-11 63.6% als: Lawson Newton, Tom Danaher, Diana DePaul ical fouls: George Washington-None. Virginia Tech-None. dance: 1296 ition Points: GW 4 - VT 3 Score by periods 1st 2nd Total Longwood 26 32 58 Virginia Tech 28 45 73 Score by periods In Off 2nd Fast Points Paint T/O Chance Break Bend LW 24 10 4 9 13 VT 28 22 16 6 23 1st 2nd Total 20 18 38 19 28 47 In Off 2nd Fast Points Paint T/O Chance Break Bench WIS 18 15 2 5 7 VT 8 10 0 2 11 Virginia Tech Score by periods 1st 2nd Total Score tied - 0 times. Lead changed - 2 times. In Off 2nd Fast Points Paint T/O Chance Break Bench GW 12 8 5 2 11 VT 20 23 13 6 16 ast FG - WIS 2nd-00:33, VT 2nd-00:46. argest lead - WIS by 9 2nd-11:22, VT by 10 1st-06:37. Score tied - 1 time. Lead changed - 6 times Last FG - LW 2nd-02:51, VT 2nd-01:26. Largest lead - LW by 1 2nd-19:10, VT by 16 2nd-01:26. George Washington 15 16 31 Virginia Tech 26 24 50 Last FG - GW 2nd-00:07, VT 2nd-00:23. Largest lead - GW by 4 1st-15:03, VT by 23 2nd-00:23. Score tied - 3 times. Lead changed - 1 time GAME 7 • VIRGINIA TECH 51, RICHMOND 65 GAME 8 • VIRGINIA TECH 41, PENN STATE 60 GAME 9 • VIRGINIA TECH 56, FGCU 63 Official Basketball Box Score -- Game Totals -- Final Statistics Virginia Tech vs Richmond 12/5/12 7:00pm at Richmond. Va. Official Basketball Box Score -- Game Totals -- Final Statistics Penn State vs Virginia Tech 12/12/12 7:00 PM at Cassell Coliseum, Blacksburg, Va. Official Basketball Box Score -- Game Totals -- Final Statistics Florida Gulf Coast vs Virginia Tech 12/16/12 2:00 PM at Cassell Coliseum, Blacksburg, Va. Penn State 60 • 8-2 Virginia Tech 51 • 4-3 Florida Gulf Coast 63 • 5-4 state Meador State Meador Sarah Hansen Sarah Hansen Sarah Hansen Betsy Adams Brittany Kennedy Joyce Jamstrong I Amanda Moore Stephanie Haas Anthi Chatzigakoumi Jaime Gluesing Team Team ## Player 22 Porschia Hadley 24 Taijah Campbell 10 Lauren Evans 13 Alyssa Fenyn 14 Monet Tellier 15 Ariad Wilson 10 Nia Evans 21 Alexik Sis-Rusk 23 Larryqua Hall 12 Alexik Lloyd Team Team #: Player 24 Nickson, Mia 54 Greene, Nikki 20 Taylor, Dara 20 Bentley, Alex 31 Lucas, Maggie 21 Agee, Candice 25 East, Talia 25 Studewark, Gizelle 44 Waldner, Tori Team Totals Total FG-FGA FG-FGA FT -FTA Off Def Tot Min 12 11 37 34 40 9 22 15 14 6 0 1 1 1 1 2 0 2 2 1 3 4 0 5 5 0 1 1 1 1 2 0 5 5 1 1 2 0 5 5 1 1 2 0 0 0 0 2 1 3 0-2 0-1 4-8 3-7 7-15 0-2 0-3 1-3 1-1 2-2 0 1 2 0 0 0 1 0 1 1 0-0 0-0 1-2 0-1 0-0 0-0 0-0 0-0 0-0 0-0 0-0 0-0 4-5 2-4 6-8 0-0 1-2 1-2 0-0 0-0 0-0 4 0 3 1 2 0 1 1 1 3 0 0 12 9 20 0 1 3 2 4 Team 4 2 8 23 6 31 14 20-46 6-19 17-23 5 200 63 13 13 Team Totals 2 1 3 1 18-44 1-3 14-21 6 21 27 17 51 8 17 6 200 FG % 1st Half: 13-23 56.5% 2nd half: 7-23 30.4% Game: 20-46 43.5% 3FG % 1st Half: 3-10 30.0% 2nd half: 3-9 33.3% Game: 6-19 31.6% FT % 1st Half: 6-8 75.0% 2nd half: 11-15 73.3% Game: 17-23 73.9% Deadball Rebounds 4,1 FG % 1st Half: 13-27 48.1% 2nd half: 5-17 29.4% Game: 18-44 40.9% 3FG % 1st Half: 1-3 33.3% 2nd half: 0-0 0.0% Game: 1-3 33.3% FT % 1st Half: 2-4 50.0% 2nd half: 12-17 70.6% Game: 14-21 66.7% FG % 1st Half: 11-32 34.4% 2nd half: 12-28 42.9% Game: 23-60 38.3% 3FG % 1st Half: 1-7 14.3% 2nd half: 3-5 60.0% Game: 4-12 33.3% FT % 1st Half: 5-6 83.3% 2nd half: 5-7 71.4% Game: 10-13 76.9% Deadball Rebounds Deadball Rebounds 2 Virginia Tech 56 • 4-5 Virginia Tech 41 • 4-4 Richmond 65 • 6-4 Player Alex Kiss-Rusk Taijah Campbell Lauren Evans Alyssa Fenyn Monet Tellier Aerial Wilson Nia Evans Porschia Hadley Larryqua Hall Alexis Lloyd Team ## Player 21 Alex Kiss-Rusk 20 Porschia Hadley 12 Lauren Evans 13 Monet Tellier 13 Monet Tellier 13 Alexis Lloyd 21 Laryung Hall 22 Laryung Hall 23 Laryung Hall 24 Alexis Lloyd Totals Totals Tota Player DANNELLY, Ryann BROWN, Liz SOPPE, Keri KING, Kristina BILNEY, Rachael NICHOLS, Amber TOLSON, Lauren BILNEY, Samantha WANN, Becca Team TP A TO Blk 9 8 0 1 3 2 0 1 1 4 0 1 1 2 1 4 1 18 2 2 0 0 0 1 0 0 0 1 0 0 0 1 0 0 0 1 0 0 0 1 0 0 0 0 0 5 1 2 0 Stl 0 0 3 2 0 Min 37 25 26 21 38 20 19 1 13 Min 30 16 4 31 32 7 28 23 29 1 1 0 1 1 1 0 3 1 0 1 Team Totals Team Totals 9 200 7 16 7 200 FG % 1st Half: 9-27 33.3% 2nd half: 5-27 18.5% Game: 14-54 25.9% 3FG % 1st Half: 1-3 33.3% 2nd half: 2-9 22.2% Game: 3-12 25.0% FT % 1st Half: 1-3 65.7% 2nd half: 8-9 Same: 10-12 25.0% FG % 1st Half: 10-31 32.3% 2nd half: 14-30 46.7% Game: 24-61 39.3% 3FG % 1st Half: 0-4 0.0% 2nd half: 0-1 0.0% Game: 0-5 0.0% FT % 1st Half: 4-6 66.7% 2nd half: 4-11 36.4% Game: 8-17 47.1% FG % 1st Half: 15-25 60.0% 2nd half: 7-22 31.8% Game: 22-47 46.8% 3FG % 1st Half: 6-7 85.7% 2nd half: 3-7 42.9% Game: 9-14 64.3% FT % 1st Half: 5-6 83.3% 2nd half: 7-8 87.5% Game: 12-14 85.7% Deadball Rebounds Deadball Rebounds 0,1 Deadball Rebounds 5 Officials: Joseph Vaszily, Karen Preato, Karen Gruca Technical fouls: Florida Gulf Coast-None. Virginia Tech-None. Attendance: 1767 Officials: Bryan Burnette, Carla Fountain, Mark Zentz Technical fouls: Virginia Tech-TEAM. Richmond-None. Attendance: 517 Officials: Brian Enterline, Wesley Dean, Timothy Bryant Technical fouls: Penn State-None. Virginia Tech-None. Attendance: 3587 Penn State is ranked #11 in the AP and #10 in the Coaches' Poll Score by periods Florida Gulf Coast Virginia Tech 1st 2nd Total 35 28 63 24 32 56 Score by periods Virginia Tech 1st 2nd Total 29 22 51 41 24 65 In Off 2nd Fast Points Paint T/O Chance Break Bench VT 12 16 2 2 10 RICHMO 22 17 2 6 31 In Off 2nd Fast Points Paint T/O Chance Break Bench FGCU 28 10 8 4 12 VT 22 19 14 4 17 Score by periods 1st 2nd Total Penn State 28 32 60 Virginia Tech 21 20 41 In Off 2nd Fast Points Paint T/O Chance Break Bench PSU 16 12 15 10 6 VT 10 8 9 5 7 Last FG - VT 2nd-03:57, RICHMOND 2nd-01:11. Largest lead - VT by 6 1st-15:44, RICHMOND by 17 1st-05:30. Score tied - 3 times. Lead changed - 3 times. Last FG - FGCU 2nd-01:44, VT 2nd-00:04. Largest lead - FGCU by 17 1st-06:38, VT by 1 1st-19:03. Score tied - 0 times. Last FG - PSU 2nd-01:41, VT 2nd-00:54. Largest lead - PSU by 23 2nd-01:41, VT by 4 1st-17:33. Score tied - 0 times. Lead changed - 1 time

2012-13 VIRGINIA TECH WOMEN'S BASKETBALL Game Notes



	1 1	•		
www.	hok	1ecn	orte	com
vv vv vv .	nor	ICOP	UI LO	·com

Game Twenty-Four • Duke	2012-13 VIRGINIA TI	ECH WOMEN'S BASKETBALL Game Notes
GAME 19 • VIRGINIA TECH 56, FLORIDA STATE 70	GAME 20 • VIRGINIA TECH 37, CLEMSON 47	GAME 20 • VIRGINIA TECH 42, MIAMI 68
Official Basketball Box Score Game Totals Final Statistics Virginia Tech vs Florida State 01/27/13:200 pm at the Tucker Center - Tallahassee, FL Virginia Tech 56 • 7-12 (1-7 ACC)	Official Basketball Box Score Game Totals Final Statistics Clemson vs Virginia Tech 01/31/137:00 PM at Cassell Coliseum, Blacksburg, Va. Clemson 47 • 6-14, 2-7	Official Basketball Box Score Game Totals Final Statistics Virginia Tech vs Miami 02/03/13 2:05 p.m. at BankUnited Center - Coral Gables, Fla. Virginia Tech 42 e 7-13. 1-8 ACC
Total abcumds # Player Fr-CRA [F-CRA [T-TA] Off Cef Tcl Fr TP A DE Bit Sti Min 14 Uju Ugoka f 5-20 0-0 0-0 4 5 3 10 1 0 1 34 20 Nia Evans f 5-20 0-0 0 4 5 9 3 10 1 0 1 34 0 0 0 15 10 0 1 34 0 0 0 15 10 0 1 0 0 15 10 0 1 0 1 34 0 0 15 0 0 1 0 0 0 0 1 14 0 0 0 0 1 1 0 1 1 0 1 1 0 1 1 1 1 1 1 1<	$ \begin{array}{c c c c c c c c c c c c c c c c c c c $	rs Player Total 3-Ptr Rebunds Rebunds Player Is Player
$ \begin{array}{c} \label{eq:results} \mbox{IFG} \ \ \ \ \ \ \ \ \ \ \ \ \ \ \ \ \ \ \$	$ \begin{array}{c c c c c c c c c c c c c c c c c c c $	PT % List Milt: 3-1 7.5.0% 20.4 bit 7.1 6.2.6% Game: 10-15 6.7.7% 3 Miami 68 • 1 - 4, 7, 5 - 5 CCL Total 3-70 Techander - 4
Image: Processing of the second sec	JPC % Ist Hulf: 0-9 0.0% 2nd hulf: 1-16 5.3% Retenunds F1% Ist Hulf: 5-3 100.0 2nd hulf: 5-8 2nd 0.1 Officialis: Des Kanter, Dary Humphrey, Rachells Dones Technical fault: 5-8 6-11 72.7% 0.1 Officialis: Des Kanter, Dary Humphrey, Rachells Dones Technical fault: 5-8 5-26 6-11 Score by periods Ist I 2e Tot 10 0'f 2nd Fast Clemendon 15 22 37 List Fig. 27 Fast Fast 9 16 6 9 16 6 9 12 Laf Fig. 27.04-02:53, VT 2nd-01:35, VT by 3 1st-15:14. Score by a changed - 1 time. Lad changed - 1 time. Lad changed - 1 time.	EG % List Hulf: 14.47 37 23.6%, 2nd hulf: 11.24 32.4%, Game: 52.71 53.7%, Came: 54.71 53.7\%, Came: 55.7\%,
GAME 21 • VIRGINIA TECH 63, GEORGIA TECH 61 Official Basketball Box Score Game Totals Final Statistics	GAME 22 • VIRGINIA TECH 47, VIRGINIA 50 Official Basketball Box Score Game Totals Final Statistics	
Virginia Tech vs Georgia Tech 2/8/13 8:30 p.m. ET at McCamish Pavilion, Atlanta, Ga. Virginia Tech 63 • 8-14, 2-9 ACC	Virginia vs Virginia Tech 02/10/13 2:00 PM at Cassell Coliseum, Blacksburg, Va. Virginia 50 e 15-8, 7-5	
Total 3-Per Rebounds Rebounds Per N A O Is. St Mm. 10 Lauren Evans f 3-6 0-0 0-2 0 3 3 6 4 0 10 37 10 Lauren Evans f 3-6 0-0 0-2 0 3 3 6 4 0 10 37 10 Lauren Evans f 3-6 10 1.2 2 4 0 10 3 1 1.32 2 Porschia Hadley c 2-4 0-0 0 2 2 1 1 1 1 0 1 1 1 1 1 1 1 1 1 1 1 1 1 1 1 1 1 1 1 1 1 1 1 1 1 1 1 1 1 1 1 1 1	$\begin{array}{c c c c c c c c c c c c c c c c c c c $	
ar Player Total 3-Ptr Rebunds Rebunds Pt N TO Bits St Min roz Aaliyah Minteside f 3-7 2-4 3-4 3 2 0 1 1 3 0 1 2 3 4 3 2 0 1 1 3 0 1 2 3 4 3 2 0 0 1 2 0 0 1 2 0 0 1 2 0 0 1 2 0 1 0 1 2 0 1 0 1 2 0 1 0 1 2 0 1 0 1 2 0 1 0 1 0 1 2 0 1 0 1 2 1 1 0 1 0 1 1 1 1 1 1 1 1	$ \begin{array}{c c c c c c c c c c c c c c c c c c c $	
Officials: Cameron Trouty, Carlar Fountain, Angelica Suffeen Technical Iods: Vignia Tech-Nove. Serve by periods In Off 2nd Fast Peints Score by periods Ist Ind Total Peints Peint In Off 2nd Fast Peints Peints Peint Peints Peint	Officials: Kathleen Lynch, Jonegen Vasc3ly, Karen Presto Technical folds: Virginia Yoote, Virgini Yoote, Virginia Yoote, Virginia Yoote, Virginia Yoote	
www.hokiesports.com		PAGE 25

SEASON SUPERLATIVES

Virginia Tech - TEAM GAME	HIGHS		Ι
Points	73	WAKE FOREST (12/22/12)	
	73	LONGWOOD (12/1/12)	
Field Goals Made	29	WAKE FOREST (12/22/12)	1
	29	LONGWOOD (12/1/2)	
Field Goal Attempts	68	MARYLAND (1/13/13)	L
Field Goal %	.532 (25-47)	at Georgia Tech (2/8/13)	
3 PT FG Made	9	APPALACHIAN STATE (11/14/12)	Ι.
3 PT FG Attempts	17	APPALACHIAN STATE (11/14/12)	
3 PT FG % (min 10 att)	.700 (7-10)	at Georgia Tech (3/8/13)	L
Free Throws Made	22	HAMPTON (12/30/12)	L
Free Throw Attempts	29	HAMPTON (12/30/12)	Ι.
Free Throw % (min. 10 att)	.909 (10-11)	at Virginia (1/3/13)	
Rebounds	48	NORTH CAROLINA A&T (12/28/12)	
Assists	25	LONGWOOD (12/01/12)	L
Steals	12	at Florida State (1/27/13)	L
Blocked Shots	7	VIRGINIA (2/10/13)	Ι.
	7	HAMPTON (12/30/12)	1
Turnovers	27	at Duke (1/16/13)	
Fouls	22	at Florida State (1/27/13)	1

Points	26	at Duke (1/16/13)
Field Goals Made	11	at Michigan State (11/18/12)
Field Goal Attempts	43	at North Carolina (1/6/13)
	43	at Michigan State (11/18/12)
Field Goal %	.250 (14-56)	CLEMSON (1/31/13)
	.250 (14-56)	OLD DOMINION (11/09/12)
3 PT FG Made	0	at Miami (2/3/13)
	0	MARYLAND (1/13/13)
	0	FLORIDA GULF COAST (12/16/12)
	0	OLD DOMINION (11/09/12)
3 PT FG Attempts	3	at Richmond (12/5/12)
3 PT FG %	.000 (0-7)	at Miami (2/3/13)
	.000 (0-8)	MARYLAND (1/13/13)
	.000 (0-5)	FLORIDA GULF COAST (12/16/12)
	.000 (0-12)	OLD DOMINION (11/09/12)
Free Throws Made	1	at Duke (1/26/13)
Free Throw Attempts	2	NORTH CAROLINA A&T (12/28/12)
Free Throw % (min. 10 att.)	.100 (1-10)	at Duke (1/16/13)
Rebounds	27	at Richmond (12/05/12)
Assists	6	at Duke (1/16/13)
Steals	1	at Virginia (1/3/13)
Blocked Shots	0	at Virginia (1/3/13)
Turnovers	10	VIRGINIA (2/10/13)
Fouls	13	PENN STATE (12/12/12)
	13	WISCONSIN (11/28/12)

Opponent - GAME LOWS

Opponent - GAME HIGHS			Op
Points	74	MARYLAND (1/13/13)	Poi
Field Goals Made	27	MARYLAND (1/13/13)	_ Fiel
Field Goal Attempts	71	at Miami (2/3/13)	_
Field Goal %	.540 (27-50)	MARYLAND (1/13/13)	_ Fiel
<u>3 PT FG Made</u>	9	at Richmond (12/05/12)	_ Fiel
3 PT FG Attempts	22	LONGWOOD (12/01/12)	_
<u>3 PT FG % (min. 5 made)</u>	.750 (6-8)	MARYLAND (1/13/13)	<u>3 P</u>
Free Throws Made	20	APPALACHIAN STATE (11/14/12)	<u>3 P</u>
Free Throw Attempts	27	at Florida State (1/27/13)	<u>3 P</u>
Free Throw % (min. 10 att.)	.870 (20-23)	APPALACHIAN STATE (11/14/12)	_ Fre
Rebounds	49	at Duke (1/16/13)	Fre
	49	PENN STATE (12/12/12)	_ Fre
Assists	19	MARYLAND (1/13/13)	_ Ret
Steals	19	at Duke (1/16/13)	_ Ass
Blocked Shots	6	HAMPTON (12/30/12)	_ <u>Ste</u>
Turnovers	24	LONGWOOD (12/01/12)	_ Blo
Fouls	22	HAMPTON (12/30/12)	

opponent - onne como		
Points	31	GEORGE WASHINGTON (11/25/12)
Field Goals Made	11	NORTH CAROLINA A&T (12/28/12)
	11	GEORGE WASHINGTON (11/25/12)
Field Goal Attempts	44	APPALACHIAN STATE (11/14/12)
Field Goal %	.244 (11-45)	NORTH CAROLINA A&T (12/28/12)
	.244 (11-45)	GEORGE WASHINGTON (11/25/12)
3 PT FG Made	1	at Florida State (1/27/13)
3 PT FG Attempts	7	at Florida State (1/27/13)
<u>3 PT FG %</u>	.105 (2-19)	WISCONSIN (11/28/12)
Free Throws Made	5	HAMPTON (12/30/12)
Free Throw Attempts	8	WISCONSIN (11/28/12)
Free Throw % (min. 10 att.)	.273 (6-22)	GEORGE WASHINGTON (11/25/12)
Rebounds	25	APPALACHIAN STATE (11/14/12)
Assists	1	NORTH CAROLINA A&T (12/28/12)
Steals	3	MARYLAND (1/13/13)
Blocked Shots	0	BOSTON COLLEGE (1/10/13)
	0	at Virginia (1/3/13)
	0	at Michigan State (11/18/12)
Turnovers	8	at Michigan State (11/18/12)
Fouls	8	at Michigan State (11/18/12)

Virginia Tech - INDIVIDU	AL GAME HIG	GHS
Points	28	Uju Ugoka vs Wake Forest (12/22/12)
Field Goals Made	13	Uju Ugoka vs Wake Forest (12/22/12)
Field Goal Att.	20	Uju Ugoka at Florida State (1/27/13)
FG Pct (min 5 made)	.722 (13-18)	Uju Ugoka vs Wake Forest (12/22/12)
3-Point FG Made	3	Aerial Wilson at Georgia Tech (2/8/13)
	3	Monet Tellier at Georgia Tech (2/8/13)
	3	Monet Tellier vs Wake Forest (12/22/12)
	3	Monet Tellier vs Appalachian State (11/14/12)
3-Point FG Att.	5	Monet Tellier vs Appalachian State (11/14/12)
	5	Alexis Lloyd vs Old Dominion (11/09/12)
	5	Alyssa Fenyn vs North Carolina A&T (12/28/12)
3-Pt FG Pct (min 3 made)	.750 (3-4)	Aerial Wilson at Georgia Tech (2/8/13)
	.750 (3-4)	Monet Tellier at Georgia Tech (2/8/13)
Free Throws Made	9	Uju Ugoka vs Boston College (1/10/13)
	9	Monet Tellier vs Wisconsin (11/28/12)
Free Throw Att.	13	Uju Ugoka vs Boston College (1/10/13)
FT Pct (min 5 made)	1.000 (6-6)	Monet Tellier vs Clemson (1/31/13)
	1.000 (9-9)	Monet Tellier vs Wisconsin (11/28/12)
Rebounds	14	Uju Ugoka vs Clemson (1/31/13)
Assists	10	Lauren Evans vs Longwood (12/01/12)
Steals	4	Hannah Young vs Hampton (12/30/12)
Blocked Shots	4	Taijah Campbell vs Florida Gulf Coast (12/16/12)

OPPONENT INDIVIDUA	L GAME HIGH	S
Points	36	Anna Freeman vs Appalachian State (11/14/12)
Field Goals Made	10	Anna Freeman vs Appalachian State (11/14/12)
Field Goal Att.	18	Anna Freeman vs Appalachian State (11/14/12)
FG Pct (min 5 made)	.778 (7-9)	Maggie Lucas vs. Penn State (12/12/12)
3-Point FG Made	6	Anna Freeman vs Appalachian State (11/14/12)
3-Point FG Att.	11	Anna Freeman vs Appalachian State (11/14/12)
3-Pt FG Pct (min 4 made) .667 (4-6)	Rachael Bilney at Richmond (12/05/12)
Free Throws Made	11	Sarah Hansen vs Florida Gulf Coast (12/16/12)
Free Throw Att.	13	Sarah Hansen vs Florida Gulf Coast (12/16/12)
FT Pct (min 10 made)	1.000 (10-10)	Anna Freeman vs Appalachian State (11/14/12)
Rebounds	18	Alyssa Thomas vs Maryland (1/13/13)
Assists	6	Michelle Woods at Miami (2/3/13)
	6	Alyssa Thomas vs Maryland (1/13/13)
Steals	7	Chelsea Gray at Duke (1/16/13)
Blocked Shots	3	Elizabeth Williams at Duke (1/16/13)
	3	Alyssa Thomas vs Maryland (1/13/13)
	3	Nicole Hamilton vs Hampton (12/30/12)
	3	Anjaleace White vs George Washington (11/25/12)

Virginia Tech Basketball Virginia Tech Combined Team Statistics (as of Feb 10, 2013) Conference games

		RECOR					ERA	LL	Н				WAY			NEUT		۹L	_				
		ALL GAN		_			2-10			1-4			1-6			0-							
		CONFER NON-CO			с		2-10 0-0			1-4 0-0			1-6 0-0			0- 0-							
		NON-CO		LINC	L		0-0			0-0			0-0			0-	.0						
						Total		3-Poi		F-Thro			Rebou	nds									
##	Player		p-gs	min	avg	fg-fga	fg%	3fg-fga	3fg%	ft-fta	ft%	off	def	tot	avg		dq	а		blk		pts	avg
31	Monet Tellier		2-11		33.9		.384	13-37	.351	38-58	.655	22	41	63	5.3	27	0	29	52	1	21	167	13.9
14	Uju Ugoka		10-9			51-139	.367	0-4	.000	29-48	.604	33	52	85	8.5	23	1	5	27	2	4	131	13.1
10	Lauren Evans		2-12		25.3		.400	2-11	.182	5-8	.625	7	17	24	2.0	19	0	18	23	3		55	4.6
13	Alyssa Fenyn		2-10	303	25.3		.266	2-19	.105	7-8	.875	4	38	42	3.5	12	0	25	19	1	9	43	3.6
24	Taijah Campbe	l	7-6	147	21.0	11-30	.367	0-0	.000	0-1	.000	6	12	18	2.6	23	2	2	5	11	1	22	3.1
20	Nia Evans	1	1-2	146	13.3	11-32	.344	0-0	.000	10-18	.556	18	21	39	3.5	27	2	2	7	6	8	32	2.9
03	Aerial Wilson	1	2-2	203	16.9	13-41	.317	4-14	.286	2-2	1.000	6	11	17	1.4	21	0	22	14	1	6	32	2.7
22	Porschia Hadle	y 1	2-2	167	13.9	12-38	.316	1-1	1.000	5-11	.455	12	22	34	2.8	19	0	5	10	8	7	30	2.5
32	Alexis Lloyd	1	10-1	94	9.4	9-32	.281	3-12	.250	0-3	.000	0	8	8	0.8	11	0	5	14	3	5	21	2.1
21	Alex Kiss-Rusk		9-2	68	7.6	7-16	.438	0-2	.000	0-2	.000	5	7	12	1.3	8	0	1	8	4	1	14	1.6
04	Hannah Young		2-3	251	20.9	7-30	.233	4-16	.250	0-1	.000	11	24	35	2.9	19	0	18	31	4	6	18	1.5
02	Kerry Sarver		2-0	1		0-0	.000	0-0	.000	2-2	1.000	0	1	1	0.5	0	0	0	1	0	0	2	1.0
23	Larryqua Hall		2-0	1	0.5	0-0	.000	0-0	.000	0-0	.000	0	0	0	0.0	0	0	0	0	0	0	0	0.0
12	Rachel Nichols		2-0	1		0-1	.000	0-1	.000	0-0	.000	0	0	0	0.0	0	0	0	0	0	0	0	0.0
33	Kelsey Convers		2-0 1-0	1		0-0	.000	0-0	.000	0-0	.000	0	0	0	0.0	0	0	0	0	0	1	0	0.0
33)	1-0	1	1.0	0-0	.000	0-0	.000	0-0	.000				0.0	0	0	0		0	1	0	0.0
_	Team		10	2400		220 (24	247	20 117	240	00.1/0	(05	22	23 277	45	25.2	200		100	217	4.4	01	F/7	47.0
	Total		12	2400		220-634				98-162	.605	146			35.2	209	5	132	217	44	81	567	47.2
	Opponents		12	2400		254-644	.394	43-140	.307	140-231	.606	150	287	437	36.4	1/6	-	131	178	32	116	691	57.6
тг		-			VТ		D			Data	0									Cas			A ++
	AM STATISTICS	>			VT 567	OP 69				Date		ppone		о т						Sco			Att.
	oints per game				7.2	57			*	12/22/12			FORE	51				w		73-5 48-5)17
	coring margin				0.3	57	-		*	01/03/13 01/06/13		Virgin	Carol	ina				L		40-0 45-4)31)15
	ELD GOALS-ATT	-		220-0		254-64	4		*	01/00/13			N COI		F			L		46-5			001
F	ield goal pct				347	.39	94		*	01/13/13		ARYL		0	-			L		45-7			574
3 F	POINT FG-ATT			29-1	117	43-14			*	1-16-13		Duke						L		26-5			548
	-point FG pct				248	.30			*	01/24/13	at	NC S	tate					L		39-5	8	1	228
	-pt FG made per	5			2.4	3			*	01/27/13			la Stat	е				L		56-7			343
	EE THROWS-A			98-1		140-23			*	01/31/13		LEMS						L		37-4			913
	ree throw pct -Throws made pe	or agmo			605 8.2	.60 11			*	02/03/13		Miam						L		42-6			777
	BOUNDS	er ganne			6.z 423	43			*	2/8/13 02/10/13		RGIN	gia Te	cn				w		63-6 47-5			756 155
	ebounds per gan	ne			5.2	36				02/10/13	VI	RGIN	IA					L		47-0	0	Z	100
	ebounding margi				1.2		-		* -	Conference	ce dam	P											
	SISTS				132	13	31			Connorona	so guin	0											
	ssists per game				1.0	10																	
	RNOVERS				217	17																	
	urnovers per gan	ne			8.1	14	.8																
	urnover margin ssist/turnover rat	io			3.2	0	- 7																
	ssist/turnover rat EALS	IU			0.6 81	0 11																	
	teals per game				6.8	9																	
	OCKS				44		., 32																
	locks per game				3.7	2																	
	TENDANČE			12	760	1719																	
	ome games-Avg			5-2	552	7-245																	
N	eutral site-Avg/G	ame			-	0-	-0																
Sci	ore by Periods	1ct	2nd		tals																		
	ninia Toch	15L 260			667																		

00010 0 1 0110000	101	2	rotaio
Virginia Tech	268	299	567
Opponents	341	350	691

Virginia Tech Basketball Virginia Tech Combined Team Statistics (as of Feb 10, 2013) All games

		RECOR					ERA	LL	Н	OME			WAY			NEU		٩L	_				
		ALL GA		_			3-15			7-7			1-8			0.							
		CONFE			-	-	2-10			1-4			1-6			0-							
		NON-C	UNFE	RENC	E		6-5			6-3			0-2			0-	.0						
						Total		3-Poi		F-Thro			Rebou										
##	Player		gp-gs	min	avg	fg-fga	fg%	3fg-fga	3fg%	ft-fta	ft%	off	def	tot	avg	pf		а		blk	stl	pts	avg
31	Monet Tellier		23-21	740		101-266	.380	19-62	.306	77-105	.733	40	92	132	5.7	51	1	68	90	5	30	298	13.0
14	Uju Ugoka		11-10	329	29.9	56-149	.376	0-5	.000	29-48	.604	39	58	97	8.8	27	1	5	28	2	7	141	12.8
13	Alyssa Fenyn		23-21	616	26.8	49-141	.348	10-46	.217	32-44	.727	11	73	84	3.7	23	0	64	47	4	12	140	6.1
10	Lauren Evans		23-22	627	27.3	51-129	.395	3-18	.167	15-22	.682	12	35	47	2.0	43	1	38	41	8	27	120	5.2
24	Taijah Campbe	ell	16-15	391	24.4	38-89	.427	1-1	1.000	3-8	.375	32	45	77	4.8	42	2	6	18	23	7	80	5.0
20	Nia Evans		22-2	348	15.8	33-89	.371	0-1	.000	18-30	.600	31	49	80	3.6	50	2	6	18	8	13	84	3.8
22	Porschia Hadle	eV.	23-11	351	15.3	32-88	.364	1-3	.333	6-14	.429	27	44	71	3.1	44	0	6	19	13	10	71	3.1
32	Alexis Lloyd	,	21-1		10.2	22-81	.272	10-36	.278	2-7	.286	4	22	26	1.2	22	0	12	27		10	56	2.7
03	Aerial Wilson		23-3		17.7	22-83	.265	7-29	.241	4-6	.667	8	22	30	1.3	45	1	44	43	2	10	55	2.4
23	Larryqua Hall		10-0	61	6.1	9-12	.750	0-0	.000	4-7	.571	4	4	8	0.8	5	0	1	3	1	7	22	2.2
	Alex Kiss-Rusk		19-5		10.8	17-52	.327	2-8	.250	2-6	.333	9	25	34	1.8	17	0	1	16	14	4	38	2.2
21																							
04	Hannah Young		14-4		19.8	7-33	.212	4-18	.222	2-3	.667	12	27	39	2.8	24	0	19	33	4	10	20	1.4
33	Kelsey Conyer		8-0	21	2.6	1-4	.250	1-2	.500	1-4	.250	0	0	0	0.0	4	0	1	5	0	1	4	0.5
12	Rachel Nichols		7-0	6		0-1	.000	0-1	.000	2-2	1.000	0	1	1	0.1	0	0	0	0	0	0	2	0.3
02	Kerry Sarver		7-0	5	0.7	0-0	.000	0-0	.000	2-2	1.000	0	2	2	0.3	0	0	0	1	0	0	2	0.3
	Team											42	50	92		1			10				
	Total		23	4600		438-1217	.360	58-230	.252	199-308	.646	271	549	820	35.7	398	8	271	399	87	148	1133	49.3
	Opponents		23	4600		454-1199	.379	101-307	.329	261-419	.623	262	539	801	34.8	336	-	242	357	62	196	1270	55.2
TE	AM STATISTIC	S			VT	OP	Р			Date	0	ppone	ent							Scor	е		Att.
SC	ORING			1	133	127	0			11/09/12	0	LD DO	OMINI	NC				L		35-5	5	1	631
	pints per game				9.3	55	2			11/14/12	A	PPAL	ACHIA	N ST	ATE			W		71-6	8	1	786
	coring margin	-			-6.0		-			11/18/12			gan S					L		29-5			334
	LD GOALS-AT	I		438-12		454-119				11/25/12				SHIN	GTON			W		50-3			296
	eld goal pct				360	.37				11/28/12		ISCO						W		47-3			832
	OINT FG-ATT			58-2	230 252	101-30 .32				12/01/12		DNGW						W		73-5			134
	point FG pct pt FG made per	aamo			2.52	.32				12/5/12		Richr						L		51-6			517
	EE THROWS-A			199-3		261-41				12/12/12 12/16/12				LF CC	лст			L		41-6 56-6			587 767
	ee throw pct				646	.62				12/10/12			FORE		AJI			L W		73-5			017
	Throws made p	er game			8.7	11				12/28/12				OLINA	A&T			W		, 3-3 58-3			741
	BOUNDS	0		1	820	80	1			12/30/12		AMPT		0 - 11 17	7101			w		55-4			872
R	ebounds per gai	ne			35.7	34	8			01/03/13		Virgir						L		48-5			031
	ebounding marg	in			0.8		-			01/06/13			Carol	ina				L		45-4	8		015
	SISTS				271	24			*	01/10/13	B	OSTO	N CO	LLEGI	Ξ			L		46-5	3		001
	ssists per game				1.8	10				01/13/13		ARYL						L		45-7			674
	RNOVERS	m			399	35				1-16-13		Duke						L		26-5			548
	Irnovers per gar	ne			7.3 -1.8	15	5			01/24/13		NC S						L		39-5			228
	urnover margin ssist/turnover ra	tio			0.7	0	- 7			01/27/13			la Stat	e				L		56-7			843
	EALS	uU			0.7 148	19				01/31/13 02/03/13		LEMS Miam						L		37-4 42-6			913 777
	eals per game				6.4	8				2/8/13			i gia Te	ch				L W		42-0 63-6			756
	OCKS				87		2			02/10/13		RGIN		GII				L		47-5			155
	ocks per game				3.8	2				52/10/10	VI							L		., 5	5	2	
	TENDANČE				406	2204			* -	Conference	ce aam	e											
	ome games-Avg			14-2	172	9-245					5.												
Ne	eutral site-Avg/C	Same			-	0.	0																
	ore by Periods	19	st 2no		<u>tals</u>																		

Virginia Tech	513	620	1133
Opponents	623	647	1270