Virginia Tech - (21-8, 10-7 ACC) Wake Forest - (17-12, 8-9 ACC) Saturday, March 4, 2017 4:30 p.m.

Cassell Coliseum (9,567) Blacksburg, Virginia

TOP TOPICS



- Senior Day festivities will take place post-game this year
- The Hokies lead the all-time series with Wake Forest, 32-30
- The Hokies defeated No. 25/25 Miami, 66-61, on Monday night
- * Ty Outlaw led the Hokies with a careerhigh 24 points and set a new school record with eight three-pointers
- Zach LeDay needs 14 points to reach 1,000 points in his Virginia Tech career
- Justin Robinson has been named to the All-ACC Academic team
- Today's game is now a sellout



Twitter: @hokiesports & @VT_MBBall Instagram: vthokiembb **Snapchat:** HokieSports #Hokies #BeatWake



Radio I∭G Virginia Tech IMG Sports Network Jon Laaser & Mike Burnop

Also available on: Satellite: Sirius: 118 XM: 205 Internet: 965

Television/Internet Regional Sports Networks Bob Rathbun & Jason Capel





HOKIE NOTES

About Tonight's Game

The Hokies enter the game 21-8 overall and 10-7 in ACC action ... Wake Forest is 17-12 overall and 8-9 in conference play.

Last Time Out: VT 66, Miami 61

The Hokies earned another top 25 win with a 66-61 victory over No. 25/25 Miami Monday night in Cassell Coliseum ... Ty Outlaw set a new school record with eighth made three-pointers in scoring a career-high 24 points ... Seth Allen added 12 points in the win.

Series Against the Demon Deacons

The Hokies lead the series, 32-30, and has won the last three meetings, most recently an 81-74 victory at Wake last season ... Tech swept the series with Wake Forest last year, winning 93-91, in Cassell Coliseum ... Tech is 22-10 in home games against Wake Forest and is 14-7 in games in Cassell ... Virginia Tech is 12-6 against the Demon Deacons since Tech joined the ACC in the 2004-05 season.

Thank You Seniors

The Hokies will honor five seniors during Senior Day festivities following the game ... Redshirt seniors Seth Allen and Zach LeDay, along with graduate students Greg Donlon and Matt Galloway will be recognized ... Also, the Hokies will recognize senior student manager Sean McClurg on Senior Day ... We would also like to thank Helen Samuel, a senior office worker, for her hard work and dedication ... The Virginia Tech basketball team and athletics department would like to thank these fine young people and wish them great successes in the future endeavors.



2016-17 SCHEDULE

	21-8, 10	-7	
Date	Opponent	Time	тν
11/11	MAINE (ACCNExtra)	W	80-67
11/15	HIGH POINT (ACCNExtra)	W	99-73
11/19	VMI (ACCNExtra)	W	88-72
	Wooden Legacy (Fu		•
11/24	vs. New Mexico# (ESPN)	W	92-72
11/25	vs. Texas A&M# (ESPNU)	L	65-68
	Wooden Legacy (An		
11/27	vs. Nebraska# (ESPNU)	W	66-53
	Big Ten/ACC Challenge (Ann Arbor, I	Mich.)
11/30	at Michigan (ESPN2)	W	73-70
	5		
12/7	UMES (ACCNExtra)	W	75-59
12/11	MISSISSIPPI (ESPNU)	W	80-75
12/17	THE CITADEL (ACCNExtra)	W	113-71
12/20	CHARLESTON SOU. (ESPNU)	W	87-59
12/28	UMBC (ACCNExtra) W 87-70		87-70
12/31	#5/5 DUKE* (ESPN2) W 89-75		89-75
1/4	at NC State* (ACCN)	L	78-104
1/7	at #12/13 Florida State ACCN) L 78-93		78-93
1/10	SYRACUSE* (ESPNU)	W	83-73
1/14	#20/20 NOTRE DAME* (ACCN)	L	71-76
1/18	GEORGIA TECH* (RSN)	W	62-61
1/22	at Clemson* (ESPNU)	W	82-81
1/26	at #9/6 UNC* (ESPN)	L	72-91
1/29	BOSTON COLLEGE* (ESPNU)	W	85-79
2/1	at #9/11Virginia* (ACCN)	L	48-71
2/8	at Miami* (RSN)	L	68-74
2/12	#12/13 VIRGINIA* (ESPNU)	W	80-78 2OT
2/14	at Pittsburgh* (ESPN2)	W	66-63
2/18	at #8/7 Louisville* (ACCN)	L	90-94
2/21	CLEMSON* (ESPNU)	W	71-70
2/25	at Boston College* (RSN)	W	91-75
2/27	#25/25 MIAMI* (ESPN2)	W	66-61
3/4	WAKE FOREST*	4:30 p.m.	RSN

2017 ACC Men's Basketball Tournament

- 3/ 7-ACC Tournament ACCN/ESPN/ESPN2
- 3/11 (Barclays Center, Brooklyn, N.Y.)
- CAPS denote home games
- Atlantic Coast Conference Games
- # Wooden Legacy

(o) - 540-231-2228 (c) - 540-739-0002

All times are EST and are subject to change



Virginia Tech Strategic Communications Primary Contact Bill Dyer - Associate Director wdyer@vt.edu (o) - 540-231-8853 (c) - 540-998-5906 Social Media Contact Kelsey Appleton - Associate Director kelsey89@vt.edu

Ty Heats Things UP!

Ty Outlaw has really turned up his output in the last five games ... In the win over Miami, Outlaw set a new school record with eight made three-point field goals, breaking the old mark of seven ... He scored a career-high 24 points ... At



Louisville, Outlaw scored a then career-high 19 points ... He made a then career-high five three-pointers in 35 minutes of action ... He was 7-of-8 from the field, including 5-6 from three-point range ... He also grabbed seven rebounds, tying a career-high and setting a personal best in an ACC game ... In the win at Boston College, Outlaw had 16 points, making all five of his three-point attempts ... He also had seven rebounds to lead the Hokies in a career-high 38 minutes.

Reaching a Milestone

In the Hokies' 91-75 win at Boston College on Saturday, **Justin Bibbs** scored his 1,000th career point ... He becomes the 45th Hokie to score 1,000 career points and currently has 1,006 points ... **Zach**

LeDay needs just 14 points to reach his 1,000th career point as a Hokie.

Justin is Honored Justin Robinson has

been named to the 2017 All-ACC Academic team ... To be eligible, you must have a 3.0 GPA ... Robinson makes the team for the first time.



Top 25 Wins

When the Hokies defeated No. 25/25 Miami on Monday night, it marked Tech's third victory over a nationally-ranked team this season ... The last time Tech pulled off that feat was in the 2006-07 season, when Tech was 3-1 against nationally-ranked teams and the three wins were at No. 5 Duke, home against No. 1 North Carolina and at No. 4 North Carolina ... These two seasons are the only time Tech has three wins against nationally-ranked teams and Tech only has five other seasons when the team won twice against ranked teams.

Strong Play by Allen

Seth Allen has scored in double figures in 12 of the 14 games since returning from an injury which caused him to miss the Florida State game ... In that span, he is averaging 14.9 points per game ... Allen scored 20 points in



Seth Allen

Zach LeDay

the win over Virginia and made a big threepointer late in the win over Pittsburgh ... He scored 25 points in the loss at Louisville and made the game-winning three-pointer in the final seconds in the home win over Clemson.

Solid Stats for LeDay

Zach LeDay has scored in double figures in 27 of the 29 games, including three games of 20-or-morepoints ... He leads the Hokies in scoring, at 15.3 points per game and in rebounding (among active players), at 7.0 boards per

game ... In the win over Syracuse, he tied his ACC-high of 22 points ... LeDay grabbed his 400th Virginia Tech rebound against Notre Dame ... He recorded his third doubledouble of the season in the loss at Miami and his fourth in the win at Pittsburgh ... LeDay snapped a streak of 23 consecutive doublefigure scoring games in the win over Miami.

The Hokies at 21

Virginia Tech enters today's game 21-8 overall and 10-7 in ACC play ... The win at Boston College gave the Hokies back-to-back 20-win seasons for the first time since the 2009-10 and 2010-11 seasons ... The 21 wins are the most for the Hokies since winning 22 games in the 2010-11 season ... The 10 ACC wins ties the school record for ACC wins in a regular season.

Board Control

In the Hokies' win at Boston College on Saturday, Tech out rebounded the Eagles, 27-18 ... The 18 rebounds allowed sets a new school, ACC record for fewest rebounds allowed in a game ... The previous low was 19 rebounds in Feb. 12, 2012, against Boston College in Cassell Coliseum ... Last Saturday, Tech allowed BC just four offensive rebounds, the lowest amount for a Tech ACC opponent this season ... Tech allowed Miami just five offensive rebounds on Monday night.

Anything But Marginal

The Hokies defeated Boston College, 91-75, in the Conte Forum on Feb. 25 ... The 16-point margin of victory was the most for the Hokies in a road ACC game since Jan. 20, 2011, when Tech defeated Maryland, 74-57, in College Park ... It is only the third time since the Hokies joined the ACC that Tech has won a conference road game by more than 15 points.

Percentage Talk

The Hokies shot 75.0 percent in the second half of the win at Boston College, their highest percentage in a half this season ... The Hokies shot 66.7 percent from three-point territory in both wins over Boston College this season ... The two BC games tie the school's record for three-point percentage in an ACC game ... Tech shot 66.7 percent from three-point range in a 76-62 win at Wake Forest on Feb. 22, 2011 ... The Hokies shot 59.2 percent from the floor in the loss at Louisville, the team's third-best of the season and best in ACC play ... Tech shot 59.1 percent in the win over Boston College on Jan. 22.

Conference Wins

Entering today's game, the Hokies are 10-7 in ACC play ... The 10 wins is tied for the most ACC wins for the Hokies since joining the ACC in the 2004-05 season

... The Hokies have only won more than 10 games in any conference twice, in the 1995-96 season, when the Hokies were 13-3 in their first season in the Atlantic 10 and 11-4 in the 1956-57 season in the Southern Conference ... The Hokies were 10-4 in the 1984-85 season in the Metro Conference ... Tech's best conference record in the Big East Conference was 7-9 in the 2003-04 season, in the school's final season in the league.

Playing the Percentages From Three

The Hokies are shooting 40.9 percent from beyond the arc this season ... The school record for three-point field goal percentage for a season is 39.5 percent, set in the 1995-96 season ... The ACC's best percentage from three-point land since the arc was moved beginning with the 2008-09 season is Virginia's 40.3 percent last season ... Tech's 40.9 is the best for any ACC team since Wake Forest shot 42.1 percent in the 1995-96 season ... The Hokies are shooting 42.2 percent from three-point territory in ACC games this season ... The school record for three-point percentage in ACC games is 38.7 percent in the 2014-15 season.



Virginia Tech vs. Wake Forest Notes • Page 2

Playing More Percentages

The Hokies are shooting 49.1 percent from the field in ACC games this season ... The school, ACC record is 47.3 percent in the 2006-07 season ... The Hokies are shooting 72.9 percent from the line in ACC play this season, the third-best since joining the league ... The school, ACC record is 75.5 percent in the 2009-10 season.

3s Company

The Hokies were 10-20 from three-point range in the win over No. 25/25 Miami on Monday night ... This is the fourth consecutive game shooting 50.0 percent or higher from beyond the arc ... It is the fifth time in ACC play that Tech has shot 50.0 percent or better from beyond the arc and the seventh such game this season ... It is the fifth consecutive game of 10-or-more threepointers for the Hokies ... Tech is the only ACC team to accomplish that feat.

The Shot

The Hokies defeated Clemson, 71-70, in Cassell Coliseum on Feb. 21 ... Trailing 70-68 with 7.4 seconds remaining, **Seth Allen** made a three-pointer from the top of the key with 3.8 second remaining to give the Hokies the win ... It was Allen's second game-winning basket in as many home games, as he scored the game-winner in double overtime against UVa ... He has hit the eventual game-winner in four of the Hokies' nine ACC wins this season.

On Top of the List

Justin Bibbs is 180-415 from three-point range for his career, good for 43.4 percent ... He is currently fourth all-time in three-point field goal percentage in the ACC, having passed Rusty LaRue of Wake Forest in the win at Boston College ... He is currently tops at Virginia Tech, as the existing school mark is 40.9 percent, set by Brian Chase from 1999-2003 ... In the last six games, Bibbs is 19-36 from three-point range, for 52.8 percent.

Home is Where the Wins Are

The Hokies enter today's game 15-1 at home and 7-1 in home ACC games ... The seven ACC home wins ties the school record for home ACC wins ... Tech was 7-1 at home in the 200-9-10 season and 7-2 at home in conference games last season ... The 15-1 mark is the most home wins since Tech was 17-2 in home games in the 2009-10 season ... The most home wins during the regular season is 15 wins in the 1982-83 season.

Improvement from 3

Last season, **Seth Allen** was 44 of 157 from three-point range, for 28.0 percent ... This season, he has made 46 of 97 three-point attempts, for 47.4 percent from three-point range ... He is 30 of 61 (49.2 percent) from three-point range in ACC games this season.

5 With 11

In the win at Pittsburgh, **Justin Robinson** tied his then-career-high with eight assists ... In the home win over Clemson, he had eight assists with three turnovers ... In the Pitt win, he also dished out his 200th career assist in just his 60th career game ... In the win at Boston College, Robinson set a new careerhigh and tied the school's ACC game record with 11 assists ... He has 41 assists and just 16 turnovers in the last six games ... He has 232 career assists, to just 130 career turnovers.

Making Shots

The Hokies lead the ACC field goal percentage and three-point field goal percentage in conference games and in all games this season ... Tech is 13th nationally in field goal percentage and seventh in three-point field goal percentage ... Tech is shooting 49.2 percent from the field in ACC play and 49.1 percent in all games ... The Hokies shot 51.0 percent from the floor at UNC and are the first ACC opponent to make better than 50 percent of their shots against the Tar Heels ... Tech shot 59.1 percent from the field in the home win over Boston College and 59.2 percent from the field at Louisville ... In the win at Boston College, the Hokies shot a school ACC record 67.4 percent from the floor.

Moving On Up

The Hokies are shooting 72.4 percent from the free throw line ... Entering the Jan. 18 game against Georgia Tech, the Hokies were shooting 69.8 percent from the line ... Since then, the Hokies have made 184 of 240 free throw attempts, good for 76.7 percent ... Tech is shooting 72.9 percent from the line in ACC competition.

Putting the Ball in the Basket

The Hokies are averaging 78.8 points per game this season ... The last time the Hokies averaged more points per game than that number was in the 1988-89 season, when the Hokies averaged 87.2 points per game ... Tech averaged 75.0 points per game last season, the most since the 1994-95 season (75.4 ppg).

Whew, That's Close

The Hokies are 10-7 in ACC games this season ... In the last eight victories, the Hokies have won by more than three points just twice, in both Boston College games ... Tech has won by double digits just three this ACC season, 89-75 over Duke, 83-73 over Syracuse and 91-75 at Boston College ... Tech is 6-2 in ACC games this season decided by five-or-fewer points and 8-3 in all games this season decided by five-or-fewer points ... Tech has played 17 ACC games this season ... Ten of those games have been decided by six-or-fewer points and the Hokies are 7-3 in those games.

What a Sellout, x5

Today's Senior Day game against Wake Forest is now a sellout ... Virginia Tech has sold out four previous games this season ... Along with today, the sellouts are the home opener against Maine and ACC games against Duke, Notre Dame and Virginia ... The Duke game sold out less than 24 hours after single game ACC tickets went on sale to Hokie Club members and season ticket holders.

More on the Gate

With the four sellouts already this season, the Hokies are averaging 7,346 per game this season ... Last season, the Hokies averaged 6,658 and in the 2014-15 season, Tech averaged 5,744 ... This year's attendance would be the largest for the Hokies since averaging 8,395 in the 2010-11 season ... Last season, the Hokies averaged 7,529 for nine ACC home games; this season, Tech is averaging 7,857 through eight ACC home games.

Coming Back

The Hokies defeated No. 12/13 Virginia, 80-78, in double overtime in Cassell Coliseum on Feb. 12 and trailed the Cavaliers, 37-23, at halftime ... The 14-point comeback is the most by Tech in an ACC game this season and second only to the Michigan game, where Tech came back from a 15 point deficit ... The 14 point comeback in the win over Virginia is the largest for Tech in an ACC game since coming back from a 16 point deficit to defeat NC State in the first conference game of last season ... The Hokies followed that game with a 13-point come-from-behind win at Pittsburgh on Feb. 14 ... Tech's ACC record for largest comeback victory is 18 points, in a 91-87 overtime win over NC State on Feb. 8, 2009 in Cassell Coliseum.

Points for Pondering

Led VT in Scoring: LeDay (9), Hill (7), Allen (7), Clarke (3), Robinson (3), Bibbs (2), Outlaw (1)

Double Figure Scoring Games: LeDay (27), Hill (20), Allen (20), Robinson (17), Clarke (13), Bibbs (13), Outlaw (4), Sy (3)

40-point Games: none

- 30-39-point Games: none
- **20-29-point Games:** Hill (4), LeDay (4), Clarke (3), Allen (2), Robinson (1), Outlaw (1)
- Led VT in Rebounding: Clarke (13), LeDay (12), Sy (2), Bibbs (2), Outlaw (2), Hill (1), Allen (1)

Double Figure Rebounding Games: Clarke (4), LeDay (4), Sy (1)

Led VT in Assists: Robinson (19), Clarke (8), Allen (6), LeDay (2), Bibbs (1)

Double Figure Assist Games: Clarke (1), Robinson (1) **Triple-Doubles:** Clarke (1)

Double-Doubles: LeDay (4), Clarke (3), Robinson (1) Most Points in a Half: 73 (2nd vs. Citadel)

Fewest Points in a Half: 21 (1st at Virginia)

Most Points Allowed in a Half: 55 (1st at NCSU) Fewest Points Allowed in a Half: 16 (1st vs. UMES) Largest Lead: 42 pts. (113-72 vs. Citadel)

- Largest Deficit: 29 pts. (84-55 at NCSU)
- Largest Margin of Victory: 42 pts. (113-71 vs. Citadel) Largest Margin of Defeat: 26 pts. (104-78 at NCSU) Largest Deficit Overcome in a Victory: 15 pts. (23-8
- vs. Michigan)

Largest Lead Lost in a Loss: 17 pts. (53-36 vs. TAMU) Largest Halftime Lead: 26 pts. (60-34 vs. HPU)

Largest Halftime Deficit: 25 pts. (55-30 at NCSU) Largest Halftime Deficit Overcome in a Victory: 14 pts. (37-23 vs. Virginia)

Largest Halftime Lead Lost in a Loss: 13 pts. (38-25 vs. TAMU

Average Margin of Victory: 12.2 ppv Average Margin of Defeat: 12.6 ppl Average Margin: +5.4 *-Includes ties

Threes All Around

The Hokies were 17 of 26 from three-point range in the loss at No. 8/7 Louisville ... The 17 three-pointers sets a new school record for three-pointers in a game, breaking the old mark of 16 three-pointers in a 93-90 loss to Marguette in Cassell Coliseum on Jan. 7, 1989 ... Tech shot 65.4 percent from three-point range in the Louisville game, second-best this season ... Tech has shot better than 60 percent from three-point territory four times in ACC play this season ... Tech's 17 threepointers set a KFC Yum! Center record for an opponent ... That matched UofL's record at the KFC Yum! Center (Morgan State, Dec. 27, 2010) ... Tech set a record for a UofL opponent in a non overtime game (WVU made 18 in an 2005 Elite Eight overtime game).

TOP INDIVIDUAL PERFORMANCES

OPPONENTS

VIRGINIA TECH Points

- 25 Seth Allen at Louisville
- 24 Ty Outlaw vs. Miami
- 23 Zach LeDay vs. VMI
- 23 Zach LeDay vs. UMES
- 22 Justin Robinson vs. New Mexico
- 22 Ahmed Hill vs .The Citadel
- 22 Chris Clarke vs. UMBC
- 22 Chris Clarke at FSU
- 22 Zach Leday vs. Syracuse
- 21 Chris Clarke, Notre Dame

20 five times

Rebounds

- 12 Zach LeDay vs. Maine
- 12 Zach LeDay vs. VMI
- 12 Chris Clarke vs. The Citadel
- 12 Chris Clarke vs. UMBC
- 11 Chris Clarke vs. CSU
- 11 Chris Clarke vs. Georgia Tech
- Zach LeDay at Pittsburgh
 twice

10 Assists

- 11 Justin Robinson at Boston College
- 10 Chris Clarke vs. The Citadel
- 8 Justin Robinson vs. New Mexico
- 8 Seth Allen vs. UMES
- 8 Justin Robinson at Pittsburgh
- 8 Justin Robinson vs Clemson
- 7 Justin Robinson vs. Duke
- 7 Justin Robinson at UNC6 8 times

6 Steals

- 3 Ahmed Hill vs. New Mexico
- 3 Chris Clarke vs. Ole Miss
- 3 Chris Clarke vs. CSU
- 3 Chris Clarke at NCSU
- Justin Robinson vs. Boston College
 Seth Allen at Boston College
- 3 Blocks
 - 3 Khadim Sy vs. Maine
 - 3 Zach LeDay vs. Nebraska
 - 3 Zach LeDay vs. UMBC
 - 3 Zach LeDay at Pittsburgh
 - 3 Zach Leday vs. Clemson

576 in the Cassell

The Hokies have a 576-189 overall record in Cassell Coliseum, for a .753 winning percentage ... The win over Florida State in 2011 was the 500th victory in the building ... Tech has had just one break-even home season and two losing seasons ... Tech is 15-1 in Cassell this year, 7-1 in ACC games.

Getting to the Line More

This season, the Hokies are 462 of 638 from the free throw line, for 72.4 percent ... Tech opponents have **SHOT** just 452 free throws this season ... In ACC play, Tech has made 67 more free throws than its opponents.

Points		
34	Luke Kennard, Duke	

- 34 Luke Kennard, Duke30 Jordan Chatman, Boston College (H)
- 29 QJ Peterson, VMI
- 27 Dennis Smith Jr., NCSU
- 26 Justin Jackson, UNC
- 26 Donovan Mitchell, Louisville
- 25 Jerome Robinson, Boston College (A)
- 24 Christian Keeling, CSU
- 23 Andre Fox, HPU
- 23 Tai Webster, Nebraska
- 23 Zak Irvin, Michigan
- 23 Ryan Andino, UMES
- 22 Terry Henderson, NCSU
- 22 Terrance Mann, FSU
- 22 London Perrantes, Virginia (H)
- 21 Sebastian Saiz, Ole Miss
- 21 Jairus Lyles, UMBC 20 five times

20 five

Rebound	5
14	Kennedy Meeks, UNC
13	Quinton Stephens, Georgia Tech
12	Terence Davis, Ole Miss
12	Amile Jefferson, Duke
12	Bonzie Colson, Notre Dame
11	Tim Williams, UNM
11	Antwan Maxwell, CSU
11	Dennis Smith Jr., NCSU
11	Abdul-Malik Abu, NCSU
11	Cameron Johnson, Pittsburgh
10	9 times
Assists	
11	Dennis Smith Jr., NCSU
10	Shelton Mitchell, Clemson
8	Xavier Rathan-Mayes, FSU
7	Admon Gilder, Texas A&M
7	Cameron Johnson, Pittsburgh
6	four times
Steals	
5	Glynn Watson Jr., Nebraska
5	Dennis Smith Jr., NCSU
4	Derrico Peck, UMES
Blocks	
8	Ben Lammers, Georgia Tech
2	• ••

3 six times

Career Scoring List

Here is where **Justin Bibbs** and **Zach LeDay** stand on the all-time scoring list at Virginia Tech.

Career Points

Career Double-Doubles

2014-15 Season

Devin Wilson (2) vs. Morgan State (10 pts./11 asts.*) vs. Duke (10 pts./11 asts.*) Justin Bibbs (1) vs. Syracuse (22 pts*./11 rebs.*)

2015-16 Season

Zach LeDay (12)

vs. Alabama State (26 pts.*/15 rebs.*) vs. VMI (13 pts./10 rebs.) vs. VMI (13 pts./10 rebs.) vs. NC A&T (26 pts.*/12 rebs.) vs. UAB (15 pts./10 rebs.) vs. UAPB (13 pts./10 rebs.) vs. Lamar (19 pts./10 rebs.) vs. St. Joseph's (10 pts./11 rebs.) vs. Clemson (19 pts./12 rebs.) vs. Pittsburgh (20 pts./10 rebs.) vs. Florida State (ACCT) (15 pts./12 rebs.) vs. Princeton (NIT) (29 pts.*/11 rebs.) at BYU (NIT) (17 pts./14 rebs.) **Chris Clarke (3)** vs. Jacksonville State (12 pts*./11 rebs.*)

vs. UAB (10 pts./16 rebs.*) vs. Northwestern (11 pts./13 rebs.)

Kerry Blackshear Jr. (2)

vs. Lamar (11 pts./10 rebs.*)

vs. Grambling State (11 pts./12 rebs*) Justin Bibbs (2)

at Syracuse (16 pts./11 rebs.*) at Boston College (12 pts./10 rebs.) 2016-17 Season

Zach LeDay (4)

vs. Maine (20 pts./12 rebs.) vs. VMI (23 pts./12 rebs.) at Miami (10 pts./10 rebs.) at Pittsburgh (10 pts./11 rebs.) is Clarke (3)

Chris Clarke (3)

vs. Charleston Southern (17 pts./11 rebs.) vs. UMBC (22 pts.*/12 rebs.) vs. Georgia Tech (11 pts./11 rebs.) Justin Robinson (1)

at Boston College (13 pts./11 asts.)

* - career highs at the time all current players' double-doubles

Being Stingy is a Good Thing

In the win over Syracuse, the Hokies committed a season-low six turnovers ... The previous low was seven against Texas A&M ... This is the fewest turnovers in an ACC game for the Hokies since committing six turnovers against Wake Forest on Jan. 13, 2016 ... Tech committed just eight turnovers in the win at Pitt and just nine in the loss at No. 8/7 Louisville and the home win over Clemson.

Hokies in ACC Stats

	Overall	ACC
Scoring	overall	ACC
Zach LeDay	16th	23rd
Seth Allen		24th
Rebounding		
Chris Clarke	12th	
Zach LeDay	13th	14th
Field Goal %		
Zach LeDay	4th	
Assists		
Justin Robinson	6th	7th
3-pt. Field Goal %		
Ahmed Hill	7th	
Justin Bibbs	3rd	5th
Assist/TO Ratio		
Justin Robinson		4th
Def. Rebs		
Chris Clarke	7th	

Clarke Out

Virginia Tech forward **Chris Clarke** suffered a tear in the the anterior cruciate ligament in his left knee and will miss the remainder of the season ... He injured the knee in the second half of the win over Virginia ... He underwent successful surgery on Feb. 17.



Chris Clarke

The Big 2-0-0

Buzz Williams won his 200th career game with the win over Boston College on Jan. 29 and has a 205-131 record in his 10th season as a collegiate head coach ... He is 52-45 in his third season at Virginia Tech ... He was recognized for his 200th win prior to the Virginia game.

Lights, Camera, Action!

The Hokies have played a total of 15 games on one of the three ESPN over-theair networks ... In those games, Tech is a combined 13-2 ... Tech is 1-1 on ESPN, 4-0 on ESPN2 and 8-1 on ESPNU ... Tech won all three of its Sunday night ESPNU games ... The Hokies will play at least one game on the family of networks in the 2017 ACC Tournament.

Setting New Marks

The Hokies have 238 assists in ACC play ... The former school record was 220, set in the 2014-15 season ... Tech had 206 assists in ACC games last season ... The Hokies have made 257 three-pointers this season ... The old school record was 241 threes, set in the 2014-15 season.

Buzz's Bunch

Buzz's Bunch is a non-profit organization that Coach Buzz Williams created seven years ago when he was first named head coach at Marquette University.



Buzz's Bunch is a way to bring together children with disabilities and help them to fall in love with the game of basketball. Since it's creation, the group has evolved into so much more. Buzz's Bunch members create some unforgettable relationships and memories. Most of all, every player, coach, or staff member feels lucky to learn from these members and be touched by them.

Being a Buzz's Bunch member includes an invitation to a camp over the summer, which includes spending time with the team and staff, lunch and a free t-shirt. Additionally, there is a Buzz's Bunch calendar at the beginning of the year and another event over the winter. The team tries to keep in touch with members throughout the year and the organization changes with time as new opportunities exist.

For more information, contact info@ buzzsbunch.com or log-on to http:// coachbuzzwilliams.com/buzzsbunch/

Milestones, Here and Approaching

Zach LeDay needs 14 points for 1,000 at Virginia Tech and scored his 400th point of the season in the home win over Clemson and his 300th career rebound at Boston College ... At Miami, Chris Clarke pulled down his 300th rebound and had his 50th assist ... Justin Robinson scored his 500th career point in the win over UVa and recorded his 200th career assist at Pitt ... In the win at Pitt, Ahmed Hill scored his 600th career point.

Spreading Out the Scoring

When **Ty Outlaw** led the Hokies in scoring with a career-high 24 points in the win over No. 25/25 Miami, he became the seventh Hokie to lead the team in scoring this season ... Six different players led the team in scoring last season ... Eight different players led the team in scoring in the 2014-15 season ... Six Hokies have recorded 20-point games this season, the most since six had 20-point games in the 2013-14 season.

Great Numbers

The Hokies are 21-8 this season ... This marks the team's best start through 29 games since the 2009-10 season, when Tech started 21-8 ... The Hokies reached 21 victories the earliest since that same 2009-10 season ... The last time the Hokies won more than 21 games in a season was the 2010-11 season. when Tech finished 22-12 ... The last time the Hokies won 21 games in a regular season was the 2009-10 season, when Tech won 21 regular season games ... The last time the Hokies won more than 21 games in a regular season was 1985-86 season, when Tech finished the regular season with 22 wins ... The Hokies finished the month of November this season, 6-1 overall and finished December, 6-0 ... Tech's 6-0 is its first undefeated December since 2009-10, when Tech finished that December 7-0.

Making Some Points on Points

The Hokies defeated Boston College, 91-75, in Chestnut Hill on Feb. 25 ... The 91 points is the most in an ACC game for the Hokies this season and third-highest point total in any game this season ... The last time the Hokies scored more than 90 points in an ACC game was Jan. 13, 2016, when Tech defeated Wake Forest, 93-91, in Cassell Coliseum ... The last time the Hokies scored more points in an ACC road win was on Jan. 23, 2007, when Tech defeated Miami, 92-85, in Coral Gables ... On Feb. 18, Tech lost at Louisville, 94-90 ... It is the most points that Tech has scored in an ACC non-overtime loss and the second most in any ACC loss.

Clarke Facts

Last season, Chris Clarke had 33 assists in 22 games ... This season, in 24 games, Clarke dished out 79 assists ... In the win over High Point, Clarke registered six assists ... He smashed that number in the win over The Citadel, when he recorded a career-high 10 assists ... Last season he averaged 1.5 assists per game and this season; that rose to 3.3 assists ... His 10 assists in The Citadel game is the most assists by a Hokie since Devin Wilson had 11 assists in a loss to No. 4 Duke on Feb. 25, 2015 ... In the win over Syracuse, he dished out a new personal ACC-high of six assists ... To go along with his assists numbers, Chris Clarke had 21 steals in 22 games last season ... He has 30 steals in 24 games this season ... He leads the Hokies in steals this season ... Clarke will miss the remainder of the season with a knee injury.

OT, Baby

The 80-78 double overtime win over Virginia is the Hokies fourth consecutive overtime win over Virginia ... The Hokies are now 4-5 in overtime games against the Cavaliers ... Tech is 1-1 in double-overtime games against Virginia ... It was the Hokies' first overtime game since defeating Princeton. 86-81 in overtime on March 16, 2016 ... Tech is now 65-49 overall in overtime games and 5-3 in overtime games under Buzz Williams ... Tech is 30-11 in home overtime games and 16-8 in overtime in ACC games ... The Hokies are now 2-4 against nationally-ranked teams this season.

Using Analytics

According to Kenpom.com, the Hokies are ranked 41st nationally ... Tech is sixth nationally in three-point field goal percentage, seventh in effective field goal percentage, 11th in defensive free throw rate, 23rd in two-point field goal percentage, 24th in average adjusted offensive effeciency, 32nd in raw offensive effeciency and 47th in strength of schedule rating ... Zach LeDay is 55th in offensive rating.

Hokies in the National Stats

Through the games of March 2, Tech is sixth nationally in three-point field goal percentage, 12th in field goal percentage and 17th in fewest fouls ... Chris Clarke is one of 20 players nationally and one of three in the ACC to record a triple-double this season.

A Familiar Face Returns

Devin Wilson returned to the basketball team on Friday, Dec. 30 for a noon practice after playing on the Virginia Tech football team this fall ... Wilson, who has not played yet this season and will redshirt the 2016-17 season, had

Devin Wilson

returned to Blacksburg at 2:30 a.m. Dec. 30 with the team, who had defeated Arkansas, 35-24, in the Belk Bowl in Charlotte on Dec. 29 ... Wilson has completed his degree requirements and is currently working on a second major.

LeDay is Solid from the Line

In the Hokies' last 11 games, Zach LeDay is 55-69 from the free throw line, good for 79.7 percent ... He is shooting 76.8 percent from the line this season and 75.8 percent from the line in ACC play.

Scheduling Oddities

Virginia Tech's first six ACC games and seven of the first eight were games against teams that Tech will play only once this regular season ... The Feb. 12 win over Virginia was the team's first, second game of a series this season ... The win at Clemson was the first game against a home-and-home opponent this season ... The Jan. 14 Notre Dame game was the Hokies' final home Saturday game until today's, when Tech hosts Wake Forest ... The Wake Forest game is the only meeting between the two schools this season... All three of Tech's Saturday ACC home games will have occurred during winter and/or spring breaks.

463 and Counting

Tech has now hit a three-point field goal in 463 consecutive games, the most in school history ... The Hokies have hit a three-pointer in every game since joining the ACC in the 2004-05 season ... Since the three-point arc was added for the 1986-87 season, the Hokies have hit at least one three in all but three games ... The last time Tech did not record a three-point field goal in a game was at Providence on Feb. 1, 2003.

Giving an Assist

The Hokies dished out 18 assists on 31 made baskets in the win at Boston College ... It was the 10th time this season that the Hokies have had at least 18 assists in a game ... In the 113-71 win over The Citadel, the Hokies dished out a season-high 30 assists, second-most assists in school history.

That Pittsburgh Game

Less than 48 hours after the Hokies' 80-78 double overtime victory over No. 12/13 Virginia, Tech was back on the court in Pittsburgh ... The Hokies played their first game without **Chris Clarke**, who was lost for the season in the UVa win ... Trailing by 11 points at the half and by 13 points early in the second half, Tech recorded its second consecutive double-digit come-from-behind ACC victory ... Tech played eight players, but two played fewer than 10 minutes each ... Although out rebounded 43-29, Tech forced the Panthers into 13 turnovers, while commiting just eight ... Tech committed a season-low-tying 10 fouls and made 12-of-15 free throw attempts ... Tech also assisted on 16 of its 22 made baskets ... The Hokies defeated the Panthers in Pittsburgh for the first time since Jan. 23, 1967.



That Virginia Game on Feb. 12

Less than two weeks after falling at Virginia, 71-48, the Hokies won an epic rematch, 80-78, in double overtime in Cassell Coliseum on Feb. 12 ... Tech came back from a 14 point halftime deficit to tie the game on a Ty Outlaw put-back in the final second of regulation ... Seth Allen scored the gamewinning basket in the lane with 3.1 seconds remaining in the second overtime for the Hokies ... Tech played both overtimes without leading scorer Zach LeDay, who fouled out with 1:22 remaining in regulation and Chris Clarke, who had suffered a torn ACL in his left knee in the second half ... The Hokies have defeated the Cavaliers in Cassell in consecutive years for the first time since the 2009-10 and 2008-09 seasons ... Those years were the last two of a four consecutive home win streak against UVa ... In the win, Justin Bibbs tied the school record for minutes played in an ACC game, with 46 ... In all, three Hokies played more than 40 minutes in the game.

Ty Likes 3s

Ty Outlaw has made 56 field goals ... Of that number, 45 have come from three-point range ... He was 3-for-5 from three-point range at NC State ... Both of his baskets at Florida State were two-point field goals, the first time this season he has had two, twopointers in the same game ... He was 5-of-6 from three-point range in the loss at Louisville and 5-of-5 from three in the win at Boston College ... He set a new school record with eight made three-pointers in the win over No. 25/25 Miami.

Earning It

Head coach **Buzz** Williams has announced that **Matt Galloway** has earned a full scholarship for the spring semester ... Galloway, who graduated last May with a degree in history, is currently in



graduate school at Virginia Tech ... He joined the team last season as a walk-on.

3X2 + 2X2

In the Hokies' win over The Citadel, **Chris Clarke** recorded the Hokies' first-ever tripledouble, scoring 13 points, grabbing 12 rebounds and dishing out a career-high 10 assists ... Clarke is one of three ACC players with a triple-double this season ... He scored 185 points in 22 games last season and 274 points in his 24 games this season.

Beating Top Teams

Last season, the Hokies won two games against top 10 teams, including a home win over No. 7 Miami ... That marked the first time that had happened since Tech defeated three top 10 (actually top 5) teams in the 2006-07 season ... Tech added another Top 5 victory this season, defeating No. 5/5 Duke, 89-75, on Dec. 31 ... Tech is 3-5 against ranked teams this season, 1-2 against top 10 teams.

A Good Night from the Line

The Hokies made 16 of 17 free throw attempts in the win at Clemson, for 94.1 percent ... That marked the third time this season that Tech had shot better than 90 percent from the line ... Tech made 19 of 20 attempts in the win over New Mexico in the Wooden Legacy and 19 of 21 attempts in the win at Michigan in the ACC/Big Ten Challenge ... The last time the Hokies made at least 94 percent from the line in an ACC game (attempting at least 10 free throws) was on March 4, 2009, when the Hokies made all of their 17 free throw attempts in an 86-78 home win over No. 2 North Carolina ... Tech was 7-of-8 from the line in the home win over Clemson.

O Canada

Virginia Tech assistant coach **Jamie McNeilly** spent some of his summer in Chile ... He was an assistant coach with the Canadian National team at the FIBA U18 Americas Championship in Valdivia,



Jamie McNeilly

Chile, a team that featured Virginia Tech signee Nickeil Alexander-Walker and finished with the Silver Medal ... Last summer, he was an assistant with the Canadian team at the FIBA U19 Championship in Herkalion, Greece, where **Justin Bibbs**' USA Basketball team won the gold medal ... McNeilly has contributed to the Canadian National team since 2011.

Scoring Balance

The Hokies have five players averaging in double figures ... The Hokies have played 11 players this season and eight have scored at least 100 points ... Six players have scored at least 200 points, and three of those have scored more than 300 points ... **Zach LeDay** has scored 443 points this season to lead the Hokies ... In the win over Boston College, the Hokies placed six players in double figures for the second time in ACC play this season (the Duke win was the first).

Close Games vs. the Tigers

The Hokies defeated Clemson, 71-70 in Cassell Coliseum on Feb. 21, after defeating the Tigers 82-81 in Littlejohn Coliseum on Jan. 22 ... Since the Hokies joined the ACC in the 2004-05 season, Tech has played the Tigers 20 times ... Of those 20 games, 14 have been decided by five-or-fewer points ... Four more have been decided by 10-or-fewer points ... In those 20 games, only 22 points divide the two teams and only a 23 point difference in all 33 games.

Seniors Leading the Way

The Hokies' two, fifth-year seniors, **Seth Allen** and **Zach LeDay**, have led by example this season ... The duo are the team's top two scorers and are averaging a combined 28.2 points per game this season ... Allen is second on the team in assists and LeDay leads the team in rebounds and in blocked shots.

Up to the Challenge

With the help of Virginia Tech's 73-70 win at Michigan, the ACC reclaimed the title of the ACC/Big Ten Challenge ... The ACC won nine of the 14 contests tis year ... It marked the ACC's first win in the annual series since 2008 ... The ACC has now won 11 of the 18 titles.

B1G Week

When the Hokies defeated Nebraska, 66-53, in the Wooden Legacy and Michigan, 73-70, in Ann Arbor in the ACC/Big Ten Challenge in the last week in November, it marked the first time in school history that Tech defeated Big Ten schools in back-to-back games ... In 2009, the Hokies won at Iowa and at Penn State in December, but the games were not back-to-back ... The win over Nebraska marked the Hokies' first win over a Big Ten team since Nov. 27, 2012 (exactly four years to the day), when Tech defeated lowa, 95-79, in the ACC/Big Ten Challenge in Cassell Coliseum ... It was the Hokies first win over a Big Ten school away from Blacksburg since the Hokies downed the Hawkeyes, 70-64, in lowa City in the 2009 ACC/Big Ten Challenge.



Virginia Tech vs. Wake Forest Notes • Page 7



No.	Name	POS	нт	WТ	CL	HOMETOWN
1	Tyrie Jackson	G	6-1	205	Fr.	Tifton, Ga.
2	Khadim Sy	F	6-10	240	Fr.	Dakar, Senegal
3	Seth LeDay*	F	6-7	200	Jr.	Dallas, Texas
4	Seth Allen	G	6-1	190	r-Sr.	Woodbridge, Va.
5	Justin Robinson	G	6-1	185	So.	Manassas, Va.
10	Justin Bibbs	G	6-5	220	Jr.	Dayton, Ohio
11	Devin Wilson	G	6-4	195	Sr.	McKees Rocks, Pa.
13	Ahmed Hill	G	6-5	205	r-So.	Augusta, Ga.
14	Greg Donlon	F	6-8	230	Gr.	Midlothian, Va.
15	Chris Clarke	G/F	6-6	210	So.	Virginia Beach, Va.
21	Nick Fullard*	F	6-10	235	Jr.	LaPlata, Md.
22	Johnny Hamilton	С	7-0	230	Sr.	Trinidad & Tobago
24	Kerry Blackshear Jr.	F	6-10	260	So.	Orlando, Fla.
32	Zach LeDay	F	6-7	235	r-Sr.	Dallas, Texas
33	Matt Galloway	G	6-3	205	Gr.	Sterling, Va.
42	Ty Outlaw	G/F	6-6	220	r-Jr.	Roxboro, N.C.

HS/OTHER

Tift County **Oak Hill Academy** The Colony/NW Mississippi C.C. Fredericksburg Christian/Maryland St. James School (Md.) Montverde Academy (Fla.) Montour Aquinas Cosby Cape Henry Collegiate School St. Mary's Ryken/Belmont Abbey Jacksonville College Maynard Evans The Colony/South Florida Potomac Falls/Hood College Person County/Lee College

Coaching Staff

Head Coach: Buzz Williams (Oklahoma City, 1994)
 Assistant Coaches: Steve Roccaforte (Lamar, 1989)

 Jamie McNeilly (New Orleans, 2007)
 Christian Webster (Harvard, 2013)

 Director of Men's Basketball Operations: Jeff Reynolds (UNCG, 1978)
 Director of Player Personnel: Devin Johnson
 Director of Student-Athlete Development: Lyle Wolf
 Director of Basketball Administration: Cara Jacobson
 Asst. AD Strength & Conditioning: David Jackson

Asst. AD Sports Medicine: Ernest Eugene

HOW TO SAY IT

Cassell Coliseum	Castle
Carilion Court	cuh-RILL-yun
Nick Fullard	fuh-LARD
Ahmed Hill	uh-MED
Tyrie Jackson	tie-RHEE
Steve Roccaforte	ROCK- ah-fort
Khadim Sy	hah-DEEM SEE

Drive for 25

Beginning tonight, the floor of the Virginia Tech **Carilion Court at Cassell** Coliseum has a new addition, decals with the logo for the "Drive for 25" ... The Athletics Department announced the campaign



late last year seeking to increase membership in the Virginia Tech Athletic Fund (aka the "Hokie Club") to 25,000 members ... If it reaches this goal, the Hokie Club - currently at approximately 11,000 members - would be the largest athletics fundraising group in the ACC ... The clubs at Clemson and Florida State were just shy of 25,000 members during the previous academic year ... Former Virginia Tech head football coach Frank Beamer has volunteered to serve as the spokesperson for the Drive for 25 ... Coach Beamer will speak at halftime tonight about the campaign ... For more information go to: www. DriveFor25.com.

Compare & Contrast

νт	••••••	WFU
78.8	Points	81.9
73.4	Points Allowed	77.0
49.1%	FG%	
44.3%	FG% Defense	
40.9%	3FG%	
36.1%		
72.4%	FT%	76.8%
33.7	Rebounds	
-1.8	Rebound Margin	+3.1
15.2	Assists	15.9
12.3	Turnovers	11.9
4.0	Steals	5.4
2.8	Blocks	

Bimbo is Hall of Famous

The Virginia Sports Hall of Fame has announced that Virginia Tech men's basketball great **Bimbo Coles** will be inducted into its class of 2017 ... Coles played at Virginia Tech under Virginia Sports Hall of Fame coaches Charlie Moir and Frankie Allen ... He finished his collegiate career as the leading all-time scorer in school and Metro Conference history and also set an all-time scoring mark for Division I players in the state of Virginia ... He scored a total of 2,484 points during his four seasons and became the first player in Metro Conference history to lead the league in scoring three consecutive years ... He remains the Hokies' all-time leader in scoring and assists ... The 46th Annual Induction Banquet will take place on Saturday, April 29, 2017 at the Renaissance Portsmouth-Norfolk Waterfront Hotel in Portsmouth, Virginia ... Coles has rejoined the Virginia Tech Athletics Department as a director of student-athlete support and community engagement.

Virginia Tech Strategic Communications WHO TO CONTACT **ON THE INTERNET**

www.hokiesports.com

The official Web site of Virginia Tech athletics provides media and fans with

schedules, results, rosters, bios, statistics, general releases and game notes on the Hokies.

The Gameday section has live stats, radio and television coverage information and other pertinent information. This section is for home games only.

The improved HokieVision page offers a wide range of fun, insightful and useful videos on and about the Hokies.

hokiesports.com/media

A media-only Web site is designed to make the media's job easier. Here you will find highresolution, color mug shots of every Hokie basketball player and coach available to download. Please contact the Strategic Communications Office for access to this media-only site.

Twitter

Follow the Hokies on Twitter @VT_MBBall.

Instagram

Follow the Hokies on Instagram @vthokiembb.

#HokieHuddle

The newest feature on hokiesports.com, #HokieHuddle gives fans and other interested individuals a behind-the-scenes look at all Virginia Tech sports. The men's basketball Huddle, available from a link off of the men's basketball page, offers videos, photo galleries, tweets, instagams and blogs about the Hokies.

http://www.hokiesports.com/mbasketball/ huddle/

www.theacc.com

Updated standings, results, schedules, statistics and notes are posted each week during the season.

Beecher is "Legend"ary

Former Virginia Tech standout Bobby Beecher has been named to the 2017 ACC Men's Basketball Legends Class ... The Legends



will be recognized during the 2017 New York Life ACC Tournament, March 7-11 at Barclays Center in Brooklyn, New York ... Beecher finished his Tech career eighth in scoring (1,548 points) and sixth in rebounds (797) ... He played in 128 of 129 games as a Hokie, starting 126.

Associate Athletic Director

Strategic Communications Pete Moris (540) 231-9965 - office morisvt@vt.edu

Request for Interviews

Men's Basketball SID Bill Dver (540) 231-8852 - office (540) 998-5906 - cell wdyer@vt.edu

Social Media Inquiries

Associate Director Kelsey Appleton (540) 231-2228 - office (540) 739-0002 - cell kelsey89@vt.edu

Requests for Photos

Director of Photography Dave Knachel (540) 231-1838 dknachel@vt.edu



Kelsey Appleton Associate Director of Strategic and Social

Communications



Bill Dyer

Associate Director of

Call It a Comeback

The Hokies rallied from a 15 point deficit in the win at Michigan ... It was Tech's largest deficit overcome in a victory since rallying from a 16 point deficit last season in the home win over NC State ... The last time the Hokies overcame more than a 16-point deficit was a 17-point comeback over West Virginia on Nov. 12, 2013 ... The 17-point comeback is the largest for the Hokies since joining the ACC in the 2004-05 season ... The previous record road comeback was 14 points at Maryland in the 2007-08 season.



The Last Time...

Tech scored 100 points and won: 113-71, vs. The Citadel, 12-17-16 Tech scored 100 points and lost: 100-104 2OT vs. Maryland, 2-27-10 Tech played in overtime: 80-78, 2OT, vs. Virginia, 2-12-17 Tech played in consecutive overtime games: 82-77 vs. UAB, 11-28-15 & 79-81 vs. Northwestern, 12-1-15 Tech played 2 OT: 80-78, 2OT, vs. Virginia, 2-12-17 Tech played 3 OT: 86-90 at WVU, 2-2-83 Tech scored 100+ points: 113-71, vs. The Citadel, 12-17-16 Tech scored 90-99 points: 91-75, at Boston College, 2-25-17 Tech scored 80-89 points: 80-78, 20T, vs. Virginia, 2-12-17 Tech scored 70-79 points: 71-70, vs. Clemson, 2-21-17 Tech scored 60-69 points: 66-61, vs. Miami, 2-27-17 Tech scored 50-59 points: 58-82, at Duke, 1-9-16 Tech scored 40-49 points: 48-71 at Virginia, 2-1-17 Tech scored 30-39 points: 33-43 at East Carolina, 1966-67 season Tech scored 20-29 points: 27-40 at McGuire Gen., 1945-46 season Tech scored 10-19 points: 16-45 at Virginia, 1938-1939 season Tech scored less than 10 points: 7-31 at W&L, 1922-1923 season Tech allowed 100+ points: 78-104, at NCSU, 1-4-17 Tech allowed 90-99 points: 90-94, at Louisville, 2-18-17 Tech allowed 80-89 points: 82-81, at Clemson, 1-22-17 Tech allowed 70-79 points: 91-75, at Boston College, 2-25-17 Tech allowed 60-69 points: vs. Miami, 2-27-17 Tech allowed 50-59 points: 87-59, vs. Charleston Southern, 12-20-16 Tech allowed 40-49 points: 80-45, vs. UAPB, 12-5-15 Tech allowed 30-39 points: 99-34, vs. Mount St. Mary's, 1-2-11 Tech allowed 20-29 points: 31-25 vs. Richmond, 2-1-46 Tech allowed 10-19 points: 60-19 vs. Lynchburg College, 1-9-46 Tech allowed less than 10 points: 28-9 vs. Hampden-Sydney, 1-17-23 Tech scored at least 60 points in a half: 73, 2nd half, vs. The Citadel, 12-17-16 Largest margin of victory: 83 points vs. Randolph Macon Academy, 87-4, 1-10-1911 Largest margin of victory in an ACC game: 29 points vs. Wake Forest, 94-65, 1-15-11 A Tech player recorded a triple-double: Chris Clarke (13 pts./12 rebs./10 ast.)vs. The Citadel, 12-17-16

Arriving Next Year

Virginia Tech has announced the signing of two players to National Letters of Intent during the November early signing period ... Nickeil Alexander-Walker, a 6-6 guard/forward from Toronto, Canada who plays at Hamilton Heights Christian Academy in Chattanooga, Tennessee and Wabissa Bede, a 6-1 guard from North Andover, Massachusetts who plays at Cushing Academy in Ashburnham, Massachusetts.

What's Next

The Hokies hit the road to the 2017 ACC Tournament, to be played at the Barclay's Center in Brooklyn, New York ... Tech will play on Wednesday with the time and opponent to be determined.

400/200

Zach LeDay enters today's game with 443 points and 204 rebounds for the season ... He is the first Hokie with 400 points and 200 rebounds in consecutive seasons since Jeff Allen accomplished the feat in the 2009-10 and 2010-11 seasons ... If he reaches the 500 point total again this season, he will become the first Hokie with 500 points and 200 rebounds in consecutive seasons since Bryant Matthews accomplished that feat in the 2002-03 and 2003-04 seasons.

Robinson, Bibbs, Hill, Clarke, LeDay......

Robinson, Bibbs, Hill, Clarke, Sy.....

Robinson, Bibbs, Hill, Outlaw, Sy.....

Robinson, Bibbs, Allen, Outlaw, Sy.....

Our Name, Please

When referring to Virginia Tech, we ask that you please leave it at that - Virginia Tech ... Virginia Tech University is not now and never has been a name for the school ... The official name of the university is Virginia Polytechnic Institute and State University ... "Vah Tech", VPI, VPI&SU, VPI and SU and Va. Tech are also not recognized names and should not be used ... VT is acceptable as a shortened, agate form ... When referring to the school by its nickname, please use "Hokies" ... Your help in these matters is appreciated.

2016-17 Starters

The Last Time...

Two Tech players recorded double-doubles in a game: Zach LeDay (19 pts./10 rebs.) & Kerry Blackshear Jr. (11 pts./10 rebs.) vs. Lamar, 12-13-15 Two Tech players recorded double-doubles in consecutive games: vs. UNC, ACC Tournament, 3-13-09 and vs. Duquesne, NIT, 3-18-09 Tech player had five or more steals: Manny Atkins (5) vs. Mount St. Mary's, 1-2-11 Tech player had 10 or more assists in a game: Justin Robinson (11) at Boston College, 2-25-17 Tech player had 20 or more rebounds in a game: Jeff Allen (21) vs. Longwood, 12-14-08 Two Tech players had double figures in rebounds: Kerry Blackshear Jr. (10 rebs.) & Zach LeDay (10 rebs.) vs. Lamar, 12-13-15 Two Tech players had five or more assists: Justin Robinson (7) & Seth Allen (5) at North Carolina, 1-26-17 Three Tech players had five or more assists: Chris Clarke (10) Justin Robinson (6), Seth Allen (6) vs. The Citadel, 12-17-16 Two Tech players scored 20 or more points: Jalen Hudson (27 points), Seth Allen (26 points) and Zach LeDay (20 points) vs. Louisville, 1-27-16 Three Tech players scored 20 or more points: Jalen Hudson (27 points), Seth Allen (26 points) and Zach LeDay (20 points) vs. Louisville, 1-27-16 Same two Tech players scored 20 or more points in consecutive games: Erick Green & Jarell Eddie 11-19-12 & 11-23-12 Tech freshman scored 20 or more points in a game: 32, Jalen Hudson, vs. Wake Forest, 3-10-15 Two Tech freshmen scored in double figures in a game: Chris Clarke (11 pts.) & Justin Robinson (16 pts.) at Virginia, 2-9-16 Three Tech freshmen scored in double figures in a game: Ahmed Hill (11 pts.), Jalen Hudson (23 pts.) & Justin Bibbs (10 pts.) vs. Duke, 2-25-15 Tech player scored 30-39 points in a game: 31, Seth Allen vs. Miami, ACC Tournament, 3-10-16 Tech player scored 40-49 points in a game: 41, Dorenzo Hudson vs. Seton Hall, 1-2-10 Tech player scored 50+ points in a game: 51, Bimbo Coles vs. Southern Miss., 2-6-88 Tech defeated a ranked opponent on the road: 80-77 at No. 12/13 Clemson, 2-25-09 Tech defeated a ranked opponent at home: vs. No. 25/25 Miami, 2-27-17 Tech defeated a ranked opponent on a neutral court: 72-64, vs. No. 21 Virginia, 12-28-95, Roanoke Civic Center Tech player had consecutive double-doubles: Chris Clarke, 12-20-16 & 12-28-16 Tech freshman had consecutive double-doubles: Kerry Blackshear Jr., 12-13-15 & 12-19-15 Tech player had seven consecutive double-doubles: Jeff Allen, 1-25-11, 1-30-11, 2-2-11, 2-5-11, 2-13-11, 2-15-11 & 2-19-11 Tech held opponent without a double-figure scorer: 65-47 vs. Miami, ACC Tournament, 3-12-09 No Tech player scored in double figures: 41-57 vs. Temple, 2-25-96 Tech had six players score in double figures: at Boston College, 2-25-17 Tech had seven players score in double figures: vs. The Citadel, 12-17-16 Tech did not make a three-point field goal: at Providence, 2-1-03 Tech's opponent did not make a three-point field goal: at NC State, 2-10-10 Tech did not shoot a free throw in the first half: at Miami, 12-8-13 Tech did not shoot a free throw in the second half: vs. Virginia, 12-5-10 Tech allowed a triple-double: Dennis Smith Jr. (27 pts., 11 rebs., 11 assists), at NCSU, 1-4-17 Tech held an opponent under 10 points in a half: 9 points, vs. Eastern Michigan, 12-22-11 Tech held an opponent under 20 points in a half: 16 pts., vs. UAPB, 12-5-15 Tech had double-figures in blocked shots: 13, 87-82, vs. West Virginia, 11-12-13 Tech came back from a double-figure deficit to win: 13 pts. at Pittsburgh, 2-14-17 Tech led by 20-or-more points at half time of a game: 26 pts., vs. High Point, 11-15-16 Tech had a walk-on score in double figures: Christian Beyer, 13 pts., vs. Alabama A&M, 12-14-14 Tech had 20-29 assists in a game: 20, vs. New Mexico, 11-24-16 Tech had 30-or-more assists: 30, vs. The Citadel, 12-17-16

VT vs. The Conferences

ACC REGULAR SEASON	10-7
America East (Maine, UMBC)	2-0
Big South (High Point, Charleston Sou.)	2-0
Big Ten (Michigan, Nebraska)	2-0
MEAC (UMES)	
Mountain West (New Mexico)	
Southeastern (Mississippi, Texas A&M)	1-1
Southern (VMI, The Citadel)	
Total	21-8
Southeastern (Mississippi, Texas A&M) Southern (VMI, The Citadel)	1-1 2-0

Career Triple-Doubles

2016-17 Season

Chris Clarke (1) vs. The Citadel (13 pts./12 rebs./*10 ast.)

* - career highs at the time

Seth's Combination

Seth Allen enters today's game with 1,422 career points ... He has scored 874 points at Virginia Tech and 548 points in his two years at Maryland, which was then an ACC team ... His combined total of 1,422 is fifth among active ACC players ... Allen is third in career assists among active ACC players ... Justin Bibbs is 19th in scoring among active ACC players and Zach LeDay is 21st.

HEAD COACH BUZZ WILLIAMS



In his three seasons at Virginia Tech, Buzz Williams already has ushered in an exciting new era of basketball. The head coach of the men's squad is in his third season here in Blacksburg, and he has the Hokies poised to continue their growth as a program in the toughest conference in college basketball. He and his staff take

a simplistic, yet very effective approach – "Get Better."

On Jan. 29, 2017, the Hokies defeated Boston College, 85-79, to give Williams his 200th career victory. Now in his 10th season as a collegiate head coach, Williams has an overall record of 205-131. Williams has compiled a 52-45 record in his first three seasons in Blacksburg.

Last season, the Hokies were one of the most improved

able to attract elite recruits, he is less focused on national perception and more on finding what he likes to call, "OKGs", or "our kind of guys."

Williams came to Virginia Tech following six seasons as the head coach of the Marquette Golden Eagles. At Marquette, he had a record of 139-69 and led the team to five NCAA Tournament appearances, including a trip to the regional finals in the 2012-13 season – the same season that the team won the Big East Conference regular-season title. Williams led the Golden Eagles to a 69-39 Big East Conference record during his time in Milwaukee. Six Marquette players made it to the NBA during Williams' tenure.

"The growth of the Hokies' basketball program and the renewed energy under Buzz Williams in his first two seasons has been remarkable," Virginia Tech Director of Athletics Whit Babcock said. "We've seen improvement in all facets. He's an educator first and foremost. He loves his players. They play hard for him. Everyone within the program and around the department has embraced Buzz's work ethic, passion, and attention to detail. We certainly have positive momentum and want to do all we can to keep it going. We believe in Coach Williams and his staff. Exciting times in Blacksburg."

Williams was an assistant at Marquette during the 2007-08 season. MU concluded the year 25-10 and advanced to the second round of the NCAA Tournament for the first time since 2003.

His coaching career has included stints as an assistant, associate head and head coach. He has been at the NCAA

teams in the Atlantic Coast Conference and the NCAA. Predicted, once again, to reside near the bottom of the league standings, the Hokies finished with a 20-15 overall record under Williams, including a 10-8 mark in the ACC. Tech advanced to the second round of the 2016 NIT, defeating Princeton at home in overtime before falling at BYU two days later.

In his inaugural season at Virginia Tech, Williams led the Hokies to an 11-22 overall record. He began building the culture that would allow the Hokies to enjoy future successes. The team went a long ways toward establishing an identity – one predicated on hard work, accountability both on and off the court and playing with a tough, competitive nature.

Recruiting is the lifeblood of any intercollegiate athletics program, and Williams has led the Hokies to new heights in this area. And while he has been



Division I level for 20 seasons, and 2016-17 was will mark his 10th campaign as a head coach. Williams has recruited and coached more than 20 players who have earned all-conference accolades, including two league Players of the Year, two conference Freshmen of the Year and four Associated Press All-Americans.

Williams arrived in Milwaukee after serving for one season as the head coach at the University of New Orleans. He guided the Privateers to a 14-win campaign in 2006-07, and his roster featured Bo McCalebb, the Sun Belt Conference Player of the Year. UNO claimed fourth place in the Sun Belt's Western Division and advanced to the league tournament quarterfinals. The squad claimed as many victories on the road that season as it had in the previous three seasons combined. His recruiting class for the 2007-08 season was ranked in the top 50 nationally by HoopScoopOnline.com.

Prior to UNO, Williams served as an assistant coach and recruiting coordinator at Texas A&M for two seasons (2004-05 and 2005-06) under head coach Billy Gillispie. Both of his recruiting classes with the Aggies were ranked among the best in the nation and featured some of the top-ranked talent at the prep level. The squad made its first NCAA Tournament appearance in 25 years in 2005-06 and the previous team posted the top turnaround in the



nation, improving its win total in 2004-05 by 14 games compared to 2003-04.

Williams spent four seasons (2000-01 through 2003-04) at Colorado State, serving as an assistant the first three seasons before being promoted to associate head coach in 2003-04. Two of his recruiting classes were ranked among the 40 best in the nation, including the 2003 group, which was tabbed No. 1 in the Mountain West

Conference. Colorado State made its first NCAA Tournament appearance in 13 years during his tenure, and HoopScoopOnline. com named him one of the top assistants in the country.

The Van Alstyne, Texas, native was previously an assistant at Northwestern State (1999-2000), Texas A&M-Kingsville (1998-99) and Texas-Arlington (1994-98). He earned a bachelor's degree in kinesiology from Oklahoma City University in 1994 before completing his master's work in the same field at Texas A&M-Kingsville in 1999.

Williams is married to the former Corey Norman and the couple has two daughters, Zera and Addyson, and two sons, Calvin and Mason.



DEVIN WILSON

Senior • Guard • 6-4 • 190 McKees Rocks, Pa. • Montour

BFG-A-% d Not Play	FT-A-%	O-D-T	A	TO Blk	Stl	Pts	
d Not Play							
d Not Play							
d Not Play							

CAREER HIGHS

Points

Career	26 vs Wake Forest (1/22/13)
ACC	26 vs Wake Forest (1/22/13)

Minutes Played

#11

Career	46 at Pittsburgh (2/8/14)
ACC	46 at Pittsburgh (2/8/14)

Field Goals Made

Career	7 at Notre Dame (1/19/14)
ACC	7 at Notre Dame (1/19/14)

Field Goal Attempts

Career	13 vs North Carolina (3/1/14)
ACC	13 vs North Carolina (3/1/14)

3-PT Field Goals Made

Career	3 vs Wake Forest (1/22/14)
ACC	3 vs Wake Forest (1/22/14)

3-PT Field Goal Attempts

Career	6 vs North Carolina (3/1/14)
ACC	6 vs North Carolina (3/1/14)

Free Throws Made

Career	11 vs Wake Forest (1/22/14)
ACC	11 vs Wake Forest (1/22/14)

Free Throw Attempts

Career 14 vs Wake Forest (1/22/14) ACC 14 vs Wake Forest (1/22/14)

Rebounds

Career	7 vs UNCG (12/28/13), vs MSU (11/30/14)
ACC	5, 2x, last at Miami (2/17/16)

Assists

Career	11, 3x, last vs Duke (2/25/15)
ACC	11 vs Duke (2/25/15)

Blocks

Career	1, 6x, last vs Morgan State (11/30/14))
ACC	1, 3x, last vs North Carolina (3/1/14)

Steals Ca

Career	3, 4x, last vs Wake Forest (1/13/16)
ACC	3, 4x, last vs Wake Forest (1/13/16)

Year	GP-GS	Min-Avg.	FGM-FGA -Pct.	3FG-FGA -Pct.	FTM-FTA -Pct.	Off. Def. Reb-Avg.	ΑΤΟ	<u>Blk Stl TP Avg.</u>
2013-14	31 31	1081 34.9	75 201 .373	14 45 .311	122 185 .659	15 85 100 3.2	148 90	5 25 286 9.2
2014-15	33 28	990 30.0	63 140 .450	8 27 .296	79 112 .705	13 84 97 2.9	140 63	2 29 213 6.5
2015-16	32 8	687 21.5	22 63 .349	5 19 .263	17 30 .567	5 52 57 1.8	70 32	1 24 66 2.1
TOTAL	96 67	2758 28.7	160 404 .396	27 101 .297	218 327 .667	33 221 254 2.6	358 185	8 78 565 5.9

Opponent MAINE HIGH POINT VMI vs. New Mexico# vs. Texas A&M# vs. Nebraska# at Michigan% UMES MISSISSIPPI THE CITADEL CHARLESTON SOUTHERN UMBC	Min	FG-A-%	3FG-A-% Did Not Play Did Not Play
istriction included a			
()))))			
ombe			
DUKE			Did Not Play
at NC State			Did Not Play
at Florida State			Did Not Play
SYRACUSE			Did Not Play
NOTRE DAME			Did Not Play
GEORGIA TECH			Did Not Play
at Clemson			Did Not Play
at North Carolina			Did Not Play
BOSTON COLLEGE			Did Not Play
at Virginia			Did Not Play
at Miami			Did Not Play
VIRGINIA			Did Not Play
at Pittsburgh			Did Not Play
at Louisville			Did Not Play
CLEMSON			Did Not Play
at Boston College			Did Not Play
MIAMI WAKE FOREST			Did Not Play

- Wooden Legacy (Fullerton, Calif.) ^ - Wooden Legacy (Fullerton, Calif.) % - Big 10/ACC Challenge;

2016-17: Did not play first semester ... Was a member of the Virginia Tech football team ... Rejoined the team for the Duke game, but has not played this season and will likely redshirt.

SETH ALLEN

R-Senior • Guard • 6-1 • 195 Woodbridge, Va.-Fredericksburg Christian/Maryland

Opponent	Min	FG-A-%	3FG-A-%	FT-A-%	O-D-T	Α	то	Blk	Stl	Pts
MAINE	24	4-7571	0-2000	0-0000	0-1-1	2	1	0	1	8
HIGH POINT	29	6-10600	3-4750	2-2-1.000	0-5-5	5	3	1	1	17
VMI	29	7-9-,778	0-0000	1-5200	0-1-1	5	2	0	0	15
vs. New Mexico#	13	3-4750	1-1-1.000	0-0000	0-0-0	0	2	0	1	7
vs. Texas A&M#	28	4-10400	2-6333	0-1000	0-2-2	2	2	0	0	10
vs. Nebraska#	22	3-6500	1-2500	2-2.1.000	0-4-4	4	5	0	2	9
at Michigan%	29	4-6667	2-3667	0-0000	0-2-2	1	3	0	1	10
UMES	31	4-7571	2-4500	1-2500	1-2-3	8	1	1	1	11
MISSISSIPPI	30	4-8500	0-2000	1-2500	0-2-2	3	3	0	1	9
THE CITADEL	27	3-9333	0-2000	0-1000	0-1-1	6	4	0	0	6
CHARLESTON SOUTHERN	27	3-7429	1-3333	5-5-1.000	0-5-5	2	3	0	1	12
UMBC	30	6-10600	4-7571	1-4250	1-5-6	4	1	0	0	17
DUKE	32	6-8750	0-0000	2-2-1.000	0-1-1	5	2	0	0	14
at NC State	21	2-6333	0-1000	1-3333	0-1-1	2	6	0	0	5
at Florida State			Did Not Play							
SYRACUSE	31	4-7571	2-2-1.000	1-1-1.000	0-2-2	5	1	1	1	11
NOTRE DAME	29	6-10600	3-6500	1-3333	0-1-1	1	2	0	0	16
GEORGIA TECH	29	6-9667	3-6500	2-2-1.000	0-0-0	2	3	0	0	17
at Clemson	37	6-10600	3-5600	2-2-1.000	0-3-3	6	1	1	1	17
at North Carolina	31	7-12583	3-6500	2-2-1.000	1-1-2	5	2	0	1	19
BOSTON COLLEGE	35	5-7714	2-4500	6-8750	0-6-6	4	1	0	0	18
at Virginia	40	5-14357	1-5200	3-4750	0-2-2	1	3	0	1	14
at Miami	23	4-9444	0-1000	2-3.667	0-0-0	3	3	0	2	10
VIRGINIA	41	6-14429	3-8375	5-6833	1-3-4	2	3	0	1	20
at Pittsburgh	25	2-5400	1-2500	3-4750	2-1-3	3	3	0	0	8
at Louisville	28	8-13615	6-8750	3-3-1.000	0-0-0	3	3	0	0	25
CLEMSON	19	3-5600	2-3667	0-0000	0-3-3	2	3	0	0	8
at Boston College	30	4-6667	1-3333	6-7857	0-3-3	3	8	0	3	15
MIAMI WAKE FOREST	33	3-5600	0-1000	6-6-1.000	0-2-2	4	4	0	0	12

- Wooden Legacy (Fullerton, Calif.) ^ - Wooden Legacy (Fullerton, Calif.) % - Big 10/ACC Challenge;

2016-17: Scored 17 points in the win over High Point, grabbing five rebounds and dishing out five assists ... Had 15 points in the win over VMI, with five assists ... Scored 10 points in the loss to Texas A&M ... Came off the bench to score 10 points in the win at Michigan ... Scored 11 points and tied a career-high with eight assists in the win over UMES ... Scored 12 points in the win over Charleston Southern ... Scored 17 points and handed out four assists in the win over UMBC ... Came off the bench to score 14 points in the win over Duke ... Was 6-8 from the field, with five assists ... Did not play at Florida State, after suffering an injury at NC State the previous game ... Returned to action in the win over Syracuse ... Played 31 minutes and had 11 points and five assists Came off the bench with 16 points in the loss to Notre Dame ... Scored 17 points in the win over Georgia Tech ... Led the Hokies to the win at Clemson, with 17 points and six assists ... Had a big steal with 1:31 remaining and a three-pointer in the final 30 seconds ... Led the Hokies with 19 points at UNC, plus five assists ... Led the Hokies with 18 points, six rebounds and four assists in the win over Boston College ... Scored 14 points at Virginia ... Scored 10 points at Miami ... Led the Hokies to the win over Virginia in Cassell Coliseum ... Scored 20 points and made the game-winning basket with 3.1 seconds remaining in the second overtime ... Hit a big three pointer in the final minute to give the Hokies win win at Pitt ... Scored a team, season-high of 25 points at Louisville, making a career-high six three-pointers ... Hit the game-winner with 3.8 seconds remaining to defeat Clemson ... Scored 15 points in the win at Boston College ... Scored 12 points in the home win over #25/25 Miami.

CAREER HIGHS

Points

Career	31 vs Miami (3/10/2016)
ACC	31 vs Miami (3/10/2016)

Minutes Played

Career	39, 2x, last at Syracuse (2/2/16)
ACC	41 vs Virginia (2/12/17)

Field Goals Made

Career	9 vs NC State (1/2/16)
ACC	9 vs NC State (1/2/16)

Field Goal Attempts

Career	19 vs NC State (1/2/16)
ACC	19 vs NC State (1/2/16)

3-PT Field Goals Made

Career	6 at Louisville (2/18/17)
ACC	6 at Louisville (2/18/17)

3-PT Field Goal Attempts

Career	9 vs UAB (11/28/15)
ACC	8, 2x, last at Louisville (2/18/17)

Free Throws Made

Career	17 vs Miami (3/10/2016)
ACC	17 vs Miami (3/10/2016)

Free Throw Attempts

Career	18 vs Miami (3/10/2016)
ACC	18 vs Miami (3/10/2016)

Rebounds

Career	7 vs Grambling State (12/19/15)
ACC	6, 2x, last vs Boston College (1/29/17)

Assists

Career	8, 2x, last time vs UMES (12/7/16)
ACC	8 at Notre Dame (1/20/16)

Blocks

Career	1, 10x, last at Clemson (1/22/17)
ACC	1, 8x, last at Clemson (1/22/17)

Career	4 at Boston College (2/23/16)
ACC	4 at Boston College (2/23/16)

Year	GP-GS	Min-Avg.	FGM-FGA -Pct.	3FG-FGA -Pct.	FTM-FTA -Pct.	Off. Def. Reb-Avg.	ΑΤΟ	<u>Blk Stl TP Avg.</u>
2015-16	35 16	985 28.1	150 381 .394	44 157 .280	170 219 .776	9 97 106 3.0	88 102	9 33 514 14.7
2016-17	28 4	803 28.7	128 233 .549	46 97 .474	58 80 .725	6 59 65 2.3	93 78	4 19 360 12.9
TOTAL	63 20	1788 28.4	278 614 .453	90 254 .354	228 299 .763	18 156 171 2.7	181 180	13 52 874 13.9



ZACH LeDAY

R-Senior - Forward - 6-7 - 235 Dallas, Texas • The Colony/South Florida

Opponent	Min	FG-A-%	3FG-A-%	FT-A-%	O-D-T	Α	то	Blk	Stl	Pts
MAINE	26	8-13615	0-1000	4-4-1.000	5-7-12	2	2	0	0	20
HIGH POINT	22	5-8625	0-1000	2-3667	0-5-5	1	0	0	1	12
VMI	31	7-11636	0-0000	9-14643	3-9-12	2	0	1	0	23
vs. New Mexico#	31	6-10600	1-2500	3-3-1.000	0-3-3	2	4	1	3	16
vs. Texas A&M#	35	4-11364	0-2000	0-0000	2-3-5	0	1	1	1	8
vs. Nebraska#	34	7-18389	0-3000	5-9556	3-6-9	4	1	3	1	19
at Michigan%	25	5-8625	0-0000	8-9889	2-4-6	0	2	1	1	18
UMES	26	7-10700	0-1000	9-9-1.000	3-3-6	1	0	0	1	23
MISSISSIPPI	30	5-13385	1-4250	4-8500	3-4-7	0	2	0	0	15
THE CITADEL	25	4-11364	0-0000	8-9889	5-4-9	1	3	2	0	16
CHARLESTON SOUTHERN	25	5-11455	0-0000	4-4-1.000	4-3-7	2	1	0	0	14
UMBC	29	5-12417	0-0000	4-5800	5-4-9	4	1	3	0	14
DUKE	31	3-5600	0-0000	5-9556	2-5-7	0	1	2	0	11
at NC State	37	5-12417	3-6500	3-4750	2-4-6	2	1	0	1	16
at Florida State	32	8-11727	0-1000	3-3-1.000	4-3-7	1	2	1	1	19
SYRACUSE	35	9-13692	1-2500	3-6500	0-6-6	1	0	0	0	22
NOTRE DAME	31	5-11455	0-1000	0-0000	3-5-8	2	3	1	1	10
GEORGIA TECH	29	6-10600	0-1000	5-7714	3-2-5	1	2	1	0	17
at Clemson	29	5-12417	1-4250	5-5-1.000	1-4-5	2	2	1	0	16
at North Carolina	23	5-9556	1-2500	1-1-1.000	0-3-3	0	4	1	0	12
BOSTON COLLEGE	28	5-8625	1-2500	6-8750	0-3-3	1	2	0	1	17
at Virginia	29	3-6500	0-2000	6-8750	2-4-6	0	2	0	0	12
at Miami	30	4-6667	0-0000	2-4500	1-9-10	2	4	0	0	10
VIRGINIA	24	3-7429	0-0000	5-5-1.000	3-3-6	0	2	2	0	11
at Pittsburgh	31	4-11364	0-0000	2-2-1.000	3-8-11	1	1	3	2	10
at Louisville	30	4-8500	0-0000	10-11909	4-5-9	3	3	0	0	18
CLEMSON	33	7-15467	1-2500	4-5800	2-6-8	0	1	3	0	19
at Boston College	25	7-9778	0-0000	4-5800	1-6-7	0	4	0	0	18
MIAMI	27	1-4250	0-0000	5-8625	1-6-7	0	2	0	0	7
WAKE FOREST										

- Wooden Legacy (Fullerton, Calif.) ^ - Wooden Legacy (Fullerton, Calif.) % - Big 10/ACC Challenge;

2016-17: Recorded his 13th career double-double with 20 points and 12 rebounds in the season-opener against Maine ... Scored 12 points in the win over High Point ... Recorded his second double-double of the season with 23 points and 12 assists in the win over VMI ... Scored 16 points in the win over New Mexico ... Scored 19 points and grabbed nine rebounds in the win over Nebraska ... Scored 18 points to lead the Hokies to the win at Michigan ... Led the Hokies with 23 points in the win over UMES ... Scored 15 points in the win over Ole Miss ... Scored 16 points and grabbed nine rebounds in the win over The Citadel ... Scored 14 points in the win over Charleston Southern ... Scored 14 points, grabbed nine rebounds, handed out four assists and had three blocked shots in the win over UMBC .. Scored 11 points in the win over Duke ... Earned first start of the season at NC State, scoring 16 points and grabbing six rebounds ... Got the start and scored 19 points and grabbed seven rebounds at Florida State ... Led the Hokies with 22 points in the win over Syracuse ... Scored 10 points against Notre Dame ... Scored 17 points in the win over Georgia Tech ... Scored 16 points in the win at Clemson ... Scored 12 points at UNC ... Scored 17 points in the win over Boston College ... Scored 12 points at Virginia ... Recorded his third double-double of the season with 10 points and 10 rebounds at Miami ... Scored 11 points in the win over Virginia ... Recorded his fourth double-double of the season with 10 points and 11 rebounds in the win at Pitt ... Scored 18 points and grabbed nine rebounds at Louisville ... Led the Hokies with 19 points in the home win over Clemson ... Led the Hokies with 18 points and seven rebounds in the win at Boston College.

CAREER HIGHS

Points

Career	29 vs Princeton (3/16/16)
ACC	22, 3x, last vs. Syracuse (1/10/17)

Minutes Played

#32

Career	41 vs NC State (1/2/16)
ACC	41 vs NC State (1/2/16)

Field Goals Made

Career	10, 2x, last vs. Princeton (3/16/16)
ACC	9 vs. Syracuse (1/10/17)

Field Goal Attempts

Career	18 vs. Nebraska (11/27/16)
ACC	15, 3x, last vs. Clemson (2/21/17)

3-PT Field Goals Made

Career	4 vs Wake Forest (1/13/16)
ACC	4 vs Wake Forest (1/13/16)

3-PT Field Goal Attempts

Career	6 at NC State (1/4/17)
ACC	6 at NC State (1/4/17)

Free Throws Made

Career	10, 2x, last at Louisville (2/18/17)
ACC	10 at Louisville (2/18/17)

Free Throw Attempts

Career	14, 2x last vs VMI (11/19/16)
ACC	12 at Wake Forest (2/28/16)

Rebounds

Career	15 vs Alabama State (11/14/15)
ACC	12, 2x, last vs Clemson (2/6/16)

Assists

Career	5 vs Florida State (3/9/16)
ACC	5 vs Florida State (3/9/16)

Blocks

Career	5 vs Florida State (3/9/16)
ACC	5 vs Florida State (3/9/16)

Career	3, 2x, last vs Nebraska (11/27/16)
ACC	3 vs Florida State (2/20/16)

Year	GP-GS	Min-Avg.	FGM-FGA -Pct.	3FG-FGA -Pct.	FTM-FTA -Pct.	Off. Def. Reb-Avg.	ΑΤΟ	<u>Blk Stl TP Avg.</u>
2015-16	35 32	1078 30.8	181 379 .478	21 59 .356	160 210 .762	102 173 275 7.9	48 57	58 27 543 15.5
2016-17	29 4	843 29.1	152 293 .519	10 37 .270	129 168 .768	67 137 204 7.0	35 53	27 15 443 15.3
TOTAL	64 36	1921 30.0	333 672 .496	31 96 .323	289 378 .765	169 310 479 7.5	83 110	85 42 986 15.4

JOHNNY HAMILTON #22

Senior • Center • 7-0 • 230 Rio Claro, Trinidad & Tobago • St. Augustine/ Jacksonville College

Opponent	Min	FG-A-%	3FG-A-%	FT-A-%	0-D-T	Α	то	Blk	Stl	Pts
MAINE	3	0-0000	0-0000	0-0000	0-0-0	0	0	0	0	0
HIGH POINT	16	4-4-1.000	0-0000	1-4250	2-1-3	0	0	1	2	9
VMI			Did Not Play							
vs. New Mexico#	2	0-0000	0-0000	2-2-1.000	1-0-1	0	0	0	0	2
vs. Texas A&M#			Did Not Play							
vs. Nebraska#			Did Not Play							
at Michigan%			Did Not Play							
UMES			Did Not Play							
MISSISSIPPI			Did Not Play							
THE CITADEL			Did Not Play							
CHARLESTON SOUTHER	N		Did Not Play							
UMBC			Did Not Play							
DUKE			Did Not Play							
at NC State			Did Not Play							
at Florida State			Did Not Play							
SYRACUSE			Did Not Play							
NOTRE DAME			Did Not Play							
GEORGIA TECH			Did Not Play							
at Clemson			Did Not Play							
at North Carolina			Did Not Play							
BOSTON COLLEGE			Did Not Play							
at Virginia			Did Not Play							
at Miami			Did Not Play							
VIRGINIA			Did Not Play							
at Pittsburgh			Did Not Play							
at Louisville			Did Not Play							
CLEMSON			Did Not Play							
at Boston College			Did Not Play							
MIAMI			Did Not Play							
WAKE FOREST										

- Wooden Legacy (Fullerton, Calif.) ^ - Wooden Legacy (Fullerton, Calif.) % - Big 10/ACC Challenge;

2016-17: Scored a career-high nine points in the win over High Point, tying a career-high with 16 minutes played and recording his first two career steals ... Will miss the remainder of the season due to a torn flexor tendon in the left thumb.

CAREER HIGHS

Points

 Career
 9 vs High Point (11/15/16)

 ACC
 2 at Wake Forest (2/28/16)

Minutes Played

Career 16 vs VMI (11/21/15), vs HPU (11/15/16) ACC 6 vs Florida State (2/20/16)

Field Goals Made

Career 4 vs JSU (11/18/15), vs HPU (11/15/16) ACC 1 at Wake Forest (2/28/16)

Field Goal Attempts

Career 4, 4x, last vs High Point (11/15/16) ACC 1, 2x, last at Wake Forest (2/28/16)

3-PT Field Goals Made

Career N/A ACC N/A

3-PT Field Goal Attempts

Career N/A ACC N/A

Free Throws Made

Career 2, 3x, last vs New Mexico (11/24/16) ACC N/A

Free Throw Attempts

Career 5 vs North Carolina A&T (11/24/15) ACC N/A

Rebounds

Career 11 vs VMI (11/21/15) ACC 2 at Wake Forest (2/28/16)

Assists

Career	1, 4x, last at Florida State (2/20/26)
ACC	1 at Florida State (2/20/26)

Blocks

Career 3, 3x, last vs Iowa State (11/27/15) ACC 1 at Wake Forest (2/28/16)

Steals

Career 2 vs High Point (11/15/16) ACC N/A

Year	GP-	GS	Min-	Avg.	FGM-I	FGA -Pct.	3FG-F	GA -Pct.	FTM-	FTA	-Pct.	Off.	Def. I	Reb-	Avg.	Α	то	Blk	Stl	TP	Avg.
2015-16	17	4	124	7.3	13	25 .520	0	0.000	5	13	.385	19	18	37	2.2	4	6	16	0	31	1.8
2016-17	3	0	21	7.0	4	41.000	0	0.000	3	6	.500	3	1	4	1.3	0	0	1	2	11	3.7
TOTAL	20	4	145	7.3	17	29.586	0	0.000	8	19	.421	22	19	41	2.1	4	6	17	2	42	2.1

JUSTIN BIBBS

Junior • Guard • 6-5 • 220 Dayton, Ohio • Montverde Academy (Fla.)

Opponent	Min	FG-A-%	3FG-A-%	FT-A-%	O-D-T	Α	то	Blk	Stl	Pts
MAINE	31	2-11182	2-5400	0-0000	1-1-2	3	1		0	6
HIGH POINT	20	2-6333	1-4250	2-2-1.000	0-3-3	3	0	ŏ	ŏ	7
VMI	37	5-7714	3-5600	0-0000	0-2-2	1	3	ŏ	ŏ	13
vs. New Mexico#	25	5-10500	3-6500	0-0000	0-1-1	2	1	ŏ	1	13
vs. Texas A&M#	28	0-4000	0-2000	2-2-1.000	0-1-1	2	0	0	1	2
vs. Nebraska#	27	2-5400	2-3667	2-2-1.000	0-3-3	0	1	Ō	Ó	8
at Michigan%	36	2-6333	2-5400	4-4-1.000	0-3-3	0	2	0	0	10
UMES	34	4-9444	2-5400	0-0000	2-2-4	1	0	0	1	10
MISSISSIPPI	26	3-8375	3-7429	0-0000	0-2-2	1	1	0	0	9
THE CITADEL	27	6-8750	2-2-1.000	0-0000	1-2-3	3	1	0	0	14
CHARLESTON SOUTHERN	16	0-6000	0-5000	0-0000	0-3-3	0	2	0	0	0
UMBC	21	1-7143	0-3000	0-0000	0-3-3	2	0	1	0	2
DUKE	24	6-9667	4-5800	2-2-1.000	0-1-1	1	1	1	2	18
at NC State	31	1-5200	1-3333	0-0000	0-6-6	2	2	0	0	3
at Florida State	38	2-9222	0-3000	0-0000	0-2-2	1	3	0	1	4
SYRACUSE	37	5-13385	2-6333	6-8750	0-7-7	3	2	0	0	18
NOTRE DAME	34	2-8250	0-3000	0-1000	1-1-2	1	1	0	1	4
GEORGIA TECH	38	3-8375	3-8375	0-0000	0-3-3	4	3	0	0	9
at Clemson	30	3-7429	1-3333	2-2-1.000	3-1-4	1	2	0	0	9
at North Carolina	32	2-6333	2-6333	1-2500	0-0-0	1	0	1	1	7
BOSTON COLLEGE	32	6-9667	4-5800	2-2-1.000	0-3-3	3	0	0	0	18
at Virginia	15	1-4250	1-3333	2-3667	1-0-1	0	1	0	0	5
at Miami	29	2-4500	2-4500	0-0000	0-1-1	0	0	0	0	6
VIRGINIA	46	6-9667	4-6667	0-3000	0-6-6	0	1	0	0	16
at Pittsburgh	38	4-14-286	3-9333	0-0000	1-2-3	2	0	0	0	11
at Louisville	32	4-7571	3-5600	0-0000	1-1-2	2	1	0	0	11
CLEMSON	37	4-10400	4-7571	0-0000	0-2-2	5	0	0	0	12
at Boston College	27	4-6667	4-6667	1-1-1.000	0-4-4	2	1	0	0	13
MIAMI WAKE FOREST	38	2-4500	1-3333	0-0000	0-5-5	0	0	0	0	5

- Wooden Legacy (Fullerton, Calif.) ^ - Wooden Legacy (Fullerton, Calif.) % - Big 10/ACC Challenge;

2016-17: Scored 13 points in the win over VMI ... Followed that with 13 points in the win over New Mexico ... Scored 10 points in the win at Michigan ... Scored 10 point in the win over UMES ... Scored 14 points in the win over The Citadel ... Led the Hokies with 18 points in the win over Duke ... Scored 18 points and grabbed seven rebounds in the win over Syracuse ... Scored nine points on three, thre-pointers in the win over Georgia Tech ... Led the Hokies with 18 points in the win over Boston College, making 4-of-5 three-pointers ... Scored 16 points in the win over Virginia ... Made 4-6 three-point attempts ... Scored 11 points in the win at Pitt ... Scored 11 points at Louisville ... Scored 12 points on 4-of-7 from beyond the arc in the home win over Clemson ... Scored his 1,000th career point in the win at Boston College ... Scored 13 points on 4-of-6 from the field.

CAREER HIGHS

Points

Career	32 vs Wake Forest (1/13/16)
ACC	32 vs Wake Forest (1/13/16)

Minutes Played

#10

Career	46 vs Virginia (2/12/17)
ACC	46 vs Virginia (2/12/17)

Field Goals Made

Career	12 vs Wake Forest (1/13/16)
ACC	12 vs Wake Forest (1/13/16)

Field Goal Attempts

Career	18, 2x, last vs Wake Forest (1/13/16)
ACC	18, 2x, last vs Wake Forest (1/13/16)

3-PT Field Goals Made

Career	7 vs Grambling State (12/19/15)
ACC	4, 7x, last at Boston College (2/25/17)

3-PT Field Goal Attempts

10, 2x, last at Syracuse (2/2/16) Career ACC 10 at Syracuse (2/2/16)

Free Throws Made

Career 8 vs VMI (12/22/14) ACC 6 vs. Syracuse (1/10/17)

Free Throw Attempts

10 vs VMI (12/22/14) Career ACC 8 vs. Syracuse (1/10/17)

Rebounds

Career	11, 2x, last at Syracuse (2/2/16)
ACC	11, 2x, last at Syracuse (2/2/16)

Assists

Career	5 vs. Clemson (2/21/17)
ACC	5 vs. Clemson (2/21/17)

Blocks

ACC

Career 1 vs The Citadel (12/20/14) N/A

Career	3 vs Wake Forest (1/13/16)
ACC	3 vs Wake Forest (1/13/16)

Year	GP-GS	Min-Avg.	FGM-FGA -Pct.	3FG-FGA -Pct.	FTM-FTA -Pct.	Off. Def. Reb-Avg.	ΑΤΟ	<u>Blk Stl TP Avg.</u>
2014-15	29 20	863 29.8	119 279 .427	45 109 .413	49 75 .653	10 77 87 3.0	52 56	1 11 332 11.4
2015-16	35 34	1137 32.5	146 311 .469	76 169 .450	43 59 .729	13 104 117 3.3	36 40	0 13 411 11.7
2016-17	29 29	886 30.6	89 219 .406	59 137 .431	26 34 .765	11 71 82 2.8	46 30	3 8 263 9.1
TOTAL	93 83	2886 31.0	354 809 .438	180 415 .434	118 168 .702	34 252 286 3.1	134 126	4 32 1006 10.8

TY OUTLAW

r-Junior - Guard/Forward - 6-6 - 215 Roxboro, N.C. - Person County/Lee College

Opponent	Min	FG-A-%	3FG-A-%	FT-A-%	0-D-T	Α	то	Blk	Stl	Pts
MAINE	15	0-5000	0-2000	1-2500	1-2-3	0	1	0	0	1
HIGH POINT	10	2-4500	2-3667	0-0000	0-2-2	0	1	0	0	6
VMI	8	2-3667	2-3667	0-0000	0-2-2	0	0	1	0	6
vs. New Mexico#	11	0-3000	0-2000	2-2-1.000	0-3-3	1	0	0	0	2
vs. Texas A&M#	11	2-3667	2-3667	2-2-1.000	0-1-1	0	0	0	0	8
vs. Nebraska#	12	1-2500	1-2500	0-0000	0-2-2	0	1	0	0	3
at Michigan%	8	0-0000	0-0000	0-0000	0-2-2	0	0	0	0	0
UMES	12	1-3333	1-3333	0-0000	1-0-1	0	0	0	0	3
MISSISSIPPI	2	1-2500	1-2500	0-0000	0-1-1	0	0	0	0	3
THE CITADEL	15	5-7714	4-6667	0-0000	0-7-7	0	0	1	0	14
CHARLESTON SOUTHERN	14	1-3333	1-3333	0-0000	1-4-5	0	0	0	0	3
UMBC	17	1-5200	0-4000	0-0000	0-0-0	0	1	0	1	2
DUKE	13	0-1000	0-1000	0-0000	0-2-2	1	1	0	0	0
at NC State	18	3-5600	3-5600	0-0000	0-1-1	0	2	1	2	9
at Florida State	21	2-6333	0-3000	0-0000	0-3-3	0	1	1	1	4
SYRACUSE	9	1-5200	0-2000	0-0000	1-1-2	0	0	1	0	2
NOTRE DAME	2	0-0000	0-0000	0-0000	0-1-1	0	1	0	0	0
GEORGIA TECH	11	0-3000	0-2000	0-0000	0-4-4	0	0	1	0	0
at Clemson	12	3-3-1.000	2-2-1.000	0-0000	0-4-4	0	0	0	0	8
at North Carolina	20	1-4250	1-4250	0-0000	0-5-5	1	1	0	1	3
BOSTON COLLEGE	12	3-5600	3-4750	0-0000	0-1-1	0	1	1	0	9
at Virginia	18	2-5400	1-4250	0-0000	0-1-1	0	1	1	0	5
at Miami	10	0-1000	0-1000	0-0000	0-0-0	0	0	0	0	0
VIRGINIA	14	1-4250	0-3000	0-0000	1-0-1	1	0	1	0	2
at Pittsburgh	22	1-3333	1-3333	0-0000	1-1-2	0	1	0	1	3
at Louisville	35	7-8875	5-6833	0-0000	0-7-7	1	0	1	0	19
CLEMSON	36	3-7429	2-5400	0-0000	1-1-2	1	0	0	2	8
at Boston College	38	5-6833	5-5-1.000	1-2500	1-6-7	1	0	0	1	16
MIAMI	38	8-11727	8-10800	0-0000	0-4-4	2	0	0	0	24
WAKE FOREST										

- Wooden Legacy (Fullerton, Calif.) ^ - Wooden Legacy (Fullerton, Calif.) % - Big 10/ACC Challenge;

2016-17: Made his Virginia Tech debut in the win over Maine ... Missed the 2015-16 season with health issues ... Recorded a career-high 14 points and seven rebounds in the win over The Citadel ... Had nine points at NC State and played a career-high 21 minutes at Florida State ... Earned first career start in the win over Georgia Tech ... Started and scored eight points at Clemson, hitting all three of his shots and both of his three-point attempts ... Sent the Virginia game into over-time with a put-back with 1 second remaining ... Had a career-best game at Louisville ... Scored a career-high 19 points and tied a career-high with seven rebounds ... Was 7-of-8 from the field, including 5-of-6 from three-point territory ... Also played a career-high 35 minutes ... Scored eight points and tied a career-high with two steals in career-high 36 minutes of action in the home win over Clemson ... Scored 16 points on 5-of-5 form three-point range and tied a career-high 38 minutes in the win at Boston College ... Set a new school record with eight made three-pointers in the win over No. 25/25 Miami ... Set a new career-high with 24 points and two assists.

CAREER HIGHS

Points

Career 24 vs. Miami (2/27/17) ACC 24 vs. Miami (2/27/17)

Minutes Played

 Career
 38, 2x, last vs. Miami (2/27/17)

 ACC
 38, 2x, last vs. Miami (2/27/17)

Field Goals Made

Career 8 vs. Miami (2/27/17) ACC 8 vs. Miami (2/27/17)

Field Goal Attempts

Career 11 vs. Miami (2/27/17) ACC 11 vs. Miami (2/27/17)

3-PT Field Goals Made

Career 8 vs. Miami (2/27/17) ACC 8 vs. Miami (2/27/17)

3-PT Field Goal Attempts

Career 10 vs. Miami (2/27/17) ACC 10 vs. Miami (2/27/17)

Free Throws Made

 Career
 2, 3x last vs Texas A&M (11/25/16)

 ACC
 1 at Boston College (2/25/17)

Free Throw Attempts

Career2, 4x last at Boston College (2/25/17)ACC2 at Boston College (2/25/17)

Rebounds

Career	7, 3x, last at Boston College (2/25/17)
ACC	7, 2x, last at Boston College (2/25/17)

Assists

Career 2 vs. Miami (2/27/17) ACC 2 vs. Miami (2/27/17)

Blocks

Career 1, 11x, last at Boston College (2/25/17) ACC 1, 9x, last at Boston College (2/25/17)

Career	2, 2x, last vs. Clemson (2/21/17)
ACC	2, 2x, last vs. Clemson (2/21/17)

Year	GP-GS	Min-Avg.	FGM-FGA -Pct.	3FG-FGA -Pct.	FTM-FTA -Pct.	Off. Def. Reb-Avg.	ΑΤΟ	<u>Blk Stl TP Avg.</u>
2016-17	29 10	464 16.0	56 117 .479	45 93 .484	6 8.750	8 68 76 2.6	9 13	10 9 163 5.6



AHMED HILL

r-Sophomore • Guard • 6-5 • 195 Augusta, Ga. • Aquinas

							_				
Opponent	Min	FG-A-%	3FG-A-%	FT-A-%	O-D-T	Α	то	Blk	Stl	Pts	
MAINE	30	5-11455	3-6500	1-1-1.000	0-3-3	1	1	0	0	14	
HIGH POINT	34	7-12583	6-11545	0-2000	0-3-3	4	0	0	2	20	
VMI	19	2-6333	1-4250	1-3333	0-0-0	0	0	0	0	6	
vs. New Mexico#	31	6-11545	3-7429	3-3-1.000	0-2-2	3	0	0	0	18	
vs. Texas A&M#	29	6-14429	6-11545	0-0000	0-5-5	0	0	1	1	18	
vs. Nebraska#	34	3-8375	1-3333	5-6833	0-1-1	1	2	0	0	12	
at Michigan%	21	3-8375	1-3333	0-0000	2-2-4	0	3	0	0	7	
UMES	30	1-6167	1-5200	1-2500	0-4-4	2	3	0	0	4	
MISSISSIPPI	34	5-10500	3-6500	7-10700	3-6-9	3	1	0	1	20	
THE CITADEL	33	8-12667	4-6667	2-2-1.000	0-8-8	4	2	0	0	22	
CHARLESTON SOUTHERN	32	5-12417	2-6333	8-8-1.000	0-2-2	1	0	1	0	20	
UMBC	32	6-11545	3-8375	3-5600	0-5-5	1	0	1	2	18	
DUKE	36	6-15400	2-4500	3-5600	1-2-3	2	1	0	0	17	
at NC State	33	5-11455	4-10400	3-4750	0-1-1	2	2	0	0	17	
at Florida State	37	5-10500	3-5600	3-6500	1-5-6	0	3	1	0	16	
SYRACUSE	35	4-11364	3-7429	2-2-1.000	1-3-4	3	1	0	0	13	
NOTRE DAME	28	1-5200	0-2000	0-0000	0-4-4	0	1	0	0	2	
GEORGIA TECH	19	2-7286	0-4000	0-0000	0-0-0	1	1	0	0	4	
at Clemson	24	4-7571	1-3333	2-2-1.000	0-3-3	0	0	0	1	11	
at North Carolina	18	1-5200	0-3000	1-3333	0-1-1	0	0	0	0	3	
BOSTON COLLEGE	23	2-3667	1-1-1.000	5-6833	0-3-3	1	2	0	0	10	
at Virginia	24	1-5200	0-3000	0-0000	0-1-1	0	2	0	0	2	
at Miami	32	3-9333	1-5200	5-5-1.000	1-4-5	1	2	0	0	12	
VIRGINIA	44	3-9333	0-4000	3-4750	0-6-6	1	3	0	0	9	
at Pittsburgh	37	5-9556	3-6500	4-4-1.000	0-3-3	0	1	0	0	17	
at Louisville	32	4-7571	2-4500	1-3333	0-3-3	3	0	0	0	11	
CLEMSON	34	5-6833	2-2-1.000	0-0000	0-2-2	1	1	0	0	12	
at Boston College	27	5-6833	1-2500	1-1-1.000	0-1-1	0	2	1	0	12	
MIAMI	31	2-7286	1-5200	2-4500	0-0-0	2	0	Ó	1	7	
WAKE FOREST											
CLEMSON at Boston College MIAMI	34 27	5-6833 5-6833	2-2-1.000 1-2500	0-0000 1-1-1.000	0-2-2 0-1-1	1 0	1 2	0 1	0	12 12	

- Wooden Legacy (Fullerton, Calif.) ^ - Wooden Legacy (Fullerton, Calif.) % - Big 10/ACC Challenge;

2016-17: Returned to action in the win over Maine after missing last season with a knee injury ... Started and scored 14 points ... Scored a career-high 20 points in the win over High Point, making a career-high six three-pointers and dishing out a career-high four assists ... Scored 18 points in the win over New Mexico ... Scored 18 points against Texas A&M, tying a career-high with six made three-pointers ... Scored all 2 of his points in the second half to help Tech record a come-from-behind win over Nebraska ... Led the Hokies with 20 points and nine rebounds in the win over Ole Miss ... Led the Hokies with 22 points in the win over The Citadel ... Also had eight rebounds and four assists ... Scored 10 points to lead the Hokies to the win over Charleston Southern ... Scored 17 points in the win over Duke ... Led the Hokies with 17 points at NC State ... Scored 16 points at Florida State ... Scored 13 points in the win over Syracuse ... Scored 11 points at Clemson ... Scored 10 points at Louisville Scored 12 points at Miami ... Led the Hokies with 17 points in the win at Pitt ... Scored 11 points at Louisville ... Scored 12 points on 5-of-6 from the field (2-2 from three-point range(=) in the home win over Clemson.

CAREER HIGHS

Points

C A

Career	22 vs The Citadel (12/17/16)
ACC	19 vs Florida State (2/7/15)

Minutes Played

#13

Career 43 vs Pitt (1/27/15) ACC 43 vs Pitt (1/27/15)

Field Goals Made

Career	8 vs The Citadel (12/17/16)
ACC	6, 3x, last vs Duke (12/31/16)

Field Goal Attempts

Career	14, 2x last vs Texas A&M (11/25/16)
ACC	14 vs Notre Dame (1/22/15)

3-PT Field Goals Made

Career	6, 2x last vs Texas A&M (11/25/16)
ACC	4, 2x, last at NC State (1/4/17)

3-PT Field Goal Attempts

Career	11 vs High Point (11/15/16)
ACC	10 at NC State (1/4/17)

Free Throws Made

Career	8 vs PC (12/27/14)
ACC	5, 4x, last at Miami (2/8/17)

Free Throw Attempts

Career 11 vs PC (12/27/14) ACC 7 vs Pitt (1/27/15)

Rebounds

Career 9, 2x, last vs Ole Miss (12/11/16) ACC 8 vs Pitt (1/27/15)

Assists

Career	4, 4x, last vs The Citadel (12/17/16)
ACC	4 vs Notre Dame (1/22/15)

Blocks

Career	1, 9x, last at Boston College (2/25/17)
ACC	1, 4x, last at Boston College (2/25/17)

Career	3 at North Carolina (1/18/15)
ACC	3 at North Carolina (1/18/15)

Year	GP-GS	Min-Avg.	FGM-FGA -Pct.	3FG-FGA -Pct.	FTM-FTA -Pct.	Off. Def. Reb-Avg.	Α ΤΟ	Blk Stl TP Avg.
2014-15	33 30	978 29.6	99 248 .399	32 83 .386	58 84 .690	35 87 122 3.7	51 51	4 15 288 8.7
2015-16		Redsh	irted					
2016-17	29 25	873 30.1	115 253 .455	58 146 .397	66 91 .725	9 83 92 3.3	37 34	5 8 354 12.2
TOTAL	62 55	1851 29.9	214 501 .427	90 229 .393	124 175 .709	44 170 214 3.5	88 85	9 23 642 10.4

KERRY BLACKSHEAR JR. #24

FT-A-% O-D-T A TO Blk Stl

Sophomore • Forward • 6-10 • 240 Orlando, Fla. • Maynard Evans

3FG-A-%

Did Not Play

	-		
10	16	М	
	12		
		Λ.,	
0	v	NIL.	

Opponent MAINE HIGH POINT VMI vs. New Mexico# vs. Texas A&M# vs. Nebraska# at Michigan% UMES MISSISSIPPI

UMBC

DUKE

SYRACUSE

at Virginia

at Miami

VIRGINIA

CLEMSON

MIAMI

Did Not Play **Did Not Play** Did Not Play Did Not Play THE CITADEL Did Not Play CHARLESTON SOUTHERN Did Not Play Did Not Play **Did Not Play** Did Not Play at NC State at Florida State Did Not Play Did Not Play NOTRE DAME Did Not Play **GEORGIA TECH** Did Not Play at Clemson Did Not Play at North Carolina BOSTON COLLEGE Did Not Play at Pittsburgh Did Not Play at Louisville **Did Not Play** Did Not Play at Boston College Did Not Play Did Not Play WAKE FOREST

Min

FG-A-%

- Wooden Legacy (Fullerton, Calif.) ^ - Wooden Legacy (Fullerton, Calif.) % - Big 10/ACC Challenge;

2016-17: Has not played this season due to a leg injury ... Timetable for his return is not set ... Likely to seek a medical redshirt for the 2016-17 season.

CAREER HIGHS

Points

Pts

Career	13 vs Radford (12/9/15)
ACC	12, 2x, last vs North Carolina (/24/16)

Minutes Played

Career 36 vs Grambling State (12/19/15) ACC 32 vs Virginia (1/4/16)

Field Goals Made

6 vs Radford (12/9/15), at BYU (3/18/16) Career ACC 6 at Duke (1/9/16)

Field Goal Attempts

Career 12 at Duke (1/9/16) ACC 12 at Duke (1/9/16)

3-PT Field Goals Made

1, 2s, last vs NC State (1/2/16) Career ACC 1 vs NC State (1/2/16)

3-PT Field Goal Attempts

Career 3, 2x, last vs Grambling State (12/19/15) ACC 2, 2x, last at Duke (1/9/16)

Free Throws Made

Career 6 at Georgia Tech (1/16/16) ACC 6 at Georgia Tech (1/16/16)

Free Throw Attempts

Career 7, 2x, last vs North Carolina (1/24/16) ACC 7, 2x, last vs North Carolina (1/24/16)

Rebounds

Career 12 vs Grambling State (12/19/15) ACC 8, 2x, last at Miami (2/17/16)

Assists

Career	3, 2x, last vs Miami (3/10/16)
ACC	3, 2x, last vs Miami (3/10/16)

Blocks

ACC

Career 2 at Syracuse (2/2/16), at BYU (3/18/16) 2 at Syracuse (2/2/16)

Career	2 vs Virginia (1/4/16)
ACC	2 vs Virginia (1/4/16)

Year	GP-	GS	Min-Avg.	FGM-FGA -Pct.	3FG-FGA -Pct.	FTM-FTA -Pct.	Off. Def. Reb-Avg.	ΑΤΟ	Blk Stl TP Avg.
2015-16	35	5	671 19.5	83 150 .553	4 17 .235	48 86 .558	59 97 156 4.5	20 35	15 17 218 6.2
2016-17									
TOTAL	35	5	671 19.5	83 150 .553	4 17.235	48 86 .558	59 97 156 4.5	20 35	15 17 218 6.2

CHRIS CLARKE

Sophomore • Guard/Forward • 6-6 • 205 Virginia Beach, Va. • Cape Henry Collegiate

0					0.D.T	•	то	DII.	641	D1 -
Opponent MAINE	Min	FG-A-%	3FG-A-%	FT-A-%	O-D-T 0-9-9	A	то	Blk	Sti	Pts
HIGH POINT	24 26	4-5800 3-4750	1-1-1.000 0-0000	3-4750 3-5600	0-9-9 1-4-5	2 6	2 2	0	1 1	12 9
VMI	26 36	3-4750 6-9667	0-0000	3-5600	1-4-5	5	2	1	1	13
vs. New Mexico#	27	4-8500	0-2000	0-0000	3-6-9	4	0	1		8
vs. Texas A&M#	27		0-2000 0-1000		3-6-9 2-7-9	4	2	0	1 1	8
		1-6167		1-2500	2-7-9 0-4-4	3 1	2	0		
vs. Nebraska#	23	2-2-1.000	1-1-1.000	2-3667		3	1	0	0 0	7 9
at Michigan%	30	3-5600	0-0000	3-3-1.000	0-6-6	3	2			
UMES	20	2-4500	0-0000	1-1-1.000	1-7-8	-		0	2	5
MISSISSIPPI	33	4-6667	1-1-1.000	3-6500	1-4-5	5	2	0	3	12
THE CITADEL	29	6-9667	0-0000	1-3333	1-11-12	10	2	0	2	13
CHARLESTON SOUTHERN		6-8750	0-0000	5-8625	3-8-11	2	3	1	3	17
UMBC	33	9-12750	0-0000	4-5800	1-11-12	2	2	1	2	22
DUKE	16	5-5-1.000	0-0000	3-6500	1-5-6	2	1	0	0	13
at NC State	32	5-12417	0-1000	5-8625	1-3-4	5	4	0	3	15
at Florida State	39	7-15467	0-0000	8-11727	3-5-8	1	2	0	2	22
SYRACUSE	33	5-6833	0-0000	7-10700	4-3-7	6	2	0	1	17
NOTRE DAME	38	7-11636	0-0000	7-12583	4-5-9	5	1	2	2	21
GEORGIA TECH	29	3-8375	0-0000	5-6833	4-7-11	2	1	0	1	11
at Clemson	27	3-5600	0-1000	2-2-1.000	1-5-6	0	4	0	0	8
at North Carolina	26	3-3-1.000	0-0000	3-4750	1-2-3	0	1	0	1	9
BOSTON COLLEGE	28	2-6333	0-0000	1-2500	1-4-5	3	3	0	0	5
at Virginia	31	1-4250	0-2000	3-3-1.000	0-7-7	2	2	0	1	5
at Miami	36	5-9556	0-0000	3-4750	1-4-5	4	3	0	2	13
VIRGINIA	25	1-3333	0-1000	3-4750	0-7-7	3	3	1	0	5
at Pittsburgh			Did Not Play							
at Louisville			Did Not Play							
CLEMSON			Did Not Play							
at Boston College			Did Not Play							
MIAMI			Did Not Play							
WAKE FOREST			,							

- Wooden Legacy (Fullerton, Calif.) ^ - Wooden Legacy (Fullerton, Calif.) % - Big 10/ACC Challenge;

2016-17: Scored 14 points and grabbed nine rebounds in the win over Maine ... Dished out a career-high six assists in the win over High Point ... Scored 13 points, grabbed seven rebounds and dished out five assists in the win over VMI ... Made a career-high six field goals in the win ... Registered the school's first-ever triple-double in the win over The Citadel ... Scored 13 points, grabbed 12 rebounds and dished out a career-high loassists in the win ... Recorded his first double-double of the season with 17 points and 11 rebounds in the win over Charleston Southern ... Recorded his first double-double edouble with a career-high 22 points and 12 rebounds in the win over UMBC ... Scored 13 points in the win over Duke ... Had 15 points, five assists and three steals at NC State ... Tied a career-high with 22 points at Florida State ... Had a career-high 39 minutes played and set new ACC personal-bests with eight rebounds and the 22 points ... Scored 17 points, had seven rebounds, five assists in the win over Syracuse ... Scored 1 points in the loss to Notre Dame ... Also had nine rebounds, five assists and two blocked shots, all new ACC-highs for Clarke ... Recorded his third double-double of the season with 11 points and 11 rebounds in the win over Gyracuse ... Scored 13 points at Miami ... Will miss the remainder of the season after suffering a tear in the ACL of his left knee in the win over Virginia.

CAREER HIGHS

Points

Career	22, 2x, last at Florida State (1/7/17)
ACC	22 at Florida State (1/7/17)

Minutes Played

#15

Career	39 at Florida State (1/7/17)
ACC	39 at Florida State (1/7/17)

Field Goals Made

Career 9 vs UMBC (12/28/16) ACC 8 at Florida State (1/7/17)

Field Goal Attempts

Career 14, 2x, last vs Arkansas-Pine Bluff (12/5/15) ACC 12 at NC State (1/4/17)

3-PT Field Goals Made

Career	1 4x last vs Ole Miss (12/11/16)
ACC	1 at BC (2/23/16)

3-PT Field Goal Attempts

Career	2, 2x last vs New Mexico (11/24/16)
ACC	1, 2x, last at NC State (1/4/17)

Free Throws Made

Career	8, 2x, last at Florida State (1/7/17)
ACC	8 at Florida State (1/7/17)

Free Throw Attempts

Career	12 vs VMI (11/21/15)
ACC	12 vs Notre Dame (1/14/17)

Rebounds

Career	16 vs UAB (11/28/15)
ACC	11 vs Georgia Tech (1/18/17)

Assists

Career	10 vs The Citadel (12/17/16)
ACC	6 vs Syracuse (1/10/17)

Blocks

Career	2 vs Notre Dame (1/14/17)
ACC	2 vs Notre Dame (1/14/17)

Career	3, 5x, last at NC State (1/4/17)
ACC	3, 2x, last at NC State (1/4/17)

Year	GP-GS	Min-Avg.	FGM-FGA -Pct.	3FG-FGA -Pct.	FTM-FTA -Pct.	Off. Def. Reb-Avg.	ΑΤΟ	<u>Bik Sti TP Avg.</u>
2015-16	22 10	478 21.7	63 135 .467	1 8.125	58 86 .674	44 89 133 6.0	33 33	1 21 185 8.4
2016-17	24 19	694 28.9	97 165 .588	3 13 .231	77 114 .675	35 140 175 7.3	79 49	7 30 274 11.4
TOTAL	46 29	1172 25.5	160 300 .533	4 21.190	135 200 .675	79 229 308 6.7	112 82	8 51 459 10.0

JUSTIN ROBINSON

Sophomore • Guard• 6-1 • 180 Manassas, Va. • St. James School (Md.)

Onnonent	Min				O-D-T	^	то	Blk	Stl	Dte
Opponent MAINE	27	FG-A-% 4-8500	3FG-A-% 1-4250	FT-A-% 4-6667	1-5-6	A 4	2	DIK		Pts 13
HIGH POINT	27	4-8500 2-6333	0-4000	4-6667	0-3-3	4	2	0	1 1	5
VMI	21	2-6333 1-5200	0-4000 1-3333	3-5600	0-3-3 1-4-5	4	2	0	1	5
vivii vs. New Mexico#	26 40		3-3-1.000	3-5600 9-10900	1-4-5	ю 8	3 0	1		22
ist the fit the state of a		5-11455				-	-		0	
vs. Texas A&M#	36	4-10400	1-3333	5-6833	0-1-1	5	2	0	0	14
vs. Nebraska#	37	3-7426	2-4500	0-0000	1-3-4	5	6	0	0	8
at Michigan%	38	3-8375	1-3333	4-4-1.000	0-0-0	4	1	0	1	11
UMES	33	4-13308	2-8250	2-3667	2-1-3	2	2	0	0	12
MISSISSIPPI	35	1-6167	1-4250	3-4750	1-1-2	6	2	0	0	6
THE CITADEL	24	4-7571	0-1000	6-9667	2-3-5	6	3	0	1	14
CHARLESTON SOUTHERN		3-7429	1-4250	5-5-1.000	0-4-4	2	2	0	1	12
UMBC	27	4-7571	4-6667	0-1000	1-4-5	1	7	0	1	12
DUKE	39	5-11455	2-3667	2-2-1.000	0-5-5	7	2	0	1	14
at NC State	27	4-7571	2-4500	3-5600	1-1-2	5	3	0	2	13
at Florida State	24	3-8375	1-3333	4-6667	2-2-4	4	5	0	1	11
SYRACUSE	14	0-1000	0-1000	0-0000	0-0-0	2	0	0	1	0
NOTRE DAME	29	5-9556	2-6333	2-2-1.000	0-3-3	3	3	0	0	14
GEORGIA TECH	34	0-7000	0-4000	0-1000	0-8-8	3	2	0	0	0
at Clemson	29	3-7429	0-3000	2-3667	0-2-2	3	3	0	2	8
at North Carolina	32	6-9667	2-4500	3-4750	0-2-2	7	2	0	0	17
BOSTON COLLEGE	32	3-5600	1-2500	0-2000	0-3-3	3	2	1	3	7
at Virginia	34	2-4500	0-1000	1-2500	0-2-2	2	1	1	0	5
at Miami	30	4-8500	1-2500	6-7857	0-3-3	2	2	0	1	15
VIRGINIA	39	2-7286	1-4250	2-2-1.000	0-4-4	6	3	1	0	7
at Pittsburgh	35	5-11455	2-3667	3-5600	0-3-3	8	2	0	1	15
at Louisville	30	2-5400	1-3333	1-2500	0-2-2	4	1	0	0	6
CLEMSON	34	3-7429	1-3333	3-3-1.000	1-3-4	8	3	1	0	10
at Boston College	35	4-8500	1-2500	4-4-1.000	0-0-0	11	3	1	0	13
MIAMI	20	1-4250	0-1000	3-6500	0-1-1	4	4	Ó	2	5
WAKE FOREST										

- Wooden Legacy (Fullerton, Calif.) ^ - Wooden Legacy (Fullerton, Calif.) % - Big 10/ACC Challenge;

2016-17: Has started every game for the Hokies ... Scored 13 points and had a career-high six rebounds and four assists in the win over Maine ... Had four assists in the win over High Point ... Dished out a team-high six assists in the win over VMI ... Scored a career-high 22 points and tied a career-high with eight assists in the win over New Mexico ... Scored 14 points and had five assists against Texas A&M ... Scored 11 points and dished out four assists in the win at Michigan ... Had 12 points in the win over UMES ... Dished out a team-high six assists in the win over Ole Miss ... Scored 14 points and dished out six assists in the win over The Citadel ... Scored 12 points in the win over Charleston Southern ... Scored 14 points and handed out a team-high seven assists in the win over Duke ... Had 13 points and five assists at NC State ... Scored 11 points at Florida State ... Scored 14 points against Notre Dame ... Grabbed a career-high eight rebounds in the win over Georgia Tech ... Scored 17 points and dished out seven assists at North Carolina ... Scored 15 points at Miami ... Scored 15 points and handed out a career-high-tying eight assists in the win at Pitt ... Scored 10 points and tied a career-high with eight assists in the home win over Clemson ... Scored 13 points and dished out a career-high 11 assists to record his first career double-double in the win at Boston College ... The 11 assists ties a Virginia Tech school record for assists in an ACC game.

CAREER HIGHS

Points

Career	22 vs New Mexico (11/24/16)
ACC	18 vs Florida State (3/9/16)

Minutes Played

#5

Career	40 vs New Mexico (11/24/16)
ACC	39 vs Duke (12/31/16)

Field Goals Made

6 at UNC (1/26/17) Career ACC 6 at UNC (1/26/17)

Field Goal Attempts

13 vs UMES (12/7/16) Career ACC 11, 2x, last at Pittsburgh (2/14/17)

3-PT Field Goals Made

Career	4 vs UMBC (12/28/16)
ACC	3 vs Florida State (2/20/16)

3-PT Field Goal Attempts

Career	8 vs UMES (12/7/16)
ACC	6 vs Notre Dame (1/14/17)

Free Throws Made

Career	10 vs Wake Forest (1/13/16)
ACC	10 vs Wake Forest (1/13/16)

Free Throw Attempts

Career	12 vs Wake Forest (1/13/16)
ACC	12 vs Wake Forest (1/13/16)

Rebounds

Career	8 vs Georgia Tech (1/18/17)
ACC	8 vs Georgia Tech (1/18/17)

Assists

Career	11 at Boston College (2/25/17)
ACC	11 at Boston College (2/25/17)

Blocks

Career	1, 10x, last at Boston College (2/25/17)
ACC	1, 9x, last at Boston College (2/25/17)

Steals

Career	4 at Miami (2/17/16)
ACC	4 at Miami (2/17/16)

Year	GP-GS	Min-Avg.	FGM-FGA -Pct.	3FG-FGA -Pct.	FTM-FTA -Pct.	Off. Def. Reb-Avg.	ΑΤΟ	<u>Blk Stl TP Avg.</u>
2015-16	35 19	811 23.2	76 181 .420	20 57 .351	84 115 .730	11 53 64 1.8	97 57	4 22 256 7.3
2016-17	29 29	894 30.8	90 213 .423	34 96 .354	81 110 .736	15 76 91 3.1	135 73	6 21 295 10.2
TOTAL	64 48	1705 26.7	166 394 .421	54 153 .353	165 225 .733	26 129 155 2.4	232 130	10 43 551 8.6

GREG DONLON

Graduate • Forward • 6-8 • 230 Midlothian, Va. • Cosby

Onnonant	Min	FG-A-%	3FG-A-%	FT-A-%	O-D-T	٨	то	DIL	Stl	Pts
Opponent MAINE	wiin	FG-A-%	Did Not Play	FI-A-%	0-0-1	A	10	DIK	30	PIS
HIGH POINT			Did Not Play							
VMI			Did Not Play							
vs. New Mexico#										
vs. New Mexico# vs. Texas A&M#			Did Not Play							
vor rendo ritarin			Did Not Play							
vs. Nebraska#			Did Not Play							
at Michigan%			Did Not Play							
UMES			Did Not Play							
MISSISSIPPI			Did Not Play							
THE CITADEL	_		Did Not Play				_			_
CHARLESTON SOUTHERN	1	0-1000	0-0000	0-0000	0-0-0	0	0	0	0	0
UMBC	0+	0-0000	0-0000	0-0000	0-0-0	0	0	0	0	0
DUKE			Did Not Play							
at NC State			Did Not Play							
at Florida State			Did Not Play							
SYRACUSE			Did Not Play							
NOTRE DAME			Did Not Play							
GEORGIA TECH			Did Not Play							
at Clemson			Did Not Play							
at North Carolina			Did Not Play							
BOSTON COLLEGE			Did Not Play							
at Virginia			Did Not Play							
at Miami			Did Not Play							
VIRGINIA			Did Not Play							
at Pittsburgh			Did Not Play							
at Louisville			Did Not Play							
CLEMSON			Did Not Play							
at Boston College			Did Not Play							
MIAMI			Did Not Play							
WAKE FOREST										

- Wooden Legacy (Fullerton, Calif.) ^ - Wooden Legacy (Fullerton, Calif.) % - Big 10/ACC Challenge;

2016-17: Made his season debut in the win over Charleston Southern ... Also appeared in the win over UMBC.

CAREER HIGHS

13 vs Miami (3/7/15)
13 vs Miami (3/7/15)

Minutes Played

Career 31 vs Duke (2/25/15) ACC 31 vs Duke (2/25/15)

Field Goals Made

5 at WVU (12/30/14), vs Miami (3/7/15) Career ACC 5 vs Miami (3/7/15)

Field Goal Attempts

Career 8 vs Miami (3/7/15) ACC 8 vs Miami (3/7/15)

3-PT Field Goals Made

Career N/A ACC N/A

3-PT Field Goal Attempts

Career N/A ACC N/A

Free Throws Made

Career 4 vs Miami (OH) (11/26/14) ACC 3 vs Miami (3/7/15)

Free Throw Attempts

4, 4x, last vs Miami (3/7/15) Career ACC 4 vs Miami (3/7/15)

Rebounds

Career 7 vs Miami (3/7/15) ACC 7 vs Miami (3/7/15)

Assists

Career	3 at Louisville (1/13/15)
ACC	3 at Louisville (1/13/15)

Blocks

Career 2, 6x, last vs Miami (3/7/15) ACC 2, 5x, last vs Miami (3/7/15)

Steals

1, 6x, last at North Carolina (1/18/15) Career ACC 1 at UL (1/13/15), at UNC (1/18/15)

Year	GP-	GS	Min-	Ava.	FGM-F	GA -Pct.	3FG-F	GA -Pct.	FTM-F	TA -Pct.	Off. D)ef. F	Reb-	Ava.	Α	то	Blk	Stl	TP	Ava.
2012-13			13	1.3	0	1 .000		0.000	1			1	1	0.1		0	0	0		0.1
2013-14	11	0	10	0.9	1	2 .500	0		1		0	3	3	0.3	0	0	1	0	3	0.3
2014-15			F	Redsh	irted															
2015-16	6	0	8	1.3	4	6 .667	0	0.000	2	21.000	1	3	4	0.7	0	1	0	0	10	1.7
2016-17	2	0	1	0.5	0	1 .000	0	0.000	0	0 .000	0	0	0	0.0	0	0	0	0	0	0.0
TOTAL	29	0	33	1.1	5	10.500	0	0.000	4	6.667	1	7	8	0.3	0	1	1	0	14	0.5



MATT GALLOWAY #33

Sterling, Va. • Potomac Falls/Hood College

Opponent	Min	FG-A-%	3FG-A-%	FT-A-%	O-D-T	Α	то	Blk	Stl	Pts	
MAINE	5	0-2000	0-2000	0-0000	0-0-0	0	0	0	0	0	
HIGH POINT	5	0-3000	0-3000	0-0000	0-0-0	0	0	0	0	0	
VMI	1	0-0000	0-0000	0-0000	0-0-0	0	0	0	0	0	
vs. New Mexico#	4	0-1000	0-1000	0-0000	0-0-0	0	0	0	0	0	
vs. Texas A&M#			Did Not Play								
vs. Nebraska			Did Not Play								
at Michigan%			Did Not Play								
UMES			Did Not Play								
MISSISSIPPI			Did Not Play								
THE CITADEL	5	0-0000	0-0000	0-0000	0-0-0	0	0	0	0	0	
CHARLESTON SOUTHERN	5	1-2500	1-2500	0-0000	0-1-1	0	0	0	0	3	
UMBC	1	0-0000	0-0000	0-0000	0-0-0	0	0	0	0	0	
DUKE			Did Not Play								
at NC State	1	0-0000	0-0000	0-0000	0-0-0	0	0	0	0	0	
at Florida State	1	0-0000	0-0000	0-0000	0-0-0	0	0	0	1	0	
SYRACUSE			Did Not Play								
NOTRE DAME			Did Not Play								
GEORGIA TECH			Did Not Play								
at Clemson			Did Not Play								
at North Carolina	1	0-0000	0-0000	0-0000	0-0-0	0	0	0	0	0	
BOSTON COLLEGE			Did Not Play								
at Virginia			Did Not Play								
at Miami			Did Not Play								
VIRGINIA			Did Not Play								
at Pittsburgh	3	0-0000	0-0000	0-0000	0-0-0	1	0	0	0	0	
at Louisville	2	0-0000	0-0000	0-0000	0-0-0	0	0	0	0	0	
CLEMSON			Did Not Play								
at Boston College	3	0-0000	0-0000	0-0000	0-0-0	0	0	0	0	0	
MIAMI			Did Not Play								
WAKE FOREST											

- Wooden Legacy (Fullerton, Calif.) ^ - Wooden Legacy (Fullerton, Calif.) % - Big 10/ACC Challenge;

2016-17: Has appeared in 13 games this season ... Scored his first points of the season with a three-pointer in the win over Charleston Southern ... Dished out an assist in the win at Pitt.

CAREER HIGHS

Points

5 vs Arkansas-Pine Bluff (12/5/15) Career ACC N/A

Minutes Played

11 vs Arkansas-Pine Bluff (12/5/15) Career ACC 3 at Pittsburgh (2/14/17)

Field Goals Made

2 vs Arkansas-Pine Bluff (12/5/15) Career ACC N/A

Field Goal Attempts

Career 6 vs Arkansas-Pine Bluff (12/5/15) ACC N/A

3-PT Field Goals Made

1, 2x, last vs CSU (12/20/16) Career ACC N/A

3-PT Field Goal Attempts

5 vs Arkansas-Pine Bluff (12/5/15) Career ACC N/A

Free Throws Made

Career N/A ACC N/A

Free Throw Attempts

Career N/A ACC N/A

Rebounds

Career 1, 3x, last vs CSU (12/20/16) ACC N/A

Assists

Career	1, 2x, last at Pittsburgh (2/14/17)
ACC	1 at Pittsburgh (2/14/17)

Blocks

Career N/A ACC N/A

Career	1, 2x, last at Florida State (1/7/17)
ACC	1 at Florida State (1/7/17)

Year	GP-	GS	Min-	Avg.	FGM-F	GA -Pct.	3FG-	FGA -Pct.	FTM-F	TA -Pct.	Off. D)ef. F	Reb-	Avg.	Α	то	Blk	Stl	TP	Avg.
2015-16	8	1	35	4.4	2	10 .200	1	8 .125	0	0 .000	2	0	2	0.3	1	2	0	1	5	0.6
2016-17	13	0	37	2.8	1	8 .125	1	8 .125	0	0 .000	0	1	1	0.1	1	0	0	1	3	0.2
TOTAL	21	1	72	3.4	3	18.167	2	16 .125	0	0 .000	2	1	3	0.1	2	2	0	2	8	0.4

KHADIM SY

Freshman • Forward • 6-10 • 240 Dakar, Senegal • Oak Hill Academy

Opponent	Min	FG-A-%	3FG-A-%	FT-A-%	O-D-T	Α	то	Blk	Stl	Pts
MAINE	15	3-4750	0-0000	0-0000	0-4-4	0	0	3	0	F15 6
HIGH POINT	17	6-9667	0-0000	2-4500	4-2-6	1	1	1	0	14
VMI	13	3-5600	0-0000	0-0000	0-2-2	ò	1	1	õ	6
vs. New Mexico#	16	2-4500	0-0000	0-0000	4-6-10	õ	1	ò	ŏ	4
vs. Texas A&M#	9	1-2500	0-0000	0-0000	1-2-3	õ	0	ŏ	ŏ	2
vs. Nebraska#	11	0-2000	0-0000	0-0000	1-1-2	õ	Ő	ŏ	ŏ	0
at Michigan%	13	4-5800	0-0000	0-1000	2-2-4	Ő	2	ŏ	1	8
UMES	14	3-5600	0-0000	1-2500	1-3-4	2	2	2	Ó	7
MISSISSIPPI	10	3-3-1.000	0-0000	0-0000	1-0-1	0	2	1	Ō	6
THE CITADEL	15	6-6-1.000	1-1-1.000	1-2500	1-3-4	0	1	2	2	14
CHARLESTON SOUTHERN	18	1-3333	0-0000	4-7571	2-2-4	1	1	2	0	6
UMBC	10	0-1000	0-0000	0-0000	1-2-3	0	2	0	0	0
DUKE	9	1-4250	0-0000	0-0000	2-4-6	0	0	1	0	2
at NC State			Did Not Play							
at Florida State	8	1-3333	0-0000	0-0000	2-0-2	0	0	1	0	2
SYRACUSE	6	0-1000	0-0000	0-0000	1-0-1	0	0	1	0	0
NOTRE DAME	9	2-3667	0-0000	0-0000	0-1-1	0	1	1	0	4
GEORGIA TECH	11	2-3667	0-0000	0-0000	0-1-1	0	0	0	0	4
at Clemson	12	2-2-1.000	0-0000	1-1-1.000	0-3-3	0	0	0	0	5
at North Carolina	17	1-3333	0-0000	0-2000	0-1-1	0	0	1	0	2
BOSTON COLLEGE	10	0-1000	0-0000	1-2500	0-0-0	0	1	0	0	1
at Virginia	9	0-0000	0-0000	0-0000	0-1-1	0	2	0	0	0
at Miami	10	0-0000	0-0000	2-2-1.000	0-4-4	0	0	1	0	2
VIRGINIA	17	4-6667	0-0000	2-2-1.000	1-3-4	0	2	0	0	10
at Pittsburgh	9	1-2500	0-0000	0-0000	1-1-2	1	0	0	0	2
at Louisville	11	0-1000	0-0000	0-0000	0-1-1	0	1	0	0	0
CLEMSON	7	1-3333	0-0000	0-0000	0-1-1	0	1	1	0	2
at Boston College	15	2-5400	0-0000	0-0000	1-2-3	1	0	0	0	4
MIAMI WAKE FOREST	13	2-2-1.000	0-0000	2-2-1.000	0-3-3	0	1	0	0	6

- Wooden Legacy (Fullerton, Calif.) ^ - Wooden Legacy (Fullerton, Calif.) % - Big 10/ACC Challenge;

2016-17: Has started 23 games this season ... Blocked three shots in the win over Maine ... Scored 14 points and had six rebounds in the win over High Point ... Grabbed a career-high 10 rebounds in 16 minutes of action in the win over New Mexico ... Scored eight points in 13 minutes in the win at Michigan ... Tied a career-high with 14 points in the win over The Citadel ... Also had four rebounds and a career-high two steals ... Missed the NC State game after injuring his right ankle in the afternoon shoot around ... Returned to action the following game at Florida State, playing eight minutes with two points and two rebounds ... Returned to the starting line-up in the win over Georgia Tech and in the win at Clemson ... Scored 10 points in 17 minutes in the win over Virginia.





CAREER HIGHS

Points

Career 14, 2x, last vs The Citadel (12/17/16) ACC 10 vs Virginia (2/12/17)

Minutes Played

Career 18 vs CSU (12/20/16) ACC 17, 2x, last vs Virginia (2/12/17)

Field Goals Made

Career 6, 2x, last vs The Citadel (12/17/16) ACC 4 vs Virginia (2/12/17)

Field Goal Attempts

Career 9 vs High Point (11/15/16) ACC 6 vs Virginia (2/12/17)

3-PT Field Goals Made

Career 1 vs The Citadel (12/17/16) ACC N/A

3-PT Field Goal Attempts

Career 1 vs The Citadel (12/17/16) ACC N/A

Free Throws Made

Career 4 vs CSU (12/20/16) ACC 2, 3x, last vs. Miami (2/27/17)

Free Throw Attempts

Career	7 vs CSU (12/20/16)
ACC	2, 4x, last vs. Miami (2/27/17)

Rebounds

Career 10 vs New Mexico (11/24/16) ACC 6 vs Duke (12/31/16)

Assists

Career	2 vs UMES (12/7/16)
ACC	1, 2x, last at Boston College (2/25/17)

Blocks

Career	3 vs Maine (11/11/16)
ACC	1, 7x, last vs Clemson (2/21/17)

Career	2 vs The Citadel (12/17/16)
ACC	N/A

Year	GP-GS	Min-Avg.	FGM-FGA -P	ct.	3FG-FGA -Pct.	FTM-FTA	-Pct.	Off. Def. Reb-Av	g. A	ТО	Blk	Stl	TP Avg.
2016-17	28 25	334 11.9	51 88 .5	80	1 1 1.000	16 27	.593	26 55 81 2.	96	22	19	3	119 4.3

TYRIE JACKSON

Freshman • Guard • 6-1 • 205 Tifton, Ga. • Tift County

3FG-A-%

Did Not Play Did Not Play

Did Not Play

Did Not Play

Did Not Play Did Not Play

Did Not Play

Did Not Play

Did Not Play

Did Not Play

Did Not Play

Did Not Play

Did Not Play

Did Not Play

Did Not Play

Did Not Play

Did Not Play Did Not Play

Did Not Play

Did Not Play

Did Not Play

Did Not Play

Did Not Play

Did Not Play

Did Not Play

county

Pts

FT-A-% O-D-T A TO Blk Stl

CAREER HIGHS

Points Career N/A ACC N/A

Minutes PlayedCareerN/AACCN/A

Field Goals Made Career N/A ACC N/A

Field Goal AttemptsCareerN/AACCN/A

3-PT Field Goals Made Career N/A

Career N/A ACC N/A

3-PT Field Goal Attempts Career N/A

ACC N/A

Free Throws Made

Career N/A ACC N/A

Free Throw Attempts

Career N/A ACC N/A

Rebounds

Career N/A ACC N/A

Assists Career

Career N/A ACC N/A

Blocks Career N/A ACC N/A

Steals

Career N/A ACC N/A

Opponent MAINE HIGH POINT Min FG-A-% VMI vs. New Mexico# vs. Texas A&M# vs. Nebraska# at Michigan% UMES MISSISSIPPI THE CITADEL CHARLESTON SOUTHERN UMBC DUKE at NC State at Florida State SYRACUSE NOTRE DAME **GEORGIA TECH** at Clemson at North Carolina **BOSTON COLLEGE** at Virginia at Miami VIRGINIA at Pittsburgh at Louisville CLEMSON at Boston College MIAMI WAKE FOREST

- Wooden Legacy (Fullerton, Calif.) ^ - Wooden Legacy (Fullerton, Calif.) % - Big 10/ACC Challenge;

2016-17: Has not appeared in a game this season and is expected to redshirt.



2016-17: Must sit out the 2016-17 season due to transfer rules.



2016-17: Must sit out the 2016-17 season due to transfer rules.

THE STAT CREW SYSTEM Virginia Tech Combined Team Statistics (as of Feb 28, 2017) All games

RECORD:	OVERALL	HOME	AWAY	NEUTRAL
ALL GAMES	21-8	15-1	4-6	2-1
CONFERENCE	10-7	7-1	3-6	0-0
NON-CONFERENCE	11-1	8-0	1-0	2-1

					Total		3-Poir	nt	F-Thro	w	l	Rebou	inds									
##	Player	gp-gs	min	avg	fg-fga	fg%	3fg-fga	3fg%	ft-fta	ft%	off	def	tot	avg	pf	dq	а	to	blk	stl	pts	avg
32	Zach LeDay	29-4	843	29.1	152-293	.519	10-37	.270	129-168	.768	67	137	204	7.0	75	1	35	53	27	15	443	15.3
04	Seth Allen	28-4	803	28.7	128-233	.549	46-97	.474	58-80	.725	6	59	65	2.3	52	0	93	78	4	19	360	12.9
13	Ahmed Hill	29-25	873	30.1	115-253	.455	58-146	.397	66-91	.725	9	83	92	3.2	65	1	37	34	5	8	354	12.2
15	Chris Clarke	24-19	694	28.9	97-165	.588	3-13	.231	77-114	.675	35	140	175	7.3	48	1	79	49	7	30	274	11.4
05	Justin Robinson	29-29	894	30.8	90-213	.423	34-96	.354	81-110	.736	15	76	91	3.1	71	3	135	73	6	21	295	10.2
10	Justin Bibbs	29-29	886	30.6	89-219	.406	59-137	.431	26-34	.765	11	71	82	2.8	60	0	46	30	3	8	263	9.1
42	Ty Outlaw	29-10	464	16.0	56-117	.479	45-93	.484	6-8	.750	8	68	76	2.6	47	0	9	13	10	9	163	5.6
02	Khadim Sy	28-25	334	11.9	51-88	.580	1-1	1.000	16-27	.593	26	55	81	2.9	41	0	6	22	19	3	119	4.3
22	Johnny Hamilton	3-0	21	7.0	4-4	1.000	0-0	.000	3-6	.500	3	1	4	1.3	3	0	0	0	1	2	11	3.7
33	Matt Galloway	13-0	37	2.8	1-8	.125	1-8	.125	0-0	.000	0	1	1	0.1	6	0	1	0	0	1	3	0.2
14	Greg Donlon	2-0	1	0.5	0-1	.000	0-0	.000	0-0	.000	0	0	0	0.0	0	0	0	0	0	0	0	0.0
	Team										29	47	76					4				
	Total	29	5850		783-1594	.491	257-628	.409	462-638	.724	209	738	947	32.7	468	6	441	356	82	116	2285	78.8
	Opponents	29	5850		792-1788	.443	230-638	.361	314-452	.695	308	690	998	34.4	551	-	395	345	112	153	2128	73.4

TEAM STATISTICS	VT	OPP	Date	Opponent		Score	Att.
SCORING	2285	2128	11/11/16	MAINE	W	80-67	9567
Points per game	78.8	73.4	11/15/16	HIGH POINT	W	99-73	6428
Scoring margin	+5.4	-	11/19/16	VMI	W	88-72	7714
FIELD GOALS-ATT	783-1594	792-1788	11/24/16	vs New Mexico	W	92-72	3816
Field goal pct	.491	.443	11/25/16	vs Texas A&M	L	65-68	5153
3 POINT FG-ATT	257-628	230-638	11/27/16	vs Nebraska	W	66-53	4221
3-point FG pct	.409	.361	11/30/16	at Michigan	W	73-70	9981
3-pt FG made per game	8.9	7.9	12/07/16	MD. EAŠTERN SHORE	W	75-59	7068
FREE THROWS-ATT	462-638	314-452	12/11/16	OLE MISS	W	80-75	7522
Free throw pct	.724	.695	12/17/16	THE CITADEL	W	113-71	5664
F-Throws made per game	15.9	10.8	12/20/16	CHARLESTON SOUTHERN	W	87-59	5249
REBOUNDS	947	998	12/28/16	UMBC	W	87-70	5458
Rebounds per game	32.7	34.4	* 12/31/16	DUKE	W	89-75	9567
Rebounding margin	-1.8	-	* 01/04/17	at NC State	L	78-104	16185
ASSISTS	441	395	* 01/07/17	at Florida State	L	78-93	7041
Assists per game	15.2	13.6	* 01/10/17	SYRACUSE	W	83-73	6047
TURNOVERS	356	345	* 01/14/17	NOTRE DAME	L	71-76	9567
Turnovers per game	12.3	11.9	* 01/18/17	GEORGIA TECH	W	62-61	6598
Turnover margin	-0.4	-	* 1/22/17	at Clemson	W	82-81	7120
Assist/turnover ratio	1.2	1.1	* 01/26/17	at North Carolina	L	72-91	20113
STEALS	116	153	* 01/29/17	BOSTON COLLEGE	W	85-79	7372
Steals per game	4.0	5.3	* 02/01/17	at Virginia	L	48-71	14623
BLOCKS	82	112	* 02-08-17	at Miami	L	68-74	6620
Blocks per game	2.8	3.9	* 02/12/17	VIRGINIA	Wo2	80-78	9567
ATTENDANCE	117529	130543	* 2/14/17	at Pitt	W	66-63	7835
Home games-Avg/Game	16-7346	10-11735	* 2/18/17	at LOUISVILLE	L	90-94	21524
Neutral site-Avg/Game	-	3-4397	* 02/21/17	CLEMSON	W	71-70	7179
			* 2-25-17	at Boston College	W	91-75	6311
Score by Periods 1st			* 02/27/17	MIAMI	W	66-61	6962
Virginia Tech 1056							
Opponents 1021	1092 5 1	0 2128	* - Conference	e game			

THE STAT CREW SYSTEM Virginia Tech Combined Team Statistics (as of Feb 28, 2017) **Conference games**

RECORD:	OVERALL	HOME	AWAY	NEUTRAL
ALL GAMES	10-7	7-1	3-6	0-0
CONFERENCE	10-7	7-1	3-6	0-0
NON-CONFERENCE	0-0	0-0	0-0	0-0

					Total		3-Poir	nt	F-Thro	w	I	Rebou	nds									
##	Player	gp-gs	min	avg	fg-fga	fg%	3fg-fga	3fg%	ft-fta	ft%	off	def	tot	avg	pf	dq	а	to	blk	stl	pts	avg
32	Zach LeDay	17-4	504	29.6	84-157	.535	8-23	.348	69-91	.758	32	82	114	6.7	45	1	16	36	15	7	245	14.4
04	Seth Allen	16-4	484	30.3	77-140	.550	30-61	.492	45-56	.804	4	29	33	2.1	34	0	51	48	2	10	229	14.3
15	Chris Clarke	12-7	360	30.0	47-87	.540	0-5	.000	50-72	.694	21	57	78	6.5	24	1	33	27	3	13	144	12.0
13	Ahmed Hill	17-13	514	30.2	58-132	.439	24-70	.343	35-49	.714	4	42	46	2.7	37	0	17	22	2	2	175	10.3
10	Justin Bibbs	17-17	558	32.8	57-132	.432	39-85	.459	16-24	.667	7	45	52	3.1	34	0	28	18	2	5	169	9.9
05	Justin Robinson	17-17	517	30.4	52-118	.441	17-49	.347	39-56	.696	4	44	48	2.8	44	3	82	41	5	14	160	9.4
42	Ty Outlaw	17-10	329	19.4	40-77	.519	31-60	.517	1-2	.500	5	42	47	2.8	30	0	8	9	8	8	112	6.6
02	Khadim Sy	16-13	173	10.8	19-39	.487	0-0	.000	8-11	.727	8	26	34	2.1	22	0	2	9	7	0	46	2.9
33	Matt Galloway	6-0	11	1.8	0-0	.000	0-0	.000	0-0	.000	0	0	0	0.0	4	0	1	0	0	1	0	0.0
	Team										15	28	43					3				
	Total	17	3450		434-882	.492	149-353	.422	263-361	.729	100	395	495	29.1	274	5	238	213	44	60	1280	75.3
	Opponents	17	3450		490-1042	.470	143-351	.407	196-283	.693	189	399	588	34.6	304	-	256	179	73	101	1319	77.6

TEAM STATISTICS	VT	OPP		Date	Opponent		Score	Att.
SCORING	1280	1319	*	12/31/16	DUKE	W	89-75	9567
Points per game	75.3	77.6	*	01/04/17	at NC State	L	78-104	16185
Scoring margin	-2.3	-	*	01/07/17	at Florida State	L	78-93	7041
FIELD GOALS-ATT	434-882	490-1042	*	01/10/17	SYRACUSE	W	83-73	6047
Field goal pct	.492	.470	*	01/14/17	NOTRE DAME	L	71-76	9567
3 POINT FG-ATT	149-353	143-351	*	01/18/17	GEORGIA TECH	W	62-61	6598
3-point FG pct	.422	.407	*	1/22/17	at Clemson	W	82-81	7120
3-pt FG made per game	8.8	8.4	*	01/26/17	at North Carolina	L	72-91	20113
FREE THROWS-ATT	263-361	196-283	*	01/29/17	BOSTON COLLEGE	W	85-79	7372
Free throw pct	.729	.693	*	02/01/17	at Virginia	L	48-71	14623
F-Throws made per game	15.5	11.5	*	02-08-17	at Miami	L	68-74	6620
REBOUNDS	495	588	*	02/12/17	VIRGINIA	Wo2	80-78	9567
Rebounds per game	29.1	34.6	*	2/14/17	at Pitt	W	66-63	7835
Rebounding margin	-5.5	-	*	2/18/17	at LOUISVILLE	L	90-94	21524
ASSISTS	238	256	*	02/21/17	CLEMSON	W	71-70	7179
Assists per game	14.0	15.1	*	2-25-17	at Boston College	W	91-75	6311
TURNOVERS	213	179	*	02/27/17	MIAMI	W	66-61	6962
Turnovers per game	12.5	10.5						
Turnover margin	-2.0	-	*	- Conference	game			

- Conference game

1.1

60

3.5

44

2.6

-

62859

8-7857

1st 2nd OT OT2 Totals

5 12 5 10

588 675

652 652

1.4

101

5.9

73

4.3

0-0

107372

9-11930

1280

1319

Assist/turnover ratio

Steals per game

BLOCKS Blocks per game

Score by Periods Virginia Tech

Opponents

Home games-Avg/Game

Neutral site-Avg/Game

ATTENDANČE

STEALS

THE STAT CREW SYSTEM Virginia Tech Team Game-by-Game Comparison (as of Feb 28, 2017) All games

Opponent	1st	2nd	Score	Mar	Total FG	FG Pct	3-Pointers	3FG Pct	Free Throws	FT Pct	Rebo	unds	Assist	T/Over	Block	Steal	Fouls
MAINE	39/29	41/38	80-67	+13	30-66/24-67	.455/.358	7-23/9-30	.304/.300	13-17/10-14	.765/.714	44/36	+8	14/11	10/11	3/1	3/2	11/17
HIGH POINT	60/34	39/39	99-73	+26	37-66/23-52	.561/.442	12-30/9-23	.400/.391	13-23/18-26	.565/.692	37/31	+6	24/10	9/14	3/1	8/4	22/20
VMI	44/34	44/38	88-72	+16	33-55/26-59	.600/.441	7-17/9-24	.412/.375	15-29/11-15	.517/.733	34/28	+6	19/17	12/12	4/3	2/4	19/25
New Mexico	44/36	48/36	92-72	+20	31-62/26-58	.500/.448	11-24/4-14	.458/.286	19-20/16-21	.950/.762	35/31	+4	20/11	8/11	3/4	6/2	21/22
Texas A&M	38/25	27/43	65-68	(3)	22-60/30-65	.367/.462	11-28/5-19	.393/.263	10-13/3-8	.769/.375	30/49	(19)	12/17	7/13	2/5	4/4	13/13
Nebraska	23/26	43/27	66-53	+13	21-50/17-57	.420/.298	8-18/4-21	.444/.190	16-22/15-18	.727/.833	38/37	+1	15/8	17/14	3/4	3/9	19/20
Michigan	30/39	43/31	73-70	+3	24-46/28-59	.522/.475	6-14/10-27	.429/.370	19-21/4-7	.905/.571	28/26	+2	8/11	14/9	1/1	4/3	17/21
MD. EASTERN SHORE	38/16	37/43	75-59	+16	26-57/24-51	.456/.471	8-26/8-19	.308/.421	15-19/3-5	.789/.600	34/25	+9	19/17	10/15	3/3	5/4	11/18
OLE MISS	33/32	47/43	80-75	+5	26-56/29-67	.464/.433	10-26/8-27	.385/.296	18-30/9-11	.600/.818	33/40	(7)	18/11	13/16	1/4	5/0	15/22
THE CITADEL	40/44	73/27	113-71	+42	42-69/28-76	.609/.368	11-18/10-37	.611/.270	18-26/5-10	.692/.500	52/28	+24	30/11	17/18	5/4	5/12	12/22
CHARLESTON SOUTHERN	39/27	48/32	87-59	+28	25-60/22-66	.417/.333	6-23/5-22	.261/.227	31-37/10-19	.838/.526	43/40	+3	10/7	12/17	4/5	5/2	17/28
UMBC	40/27	47/43	87-70	+17	32-65/25-69	.492/.362	11-28/6-24	.393/.250	12-20/14-15	.600/.933	44/39	+5	14/8	14/16	6/4	6/6	17/19
DUKE	47/31	42/44	89-75	+14	32-58/28-67	.552/.418	8-13/5-16	.615/.313	17-26/14-22	.654/.636	33/41	(8)	18/8	9/11	4/5	3/5	19/20
NC State	30/55	48/49	78-104	(26)	25-58/41-64	.431/.641	13-30/6-17	.433/.353	15-24/16-24	.625/.667	25/40	(15)	18/21	20/17	1/6	8/11	22/21
Florida State	37/48	41/45	78-93	(15)	28-62/31-63	.452/.492	4-15/7-17	.267/.412	18-26/24-32	.692/.750	34/39	(5)	7/17	16/13	4/6	7/11	25/20
SYRACUSE	37/31	46/42	83-73	+10	28-57/28-65	.491/.431	8-20/5-17	.400/.294	19-27/12-16	.704/.750	31/38	(7)	20/12	6/11	3/7	3/3	17/20
NOTRE DAME	31/39	40/37	71-76	(5)	28-57/28-54	.491/.519	5-18/7-18	.278/.389	10-18/13-20	.556/.650	32/31	+1	12/14	13/13	4/4	4/8	18/16
GEORGIA TECH	28/29	34/32	62-61	+1	22-55/23-51	.400/.451	6-25/6-14	.240/.429	12-16/9-15	.750/.600	34/29	+5	13/16	13/10	2/10	1/6	16/15
Clemson	41/40	41/41	82-81	+1	29-53/31-64	.547/.484	8-21/13-27	.381/.481	16-17/6-11	.941/.545	32/29	+3	12/22	12/9	2/5	4/7	10/18
North Carolina	33/44	39/47	72-91	(19)	26-51/36-73	.510/.493	9-25/14-30	.360/.467	11-18/5-9	.611/.556	22/43	(21)	14/25	10/7	3/5	4/3	13/16
BOSTON COLLEGE	47/36	38/43	85-79	+6	26-44/27-61	.591/.443	12-18/12-29	.667/.414	21-30/13-19	.700/.684	26/35	(9)	15/13	12/12	2/1	4/3	16/19
Virginia	21/35	27/36	48-71	(23)	15-42/25-54	.357/.463	3-20/5-16	.150/.313	15-20/16-21	.750/.762	22/37	(15)	5/15	14/9	2/4	2/5	19/19
Miami	34/40	34/34	68-74	(6)	22-46/29-64	.478/.453	4-13/7-21	.308/.333	20-25/9-13	.800/.692	32/32	-	12/15	15/10	1/5	5/6	15/17
VIRGINIA	23/37	40/26	80-78	+2	26-59/28-66	.441/.424	8-26/8-23	.308/.348	20-26/14-24	.769/.583	41/38	+3	13/13	17/10	5/6	1/6	20/20
Pitt	29/40	37/23	66-63	+3	22-55/25-60	.400/.417	10-23/10-20	.435/.500	12-15/3-5	.800/.600	29/43	(14)	16/14	8/13	3/2	4/2	10/14
LOUISVILLE	44/43	46/51	90-94	(4)	29-49/35-68	.592/.515	17-26/12-22	.654/.545	15-19/12-15	.789/.800	25/33	(8)	16/15	9/3	1/4	1/5	16/16
CLEMSON	41/38	30/32	71-70	+1	26-53/26-63	.491/.413	12-22/9-17	.545/.529	7-8/9-10	.875/.900	26/36	(10)	17/9	9/10	5/2	2/5	13/13
Boston College	38/40	53/35	91-75	+16	31-46/28-56	.674/.500	12-18/10-26	.667/.385	17-20/9-10	.850/.900	27/18	+9	18/12	19/12	2/0	4/9	13/20
MIAMI	27/26	39/35	66-61	+5	19-37/21-49	.514/.429	10-20/7-21	.500/.333	18-26/12-17	.692/.706	24/26	(2)	12/15	11/9	0/1	3/6	12/20

Note: Game totals are displayed in the format TEAM/OPPONENT for each category

THE STAT CREW SYSTEM Virginia Tech Points-Rebounds-Assists (as of Feb 28, 2017) All games

				02	04	05	10	13	14	15
Opponent	Date	Score		SY,KHADIM	ALLEN,SETH	ROBINSON, J	BIBBS, JUST	HILL,AHMED	DONLON, GRE	CLARKE,CHR
MAINE	11/11/16	80-67	W	6-4-0	8-1-2	13-6-4	6-2-3	14-3-1	DNP	12-9-2
HIGH POINT	11/15/16	99-73	W	14-6-1	17-5-5	5-4-4	7-3-3	20-3-4	DNP	9-5-6
VMI	11/19/16	88-72	W	6-2-0	15-1-5	6-5-6	13-2-1	6-0-0	DNP	13-7-5
vs New Mexico	11/24/16	92-72	W	4-10-0	7-0-0	22-4-8	13-1-2	18-2-3	DNP	8-9-4
vs Texas A&M	11/25/16	65-68	L	2-3-0	10-2-2	14-1-5	2-1-2	18-5-0	DNP	3-9-3
vs Nebraska	11/27/16	66-53	W	0-2-0	9-4-4	8-4-5	8-3-0	12-1-1	DNP	7-4-1
at Michigan	11/30/16	73-70	W	8-4-0	10-2-1	11-0-4	10-3-0	7-4-0	DNP	9-6-3
MD. EAŠTERN SHORE	12/07/16	75-59	W	7-4-2	11-3-8	12-3-2	10-4-1	4-4-2	DNP	5-8-3
OLE MISS	12/11/16	80-75	W	6-1-0	9-2-3	6-2-6	9-2-1	20-9-3	DNP	12-5-5
THE CITADEL	12/17/16	113-71	W	14-4-0	6-1-6	14-5-6	14-3-3	22-8-4	DNP	13-12-10
CHARLESTON SOUTHERN	12/20/16	87-59	W	6-4-1	12-5-2	12-4-2	0-3-0	20-2-1	0-0-0	17-11-2
UMBC	12/28/16	87-70	W	0-3-0	17-6-4	12-5-1	2-3-2	18-5-1	0-0-0	22-12-2
DUKE	12/31/16	89-75	W	2-6-0	14-1-5	14-5-7	18-1-1	17-3-2	DNP	13-6-2
at NC State	01/04/17	78-104	L	DNP	5-1-2	13-2-5	3-6-2	17-1-2	DNP	15-4-5
at Florida State	01/07/17	78-93	L	2-2-0	DNP	11-4-4	4-2-1	16-6-0	DNP	22-8-1
SYRACUSE	01/10/17	83-73	W	0-1-0	11-2-5	0-0-2	18-7-3	13-4-3	DNP	17-7-6
NOTRE DAME	01/14/17	71-76	L	4-1-0	16-1-1	14-3-3	4-2-1	2-4-0	DNP	21-9-5
GEORGIA TECH	01/18/17	62-61	W	4-1-0	17-0-2	0-8-3	9-3-4	4-0-1	DNP	11-11-2
at Clemson	1/22/17	82-81	W	5-3-0	17-3-6	8-2-3	9-4-1	11-3-0	DNP	8-6-0
at North Carolina	01/26/17	72-91	L	2-1-0	19-2-5	17-2-7	7-0-1	3-1-0	DNP	9-3-0
BOSTON COLLEGE	01/29/17	85-79	W	1-0-0	18-6-4	7-3-3	18-3-3	10-3-1	DNP	5-5-3
at Virginia	02/01/17	48-71	L	0-1-0	14-2-1	5-2-2	5-1-0	2-1-0	DNP	5-7-2
at Miami	02-08-17	68-74	L	2-4-0	10-0-3	15-3-2	6-1-0	12-5-1	DNP	13-5-4
VIRGINIA	02/12/17	80-78	W	10-4-0	20-4-2	7-4-6	16-6-0	9-6-1	DNP	5-7-3
at Pitt	2/14/17	66-63	W	2-2-1	8-3-3	15-3-8	11-3-2	17-3-0	DNP	DNP
at LOUISVILLE	2/18/17	90-94	L	0-1-0	25-0-3	6-2-4	11-2-2	11-3-3	DNP	DNP
CLEMSON	02/21/17	71-70	W	2-1-0	8-3-2	10-4-8	12-2-5	12-2-1	DNP	DNP
at Boston College	2-25-17	91-75	W	4-3-1	15-3-3	13-0-11	13-4-2	12-1-0	DNP	DNP
MIAMI	02/27/17	66-61	W	6-3-0	12-2-4	5-1-4	5-5-0	7-0-2	DNP	DNP
				22	32	33	42			
Opponent	Date	Score		HAMILTON,J	LEDAY,ZACH	GALLOWAY,M	OUTLAW,TY			
MAINE	11/11/16	80-67	W	HAMILTON,J 0-0-0	LEDAY,ZACH 20-12-2	GALLOWAY,M 0-0-0	OUTLAW,TY 1-3-0			
MAINE HIGH POINT	11/11/16 11/15/16	80-67 99-73	W	HAMILTON,J 0-0-0 9-3-0	LEDAY,ZACH 20-12-2 12-5-1	GALLOWAY,M 0-0-0 0-0-0	OUTLAW,TY 1-3-0 6-2-0			
MAINE HIGH POINT VMI	11/11/16 11/15/16 11/19/16	80-67 99-73 88-72	W W	HAMILTON,J 0-0-0 9-3-0 DNP	LEDAY,ZACH 20-12-2 12-5-1 23-12-2	GALLOWAY,M 0-0-0 0-0-0 0-0-0	OUTLAW,TY 1-3-0 6-2-0 6-2-0			
MAINE HIGH POINT VMI vs New Mexico	11/11/16 11/15/16 11/19/16 11/24/16	80-67 99-73 88-72 92-72	W W W	HAMILTON,J 0-0-0 9-3-0 DNP 2-1-0	LEDAY,ZACH 20-12-2 12-5-1 23-12-2 16-3-2	GALLOWAY,M 0-0-0 0-0-0 0-0-0 0-0-0	OUTLAW,TY 1-3-0 6-2-0 6-2-0 2-3-1			
MAINE HIGH POINT VMI vs New Mexico vs Texas A&M	11/11/16 11/15/16 11/19/16 11/24/16 11/25/16	80-67 99-73 88-72 92-72 65-68	W W W L	HAMILTON,J 0-0-0 9-3-0 DNP 2-1-0 DNP	LEDAY,ZACH 20-12-2 12-5-1 23-12-2 16-3-2 8-5-0	GALLOWAY,M 0-0-0 0-0-0 0-0-0 0-0-0 DNP	OUTLAW,TY 1-3-0 6-2-0 6-2-0 2-3-1 8-1-0			
MAINE HIGH POINT VMI vs New Mexico vs Texas A&M vs Nebraska	11/11/16 11/15/16 11/19/16 11/24/16 11/25/16 11/27/16	80-67 99-73 88-72 92-72 65-68 66-53	W W U L W	HAMILTON,J 0-0-0 9-3-0 DNP 2-1-0 DNP DNP	LEDAY,ZACH 20-12-2 12-5-1 23-12-2 16-3-2 8-5-0 19-9-4	GALLOWAY,M 0-0-0 0-0-0 0-0-0 DNP DNP	OUTLAW,TY 1-3-0 6-2-0 6-2-0 2-3-1 8-1-0 3-2-0			
MAINE HIGH POINT VMI vs New Mexico vs Texas A&M vs Nebraska at Michigan	11/11/16 11/15/16 11/19/16 11/24/16 11/25/16 11/27/16 11/30/16	80-67 99-73 88-72 92-72 65-68 66-53 73-70	W W L W	HAMILTON,J 0-0-0 9-3-0 DNP 2-1-0 DNP DNP DNP	LEDAY,ZACH 20-12-2 12-5-1 23-12-2 16-3-2 8-5-0 19-9-4 18-6-0	GALLOWAY,M 0-0-0 0-0-0 0-0-0 DNP DNP DNP DNP	OUTLAW,TY 1-3-0 6-2-0 6-2-0 2-3-1 8-1-0 3-2-0 0-2-0			
MAINE HIGH POINT VMI vs New Mexico vs Texas A&M vs Nebraska at Michigan MD. EASTERN SHORE	11/11/16 11/15/16 11/19/16 11/24/16 11/25/16 11/27/16 11/30/16 12/07/16	80-67 99-73 88-72 92-72 65-68 66-53 73-70 75-59	W W L W W	HAMILTON,J 0-0-0 9-3-0 DNP 2-1-0 DNP DNP DNP DNP DNP	LEDAY,ZACH 20-12-2 12-5-1 23-12-2 16-3-2 8-5-0 19-9-4 18-6-0 23-6-1	GALLOWAY,M 0-0-0 0-0-0 0-0-0 DNP DNP DNP DNP DNP	OUTLAW,TY 1-3-0 6-2-0 2-3-1 8-1-0 3-2-0 0-2-0 3-1-0			
MAINE HIGH POINT VMI vs New Mexico vs Texas A&M vs Nebraska at Michigan MD. EASTERN SHORE OLE MISS	11/11/16 11/15/16 11/19/16 11/24/16 11/25/16 11/27/16 11/30/16 12/07/16 12/11/16	80-67 99-73 88-72 92-72 65-68 66-53 73-70 75-59 80-75	W W U W W W W	HAMILTON,J 0-0-0 9-3-0 DNP 2-1-0 DNP DNP DNP DNP DNP DNP	LEDAY,ZACH 20-12-2 12-5-1 23-12-2 16-3-2 8-5-0 19-9-4 18-6-0 23-6-1 15-7-0	GALLOWAY,M 0-0-0 0-0-0 0-0-0 DNP DNP DNP DNP DNP DNP DNP	OUTLAW,TY 1-3-0 6-2-0 2-3-1 8-1-0 3-2-0 0-2-0 3-1-0 3-1-0			
MAINE HIGH POINT VMI vs New Mexico vs Texas A&M vs Nebraska at Michigan MD. EASTERN SHORE OLE MISS THE CITADEL	11/11/16 11/15/16 11/19/16 11/24/16 11/25/16 11/27/16 11/30/16 12/07/16 12/11/16 12/17/16	80-67 99-73 88-72 92-72 65-68 66-53 73-70 75-59 80-75 113-71	W W L W W W W	HAMILTON,J 0-0-0 9-3-0 DNP 2-1-0 DNP DNP DNP DNP DNP DNP DNP DNP	LEDAY,ZACH 20-12-2 12-5-1 23-12-2 16-3-2 8-5-0 19-9-4 18-6-0 23-6-1 15-7-0 16-9-1	GALLOWAY,M 0-0-0 0-0-0 0-0-0 DNP DNP DNP DNP DNP DNP 0-0-0	OUTLAW,TY 1-3-0 6-2-0 2-3-1 8-1-0 3-2-0 0-2-0 3-1-0 3-1-0 14-7-0			
MAINE HIGH POINT VMI vs New Mexico vs Texas A&M vs Nebraska at Michigan MD. EASTERN SHORE OLE MISS THE CITADEL CHARLESTON SOUTHERN	11/11/16 11/15/16 11/24/16 11/25/16 11/25/16 11/27/16 11/30/16 12/07/16 12/11/16 12/17/16 12/20/16	80-67 99-73 88-72 92-72 65-68 66-53 73-70 75-59 80-75 113-71 87-59	W W L W W W W W	HAMILTON,J 0-0-0 DNP 2-1-0 DNP DNP DNP DNP DNP DNP DNP DNP DNP	LEDAY,ZACH 20-12-2 12-5-1 23-12-2 16-3-2 8-5-0 19-9-4 18-6-0 23-6-1 15-7-0 16-9-1 14-7-2	GALLOWAY,M 0-0-0 0-0-0 0-0-0 DNP DNP DNP DNP DNP 0-0-0 3-1-0	OUTLAW,TY 1-3-0 6-2-0 2-3-1 8-1-0 3-2-0 0-2-0 3-1-0 3-1-0 14-7-0 3-5-0			
MAINE HIGH POINT VMI vs New Mexico vs Texas A&M vs Nebraska at Michigan MD. EASTERN SHORE OLE MISS THE CITADEL CHARLESTON SOUTHERN UMBC	11/11/16 11/15/16 11/19/16 11/25/16 11/25/16 11/27/16 12/07/16 12/17/16 12/17/16 12/17/16 12/20/16 12/28/16	80-67 99-73 88-72 92-72 65-68 66-53 73-70 75-59 80-75 113-71 87-59 87-70	W W W W W W W W W W W	HAMILTON,J 0-0-0 DNP 2-1-0 DNP DNP DNP DNP DNP DNP DNP DNP DNP DNP	LEDAY,ZACH 20-12-2 12-5-1 23-12-2 16-3-2 8-5-0 19-9-4 18-6-0 23-6-1 15-7-0 16-9-1 14-7-2 14-9-4	GALLOWAY,M 0-0-0 0-0-0 0-0-0 DNP DNP DNP DNP DNP 0 DNP 0-0-0 3-1-0 0-0-0	OUTLAW,TY 1-3-0 6-2-0 2-3-1 8-1-0 3-2-0 0-2-0 3-1-0 3-1-0 3-1-0 14-7-0 3-5-0 2-0-0			
MAINE HIGH POINT VMI vs New Mexico vs Texas A&M vs Nebraska at Michigan MD. EASTERN SHORE OLE MISS THE CITADEL CHARLESTON SOUTHERN UMBC DUKE	11/11/16 11/15/16 11/19/16 11/25/16 11/25/16 11/27/16 11/30/16 12/07/16 12/17/16 12/20/16 12/28/16 12/28/16	80-67 99-73 88-72 92-72 65-68 66-53 73-70 75-59 80-75 113-71 87-59 87-70 89-75	W W W W W W W W W W W	HAMILTON,J 0-0-0 9-3-0 DNP 2-1-0 DNP DNP DNP DNP DNP DNP DNP DNP DNP DNP	LEDAY,ZACH 20-12-2 12-5-1 23-12-2 16-3-2 8-5-0 19-9-4 18-6-0 23-6-1 15-7-0 16-9-1 14-7-2 14-9-4 11-7-0	GALLOWAY,M 0-0-0 0-0-0 0-0-0 DNP DNP DNP DNP DNP 0-0-0 3-1-0 0-0-0 DNP	OUTLAW,TY 1-3-0 6-2-0 2-3-1 8-1-0 3-2-0 0-2-0 3-1-0 3-1-0 3-1-0 14-7-0 3-5-0 2-0-0 0-2-1			
MAINE HIGH POINT VMI vs New Mexico vs Texas A&M vs Nebraska at Michigan MD. EASTERN SHORE OLE MISS THE CITADEL CHARLESTON SOUTHERN UMBC DUKE at NC State	11/11/16 11/15/16 11/19/16 11/25/16 11/25/16 11/27/16 11/30/16 12/07/16 12/17/16 12/20/16 12/28/16 12/28/16 12/31/16 01/04/17	80-67 99-73 88-72 92-72 65-68 66-53 73-70 75-59 80-75 113-71 87-59 87-70 89-75 78-104	W W W W W W W W W W W U U	HAMILTON,J 0-0-0 9-3-0 DNP 2-1-0 DNP DNP DNP DNP DNP DNP DNP DNP DNP DNP	LEDAY,ZACH 20-12-2 12-5-1 23-12-2 16-3-2 8-5-0 19-9-4 18-6-0 23-6-1 15-7-0 16-9-1 14-7-2 14-9-4 11-7-0 16-6-2	GALLOWAY,M 0-0-0 0-0-0 0-0-0 DNP DNP DNP DNP DNP 0-0-0 3-1-0 0-0-0 DNP 0-0-0 DNP 0-0-0 0-0-	OUTLAW,TY 1-3-0 6-2-0 2-3-1 8-1-0 3-2-0 0-2-0 3-1-0 3-1-0 14-7-0 3-5-0 2-0-0 0-2-1 9-1-0			
MAINE HIGH POINT VMI vs New Mexico vs Texas A&M vs Nebraska at Michigan MD. EASTERN SHORE OLE MISS THE CITADEL CHARLESTON SOUTHERN UMBC DUKE at NC State at Florida State	11/11/16 11/15/16 11/19/16 11/25/16 11/25/16 11/27/16 11/30/16 12/07/16 12/11/16 12/20/16 12/28/16 12/31/16 01/04/17 01/07/17	80-67 99-73 88-72 92-72 65-68 66-53 73-70 75-59 80-75 113-71 87-59 87-70 89-75 78-104 78-93	W W W W W W W W W W U U L L	HAMILTON,J 0-0-0 9-3-0 DNP 2-1-0 DNP DNP DNP DNP DNP DNP DNP DNP DNP DNP	LEDAY,ZACH 20-12-2 12-5-1 23-12-2 16-3-2 8-5-0 19-9-4 18-6-0 23-6-1 15-7-0 16-9-1 14-7-2 14-9-4 11-7-0 16-6-2 19-7-1	GALLOWAY,M 0-0-0 0-0-0 0-0-0 DNP DNP DNP DNP 0-0-0 3-1-0 0-0-0 DNP 0-0-0 DNP 0-0-0 0-	OUTLAW,TY 1-3-0 6-2-0 2-3-1 8-1-0 3-2-0 0-2-0 3-1-0 3-1-0 14-7-0 3-5-0 2-0-0 0-2-1 9-1-0 4-3-0			
MAINE HIGH POINT VMI vs New Mexico vs Texas A&M vs Nebraska at Michigan MD. EASTERN SHORE OLE MISS THE CITADEL CHARLESTON SOUTHERN UMBC DUKE at NC State at Florida State SYRACUSE	11/11/16 11/15/16 11/19/16 11/24/16 11/25/16 11/27/16 12/07/16 12/07/16 12/17/16 12/20/16 12/28/16 12/28/16 01/04/17 01/07/17	80-67 99-73 88-72 92-72 65-68 66-53 73-70 75-59 80-75 113-71 87-59 87-70 87-70 89-75 78-104 78-93 83-73	W W U W W W W W W U U U U U U	HAMILTON,J 0-0-0 9-3-0 DNP 2-1-0 DNP DNP DNP DNP DNP DNP DNP DNP DNP DNP	LEDAY,ZACH 20-12-2 12-5-1 23-12-2 16-3-2 8-5-0 19-9-4 18-6-0 23-6-1 15-7-0 16-9-1 14-7-2 14-9-4 11-7-0 16-6-2 19-7-1 22-6-1	GALLOWAY,M 0-0-0 0-0-0 0-0-0 DNP DNP DNP DNP 0-0-0 3-1-0 0-0-0 DNP 0-0-0 DNP 0-0-0 0-0-0 DNP 0-0-0 0-0-	OUTLAW,TY 1-3-0 6-2-0 2-3-1 8-1-0 3-2-0 0-2-0 3-1-0 3-1-0 3-1-0 14-7-0 3-5-0 2-0-0 0-2-1 9-1-0 4-3-0 2-2-0			
MAINE HIGH POINT VMI vs New Mexico vs Texas A&M vs Nebraska at Michigan MD. EASTERN SHORE OLE MISS THE CITADEL CHARLESTON SOUTHERN UMBC DUKE at NC State at Florida State SYRACUSE NOTRE DAME	11/11/16 11/15/16 11/19/16 11/25/16 11/25/16 11/25/16 11/30/16 12/07/16 12/17/16 12/17/16 12/28/16 12/28/16 12/28/16 01/04/17 01/07/17 01/10/17 01/14/17	80-67 99-73 88-72 92-72 65-68 66-53 73-70 75-59 80-75 113-71 87-59 87-70 89-75 78-104 78-93 83-73 71-76	W W U W W W W W W U U U U U	HAMILTON,J 0-0-0 9-3-0 DNP 2-1-0 DNP DNP DNP DNP DNP DNP DNP DNP DNP DNP	LEDAY,ZACH 20-12-2 12-5-1 23-12-2 16-3-2 8-5-0 19-9-4 18-6-0 23-6-1 15-7-0 16-9-1 14-7-2 14-9-4 11-7-0 16-6-2 19-7-1 22-6-1 10-8-2	GALLOWAY,M 0-0-0 0-0-0 DNP DNP DNP DNP 0-0-0 3-1-0 0-0-0 DNP 0-0-0 0-0-0 DNP 0-0-0 0-	OUTLAW,TY 1-3-0 6-2-0 2-3-1 8-1-0 3-2-0 0-2-0 3-1-0 3-1-0 3-1-0 3-5-0 2-0-0 0-2-1 9-1-0 4-3-0 2-2-0 0-1-0			
MAINE HIGH POINT VMI vs New Mexico vs Texas A&M vs Nebraska at Michigan MD. EASTERN SHORE OLE MISS THE CITADEL CHARLESTON SOUTHERN UMBC DUKE at NC State at Florida State SYRACUSE NOTRE DAME GEORGIA TECH	11/11/16 11/15/16 11/19/16 11/25/16 11/25/16 11/27/16 12/07/16 12/07/16 12/17/16 12/20/16 12/28/16 12/28/16 12/31/16 01/04/17 01/10/17 01/14/17 01/14/17	80-67 99-73 88-72 92-72 65-68 66-53 73-70 75-59 80-75 113-71 87-59 87-70 89-75 78-104 78-93 83-73 71-76 62-61	W W U W W W W W W U U U U U U U	HAMILTON,J 0-0-0 DNP 2-1-0 DNP DNP DNP DNP DNP DNP DNP DNP DNP DNP	LEDAY,ZACH 20-12-2 12-5-1 23-12-2 16-3-2 8-5-0 19-9-4 18-6-0 23-6-1 15-7-0 16-9-1 14-7-2 14-9-4 11-7-0 16-6-2 19-7-1 22-6-1 10-8-2 17-5-1	GALLOWAY,M 0-0-0 0-0-0 DNP DNP DNP DNP 0-0-0 3-1-0 0-0-0 DNP 0-0-0 DNP 0-0-0 DNP 0-0-0 DNP 0-0-0 DNP 0-0-0 DNP 0-0-0 DNP 0-0-0 DNP 0-0-0 DNP 0-0-0 DNP 0-0-0 DNP 0-0-0 DNP 0-0-0 DNP 0-0-0 0-0 0-0 0-0 0-0 0-0 0-0	OUTLAW,TY 1-3-0 6-2-0 2-3-1 8-1-0 3-2-0 0-2-0 3-1-0 3-1-0 14-7-0 3-5-0 2-0-0 0-2-1 9-1-0 4-3-0 2-2-0 0-1-0 0-4-0			
MAINE HIGH POINT VMI vs New Mexico vs Texas A&M vs Nebraska at Michigan MD. EASTERN SHORE OLE MISS THE CITADEL CHARLESTON SOUTHERN UMBC DUKE at NC State at Florida State SYRACUSE NOTRE DAME GEORGIA TECH at Clemson	11/11/16 11/15/16 11/19/16 11/25/16 11/25/16 11/27/16 12/07/16 12/17/16 12/17/16 12/20/16 12/28/16 12/28/16 12/31/16 01/04/17 01/07/17 01/10/17 01/14/17 01/18/17 1/22/17	80-67 99-73 88-72 92-72 65-68 66-53 73-70 75-59 80-75 113-71 87-59 87-70 89-75 78-104 78-93 83-73 71-76 62-61 82-81	W W W W W W W W W U U U U U U U U U U U	HAMILTON,J 0-0-0 DNP 2-1-0 DNP DNP DNP DNP DNP DNP DNP DNP DNP DNP	LEDAY,ZACH 20-12-2 12-5-1 23-12-2 16-3-2 8-5-0 19-9-4 18-6-0 23-6-1 15-7-0 16-9-1 14-7-2 14-9-4 11-7-0 16-6-2 19-7-1 22-6-1 10-8-2 17-5-1 16-5-2	GALLOWAY,M 0-0-0 0-0-0 DNP DNP DNP DNP DNP 0-0-0 3-1-0 0-0-0 3-1-0 0-0-0 DNP 0-0-0 DNP 0-0-0 DNP 0-0-0 DNP 0-0-0 DNP	OUTLAW,TY 1-3-0 6-2-0 2-3-1 8-1-0 3-2-0 0-2-0 3-1-0 3-1-0 3-5-0 2-0-0 0-2-1 9-1-0 4-3-0 2-2-0 0-1-0 0-4-0 8-4-0			
MAINE HIGH POINT VMI vs New Mexico vs Texas A&M vs Nebraska at Michigan MD. EASTERN SHORE OLE MISS THE CITADEL CHARLESTON SOUTHERN UMBC DUKE at NC State at Florida State SYRACUSE NOTRE DAME GEORGIA TECH at Clemson at North Carolina	11/11/16 11/15/16 11/19/16 11/25/16 11/25/16 11/25/16 11/30/16 12/07/16 12/17/16 12/17/16 12/20/16 12/28/16 12/31/16 01/04/17 01/04/17 01/10/17 01/14/17 01/18/17 1/22/17 01/26/17	80-67 99-73 88-72 92-72 65-68 66-53 73-70 75-59 80-75 113-71 87-59 87-70 89-75 78-104 78-93 83-73 83-73 71-76 62-61 82-81 72-91	W W W W W W W W W U U U U U U U U U U	HAMILTON,J 0-0-0 9-3-0 DNP 2-1-0 DNP DNP DNP DNP DNP DNP DNP DNP DNP DNP	LEDAY,ZACH 20-12-2 12-5-1 23-12-2 16-3-2 8-5-0 19-9-4 18-6-0 23-6-1 15-7-0 16-9-1 14-7-2 14-9-4 11-7-0 16-6-2 19-7-1 22-6-1 10-8-2 17-5-1 16-5-2 12-3-0	GALLOWAY,M 0-0-0 0-0-0 DNP DNP DNP DNP 0-0-0 3-1-0 0-0-0 3-1-0 0-0-0 0-0-0 DNP 0-0-0 DNP 0-0-0 DNP 0-0-0 DNP 0-0-0 DNP 0-0-0 0	OUTLAW,TY 1-3-0 6-2-0 2-3-1 8-1-0 3-2-0 0-2-0 3-1-0 3-1-0 3-1-0 3-1-0 14-7-0 3-5-0 2-0-0 0-2-1 9-1-0 4-3-0 2-2-0 0-1-0 0-4-0 8-4-0 3-5-1			
MAINE HIGH POINT VMI vs New Mexico vs Texas A&M vs Nebraska at Michigan MD. EASTERN SHORE OLE MISS THE CITADEL CHARLESTON SOUTHERN UMBC DUKE at NC State at NC State at Florida State SYRACUSE NOTRE DAME GEORGIA TECH at Clemson at North Carolina BOSTON COLLEGE	11/11/16 11/15/16 11/19/16 11/25/16 11/25/16 11/27/16 12/07/16 12/11/16 12/20/16 12/28/16 12/28/16 12/31/16 01/04/17 01/07/17 01/10/17 01/10/17 01/18/17 1/22/17 01/26/17 01/29/17	80-67 99-73 88-72 92-72 65-68 66-53 73-70 75-59 80-75 113-71 87-59 87-70 89-75 78-104 78-93 83-73 71-76 62-61 82-61 82-61 85-79	W W W W W W W W W U U U U U U U U U U U	HAMILTON,J 0-0-0 9-3-0 DNP 2-1-0 DNP DNP DNP DNP DNP DNP DNP DNP DNP DNP	LEDAY,ZACH 20-12-2 12-5-1 23-12-2 16-3-2 8-5-0 19-9-4 18-6-0 23-6-1 15-7-0 16-9-1 14-7-2 14-7-2 14-7-4 14-7-2 14-7-4 14-7-2 14-7-1 22-6-1 10-8-2 17-5-1 16-5-2 12-3-0 17-3-1	GALLOWAY,M 0-0-0 0-0-0 DNP DNP DNP DNP 0-0-0 3-1-0 0-0-0 3-1-0 0-0-0 DNP 0-0-0 DNP 0-0-0 DNP 0-0-0 DNP 0-0-0 DNP 0-0-0 DNP 0-0-0 DNP 0-0-0 DNP 0-0-0 DNP 0-0-0 DNP 0-0-0 DNP 0-0-0 0-0-0 DNP 0-0-0 0	OUTLAW,TY 1-3-0 6-2-0 2-3-1 8-1-0 3-2-0 0-2-0 3-1-0 3-1-0 3-1-0 14-7-0 3-5-0 2-0-0 0-2-1 9-1-0 4-3-0 2-2-0 0-1-0 0-4-0 8-4-0 3-5-1 9-1-0			
MAINE HIGH POINT VMI vs New Mexico vs Texas A&M vs Nebraska at Michigan MD. EASTERN SHORE OLE MISS THE CITADEL CHARLESTON SOUTHERN UMBC DUKE at NC State at Florida State SYRACUSE NOTRE DAME GEORGIA TECH at Clemson at North Carolina BOSTON COLLEGE at Virginia	11/11/16 11/15/16 11/19/16 11/25/16 11/25/16 11/25/16 11/27/16 12/07/16 12/17/16 12/20/16 12/28/16 12/28/16 12/28/16 01/04/17 01/07/17 01/14/17 01/18/17 1/22/17 01/26/17 01/29/17 02/01/17	80-67 99-73 88-72 92-72 65-68 66-53 73-70 75-59 80-75 113-71 87-59 87-70 89-75 78-104 78-93 83-73 71-76 62-61 82-81 72-91 85-79 48-71	W W W W W W W W W U U U U U U U U U	HAMILTON,J 0-0-0 9-3-0 DNP 2-1-0 DNP DNP DNP DNP DNP DNP DNP DNP DNP DNP	LEDAY,ZACH 20-12-2 12-5-1 23-12-2 16-3-2 8-5-0 19-9-4 18-6-0 23-6-1 15-7-0 16-9-1 14-7-2 14-9-4 11-7-0 16-6-2 19-7-1 22-6-1 10-8-2 17-5-1 16-5-2 12-3-0 17-3-1 12-6-0	GALLOWAY,M 0-0-0 0-0-0 DNP DNP DNP DNP 0-0-0 3-1-0 0-0-0 DNP 0-0-0 DNP 0-0-0 DNP 0-0-0 DNP 0-0-0 DNP 0-0-0 DNP 0-0-0 DNP 0-0-0 DNP 0-0-0 DNP 0-0-0 DNP 0-0-0 DNP 0-0-0 DNP 0-0-0 DNP 0-0-0 0-0	OUTLAW,TY 1-3-0 6-2-0 2-3-1 8-1-0 3-2-0 0-2-0 3-1-0 3-1-0 14-7-0 3-5-0 2-0-0 0-2-1 9-1-0 4-3-0 2-2-0 0-1-0 0-4-0 8-4-0 3-5-1 9-1-0 5-1-0			
MAINE HIGH POINT VMI vs New Mexico vs Texas A&M vs Nebraska at Michigan MD. EASTERN SHORE OLE MISS THE CITADEL CHARLESTON SOUTHERN UMBC DUKE at NC State at Florida State SYRACUSE NOTRE DAME GEORGIA TECH at Clemson at North Carolina BOSTON COLLEGE at Virginia at Miami	11/11/16 11/15/16 11/19/16 11/24/16 11/25/16 11/27/16 11/30/16 12/07/16 12/07/16 12/07/16 12/28/16 12/28/16 12/31/16 01/04/17 01/07/17 01/01/17 01/14/17 01/18/17 1/22/17 01/29/17 02/01/17 02/01/17 02-08-17	80-67 99-73 88-72 92-72 65-68 66-53 73-70 75-59 80-75 113-71 87-59 87-70 89-75 78-104 78-93 83-73 71-76 62-61 72-91 82-81 72-91 82-79 48-71 68-74	W W U W W W W W U U U U U U U U U U U	HAMILTON,J 0-0-0 9-3-0 DNP 2-1-0 DNP DNP DNP DNP DNP DNP DNP DNP DNP DNP	LEDAY,ZACH 20-12-2 12-5-1 23-12-2 16-3-2 8-5-0 19-9-4 18-6-0 23-6-1 15-7-0 16-9-1 14-7-2 14-9-4 11-7-0 16-6-2 19-7-1 22-6-1 10-8-2 17-5-1 16-5-2 12-3-0 17-3-1 12-6-0 10-10-2	GALLOWAY,M 0-0-0 0-0-0 DNP DNP DNP DNP 0-0-0 3-1-0 0-0-0 DNP 0-0-0 DNP 0-0-0 DNP 0-0-0 DNP 0-0-0 DNP 0-0-0 DNP 0-0-0 DNP 0-0-0 DNP 0-0-0 DNP 0-0-0 DNP 0-0-0 DNP 0-0-0 DNP 0-0-0 DNP 0-0-0 0-0	OUTLAW,TY 1-3-0 6-2-0 2-3-1 8-1-0 3-2-0 0-2-0 3-1-0 3-1-0 14-7-0 3-5-0 2-0-0 0-2-1 9-1-0 4-3-0 2-2-0 0-1-0 0-4-0 8-4-0 3-5-1 9-1-0 5-1-0 0-0-0			
MAINE HIGH POINT VMI vs New Mexico vs Texas A&M vs Nebraska at Michigan MD. EASTERN SHORE OLE MISS THE CITADEL CHARLESTON SOUTHERN UMBC DUKE at NC State at Florida State SYRACUSE NOTRE DAME GEORGIA TECH at Clemson at North Carolina BOSTON COLLEGE at Virginia at Miami VIRGINIA	11/11/16 11/15/16 11/12/16 11/22/16 11/25/16 11/27/16 12/07/16 12/07/16 12/17/16 12/28/16 12/28/16 12/28/16 12/28/16 01/04/17 01/0/17 01/10/17 01/14/17 01/29/17 02/02/17 02/02/17	80-67 99-73 88-72 92-72 65-68 66-53 73-70 75-59 80-75 113-71 87-59 87-70 89-75 78-104 78-93 83-73 71-76 62-61 82-81 72-91 85-79 48-71 85-79 48-74 80-78	W W W W W W W W U U U U U U U U U U U U	HAMILTON,J 0-0-0 9-3-0 DNP 2-1-0 DNP DNP DNP DNP DNP DNP DNP DNP DNP DNP	LEDAY,ZACH 20-12-2 12-5-1 23-12-2 16-3-2 8-5-0 19-9-4 18-6-0 23-6-1 15-7-0 16-9-1 14-7-2 14-9-4 11-7-0 16-6-2 19-7-1 22-6-1 10-8-2 17-5-1 16-5-2 12-3-0 17-3-1 12-6-0 10-10-2 11-6-0	GALLOWAY,M 0-0-0 0-0-0 DNP DNP DNP DNP 0-0-0 3-1-0 0-0-0 DNP 0-0-0 DNP 0-0-0 DNP 0-0-0 DNP 0-0-0 DNP 0-0-0 DNP 0-0-0 DNP 0-0-0 DNP 0-0-0 DNP 0-0-0 DNP 0-0-0 DNP 0-0-0 DNP 0-0-0 DNP 0-0-0 DNP 0-0-0 0-0 0-	OUTLAW,TY 1-3-0 6-2-0 2-3-1 8-1-0 3-2-0 0-2-0 3-1-0 3-1-0 14-7-0 3-5-0 2-0-0 0-2-1 9-1-0 4-3-0 2-2-0 0-1-0 0-4-0 8-4-0 3-5-1 9-1-0 5-1-0 0-0-0 2-1-1			
MAINE HIGH POINT VMI vs New Mexico vs Texas A&M vs Nebraska at Michigan MD. EASTERN SHORE OLE MISS THE CITADEL CHARLESTON SOUTHERN UMBC DUKE at NC State at Florida State SYRACUSE NOTRE DAME GEORGIA TECH at Clemson at North Carolina BOSTON COLLEGE at Virginia at Miami VIRGINIA at Pitt	11/11/16 11/15/16 11/19/16 11/25/16 11/25/16 11/25/16 11/20/16 12/07/16 12/07/16 12/17/16 12/17/16 12/28/16 12/28/16 12/31/16 01/04/17 01/07/17 01/10/17 01/14/17 01/18/17 1/22/17 01/26/17 02/02/17 02/12/17 2/14/17	80-67 99-73 88-72 92-72 65-68 66-53 73-70 75-59 80-75 113-71 87-59 87-70 89-75 78-104 78-93 83-73 71-76 62-61 82-81 72-91 85-79 48-71 68-74 80-78 66-63	W W W W W W W W U U U U U U U U U U U U	HAMILTON,J 0-0-0 DNP 2-1-0 DNP DNP DNP DNP DNP DNP DNP DNP	LEDAY,ZACH 20-12-2 12-5-1 23-12-2 16-3-2 8-5-0 19-9-4 18-6-0 23-6-1 15-7-0 16-9-1 14-7-2 14-9-4 11-7-0 16-6-2 19-7-1 22-6-1 10-8-2 17-5-1 16-5-2 12-3-0 17-3-1 12-6-0 10-10-2 11-6-0 10-11-1	GALLOWAY,M 0-0-0 0-0-0 DNP DNP DNP DNP 0-0-0 3-1-0 0-0-0 3-1-0 0-0-0 DNP 0-0-0 DNP 0-0-0 DNP 0-0-0 DNP 0-0-0 DNP 0-0-0 DNP 0-0-0 DNP 0-0-0 DNP DNP 0-0-0 DNP 0-0-0 DNP 0-0-0-0 0-0-0 0-0-0 0-0-0 0-0-0 0-0-0 0-0-0 0-0-0 0-0-	OUTLAW,TY 1-3-0 6-2-0 2-3-1 8-1-0 3-2-0 0-2-0 3-1-0 3-1-0 14-7-0 3-5-0 2-0-0 0-2-1 9-1-0 4-3-0 2-2-0 0-1-0 0-4-0 8-4-0 3-5-1 9-1-0 5-1-0 5-1-0 0-0-0 2-1-1 3-2-0			
MAINE HIGH POINT VMI vs New Mexico vs Texas A&M vs Nebraska at Michigan MD. EASTERN SHORE OLE MISS THE CITADEL CHARLESTON SOUTHERN UMBC DUKE at NC State at Florida State SYRACUSE NOTRE DAME GEORGIA TECH at Clemson at North Carolina BOSTON COLLEGE at Virginia at Miami VIRGINIA at Pitt at LOUISVILLE	11/11/16 11/15/16 11/12/16 11/25/16 11/25/16 11/25/16 11/27/16 12/07/16 12/07/16 12/17/16 12/17/16 12/28/16 12/28/16 12/28/16 12/31/16 01/04/17 01/07/17 01/07/17 01/07/17 01/10/17 01/29/17 02/02/17 02/12/17 2/14/17 2/18/17	80-67 99-73 88-72 92-72 65-68 66-53 73-70 75-59 80-75 113-71 87-59 87-70 89-75 78-104 78-93 83-73 71-76 62-61 82-81 72-91 85-79 48-71 85-79 48-74 80-78 66-63 90-94	W W V W W W W W V V V V V V V V V V V V	HAMILTON,J 0-0-0 9-3-0 DNP 2-1-0 DNP DNP DNP DNP DNP DNP DNP DNP	LEDAY,ZACH 20-12-2 12-5-1 23-12-2 16-3-2 8-5-0 19-9-4 18-6-0 23-6-1 15-7-0 16-9-1 14-7-2 14-9-4 11-7-0 16-6-2 19-7-1 22-6-1 10-8-2 17-5-1 16-5-2 12-3-0 17-3-1 12-6-0 10-11-2 11-6-0 10-11-1 18-9-3	GALLOWAY,M 0-0-0 0-0-0 DNP DNP DNP DNP 0-0-0 3-1-0 0-0-0 3-1-0 0-0-0 DNP 0-0-0 DNP 0-0-0 DNP 0-0-0 DNP 0-0-0 DNP 0-0-0 DNP 0-0-0 DNP 0-0-0 DNP 0-0-0 DNP 0-0-0 DNP 0-0-0 0-0-	OUTLAW,TY 1-3-0 6-2-0 2-3-1 8-1-0 3-2-0 0-2-0 3-1-0 3-1-0 14-7-0 3-5-0 2-0-0 0-2-1 9-1-0 4-3-0 2-2-0 0-1-0 0-4-0 8-4-0 3-5-1 9-1-0 5-1-0 0-0-0 2-1-1 3-2-0 19-7-1			
MAINE HIGH POINT VMI vs New Mexico vs Texas A&M vs Nebraska at Michigan MD. EASTERN SHORE OLE MISS THE CITADEL CHARLESTON SOUTHERN UMBC DUKE at NC State at Florida State SYRACUSE NOTRE DAME GEORGIA TECH at Clemson at North Carolina BOSTON COLLEGE at Virginia at Miami VIRGINIA at Pitt at LOUISVILLE CLEMSON	11/11/16 11/15/16 11/19/16 11/25/16 11/25/16 11/25/16 11/27/16 12/07/16 12/17/16 12/17/16 12/28/16 12/28/16 12/28/16 12/28/16 12/28/16 12/21/17 01/07/17 01/07/17 01/07/17 01/10/17 01/14/17 01/29/17 02/02/17 02/12/17 2/14/17 02/21/17	80-67 99-73 88-72 92-72 65-68 66-53 73-70 75-59 80-75 113-71 87-59 87-70 89-75 78-104 78-93 83-73 71-76 62-61 82-81 72-91 85-79 48-71 85-79 48-74 80-78 66-63 90-94 71-70	W W W W W W W W W U U U U U U U U U U U	HAMILTON,J 0-0-0 9-3-0 DNP 2-1-0 DNP DNP DNP DNP DNP DNP DNP DNP	LEDAY,ZACH 20-12-2 12-5-1 23-12-2 16-3-2 8-5-0 19-9-4 18-6-0 23-6-1 15-7-0 16-9-1 14-7-2 14-9-4 11-7-0 16-6-2 19-7-1 22-6-1 10-8-2 17-5-1 16-5-2 12-3-0 17-3-1 12-6-0 10-10-2 11-6-0 10-11-1 18-9-3 19-8-0	GALLOWAY,M 0-0-0 0-0-0 DNP DNP DNP DNP 0-0-0 3-1-0 0-0-0 3-1-0 0-0-0 0-0-0 DNP 0-0-0 DNP 0-0-0 DNP 0-0-0 0-0-0 DNP 0-0-0 DNP 0-0-0 DNP 0-0-0 DNP 0-0-0 DNP 0-0-0 DNP 0-0-0 0-0-0 DNP 0-0-0 0-0-1 0-0-0 0-0-0 0-0-1 0-0-0-0 0-0-0 0-0-0 0-0-0-0 0-0-0 0-0-0 0-0-0 0-0-0	OUTLAW,TY 1-3-0 6-2-0 2-3-1 8-1-0 3-2-0 0-2-0 3-1-0 3-1-0 3-1-0 3-5-0 2-0-0 0-2-1 9-1-0 4-3-0 2-2-0 0-1-0 0-4-0 8-4-0 3-5-1 9-1-0 5-1-0 0-0-0 2-1-1 3-2-0 19-7-1 8-2-1			
MAINE HIGH POINT VMI vs New Mexico vs Texas A&M vs Nebraska at Michigan MD. EASTERN SHORE OLE MISS THE CITADEL CHARLESTON SOUTHERN UMBC DUKE at NC State at Florida State SYRACUSE NOTRE DAME GEORGIA TECH at Clemson at North Carolina BOSTON COLLEGE at Virginia at Miami VIRGINIA at Pitt at LOUISVILLE	11/11/16 11/15/16 11/12/16 11/25/16 11/25/16 11/25/16 11/27/16 12/07/16 12/07/16 12/17/16 12/17/16 12/28/16 12/28/16 12/28/16 12/31/16 01/04/17 01/07/17 01/07/17 01/07/17 01/10/17 01/29/17 02/02/17 02/12/17 2/14/17 2/18/17	80-67 99-73 88-72 92-72 65-68 66-53 73-70 75-59 80-75 113-71 87-59 87-70 89-75 78-104 78-93 83-73 71-76 62-61 82-81 72-91 85-79 48-71 85-79 48-74 80-78 66-63 90-94	W W V W W W W W V V V V V V V V V V V V	HAMILTON,J 0-0-0 9-3-0 DNP 2-1-0 DNP DNP DNP DNP DNP DNP DNP DNP	LEDAY,ZACH 20-12-2 12-5-1 23-12-2 16-3-2 8-5-0 19-9-4 18-6-0 23-6-1 15-7-0 16-9-1 14-7-2 14-9-4 11-7-0 16-6-2 19-7-1 22-6-1 10-8-2 17-5-1 16-5-2 12-3-0 17-3-1 12-6-0 10-11-2 11-6-0 10-11-1 18-9-3	GALLOWAY,M 0-0-0 0-0-0 DNP DNP DNP DNP 0-0-0 3-1-0 0-0-0 3-1-0 0-0-0 DNP 0-0-0 DNP 0-0-0 DNP 0-0-0 DNP 0-0-0 DNP 0-0-0 DNP 0-0-0 DNP 0-0-0 DNP 0-0-0 DNP 0-0-0 DNP 0-0-0 0-0-	OUTLAW,TY 1-3-0 6-2-0 2-3-1 8-1-0 3-2-0 0-2-0 3-1-0 3-1-0 14-7-0 3-5-0 2-0-0 0-2-1 9-1-0 4-3-0 2-2-0 0-1-0 0-4-0 8-4-0 3-5-1 9-1-0 5-1-0 0-0-0 2-1-1 3-2-0 19-7-1			

Official Basketball Box Score -- Game Totals -- Final Statistics Maine vs Virginia Tech 11/11/16 9:00 PM at Cassell Coliseum, Blacksburg, Va.

Maine 67 • 0-1

Total 3-Ptr Rebounds															
			Total	3-Ptr		Reb	oun	ds							
##	Player		FG-FGA	FG-FGA	FT-FTA	Off	Def	Tot	PF	TP	Α	то	Blk	Stl	Min
01	Aaron Calixte	*	2-10	0-6	3-3	0	1	1	0	7	2	0	0	0	31
02	Austin Howard	*	3-8	2-4	0-0	0	3	3	0	8	0	1	0	0	24
10	Wes Myers	*	6-13	2-3	4-6	1	7	8	2	18	2	1	0	0	32
21	Ilker Er	*	2-10	2-6	2-3	0	3	3	5	8	0	2	0	0	20
50	Vincent Eze	*	1-2	0-0	0-0	0	3	3	5	2	0	1	0	0	10
00	Andrew Fleming		3-7	0-1	0-0	0	3	3	2	6	1	3	1	0	26
03	Ryan Bernstein		1-2	0-0	0-0	1	1	2	1	2	2	0	0	1	11
04	Marko Pirovic		1-4	0-3	1-2	0	4	4	2	3	0	2	0	0	21
05	Danny Evans		0-3	0-2	0-0	1	3	4	0	0	3	0	0	0	14
23	Jaquan Mckennon		3-6	1-3	0-0	0	1	1	0	7	1	1	0	1	8
32	Dennis Ashley		2-2	2-2	0-0	0	0	0	0	6	0	0	0	0	3
	Team					4	0	4							
	Totals		24-67	9-30	10-14	7	29	36	17	67	11	11	1	2	200
FG % 1st Half: 10-27 37.0% 2nd half: 14-40 35.0% Game: 24-67 35.8% Deadball 3FG % 1st Half: 3-11 27.3% 2nd half: 6-19 31.6% Game: 9-30 30.0% Rebounds FT % 1st Half: 6-8 7.6% Came: 10-14 7.4% 3															

Virginia Tech 80 • 1-0

			Total	3-Ptr Rebounds											
##	Player		FG-FGA	FG-FGA	FT-FTA	Off	Def	Tot	PF	TP	Α	то	Blk	Stl	Min
02	Khadim Sy	*	3-4	0-0	0-0	0	4	4	0	6	0	0	3	0	15
05	Justin Robinson	*	4-8	1-4	4-6	1	5	6	2	13	4	2	0	1	27
10	Justin Bibbs	*	2-11	2-5	0-0	1	1	2	1	6	3	1	0	0	31
13	Ahmed Hill	*	5-11	3-6	1-1	0	3	3	1	14	1	1	0	0	30
15	Chris Clarke	*	4-5	1-1	3-4	0	9	9	3	12	2	2	0	1	24
04	Seth Allen		4-7	0-2	0-0	0	1	1	1	8	2	1	0	1	24
22	Johnny Hamilton		0-0	0-0	0-0	0	0	0	0	0	0	0	0	0	3
32	Zach LeDay		8-13	0-1	4-4	5	7	12	0	20	2	2	0	0	26
33	Matt Galloway		0-2	0-2	0-0	0	0	0	0	0	0	0	0	0	5
42	Ty Outlaw		0-5	0-2	1-2	1	2	3	3	1	0	1	0	0	15
	Team					0	4	4							
	Totals		30-66	7-23	13-17	8	36	44	11	80	14	10	3	3	200
3FG	FG % 1st Half: 15-31 48.4% 2nd half: 15-35 42.9% Game: 30-66 45.5% Deadball 3FG % 1st Half: 4-11 36.4% And half: 3-12 25.0% Game: 7-23 30.4% Rebounds FT % 1st Half: 5-6 3.3% 2nd half: 8-11 72.7% Game: 7-12 30.4% Rebounds														

Officials: Roger Ayers, Justin Porterfield, Scott Arbogast Technical fouls: Maine-None. Virginia Tech-None. Attendance: 9567

Score by periods	1st	2nd	Total
Maine	29	38	67
Virginia Tech	39	41	80



Official Basketball Box Score -- Game Totals -- Final Statistics VMI vs Virginia Tech 11/19/16 7:00 PM at Cassell Coliseum, Blacksburg, Va.



 In
 Off
 2nd
 Fast

 Points
 Paint
 T/O
 Chance
 Break
 Bench

 VMI
 30
 11
 7
 0
 10

 VT
 52
 14
 10
 2
 44

Score tied - 2 times. Lead changed - 3 times.

VMI 72 • 1-2

۷M	11 /2 • 1-2		-												
			Total	3-Ptr			ooun								
##	Player		FG-FGA	FG-FGA	FT-FTA	Off	Def	Tot	PF	TP	Α	TO	Blk	Stl	Min
03	Adrian Rich	*	3-5	2-4	2-2	0	1	1	2	10	4	1	0	1	25
05	Fred Iruafemi	*	3-4	0-0	0-0	1	1	2	4	6	2	1	1	2	19
15	Trey Chapman	*	5-12	0-2	0-0	2	4	6	4	10	0	4	1	1	37
22	QJ Peterson	*	9-20	3-7	8-10	2	6	8	1	29	6	1	0	0	38
35	Julian Eleby	*	3-7	1-5	0-1	0	3	3	2	7	4	1	0	0	34
00	Austin Vereen		0-1	0-1	0-0	0	0	0	1	0	0	0	0	0	4
01	Keith Smith		1-3	1-2	0-0	0	0	0	3	3	0	1	1	0	14
02	Garrett Gilkeson		2-4	2-3	1-1	0	1	1	0	7	1	0	0	0	12
04	Chuchu Enechionyia		0-0	0-0	0-0	0	0	0	0	0	0	0	0	0	1
21	Armani Branch		0-1	0-0	0-0	1	0	1	2	0	0	0	0	0	7
24	Will Miller		0-2	0-0	0-1	1	1	2	4	0	0	2	0	0	7
25	Tyler Creammer		0-0	0-0	0-0	0	0	0	2	0	0	1	0	0	2
	Team					2	2	4							
	Totals		26-59	9-24	11-15	9	19	28	25	72	17	12	3	4	200
3FC		2nc		-28 46.4 -11 36.4 -11 72.7	% Gan	ne: 2 ne: 1 ne: 1	9-24	37	.1% .5% .3%						Deadball ebounds 1,1

Virginia Tech 88 • 3-0

	Total 3-Ptr Rebounds														
##	Player			FG-FGA	FT-FTA				PF	TP	А	то	Blk	Stl	Min
02	Khadim Sy	*	3-5	0-0	0-0	0	2	2	2	6	0	1	1	0	13
05	Justin Robinson	*	1-5	1-3	3-5	1	4	5	4	6	6	3	0	1	26
10	Justin Bibbs	*	5-7	3-5	0-0	0	2	2	2	13	1	3	0	0	37
13	Ahmed Hill	*	2-6	1-4	1-3	0	0	0	4	6	0	0	0	0	19
15	Chris Clarke	*	6-9	0-2	1-2	1	6	7	3	13	5	3	1	1	36
04	Seth Allen		7-9	0-0	1-5	0	1	1	3	15	5	2	0	0	29
32	Zach LeDay		7-11	0-0	9-14	3	9	12	1	23	2	0	1	0	31
33	Matt Galloway		0-0	0-0	0-0	0	0	0	0	0	0	0	0	0	1
42	Ty Outlaw		2-3	2-3	0-0	0	2	2	0	6	0	0	1	0	8
	Team					3	0	3							
	Totals		33-55	7-17	15-29	8	26	34	19	88	19	12	4	2	200
FG % 1st Half: 2-6 3.3% 2nd Half: 16-25 9 20 9 12 4 21200 FG % 1st Half: 2-6 33.3% 2nd half: 16-25 6 0.0% Deadball Deadball FG % 1st Half: 2-6 33.3% 2nd half: 5-11 45.5% Game: 7-17 41.2% Rebounds 8,1															
Tecl	Vfficials: Tim Nestor, Raymond Styons, Tony Chiazza echnical fouls: VMI-None. Virginia Tech-None. ttendance: 7714														

Score by periods 1st 2nd Total 34 38 72 44 44 88 VMI Virginia Tech

Last FG - VMI 2nd-00:17, VT 2nd-00:30. Largest lead - VMI by 6 1st-17:40, VT by 20 2nd-13:50. VMI led for 10:24. VT led for 27:58. Game was tied for 01:38.



Official Basketball Box Score -- Game Totals -- Final Statistics High Point vs Virginia Tech 11/15/16 7:00 PM at Cassell Coliseum, Blacksburg, Va.



High Point 73 • 1-1

			Total	3-Ptr		Reb	oun	ds							
##	Player		FG-FGA	FG-FGA	FT-FTA	Off	Def	Tot	PF	TP	Α	то	Blk	Stl	Min
03	WRIGHT, Jamal	*	4-10	2-6	2-2	0	3	3	3	12	4	3	0	2	28
22	FOX, Andre	*	9-16	4-6	1-2	0	2	2	0	23	1	3	0	0	31
24	LINDAUER, Anthony	*	0-4	0-3	4-4	0	0	0	1	4	3	2	0	0	21
25	MADISON, Ricky	*	0-0	0-0	0-0	1	4	5	4	0	1	2	0	0	18
33	BOWMAN JR, Miles	*	5-10	1-1	6-7	2	8	10	1	17	0	1	0	1	31
02	WHITE, Austin		1-2	1-2	0-0	0	2	2	3	3	0	0	0	0	17
04	WILLIAMS, Jalen		2-5	0-2	1-3	0	0	0	1	5	0	2	0	1	18
10	THOMPSON, Tarique		2-3	1-1	2-2	0	2	2	5	7	1	0	0	0	14
14	VARGO, Luke		0-2	0-2	0-2	0	4	4	2	0	0	0	1	0	12
15	THOMAS JR, CLIFF		0-0	0-0	2-4	0	2	2	0	2	0	0	0	0	8
34	WHITEHEAD, Jordan		0-0	0-0	0-0	0	0	0	0	0	0	1	0	0	2
	Team					0	1	1							
	Totals		23-52	9-23	18-26	3	28	31	20	73	10	14	1	4	200
3FG	6 % 1st Half: 10-26 38.5% 6 % 1st Half: 5-9 55.6% 7 % 1st Half: 9-13 69.2%	2nd		-26 50.0 -14 28.6 -13 69.2	% Gan	ne: 2 ne: 9 ne: 1	9-23	39	.1%						Deadball ebounds 4,1

Virginia Tech 99 • 2-0

			TULAT	3-ru		. Ker	Juui	ius							
##	Player		FG-FGA	FG-FGA	FT-FTA	Off	Def	Tot	PF	TP	Α	то	Blk	Stl	Min
02	Khadim Sy	*	6-9	0-0	2-4	4	2	6	3	14	1	1	1	0	17
05	Justin Robinson	*	2-6	0-4	1-1	1	3	4	4	5	4	2	0	1	21
10	Justin Bibbs	*	2-6	1-4	2-2	0	3	3	3	7	3	0	0	0	20
13	Ahmed Hill	*	7-12	6-11	0-2	0	3	3	1	20	4	0	0	2	34
15	Chris Clarke	*	3-4	0-0	3-5	1	4	5	2	9	6	2	0	1	26
04	Seth Allen		6-10	3-4	2-2	0	5	5	1	17	5	3	1	1	29
22	Johnny Hamilton		4-4	0-0	1-4	2	1	3	2	9	0	0	1	2	16
32	Zach LeDay		5-8	0-1	2-3	0	5	5	3	12	1	0	0	1	22
33	Matt Galloway		0-3	0-3	0-0	0	0	0	1	0	0	0	0	0	5
42	Ty Outlaw		2-4	2-3	0-0	0	2	2	2	6	0	1	0	0	10
	Team					1	0	1							
	Totals		37-66	12-30	13-23	9	28	37	22	99	24	9	3	8	200
3FG	% 1st Half: 8-14 57.1% 2	nd	l half: 14 half: 4- half: 7-	16 25.0	% Gan	ne: 3 ne: 1 ne: 1	2-30	0 40	.0%						Deadball ebounds 1,2

Rehounds

Total 2-Dtr

Officials: Doug Sirmons, Earl Walton, Clarence Armstrong Technical fouls: High Point-None. Virginia Tech-None. Attendance: 6428

Score by periods
 1st
 2nd
 Total

 34
 39
 73

 60
 39
 99

High Point Virginia Tech

Points HPU VT	In Paint 20 48	Off T/O 8 16	2nd Chance 6 11	Fast Break 5 11	Bench 17 44	
			- 0 times ged - 0 ti			

Last FG - HPU 2nd-02:56, VT 2nd-01:32. Largest lead - HPU None, VT by 33 1st-04:07. HPU led for 00:00. VT led for 39:43. Game was tied for 00:17.



Official Basketball Box Score - Game Totals - Final Statistics .)



	New	Hex	ico vs	Virgin	ia Tech	
11/24/16	1:30	PH :	at Tita	ın Cym	(Fuller	ton, Calif.)

New Mexico 72 • 3-1

			Total	3-Ptr		Re	hour	ub j							
**	Player		FG-FGA	FCI-FCIA	FT-FTA	OIF	Def	Tot	PF	TP	۸	то	84.	SN	Mir
82	WILLIAMS, Tim	1	8-13	0-1	3-4	6	- 5	11	1	19	1	1	2	0	- 37
11	AGET, Obij	e	2-5	0-0	1-1	0	3	3	0	5	0	0	1	0	14
63	HUNTER, Jordan		4-7	2-4	0-0	1	1	Z	2	10	-4	2	0	1	- 24
64	BROWN, Elijah	āl	5-13	2-7	4-6		3	4	3	16	0	2	0	0	2!
20	LOGWOOD, Sam		Z-6	0-0	0-1	1	2	3	2	- 4	2	1	0	0	24
25	UGUAK, Aher	-1	0-1	0-0	2-2	0	0	0	1	Z	0	0	0	0	11
8	HARRIS, Jalen		Z-3	0-0	1-1	0	0	0	1	5	3	1	0	0	10
14	KUIPER, Dane		0-2	0-1	0-0	0	1	1	1	0	0	1	1	0	11
23	ADAMS, Xavier		0-1	0-0	2-2	0	1	1	5	2	Ø	1	0	1	1
23	FURSTINGER, Joe		0-0	0-0	0-0	0	0	0	1	0	0	0	0	0	
24	JEFFERSON, Damien		1-Z	0-1	2-2	0	0	•	2	-4	1	1	0	0	14
55	MACDOUGALL, Connor		2-5	0-0	1-2	0	2	2	3	5	0	1	0	0	15
	Team					2	2	- 4							
	Totals	П	26-58	4-14	16-21	11	20	31	22	72	11	11	- 4	Z	200
			half: 11	-28 42.5 -7 14.3 -13 84.4				1 76	.8% .2%						1,1
			latal	3-66			baur						-		
*		-	_	FG-FGA			_	Tot		TP		_	_	કરાં	
82		1	Z-4	0-0	0-0	4	6	10	2	4	0	1	0	0	11
05		9	5-11	3-3	9-10	1	3	- 4	0	22	8	0	1	0	-40
50	Justin Bibbs	e)	5-10	3-6	0.0	0		1	3	13	2	1	0	1	2!
	Abroad Mill		6.44	9.9	9.9	0				1.0	- 12			- 0	0

100	Selected 15-35 47.9%	Zed halfs	16-27 59.	2% Gw	ne C	11-61		1.05						headbail
	Totals	31-6	2 11-24	19-20	10	25	35	21	92	20	8	3	6	200
	Team				1	1	2						_	
42	Ty Outlaw	0-3	0-2	2-2	0	3	3	3	2	1	0	0	0	11
33	Matt Galloway	0-1	0-1	0-0	0	0	0	0	-0	0	0	0	0	- 4
п	Zach LeDay	6-10		3-3	0	3	3	3	16	2	-4	1	3	31
22	Johnny Hamilton	0-0		2-2	1	0	1	1	2	0	0	0	0	2
64	Seth Allen	3-4	1-1	0-0	0	0	0	4	- 7	0	2	0	1	13
25	Chris Clarke	e 4-8	0-2	0-0	3	6	- 9	2	- 8	4	0	1	1	27
13	Ahmed Hill	g 6-11		3-3	0	2	2	3	18	3	0	0	0	31
50	Justin Bibba	\$ 5-16	3-6	0.0	0	1	1	3	13	2	1	0	1	25

3FG % ist Halfi 5-14 35.7% 2nd halfi 6-10 60.0% Gamei 11-24 45.8% FT % ist Halfi 9-9 100.0 2nd halfi 10-11 90.9% Gamei 19-20 93.0%

Officials: Chris Restatter, Mike Scyphers, Jason Daker Technical Inals: New Mexico-Nove, Virginia Tech-Nove.

endance: me 2 of the 2016 Wooden Legacy

Score by periods	3et	200	Total		In	¢#	2md	Feat	
New Hexico	36	36	72	Points	Pulat	τes	Chance	Brank	Bench
Virginia Tech	44	48	92	1911 1917	10 Palat 28 4	12	2mi Chance 14	10	39
					**				

Virginia Toch 66 + 5-1

Heyer
 Khadim Sy
 Khadim Sy
 Chris Clarke
 Justin Robinson
 Justin Bibbs
 Ahmed Hill
 seth Allen

Justin Bibbs Ahmod Hill Seth Allen Zach LeDay

04 82 42 Ty Outlaw Totale

Official Basketball Box Score — Game Totals — Final Statistics Texas AMM vs Virginia Tech 11/25/16 2:30 PH at Titan Gym (Fullerton, Calif.)

Tenas ABM 68 + 4-1

			Total	3-Ptr		Ret									
**	Player		FG-FGA	FG-FGA	FT-FTA	Off	Def	Tot	PF	TP		то	BİŁ	sti	Min
as	DJ Hogg	,	7-13	3-5	0-1	2	8	10	Z	17	4	z	1	0	34
10	Tonny Trocha-Morelos		3-10	0-3	1-2	2	3	5	1	7	0	- 2	0	0	21
*	Tyler Davis	c	6-10	0-0	0-2	3	7	10	Z	12	3	1	3	0	29
03	Admon Gilder		6-12	1-4	1-2	1	2	3	4	14	7	3	0	1	37
80	JC Hampton		0-5	0-3	0-0	0	-4	4	2	Ð	1	Z	0	0	22
62	Eric Vila		1-1	1-1	0-0	0	0	0	0	3	1	1	0	1	7
12	Chris Collins		0-2	0-2	0-0	0	1	1	1	0	0	1	0	0	13
23	Caleb Smith		0-0	0-0	0-0	0	1	1	1	0	0	1	0	0	6
62	Tavario Miller		1-1	0-0	0-0	0	3	Э	0	2	0	0	0	0	10
44	Robert Williams		6-11	0-1	1-1	5	5	10	0	13	1	0	1	2	21
	Team					2	0	2							
	Totals		30-65	5-19	3-8	15	34	49	13	68	17	13	5	- 4	200
'n	ginia Tech 65 • 4-1		Total	3-Ptr		Rei	hour	da							
	Player			FG-FGA	ET-ETA				PF	TP		то	Bİİ.	sel	Min
_															9
92	Khadim Sy	ţ	1-Z	0-0	0-0	1	2	3	3	2	0	0	0	0	9 36
012 015										2 14					36
012 015	Khadim Sy Justin Robinson		1-Z 4-10	0-0 1-3	0-0 5-6	1	2	3	3 1 1	2	0	2	0	0	36
05 10 13	Khadim Sy Justin Robinson Justin Bibbs		1-Z 4-10 0-4	0-0 1-3 0-2	0-0 5-6 2-2 0-0	1 0 0	2 1 1 5	3115	3 1 1 2	2 14 2 18	0 5 2 0	200	000	0	36 28 29
02 05 10 13	Khadim Sy Justin Robinson Justin Bibbs Ahmed Hill		1-2 4-10 0-4 6-14	0-0 1-3 0-2 6-11	0-0 5-6 2-2	1 0 0	2 1 1 5 7	3 1 1 5 9	3 1 1	2 14 2	0 5 2	0 2 0 0 2	0000	0	36
02 05 13 13 25 04	Khadim Sv Justin Robinson Justin Bibbs Ahmed Hill Chris Clarke		1-Z 4-10 0-4 6-14 1-6	0-0 1-3 0-2 6-11 0-1	0-0 5-6 2-2 0-0 1-2	1 0 0 2	2 1 1 5	3115	3 1 2 2 2	2 14 2 18 3	0 5 X 0 3	200	0000	0	36 28 29 24
02 05 13 13 13 13 13 13 13 13 13 13 13 13 13	Khadim Sy Justin Robinson Justin Bibbs Ahmed Hill Ohris Clarke Seth Allen		1-Z 4-10 0-4 6-14 1-6 4-10	0-0 1-3 0-2 6-11 0-1 2-6	0-0 5-6 2-2 0-0 1-2 0-1	1 0 0 2 0	211572	3 1 5 9 2	3 1 2 2 0	2 14 2 18 3 10	0 5 N 0 7 2	0 2 0 0 2 2	000100	001110	36 28 29 24 28
12 05 13 13 13 13 13 13 13 13 13 13 13 13 13	Khadim Sv Justin Robinson Justin Bibbs Ahmed Hill Chris Clarke Seth Allen Zach LeDay		1-2 4-10 0-4 6-14 1-6 4-10 4-11	0-0 1-3 0-2 6-11 0-1 2-6 0-2	0-0 5-6 2-2 0-0 1-2 0-1 0-0	1 0 0 2 0 2 0 2	2 1 5 7 2 3	3 1 5 9 2 5	3 1 2 2 0 3	2 14 18 3 10 8	0 5 2 0 3 2 0	0 2 0 2 2 1	0001001	0111001	36 28 29 24 20 35
02 05 10 13 13 13 13 13 14 13 14 13	Khadim Sy Justin Robinson Justin Bibbs Ahmed Hill Ohrin Clarke Seth Allen Zach LeDay Ty Outlaw Team Totaly		1-2 4-10 0-4 6-14 1-6 4-10 4-11 2-3 22-60	0-0 1-3 0-2 6-11 0-1 2-6 0-2 2-3 11-28	0-0 5-6 2-2 0-0 1-2 0-1 0-0 2-2 10-13	1 0 0 2 0 2 0 2 0 1 6	2 1 5 7 2 3 1 2 24	3 1 5 9 2 5 1 30	3 1 2 2 0 3 1 13	2 14 18 3 10 8	0 5 Z 0 3 2 0 0	0 2 0 2 2 1	0001001	001110010	36 28 29 24 28 35 11 200
are F	Khadim Sy Justin Robinson Justin Robinson Justin Bibbs Ahmed Hill Chris Clarke Seth Allen Zach Leibay Ty Outlaw Team Totals 14 Las Halls 12-33 40.0% 16 Las Halls 12-33 40.0% 16 Las Halls 12-33 40.0% 16 Las Halls 12-38 40.0% 17 Las Halls 12-38 40.0% 18 Las Halls 12-38 40.0% 19 Las Halls 12-38 40.	o o o o o o o o o o o o o o o o o o o	1-2 4-10 0-4 6-14 1-6 4-10 4-11 2-3 22-60 5 Juli 13 5 Juli 4 4 Juli 13 5 Juli 14 5 Jul	0-0 1-3 0-2 6-11 2-6 0-2 2-3 11-28 13-302 13-302 15-600 html -Water.	0-0 5-6 2-2 0-0 1-2 0-1 0-0 2-2 10-13	1 0 0 2 0 2 0 2 0 1	2 1 5 7 2 3 1 2 4 2 4 2 4 2 4 2 4	3 1 5 9 2 5 1 30 30	3 1 2 2 0 3 1 13 375 375 375	2 14 2 18 3 10 8 8 65	05 2 0 3 2 0 0 12	0 2 0 2 2 0 2 2 1 0	0 0 1 0 1 0 2	001111010	36 28 29 24 28 35 11 200
02 05 10 13 13 13 13 13 13 13 13 13 13 13 13 13	Khadim Sy Justin Röhisnon Justin Röhisnon Justin Böbbs Ahmed Hill Ohris Clarke Seth Allen Zach LeDay Ty Qutlaw Totabr Totabr Totabr Totabr Totabr Totabr Sis ta Hall: 7-13 46.7% Sis ta Hall: 7-13 46.7%Sis ta Hall: 7-13 46.7%Sis ta Hall: 7-13 46.	2 2 2 2 2 2 2 2 2 2 2 2 2 2 2 2 2 2 2	1-2 4-10 0-4 6-14 1-6 4-10 4-11 2-3 22-60 d half: 4 d half: 4 d half: 4 d half: 4 d half: 7 Lind Walg pints Tech	0-0 1-3 0-2 6-11 2-6 0-2 2-3 11-28 13-28 13-302 13-3	0-0 5-6 2-2 0-0 1-2 0-1 0-0 2-2 10-13	1 0 0 2 0 2 0 2 0 2 0 2 0 1 6	2 1 5 7 2 3 1 2 24 22 4 22 4 22 4 22 4 22 4 22	3 1 5 9 2 5 1 30 30 30 30 30 30 30	3 1 2 2 0 3 1 13 375 375 375	2 14 2 18 3 10 8 8 65	0 5 2 0 3 2 0 0 1 2	0 2 2 2 2 1 0 7	0 0 0 1 0 0 1 0 2	00111101010	36 28 29 24 26 35 11 200
02 05 13 13 13 13 13 13 13 13 13 13 13 13 13	Khadim Sy Justin Robinson Justin Robinson Justin Bibbs Ahmed Hill Chris Clarke Seth Allen Zach LeDay Ty Outlaw Team Totals Is Las Halls 12-33 40.0% Is Las Halls 12-38 40.0% Is Las Halls 7-8 47.2% Is Las Halls 7-8 47.2%	2 2 2 2 2 2 2 2 2 2 2 2 2 2 2 2 2 2 2	1-Z 4-10 0-4 1-6 4-10 4-11 2-3 22-60 half: 14 half: 1 half: 1	0-0 1-3 0-2 6-11 2-6 0-2 2-3 11-28 13-302 13-302 15-600 html -Water.	0-0 5-6 2-2 0-0 1-2 0-1 0-0 2-2 10-13	1 0 0 2 0 2 0 2 0 2 0 2 0 1 6	2 1 5 7 2 3 1 2 4 2 4 2 4 2 4 2 4	3 1 5 9 2 5 1 30 30 30 30 30 30 30 30 30 30 30 30 30	3 1 2 2 0 3 1 13 7%	2 14 2 18 3 10 8 8 65	05Z03200 3200 1Z	0 2 0 2 2 1 0 7	0 0 0 1 0 0 1 0 2	00111101010	36 28 29 24 28 35 11 200

Last FG - TANK 2nd-00:32, VT 2nd-01:39, Lastest last - TANK by 3 2nd-02:53, VT by 17 2nd-54:55, TANK laster 22:08, VT last for 35:48, Some was that for 42:14.

Last FO - VT 2nd-01.02, MICH 2nd-00:43. Largest land - VT by 4 2nd-01:02, MICH by 15 3st-11:04. VT but is of 1-44 MiCh but is - 12:00, down was that for 01:34

Official Dankethall Dex Score - Game Totals - Final Statistics	
Virginia Tech vs Michigan	
11/30/16 7:00 PM at Crisler Center, Ann Arbor, M	l

Virginia Tech 73 + 6-1 Total 3-Pb Player Sy, Khadim Hill, Ahmed Clarke, Chris Robinson, Justin Bibbs, Justin FG-FGA FG-FGA Off Def Tat то ** 13 13 Ø 4-5 0-0 0-1 2 2 0 0 0 3 0 2 4 0 2 0 1 6 22 1 8 7 9 11 10 10 10 18 0 10010110 4 1 4 5 6 2 3 1 2 2 5 4 2 0 1 28 17 3-8 3-5 3-8 2-6 1-3 0-0 1-3 2-5 0-0 3-3 4-4 4-4 21 30 38 36 29 25 8 5221240 0 3 4 0 3 1 1 2 0000 05 10 04 82 42 4-6 5-8 0-0 2-3 0-0 0-0 0-0 8-9 0-0 1 3 0 2 0 0 0 1 0 Allen, Seth LeDay, Zach Outlaw, Ty Team 6-14 24-46 19-21 73 8 14 4 200 FG % Lot Half 10-19 32.6% 2nd half 14-27 51.9% Game: 24-46 52.2% 2FG % Lot Half 3-6 50.5% 2nd halfs 3-8 27.5% Game: 6-14 42.5% FF % Lot Half 7-9 77.8% 2nd halfs 12-12 00.0 Game: 39-21 00.3% Descipel Rebounds Nichigan 70 + 5-2 Total 3-Ptr
 Total
 3-Per
 Researds

 FG-FGA
 FG-FGA
 FT-FTA
 Off Orf Tet

 1
 4
 0-0
 0-0
 2
 1

 5-6
 0-0
 1-2
 1
 1
 2

 10-20
 3-8
 0-0
 1
 4
 5

 2-6
 2-5
 0-1
 1
 4
 5

 4-10
 2-4
 3-4
 1
 5
 6

 0-0
 0-0
 0
 0
 0
 0
 0

 0-0
 0-0
 0-0
 0
 0
 0
 0
 0

 0-0
 0-0
 0-0
 0
 0
 0
 0
 0

 0-1
 1-0
 0-0
 0
 0
 0
 0
 0

 0-1
 0-1
 0-0
 0
 0
 0
 0
 0

 0-1
 0-1
 0-0
 0
 2
 2
 2
 2
 Player Wilson, DJ Wagner, Moritz Irvin, Zak Walton Jr., Derrick 11 23 6 13 0 15 0 0 06 13 TO BL 581 Min 11 18 37 39 36 5 4 30 30 31 17 ۸ 0 S221221303 1 3 1 0 0 0 2 100000000000 0100000000 21. 5220100 12 Abdur-Rahkman, M-A 03 Simpson, Xavier Teske, Jon Robinson, Duncan Watson, Ibi 22 23 34 Donnal, Mark Totals 3 200 28-59 10-27 4-7 26 21 70 11 FG % 1st Half: 16-29 55.2% 2nd half: 12-38 40.0% Game: 28-39 47.5% 2FG % 1st Half: 7-14 50.0% 2nd half: 3-13 23.1% Game: 28-27 37.8% FT % 1st Half: 0-0 0.0% 2nd half: 4-7 37.1% Game: 4-7 57.1% Desibel Rebounds Officials: Terry Oginilay, Kally Pfeffer, Paul Sark: Technical Icada: Virginia Tech-Nove, Hickigan-Nov Alternionen 19901 Game Duration 2020 e Duration 2:02
 1et
 2mi
 Total

 30
 43
 73

 39
 31
 70
 Score by periods In OF 2nd Fast Paint T/O Classics Break Banch 30 9 5 0 20 30 23 7 0 15 Virginia Tech Nichioan Paints VI HECH

Score tied - 0 times. Land changed - 1 time

FG % isc half: 8-27 29.6% 2nd half: 13-23 56.5% Game: 21-30 42.0% 3FG % isc half: 4-18 40.0% 2nd half: 4-6 50.0% Game: 8-18 44.4% FT % isc half: 3-8 3.7.5% 2nd half: 13-14 47.2% Game: 16-22 72.7% Desthell Rebounde Nebraska 53 + 4-2
 Tabal
 3-Ptr
 Rebounds

 FG-FGA
 FG-FGA
 GF Def Tel
 FF

 Q-6
 0-2
 2-2
 2
 4
 6
 3

 0-6
 0-2
 2-2
 2
 4
 6
 3

 5-9
 0-0
 3-4
 6
 1
 7
 3

 6-11
 1-4
 10-12
 6
 8
 2

 1-11
 0-4
 0-0
 1
 4
 5

 0-6
 0-8
 0-0
 0
 0
 0
 2

 1-11
 0-0
 0-0
 0
 0
 2
 0
 3

 0-6
 0-7
 0-0
 0
 0
 0
 0
 0

 0-7
 0-1
 0-0
 0
 0
 0
 3
 2

 0-7
 0-0
 0
 0
 0
 0
 1
 1

 0-0
 0-0
 0
 0
 0
 0
 1
 2

 0-0
 Total 3.00
 A
 TO
 Bit
 32
 Hin

 S
 Z
 0
 0
 2
 3
 1

 10
 4
 0
 2
 2
 3
 1

 10
 4
 0
 0
 2
 3
 1
 3
 4

 2
 2
 2
 1
 0
 3
 4
 3

 2
 2
 2
 1
 0
 5
 36
 6
 0
 0
 0
 16
 6
 0
 1
 6
 4
 4
 1
 1
 1
 1
 1
 1
 1
 1
 1
 1
 1
 1
 1
 1
 1
 1
 1
 1
 1
 1
 1
 1
 1
 1
 1
 1
 1
 1
 1
 1
 1
 1
 1
 1
 1
 1
 1
 1
 1
 1
 1
 1
 1
 1
 1
 1
 1
 <td 44 Player 10 McVeigh, Jack 12 Jacobson, Mich 30 Marrow Jr., Ed Jacobson, Michael Morrow Jr., Ed Webster, Tai Walson Jr., Glynn 00 05 01 01 01 11 15 23 Gill, Anton Horne, Isriah Taylor, Evan Roby, Isaiah Fuller, Nick Tahimanga, Jordy Team 32 9 200 53 8 14 4 FG % 1st Nafi 10-25 38.5% 2sd haft 7-31 22.4% Game: 17-37 23.8% 36 % 1st Nafi 2-7 28.5% 2sd haft 2-14 34.5% Game: 4-21 19.5% FT % 1st Nafi 4-4 10.0.9 2sd haft 11-14 78.4% Game: 15-18 KL3% Desided Records Officials: Chris Rastatter, Hike Greenstein, Donnie Eppley Technical fouls: Virginia Tech-Zach LeDay, Hebraska-Hone Attendance: Game 10 of the 2016 Wooden Legacy July Place Game Score by periods
 let
 led
 Total

 23
 43
 66

 26
 27
 53
 30 Paint 24 34 017 2nd Fast 1/0 Chance Breat Banch 12 4 2 31 15 12 2 6 Points VT Virginia Tech Leat PD - VT 2nd-10:02, NEB 2nd-00:45, Lergent level - VT by 13 2nd-00:62, NEB by 8 3nt-05;16. VT leat for 38:22, NBD leat for 16:15, Game was that for 06:02. Score Hed - 4 three. Lee d changed - 7 thr Official Basketball Box Score -- Game Totals -- Final Statistics Md. Eastern Shore vs Virginia Tech 12/07/16 8:30 PM at Cassell Coliseum, Blacksburg, Va. Md. Eastern Shore 59 • 1-8 Total 3-Ptr Rehounds FG-FGA FG-FGA FT-FTA Off Def Tot PF TP A TO Blk Stl ## Player Min 2 1 6 5 1 0 3 5 1 1 0 1 3 1 39 24 23 29 12 Ryan Andino
Logan Mcintosh
Dontae Caldwell
Bakari Copeland 8-14 7-13 0 4 4 2 0 23 4 7 9 6 2 0 0
0
0
0 2-5 3-4 0-0 1-2 0-0 0-0 0-3 0-0 0-0 0-0 0-1 0-0 3-4 3-8 3-5 1-2 0-6 1 0 0 35 Isaac Taylor 01 Marc Seylan 02 Thomas River 7 16 Thomas Rivera 1 10 5 4 12 29 Deven Dorsett
Tyler Jones
Michael Chambers 0-2 0-0 1-2 3-3 0 0 0 0 3 0 0 2 6 0 0 1 0 0 0 0 2 1 0 Derrico Peck 24 Team Totals 1 0 4 21 24-51 8-19 3-5 25 18 59 17 15 4 200
 FG %
 1st Half:
 7-24
 29.2%
 2nd half:
 17-27
 63.0%

 3FG %
 1st Half:
 2-8
 25.0%
 2nd half:
 6-11
 54.5%

 FT %
 1st Half:
 0-0
 0.0%
 2nd half:
 3-5
 60.0%
 Game: 24-51 47.1% Game: 8-19 42.1% Game: 3-5 60.0% Deadball Rebounds Virginia Tech 75 • 7-1 Total 3-Ph Rehound ## Player 22 Khadim Sy
25 Justin Robinson
10 Justin Bibbs
13 Ahmed Hill
Chris Clarke 04 Seth Allen 32 Zach LeDay 42 Ty Outlaw Team Totals FG % 1st Half: 13-30 43.3% 2nd half: 13-27 48.1% Game: 26-57 45.6% 3FG % 1st Half: 4-14 28.6% 2nd half: 4-12 33.3% Game: 8-26 30.8% FT % 1st Half: 8-10 80.0% 2nd half: 7-9 77.8% Game: 15-19 78.9% Deadball Rebounds

iai Rastathail Nez Score – Gane Totals – Finai Stat Virginia Tech vs. Nebrasika 11/27/16 120 PM at Honda Center (Anahain, Galif.)

 Total
 3-Ptr
 Rebeards
 pro-fine
 pro-fine
 pro-fine
 pro-fine
 pro-fine
 pro-fine
 pro-fine
 pro-fine
 pro-fine
 pro-fine
 pro-fine
 pro-fine
 pro-fine
 pro-fine
 pro-fine
 pro-fine
 pro-fine
 pro-fine
 pro-fine
 pro-fine
 pro-fine
 pro-fine
 pro-fine
 pro-fine
 pro-fine
 pro-fine
 pro-fine
 pro-fine
 pro-fine
 pro-fine
 pro-fine
 pro-fine
 pro-fine
 pro-fine
 pro-fine
 pro-fine
 pro-fine
 pro-fine
 pro-fine
 pro-fine
 pro-fine
 pro-fine
 pro-fine
 pro-fine
 pro-fine
 pro-fine
 pro-fine
 pro-fine
 pro-fine
 pro-fine
 pro-fine
 pro-fine
 pro-fine
 pro-fine
 pro-fine
 pro-fine
 pro-fine
 pro-fine
 pro-fine
 pro-fine
 pro-fine
 pro-fine
 pro-fine
 pro-fine
 pro-fine
 pro-fine
 pro-fine
 pro-fine
 pro-fine
 pro-fine
 pro-fine
 pro-fine
 pro-fine
 pro-fine
 pro-fine
 p

66 15 17 3

3 200

Total 3-95

Officials: Mike Eades, Sean Hull, Tim Comer Technical fouls: Md. Eastern Shore-None. Virginia Tech-None. Attendance: 7068

Score by periods	1st	2nd	Total
Md. Eastern Shore	16	43	59
Virginia Tech	38	37	75

Points MDESM VT	In Paint 24 36	Off T/O 7 17	2nd Chance 2 11	Fast Break 0 16	Bench 10 37
			- 3 times ned - 2 ti		

Last FG - MDESM 2nd-01:08, VT 2nd-00:50. Largest lead - MDESM by 2 1st-16:43, VT by 27 2nd-17:17. MDESM led for 01:52. VT led for 32:42. Game was tied for 04:51.



Official Basketball Box Score -- Game Totals -- Final Statistics Ole Miss vs Virginia Tech 12/11/16 12:00 PM at Cassell Coliseum, Blacksburg, Va.



Ole Miss 75 • 6-3

Ole	e Miss 75 • 6-3														
			Total	3-Ptr		Ret	ooun	nds							
88	Player		FG-FGA	FG-FGA	FT-FTA	Off	Def	Tot	PF	TP	Α	то	Blk	Stl	Min
01	Deandre Burnett	*	2-9	0-5	3-4	0	1	1	2	7	2	4	0	0	25
03	Terence Davis	*	6-13	3-6	3-3	3	9	12	3	18	0	3	1	0	27
04	Breein Tyree	*	0-4	0-2	0-0	0	0	0	2	0	3	0	0	0	17
05	Marcanvis Hymon	*	1-3	0-0	0-0	2	3	5	4	2	1	1	1	0	22
11	Sebastian Saiz	*	9-13	0-0	3-4	3	6	9	3	21	0	1	2	0	38
00	D Fitzpatrick-Dorsey		0-0	0-0	0-0	0	0	0	0	0	0	0	0	0	3
02	Cullen Neal		5-10	2-6	0-0	2	2	4	3	12	3	3	0	0	23
14	Rasheed Brooks		3-10	3-7	0-0	0	4	4	2	9	2	1	0	0	25
32	Nate Morris		0-0	0-0	0-0	0	0	0	0	0	0	1	0	0	2
50	Justas Furmanavicius		3-5	0-1	0-0	2	1	3	3	6	0	2	0	0	18
	Team					2	0	2							
	Totals		29-67	8-27	9-11	14	26	40	22	75	11	16	4	0	200
FG % 1st Half: 14-36 38.9% 2nd half: 15-31 48.4% Game: 29-67 43.3% Deadbail 3FG % 1st Half: 3-16 18.8% 2nd half: 5-11 45.5% Game: 8-27 29.6% Rebound FT % 1st Half: 1-2 10.0% 2nd half: 8-9 88.9% Game: 9-11 81.8% 2											ebounds				

Virginia Tech 80 • 8-1

Total 3-Ptr Rebounds Player Khadim Sy Justin Robinson 88 02 05 10 Justin Bibbs 13 Ahmed Hill Chris Clarke Seth Allen Zach LeDay 15 04 32 42 Ty Outlaw Team Totals 1 3 4 26-56 10-26 18-30 10 23 33 15 _ 80 18 13 1 5 200

 FG % 1st Half:
 12-30
 40.0%
 2nd half:
 14-26
 53.8%
 Game:
 26-56
 46.4%

 3FG % 1st Half:
 5-16
 31.3%
 2nd half:
 5-10
 50.0%
 Game:
 10-26
 38.5%

 FT % 1st Half:
 4-11
 36.4%
 2nd half:
 14-19
 73.7%
 Game:
 18-30
 60.0%

Officials: Roger Ayers, Ron Groover, Chuck Jones Technical fouls: Ole Miss-None. Virginia Tech-None Attendance: 7522

e by periods	1st	2nd	Total		In	Off	2nd	Fast	
Miss	32	43	75	Points	Paint	T/0	Chance	Break	E
ginia Tech	33	47	80	OM VT	34 30	14 23	16 11	3 13	
st FG - OM 2nd-00:09, VT 2nd-0 rgest lead - OM by 6 1st-16:52, 1 led for 04:53. VT led for 33:08	VT by						- 2 times iged - 3 ti		

Official Basketball Box Score -- Game Totals -- Final Statistics Charleston Southern vs Virginia Tech 12/20/16 9:00 PM at Cassell Coliseum, Blacksburg, Va.



Deadball Rebounds 6,1

Charleston Southern 59 • 4-7

CI	arieston Southern 59	• 4	-/												
			Total	3-Ptr		Ret	ooun	ds							
88	Player		FG-FGA	FG-FGA	FT-FTA	Off	Def	Tot	PF	TP	Α	то	Blk	Stl	Min
01	Armel Potter	*	0-5	0-2	0-2	0	2	2	3	0	3	3	0	0	30
02	Cortez Mitchell	*	4-12	0-4	1-6	1	3	4	2	9	1	1	0	1	23
11	Christian Keeling	*	8-17	0-3	8-9	2	8	10	0	24	0	2	0	0	32
12	Antwan Maxwell	*	1-7	0-2	1-2	5	6	11	2	3	1	1	2	0	27
23	Javis Howard	*	1-6	0-0	0-0	1	0	1	4	2	1	1	1	0	22
00	Raemond Robinson		1-4	1-4	0-0	0	3	3	2	3	1	2	0	0	13
04	Patrick Wallace		1-6	0-3	0-0	0	0	0	4	2	0	1	0	0	14
05	Jamar Martin		2-2	1-1	0-0	0	1	1	4	5	0	3	0	0	8
13	Jordan Jones		1-4	0-0	0-0	1	0	1	4	2	0	2	1	1	10
24	Ugo Mmonu		0-0	0-0	0-0	2	3	5	2	0	0	0	1	0	12
30	Jamal Thomas		3-3	3-3	0-0	0	0	0	1	9	0	1	0	0	9
	Team					2	0	2							
	Totals		22-66	5-22	10-19	14	26	40	28	59	7	17	5	2	200
													Deadball lebounds 6,1		

Virginia Tech 87 • 10-1

			Total	3-Ptr		Ret	ds								
	Player		FG-FGA	FG-FGA	FT-FTA	Off	Def	Tot	PF	TP	Α	то	Blk	Stl	Min
02	Khadim Sy	*	1-3	0-0	4-7	2	2	4	1	6	1	1	2	0	18
05	Justin Robinson	*	3-7	1-4	5-5	0	4	4	2	12	2	2	0	1	33
10	Justin Bibbs	*	0-6	0-5	0-0	0	3	3	4	0	0	2	0	0	16
13	Ahmed Hill	*	5-12	2-6	8-8	0	2	2	3	20	1	0	1	0	32
15	Chris Clarke	*	6-8	0-0	5-8	3	8	11	2	17	2	3	1	3	29
04	Seth Allen		3-7	1-3	5-5	0	5	5	0	12	2	3	0	1	27
14	Greg Donlon		0-1	0-0	0-0	0	0	0	0	0	0	0	0	0	1
32	Zach LeDay										0	25			
33	Matt Galloway		1-2	1-2	0-0	0	1	1	1	3	0	0	0	0	5
42	Ty Outlaw		1-3	1-3	0-0	1	4	5	2	3	0	0	0	0	14
_	Team					0	1	1							
	Totals		25-60	6-23	31-37	10	33	43	17	87	10	12	4	5	200
3FG	FG % List Half: 14-33 42.4% 2nd half: 11-27 40.7% Beadball Deadball 3FG % List Half: 3-12 25.0% 2nd half: 3-11 27.3% Game: 31-52 61.1% Deadball 3FG % List Half: 3-12 25.0% 2nd half: 3-11 27.3% Game: 31-32 83.8% 4														
Tech	Officials: Bill Covington Jr, James Breeding, Bert Smith Technical fouls: Charleston Southern-None. Virginia Tech-None. Attendance: 5249														

1st 2nd Total 27 32 59 39 48 87 Score by periods In Off 2nd Fast Points Paint T/O Chance Break Bench CSU 22 10 7 0 21 VT 36 19 13 12 32 narleston Southern Virginia Tech Last FG - CSU 2nd-00:18, VT 2nd-00:29. Largest lead - CSU by 5 1st-15:14, VT by 30 2nd-00:29. CSU led for 08:39. VT led for 29:15. Game was tied for 01:43. Score tied - 4 times. Lead changed - 8 times.



Official Basketball Box Score -- Game Totals -- Final Statistics The Citadel vs Virginia Tech 12/17/16 1:00 PM at Cassell Coliseum, Blacksburg, Va.





The Citadel 71 • 7-5											
	Total	3-Ptr		Rebounds							
## Player	FG-FGA	FG-FGA	FT-FTA	Off Def Tot	PF	TP	Α	то	Blk	Stl	Min
										-	

01	Frankie Johnson	*	3-5	2-3	1-2	0	1	1	4	9	4	3	0	3	23
02	Quayson Williams	*	1-5	1-4	0-0	0	5	5	2	3	1	2	0	2	23
05	Warren Sledge	*	5-12	2-7	0-0	0	3	3	2	12	2	1	0	2	34
32	Brian White	*	1-4	0-1	0-0	1	0	1	0	2	1	1	0	0	14
35	Zane Najdawi		1-7	0-0	0-0	1	3	4	5	2	0	2	0	1	16
00	Preston Parks		8-16	3-9	1-2	0	2	2	2	20	1	3	0	2	24
03	Matt Frierson		1-6	1-6	0-0	0	0	0	1	3	1	1	0	0	13
04	Ezekiel Balogun		1-2	1-1	0-0	0	2	2	2	3	0	0	1	1	6
10	Leandro Allende		1-6	0-3	0-0	2	1	3	0	2	0	3	1	0	11
11	Tom Koopman		0-1	0-0	0-0	0	1	1	3	0	0	0	0	0	10
21	Bobby Duncan		0-0	0-0	0-0	0	0	0	0	0	0	0	0	0	2
23	Kaelon Harris		6-12	0-3	3-6	2	1	3	1	15	1	2	2	1	24
	Team					3	0	3							
	Totals		28-76	10-37	5-10	9	19	28	22	71	11	18	4	12	200
											Deadball Sebounds 1				

Virginia Tech 113 • 9-1

			Total	3-Ptr		Rel	ooun	ds							
	Player		FG-FGA	FG-FGA	FT-FTA	Off	Def	Tot	PF	TP	Α	то	Blk	Stl	Min
02	Khadim Sy		6-6	1-1	1-2	1	3	4	2	14	0	1	2	2	15
05	Justin Robinson		4-7	0-1	6-9	2	3	5	3	14	6	3	0	1	24
10	Justin Bibbs	•	6-8	2-2	0-0	1	2	3	2	14	3	1	0	0	27
13	Ahmed Hill	•	8-12	4-6	2-2	0	8	8	1	22	4	2	0	0	33
15	Chris Clarke	•	6-9	0-0	1-3	1	11	12	0	13	10	2	0	2	29
04	Seth Allen		3-9	0-2	0-1	0	1	1	1	6	6	4	0	0	27
32	Zach LeDay		4-11	0-0	8-9	5	4	9	2	16	1	3	2	0	25
33	Matt Galloway		0-0	0-0	0-0	0	0	0	0	0	0	0	0	0	5
42	Ty Outlaw		5-7	4-6	0-0	0	7	7	1	14	0	0	1	0	15
	Team					1	2	3				1			
	Totals		42-69	11-18	18-26	11	41	52	12	113	30	17	5	5	200
3F	G % 1st Half: 2-6	33.3% 2nd		-39 69.2 -12 75.0	% Gan	ne: 4 ne: 1 ne: 1	1-18	61	.9% .1% .2%						Deadball ebounds 5,2

FG % 1st Half: 15-30 50.0% 2nd half: 27-39 69.2% Game: 42-69 60.9% 3FG % 1st Half: 2-6 33.3% 2nd half: 9-12 75.0% Game: 11-18 61.1% FT % 1st Half: 8-12 66.7% 2nd half: 10-14 71.4% Game: 18-26 69.2%

Officials: Tony Chiazza, Tim Kelly, Trey Styons Technical fouls: The Citadel-None. Virginia Tech-None. Attendance: 5664

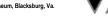
Score by periods	1st	2nd	Total
The Citadel	44	27	71
Virginia Tech	40	73	113

Off 2nd Fast T/O Chance Break 16 4 16 28 12 24 In Paint 39 62 Bench 43 26 Points CIT Score tied - 6 times. Lead changed - 4 times.

Last FG - CIT 2nd-01:18, VT 2nd-00:00. Largest lead - CIT by 8 1st-11:21, VT by 42 2nd-00:00. CIT led for 15:04. VT led for 22:22. Game was tied for 02:34.



Official Basketball Box Score -- Game Totals -- Final Statistics UMBC vs Virginia Tech 12/28/16 7:00 PM at Cassell Coliseum, Blacksburg, Va.



UM	IBC 70 • 9-4			Total	3-Ptr		Re	boun	ds							
	Player			FG-FGA	FG-FGA	FT-FTA	Off	Def	Tot	PF	TP	А	то	Blk	Stl	Min
10	Jairus Lyles		*	8-19	2-4	3-3	2	6	8	2	21	0	3	0	0	36
11	K.J. Maura		*	2-9	0-4	1-1	0	4	4	1	5	5	2	0	2	32
12	Will Darley		*	3-10	0-3	4-4	0	2	2	4	10	0	4	0	0	22
13	Joe Sherburne		*	3-6	2-4	0-0	0	1	1	4	8	1	2	0	1	28
35	Nolan Gerrity		*	1-4	0-0	3-4	2	3	5	1	5	0	2	1	1	17
00	Daquon Ervin			0-0	0-0	0-0	1	0	1	1	0	0	2	0	0	3 3
02	Malcolm Brent			0-0	0-0	0-0	0	0	0	0	0	0	0	0	0	3
03	Ben Grace			0-2	0-2	0-0	0	0	0	0	0	0	0	0	0	0+
05	Jourdan Grant			4-11	0-2	3-3	1	6	7	1	11	1	1	0	1	31
23	Max Curran			0-0	0-0	0-0	0	1	1	1	0	0	0	0	0	3
33	Arkel Lamar			4-8	2-5	0-0	2	5	7	4	10	1	0	3	1	25
	Team						3	0	3							
	Totals			25-69	6-24	14-15	11	28	39	19	70	8	16	4	6	200
3FG	FG % 1st Half: 9-36 25.0% 2nd half: 16-33 48.5% Game: 25-69 36.2% Deadball 3FG % 1st Half: 2-14 14.3% 2nd half: 4-10 40.0% Game: 6-24 25.0% Rebounds 2TG % 1st Half: 7 2, 8 216% 2nd half: 4-10 40.0% Game: 6-24 25.0% 0.0															

 FG % 1st Half:
 9-36
 25.0%
 2nd half:
 16-33
 48.5%
 Game:
 25-69
 36.2%

 3FG % 1st Half:
 2-14
 14.3%
 2nd half:
 4-10
 40.0%
 Game:
 6-24
 25.0%

 FT % 1st Half:
 7-8
 87.5%
 2nd half:
 7-7
 100.0
 Game:
 14-15
 93.3%

Virginia Tech 87 • 11-1

VIE	ginia rech 87 • 11-	1													
			Total	3-Ptr		Rel	oour	ds							
	Player		FG-FGA	FG-FGA	FT-FTA	Off	Def	Tot	PF	TP	Α	TO	Blk	Stl	Min
02	Khadim Sy	*	0-1	0-0	0-0	1	2	3	1	0	0	2	0	0	10
05	Justin Robinson	*	4-7	4-6	0-1	1	4	5	3	12	1	7	0	1	27
10	Justin Bibbs	*	1-7	0-3	0-0	0	3	3	4	2	2	0	1	0	21
13	Ahmed Hill	*	6-11	3-8	3-5	0	5	5	2	18	1	0	1	2	32
15	Chris Clarke	*	9-12	0-0	4-5	1	11	12	1	22	2	2	1	2	33
04	Seth Allen		6-10	4-7	1-4	1	5	6	2	17	4	1	0	0	30
14	Greg Donlon		0-0	0-0	0-0	0	0	0	0	0	0	0	0	0	0+
32	Zach LeDay		5-12	0-0	4-5	5	4	9	3	14	4	1	3	0	29
33	Matt Galloway		0-0	0-0	0-0	0	0	0	0	0	0	0	0	0	1
42	Ty Outlaw		1-5	0-4	0-0	0	0	0	1	2	0	1	0	1	17
	Team					1	0	1							
	Totals		32-65	11-28	12-20	10	34	44	17	87	14	14	6	6	200
Totals 32-65 11-28 12-20 10 34 44 17 87 14 14 6 6 200 FG % is thalf: 15-31 48.4% 2nd half: 17-34 50.0% Game: 32-65 49.2% Deadball Deadball RFG % is thalf: 5-31 38.5% 2nd half: 6-15 40.0% Game: 12-20 60.0% Deadball RFG % is thalf: 5-39 35.6% 2nd half: 7-11 63.6% Game: 12-20 60.0% The build and the build and build and the build and build and the build and build an															
	ndance: 5458	1								_			_		
UMF	re by periods	1st 27		otal 70			Poin	ts	In Paint	0 T/		2nd Chance		est eak	Bench
	inia Tech	40		37			UMB	С	36	1	4	6		в	21
virg	illia recii	1 40	7/ 0	57			VT		40	1	5	9	1	3	33

Last FG - UMBC 2nd-01:38, VT 2nd-01:10. Largest lead - UMBC None, VT by 27 2nd-06:23. UMBC led for 00:00. VT led for 36:31. Game was tied for 03:29.

40 15 9 13 33 VT Score tied - 3 times. Lead changed - 0 times.



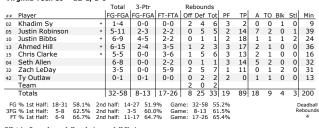
Official Basketball Box Score -- Game Totals -- Final Statistics Duke vs Virginia Tech 12/31/16 12:00 PM at Cassell Coliseum, Blacksburg, Va.



Duke 75 • 12-2, 0-1

			Total	3-Ptr		Ret	oun	ds .							
	Player		FG-FGA	FG-FGA	FT-FTA	Off	Def	Tot	PF	TP	А	то	Blk	Stl	Min
00	Jason Tatum	*	6-14	2-5	4-6	3	4	7	3	18	2	3	1	1	38
05	Luke Kennard	*	11-19	3-6	9-11	3	4	7	2	34	1	2	0	1	38
13	Matt Jones		2-8	0-4	0-1	0	1	1	2	4	1	0	1	2	38
15	Frank Jackson	*	3-9	0-1	0-0	0	1	1	4	6	0	1	0	0	24
21	Amile Jefferson	*	4-9	0-0	1-2	4	8	12	4	9	3	4	2	1	37
01	Harry Giles		2-6	0-0	0-0	4	4	8	3	4	1	0	0	0	13
02	Chase Jeter		0-0	0-0	0-0	0	1	1	1	0	0	0	1	0	6
20	Marques Bolden		0-2	0-0	0-2	3	0	3	0	0	0	0	0	0	3
41	Jack White		0-0	0-0	0-0	1	0	1	1	0	0	0	0	0	3
	Team					0	0	0				1			
	Totals		28-67	5-16	14-22	18	23	41	20	75	8	11	5	5	200
3FG	G % 1st Half: 13-33 39.4 G % 1st Half: 1-7 14.3 F % 1st Half: 4-8 50.0	% 2nd	i half: 15 i half: 4 i half: 10	-9 44.4	% Gan	ne: 2 ne: ! ne: 1	5-16	31	.8% .3% .6%						Deadball ebounds 4

Virginia Tech 89 • 12-1, 1-0



Officials: Roger Ayers, Jeffery Anderson, Jeff Clark Technical fouls: Duke-None. Virginia Tech-None. Attendance: 9567 Duke is ranked #5 in the AP Poll.

				In Off 2nd Fast
Points				
DU VT				
DU	DU 44 VT 44	DU 44 13 VT 44 11	DU 44 13 7 VT 44 11 11	DU 44 13 7 10

Official Basketball Box Score -- Game Totals -- Final Statistics

Janu Janu	Jary 7, 3		nia Tech PM the T	ucker Cer	- 100	rana	hass	see, F	lorid	а				ų,
Virginia Tech 78 • 12-3, 1-	2 ACC	Total	3-Ptr		Re	boun	ds							
## Player		FG-FGA	FG-FGA	FT-FTA	Off	Def	Tot	PF	TP	Α	то	Blk	Stl	M
13 Ahmed Hill	g	5-10	3-5	3-6	1	5	6	4	16	0	3	1	0	3
15 Chris Clarke	f	7-15	0-0	8-11	3	5	8	5	22	1	2	ò	2	3
32 Zach LeDay	f	8-11	0-1	3-3	4	3	7	4	19	1	2	1	1	
10 Justin Bibbs	g	2-9	0-3	0-0	0	2	2	4	4	1	3	ò	1	
05 Justin Robinson	g	3-8	1-3	4-6	2	2	4	4	11	4	5	ő	1	
02 Khadim Sv	9	1-3	0-0	0-0	2	0	2	2	2	0	0	1	0	1
33 Matt Galloway		0-0	0-0	0-0	0	ő	0	1	0	ő	ő	ò	1	
42 Ty Outlaw		2-6	0-3	0-0	0	3	3	1	4	0	1	1	1	:
Team		2-0	0.0	0-0	1	1	2		-	0				
Totals		28-62	4-15	18-26	13	21	34	25	78	7	16	4	7	20
								25	/0	'	10	4		
FG % 1st Half: 13-27 48.19		Half: 15-3		Game:			5.2%							Dead
3FG % 1st Half: 2-6 33.39				Game:	4-15		6.7%						R	ebo
FT % 1st Half: 9-11 81.89	6 2nd	Half: 9-1	5 60.0%	Game:	18-2	6 69	9.2%							4
# Player				FT-FTA	Off	boun Def	Tot	_	ΤР	А	то	Blk	Stl	-
22 Rathan-Mayes, Xavier	g	1-4	0-1	2-4	0	1	1	3	4	8	1	1	0	1
50 Ojo, Michael	Ċ	1-2	0-0	0-0	1	0	1	1	2	0	1	0	1	
04 Bacon, Dwayne	g	6-16	0-3	5-5	3	3	6	3	17	1	4	1	2	1
14 Mann, Terance	g	7-11	2-2	6-8	3	6	9	2	22	1	1	0	1	
01 Isaac, Jonathan	f	4-7	0-1	5-6	2	6	8	2	13	2	1	1	1	
00 Cofer, Phil		0-0	0-0	0-0	0	1	1	2	0	0	1	0	0	
02 Walker, CJ		2-4	1-3	2-2	1	1	2	2	7	0	0	0	1	
03 Forrest, Trent		0-4	0-0	0-0	0	1	1	2	0	2	2	0	2	1
05 Savoy, PJ		4-7	3-6	0-1	0	0	0	0	11	0	0	0	0	
11 Angola-Rodas, Braian		1-1	0-0	1-2	2	2	4	1	3	3	0	0	0	
21 Koumadje, Christ		1-1	0-0	0-0	0	0	0	1	2	0	1	1	2	
23 Smith, Jarquez		4-6	1-1	3-4	2	2	4	1	12	0	0	2	0	
40 Allen, Brandon		0-0	0-0	0-0	0	0	0	0	0	0	0	0	1	
Team					0	2	2				1			
Totals		31-63	7-17	24-32	14	25	39	20	93	17	13	6	11	20
	% 2nd	Half: 13-3	1 41.9%	Game:	31-6	3 49	9.2%						D	Dead
FG % 1st Half: 18-32 56.39													B	ebo
FG % 1st Half: 18-32 56.39 3FG % 1st Half: 5-10 50.09	6 2nd	Half: 2-7	28.6%	Game:	7-17	41	1.2%							
3FG % 1st Half: 5-10 50.09					7-17									5
3FG % 1st Half: 5-10 50.0 FT % 1st Half: 7-10 70.0 Officials: Tim Comer, James Bree Technical fouls: Virginia Tech-No Attendance: 7,041	% 2nd ading, Se ne. Florid	Half: 17-2 ean Hull da State-No	2 77.3% one.	Game: Game:	7-17									5
3FG % 1st Half: 5-10 50.09 FT % 1st Half: 7-10 70.09 Officials: Tim Comer, James Bree Fechnical fouls: Virginia Tech-No Attendance: 7,041 Score by periods	% 2nd eding, Se ne. Florid	Half: 17-2 ean Hull da State-No 2nd	2 77.3% one. Total		7-17	2 75	5.0%	In Paint	C		2nd	Fa	st	
3FG % 1st Half: 5-10 50.09	% 2nd ading, Se ne. Florid	Half: 17-2 ean Hull da State-No	2 77.3% one.		7-17		5.0%	In Paint		0 0 8			st	5 Ben 6 35



Official Basketball Box Score -- Game Totals -- Final Statistics Virginia Tech vs NC State 01/04/17 9:00 p.m. at Raleigh, N.C. (PNC Arena)





Virginia Tech 78 • 12-2, 1-1 ACC Total 3-Ptr Rebounds FG-FGA FG-FGA FT-FTA Off Def Tot PF TP A TO Blk Stl Min 4.7.2 A 2.5 Player

05	ROBINSON, JUSTIN	*	4-7	2-4	3-5	1	1	2	5	13	5	3	0	2	27
10	BIBBS, JUSTIN	*	1-5	1-3	0-0	0	6	6	3	3	2	2	0	0	31
13	HILL, AHMED	*	5-11	4-10	3-4	0	1	1	4	17	2	2	0	0	33
15	CLARKE, CHRIS	*	5-12	0-1	5-8	1	3	4	2	15	5	4	0	3	32
32	LEDAY, ZACH	*	5-12	3-6	3-4	2	4	6	4	16	2	1	0	1	37
04	ALLEN, SETH		2-6	0-1	1-3	0	1	1	1	5	2	6	0	0	21
33	GALLOWAY, MATT		0-0	0-0	0-0	0	0	0	1	0	0	0	0	0	1
42	OUTLAW, TY		3-5	3-5	0-0	0	1	1	2	9	0	2	1	2	18
	Team					2	2	4							
	Totals		25-58	13-30	15-24	6	19	25	22	78	18	20	1	8	200
3FG F1	6 % 1st Half: 5-13 38.5% 2	nd	half: 8- half: 12	-28 50.0 17 47.1 -19 63.2	% Gan	ne: 2 ne: 1 ne: 1	3-30	43	.3%						Deadball ebounds 3,1
	0.0.00 10 12 0, 1 1,		Total	3-Ptr		Reb	oun	ds							
88	Player		FG-FGA	FG-FGA	FT-FTA	Off	Def	Tot	PF	TP	A	то	Blk	Stl	Min
00		*	9-9	0-0	2-3	3	8	11	3	20	1	5	3	1	36
02	DORN, TORIN	*	2-4	1-1	0-0	0	4	4	0	5	0	2	0	1	18
03		*	7-13	4-8	4-5	0	0	0	2	22	2	0	1	0	33
04	SMITH, JR, DENNIS	*	9-16	0-1	9-15	2	9	11	2	27	11	5	0	5	34
14	YURTSEVEN, OMER	*	2-2	0-0	0-0	0	4	4	4	4	0	1	1	0	13
05	HICKS, DARIUS		1-1	0-0	0-0	0	0	0	0	2	1	0	0	0	5
11	JOHNSON, MARKELL		2-3	0-1	0-0	0	0	0	2	4	1	0	0	1	9
13	CORCHIANI JR., CHRIS		0-0	0-0	0-0	0	0	0	1	0	0	0	0	0	1
15	BRICKHOUSE, CHRIS		0-0	0-0	0-0	0	0	0	0	0	0	0	0	0	1
21	ANYA, BEEJAY		2-2	0-0	0-0	0	3	3	4	4	1	1	1	0	19
22	KIRK,SHAUN		1-1	0-0	1-1	0	1	1	0	3	0	0	0	0	1
23	KAPITA, TED		0-0	0-0	0-0	1	0	1	2	0	0	1	0	0	2
24	ROWAN, MAVERICK		6-13	1-6	0-0	0	3	3	1	13	4	2	0	3	27
42	THOMPSON, TUCKER		0-0	0-0	0-0	0	0	0	0	0	0	0	0	0	1
	Team					1	1	2							
	Totals		41-64	6-17	16-24	7	33	40	21	104	21	17	6	11	200
3FG	6 % 1st Half: 4-9 44.4% 2	nd	half: 2	-31 58.1 -8 25.0 -17 64.7	9% Gan	ne: 4 ne: (ne: 1	5-17	35	.3%						Deadball ebounds 4

Officials: Les Jones, Raymond Styons, Lee Cassell Technical fouls: Virginia Tech-LEDAY,ZACH; CLARKE,CHRIS. NC State-ANYA,BEFIAY; HENDERSON,TERRV. Attendance: 16185 Fouled out: VIT: #5 Robinson, J. at 4:29 in 2nd half

Score by periods	1st	2nd	Total
Virginia Tech	30	48	78
NC State	55	49	104

	In	Off	2nd	Fast	
Points	Paint	T/O	Chance	Break	Bench
VT	24	23	7	14	14
ST	62	23	10	26	26
			- 0 times ged - 0 ti		

Last FG - VT 2nd-04:05, ST 2nd-00:17. Largest lead - VT None, ST by 29 2nd-07:11. VT led for 00:00. ST led for 39:45. Game was tied for 00:15.



Official Basketball Box Score - Game Totals - Final Statistics Syracuse vs Virginia Tech 01/10/17 7:00 PM at Cassell Coliseum, Blacksburg, Va.



Sy	racuse 73 • 10-7, 2-2														
			Total	3-Ptr		Reb	oun	ds							
	Player		FG-FGA	FG-FGA	FT-FTA	Off	Def	Tot	PF	ΤP	A	то	Blk	Stl	Min
03	Andrew White III	*	5-14	1-4	4-4	2	4	6	3	15	3	1	1	1	40
04	John Gillon	*	2-9	1-4	4-4	0	3	3	1	9	3	2	0	0	27
12	Taurean Thompson	*	7-13	0-0	4-7	3	5	8	3	18	0	2	3	0	32
20	Tyler Lydon	*	1-5	0-2	0-0	0	7	7	2	2	1	0	0	1	29
25	Tyus Battle	*	5-11	3-6	0-0	0	1	1	3	13	1	3	1	1	40
01	Frank Howard		1-5	0-1	0-0	0	0	0	4	2	4	0	0	0	13
21	Tyler Roberson		7-8	0-0	0-1	5	5	10	4	14	0	3	2	0	19
	Team					3	0	3							
	Totals		28-65	5-17	12-16	13	25	38	20	73	12	11	7	3	200
3FG	6 % 1st Half: 11-29 37.9% 6 % 1st Half: 3-8 37.5% 7 % 1st Half: 6-6 100.0	2nc		-36 47.2 -9 22.2 -10 60.0	% Gan	ne: 2 ne: ! ne: 1	5-17	29	.1% .4% .0%						Deadba ebound 4
3FG FT	6 % 1st Half: 3-8 37.5%	2nc 2nc	I half: 2 I half: 6-	-9 22.2 -10 60.0	% Gan	ne: ! ne: 1	5-17 2-16	29 75	.4%						ebound
3FG FT Vir	i % 1st Half: 3-8 37.5% % 1st Half: 6-6 100.0 • ginia Tech 83 • 13-3,	2nc 2nc	half: 2 half: 6 Total	-9 22.2 -10 60.0 3-Ptr	9% Gan 9% Gan	ne: 1 ne: 1 Ret	5-17 2-16	29 75 ds	.4%	тр	۵	то	BIL	R	eboun 4
3FG F1 Vir	: % 1st Half: 3-8 37.5% % 1st Half: 6-6 100.0 ginia Tech 83 • 13-3, Player	2nc 2nc	I half: 2 I half: 6- Cotal FG-FGA	-9 22.2 -10 60.0 3-Ptr FG-FGA	9% Gan 9% Gan FT-FTA	ne: 1 ne: 1 Ret	5-17 2-16 boun Def	29 75 ds Tot	.4% .0% PF	TP	<u>A</u>		Blk	R	eboun 4 Min
3FG F1 Vir ## 05	9% 1st Half: 3-8 37.5% 5% 1st Half: 6-6 100.0 ginia Tech 83 • 13-3, Player Justin Robinson	2nd 2nd 2-2	half: 2 half: 6- Total FG-FGA 0-1	-9 22.2 -10 60.0 3-Ptr FG-FGA 0-1	% Gan % Gan <u>FT-FTA</u> 0-0	ne: 1 ne: 1 Ret Off 0	5-17 2-16 00un <u>Def</u>	29 75 ds <u>Tot</u> 0	.4% .0% PF 5	0	2	0	0	R Stl	eboun 4 Min 14
3FG FT Vir ## 05 10	% 1st Half: 3-8 37.5% % 1st Half: 6-6 100.0 ginia Tech 83 • 13-3, Player Justin Robinson Justin Bibbs	2nd 2nd 2-2	half: 2 half: 6- Total FG-FGA 0-1 5-13	-9 22.2 -10 60.0 3-Ptr FG-FGA 0-1 2-6	% Gan % Gan <u>FT-FTA</u> 0-0 6-8	ne: 1 ne: 1 Ret Off 0	5-17 2-16 00un <u>Def</u> 0 7	29 75 ds <u>Tot</u> 0 7	.4% .0% PF 5 2	0 18	2	0	0	R Stl 1 0	Min 14 37
3FG FT Vir ## 05 10 13	% 1st Half: 3-8 37.5% % 1st Half: 6-6 100.0 ginia Tech 83 • 13-3, Player Justin Robinson Justin Bibbs Ahmed Hill	2nd 2nd 2-2	half: 2 half: 6- Total <u>FG-FGA</u> 0-1 5-13 4-11	-9 22.2 -10 60.0 FG-FGA 0-1 2-6 3-7	% Gan % Gan 0% Gan 6-8 2-2	Ret Off 0 1	5-17 2-16 00un <u>Def</u> 0 7 3	29 75 ds <u>Tot</u> 0 7 4	.4% .0% PF 5 2 2	0 18 13	2 3 3	0 2 1	0 0 0	R Stl 1 0 0	Min 14 37 35
3FG FT Vir 05 10 13 15	i% ist Half: 3-8 37.5% % ist Half: 6-6 100.0 ginia Tech 83 • 13-3, Player Justin Robinson Justin Bibbs Ahmed Hill Chris Clarke	2nd 2nd 2-2	half: 2 half: 6 Total FG-FGA 0-1 5-13 4-11 5-6	-9 22.2 -10 60.0 FG-FGA 0-1 2-6 3-7 0-0	% Gan % Gan 0-0 6-8 2-2 7-10	Ret Off 0 1 4	5-17 2-16 0 0 7 3 3	29 75 75 ds <u>Tot</u> 0 7 4 7	PF 5 2 1	0 18 13 17	2 3 3 6	0 2 1 2	0 0 0	R Stl 1 0 0	Min 14 37 35 33
3FG FT Vir ## 05 10 13 15 32	1% List Half: 3-8 37.5% % list Half: 6-6 100.0 ginia Tech 83 • 13-3, Player Justin Robinson Justin Bibbs Ahmed Hill Chris Clarke Zach LeDay	2nd 2nd 2-2	half: 2 half: 6- Total <u>FG-FGA</u> 0-1 5-13 4-11	-9 22.2 -10 60.0 FG-FGA 0-1 2-6 3-7	% Gan % Gan 0% Gan 6-8 2-2	Ret Off 0 1	5-17 2-16 00un <u>Def</u> 0 7 3 3 6	29 75 75 ds <u>Tot</u> 0 7 4 7 6	PF 5 2 2 1 2	0 18 13 17 22	2 3 6 1	0 2 1 2 0	0 0 0 0	R Stl 1 0 0	Min 4 14 37 35 33 35
3FG FT Vir 05 10 13 15	1% ist Half: 3-8 37.5% % 1st Half: 6-6 100.0 ginia Tech 83 • 13-3, Player Justin Robinson Justin Bibbs Ahmed Hill Chris Clarke Zach LeDay Khadim Sy	2nd 2nd 2-2	half: 2 half: 6 Total FG-FGA 0-1 5-13 4-11 5-6 9-13	-9 22.2 -10 60.0 <u>3-Ptr</u> <u>FG-FGA</u> 0-1 2-6 3-7 0-0 1-2	% Gan % Gan 0% Gan 0-0 6-8 2-2 7-10 3-6	Ret 0 0 0 1 4 0	5-17 2-16 0 0 7 3 3 6 0	29 75 75 75 75 75 75 75 75 75 75 75 75 75	PF 5 2 1	0 18 13 17 22 0	2 3 3 6	0 2 1 2	0 0 0	R Stl 1 0 0 1 0	Min 4 37 35 33 35 6
3FG FT Vir 05 10 13 15 32 02	1% List Half: 3-8 37.5% % list Half: 6-6 100.0 ginia Tech 83 • 13-3, Player Justin Robinson Justin Bibbs Ahmed Hill Chris Clarke Zach LeDay	2nd 2nd 2-2	half: 2 half: 6 Total FG-FGA 0-1 5-13 4-11 5-6 9-13 0-1	-9 22.2 -10 60.0 FG-FGA 0-1 2-6 3-7 0-0 1-2 0-0	% Gan % Gan 0% Gan 0-0 6-8 2-2 7-10 3-6 0-0	Ret Off 0 1 4 0	5-17 2-16 00un <u>Def</u> 0 7 3 3 6	29 75 75 ds <u>Tot</u> 0 7 4 7 6	PF 5 2 1 2 1	0 18 13 17 22	2 3 6 1 0	0 2 1 2 0 0	0 0 0 0 1	R Stl 1 0 1 0 1 0	Min 14 37 35 33 35

ream				<u> </u>		
Totals		28-57 8-20	19-27 7 24	4 31 17 83	20 6 3 3	3 200
FG % 1st Half: 14-31 3FG % 1st Half: 4-10 FT % 1st Half: 5-7	40.0% 2nd	half: 4-10 40.	.0% Game: 8-2	0 40.0%		Deadball Rebounds 5

Officials: Bill Covington Jr., Michael Stephens, Gene Steratore Technical fouls: Syracuse-None. Virginia Tech-None.

Score by periods	1st	2nd	Total
Syracuse	31	42	73
Virginia Tech	37	46	83

Points SU VT	In Paint 42 36	Off T/O 9 17	2nd Chance 13 3	Fast Break 0 19	Bench 16 13
			- 2 times aed - 2 ti		



Notre Dame 76 • 16-2, 5-0

Official Basketball Box Score -- Game Totals -- Final Statistics Notre Dame vs Virginia Tech 01/14/17 2:00 PM at Cassell Coliseum, Blacksburg, Va.

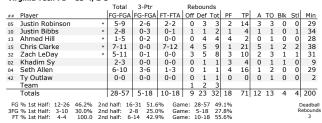
Rebounds



Total 3-Ptr FG-FGA FG-FGA FT-FTA Off Def Tot PF TP A TO Blk Sti Min ## Player

03	VJ Beachem		*	2-8	0-4	0-0	0	3	3	1	4	0	0	2	0	34
05	Matt Farrell		*	5-11	1-4	3-5	1	0	1	2	14	5	3	0	3	35
23	Martinas Geben		*	0-0	0-0	0-0	1	2	3	2	0	1	2	0	1	13
32	Steve Vasturia		*	8-14	3-4	1-2	1	3	4	3	20	4	2	0	1	36
35	Bonzie Colson		*	4-7	0-0	6-9	3	9	12	3	14	1	3	2	1	31
00	Rex Pflueger			2-5	2-4	1-2	0	0	0	2	7	2	1	0	1	21
01	Austin Torres			2-2	0-0	0-0	0	3	3	1	4	0	0	0	0	9
02	TJ Gibbs			5-7	1-2	2-2	0	3	3	2	13	1	2	0	1	17
04	Matt Ryan			0-0	0-0	0-0	0	1	1	0	0	0	0	0	0	4
	Team						1	0	1							
	Totals			28-54	7-18	13-20	7	24	31	16	76	14	13	4	8	200
	% 1st Half: 15-27 % 1st Half: 5-10			half: 13 half: 2	-27 48.1 -8 25.0		ne: 2 ne: 7	8-54 7-18		.9% .9%						eadball) ebounds
FT	% 1st Half: 4-4	100.0	2nd	half: 9-	16 56.3	3% Gan	ne: 1	3-20	65	.0%						3,1

Virginia Tech 71 • 13-4, 2-3



Officials: Ted Valentine, Bert Smith, Jerry Heater Technical fouls: Notre Dame-None. Virginia Tech-None. Attendance: 9567 Notre Dame is ranked #20 in the AP Poll.

y periods	1st	2nd	Total		In	Off	2nd	Fast	
Dame	39	37	76	Points	Paint	T/0	Chance		
nia Tech	31	40	71	ND VT	38 46	22 15	8 11	6 13	
t FG - ND 2nd-00:41, VT 2nd- gest lead - ND by 19 1st-07:48		4 1ct-	19.00				l - 6 times aed - 7 ti		

Official Basketball Box Score -- Game Totals -- Final Statistics Virginia Tech vs Clemson 1/22/17 6:30 PM at Clemson, S.C.

Virginia Tech 82 • 15-4, 4-3 ACC

			Total	3-Ptr		Reb	oun	ds							
	Player		FG-FGA	FG-FGA	FT-FTA	Off	Def	Tot	PF	TP	Α	то	Blk	Stl	Min
02	SY, Khadim	f	2-2	0-0	1-1	0	3	3	3	5	0	0	0	0	12
42	OUTLAW, Ty	f	3-3	2-2	0-0	0	4	4	1	8	0	0	0	0	12
04	ALLEN, Seth	g	6-10	3-5	2-2	0	3	3	1	17	6	1	1	1	37
05	ROBINSON, Justin	g	3-7	0-3	2-3	0	2	2	1	8	3	3	0	2	29
10	BIBBS, Justin	g	3-7	1-3	2-2	3	1	4	0	9	1	2	0	0	30
13	HILL, Ahmed		4-7	1-3	2-2	0	3	3	1	11	0	0	0	1	24
15	CLARKE, Chris		3-5	0-1	2-2	1	5	6	1	8	0	4	0	0	27
32	LeDAY, Zach		5-12	1-4	5-5	1	4	5	2	16	2	2	1	0	29
	Team					0	2	2							
	Totals		29-53	8-21	16-17	5	27	32	10	82	12	12	2	4	200
3FC	6 % 1st Half: 15-30 50.0% 6 % 1st Half: 4-11 36.4% 7 % 1st Half: 7-8 87.5%	2nc		-23 60.9 -10 40.0	0% Gan	ne: 2 ne: 8 ne: 1	3-21	38	.7% .1% .1%						Deadball ebounds 0

Clemson 81 • 11-8, 1-6 ACC

			Total	3-Ptr		Ret	ooun	ds							
	Player		FG-FGA	FG-FGA	FT-FTA	Off	Def	Tot	PF	TP	Α	то	Blk	Stl	Min
05	BLOSSOMGAME, Jaron	f	8-17	3-4	1-3	2	3	5	1	20	2	1	2	1	36
15	GRANTHAM, Donte	f	6-10	3-5	0-0	2	3	5	1	15	1	1	1	1	31
50	DJITTE, Sidy	с	1-2	0-0	0-0	3	3	6	3	2	1	0	1	1	19
04	MITCHELL, Shelton	g	1-5	0-2	3-5	1	1	2	3	5	10	2	0	1	25
12	HOLMES, Avry	g	7-12	5-9	1-1	0	2	2	2	20	3	2	0	2	34
00	ROBERTIN, Legend		0-0	0-0	0-0	0	0	0	0	0	0	0	0	0	1
01	HUDSON, Ty		0-2	0-0	0-0	0	0	0	1	0	1	1	0	0	8
02	REED, Marcquise		1-2	1-1	0-0	0	0	0	0	3	1	1	0	0	7
10	DeVOE, Gabe		3-10	1-6	0-0	1	4	5	5	7	3	1	1	1	28
14	THOMAS, Elijah		4-4	0-0	1-2	0	4	4	2	9	0	0	0	0	11
	Team					0	0	0							
	Totals		31-64	13-27	6-11	9	20	29	18	81	22	9	5	7	200
3FC FT	5 % 1st Half: 14-28 50.0% 5 % 1st Half: 7-13 53.8% 7 % 1st Half: 5-7 71.4% cials: Ted Valentine, Lee Case	2nd 2nd	i half: 1	-14 42.9 -4 25.0	9% Gan	ne: 3 ne: 1 ne: 1	3-27	48							Deadball Lebounds 2
Atte	nnical fouls: Virginia Tech-No ndance: 7120									_			_		
Sco	re by periods	1st	2nd To	otal					In	0	tt –	2nd	Fa	st	

/ periods	1st	2nd	Total		In	Off	2nd	Fast	
ia Tech	41	41	82	Points	Paint	T/O	Chance	Break	E
nson	40	41	81	VT CU	40 32	14 8	11	4	
t FG - VT 2nd-00:31, CU 2nd-0 gest lead - VT by 8 1st-07:42, led for 33:22. CU led for 02:56	CU by 2						l - 6 times Iged - 8 ti		

· · /

Official Basketball Box Score -- Game Totals -- Final Statistics Georgia Tech vs Virginia Tech 01/18/17 9:00 PM at Cassell Coliseum, Blacksburg, Va.



Georgia Tech 61 • 11-7, 3-3

Ge	orgia reciror • 11-7,	3-3	,												
			Total	3-Ptr		Ret	ooun	ds							
##	Player		FG-FGA	FG-FGA	FT-FTA	Off	Def	Tot	PF	TP	Α	то	Blk	Stl	Min
00	Moore, Justin	*	0-3	0-0	0-2	0	1	1	1	0	1	0	0	0	17
05	Okogie, Josh	*	3-9	0-1	6-6	2	1	3	2	12	1	1	2	1	36
11	Heath, Josh	*	4-7	1-2	1-2	1	2	3	2	10	6	4	0	2	39
12	Stephens, Quinton	*	6-13	5-10	1-3	2	11	13	3	18	3	2	0	2	40
44	Lammers, Ben	*	6-11	0-0	0-0	0	6	6	4	12	2	1	8	0	38
01	Jackson, Tadric		4-8	0-1	1-2	0	2	2	2	9	3	1	0	1	24
30	Heyward, Corey		0-0	0-0	0-0	0	0	0	0	0	0	0	0	0	2
34	Gueye, Abdoulaye		0-0	0-0	0-0	0	0	0	1	0	0	1	0	0	4
	Team					0	1	1							
	Totals		23-51	6-14	9-15	5	24	29	15	61	16	10	10	6	200
3FG F1	6 % 1st Half: 11-24 45.8% 6 % 1st Half: 3-9 33.3% 7 % 1st Half: 4-6 66.7% rginia Tech 62 • 14-4,	2nc 2nc	d half: 5	2-27 44.4 1-5 60.0 1-9 55.6	% Gan		23-51 6-14 9-15	42	i.1% 1.9% 1.0%						Deadball ebounds 3
			Total	3-Ptr		Ret	ooun	ds							

			Total	3-Ptr		Ret	ooun	ıds _							
	Player		FG-FGA	FG-FGA	FT-FTA	Off	Def	Tot	PF	TP	Α	то	Blk	Stl	Min
02	Khadim Sy	*	2-3	0-0	0-0	0	1	1	1	4	0	0	0	0	11
05	Justin Robinson	*	0-7	0-4	0-1	0	8	8	1	0	3	2	0	0	34
10	Justin Bibbs	*	3-8	3-8	0-0	0	3	3	3	9	4	3	0	0	38
13	Ahmed Hill	*	2-7	0-4	0-0	0	0	0	4	4	1	1	0	0	19
42	Ty Outlaw	*	0-3	0-2	0-0	0	4	4	0	0	0	0	1	0	11
04	Seth Allen		6-9	3-6	2-2	0	0	0	3	17	2	3	0	0	29
15	Chris Clarke		3-8	0-0	5-6	4	7	11	2	11	2	1	0	1	29
32	Zach LeDay		6-10	0-1	5-7	3	2	5	2	17	1	2	1	0	29
	Team					2	0	2				1			
	Totals		22-55	6-25	12-16	9	25	34	16	62	13	13	2	1	200
3FG	5 % 1st Half: 10-28 35.7% 5 % 1st Half: 2-11 18.2%	2nd		-27 44.4	% Gan	ne: 2 ne: 1	6-25	24	.0%						Deadball ebounds 4.1

FG % 1st Half: 10-28 35.7% 2nd half: 12-27 44.4% Game: 22-55 40.0% 3FG % 1st Half: 2-11 18.2% 2nd half: 4-14 28.6% Game: 6-25 24.0% FT % 1st Half: 6-8 75.0% 2nd half: 6-8 75.0% Game: 12-16 75.0%

Officials: Mike Eades, Bill Covington Jr, Raymond Styons Jr Technical fouls: Georgia Tech-None. Virginia Tech-None. Attendance: 6598

Score by periods	1st	2nd	Total
Georgia Tech	29	32	61
Virginia Tech	28	34	62

Final

Last FG - GT 2nd-00:43, VT 2nd-00:15. Largest lead - GT by 8 1st-13:10, VT by 9 2nd-11:15. GT led for 20:09. VT led for 17:34. Game was tied for 02:17.

Th								Caroli			1:11					mai	
		1 20,	20	17 8:	00 P	IVI SI	nith	Cente	r, cha	іреі і	1111						
Virginia Tech 15-5, 4-4 AC	1		1					-		. 1		1					
No Name		otal G FG		3-	Pt FGA	ET	FTA	OF	bound	ds TOT	PF	TP	А	то	BLK	s	MIN
	-		_														
42 Outlaw, Ty f			4	1	4	0	0	0	5	5	1	3	1	1	0	1	20
02 Sy, Khadim f			3	0	0	0	2	0	1	1	1	2	0	0	1	0	17
10 Bibbs, Justin			6	2	6	1	2	0	0	0	2	7	1	0	1	1	32
05 Robinson, Justin			9	2	4	3	4	0	2	2	3	17	7	2	0	0	32
04 Allen, Seth	1 7		2	3 1	6	2	2	1	1	2	0	19	5 0	2	0	1	31
32 LeDay, Zach 15 Clarke, Chris	3		3	0	2	3	1	1	3 2	3	2	12 9	0	4	0	1	23
13 Hill, Ahmed	1		5	0	3	1	4	0	1	1	1	3	0	0	0	0	18
33 Galloway, Matt			0	0	0	0	0	0	0	ö	ó	0	0	0	0	0	1
Team			۷	0		0	0	2	3	5	U	ő	0	0	0	0	l '
Totals	26		1	9	25	11	18	-	18	22	13	72	14	10	3	4	200
				-			101	4	10	221					-		
Total FG% 1st Half: 12-24 (50.0)				7 (51									6-51 (5			Deadl	
3 PT FG% 1st Half: 4-13 (30.8) FT% 1st Half: 5-6 (83.3)				(41.7									25 (36		r	Rebou 5	
FT% 1st Half: 5-6 (83.3)	21	10: 0	-12	(50.0)						Gam	le: II	-18 (6	1.1)		5	
North Carolina 19-3, 7-1 A	cc																
	1	otal		3-F	⊳t ∣			Re	boun	ds							
No Name	FC	G FG	A	FG	FGA	FT	FTA	OF	DF	тот	PF	TP	Α	TO	BLK	s	MIN
44 Jackson, Justin f	10) 2	0	5	12	1	2	3	0	3	1	26	4	0	2	0	32
04 Hicks, Isaiah f			4	0	0	2	3	3	3	6	4	6	2	0	0	0	26
03 Meeks, Kennedy f			3	0	0	1	1	7	7	14	4	15	3	1	1	0	21
24 Williams, Kenny g			5	1	3	0	1	1	4	5	2	3	2	3	0	0	27
02 Berry II, Joel			4	5	10	0	0	1	2	3	2	15	4	0	1	1	30
05 Bradley, Tony	3		4	0	0	1	2	1	5	6	1	7	1	0	1	0	19
32 Maye, Luke	2		3	0	0	0	0	0	0	0	0	4 5	3	0	0	0	10
00 Britt, Nate	2		2	1	1	0	0	1	2	3	1	5 5	2	0	0	1	6
01 Pinson, Theo 21 Woods, Seventh	1		3	0	1	0	0	0	0	0	Ó	2	3	1	0	0	
14 Robinson, Brandon			2	1	2	0	0	0	0	ő	0	3	0	0	0	0	
11 Rush. Shea			ő	ò	0	0	0	0	ő	ő	ő	0	0	1	ő	0	
13 Coker, Kanler			ŏ	ŏ	ŏ	ő	ŏ	ŏ	ŏ	ŏ	ŏ	ŏ	ŏ	ò	ő	0	li
25 Rohlman, Aaron	0		0	0	0	0	0	0	0	ő	ő	0	0	0	0	0	l i
30 White, Stilman	0		ŏ	õ	ő	ő	õ	ő	ő	ő	ő	ŏ	ő	ő	ő	õ	li
Team			1		-		-	1	1	2		ō		ō			· ·
Totals	36	5 7	3	14	30	5	9	19	24	43	16	91	25	7	5	3	200
Total FG% 1st Half: 17-42 (40.5)				1 (61									 6-73 (4	.93)	-	- Deadl	
3 PT FG% 1st Half: 8-19 (42.1)				(54.5									-30 (4			Rebou	
FT% 1st Half: 2-4 (50.0)				60.0)									9 (55.			3	
Officials: Mike Eades, Roger Ayer	s. Mic	hael	Rol	berts													
Technicals: Virginia Tech -None					ne												
Attendance: 20,113				_													
Attendance: 20,113	1	2	Tot	tal													
Attendance: 20,113 Scoring By Periods	_	2 39	Tot 7														
Attendance: 20,113 Scoring By Periods Virginia Tech 3	3	_		2													

OFFICIAL BASKETBALL BOX SCORE

VS Basketball-Licensed to: University of North Carolina

Off 2nd Fast T/O Chance Break 10 5 4 11 5 5 In Paint 28 30 Bench 9 45 Points GT VT Score tied - 5 times. Lead changed - 10 times.

Official Basketball Box Score -- Game Totals -- Final Statistics Boston College vs Virginia Tech 01/29/17 6:30 PM at Cassell Coliseum, Blacksburg, Va.



Boston College 79 • 9-13, 2-7 Total 3-Ptr

во	ston College 79 • 9-13	, 2	-/												
			Total	3-Ptr		Ret	ooun	nds .							
##	Player		FG-FGA	FG-FGA	FT-FTA	Off	Def	Tot	PF	TP	Α	то	Blk	Stl	Min
00	Ky Bowman	*	5-18	2-9	5-9	1	9	10	0	17	4	2	0	1	39
01	Jerome Robinson	*	7-15	0-4	3-3	2	1	3	4	17	1	1	0	1	26
02	Connar Tava	*	0-3	0-1	2-2	0	1	1	4	2	3	4	1	0	29
11	A.J. Turner	*	1-6	1-4	1-3	1	3	4	2	4	0	1	0	0	25
15	Mo Jeffers	*	3-3	0-0	1-1	4	5	9	4	7	1	1	0	1	26
05	Garland Owens		0-0	0-0	0-0	2	1	3	1	0	1	3	0	0	7
21	Nik Popovic		1-4	0-0	0-0	0	2	2	0	2	2	0	0	0	12
25	Jordan Chatman		10-12	9-11	1-1	0	0	0	4	30	1	0	0	0	36
_	Team					2	1	3							
	Totals		27-61	12-29	13-19	12	23	35	19	79	13	12	1	3	200
3FG	% 1st Half: 7-15 46.7%	2nc	half: 5	i-36 44.4 -14 35.7 i-7 85.7	'% Gan	ne: 2 ne: 1 ne: 1	2-29	9 41	.4%						Deadball Lebounds 3

Virginia Tech 85 • 16-5, 5-4

			Total	3-Ptr		Rel	ooun	ds .							
88	Player		FG-FGA	FG-FGA	FT-FTA	Off	Def	Tot	PF	TP	Α	то	Blk	Stl	Min
02	Khadim Sy	•	0-1	0-0	1-2	0	0	0	2	1	0	1	0	0	10
04	Seth Allen	•	5-7	2-4	6-8	0	6	6	3	18	4	1	0	0	35
05	Justin Robinson	•	3-5	1-2	0-2	0	3	3	1	7	3	2	1	3	32
10	Justin Bibbs	•	6-9	4-5	2-2	0	3	3	2	18	3	0	0	0	32
42	Ty Outlaw	•	3-5	3-4	0-0	0	1	1	1	9	0	1	1	0	12
13	Ahmed Hill		2-3	1-1	5-6	0	3	3	1	10	1	2	0	0	23
15	Chris Clarke		2-6	0-0	1-2	1	4	5	2	5	3	3	0	0	28
32	Zach LeDay		5-8	1-2	6-8	0	3	3	4	17	1	2	0	1	28
	Team					0	2	2							
	Totals		26-44	12-18	21-30	1	25	26	16	85	15	12	2	4	200
3FG	6 % 1st Half: 14-22 6 % 1st Half: 8-11 7 % 1st Half: 11-15	72.7% 2nd		-22 54.5 -7 57.1 -15 66.7	Gan	ne: 2 ne: 1 ne: 2	2-18	66	.1% .7% .0%						Deadball ebounds 3

 FG % 1st Half:
 14-22
 63.6%
 2nd half:
 12-22
 54.5%
 Game:
 26-44
 59.1%

 3FG % 1st Half:
 8-11
 72.7%
 2nd half:
 4-7
 57.1%
 Game:
 12-18
 66.7%

 FT % 1st Half:
 11-15
 73.3%
 2nd half:
 10-15
 66.7%
 Game:
 12-18
 60.7%
 Officials: James Luckie, Bert Smith, Tim Comer Technical fouls: Boston College-None. Virginia Tech-Chris Clarke. Attendance: 7372 Coach Buzz Williams' 200th Career Win

ore by periods	1st	2nd	Total		In	Off	2nd	Fast	
oston College	36	43	79	Points	Paint	T/O 10	Chance 13	Break 4	
Virginia Tech	47	38	85	BC VT	22 26	10	13	4	

Official Basketball Box Score -- Game Totals -- Final Statistics Virginia Tech vs Miami 02-08-17 9:06 p.m. at Watsco Center | Coral Gables, Fla.

Virginia Tech 68 • 16-7 (5-6)

			Total	3-Ptr		Reb	oun	ds							
	Player		FG-FGA	FG-FGA	FT-FTA	Off	Def	Tot	PF	TP	Α	то	Blk	Stl	Min
02	Khadim Sy	f	0-0	0-0	2-2	0	4	4	1	2	0	0	1	0	10
15	Chris Clarke	f	5-9	0-0	3-4	1	4	5	2	13	4	3	0	2	36
05	Justin Robinson	g	4-8	1-2	6-7	0	3	3	1	15	2	2	0	1	30
10	Justin Bibbs	g	2-4	2-4	0-0	0	1	1	4	6	0	0	0	0	29
13	Ahmed Hill	g	3-9	1-5	5-5	1	4	5	1	12	1	2	0	0	32
04	Seth Allen		4-9	0-1	2-3	0	0	0	2	10	3	3	0	2	23
32	Zach LeDay		4-6	0-0	2-4	1	9	10	2	10	2	4		0	30
42	Ty Outlaw		0-1	0-1	0-0	0	0	0	2	0	0	0	0	0	10
	Team					1	3	4				1			
	Totals		22-46	4-13	20-25	4	28	32	15	68	12	15	1	5	200
3FC FT	6 % 1st Half: 11-21 52.4% 6 % 1st Half: 3-8 37.5% 7 % 1st Half: 9-10 90.0% ami 74 ● 16-7 (6-5)	2nd	half: 1	-25 44.0 -5 20.0 -15 73.3	% Gan	ne: 2 ne: 4 ne: 2	4-13	30	.8%						Deadball ebounds 3
			Total	3-Ptr		Reb	oun	ds							
	Player			3-Ptr FG-FGA	FT-FTA			ds Tot	PF	ΤР	А	то	Blk	Stl	Min
##	Player Huell,Dewan	f			FT-FTA 1-2	Off 3	Def 2	Tot 5	2	3	0	<u>то</u> 0	Blk 3	0	Min 14
		f	FG-FGA	FG-FGA		Off	Def	Tot 5 5	2 3		0	0			
20	Huell,Dewan		FG-FGA 1-5	FG-FGA 0-1	1-2	Off 3	Def 2 4 4	Tot 5 5 4	2 3 3	3	0	0 0 5	3	0 1 1	14
20 21	Huell,Dewan Murphy,Kamari	f	FG-FGA 1-5 5-6 7-15 4-8	FG-FGA 0-1 0-0 0-1 4-8	1-2 0-1 2-4 6-6	Off 3 1 0	Def 2 4 4 2	Tot 5 4 3	2 3 3 2	3 10 16 18	0 0 1 6	0 0 5 2	3 1 0	0 1 1	14 29 33 34
20 21 00	Huell,Dewan Murphy,Kamari Newton,Ja'Quan Reed,Davon Brown,Bruce	f	FG-FGA 1-5 5-6 7-15 4-8 1-12	FG-FGA 0-1 0-0 0-1 4-8 0-5	1-2 0-1 2-4 6-6 0-0	Off 3 1 0 1 0	Def 2 4 4 2 5	Tot 5 4 3 5	2 3 3 2 3	3 10 16 18 2	0 0 1 6 4	0 0 5 2 2	3 1 0 0	0 1 1 1	14 29 33 34 32
20 21 00 05	Huell,Dewan Murphy,Kamari Newton,Ja'Quan Reed,Davon Brown,Bruce Lawrence,Anthony	f g	FG-FGA 1-5 5-6 7-15 4-8 1-12 5-7	FG-FGA 0-1 0-0 0-1 4-8 0-5 2-4	1-2 0-1 2-4 6-6 0-0 0-0	Off 3 1 0 1 0 1	Def 2 4 4 2 5 3	Tot 5 5 4 3 5 4	2 3 2 3 2 2	3 10 16 18 2 12	0 0 1 6 4 3	0 0 5 2 2 0	3 1 0 0 0 0	0 1 1 1 1 2	14 29 33 34 32 29
20 21 00 05 11	Huell,Dewan Murphy,Kamari Newton,Ja'Quan Reed,Davon Brown,Bruce	f g	FG-FGA 1-5 5-6 7-15 4-8 1-12	FG-FGA 0-1 0-0 0-1 4-8 0-5 2-4 1-2	1-2 0-1 2-4 6-6 0-0 0-0 0-0	Off 3 1 0 1 0 1 0	Def 2 4 4 2 5 3 1	Tot 5 4 3 5 4 1	2 3 2 3 2 2 0	3 10 16 18 2 12 5	0 0 1 6 4 3 0	0 0 5 2 2 0 0	3 1 0 0 0 0 0	0 1 1 1 1 2 0	14 29 33 34 32 29 10
20 21 00 05 11 03	Huell, Dewan Murphy, Kamari Newton, Ja'Quan Reed, Davon Brown, Bruce Lawrence, Anthony Vasiljevic, DJ Izundu, Ebuka	f g	FG-FGA 1-5 5-6 7-15 4-8 1-12 5-7	FG-FGA 0-1 0-0 0-1 4-8 0-5 2-4	1-2 0-1 2-4 6-6 0-0 0-0	Off 3 1 0 1 0 1 0 1 0 1	Def 2 4 4 2 5 3	Tot 5 4 3 5 4 1 1	2 3 2 3 2 2	3 10 16 18 2 12	0 0 1 6 4 3	0 0 5 2 2 0 0 0	3 1 0 0 0 0	0 1 1 1 1 2	14 29 33 34 32 29
20 21 00 05 11 03 04	Huell,Dewan Murphy,Kamari Newton,Ja'Quan Reed,Davon Brown,Bruce Lawrence,Anthony Vasiljevic,DJ Izundu,Ebuka Team	f g	FG-FGA 1-5 5-6 7-15 4-8 1-12 5-7 2-5 4-6	FG-FGA 0-1 0-0 0-1 4-8 0-5 2-4 1-2 0-0	1-2 0-1 2-4 6-6 0-0 0-0 0-0 0-0 0-0	Off 3 1 0 1 0 1 0 1 0 1 3	Def 2 4 4 2 5 3 1 0 1	Tot 5 4 3 5 4 1 1 4	2 3 2 3 2 0 2	3 10 16 18 2 12 5 8	0 0 1 6 4 3 0 1	0 0 5 2 2 0 0 0 1	3 1 0 0 0 0 0 1	0 1 1 1 1 2 0 0	14 29 33 34 32 29 10 19
20 21 00 05 11 03 04	Huell, Dewan Murphy, Kamari Newton, Ja'Quan Reed, Davon Brown, Bruce Lawrence, Anthony Vasiljevic, DJ Izundu, Ebuka	f g	FG-FGA 1-5 5-6 7-15 4-8 1-12 5-7 2-5	FG-FGA 0-1 0-0 0-1 4-8 0-5 2-4 1-2	1-2 0-1 2-4 6-6 0-0 0-0 0-0	Off 3 1 0 1 0 1 0 1 0 1	Def 2 4 2 5 3 1 0	Tot 5 4 3 5 4 1 1	2 3 2 3 2 2 0	3 10 16 18 2 12 5	0 0 1 6 4 3 0 1	0 0 5 2 2 0 0 0	3 1 0 0 0 0 0	0 1 1 1 1 2 0	14 29 33 34 32 29 10 19

Officials: John Gaffney, Pat Driscoll, Michael Stephens Technical fouls: Virginia Tech-Justin Robinson. Miami-None. Attendance: 6620

Score by periods	1st	2nd	Total
Virginia Tech	34	34	68
Miami	40	34	74



Official Basketball Box Score -- Game Totals -- Final Statistics Virginia Tech vs Virginia 02/01/17 8:00 pm at Charlottesville, Va. (JPJ)



Virginia Tech 48 • 16-6 (5-5 ACC)

			Total	3-Ptr		Reb	oun	ds							
	Player		FG-FGA	FG-FGA	FT-FTA	Off	Def	Tot	PF	TP	А	то	Blk	Stl	Min
02	Khadim Sy	f	0-0	0-0	0-0	0	1	1	1	0	0	2	0	0	9
42	Ty Outlaw	f	2-5	1-4	0-0	0	1	1	3	5	0	1	1	0	18
04	Seth Allen	g	5-14	1-5	3-4	0	2	2	2	14	1	3	0	1	40
05	Justin Robinson	9	2-4	0-1	1-2	0	2	2	3	5	2	1	1	0	34
10	Justin Bibbs	g	1-4	1-3	2-3	1	0	1	4	5	0	1	0	0	15
13	Ahmed Hill		1-5	0-3	0-0	0	1	1	1	2	0	2	0	0	24
15	Chris Clarke		1-4	0-2	3-3	0	7	7	2	5	2	2	0	1	31
32	Zach LeDay		3-6	0-2	6-8	2	4	6	3	12	0	2	0	0	29
	Team					0	1	1							
	Totals		15-42	3-20	15-20	3	19	22	19	48	5	14	2	2	200
3FG	% 1st Half: 2-12	16.7% 2n		-24 41.7 -8 12.5 -8 75.0	5% Gan	ne: 1 ne: 1 ne: 1	3-20	15	.0%						Deadball ebounds 3,2
Vir	ginia 71 • 17-4	(7-2 AC	Total	3-Ptr	I		oun								

•••	g		,												
			Total	3-Ptr		Ret	bour	ids _							
88	Player		FG-FGA	FG-FGA	FT-FTA	Off	Def	Tot	PF	TP	Α	то	Blk	Stl	Min
21	Isaiah Wilkins	f	7-11	0-0	1-1	5	4	9	2	15	2	1	1	1	31
33	Jack Salt	с	0-0	0-0	0-0	1	2	3	4	0	1	1	2	1	10
00	Devon Hall	g	6-14	1-3	4-7	2	7	9	2	17	4	1	0	1	31
04	Marial Shayok	g	2-5	0-1	5-7	0	4	4	1	9	1	1	0	1	30
32	London Perrantes	g	5-11	2-5	2-2	0	3	3	0	14	3	0	0	1	33
02	Justice Bartley		0-0	0-0	0-0	0	1	1	0	0	0	0	0	0	1
05	Kyle Guy		1-4	1-2	0-0	0	0	0	2	3	2	0	0	0	17
10	Trevon Gross Jr.		0-0	0-0	0-0	0	0	0	0	0	0	2	0	0	1
11	Ty Jerome		2-5	1-4	2-2	0	0	0	2	7	2	0	0	0	24
25	Mamadi Diakite		0-0	0-0	0-0	0	0	0	1	0	0	1	0	0	2
31	Jarred Reuter		1-2	0-0	2-2	3	2	5	4	4	0	1	1	0	13
51	Darius Thompson		1-2	0-1	0-0	0	1	1	1	2	0	1	0	0	7
	Team					0	2	2							
	Totals		25-54	5-16	16-21	11	26	37	19	71	15	9	4	5	200
3FG	% 1st Half: 3-12 25.0%	2nd		-25 48.0 -4 50.0 -14 71.4	% Gan		25-54 5-16 16-21	31	.3% .3% .2%						Deadball ebounds 2

Officials: Brian Dorsey, Ron Groover, Lamar Simpson Technical fouls: Virginia Tech-None. Virginia-None. Attendance: 14623

core by periods	1st	2nd	Total		In	Off	2nd	Fast	
'irginia Tech	21	27	48	Points	Paint	T/O	Chance	Break	Be
irginia	35	36	71	VT VA	22 26	8 13	3 18	4	1

Last FG - VT 2nd-00:24, VA 2nd-02:46. Largest lead - VT None, VA by 26 2nd-02:03. VT led for 00:00. VA led for 39:07. Game was tied for 00:53.



Official Basketball Box Score -- Game Totals -- Final Statistics Virginia vs Virginia Tech 02/12/17 6:30 PM at Cassell Coliseum, Blacksburg, Va.

Rebounds



Virginia 78 • 18-6, 8-4 Total 3-Ptr

	Player		FG-FGA	FG-FGA	FT-FTA	Off	Def	Tot	PF	TP	Α	то	Blk	Stl	Min
00	Devon Hall	*	3-8	1-3	3-4	0	4	4	2	10	3	1	0	0	37
04	Marial Shayok		5-8	0-0	1-2	1	3	4	2	11	0	1	0	1	21
21	Isaiah Wilkins		2-8	0-0	1-3	5	4	9	5	5	1	2	2	0	41
32	London Perrantes		7-22	3-12	5-7	0	3	3	0	22	3	1	0	0	46
33	Jack Salt		0-2	0-0	2-4	2	2	4	4	2	0	2	1	1	14
05	Kyle Guy		5-8	2-4	0-0	0	2	2	1	12	1	1	0	0	23
11	Ty Jerome		3-4	2-3	0-1	0	4	4	1	8	1	0	0	1	24
25	Mamdi Diakite		0-2	0-0	0-0	0	1	1	1	0	1	0	3	0	10
31	Jarred Reuter		1-1	0-0	2-3	0			2	4	0	2	0	0	7
51	Darius Thompson		2-3	0-1	0-0	0	1	1	2	4	3	0	0	3	27
	Team					1	2	3							
	Totals		28-66	8-23	14-24	9	29	38	20	78	13	10	6	6	250
3FG	6 % 1st Half: 13-28 46.4% 6 % 1st Half: 6-11 54.5% 7 % 1st Half: 5-8 62.5%	2nd		-9 22.2	% OT:	5-13 0-3		8.5% 0.0%	G	ame: ame:	8-2	23	42.49	6 R	eadball ebounds 4
3FG FT		2nd 2nd	i half: 2 i half: 4	-9 22.2 -7 57.1	% OT:	0-3 5-9	5	0.0% 5.6%	G		8-2	23	34.89	6 R	ebounds
3FG FT Vir	i % 1st Half: 6-11 54.5% % 1st Half: 5-8 62.5% ginia Tech 80 • 17-7,	2nd 2nd	i half: 2 i half: 4 i Total	-9 22.2 -7 57.1 3-Ptr	% OT: % OT:	0-3 5-9 Ret	5 ooun	0.0% 5.6% ds	G G	ame: ame:	8-2 14-	23 24	34.89 58.39	6 R	ebounds 4
3FG FT Vir	: % 1st Half: 6-11 54.5% % 1st Half: 5-8 62.5% ginia Tech 80 • 17-7, Player	2nd 2nd	half: 2 half: 4 Total FG-FGA	-9 22.2 -7 57.1 3-Ptr FG-FGA	% OT: % OT: FT-FTA	0-3 5-9 Ret	5 ooun Def	0.0% 5.6% ds Tot	6 G	ame: ame: TP	8-2 14-	23 24 TO	34.89 58.39 Blk	6 R 6 Stl	ebounds 4 <u>Min</u>
3FG FT Vir ## 02	9% 1st Half: 6-11 54.5% 9% 1st Half: 5-8 62.5% ginia Tech 80 • 17-7, 1 Player Khadim Sy	2nd 2nd 6-6	half: 2 half: 4 Total FG-FGA 4-6	-9 22.2 -7 57.1 3-Ptr FG-FGA 0-0	% OT: % OT: FT-FTA 2-2	0-3 5-9 Ret Off	5 ooun Def 3	0.0% 5.6% ds Tot 4	9 6 6 7 7 7 7 7 7 7 7 7 7 7 7 7 7 7 7 7	ame: ame: TP 10	8-2 14- A 0	23 24 TO 2	34.89 58.39 <u>Blk</u> 0	6 R 6 Stl	Min 17
3FG FT Vir ## 02 05	% 1st Half: 6-11 54.5% % 1st Half: 5-8 62.5% ginia Tech 80 • 17-7, Player Khadim Sy Justin Robinson	2nd 2nd 6-6	half: 2 half: 4 Total FG-FGA	-9 22.2 -7 57.1 3-Ptr FG-FGA	% OT: % OT: FT-FTA	0-3 5-9 Ret Off 1 0	5 boun Def 3 4	0.0% 5.6% ds <u>Tot</u> 4	9F 0 3	ame: ame: TP 10 7	8-2 14- A 0 6	23 24 TO 2 3	34.89 58.39 Blk 0 1	6 R 6 Stl	ebounds 4 <u>Min</u>
3FG FT Vir 02 05 10	9% 1st Half: 6-11 54.5% 9% 1st Half: 5-8 62.5% ginia Tech 80 • 17-7, 1 Player Khadim Sy	2nd 2nd 6-6	Total FG-FGA 2-7	-9 22.2 -7 57.1 3-Ptr FG-FGA 0-0 1-4	% OT: % OT: <u>FT-FTA</u> 2-2 2-2	0-3 5-9 Ret Off	5 ooun Def 3	0.0% 5.6% ds Tot 4	9 6 6 7 7 7 7 7 7 7 7 7 7 7 7 7 7 7 7 7	ame: ame: TP 10	8-2 14- A 0	23 24 TO 2	34.89 58.39 <u>Blk</u> 0	6 R 6 Stl 0 0	Min 17 39
3FG FT Vir 02 05 10 13	 % Ist Half: 6-11 54.5% % Ist Half: 5-8 62.5% ginia Tech 80 • 17-7, Player Khadim Sy Justin Robinson Justin Bibbs Ahmed Hill 	2nd 2nd 6-6	half: 2 half: 4 Total FG-FGA 4-6 2-7 6-9	-9 22.2 -7 57.1 3-Ptr FG-FGA 0-0 1-4 4-6	% OT: % OT: <u>FT-FTA</u> 2-2 2-2 0-3	0-3 5-9 Reb Off 1 0 0	5 00un Def 3 4 6	0.0% 5.6% ds <u>Tot</u> 4 4 6	PF 0 3 2	ame: ame: TP 10 7 16	8-2 14- A 0 6 0 1	23 24 TO 2 3 1	34.89 58.39 Blk 0 1 0	6 R 6 5tl 0 0	Min 17 39 46 44
3FG FT Vir 02 05 10 13 15	% 1st Half: 6-11 54.5% % 1st Half: 5-8 62.5% ginia Tech 80 • 17-7, 1 Player Khadim Sy 1 Justin Robinson 1 1 Justin Bibbs 1 5	2nd 2nd 6-6	half: 2 half: 4 Total FG-FGA 4-6 2-7 6-9 3-9	-9 22.2 -7 57.1 3-Ptr FG-FGA 0-0 1-4 4-6 0-4	% OT: % OT: 2-2 2-2 0-3 3-4	0-3 5-9 Ret Off 1 0 0	5 00un Def 3 4 6 6 7	0.0% 5.6% ds Tot 4 4 6 6	PF 0 3 2 2	ame: ame: TP 10 7 16 9	8-2 14- A 0 6 0	23 24 TO 2 3 1 3	34.89 58.39 Blk 0 1 0 0	6 R 6 Stl 0 0 0 0	Min 17 39 46
3FG FT	1% 1st Half: 6-11 5-8 62.5% ginia Tech 80 • 17-7, Player Khadim Sy Justin Robinson Justin Bibbs Ahmed Hill Chris Clarke	2nd 2nd 6-6	Total FG-FGA 4-6 2-7 6-9 3-9 1-3	-9 22.2 -7 57.1 3-Ptr FG-FGA 0-0 1-4 4-6 0-4 0-1	% OT: % OT: 2-2 2-2 0-3 3-4 3-4	0-3 5-9 Ret Off 1 0 0 0 0	5 00un Def 3 4 6 6	0.0% 5.6% ds Tot 4 4 6 6 7	PF 0 3 2 1 4 5	TP 10 7 16 9 5 20 11	8-2 14- A 0 6 0 1 3	23 24 TO 2 3 1 3 3	34.89 58.39 Blk 0 1 0 0 1	6 R 6 5tl 0 0 0 0	Min 17 39 46 44 25
3FG FT Vir 02 05 10 13 15 04 32	1% 1st Half: 6-11 54.5% % 1st Half: 5-8 62.5% ginia Tech 80 • 17-7, 1 Player Khadim Sy Justin Robinson Justin Bibbs Ahmed Hill Chris Clarke Seth Allen	2nd 2nd 6-6	Total FG-FGA 4-6 2-7 6-9 3-9 1-3 6-14	-9 22.2 -7 57.1 3-Ptr FG-FGA 0-0 1-4 4-6 0-4 0-1 3-8	% OT: % OT: 2-2 2-2 0-3 3-4 3-4 5-6	0-3 5-9 Reb Off 1 0 0 0 0	5 00un Def 3 4 6 6 7 3	0.0% 5.6% ds Tot 4 4 6 6 7 4	PF 0 3 2 1 4	TP 10 7 16 9 5 20	8-2 14- 0 6 0 1 3 2	23 24 TO 2 3 1 3 3 3	Blk 0 1 0 1 0 0	6 R 6 5tl 0 0 0 0 0	Min 17 39 46 44 25 41
3FG FT Vir 02 05 10 13 15 04	1% 1st Half: 6-11 54.5% % 1st Half: 5-8 62.5% ginia Tech 80 • 17-7, / Player Khadim Sy Justin Robinson Justin Bibbs Ahmed Hill Chris Clarke Seth Allen Zach LeDay	2nd 2nd 6-6	half: 2 half: 4 Total FG-FGA 4-6 2-7 6-9 3-9 1-3 6-14 3-7	-9 22.2 -7 57.1 <u>FG-FGA</u> 0-0 1-4 4-6 0-4 0-1 3-8 0-0	% OT: % OT: 2-2 2-2 0-3 3-4 3-4 5-6 5-5	0-3 5-9 Ret Off 1 0 0 0 0 1 3	5 00un 00ef 3 4 6 6 7 3 3 3	0.0% 5.6% ds Tot 4 6 7 4 6 7	PF 0 3 2 1 4 5	TP 10 7 16 9 5 20 11	8-2 14- 0 6 0 1 3 2 0	23 24 TO 2 3 1 3 3 2 2	Blk 0 1 0 1 0 2	6 R 6 Stl 0 0 0 0 1 0	Min 17 39 46 44 25 41 24

 FG % 1st Half:
 8-23
 34.8%
 2nd half:
 14-24
 58.3%
 OT:
 4-12
 33.3%
 Game:
 26-59
 44.1%
 Decadaali

 3FG % 1st Half:
 4-10
 40.0%
 2nd half:
 2-9
 22.2%
 OT:
 2-7
 28.6%
 Game:
 8-26
 30.4%
 Rebundle

 FF % 1st Half:
 3-6
 0.0%
 2nd half:
 2-9
 27.7%
 Same:
 2-26
 6.9%
 3.1

Officials: Roger Ayers, Ted Valentine, Doug Shows Technical fouls: Virginia-None. Virginia Tech-None. Attendance: 9567 Virginia is ranked #12 in the AP Poll. Commonwealth Challenge Game - VT leads UVa 5.0-3.5

Virginia Virginia Tech

Score by periods

	1st	2nd	OT	OT2	Total		In	Off	2nd	Fast	
	37	26	5	10	78	Points	Paint	T/0	Chance	Break	Bench
	23	40	5	12	80	VA VT	30 34	10	4	3	28 33
OT2-00		3 OT2	-04:10).					- 8 times ged - 12		

Last FG - VA OT2-00:17, VT OT2-00:03. Largest lead - VA by 14 1st-00:30, VT by 3 OT2-04:10. VA led for 37:09. VT led for 06:26. Game was tied for 06:23.

Official Basketball Box Score -- Game Totals -- Final Statistics Virginia Tech vs Pitt

Virginia Tech 66 • (18-7, 7-6 ACC) Total 3-Ptr Rebounds ** Player Total 3-Ptr Rebounds Virgina Tech 66 • (18-7, 7-6 ACC) ** Player Total 3-Ptr Rebounds ** Player Total 1	2/1	4/17 7:00 PM a	t Peters	en Ever	its Cent	ter (Pit	tsbu	rgh	, Pa	ı.)						
## Player FG-FGA FG-FGA FT-FTA Off Def Tot PF TP A TO Bik Sti Min 02 Khadim SY f 1-2 0-0 0-0 1 1 2 0 2 1 0 0 9 22 Ty Outlaw f 1-3 1-3 0-0 1 1 2 3 1 0 1 2 3 1 0 1 2 3 1 15 8 2 0 0 0 1 2 2 1 0 0 0 1 2 3 1 8 0 0 1 2 1 1 0 1 3 1 1 0 1 3 3 0 0 2 1 1 3 3 0 0 2 3 1 1 1 1 1 3 2 1	Virg	jinia Tech 66 •	(18-7, 7	-6 ACC)												
$\begin{array}{c c c c c c c c c c c c c c c c c c c $			• •	Total	3-Ptr		Ret	ooun	ds							
$\begin{array}{c ccccccccccccccccccccccccccccccccccc$		Player		FG-FGA	FG-FGA	FT-FTA	Off	Def	Tot	PF	TP	Α	то	Blk	Stl	Min
$ \begin{array}{c ccccccccccccccccccccccccccccccccccc$	02	Khadim Sy	f	1-2	0-0	0-0	1	1				1	0	0	0	9
13 Ahmed Hill 9 5-9 3-6 4-4 0 3 3 1 17 0 1 0 0 37 4 Seth Allen 2 5 1-2 3-4 2 1 1 1 1 1 0 0 0 25 32 Zach LeDay 4-11 0-0 2-2 3 8 11 1 1 1 1 1 3 2 31 33 Matt Galloway 0-0 0-0 0-0 0 0 0 1 0 0 3 Team 22-55 10-23 12-15 8 21 29 10 66 16 8 3 4 20 Totals 22-55 10-23 12-15 8 21 29 10 66 16 8 3 4 200 Totals 5-11 32-55 0.0% Game: 12-15 8.0.3% Game: 12-15 8.0.3% Peadolati Rebounds FT % list Half: 5-12 41.7% 20 10 35.7% Game: 12-15 8.0.3% 9.0 9.0 9.0 Pit 63 61 15.1%	42	Ty Outlaw	f	1-3	1-3	0-0			2	3		0	1	0	1	22
13 Ahmed Hill 9 5-9 3-6 4-4 0 3 3 1 17 0 1 0 0 37 4 Seth Allen 2 5 1-2 3-4 2 1 1 1 1 1 0 0 0 25 32 Zach LeDay 4-11 0-0 2-2 3 8 11 1 1 1 1 1 3 2 31 33 Matt Galloway 0-0 0-0 0-0 0 0 0 1 0 0 3 Team 22-55 10-23 12-15 8 21 29 10 66 16 8 3 4 20 Totals 22-55 10-23 12-15 8 21 29 10 66 16 8 3 4 200 Totals 5-11 32-55 0.0% Game: 12-15 8.0.3% Game: 12-15 8.0.3% Peadolati Rebounds FT % list Half: 5-12 41.7% 20 10 35.7% Game: 12-15 8.0.3% 9.0 9.0 9.0 Pit 63 61 15.1%	05	Justin Robinson	g	5-11	2-3	3-5	0		3	1					1	35
04 Seth Allen 2-5 1-2 3-4 2 1 3 3 0 0 25 32 Zach LeDay 4-11 0-0 2-2 3 8 11 1 1 1 1 3 2 31 33 Matt Galloway 0-0 0-0 0 0 1 1 1 1 3 2 31 Team -0 0-0 0 0 1 0 6 1 8 3 4 200 F6 Ist Half: 9-29 31.0% 2nd half: 5-11 45.5% Game: 21-25 40.0% 37 4 200 D 36 4 200 D Bachalit			g	4-14	3-9	0-0			3	2			0		0	
32 Zach LeDay 4-11 0-0 2-2 3 8 11 1 1 1 3 2 31 33 Matt Galloway 0-0 0-0 0-0 0 0 0 1 0 0 0 3 Team 22-55 10-23 12-15 8 21 29 10 66 16 8 3 4 200 F6 % 1st Half: 9-29 31.0% 2nd half: 5-11 45.5% Game: 10-23 43.5% Beadball Rebounds F7 % 1st Half: 6-8 75.0% 2nd half: 6-71 85.7% Game: 10-23 43.5% Beadball Rebounds F1 % 1st Half: 6-12 4.75.0% 2nd half: 6-78 87.7% Game: 12-15 80.0% 0			g						3	1						
33 Matt Galloway 0-0 0-0 0-0 0 0 1 0 1 0 0 3 Team Totals 22-55 10-23 12-15 8 21 29 10 66 16 8 3 4 200 FG % 1st Half: 9-29 31.0% 2nd half: 517 8 21 29 10 66 16 8 3 4 200 FG % 1st Half: 9-29 31.0% 2nd half: 517 45.5% Game: 22-55 40.0% Deadball Rebunds 0 <td>04</td> <td>Seth Allen</td> <td></td> <td>2-5</td> <td>1-2</td> <td>3-4</td> <td></td> <td></td> <td></td> <td>1</td> <td></td> <td></td> <td></td> <td></td> <td></td> <td></td>	04	Seth Allen		2-5	1-2	3-4				1						
Team 1 1 0 2 2 1 <th1< th=""> <th1< th=""> <th1< th=""> <th1< th=""></th1<></th1<></th1<></th1<>										1						
Totals 22-55 10-23 12-15 8 21 29 10 66 16 8 3 4 200 F6 % 1st Half: 9-29 31.0% 2nd half: 13-26 50.0% Game: 22-55 40.0% Deadball 3F6 % 1st Half: 5-12 41.7% 2nd half: 13-26 50.0% Game: 10-23 43.5% Deadball PF % 1st Half: 6-8 75.0% 2nd half: 6-7 85.7% Game: 12-15 80.0% Deadball PH to 54 (14-12,3-10 ACC) Total 3-Ptr Rebounds 7 7 85.7% Game: 12-15 80.0% 0 0 Pixt 63 (14-12,3-10 ACC) Total 3-Ptr Rebounds 7 7 8 0 1 0 0 0 0 2 Michael Young f 7-18 0-1 0 4 10 2 14 1 2 0 38	33	Matt Galloway		0-0	0-0	0-0	0	0	0	1	0	1	0	0	0	3
FG % 1st Half: 9-29 31.0% 2nd half: 13-26 50.0% Game: 22-55 40.0% Deedball 3FG % 1st Half: 5-12 41.7% 2nd half: 5-11 45.5% Game: 10-23 43.5% Deedball FT % 1st Half: 6-8 75.0% 2nd half: 5-11 45.5% Game: 10-23 43.5% 0 Pitt 63 • (14-12,3-10 ACC) Total 3-Ptr Rebounds # Player FG-FGA FG-FGA FT-FTA Off Def Tot PF TP A TO Bik Still 2 Michael Young f 7-18 0-1 0-0 4 6 10 2 14 1 2 0 0 38									2							
3FG % is thatif: 5-12 41.7% 2nd half: 5-11 45.5% Game: 10-23 43.5% Rebounds 0 PT % is thalf: 6-8 75.0% 2nd half: 6-7 85.7% Game: 12-15 80.0% 0 0 Pitt 63 • (14-12,3-10 ACC) ## Player FG-FGA FG-FGA FG-FGA FT-FTA Off Def Tot PF TP A TO Bik Stil< Min 02 Michael Young f 7-18 0-1 0-0 4 6 10 2 14 1 2 0 0 38		Totals		22-55	10-23	12-15	8	21	29	10	66	16	8	3	4	200
# Player FG-FGA FG-FGA FT-FTA Off Def Tot PF TP A TO Bik Stl Min 02 Michael Young f 7-18 0-1 0-0 4 6 10 2 14 1 2 0 0 38	3FG	% 1st Half: 5-12	41.7% 2n	d half: 5	-11 45.5	5% Gan	ne: 1	0-23	3 43	.5%						ebounds
## Player FG-FGA FG-FGA FT-FTA Off Def Tot PF TP A TO Bik Stl Min 02 Michael Young f 7-18 0-1 0-0 4 6 10 2 14 1 2 0 38	Pitt	63 • (14-12,3-	10 ACC)	Total	2_Dtr		Pot	2011	de							
02 Michael Young f 7-18 0-1 0-0 4 6 10 2 14 1 2 0 0 38		Playor								DE	тр	•	то	BIL	CHI	Min
			,					-								
21 Sheldon Jeter f 3-8 0-1 3-5 4 6 10 2 9 2 2 2 1 37								6	10	2	9	2	2	2		37
1 Jamel Artis q 6-16 4-7 0-0 2 3 5 2 16 2 5 0 0 35																

38 37 35 33 39 1 10 6-16 2-5 6-10 0-0 0-1 1-1 0-1 0-0 0-0 0-0 0-0 0-0 0-0 2 3 0 2 2 0 7 2 0 0 0 0 0 0 0 0 0 0 0 0 0 0 0 0 1-2 5-8 0-0 0-0 0-0 12 Chris Jones 1 3 0 0 3 1 5 17 0 0 2 0 1 Cameron Johnson Damon Wilson Justice Kithcart 23 03 0 0 0 0 05 25 Rozelle Nix 4 Jonathan Milligan 55 0-1 Team Totals 25-60 10-20 3-5 63 14 13 2 200 2 FG % 1st Half: 16-33 48.5% 2nd half: 9-27 33.3% 3FG % 1st Half: 8-11 72.7% 2nd half: 2-9 22.2% FT % 1st Half: 0-0 0.0% 2nd half: 3-5 60.0% Game: 25-60 41.7% Game: 10-20 50.0% Game: 3-5 60.0%

Officials: Mike Eades (R), Brian Dorsey, Jeff Clark Technical fouls: Virginia Tech-None. Pitt-None. Attendance: 7835

1st	2nd	Total		In	Off	2nd	Fast	
29	37	66	Points		T/0			Be
40	23	63	UP	20	12	7	11	
	1st 29 40		29 37 66	29 37 66 Points VT	29 37 66 Points Paint VT 20	29 37 66 Points Paint T/O VT 20 12	29 37 66 Points Paint T/O Chance VT 20 12 8	29 37 66 Points Paint T/O Chance Break VT 20 12 8 9

Largest lead - VT by 3 2nd-00:29, UP by 13 2nd-19:46. VT led for 01:53, UP led for 34:08, Game was tied for 03:30.



Official Basketball Box Score -- Game Totals -- Final Statistics Clemson vs Virginia Tech 02/21/17 7:00 PM at Cassell Coliseum, Blacksburg, Va.



Virginia Tech 71 • 19-8, 8-7

3-Ptr Total Rebounds Player Khadim Sy TP A TO Blk Stl Min 88 A IO Bit Str 0 1 1 0 8 3 1 0 5 0 0 0 1 1 0 0 2 3 0 0 0 1 3 0 1 2 1 10 1 12 1 12 3 8 3 8 3 19 02 34 37 34 36 19 33 05 Justin Robinson Justin Bibbs Ahmed Hill Ty Outlaw 10 13 42 04 Seth Allen Zach LeDay 32 Team Totals _ 71 17 2 200 9 5 FG % 1st Half: 15-25 60.0% 2nd half: 11-28 39.3% 3FG % 1st Half: 8-11 72.7% 2nd half: 4-11 36.4% FT % 1st Half: 3-3 100.0 2nd half: 4-5 80.0% Game: 26-53 49.1% Game: 12-22 54.5% Game: 7-8 87.5% Deadball Rebounds 1,1

Officials: Pat Driscoll, Keith Kimble, James Breeding Technical fouls: Clemson-None. Virginia Tech-None. Attendance: 7179

		In Off	
Points CU			
	Paint 30		

Largest lead - CU by 6 1st-09:51, VI by 7 2nd-14:05. CU led for 08:28. VT led for 23:30. Game was tied for 08:02.



Official Basketball Box Score -- Game Totals -- Final Statistics VIRGINIA TECH vs LOUISVILLE 2/18/17 1:05PM at KFC Yum! Center, Louisville, KY

ACC

Bench 43 18

VIRGINIA TECH 90 • 18-8.7-7

	Total	3-Ptr		Ret	oun	ds							
## Player	FG-FGA	FG-FGA	FT-FTA	Off	Def	Tot	PF	TP	Α	то	Blk	Stl	Min
02 SY, Khadim f	0-1	0-0	0-0	0	1	1	2	0	0	1	0	0	11
42 OUTLAW, Ty f	7-8	5-6	0-0	0	7	7	2	19	1	0	1	0	35
05 ROBINSON, Justin g	2-5	1-3	1-2	0	2	2 2	5	6	4	1	0	0	30
10 BIBBS, Justin g	4-7	3-5	0-0	1	1	2	0	11	2	1	0	0	32
13 HILL, Ahmed g	4-7	2-4	1-3	0	3	3	1	11	3	0	0	0	32
04 ALLEN, Seth	8-13	6-8	3-3	0	0	0	4	25	3	3	0	0	28
32 LeDAY, Zach	4-8	0-0	10-11	4	5	9	2	18	3	3	0	1	30
33 GALLOWAY, Matt	0-0	0-0	0-0	0	0	0	0	0	0	0	0	0	2
Team				1	0	1							
Totals	29-49	17-26	15-19	6	19	25	16	90	16	9	1	1	200
3FG % 1st Half: 9-14 64.3% 2nd	d half: 8 d half: 10	-22 63.6 -12 66.7 -11 90.9	% Gan	ne: 2 ne: 1 ne: 1	7-26	65	.4%						Deadball ebounds 1
	Total	3-Ptr			oun	ds .							
## Player	FG-FGA	FG-FGA			Def		PF	TP	Α		Blk	Stl	Min
10 JOHNSON, Jaylen f	6-9	0-0	4-5	5	3	8	2	16	2	1	0	0	30
22 ADEL, Deng f	4-13	1-4	0-1	1	3 3	4	2	9	2	0	0	1	36
12 MATHIANG, Mangok c	3-7	0-0	0-0	2		5	2	6	1	0	1	0	26
04 SNIDER, Quentin g	7-12	3-6	2-2	1	1	2	0	19	4	2	0	0	31
45 MITCHELL, Donovan g	8-13	5-7	5-6	1	4	5	3	26	2	0	0	1	38
11 HENDERSON, Jay	1-2	0-1	0-0	0	0	0	1	2	0	0	0	0	4
13 SPALDING, Ray	2-4	0-0	1-1	4	1	5	1	5	0	0	2	1	9
14 MAHMOUD, Anas	1-1	0-0	0-0	2	1	3	3	2	3	0	1	2	14
23 LEVITCH, David	0-1	0-0	0-0	0	0	0	1	0	1	0	0	0	3
30 McMAHON, Ryan	3-6	3-4	0-0	0	1	1	1	9	0	0	0	0	9
Team				0	0	0						_	
	35-68	12-22		16	17	33	16	94	15	3	4	5	200
Totals		12 22	12-15	1 10	1,	551	10		10		-	51	200

Officials: Roger Ayers, Tim Nestor, Patrick Adams Technical fouls: VIRGINIA TECH-None. LOUISVILLE-None. Attendance: 21524

Score by periods

VIRGINIA TECH LOUISVILLE

Last FG - VT 2nd-00:01, LOU 2nd-02:54. Largest lead - VT by 4 1st-00:57, LOU by 10 1st-07:44. VT led for 06:03. LOU led for 31:45. Game was tied for 02:12.

Official Basketball Box Score -- Game Totals -- Final Statistics Virginia Tech vs Boston College 2-25-17 4:05 p.m. at Silvio O. Conte Forum, Chestnut Hill, MA

Virginia Tech 91 • 20-8; 9-7 ACC

	-		Total	3-Ptr		Ret	our	nds							
	Player			FG-FGA	FT-FTA	Off			PF	TP	A	то	Blk	Stl	Min
02	Khadim Sv	*	2-5	0-0	0-0	1	2	3	0	4	1	0	0	0	15
05	Justin Robinson	*	4-8	1-2	4-4	0	0	0	2	13	11	3	1	0	35
10	Justin Bibbs		4-6	4-6	1-1	0	4	4	2	13	2	1	0	0	27
13	Ahmed Hill	*	5-6	1-2	1-1	0	1	1	2	12	0	2	1	0	27
42	Ty Outlaw		5-6	5-5	1-2	1	6	7	1	16	1	0	0	1	38
04	Seth Allen		4-6	1-3	6-7	0	3	3	2	15	3	8	0	3	30
32	Zach LeDay		7-9	0-0	4-5	1	6	7	3	18	0	4	0	0	25
33	Matt Galloway		0-0	0-0	0-0	0	0	0	1	0	0	0	0	0	3
	Team					0	2	2				1			
	Totals		31-46	12-18	17-20	3	24	27	13	91	18	19	2	4	200
3FC	6 % 1st Half: 5-10	50.0% 2nd		-24 75.0 -8 87.5 -10 100	5% Gan	ne: 3 ne: 1 ne: 1	2-18	8 66	.4% .7% .0%						Deadball ebounds 1

Boston College 75 • 9-20; 2-14 ACC

			Total	3-Ptr		Ret	oun	ds							
a a	Player		FG-FGA	FG-FGA	FT-FTA	Off	Def	Tot	PF	TP	Α	то	Blk	Stl	Min
00	Ky Bowman	*	6-16	2-8	2-2	1	3	4	3	16	3	3	0	2	32
01	Jerome Robinson	*	8-17	4-8	5-5	0	1	1	0	25	5	2	0	3	39
02	Connar Tava	*	1-3	0-0	0-0	1	1	2	4	2	0	0	0	0	22
05	Garland Owens	*	3-3	0-0	0-0	0	3	3	0	6	0	0	0	0	19
15	Mo Jeffers	*	1-2	0-0	0-0	0	2	2	4	2	0	2	0	1	14
11	A.J. Turner		1-2	1-2	0-0	1	0	1	2	3	2	2	0	1	29
21	Nik Popovic		4-4	0-0	0-0	0	2	2	5	8	0	2	0	0	8
23	Mike Sagay		0-0	0-0	0-0	0	0	0	0	0	0	0	0	0	4
25	Jordan Chatman		4-9	3-8	2-3	0	1	1	2	13	2	0	0	2	33
	Team					1	1	2				1			
	Totals		28-56	10-26	9-10	4	14	18	20	75	12	12	0	9	200
3FG	% 1st Half: 6-12 50.0% 2	nd		-30 46.7 -14 28.6 -3 100	% Gan	ne: 2 ne: 1 ne: !		38	.0% .5% .0%						Deadball ebounds 1

Officials: Ted Valentine, Tim Comer, Sean Hull Technical fouis: Virginia Tech-None. Boston College-Mo Jeffers. Attendance: 6311 Senior Day honoring: Connor Tava, Garland Owens, and Mo Jeffers Detring Iservice I John Bohron and Dane Devense, and Mo Jeffers

Retire Jerseys of John Bagley a	nd Da	na Bar	ros
Score by periods	1st	2nd	Total
Virginia Tech	38	53	91
Boston College	40	35	75

oints T C	In Paint 32 32	Off T/O 21 24	2nd Chance 2 6	Fast Break 5 11	Bench 33 24	
			- 6 times ged - 14 f			

P V B

Last FG - VT 2nd-00:43, BC 2nd-00:01. Largest lead - VT by 20 2nd-01:19, BC by 3 1st-00:45. VT led for 32:14. BC led for 03:30. Game was tied for 04:16.



Official Basketball Box Score -- Game Totals -- Final Statistics Miami vs Virginia Tech 02/27/17 9:00 PM at Cassell Coliseum, Blacksburg, Va.



Miami 61 • 20-9 10-7

			Total	3-Ptr		Reb	oun	ds							
**	Player		FG-FGA	FG-FGA	FT-FTA	Off	Def	Tot	PF	TP	Α	то	Blk	Stl	Min
03	Anthony Lawrence	*	6-9	3-5	3-4	0	5	5	2	18	1	0	0	1	28
05	Davon Reed	*	3-10	1-4	4-5	1	8	9	1	11	2	0	0	3	36
11	Bruce Brown	*	3-8	1-5	1-2	1	2	3	5	8	5	2	0	1	31
15	Ebuka Izundu	*	0-2	0-0	0-0	0	2	2	3	0	0	0	0	0	16
21	Kamari Murphy	*	5-7	0-0	3-4	0	2	2	3	13	3	1	1	1	35
00	Ja'Quan Newton		1-5	0-1	0-0	0	0	0	3	2	4	4	0	0	24
04	DJ Vasiljevic		3-8	2-6	1-2	0	1	1	0	9	0	0	0	0	21
20	Dewan Huell		0-0	0-0	0-0	0	1	1	3	0	0	2	0	0	9
	Team					3	0	3							
	Totals		21-49	7-21	12-17	5	21	26	20	61	15	9	1	6	200
3FC	G % 1st Half: 10-26 38.5% G % 1st Half: 4-10 40.0% F % 1st Half: 2-4 50.0%	2nc	l half: 11 l half: 3- l half: 10	11 27.3	% Gan	ne: 2 ne: 7 ne: 1	7-21	33	.9% .3% .6%						Deadball ebounds 4,2

Virginia Tech 66 • 21-8, 10-7

			Total	3-Ptr		Ret	oun	ds							
	# Player		FG-FGA	FG-FGA	FT-FTA	Off	Def	Tot	PF	TP	Α	то	Blk	Stl	Min
0	2 Khadim Sy	*	2-2	0-0	2-2	0	3	3	1	6	0	1	0	0	13
0	5 Justin Robinson	*	1-4	0-1	3-6	0	1	1	4	5	4	4	0	2	20
1	Justin Bibbs	*	2-4	1-3	0-0	0	5	5	0	5	0	0	0	0	38
1	3 Ahmed Hill	*	2-7	1-5	2-4	0	0	0	4	7	2	0	0	1	31
43	2 Ty Outlaw	*	8-11	8-10	0-0	0	4	4	2	24	2	0	0	0	38
0	4 Seth Allen		3-5	0-1	6-6	0	2	2	0	12	4	4	0	0	33
3	2 Zach LeDay		1-4	0-0	5-8	1	6	7	1	7	0	2	0	0	27
	Team					0	2	2							
	Totals		19-37	10-20	18-26	1	23	24	12	66	12	11	0	3	200
3	FG % 1st Half: 9-18 50.09 FG % 1st Half: 6-12 50.09 FT % 1st Half: 3-6 50.09	% 2nd	i half: 10 i half: 4 i half: 15	-8 50.0	% Gan	ne: 1 ne: 1 ne: 1	0-20	50							Deadball ebounds 2,1
Te At	fficials: Les Jones, Terry Wym echnical fouls: Miami-None. Vi tendance: 6962 iami is ranked #25 in the AP I	irginia		e.											

core by periods	1st	2nd	Total		In	Off	2nd	Fast	
Miami	26	35	61	Points	Paint	T/0	Chance	Break	
Virginia Tech	27	39	66	UM VT	24 16	6 14	0	2	11 19
Last FG - UM 2nd-00:22, VT 2 Largest lead - UM by 2 2nd-1		9 1st-:	17:24.				- 7 times ged - 10		

Largest lead - UM by 2 2nd-19:44, VT by 9 1st-17:24. UM led for 04:51. VT led for 31:56. Game was tied for 03:13.