


#21/23 Virginia Tech - (12-2, 1-1 ACC)

#12/13 Florida State - (14-1, 2-0 ACC)

Saturday, Jan. 7, 2017 2 p.m. Donald L. Tucker Center (11,500) Tallahassee, Florida



HOKIE NOTES TOP TOPICS

- The Hokies trail the all-time series, 30-22
- The Hokies won both meetings last season
- The Hokies are in the polls for the first time since 2010
- The Hokies lost at NC State, 104-78, in Raleigh on Wednesday night
- Ahmed Hill led the Hokies with 17 points
- The Hokies return to Blacksburg on Tuesday night to begin a three-game ACC home stand
- *** Khadim Sy** missed the NC State game after injuring his ankle in shoot around

SOCIAL MEDIA

Twitter: @hokiesports & @VT_MBBall Instagram: vthokiembb **Snapchat:** HokieSports #Hokies #BeatFSU

Follow us on Twitter @VT MBall

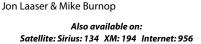


Radio

I∭G Virginia Tech IMG Sports Network

466

NETWORK



Television/Internet

The ACC Network **Dwayne Ballen & Brian Oliver**



About Today's Game

The Hokies enter the game 12-2 overall and 1-1 in ACC action ... Florida State is 14-1 overall and 2-0 in league play ... The Hokies are ranked 21st in the AP poll and 23rd in the USA Today Coaches poll., while the Seminoles are 12th in the AP poll and 13th in the coaches poll.

Last Time Out: NCSU 104, 21/23 VT 78

The Hokies lost at NC State, 104-78, in Raleigh on Wednesday night ... Ahmed Hill led four Hokies in double-figures with 17 points ... Zach LeDay added 16 points and six rebounds ... NCSU out rebounded the Hokies, 40-25 ... Tech made a seasonhigh 13 three-pointers in the game.

Series Against the Seminoles

This is the 53rd all-time meeting between the two schools ... The Seminoles lead the series 30-22 ... Tech has won the last two meetings, most recently a 96-85 victory in the ACC Tournament last season ... Tech won both meetings last season ... Tech is 5-18 in road games in the series and have not won in Tallahassee since 1990.

Med Heating Up

Over the last six games, Ahmed Hill has scored a total of 114 points, for a 19.0 ppg during that span ... He leads the team in made three-pointers.

Bunches of 3s

So far this season, through 14 games, the Hokies have recorded seven games of at least 10 three-point field goals ... The Hokies lead the ACC in three-point field goal percentage and are third in threepointers made ... Tech made a seasonhigh 13 three-pointers in the loss at NC State.

2016-17 SCHEDULE

	12-2, 1	-1	
Date	Opponent	Time	ти
11/11	MAINE (ACCNExtra)	W	80-67
11/15	HIGH POINT (ACCNExtra)	W	99-73
11/19	VMI (ACCNExtra)	W	88-72
	Wooden Legacy (Fu	llerton, Cali	f.)
11/24	vs. New Mexico# (ESPN)	W	92-72
11/25	vs. Texas A&M# (ESPNU)	L	65-68
	Wooden Legacy (Ar	naheim, Cali	
11/27	vs. Nebraska# (ESPNU)	W	66-53
	Big Ten/ACC Challenge	(Ann Arbor.	Mich.)
11/30	at Michigan (ESPN2)	W	73-70
	, <u>,</u>		
12/7	UMES (ACCNExtra)	W	75-59
12/11	MISSISSIPPI (ESPNU)	W	80-75
12/17	THE CITADEL (ACCNExtra)	W	113-71
12/20	CHARLESTON SOU. (ESPNU)	W	87-59
12/28	UMBC (ACCNExtra)	W	87-70
12/31	#5/5 DUKE* (ESPN2)	W	89-75
1/4	at NC State* (ACCN)	L	78-104
1/7	at #12/13 Florida State*	2 p.m.	ACC Network
1/10	SYRACUSE*	7 p.m.	ESPNU
1/14	NOTRE DAME*	2 p.m.	ACC Network
1/14	GEORGIA TECH*	2 p.m. 9 p.m.	RSN
1/22	at Clemson*	6:30 p.m.	ESPNU
1/26	at North Carolina*	8 p.m.	ESPN
1/20	BOSTON COLLEGE*	6:30 p.m.	ESPNU
2/1	at Virginia*	8 p.m.	ACC Network
2/8	at Miami*	9 p.m.	RSN
2/12	VIRGINIA*	6:30 p.m.	ESPNU
2/12	at Pittsburgh*	7 p.m.	ESPN/e2
2/14	at Louisville*	1 p.m.	ACC Network
2/10	CLEMSON*	7 p.m.	ESPNU
2/21	at Boston College*	4 p.m.	RSN
2/27	MIAMI*	9 p.m.	ESPN2
3/4	WAKE FOREST*	4:30 p.m.	RSN
5/ 4	WARE I ONEST	4.50 p.m.	NJN .

2017 ACC Men's Basketball Tournament

- 3/ 7-ACC Tournament ACCN/ESPN/ESPN2
- (Barclays Center, Brooklyn, N.Y.) 3/11
- CAPS denote home games
- Atlantic Coast Conference Games
- # Wooden Legacy

All times are EST and are subject to change



Virginia Tech Strategic Communications **Primary Contact**

Bill Dyer - Associate Director wdyer@vt.edu (o) - 540-231-8853 (c) - 540-998-5906 Secondary Contact - Social Media Contact Kelsey Appleton - Associate Director kelsey89@vt.edu (o) - 540-231-2228 (c) - 540-739-0002

Leading the Way

Ahmed Hill has made quite a comeback for the Hokies ... Hill missed the 2015-16 season following knee surgery ... In perhaps his most impactful game, Hill led the Hokies with 20 points and nine rebounds in the win over Ole Miss ...



Both numbers tied then-career-highs for Hill ... He scored six of the Hokies' final nine points in the contest, including going 4-of-4 from the line in the final 16 seconds ... Then, in the 113-71 win over The Citadel, Hill set

a new career-high with 22 points and also handed out a career-high four assists ... He currently leads the ACC and is 30th nationally in three-point field goal percentage.

Clarke Steps Up

In the Hokies' win over The Citadel, Chris Clarke recorded the Hokies' firstever triple-double, scoring 13 points, grabbing 12 rebounds and dishing out a career-high 10 assists ... Clarke is one of three



ACC players and 17 players nationally with a triple-double this season ... Since that triple-double, Clarke recorded two consecutive double-doubles, in the wins over Charleston Southern and UMBC and scored 13 points in the win over No. 5/5 Duke.

Clarke Stays Hot

In the last six games, all of which Chris Clarke has scored in double figures, he has scored 92 points, averaging 15.3 points ... Over the same period, he is averaging 8.3 rebounds and 4.3 assists per game.

3s Company

The Hokies made a season-high 13 threepoint field goals in the loss at NC State on Wednesday night, tying a school mark for most three-pointers in an ACC game ... The other time the Hokies made 13 three-pointers in an ACC game was on Jan. 19, 2012, against No. 8 UNC in Cassell Coliseum ... The 13 three-pointers are the most threes for Tech in a single game since Tech made 13 threepointers in a loss to No. 1 Michigan State in 2013 in Brooklyn ... The last time the Hokies made more than 13 three-pointers in a game was on Nov. 19, 2012, when the Hokies made 14 three-pointers in a win at UNC Greensboro ... The school record for three-pointers in a game is 16 against Marquette in 1989.

Some Facts from the Duke Win

The Hokies' 89 points is the most points the Hokies have ever scored against the Blue Devils ... The 14-point margin of victory ties the largest margin of victory against Duke ... This marks the Hokies first win over a top 5 team since Jan. 4, 2016, when the Hokies defeated No. 4 Virginia, 70-68, in Cassell Coliseum ... This is the first win by the Hokies over a top 10 team since a 77-62 win over No. 7 Miami on March 5, 2016 in Cassell Coliseum ... This is the first time the Hokies have defeated a top 5 Duke team since Feb. 26, 2011, when the Hokies downed the topranked Blue Devils, 64-60, in Cassell Coliseum ... The Hokies' 89 points is the most in a win against a nationally-ranked team since a 94-88 win over top-ranked North Carolina on Jan. 13, 2007 in Cassell Coliseum ... It is tied for the third-most points scored against a nationally-ranked team in a Virginia Tech victory ... The Hokies' 89 points is the most allowed by Duke this season ... Tech has now won three of its last four ACC openers.

Into the Polls

The Hokies are ranked 21st in this weeks' AP poll and 23rd in the USA Today Coaches poll ... This is the first time the Hokies have been ranked in either poll since the polls of Nov. 15, 2010, when Tech was 22nd in the AP poll and 24th in the coaches poll ... All-time, the Hokies are 3-2 when ranked 21st in the AP poll ... The last time the Hokies were ranked 21st in the AP poll was the preseason AP poll in 2010 ... Tech is 59-29 all-time as a ranked team.

Solid Stats for LeDay

Zach LeDay has posted some great numbers for the Hokies this season ... LeDay has scored in double figures in 13 of the 14 games so far this season, including three games of 20-or-morepoints ... He leads the

Hokies in scoring, at 16.1 points per game and is second on the team in rebounding, at 7.4 boards per game.

Zach LeDav

Ranked Match-Up

Today's game against Florida State is the Hokies' first game in which both Virginia Tech and its opponent have been ranked since Nov. 16, 2010, when the 22nd ranked Hokies lost at No. 3 Kansas State, 73-57 ... This is the first time in the 52 meetings with Florida State that both teams have been ranked.

Sharing is Good

In the 113-71 win over The Citadel, the Hokies dished out a season-high 30 assists ... That is the second-most assists in school history ... Tech had 31 assists in a 122-73 win over South Carolina State on Dec. 18, 1982 ... With the 18 assists in the loss at NC State, the Hokies now have eight games of at least 18 assists this season and 13 of the 14 games this season, Tech has at least double-figure assists.

A Balancing Act

The Hokies had seven players score in double figures in the win over The Citadel, the most since Tech placed seven players in double figures in a 104-74 win over Rider on Dec. 19, 1984 in Cassell Coliseum ... With six players scoring in double figures in the win over Duke, Tech completed a span of four games in which it had at least five players score in double figures.

14 in a Row

The Hokies have won 14 consecutive home games, beginning with the 60-57 win over Clemson on Feb. 6, 2016 ... This is the longest home winning streak for the Hokies since the 2009-10 season, when the Hokies won 14 consecutive home games ... The last time Tech won more than 14 consecutive games in Cassell Coliseum was in the 1994-95 and 1995-96 seasons, when the Hokies strung together 17 home victories.

A New High for J Rob

In the Hokies' 87-70 win over UMBC, Justin Robinson made four of his six three-point field goal attempts ... That sets a new career-high for the sophomore ... Senior Seth Allen joined him in that game, also making four of the Hokies' 11 three-points.



Fast Start

The Hokies are off to a 12-2 start this season ... This marks the team's best start through 13 games since the 2009-10 season, when Tech started the campaign 12-2 ... The Hokies finished the month of November 6-1 overall and finished December 6-0 ... Tech's 6-0 is its first undefeated December since 2009-10, when Tech finished that December 7-0 ... This is the first time the Hokies have been 10 games over .500 since the 2010-11 season.

Clarke in a Giving Mood

Last season, Chris Clarke recorded 33 assists in 22 games for the Hokies ... His high was four assists in wins over Lamar and Florida State ... This season, through 14 games, Clarke has dished out 53 assists ... In the win over High Point, Clarke registered six assists and had five assists each in the wins over VMI and Ole Miss ... He smashed that number in the win over The Citadel, when he recorded a career-high 10 assists ... Last season he averaged 1.5 assists per game and this season, that has risen to 4.0 assists per game ... His 10 assists in The Citadel game is the most assists by a Hokie since Devin Wilson had 11 assists in a loss to No. 4 Duke on Feb. 25, 2015 ... He has five games of at least five assists this season.

And a Taking Mood, Too

To go along with his assists numbers, Chris Clarke had 21 steals in 22 games last season ... He has 20 steals in the first 14 games of this season ... By double, he leads the Hokies in steals this season.

A Fine Start

Khadim Sy made his collegiate debut in the win over Maine ... The freshman post earned the start and had a solid six points, four rebounds and team-high three blocked shots in the win ... In the win over High Point, Sy recorded his first



double-figure scoring game of his career, with 14 points on 6-of-9 from the field and a teamhigh six rebounds ... Sy grabbed a team-high 10 rebounds, the most for him this season, in the win over New Mexico ... He matched the career-high in points with 14 points in the win over The Citadel ... Sy is averaging 5.8 points and 4.1 rebounds per game in 13.1 minutes per game ... He missed the NC State game after injuring his right ankle in the afternoon shoot around on Wednesday.

Here You Go

Seth Allen was in quite the giving mood in the win over UMES ... Allen tied a career-high with eight assists, while only committing one turnover in 31 minutes of action ... The eight assists was tied for the most by a Hokies this season



Seth Allen

at that point ... Allen also added 11 points, a blocked shot and a steal in the win.

On The List

Seth Allen has been named to the Bob Cousy Award watch list for the 2016-17 season ... The award is given annually to the nation's top point guard.

A Familiar Face Returns

When the teams came out on the court for warmups on Saturday morning, the Hokies had a familiar face back in uniform ... Senior guard Devin Wilson returned to the team on Friday, Dec. 30 for a noon practice ... Wilson, who did not play against Duke or

NC State, had returned to Blacksburg at 2:30 a.m. Dec. 30 with the Hokie football team, who had defeated Arkansas, 35-24, in the Belk Bowl in Charlotte on Dec. 29.

From the Start

Tech used the same starting line-up in its first 13 games this season, before changing the line-up at NC State due to the injury to Khadim Sy ... Last season, the Hokies used 12 different starting line-ups.

Ty Likes 3s

So far this season, **Ty** Outlaw has made 19 field goals ... Of that number, 17 have come from three-point range ... He is shooting 41.3 percent from the field this season, which imporves to 43.6 percent from beyond the arc ... He

was 3-for-5 from three-point range at NC State.

Hokies vs. Ranked Teams

Tech is 33-172 all-time against teams ranked in the AP poll ... The Hokies are 16-64 against nationally-ranked teams since joining the ACC for the 2004-05 season ... Tech is 1-0 against ranked teams this season ... Tech has won its last three home games against nationally-ranked teams, all ranked in the top 10.

Scheduling Oddity

Virginia Tech's first six ACC games and seven of the first eight are games against teams that Tech will play only once this regular season ... The game at Clemson on Jan. 27 is the first game against a home-andhome opponent this season.

Hokie Points

The Hokies scored 113 points in the win over The Citadel ... That is the most since scoring 116 points in a double overtime win over Duquesne in Cassell Coliseum on March 18, 2009 in the first round of the 2009 NIT ... It is the most points for the Hokies in a regulation game since a 115-87 win at Florida Atlantic on Dec. 28, 1993 ... It is the most in a home, regulation game since Feb. 13, 1988, when the Hokies defeated Cincinnati, 115-11, in a Metro Conference game ... Tech is now 95-6 all-time in such games ... Tech is 91-3 all-time in regulation games in which it has scored at least 100 points ... The Hokies are 70-1 in 100-point home games ... In games in which Tech has scored at least 113 points, the Hokies are 18-0, 16-0 in non-overtime games and 16-0 in such home games.

Big 2nd Half

In the 113-71 win over The Citadel, Tech trailed 44-40 at the intermission ... The Hokies outscored the Bulldogs, 73-27, in the second half ... The 73 points is tied for the most points in any half for the Hokies and the most against Division I competition ... Tech scored 73 points in the second half in a 116-64 home win over Divsion III Johns Hopkins on Nov. 30, 1981 ... It is 13 points more than Tech scored in the first half against High Point earlier this season, the season-high for Tech until The Citadel game.

Cleaning the Glass

In the 113-71 win over The Citadel, Tech out rebounded the Bulldogs, 52-28 ... The 24-rebound margin is the most for the Hokies this season and the first time this season Tech has had a double-figure rebounding margin in a game ... The 24-rebound margin is the most for a Virginia Tech team since Tech out rebounded Jacksonville State, 54-29, in the second game of last season.

Not Marginal

In the 113-71 win over The Citadel, Tech won by 42 points ... That is the Hokies' largest margin of victory since defeating Monmouth, 91-46, in a Preseason NIT game in Cassell Coliseum on Nov. 14, 2011.

Analytics and Such

According to Kenpom.com, the Hokies are ranked 40th nationally ... Tech is 10th nationally in three-point percentage, 11th in free throw rate, 14th in effective field goal percentage, 23rd in steal percentage, 28th in raw offensive efficiency and 39th in two-point field goal percentage ... Zach LeDay is 32nd in offensive rating.

Virginia Tech vs. Florida State Notes • Page 3



Devin Wilson

Ty Outlaw

Points for Pondering

Led VT in Scoring: Hill (6), LeDay (5), Robinson (2), Clarke (1), Bibbs (1)

Double Figure Scoring Games: LeDay (13), Hill (11), Robinson (10), Clarke (15), Allen (8), Bibbs (6), Sy (2), Outlaw (1)

40-point Games: none

30-39-point Games: none

- 20-29-point Games: Hill (4), LeDay (3), Robinson (1), Clarke (1)
- Led VT in Rebounding: Clarke (6), LeDay (6), Sy (2), Hill (1), Bibbs (1)
- Double Figure Rebounding Games: Clarke (3), LeDay (2), Sy (1)
- Led VT in Assists: Robinson (10), Clarke (4), Allen (3), LeDay (2)

Double Figure Assist Games: Clarke (1)

Triple-Doubles: Clarke (1)

Double-Doubles: LeDay (2), Clarke (2)

Most Points in a Half: 73 (2nd vs. Citadel)

Fewest Points in a Half: 23 (1st vs. Nebraska) Most Points Allowed in a Half: 55 (1st at NCSU)

Fewest Points Allowed in a Half: 16 (1st vs. UMES)

Largest Lead: 42 pts. (113-72 vs. Citadel) Largest Deficit: 29 pts. (84-55 at NCSU)

Largest Margin of Victory: 42 pts. (113-71 vs. Citadel)

Largest Margin of Defeat: 26 pts. (104-78 at NCSU) Largest Deficit Overcome in a Victory: 15 pts. (23-8

vs. Michigan)

Largest Lead Lost in a Loss: 17 pts. (53-36 vs. TAMU) Largest Halftime Lead: 26 pts. (60-34 vs. HPU) Largest Halftime Deficit: 25 pts. (55-30 at NCSU)

Largest Halftime Deficit Overcome in a Victory: 9 pts. (39-30 vs. Michigan)

Largest Halftime Lead Lost in a Loss: 13 pts. (38-25 VS. TAMU

Average Margin of Victory: 17.7 ppv Average Margin of Defeat: 14.5 ppl Average Margin: +13.1 * - Includes ties

Hokies in the National Stats

Through the games of Jan. 4, Tech is 15th nationally in three-point field goal percentage, 20th in won-lost percentage and field goal percentage, 25th in assist/turnover ratio, 26th in scoring offense, 32nd in assists per game and 35th in scoring margin ... Individually, Ahmed Hill is 28th in threepoint field goal percentage ... Chris Clarke has recorded one of only 17 triple doubles this season.

Lots of Sharing

In the win over VMI, Justin Robinson had six assists and Seth Allen and Chris Clarke had five assists each ... This marks the first time since the Hokies joined the ACC in the 2004-05 season that three Hokies had at least five assists in a game ... In the win over The Citadel, the same trio had six-or-more assists.

TOP INDIVIDUAL PERFORMANCES

VIRGINIA TECH Poir

ints		
23	Zach I	ρ

- LeDay vs. VMI 23 Zach LeDay vs. UMES
- 22 Justin Robinson vs. New Mexico
- 22 Ahmed Hill vs .The Citadel
- 22 Chris Clarke vs. UMBC
- 20 Zach LeDay vs. Maine
- 20 Ahmed Hill vs. HPU
- 20 Ahmed Hill vs. Ole Miss
- 20 Ahmed Hill vs. CSU

Rebounds

- 12 Zach LeDay vs. Maine Zach LeDay vs. VMI 12
- 12 Chris Clarke vs. The Citadel
- Chris Clarke vs. UMBC 12
- 11 Chris Clarke vs. CSU
- 10 Khadim Sy vs. New Mexico

Assists

- 10 Chris Clarke vs. The Citadel
- 8 Justin Robinson vs. New Mexico
- Seth Allen vs. UMES 8
- 7 Justin Robinson vs. Duke
- Chris Clarke vs. HPU 6
- 6 Justin Robinson vs. VMI Justin Robinson vs. Ole Miss 6
- 6 Justin Robinson vs. The Citadel
- 6 Seth Allen vs. The Citadel
- 5 nine times

Steals

- Ahmed Hill vs. New Mexico 3
- 3 Chris Clarke vs. Ole Miss
- 3 Chris Clarke vs. CSU
- Chris Clarke at NCSU 3 11 times
- 2 Blocks

448 and Counting

- Khadim Sy vs. Maine 3
- Zach LeDay vs. Nebraska 3
- 3 Zach LeDay vs. UMBC

448 consecutive games, the most in school

in every game since joining the ACC in the

have hit at least one three in all but three

a three-point field goal in a game was at

Johnny Hamilton had surgery on a

ruptured flexor tendon in his left thumb

and will miss the remainder of the season

... Hamilton appeared in three games this

... The surgery took place in mid-December

season and 20 games in his two-years at Tech.

Providence on Feb. 1, 2003.

games ... The last time Tech did not record

2004-05 season ... Since the three-point arc

was added for the 1986-87 season, the Hokies

Hamilton to Miss Remainder of Season

history ... The Hokies have hit a three-pointer

What A Day! Tech has now hit a three-point field goal in

Justin Robinson had his best-ever performance for the Hokies in their win over New Mexico ... The sophomore had a careerhigh 22 points, to go along with a careerhigh-tying eight assists ... Robinson also played a career-high 40 minutes, but did not commit a turnover in the game ... He added 14 points in the loss to Texas A&M and 11 points and four assists in the win at Michigan.

570 in the Cassell

The Hokies have a 570-188 overall record in Cassell Coliseum, for a .752 winning percentage ... The win over Florida State in 2011, was the 500th victory in the building ... Tech has had just one break-even home season and two losing seasons ... Tech is 9-0 in Cassell this year, 1-0 in ACC games.

OPPONENTS

Points

34

29

27

24

27	childrin (centrig, coo
23	Andre Fox, HPU
23	Tai Webster, Nebraska
23	Zak Irvin, Michigan
23	Ryan Andino, UMES
22	Terry Henderson, NCSU
21	Sebastian Saiz, Ole Miss
21	Jairus Lyles, UMBC
20	Preston Parks, The Citadel
20	Abdul-Malik Abu, NCSU
Rebound	s
12	Terence Davis, Ole Miss
12	Amile Jefferson, Duke
11	Tim Williams, UNM
11	Antwan Maxwell, CSU
11	Dennis Smith Jr., NCSU
11	Abdul-Malik Abu, NCSU
10	Miles Bowman Jr., HPU
10	DJ Hogg, Texas A&M
10	Tyler Davis, Texas A&M
10	Christian Keeling, CSU
Assists	
11	Dennis Smith Jr., NCSU
7	Admon Gilder, Texas A&M
6	QJ Peterson, VMI
6	Logan McIntosh, UMES
5	Derrick Wlaton Jr., Michigan
5	K.J. Maura, UMBC
Steals	
5	Glynn Watson Jr., Nebraska
5	Dennis Smith Jr., NCSU
4	Derrico Peck, UMES
3	Frankie Johnson, The Citadel
3	Maverick Rowan, NCSU
2	nine times
Blocks	
3	Tyler Davis, Texas A&M
3	Arkel Lamar, UMBC
3	Abdul-Malik Abu, NCSU
2	seven times

Luke Kennard, Duke

Dennis Smith Jr., NCSU

Christian Keeling, CSU

OJ Peterson, VMI

- seven times
- 2

Career Double-Doubles

2014-15 Season

Devin Wilson (2)

vs. Morgan State (10 pts./11 asts.*) vs. Duke (10 pts./11 asts.*) Justin Bibbs (1) vs. Syracuse (22 pts*./11 rebs.*)

2015-16 Season

Zach LeDay (12)

Zach LeDay (12)
vs. Alabama State (26 pts.*/15 rebs.*)
vs. VMI (13 pts./10 rebs.)
vs. NC A&T (26 pts.*/12 rebs.)
vs. UAB (15 pts./10 rebs.)
vs. UAPB (13 pts./10 rebs.)
vs. Lamar (19 pts./10 rebs.)
vs. St. Joseph's (10 pts./11 rebs.)
vs. Clemson (19 pts./12 rebs.)
vs. Pittsburgh (20 pts./10 rebs.)
vs. Florida State (ACCT) (15 pts./12 rebs.)
vs. Princeton (NIT) (29 pts.*/11 rebs.)
at BYU (NIT) (17 pts./14 rebs.)
Chris Clarke (3)
vs. Jacksonville State (12 pts*./11 rebs.*)
vs. UAB (10 pts./16 rebs.*)
vs. Northwestern (11 pts./13 rebs.)
Kerry Blackshear Jr. (2)

Kerry Blackshear Jr. (2) vs. Lamar (11 pts./10 rebs.*)

vs. Grambling State (11 pts./12 rebs*) Justin Bibbs (2)

at Syracuse (16 pts./11 rebs.*) at Boston College (12 pts./10 rebs.)

2016-17 Season

Zach LeDay (2)

vs. Maine (20 pts./12 rebs.) vs. VMI (23 pts./12 rebs.) Chris Clarke (2) vs. Charleston Southern (17 pts./11 rebs.) vs. UMBC (22 pts.*/12 rebs.)

* - career highs at the time all current players' double-doubles

B1G Week

When the Hokies defeated Nebraska, 66-53, in the Wooden Legacy and Michigan, 73-70, in Ann Arbor in the ACC/Big Ten Challenge, it marked the first time in school history that Tech defeated Big Ten schools in back-toback games ... In 2009, the Hokies won at lowa and at Penn State in December, but the games were not back-to-back ... The win over Nebraska marked the Hokies' first win over a Big Ten team since Nov. 27, 2012 (exactly four years to the day), when Tech defeated lowa, 95-79, in the ACC/Big Ten Challenge in Cassell Coliseum ... It was the Hokies first win over a Big Ten school away from Blacksburg since the Hokies downed the Hawkeyes, 70-64, in lowa City in the 2009 ACC/Big Ten Challenge.

Hokies in ACC Stats

Individuals		
Scoring	Zach LeDay	12th
	Ahmed Hill	T 15th
Rebounding	Chris Clarke	T 10th
	Zach LeDay	14th
Field Goal %	Zach LeDay	10th
Assists	Justin Robinson	6th
3-pt. FG %	Ahmed Hill	3rd
3-pt. FG Made	Ahmed Hill	2nd
Off. Rebounds	Zach LeDay	10th
Def. Rebounds		

Compare & Contrast

VT		FSU
83.7	Points	86.2
73.6	Points Allowed	68.1
49.0%	FG%	50.7%
42.3%	FG% Defense	
40.6%	3FG%	
30.6%	3FG% Defense	31.8%
70.6%	FT%	70.6%
36.4	Rebounds	
+1.4	Rebound Margin	+5.3
17.1	Assists	15.2
12.3	Turnovers	12.4
4.8	Steals	7.9
3.1	Blocks	5.1

Holding Down the Huskers

The Hokies allowed Nebraska just 53 points in the third-place game of the Wooden Legacy ... That is the fewest points allowed by the Hokies since Tech defeated Grambling State, 87-52, on Dec. 19, 2015 ... It is the lowest point total of a Virginia Tech opponent from a Power 5 conference since Virginia defeated the Hokies, 50-47, on Jan. 25, 2015 ... Tech allowed Nebraska just 29.8 percent from the floor ... That is the lowest opponent field goal percentage for Tech this season and the lowest since Tech held VMI to 25.7 percent from the floor on Nov. 21, 2015.

O Canada

Virginia Tech assistant coach **Jamie McNeilly** spent some of his summer in Chile ... He was an assistant coach with the Canadian National team at the FIBA U18 Americas Championship in Valdivia, Chile, a team that featured Virginia Tech signee Nickeil Alexander-Walker and finished with the Silver Medal ... Last summer, he was an assistant with the Canadian team at the FIBA U19 Championship in Herkalion, Greece, where **Justin Bibbs**' USA Basketball team won the gold medal ... McNeilly has contributed to the Canadian National team system since 2011.

Buzz's Bunch

Buzz's Bunch is a non-profit organization that Coach Buzz Williams created seven years ago when he was first named head coach at Marquette University.



Buzz's Bunch is a way to bring together children with disabilities and help them to fall in love with the game of basketball. Since it's creation, the group has evolved into so much more. Buzz's Bunch members create some unforgettable relationships and memories. Most of all, every player, coach, or staff member feels lucky to learn from these members and be touched by them.

Being a Buzz's Bunch member includes an invitation to a camp over the summer, which includes spending time with the team and staff, lunch and a free t-shirt. Additionally, there is a Buzz's Bunch calendar at the beginning of the year and another event over the winter. The team tries to keep in touch with members throughout the year and the organization changes with time as new opportunities exist.

For more information, contact info@ buzzsbunch.com or log-on to http:// coachbuzzwilliams.com/buzzsbunch/

What A Trip!

Earlier this season, the Hokies returned from an epic 10-day, four-game road trip, that included stops in Anaheim, California and Ann Arbor, Michigan ... Tech was 3-1 on the trip, all against top-level competition and highlighted by a 73-70 win at Michigan in the ACC/Big Ten Challenge ... Tech also posted wins against New Mexico and Nebraska and suffered a close, 68-65, loss to Texas A&M.

Hitting 100

In the win over Maine, Virginia Tech guard Justin Robinson dished out his 100th career assist and Seth Allen hit the century mark for his Virginia Tech career in the win over VMI ... Justin Bibbs recorded his 100th career assist in the win over UMES.

Balanced Time

The Hokies have only two players averaging 30 minutes of action per game this season ... Six Hokies are averaging between 24 and 32 minutes of action this season ... Eight Hokies are averaging in double-figures in minutes played so far this season.



No.	Name	POS	нт	WТ	CL	HOMETOWN
1	Tyrie Jackson	G	6-1	205	Fr.	Tifton, Ga.
2	Khadim Sy	F	6-10	240	Fr.	Dakar, Senegal
3	Seth LeDay*	F	6-7	200	Jr.	Dallas, Texas
4	Seth Allen	G	6-1	190	r-Sr.	Woodbridge, Va.
5	Justin Robinson	G	6-1	185	So.	Manassas, Va.
10	Justin Bibbs	G	6-5	220	Jr.	Dayton, Ohio
11	Devin Wilson	G	6-4	195	Sr.	McKees Rocks, Pa.
13	Ahmed Hill	G	6-5	205	r-So.	Augusta, Ga.
14	Greg Donlon	F	6-8	230	Gr.	Midlothian, Va.
15	Chris Clarke	G/F	6-6	210	So.	Virginia Beach, Va.
21	Nick Fullard*	F	6-10	235	Jr.	LaPlata, Md.
22	Johnny Hamilton	С	7-0	230	Sr.	Trinidad & Tobago
24	Kerry Blackshear Jr.	F	6-10	260	So.	Orlando, Fla.
32	Zach LeDay	F	6-7	235	r-Sr.	Dallas, Texas
33	Matt Galloway	G	6-3	205	Gr.	Sterling, Va.
42	Ty Outlaw	G/F	6-6	220	r-Jr.	Roxboro, N.C.

HS/OTHER

Tift County **Oak Hill Academy** The Colony/NW Mississippi C.C. Fredericksburg Christian/Maryland St. James School (Md.) Montverde Academy (Fla.) Montour Aquinas Cosby Cape Henry Collegiate School St. Mary's Ryken/Belmont Abbey Jacksonville College Maynard Evans The Colony/South Florida Potomac Falls/Hood College Person County/Lee College

Coaching Staff

Head Coach: Buzz Williams (Oklahoma City, 1994)
Assistant Coaches: Steve Roccaforte (Lamar, 1989)

Jamie McNeilly (New Orleans, 2007)
Christian Webster (Harvard, 2013)

Director of Men's Basketball Operations: Jeff Reynolds (UNCG, 1978)
Director of Player Personnel: Devin Johnson
Director of Student-Athlete Development: Lyle Wolf
Director of Basketball Administration: Cara Jacobson
Asst. AD Strength & Conditioning: David Jackson

Asst. AD Sports Medicine: Ernest Eugene

HOW TO SAY IT

Cassell Coliseum	Castle
Carilion Court	cuh-RILL-yun
Nick Fullard	fuh-LARD
Ahmed Hill	uh-MED
Tyrie Jackson	tie-RHEE
Steve Roccaforte	ROCK- ah-fort
Khadim Sy	hah-DEEM SEE

Call It a Comeback

The Hokies rallied from a 15 point deficit in the win at Michigan ... It was Tech's largest deficit overcome in a victory since rallying from a 16 point deficit last season in the home win over NC State ... The last time the Hokies overcame more than a 16-point deficit was a 17-point comeback over West Virginia on Nov. 12, 2013 ... The 15-point comeback is the largest for the Hokies since joining the ACC in the 2004-05 season ... The previous record road comeback was 14 points at Maryland in the 2007-08 season.

What's Next

The Hokies return to Cassel Coliseum on Tuesday night to begin a three-game home stand ... First up is Syracuse at 7 p.m. ... The game will be shown on ESPNU and heard on the Virginia Tech/IMG Sports Network.

Seth's Combination

Seth Allen enters today's game with 1,212 career points ... He has scored 664 points at Virginia Tech and 548 points in his two years at Maryland, which was then an ACC team ... His combined total of 1,212 is fourth among active ACC players.

A Couple of Givers

Devin Wilson is second among active ACC players with 358 career assists ... Seth Allen is fourth in career assists among active ACC players with 280 (including his two-year totals at Maryland).

Beating Top Teams

Last season, the Hokies won two games against top 10 teams, the first time that had happened since Tech defeated three top 10 (actually top 5) teams in the 2006-07 season ... Tech added another Top 5 victory this season, defeating No. 5/5 Duke, 89-75, on Dec. 31.

Zach is Honored

Zach LeDay was named to the Wooden Legacy All-Tournament team, following his performance in Anaheim ... LeDay averaged 14.3 points and 5.7 rebounds in the threegame event.

Scoring Balance

Entering today's game, the Hokies have five players averaging in double figures ... The Hokies have played 11 players this season and eight have scored at least 60 points so far ... Six players have scored at least 100 points and two that have scored at least 200 points.

Virginia Tech Strategic Communications WHO TO CONTACT **ON THE INTERNET**

www.hokiesports.com

The official Web site of Virginia Tech athletics provides media and fans with

schedules, results, rosters, bios, statistics, general releases and game notes on the Hokies.

The Gameday section has live stats, radio and television coverage information and other pertinent information. This section is for home games only.

The improved HokieVision page offers a wide range of fun, insightful and useful videos on and about the Hokies.

hokiesports.com/media

A media-only Web site is designed to make the media's job easier. Here you will find highresolution, color mug shots of every Hokie basketball player and coach available to download. Please contact the Strategic Communications Office for access to this media-only site.

Twitter

Follow the Hokies on Twitter @VT_MBBall.

Instagram

Follow the Hokies on Instagram @vthokiembb.

#HokieHuddle

The newest feature on hokiesports.com, #HokieHuddle gives fans and other interested individuals a behind-the-scenes look at all Virginia Tech sports. The men's basketball Huddle, available from a link off of the men's basketball page, offers videos, photo galleries, tweets, instagams and blogs about the Hokies.

http://www.hokiesports.com/mbasketball/ huddle/

www.theacc.com

Updated standings, results, schedules, statistics and notes are posted each week during the season.

Virginia Tech Media Policies

Virginia Tech will observe these post-game policies on the road ... Immediately following the game, head coach Buzz Williams will address the team in the locker room ... After a "coolingoff" period, he will leave the locker room to do his radio interview ... Following Coach Williams' radio obligations, he will proceed directly to the post-game interview room and make his postgame remarks to the media there ... When Coach Williams completes his post-game remarks in the interview room, 2-3 Virginia Tech players will be available in the hall outside the team locker room ... This area will NOT be the post-game interview room ... This will be the only availability for Virginia Tech players post-game.

Associate Athletic Director

Strategic Communications Pete Moris (540) 231-9965 - office morisvt@vt.edu

Request for Interviews

Men's Basketball SID Bill Dver (540) 231-8852 - office (540) 998-5906 - cell wdyer@vt.edu

Social Media Inquiries

Associate Director Kelsey Appleton (540) 231-2228 - office (540) 739-0002 - cell kelsey89@vt.edu

Requests for Photos

Director of Photography Dave Knachel (540) 231-1838 dknachel@vt.edu



Kelsey Appleton Associate Director of Strategic and Social Communications



Bill Dyer

Associate Director of

Hokies in the ACC

Ahmed Hill has made at least one three-point field goal in each of his last 16 games, second longest active streak in the ACC ... Zach LeDay is averaging 6.4 free throw attempts, fourth-best in the ACC this season ... His two double-doubles off the bench is second-best in the ACC this season and his two 20 point/10/rebound games is thirdbest in the league ... LeDay is one of three players in the ACC in the top 10 in both scoring and field goal percentage ... The Hokies' 113 points in the win over The Citadel is the second-highest total in the ACC this season.



The Last Time...

Tech scored 100 points and won: 113-71, vs. The Citadel, 12-17-16 Tech scored 100 points and lost: 100-104 2OT vs. Maryland, 2-27-10 Tech played in overtime: 86-81, OT, vs. Princeton (NIT), 3-16-16 Tech played in consecutive overtime games: 82-77 vs. UAB, 11-28-15 & 79-81 vs. Northwestern, 12-1-15 Tech played 2 OT: 57-62, 2OT at Pittsburgh, 2-8-14 Tech played 3 OT: 86-90 at WVU, 2-2-83 Tech scored 100+ points: 113-71, vs. The Citadel, 12-17-16 Tech scored 90-99 points: 92-72, vs. New Mexico, 11-24-16 Tech scored 80-89 points: 89-75, vs. Duke, 12-31-16 Tech scored 70-79 points: 78-104, at NCSU, 1-4-17 Tech scored 60-69 points: 66-53, vs. Nebraska, 11-27-16 Tech scored 50-59 points: 58-82, at Duke, 1-9-16 Tech scored 40-49 points: 49-65 at Miami, 2-17-16 Tech scored 30-39 points: 33-43 at East Carolina, 1966-67 season Tech scored 20-29 points: 27-40 at McGuire Gen., 1945-46 season Tech scored 10-19 points: 16-45 at Virginia, 1938-1939 season Tech scored less than 10 points: 7-31 at W&L, 1922-1923 season Tech allowed 100+ points: 78-104, at NCSU, 1-4-17 Tech allowed 90-99 points: 71-90, at Pittsburgh, 1-31-16 Tech allowed 80-89 points: 77-80, at BYU (NIT), 3-18-16 Tech allowed 70-79 points: 89-75, vs. Duke, 12-31-16 Tech allowed 60-69 points: 65-68, vs. Texas A&M, 11-25-16 Tech allowed 50-59 points: 87-59, vs. Charleston Southern, 12-20-16 Tech allowed 40-49 points: 80-45, vs. UAPB, 12-5-15 Tech allowed 30-39 points: 99-34, vs. Mount St. Mary's, 1-2-11 Tech allowed 20-29 points: 31-25 vs. Richmond, 2-1-46 Tech allowed 10-19 points: 60-19 vs. Lynchburg College, 1-9-46 Tech allowed less than 10 points: 28-9 vs. Hampden-Sydney, 1-17-23 Tech scored at least 60 points in a half: 73, 2nd half, vs. The Citadel, 12-17-16 Largest margin of victory: 83 points vs. Randolph Macon Academy, 87-4, 1-10-1911 Largest margin of victory in an ACC game: 29 points vs. Wake Forest, 94-65, 1-15-11 A Tech player recorded a triple-double: Chris Clarke (13 pts./12 rebs./10 ast.)vs. The Citadel, 12-17-16 Two Tech players recorded double-doubles in a game: Zach LeDay (19 pts./10 rebs.) & Kerry Blackshear Jr. (11 pts./10 rebs.) vs. Lamar, 12-13-15

Arriving Next Year

Virginia Tech has announced the signing of two players to National Letters of Intent during the November early signing period ... Nickeil Alexander-Walker, a 6-6 guard/forward from Toronto, Canada who plays at Hamilton Heights Christian Academy in Chattanooga, Tennessee and Wabissa Bede, a 6-1 guard from North Andover, Massachusetts who plays at Cushing Academy in Ashburnham, Massachusetts.

On This Date

The Hokies are 6-13 all-time on Jan. 7 ... Tech has lost its last two games on this date, most recently a 72-62 loss to No. 2 Syracuse in 2014 in Cassell Coliseum ... Tech is 1-7 on this date in road games and 0-3 in ACC games ... Tech is 0-1 vs. FSU on this date.

While We Were Away

On the Hokies' 10-day, four game road trip earlier this season, Tech made 64 of 76 free throw attempts, good for 84.2 percent from the line over that stretch ... Tech entered the first game of that trip, a victory over New Mexico, shooting 59.4 percent from the line and arrived back in Blacksburg shooting 72.4 percent from the line ... Tech made 19 of 20 attempts in the win over New Mexico and 19 of 21 attempts in the win at Michigan ... **Justin Bibbs** has made all 10 free throw attempts this season.

Our Name, Please

When referring to Virginia Tech, we ask that you please leave it at that - Virginia Tech ... Virginia Tech University is not now and never has been a name for the school ... The official name of the university is Virginia Polytechnic Institute and State University ... "Vah Tech", VPI, VPI&SU, VPI and SU and Va. Tech are also not recognized names and should not be used ... VT is acceptable as a shortened, agate form ... When referring to the school by its nickname, please use "Hokies" ... Your help in these matters is appreciated.

2016-17 Starters

The Last Time...

Two Tech players recorded double-doubles in consecutive games: vs. UNC, ACC Tournament, 3-13-09 and vs. Duquesne, NIT, 3-18-09 Tech player had five or more steals: Manny Atkins (5) vs. Mount St. Mary's, 1-2-11 Tech player had 10 or more assists in a game: Chris Clarke (10) vs. The Citadel, 12-17-16 Tech player had 20 or more rebounds in a game: Jeff Allen (21) vs. Longwood, 12-14-08 Two Tech players had double figures in rebounds: Kerry Blackshear Jr. (10 rebs.) & Zach LeDay (10 rebs.) vs. Lamar, 12-13-15 Two Tech players had five or more assists: Justin Robinson (5) & Chris Clarke (5) at NCSU, 1-4-17 Three Tech players had five or more assists: Chris Clarke (10) Justin Robinson (6), Seth Allen (6) vs. The Citadel, 12-17-16 Two Tech players scored 20 or more points: Jalen Hudson (27 points), Seth Allen (26 points) and Zach LeDay (20 points) vs. Louisville, 1-27-16 Three Tech players scored 20 or more points: Jalen Hudson (27 points), Seth Allen (26 points) and Zach LeDay (20 points) vs. Louisville, 1-27-16 Same two Tech players scored 20 or more points in consecutive games: Erick Green & Jarell Eddie 11-19-12 & 11-23-12 Tech freshman scored 20 or more points in a game: 32, Jalen Hudson, vs. Wake Forest, 3-10-15 Two Tech freshmen scored in double figures in a game: Chris Clarke (11 pts.) & Justin Robinson (16 pts.) at Virginia, 2-9-16 Three Tech freshmen scored in double figures in a game: Ahmed Hill (11 pts.), Jalen Hudson (23 pts.) & Justin Bibbs (10 pts.) vs. Duke, 2-25-15 Tech player scored 30-39 points in a game: 31, Seth Allen vs. Miami, ACC Tournament, 3-10-16 Tech player scored 40-49 points in a game: 41, Dorenzo Hudson vs. Seton Hall, 1-2-10 Tech player scored 50+ points in a game: 51, Bimbo Coles vs. Southern Miss., 2-6-88 Tech defeated a ranked opponent on the road: 80-77 at No. 12/13 Clemson, 2-25-09 Tech defeated a ranked opponent at home: 89-75, vs. No. 5/5 Duke, 12-31-16 Tech defeated a ranked opponent on a neutral court: 72-64, vs. No. 21 Virginia, 12-28-95, Roanoke Civic Center Tech player had consecutive double-doubles: Chris Clarke, 12-20-16 & 12-28-16 Tech freshman had consecutive double-doubles: Kerry Blackshear Jr., 12-13-15 & 12-19-15 Tech player had seven consecutive double-doubles: Jeff Allen, 1-25-11, 1-30-11, 2-2-11, 2-5-11, 2-13-11, 2-15-11 & 2-19-11 Tech held opponent without a double-figure scorer: 65-47 vs. Miami, ACC Tournament, 3-12-09 No Tech player scored in double figures: 41-57 vs. Temple, 2-25-96 Tech had six players score in double figures: vs. Duke, 12-31-16 Tech had seven players score in double figures: vs. The Citadel, 12-17-16 Tech did not make a three-point field goal: at Providence, 2-1-03 Tech's opponent did not make a three-point field goal: at NC State, 2-10-10 Tech did not shoot a free throw in the first half: at Miami, 12-8-13 Tech did not shoot a free throw in the second half: vs. Virginia, 12-5-10 Tech allowed a triple-double: Dennis Smith Jr. (27 pts., 11 rebs., 11 assists), at NCSU, 1-4-17 Tech held an opponent under 10 points in a half: 9 points, vs. Eastern Michigan, 12-22-11 Tech held an opponent under 20 points in a half: 16 pts., vs. UAPB, 12-5-15 Tech had double-figures in blocked shots: 13, 87-82, vs. West Virginia, 11-12-13 Tech came back from a double-figure deficit to win: 15 pts. vs. Michigan, 11-30-16 Tech led by 20-or-more points at half time of a game: 26 pts., vs. High Point, 11-15-16 Tech had a walk-on score in double figures: Christian Beyer, 13 pts., vs. Alabama A&M, 12-14-14 Tech had 20- 29 assists in a game: 20, vs. New Mexico, 11-24-16 Tech had 30-or-more assists: 30, vs. The Citadel, 12-17-16

VT vs. The Conferences

ACC REGULAR SEASON	1-1
America East (Maine, UMBC)	2-0
Big South (High Point, Charleston Sou.)	2-0
Big Ten (Michigan, Nebraska)	
MEAC (UMES)	
Mountain West (New Mexico)	
Southeastern (Mississippi, Texas A&M)	
Southern (VMI, The Citadel)	
Total	

Career Triple-Doubles

2016-17 Season

Chris Clarke (1) vs. The Citadel (13 pts./12 rebs./*10 ast.)

* - career highs at the time



HEAD COACH BUZZ WILLIAMS



In his two yearsplus at Virginia Tech, Buzz Williams already has ushered in an exciting new era of basketball. The head coach of the men's squad is in his third season here in Blacksburg, and he has the Hokies poised to continue their growth as a program in the toughest conference in college basketball. He and his staff take

a simplistic, yet very effective approach – "Get Better."

Last season, the Hokies were one of the most improved teams in the Atlantic Coast Conference and the NCAA. Predicted, once again, to reside near the bottom of the league standings, the Hokies finished with a 20-15 overall record under Williams, including a 10-8 mark in the

ACC. Tech advanced to the second round of the 2016 NIT, defeating Princeton at home in overtime before falling at BYU two days later.

In his inaugural season at Virginia Tech, Williams led the Hokies to an 11-22 overall record. He began building the culture that would allow the Hokies to enjoy future successes. The team went a long ways toward establishing an identity – one predicated on hard work, accountability both on and off the court and playing with a tough, competitive nature. Williams has compiled a 43-39 record in his first three seasons in Blacksburg.

Recruiting is the lifeblood of any intercollegiate athletics program, and Williams has led the Hokies to new highs in this area. And while he has been able to attract elite recruits, he is less focused on national perception and more on finding what he likes to call, "OKGs", or "our kind of guys." Williams came to Virginia Tech following six seasons as the head coach of the Marquette Golden Eagles. At Marquette, he had a record of 139-69 and led the team to five NCAA Tournament appearances, including a trip to the regional finals in the 2012-13 season – the same season that the team won the Big East Conference regular-season title. Williams led the Golden Eagles to a 69-39 Big East Conference record during his time in Milwaukee. Six Marquette players made it to the NBA during Williams' tenure. In his nine-plus seasons as a collegiate head coach, Williams has an overall record of 196-125.

"The growth of the Hokies' basketball program and the renewed energy under Buzz Williams in his first two seasons has been remarkable," Virginia Tech Director of Athletics Whit Babcock said. "We've seen improvement in all facets. He's an educator first and foremost. He loves his players. They play hard for him. Everyone within the program and around the department has embraced Buzz's work ethic, passion, and attention to detail. We certainly have positive momentum and want to do all we can to keep it going. We believe in Coach Williams and his staff. Exciting times in Blacksburg."

Williams was an assistant at Marquette during the 2007-08 season. MU concluded the year 25-10 and advanced to the second round of the NCAA Tournament for the first time since 2003.

His coaching career has included stints as an assistant, associate head and head coach. He has been at the NCAA



Division I level for 20 seasons, and 2016-17 was will mark his 10th campaign as a head coach. Williams has recruited and coached more than 20 players who have earned all-conference accolades, including two league Players of the Year, two conference Freshmen of the Year and four Associated Press All-Americans.

Williams arrived in Milwaukee after serving for one season as the head coach at the University of New Orleans. He guided the Privateers to a 14-win campaign in 2006-07, and his roster featured Bo McCalebb, the Sun Belt Conference Player of the Year. UNO claimed fourth place in the Sun Belt's Western Division and advanced to the league tournament quarterfinals. The squad claimed as many victories on the road that season as it had in the previous three seasons combined. His recruiting class for the 2007-08 season was ranked in the top 50 nationally by HoopScoopOnline.com.

Prior to UNO, Williams served as an assistant coach and recruiting coordinator at Texas A&M for two seasons (2004-05 and 2005-06) under head coach Billy Gillispie. Both of his recruiting classes with the Aggies were ranked among the best in the nation and featured some of the top-ranked talent at the prep level. The squad made its first NCAA Tournament appearance in 25 years in 2005-06 and the previous team posted the top turnaround in the



nation, improving its win total in 2004-05 by 14 games compared to 2003-04.

Williams spent four seasons (2000-01 through 2003-04) at Colorado State, serving as an assistant the first three seasons before being promoted to associate head coach in 2003-04. Two of his recruiting classes were ranked among the 40 best in the nation, including the 2003 group, which was tabbed No. 1 in the Mountain West

Conference. Colorado State made its first NCAA Tournament appearance in 13 years during his tenure, and HoopScoopOnline. com named him one of the top assistants in the country.

The Van Alstyne, Texas, native was previously an assistant at Northwestern State (1999-2000), Texas A&M-Kingsville (1998-99) and Texas-Arlington (1994-98). He earned a bachelor's degree in kinesiology from Oklahoma City University in 1994 before completing his master's work in the same field at Texas A&M-Kingsville in 1999.

Williams is married to the former Corey Norman and the couple has two daughters, Zera and Addyson, and two sons, Calvin and Mason.



DEVIN WILSON

Senior • Guard • 6-4 • 190 McKees Rocks, Pa. • Montour

FG-A-%

FT-A-% O-D-T A TO Blk Stl Pts

CAREER HIGHS

Points

 Career
 26 vs Wake Forest (1/22/13)

 ACC
 26 vs Wake Forest (1/22/13)

Minutes Played

Career	46 at Pittsburgh (2/8/14)
ACC	46 at Pittsburgh (2/8/14)

Field Goals Made

 Career
 7 at Notre Dame (1/19/14)

 ACC
 7 at Notre Dame (1/19/14)

Field Goal Attempts

Career13 vs North Carolina (3/1/14)ACC13 vs North Carolina (3/1/14)

3-PT Field Goals Made

Career3 vs Wake Forest (1/22/14)ACC3 vs Wake Forest (1/22/14)

3-PT Field Goal Attempts

Career 6 vs North Carolina (3/1/14) ACC 6 vs North Carolina (3/1/14)

Free Throws Made

Career 11 vs Wake Forest (1/22/14) ACC 11 vs Wake Forest (1/22/14)

Free Throw Attempts

 Career
 14 vs Wake Forest (1/22/14)

 ACC
 14 vs Wake Forest (1/22/14)

Rebounds

Career 7 vs UNCG (12/28/13), vs MSU (11/30/14) ACC 5, 2x, last at Miami (2/17/16)

Assists

Career	11, 3x, last vs Duke (2/25/15)
ACC	11 vs Duke (2/25/15)

Blocks Career

ACC

er	1, 6x, last vs Morgan State (11/30/14))
	1, 3x, last vs North Carolina (3/1/14)

Steals

Career	3, 4x, last vs Wake Forest (1/13/16)
ACC	3, 4x, last vs Wake Forest (1/13/16)

Year	GP-GS	Min-Avg.	FGM-FGA -Pct.	3FG-FGA -Pct.	FTM-FTA -Pct.	Off. Def. Reb-Avg.	ΑΤΟ	Blk Stl	TP Avg.
2013-14	31 31	1081 34.9	75 201 .373	14 45 .311	122 185 .659	15 85 100 3.2	148 90	5 25	286 9.2
2014-15	33 28	990 30.0	63 140 .450	8 27 .296	79 112 .705	13 84 97 2.9	140 63	2 29	213 6.5
2015-16	32 8	687 21.5	22 63 .349	5 19 .263	17 30 .567	5 52 57 1.8	70 32	1 24	66 2.1
TOTAL	96 67	2758 28.7	160 404 .396	27 101 .297	218 327 .667	33 221 254 2.6	358 185	8 78	565 5.9

Opponent MAINE HIGH POINT Min VMI vs. New Mexico# vs. Texas A&M# vs. Nebraska# at Michigan% UMES MISSISSIPPI THE CITADEL CHARLESTON SOUTHERN UMBC DUKE at NC State at Florida State SYRACUSE NOTE DAME **GEORGIA TECH** at Clemson at North Carolina BOSTON COLLEGE at Virginia at Miami VIRGINIA at Pittsburgh at Louisville CLEMSON at Boston College MIAMI WAKE FOREST

Did Not Play Did Not Play

3FG-A-%

- Wooden Legacy (Fullerton, Calif.) ^ - Wooden Legacy (Fullerton, Calif.) % - Big 10/ACC Challenge;

2016-17: Did not play first semester ... Was a member of the Virginia Tech football team ... Rejoined the team for the Duke game, but did not play.

ntour



SETH ALLEN

R-Senior • Guard • 6-1 • 195 Woodbridge, Va.•Fredericksburg Christian/Maryland

Opponent MAINE	Min 24	FG-A-% 4-7571	3FG-A-% 0-2000	FT-A-% 0-0000	O-D-T 0-1-1	A 2	TO	Blk	Stl 1	Pts 8
HIGH POINT	29	6-10600	3-4750	2-2-1.000	0-5-5	5	3	1	1	17
VMI	29	7-9778	0-0000	1-5200	0-1-1	5	2	0	0	15
vs. New Mexico#	13	3-4750	1-1-1.000	0-0000	0-0-0	0	2	0	1	7
vs. Texas A&M#	28	4-10400	2-6333	0-1000	0-2-2	2	2	0	0	10
vs. Nebraska#	20	3-6500	1-2500	2-2.1.000	0-2-2	4	5	0	2	9
at Michigan%	29	4-6667	2-3667	0-0000	0-2-2	1	3	õ	1	10
UMES	31	4-7571	2-4500	1-2500	1-2-3	8	1	1	1	11
MISSISSIPPI	30	4-8500	0-2000	1-2500	0-2-2	3	3	ò	1	9
THE CITADEL	27	3-9333	0-2000	0-1000	0-1-1	6	4	ŏ	ò	6
CHARLESTON SOUTHERN	27	3-7429	1-3333	5-5-1.000	0-5-5	2	3	ŏ	1	12
UMBC	30	6-10600	4-7571	1-4250	1-5-6	4	1	ŏ	ò	17
DUKE	32	6-8750	0-0000	2-2-1.000	0-1-1	5	2	ŏ	õ	14
at NC State	21	2-6333	0-1000	1-3333	0-1-1	2	6	ŏ	õ	5
at Florida State		2 0 1000	0 1 1000	. 5 1555	• · ·	-	Ŭ	Ũ	Ũ	5
SYRACUSE										
NOTE DAME										
GEORGIA TECH										
at Clemson										
at North Carolina										
BOSTON COLLEGE										
at Virginia										
at Miami										
VIRGINIA										
at Pittsburgh										
at Louisville										
CLEMSON										
at Boston College										
MIAMI										
WAKE FOREST										

- Wooden Legacy (Fullerton, Calif.) ^ - Wooden Legacy (Fullerton, Calif.) % - Big 10/ACC Challenge;

2016-17: Scored 17 points in the win over High Point, grabbing five rebounds and dishing out five assists ... Had 15 points in the win over VMI, with five assists ... Scored 10 points in the loss to Texas A&M ... Came off the bench to score 10 points in the win at Michigan ... Scored 11 points and tied a career-high with eight assists in the win over UMES ... Scored 12 points in the win over Charleston Southern ... Scored 17 points and handed out four assists in the win over UMBC ... Came off the bench to score 14 points in the win over Duke ... Was 6-8 from the field, with five assists.

CAREER HIGHS

Points

Career	31 vs Miami (3/10/2016)
ACC	31 vs Miami (3/10/2016)

Minutes Played

Career	39, 2x, last at Syracuse (2/2/16)
ACC	39, 2x, last at Syracuse (2/2/16)

Field Goals Made

Career	9 vs NC State (1/2/16)
ACC	9 vs NC State (1/2/16)

Field Goal Attempts

Career 19 vs NC State (1/2/16) ACC 19 vs NC State (1/2/16)

3-PT Field Goals Made

Career 5 vs Pittsburgh (1/31/16) ACC 5 vs Pittsburgh (1/31/16)

3-PT Field Goal Attempts

Career 9 vs UAB (11/28/15) ACC 7 vs Louisville (1/27/16)

Free Throws Made

Career 17 vs Miami (3/10/2016) ACC 17 vs Miami (3/10/2016)

Free Throw Attempts

Career 18 vs Miami (3/10/2016) ACC 18 vs Miami (3/10/2016)

Rebounds

Career	7 vs Grambling State (12/19/15)
ACC	6 at Pittsburgh (1/31/16)

Assists

Career	8, 2x, last time vs UMES (12/7/16)
ACC	8 at Notre Dame (1/20/16)

Blocks

Diotito	
Career	1, 9x, last vs. High Point (11/15/16)
ACC	1, 6x, last at Boston College (2/23/16)

Career	4 at Boston College (2/23/16)
ACC	4 at Boston College (2/23/16)

Year	GP-GS	Min-Avg.	FGM-FGA -Pct.	3FG-FGA -Pct.	FTM-FTA -Pct.	Off. Def. Reb-Avg.	ΑΤΟ	Blk Stl TP Avg.
2015-16	35 16	985 28.1	150 381 .394	44 157 .280	170 219 .776	9 97 106 3.0	88 102	9 33 514 14.7
2016-17	14 0	372 26.6	59 107 .551	16 37 .432	16 29 .552	2 32 34 2.4	49 38	2 9 150 10.7
TOTAL	49 16	1357 27.7	209 488 .428	60 194 .309	186 248 .750	11 129 140 2.9	137 140	11 42 664 13.6



ZACH LeDAY



Opponent	Min	FG-A-%	3FG-A-%	FT-A-%	O-D-T	Α	то	Blk	Stl	Pts
MAINE	26	8-13615	0-1000	4-4-1.000	5-7-12	2	2	0	0	20
HIGH POINT	22	5-8625	0-1000	2-3667	0-5-5	1	0	0	1	12
VMI	31	7-11636	0-0000	9-14643	3-9-12	2	0	1	0	23
vs. New Mexico#	31	6-10600	1-2500	3-3-1.000	0-3-3	2	4	1	3	16
vs. Texas A&M#	35	4-11364	0-2000	0-0000	2-3-5	0	1	1	1	8
vs. Nebraska#	34	7-18389	0-3000	5-9556	3-6-9	4	1	3	1	19
at Michigan%	25	5-8625	0-0000	8-9889	2-4-6	0	2	1	1	18
UMES	26	7-10700	0-1000	9-9-1.000	3-3-6	1	0	0	1	23
MISSISSIPPI	30	5-13385	1-4250	4-8500	3-4-7	0	2	0	0	15
THE CITADEL	25	4-11364	0-0000	8-9889	5-4-9	1	3	2	0	16
CHARLESTON SOUTHERN	25	5-11455	0-0000	4-4-1.000	4-3-7	2	1	0	0	14
UMBC	29	5-12417	0-0000	4-5800	5-4-9	4	1	3	0	14
DUKE	31	3-5600	0-0000	5-9556	2-5-7	0	1	2	0	11
at NC State	37	5-12417	3-6500	3-475-	2-4-6	2	1	0	1	16
at Florida State										
SYRACUSE										
NOTE DAME										
GEORGIA TECH										
at Clemson										
at North Carolina										
BOSTON COLLEGE										
at Virginia										
at Miami										
VIRGINIA										
at Pittsburgh										
at Louisville										
CLEMSON										
at Boston College										
MIAMI										
WAKE FOREST										

- Wooden Legacy (Fullerton, Calif.) ^ - Wooden Legacy (Fullerton, Calif.) % - Big 10/ACC Challenge;

2016-17: Recorded his 13th career double-double with 20 points and 12 rebounds in the season-opener against Maine ... Scored 12 points in the win over High Point ... Recorded his second double-double of the season with 23 points and 12 assists in the win over VMI ... Scored 16 points in the win over New Mexico ... Scored 19 points and grabbed nine rebounds in the win over Nebraska ... Scored 18 points to lead the Hokies to the win at Michigan ... Led the Hokies with 23 points in the win over UMES ... Scored 15 points in the win over Cle Miss ... Scored 16 points and grabbed nine rebounds in the win over TME Citadel ... Scored 14 points in the win over Charleston Southern ... Scored 14 points, grabbed nine rebounds, handed out four assists and had three blocked shots in the win over UMBC ... Scored 11 points in the win over Duke ... Earned first start of the season at NC State, scoring 16 points and grabbing six rebounds

CAREER HIGHS

Points

Career	29 vs Princeton (3/16/16)
ACC	22, 2x, last at Notre Dame (1/20/16)

Minutes Played

#32

Career	41 vs NC State (1/2/16)
ACC	41 vs NC State (1/2/16)

Field Goals Made

Career	10, 2x, last vs. Princeton (3/16/16)
ACC	8 vs Virginia (1/4/16)

Field Goal Attempts

Career 18 vs. Nebraska (11/27/16) ACC 15, 2x, last at Georiga Tech (1/16/16)

3-PT Field Goals Made

Career	4 vs Wake Forest (1/13/16)
ACC	4 vs Wake Forest (1/13/16)

3-PT Field Goal Attempts

Career	6 at NC State (1/4/17)
ACC	6 at NC State (1/4/17)

Free Throws Made

Career	10 vs North Carolina A&T (11/24/15)
ACC	9, 2x, last vs Clemson (2/6/16)

Free Throw Attempts

Career	14, 2x last vs VMI (11/19/16)
ACC	12 at Wake Forest (2/28/16)

Rebounds

Career	15 vs Alabama State (11/14/15)
ACC	12, 2x, last vs Clemson (2/6/16)

Assists

Career	5 vs Florida State (3/9/16)
ACC	5 vs Florida State (3/9/16)

Blocks

Career	5 vs Florida State (3/9/16)
ACC	5 vs Florida State (3/9/16)

Career	3, 2x, last vs Nebraska (11/27/16)
ACC	3 vs Florida State (2/20/16)

Year	GP-GS	Min-Avg.	FGM-FGA -Pct.	3FG-FGA -Pct.	FTM-FTA -Pct.	Off. Def. Reb-Avg.	ΑΤΟ	Blk Stl TP Avg.
2015-16	35 32	1078 30.8	181 379 .478	21 59 .356	160 210 .762	102 173 275 7.9	48 57	58 27 543 15.5
2016-17	14 0	407 29.1	76 153 .497	5 20 .250	68 90 .756	39 64 103 7.4	21 19	14 9 225 16.1
TOTAL	49 32	1485 30.3	257 532 .483	26 79.329	228 300 .760	141 237 378 7.7	69 76	72 36 768 15.7



JOHNNY HAMILTON #22

Senior • Center • 7-0 • 230 Rio Claro, Trinidad & Tobago - St. Augustine/

Jacksonville College

Opponent	Min	FG-A-%	3FG-A-%	FT-A-%	O-D-T	Α	то	Blk	Stl	Pts
MAINE	3	0-0000	0-0000	0-0000	0-0-0	0	0	0	0	0
HIGH POINT	16	4-4-1.000	0-0000	1-4250	2-1-3	0	0	1	2	9
VMI			Did Not Play							
vs. New Mexico#	2	0-0000	0-0000	2-2-1.000	1-0-1	0	0	0	0	2
vs. Texas A&M#			Did Not Play							
vs. Nebraska#			Did Not Play							
at Michigan%			Did Not Play							
UMES			Did Not Play							
MISSISSIPPI			Did Not Play							
THE CITADEL			Did Not Play							
CHARLESTON SOUTHERN			Did Not Play							
UMBC			Did Not Play							
DUKE			Did Not Play							
at NC State			Did Not Play							
at Florida State			-							
SYRACUSE										
NOTE DAME										
GEORGIA TECH										
at Clemson										
at North Carolina										
BOSTON COLLEGE										
at Virginia										
at Miami										
VIRGINIA										
at Pittsburgh										
at Louisville										
CLEMSON										
at Boston College										
MIAMI										
WAKE FOREST										

- Wooden Legacy (Fullerton, Calif.) ^ - Wooden Legacy (Fullerton, Calif.) % - Big 10/ACC Challenge;

2016-17: Scored a career-high nine points in the win over High Point, tying a career-high with 16 minutes played and recording his first two career steals ... Will miss the remainder of the season due to a torn flexor tendon in the left thumb.

CAREER HIGHS

Points

> 9 vs High Point (11/15/16) Career ACC 2 at Wake Forest (2/28/16)

Minutes Played

Career 16 vs VMI (11/21/15), vs HPU (11/15/16) ACC 6 vs Florida State (2/20/16)

Field Goals Made

4 vs JSU (11/18/15), vs HPU (11/15/16) Career 1 at Wake Forest (2/28/16) ACC

Field Goal Attempts

Career 4, 4x, last vs High Point (11/15/16) ACC 1, 2x, last at Wake Forest (2/28/16)

3-PT Field Goals Made

Career N/A ACC N/A

3-PT Field Goal Attempts

Career N/A ACC N/A

Free Throws Made

Career 2, 3x, last vs New Mexico (11/24/16) ACC N/A

Free Throw Attempts

Career 5 vs North Carolina A&T (11/24/15) ACC N/A

Rebounds

Career 11 vs VMI (11/21/15) ACC 2 at Wake Forest (2/28/16)

Assists

Career	1, 4x, last at Florida State (2/20/26)
ACC	1 at Florida State (2/20/26)

Blocks

Career 3, 3x, last vs lowa State (11/27/15) ACC 1 at Wake Forest (2/28/16)

Steals

Career 2 vs High Point (11/15/16) ACC N/A

Year	GP-	GS	Min-	Avg.	FGM-F	FGA -Pct.	3FG-F	GA -Pct.	FTM-	FTA	-Pct.	Off.	Def.	Reb-	Avg.	Α	то	Blk	Stl	TP/	Avg.
2015-16	17	4	124	7.3	13	25 .520	0	0.000	5	13	.385	19	18	37	2.2	4	6	16	0	31	1.8
2016-17	3	0	21	7.0	4	41.000	0	0.000	3	6	.500	3	1	4	1.3	0	0	1	2	11	3.7
TOTAL	20	4	145	7.3	17	29.586	0	0.000	8	19	.421	22	19	41	2.1	4	6	17	2	42	2.1



JUSTIN BIBBS

Junior • Guard • 6-5 • 220 Dayton, Ohio • Montverde Academy (Fla.)

Opponent	Min	FG-A-%	3FG-A-%	FT-A-%	O-D-T	Α	то	Blk	Stl	Pts
MAINE	31	2-11182	2-5400	0-0000	1-1-2	3	1	0	0	6
HIGH POINT	20	2-6333	1-4250	2-2-1.000	0-3-3	3	0	0	0	7
VMI	37	5-7714	3-5600	0-0000	0-2-2	1	3	0	0	13
vs. New Mexico#	25	5-10500	3-6500	0-0000	0-1-1	2	1	0	1	13
vs. Texas A&M#	28	0-4000	0-2000	2-2-1.000	0-1-1	2	0	0	1	2
vs. Nebraska#	27	2-5400	2-3667	2-2-1.000	0-3-3	0	1	0	0	8
at Michigan%	36	2-6333	2-5400	4-4-1.000	0-3-3	0	2	0	0	10
UMES	34	4-9444	2-5400	0-0000	2-2-4	1	0	0	1	10
MISSISSIPPI	26	3-8375	3-7429	0-0000	0-2-2	1	1	0	0	9
THE CITADEL	27	6-8750	2-2-1.000	0-0000	1-2-3	3	1	0	0	14
CHARLESTON SOUTHERN	16	0-6000	0-5000	0-0000	0-3-3	0	2	0	0	0
UMBC	21	1-7143	0-3000	0-0000	0-3-3	2	0	1	0	2
DUKE	24	6-9667	4-5800	2-2-1.000	0-1-1	1	1	1	2	18
at NC State	31	1-5200	1-3333	0-0000	0-6-6	2	2	0	0	3
at Florida State										
SYRACUSE										
NOTE DAME										
GEORGIA TECH										
at Clemson										
at North Carolina										
BOSTON COLLEGE										
at Virginia										
at Miami										
VIRGINIA										
at Pittsburgh										
at Louisville										
CLEMSON										
at Boston College										
MIAMI										
WAKE FOREST										

- Wooden Legacy (Fullerton, Calif.) ^ - Wooden Legacy (Fullerton, Calif.) % - Big 10/ACC Challenge;

2016-17: Scored 13 points in the win over VMI ... Followed that with 13 points in the win over New Mexico ... Scored 10 points in the win at Michigan ... Scored 10 point in the win over UMES ... Scored 14 points in the win over The Citadel ... Led the Hokies with 18 points in the win over Duke

CAREER HIGHS

Points

Career	32 vs Wake Forest (1/13/16)
ACC	32 vs Wake Forest (1/13/16)

Minutes Played

#10

Career	43 at Syracuse (2/2/16)
ACC	43 at Syracuse (2/2/16)

Field Goals Made

Career	12 vs Wake Forest (1/13/16)
ACC	12 vs Wake Forest (1/13/16)

Field Goal Attempts

Career	18, 2x, last vs Wake Forest (1/13/16)
ACC	18, 2x, last vs Wake Forest (1/13/16)

3-PT Field Goals Made

Career	7 vs Grambling State (12/19/15)
ACC	4, 3x, last vs. Duke (12/31/16)

3-PT Field Goal Attempts

10, 2x, last at Syracuse (2/2/16) Career ACC 10 at Syracuse (2/2/16)

Free Throws Made

Career 8 vs VMI (12/22/14) ACC 5, 2x, last vs Wake Forest (1/13/16)

Free Throw Attempts

10 vs VMI (12/22/14) Career ACC 7 at Florida State (1/6/15)

Rebounds

Career 11, 2x, last at Syracuse (2/2/16) ACC 11, 2x, last at Syracuse (2/2/16)

Assists

Career	4, 4x, last at Syracuse (2/3/15)
ACC	4 at Syracuse (2/3/15)

Blocks

ACC

Career 1 vs The Citadel (12/20/14) N/A

Career	3 vs Wake Forest (1/13/16)
ACC	3 vs Wake Forest (1/13/16)

Year	GP-GS	Min-Avg.	FGM-FGA -Pct.	3FG-FGA -Pct.	FTM-FTA -Pct.	Off. Def. Reb-Avg.	ΑΤΟ	<u>Blk Stl TP Avg.</u>
2014-15	29 20	863 29.8	119 279 .427	45 109 .413	49 75 .653	10 77 87 3.0	52 56	1 11 332 11.4
2015-16	35 34	1137 32.5	146 311 .469	76 169 .450	43 59 .729	13 104 117 3.3	36 40	0 13 411 11.7
2016-17	14 14	383 27.4	39 101 .386	25 60 .417	12 121.000	4 33 37 2.6	21 15	2 5 115 8.2
TOTAL	78 68	2383 30.6	304 691 .440	146 338 .432	104 146 .712	27 214 241 3.1	109 111	3 29 858 11.0



TY OUTLAW

r-Junior • Guard/Forward • 6-6 • 215 Roxboro, N.C. - Person County/Lee College

Opponent	Min	FG-A-%	3FG-A-%	FT-A-%	O-D-T	Α	то	Blk	Stl	Pts
MAINE	15	0-5000	0-2000	1-2500	1-2-3	0	1	0	0	1
HIGH POINT	10	2-4500	2-3667	0-0000	0-2-2	0	1	0	0	6
VMI	8	2-3667	2-3667	0-0000	0-2-2	0	0	1	0	6
vs. New Mexico#	11	0-3000	0-2000	2-2-1.000	0-3-3	1	0	0	0	2
vs. Texas A&M#	11	2-3667	2-3667	2-2-1.000	0-1-1	0	0	0	0	8
vs. Nebraska#	12	1-2500	1-2500	0-0000	0-2-2	0	1	0	0	3
at Michigan%	8	0-0000	0-0000	0-0000	0-2-2	0	0	0	0	0
UMES	12	1-3333	1-3333	0-0000	1-0-1	0	0	0	0	3
MISSISSIPPI	2	1-2500	1-2500	0-0000	0-1-1	0	0	0	0	3
THE CITADEL	15	5-7714	4-6667	0-0000	0-7-7	0	0	1	0	14
CHARLESTON SOUTHERN	14	1-3333	1-3333	0-0000	1-4-5	0	0	0	0	3
UMBC	17	1-5200	0-4000	0-0000	0-0-0	0	1	0	1	2
DUKE	13	0-1000	0-1000	0-0000	0-2-2	1	1	0	0	0
at NC State	18	3-5600	3-5600	0-0000	0-1-1	0	2	1	2	9
at Florida State										
SYRACUSE										
NOTE DAME										
GEORGIA TECH										
at Clemson										
at North Carolina										
BOSTON COLLEGE										
at Virginia										
at Miami										
VIRGINIA										
at Pittsburgh										
at Louisville										
CLEMSON										
at Boston College										
MIAMI										
WAKE FOREST										

- Wooden Legacy (Fullerton, Calif.) ^ - Wooden Legacy (Fullerton, Calif.) % - Big 10/ACC Challenge;

2016-17: Made his Virginia Tech debut in the win over Maine ... Missed the 2015-16 season with health issues ... Recorded a career-high 14 points and seven rebounds in the win over The Citadel ... Had nine points at NC State.

CAREER HIGHS

Points

Career ACC

14 vs The Citadel (12/17/16) 9 at NC State (1/4/17)

Minutes Played

18 at NC State (1/4/17) Career ACC 18 at NC State (1/4/17)

Field Goals Made

Career 5 vs The Citadel (12/17/16) ACC 3 at NC State (1/4/17)

Field Goal Attempts

7 vs The Citadel (12/17/16) Career ACC 5 at NC State (1/4/17)

3-PT Field Goals Made

4 vs The Citadel (12/17/16) Career ACC 3 at NC State (1/4/17)

3-PT Field Goal Attempts

6 vs The Citadel (12/17/16) Career ACC 5 at NC State (1/4/17)

Free Throws Made

2, 3x last vs Texas A&M (11/25/16) Career ACC N/A

Free Throw Attempts

2, 3x last vs Texas A&M (11/15/16) Career ACC N/A

Rebounds

7 vs The Citadel (12/17/16)) Career ACC 2 vs Duke (12/31/16)

Assists

1, 2x, last vs Duke (12/31/16) Career ACC 1 vs Duke (12/31/16)

Blocks

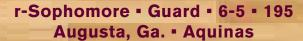
Career 1, 2x, last vs The Citadel (12/17/16) ACC 1 at NC State (1/4/17)

Career	2 at NC State (1/4/17)
ACC	2 at NC State (1/4/17)

Year	GP-GS	Min-Avg.	FGM-FGA -Pct.	3FG-FGA -Pct.	FTM-FTA -Pct.	Off. Def. Reb-Avg.	ΑΤΟ	Blk Stl	TP Avg.
2016-17	14 0	166 11.9	19 46 .413	17 39 .436	5 6 .833	3 29 32 2.3	27	3 3	60 4.3



AHMED HILL



Opponent	Min	FG-A-%	3FG-A-%	FT-A-%	O-D-T	Α	то	Blk	Stl	Pts	Ī
MAINE	30	5-11455	3-6500	1-1-1.000	0-3-3	1	1	0	0	14	
HIGH POINT	34	7-12583	6-11545	0-2000	0-3-3	4	0	0	2	20	
VMI	19	2-6333	1-4250	1-3333	0-0-0	0	0	0	0	6	
vs. New Mexico#	31	6-11545	3-7429	3-3-1.000	0-2-2	3	0	0	0	18	
vs. Texas A&M#	29	6-14429	6-11545	0-0000	0-5-5	0	0	1	1	18	
vs. Nebraska#	34	3-8375	1-3333	5-6833	0-1-1	1	2	0	0	12	
at Michigan%	21	3-8375	1-3333	0-0000	2-2-4	0	3	0	0	7	
UMES	30	1-6167	1-5200	1-2500	0-4-4	2	3	0	0	4	
MISSISSIPPI	34	5-10500	3-6500	7-10700	3-6-9	3	1	0	1	20	
THE CITADEL	33	8-12667	4-6667	2-2-1.000	0-8-8	4	2	0	0	22	
CHARLESTON SOUTHERN	32	5-12417	2-6333	8-8-1.000	0-2-2	1	0	1	0	20	
UMBC	32	6-11545	3-8375	3-5600	0-5-5	1	0	1	2	18	
DUKE	36	6-15400	2-4500	3-5600	1-2-3	2	1	0	0	17	
at NC State	33	5-11455	4-10400	3-4750	0-1-1	2	2	0	0	17	
at Florida State											
SYRACUSE											
NOTE DAME											
GEORGIA TECH											
at Clemson											
at North Carolina											
BOSTON COLLEGE											
at Virginia											
at Miami											
VIRGINIA											
at Pittsburgh											
at Louisville											
CLEMSON											
at Boston College											
MIAMI											
WAKE FOREST											

- Wooden Legacy (Fullerton, Calif.) ^ - Wooden Legacy (Fullerton, Calif.) % - Big 10/ACC Challenge;

2016-17: Returned to action in the win over Maine ... Started and scored 14 points ... Scored a career-high 20 points in the win over High Point, making a career-high six three-pointers and dishing out a career-high four assists ... Scored 18 points in the win over New Mexico ... Scored 18 points against Texas A&M, tying a career-high with six made three-pointers .. Scored all 12 of his points in the second half to help Tech record a come-from-behind win over Nebraska ... Led the Hokies with 20 points and nine rebounds in the win over Ole Miss ... Led the Hokies with 22 points in the win over The Citadel ... Also had eight rebounds and four assists ... Scored 20 points to lead the Hokies to the win over Charleston Southern ... Scored 17 points in the Hokies' win over Duke ... Led the Hokies with 17 points at NC State

CAREER HIGHS

Points

0

Career	22 vs The Citadel (12/17/16)
ACC	19 vs Florida State (2/7/15)

Minutes Played

#13

Career 43 vs Pitt (1/27/15) ACC 43 vs Pitt (1/27/15)

Field Goals Made

Career	8 vs The Citadel (12/17/16)
ACC	6, 3x, last vs Duke (12/31/16)

Field Goal Attempts

Career	14, 2x last vs Texas A&M (11/25/16)
ACC	14 vs Notre Dame (1/22/15)

3-PT Field Goals Made

Career	6, 2x last vs Texas A&M (11/25/16)
ACC	4, 2x, last at NC State (1/4/17)

3-PT Field Goal Attempts

Career	11 vs High Point (11/15/16)
ACC	10 at NC State (1/4/17)

Free Throws Made

Career	8 vs PC (12/27/14)
ACC	5 vs Pitt (1/27/15), vs Miami (3/7/15)

Free Throw Attempts

Career 11 vs PC (12/27/14) ACC 7 vs Pitt (1/27/15)

Rebounds

Career 9, 2x, last vs Ole Miss (12/11/16) ACC 8 vs Pitt (1/27/15)

Assists

Career	4, 4x, last vs The Citadel (12/17/16)
ACC	4 vs Notre Dame (1/22/15)

Blocks

Career	1, 7x, last vs UMBC (12/28/16)
ACC	1 at UL (1/13/15), at Miami (2/18/15)

Career	3 at North Carolina (1/18/15)
ACC	3 at North Carolina (1/18/15)

Year	GP-GS	Min-Avg.	FGM-FGA -Pct.	3FG-FGA -Pct.	FTM-FTA -Pct.	Off. Def. Reb-Avg.	ΑΤΟ	Blk Stl TP Avg.
2014-15	33 30	978 29.6	99 248 .399	32 83 .386	58 84 .690	35 87 122 3.7	51 51	4 15 288 8.7
2015-16		Redsh	irted					
2016-17	14 14	428 30.6	68 147 .463	40 90 .444	37 51 .725	6 44 50 3.6	24 15	3 6 213 15.2
TOTAL	47 44	1406 29.9	167 395 .423	72 173 .416	95 135 .704	41 131 172 3.7	75 66	7 21 501 10.7

KERRY BLACKSHEAR JR. #24

FT-A-% O-D-T A TO Blk Stl

Sophomore • Forward • 6-10 • 240 Orlando, Fla. • Maynard Evans



Opponent MAINE HIGH POINT

Min

VMI vs. New Mexico# vs. Texas A&M# vs. Nebraska# at Michigan% UMES MISSISSIPPI THE CITADEL CHARLESTON SOUTHERN UMBC DUKE at NC State at Florida State SYRACUSE NOTE DAME **GEORGIA TECH** at Clemson at North Carolina BOSTON COLLEGE at Virginia at Miami VIRGINIA at Pittsburgh at Louisville CLEMSON at Boston College MIAMI WAKE FOREST

FG-A-% 3FG-A-% Did Not Play **Did Not Play** Did Not Play

- Wooden Legacy (Fullerton, Calif.) ^ - Wooden Legacy (Fullerton, Calif.) % - Big 10/ACC Challenge;

2016-17: Has not played this season due to a leg injury ... Timetable for his return is not set.

CAREER HIGHS

Points

Pts

Career	13 vs Radford (12/9/15)
ACC	12, 2x, last vs North Carolina (/24/16)

Minutes Played

Career 36 vs Grambling State (12/19/15) ACC 32 vs Virginia (1/4/16)

Field Goals Made

6 vs Radford (12/9/15), at BYU (3/18/16) Career ACC 6 at Duke (1/9/16)

Field Goal Attempts

Career 12 at Duke (1/9/16) ACC 12 at Duke (1/9/16)

3-PT Field Goals Made

1, 2s, last vs NC State (1/2/16) Career ACC 1 vs NC State (1/2/16)

3-PT Field Goal Attempts

Career 3, 2x, last vs Grambling State (12/19/15) ACC 2, 2x, last at Duke (1/9/16)

Free Throws Made

Career 6 at Georgia Tech (1/16/16) ACC 6 at Georgia Tech (1/16/16)

Free Throw Attempts

Career 7, 2x, last vs North Carolina (1/24/16) ACC 7, 2x, last vs North Carolina (1/24/16)

Rebounds

Career 12 vs Grambling State (12/19/15) ACC 8, 2x, last at Miami (2/17/16)

Assists

Career 3, 2x, last vs Miami (3/10/16) ACC 3, 2x, last vs Miami (3/10/16)

Blocks

Career 2 at Syracuse (2/2/16), at BYU (3/18/16) 2 at Syracuse (2/2/16)

Steals

ACC

Career 2 vs Virginia (1/4/16) ACC 2 vs Virginia (1/4/16)

Year	GP-0	GS	Min-Avg.	FGM-FGA -Pct.	3FG-FGA -Pct.	FTM-FTA -Pct.	Off. Def. Reb-Avg.	ΑΤΟ	<u>Blk Stl TP Avg.</u>
2015-16	35	5	671 19.5	83 150 .553	4 17 .235	48 86 .558	59 97 156 4.5	20 35	15 17 218 6.2
2016-17									
TOTAL	35	5	671 19.5	83 150 .553	4 17.235	48 86 .558	59 97 156 4.5	20 35	15 17 218 6.2

CHRIS CLARKE

Sophomore • Guard/Forward • 6-6 • 205 Virginia Beach, Va. • Cape Henry Collegiate

-											ī
Opponent	Min	FG-A-%	3FG-A-%	FT-A-%	0-D-T	Α	то	Blk	Stl	Pts	
MAINE	24	4-5800	1-1-1.000	3-4750	0-9-9	2	2	0	1	12	
HIGH POINT	26	3-4750	0-0000	3-5600	1-4-5	6	2	0	1	9	
VMI	36	6-9667	0-2000	1-2500	1-6-7	5	3	1	1	13	
vs. New Mexico#	27	4-8500	0-2000	0-0000	3-6-9	4	0	1	1	8	
vs. Texas A&M#	24	1-6167	0-1000	1-2500	2-7-9	3	2	0	1	3	
vs. Nebraska#	23	2-2-1.000	1-1-1.000	2-3667	0-4-4	1	1	0	0	7	
at Michigan%	30	3-5600	0-0000	3-3-1.000	0-6-6	3	1	0	0	9	
UMES	20	2-4500	0-0000	1-1-1.000	1-7-8	3	2	0	2	5	
MISSISSIPPI	33	4-6667	1-1-1.000	3-6500	1-4-5	5	2	0	3	12	
THE CITADEL	29	6-9667	0-0000	1-3333	1-11-12	10	2	0	2	13	
CHARLESTON SOUTHERN	29	6-8750	0-0000	5-8625	3-8-11	2	3	1	3	17	
UMBC	33	9-12750	0-0000	4-5800	1-11-12	2	2	1	2	22	
DUKE	16	5-5-1.000	0-0000	3-6500	1-5-6	2	1	0	0	13	
at NC State	32	5-12417	0-1000	5-8625	1-3-4	5	4	0	3	15	
at Florida State											
SYRACUSE											
NOTE DAME											
GEORGIA TECH											
at Clemson											
at North Carolina											
BOSTON COLLEGE											
at Virginia											
at Miami											
VIRGINIA											
at Pittsburgh											
at Louisville											
CLEMSON											
at Boston College											
MIAMI											
WAKE FOREST											

- Wooden Legacy (Fullerton, Calif.) ^ - Wooden Legacy (Fullerton, Calif.) % - Big 10/ACC Challenge;

2016-17: Scored 14 points and grabbed nine rebounds in the win over Maine ... Dished out a career-high six assists in the win over High Point ... Scored 13 points, grabbed seven rebounds and dished out five assists in the win over VMI ... Made a career-high six field goals in the win ... Registered the school's first-ever triple-double in the win over The Citadel ... Scored 13 points, grabbed 12 rebounds and dished out a career-high 10 assists in the win ... Recorded his first double-double of the season with 17 points and 11 rebounds in the win over Charleston Southern ... Recorded his second consecutive double-double with a career-high 22 points and 12 rebounds in the win over UMBC ... Scored 13 points in the win over Charleston Southern ... Recorded his second the win over Duke ... Had 15 points, five assists and three steals at NC State.

CAREER HIGHS

Points

Career 22 vs UMBC (12/28/16) ACC 15 at NC State (1/4/17)

Minutes Played

#15

Career 36 vs VMI (11/19/16) ACC 32 at NC State (1/4/17)

Field Goals Made

Career 9 vs UMBC (12/28/16) ACC 5, 2x, last at NC State (1/4/17)

Field Goal Attempts

Career 14, 2x, last vs Arkansas-Pine Bluff (12/5/15) ACC 12 at NC State (1/4/17)

3-PT Field Goals Made

Career 1 4x last vs Ole Miss (12/11/16) ACC 1 at BC (2/23/16)

3-PT Field Goal Attempts

Career 2, 2x last vs New Mexico (11/24/16) ACC 1, 2x, last at NC State (1/4/17)

Free Throws Made

Career 8 vs VMI (11/21/15) ACC 5 at NC State (1/4/17)

Free Throw Attempts

Career 12 vs VMI (11/21/15) ACC 8 at NC State (1/4/17)

Rebounds

Career 16 vs UAB (11/28/15) ACC 7 at Miami (2/9/16)

Assists

Career	10 vs The Citadel (12/17/16)
ACC	5 at NC State (1/4/17)

Blocks

Career 1, 5x last vs UMBC (12/28/16) ACC N/A

Career	3, 5x, last at NC State (1/4/17)
ACC	3, 2x, last at NC State (1/4/17)

<u>Year</u>	GP-GS	Min-Avg.	FGM-FGA -Pct.	3FG-FGA -Pct.	FTM-FTA -Pct.	Off. Def. Reb-Avg.	ΑΤΟ	Blk Stl TP Avg.
2015-16 2	22 10	478 21.7	63 135 .467	1 8.125	58 86 .674	44 89 133 6.0	33 33	1 21 185 8.4
2016-17 1	14 14	382 27.3	60 95 .632	3 9.333	35 56 .625	16 91 107 7.6	53 27	4 20 158 11.3
TOTAL 3	36 24	860 23.9	123 230 .535	4 17.235	93 142 .655	60 180 240 6.7	86 60	5 41 343 9.5

JUSTIN ROBINSON

Sophomore - Guard- 6-1 - 180 Manassas, Va. - St. James School (Md.)

											C
Opponent	Min	FG-A-%	3FG-A-%	FT-A-%	0-D-T	A	то	Blk	Stl	Pts	
MAINE	27	4-8500	1-4250	4-6667	1-5-6	4	2	0	1	13	
HIGH POINT	21	2-6333	0-4000	1-1-1.000	0-3-3	4	2	0	1	5	
VMI	26	1-5200	1-3333	3-5600	1-4-5	6	3	0	1	6	
vs. New Mexico#	40	5-11455	3-3-1.000	9-10900	1-3-4	8	0	1	0	22	
vs. Texas A&M#	36	4-10400	1-3333	5-6833	0-1-1	5	2	0	0	14	
vs. Nebraska#	37	3-7426	2-4500	0-0000	1-3-4	5	6	0	0	8	
at Michigan%	38	3-8375	1-3333	4-4-1.000	0-0-0	4	1	0	1	11	
UMES	33	4-13308	2-8250	2-3667	2-1-3	2	2	0	0	12	
MISSISSIPPI	35	1-6167	1-4250	3-4750	1-1-2	6	2	0	0	6	
THE CITADEL	24	4-7571	0-1000	6-9667	2-3-5	6	3	0	1	14	
CHARLESTON SOUTHERN	33	3-7429	1-4250	5-5-1.000	0-4-4	2	2	0	1	12	
UMBC	27	4-7571	4-6667	0-1000	1-4-5	1	7	0	1	12	
DUKE	39	5-11455	2-3667	2-2-1.000	0-5-5	7	2	0	1	14	
at NC State	27	4-7571	2-4500	3-5600	1-1-2	5	3	0	2	13	
at Florida State											
SYRACUSE											
NOTE DAME											
GEORGIA TECH											
at Clemson											
at North Carolina											
BOSTON COLLEGE											
at Virginia											
at Miami											
VIRGINIA											
at Pittsburgh											
at Louisville											
CLEMSON											
at Boston College											
MIAMI											
WAKE FOREST											

- Wooden Legacy (Fullerton, Calif.) ^ - Wooden Legacy (Fullerton, Calif.) % - Big 10/ACC Challenge;

2016-17: Has started every game for the Hokies ... Scored 13 points and had a career-high six rebounds and four assists in the win over High Point ... Dished out a team-high six assists in the win over VMI ... Scored a career-high 22 points and tied a career-high with eight assists in the win over New Mexico ... Scored 14 points and had five assists against Texas A&M ... Scored 11 points and dished out four assists in the win over MAE 12 points in the win over TMES ... Dished out a team-high six assists in the win at Michigan ... Had 12 points in the win over TMES ... Dished out a team-high six assists in the win over CMES ... Scored 14 points and dished out six assists in the win over The Citadel ... Scored 12 points in the win over Charleston Southern ... Scored 14 points and handed out a team-high seven assists in the win over Duke ... Had 13 points and five assists at NC State.

CAREER HIGHS

Points

Career	22 vs New Mexico (11/24/16)
ACC	18 vs Florida State (3/9/16)

Minutes Played

#5

Career	40 vs New Mexico (11/24/16)
ACC	39 vs Duke (12/31/16)

Field Goals Made

Career	5, 5x, last vs Duke (12/31/16)
ACC	5, 4x, last vs Duke (12/31/16)

Field Goal Attempts

Career	13 vs UMES (12/7/16)
ACC	11 vs Duke (12/31/16)

3-PT Field Goals Made

Career	4 vs UMBC (12/28/16)
ACC	3 vs Florida State (2/20/16)

3-PT Field Goal Attempts

Career	8 vs UMES (12/7/16)
ACC	4, 2x, last at NC State (1/4/17)

Free Throws Made

Career	10 vs Wake Forest (1/13/16)
ACC	10 vs Wake Forest (1/13/16)

Free Throw Attempts

Career	12 vs Wake Forest (1/13/16)
ACC	12 vs Wake Forest (1/13/16)

Rebounds

Career	6 vs Maine (11/11/16)
ACC	5, 2x, last vs Duke (12/31/16)

Assists

Career	8, 2x last vs New Mexico (11/24/16)
ACC	8 vs Miami (3/5/16)

Blocks

Career	1, 5x, last vs New Mexico (11/24/16)
ACC	1, 4x, last at Boston College (2/23/16)

Career	4 at Miami (2/17/16)
ACC	4 at Miami (2/17/16)

Year	GP-GS	Min-Avg.	FGM-FGA -Pct.	3FG-FGA -Pct.	FTM-FTA -Pct.	Off. Def. Reb-Avg.	ΑΤΟ	Blk Stl TP Avg.
2015-16	35 19	811 23.2	76 181 .420	20 57 .351	84 115 .730	11 53 64 1.8	97 57	4 22 256 7.3
2016-17	14 14	443 31.6	47 113 .416	21 54 .389	47 61 .770	12 38 50 3.6	65 37	1 10 162 11.6
TOTAL	49 33	1254 25.6	123 294 .418	41 111 .369	131 176 .744	23 91 114 2.3	162 94	5 32 418 8.5

GREG DONLON

Graduate • Forward • 6-8 • 230 Midlothian, Va. • Cosby

Opponent	Min	FG-A-%	3FG-A-%	FT-A-%	O-D-T	Α	то	Blk	Stl	Pts	
MAINE			Did Not Play								
HIGH POINT			Did Not Play								
VMI			Did Not Play								
vs. New Mexico#			Did Not Play								
vs. Texas A&M#			Did Not Play								
vs. Nebraska#			Did Not Play								
at Michigan%			Did Not Play								
UMES			Did Not Play								
MISSISSIPPI			Did Not Play								
THE CITADEL			Did Not Play				-		_		
CHARLESTON SOUTHERN		0-1000	0-0000	0-0000	0-0-0	0	0	0	0	0	
UMBC	0+	0-0000	0-0000	0-0000	0-0-0	0	0	0	0	0	
DUKE			Did Not Play								
at NC State			Did Not Play								
at Florida State											
SYRACUSE											
NOTE DAME											
GEORGIA TECH											
at Clemson											
at North Carolina											

- Wooden Legacy (Fullerton, Calif.) ^ - Wooden Legacy (Fullerton, Calif.) % - Big 10/ACC Challenge;

BOSTON COLLEGE at Virginia

at Miami VIRGINIA

at Pittsburgh at Louisville

at Boston College MIAMI

WAKE FOREST

CLEMSON

2016-17: Made his season debut in the win over Charleston Southern ... Also appeared in the win over UMBC

CAREER HIGHS

Points	
Career	13 vs Miami (3/7/15)
ACC	13 vs Miami (3/7/15)

#14

Minutes Played

I

Career 31 vs Duke (2/25/15) ACC 31 vs Duke (2/25/15)

Field Goals Made

5 at WVU (12/30/14), vs Miami (3/7/15) Career ACC 5 vs Miami (3/7/15)

Field Goal Attempts

Career 8 vs Miami (3/7/15) ACC 8 vs Miami (3/7/15)

3-PT Field Goals Made

Career N/A ACC N/A

3-PT Field Goal Attempts

Career N/A ACC N/A

Free Throws Made

Career 4 vs Miami (OH) (11/26/14) ACC 3 vs Miami (3/7/15)

Free Throw Attempts

4, 4x, last vs Miami (3/7/15) Career ACC 4 vs Miami (3/7/15)

Rebounds

Career 7 vs Miami (3/7/15) ACC 7 vs Miami (3/7/15)

Assists

Career	3 at Louisville (1/13/15)
ACC	3 at Louisville (1/13/15)

Blocks

Career 2, 6x, last vs Miami (3/7/15) ACC 2, 5x, last vs Miami (3/7/15)

Steals

ACC

1, 6x, last at North Carolina (1/18/15) Career 1 at UL (1/13/15), at UNC (1/18/15)

Year	GP-	GS	Min-	Avg.	FGM-F	GA	-Pct.	3FG-F	GA -Pct.	FTM-F	TA -Pct.	Off. D)ef. F	leb-	Avg.	Α	то	Blk	Stl	TP/	Avg.
2012-13	10	0	13	1.3	0	1	.000	0	0 .000	1	2 .500	0	1	1	0.1	0	0	0	0	1	0.1
2013-14	11	0	10	0.9	1	2	.500	0	0.000	1	2 .500	0	3	3	0.3	0	0	1	0	3	0.3
2014-15			F	Redsh	irted																
2015-16	6	0	8	1.3	4	6	.667	0	0 .000	2	21.000	1	3	4	0.7	0	1	0	0	10	1.7
2016-17	2	0	1	0.5	0	1	.000	0	0.000	0	0 .000	0	0	0	0.0	0	0	0	0	0	0.0
TOTAL	29	0	33	1.1	5	10	.500	0	0.000	4	6.667	1	7	8	0.3	0	1	1	0	14	0.5

MATT GALLOWAY #33

Sterling, Va. • Potomac Falls/Hood College

Opponent	Min	FG-A-%	3FG-A-%	FT-A-%	O-D-T	Α	то	Blk	Stl	Pts	
MAINE	5	0-2000	0-2000	0-0000	0-0-0	0	0	0	0	0	
HIGH POINT	5	0-3000	0-3000	0-0000	0-0-0	0	0	0	0	0	
VMI	1	0-0000	0-0000	0-0000	0-0-0	0	0	0	0	0	
vs. New Mexico#	4	0-1000	0-1000	0-0000	0-0-0	0	0	0	0	0	
vs. Texas A&M#			Did Not Play								
vs. Nebraska			Did Not Play								
at Michigan%			Did Not Play								
UMES			Did Not Play								
MISSISSIPPI			Did Not Play								
THE CITADEL	5	0-0000	0-0000	0-0000	0-0-0	0	0	0	0	0	
CHARLESTON SOUTHERN	5	1-2500	1-2500	0-0000	0-1-1	0	Ō	Ō	Ō	3	
UMBC	1	0-0000	0-0000	0-0000	0-0-0	0	0	Ō	0	0	
DUKE			Did Not Play								
at NC State	1	0-0000	0-0000	0-0000	0-0-0	0	0	0	0	0	
at Florida State						-	-	-	-	-	
SYRACUSE											
NOTE DAME											
GEORGIA TECH											
at Clemson											
at North Carolina											
BOSTON COLLEGE											
at Virginia											
at Miami											
VIRGINIA											
at Pittsburgh											
at Louisville											
CLEMSON											
at Boston College											
At Boston College											
WAKE FOREST											
WARE FUREST											

- Wooden Legacy (Fullerton, Calif.) ^ - Wooden Legacy (Fullerton, Calif.) % - Big 10/ACC Challenge;

2016-17: Has appeared in eight games this season ... Scored his first points of the season with a three-pointer in the win over Charleston Southern.

CAREER HIGHS

Points

5 vs Arkansas-Pine Bluff (12/5/15) Career ACC N/A

Minutes Played

11 vs Arkansas-Pine Bluff (12/5/15) Career ACC 1 at Syracuse (2/2/16)

Field Goals Made

2 vs Arkansas-Pine Bluff (12/5/15) Career ACC N/A

Field Goal Attempts

Career 6 vs Arkansas-Pine Bluff (12/5/15) ACC N/A

3-PT Field Goals Made

1, 2x, last vs CSU (12/20/16) Career ACC N/A

3-PT Field Goal Attempts

5 vs Arkansas-Pine Bluff (12/5/15) Career ACC N/A

Free Throws Made

Career N/A ACC N/A

Free Throw Attempts

Career N/A ACC N/A

Rebounds

Career 1, 3x, last vs CSU (12/20/16) ACC N/A

Assists

Career	1 vs Grambling State (12/19/15)
ACC	N/A

Blocks

Career N/A ACC N/A

Steals

1 vs Arkansas-Pine Bluff (12/5/15) Career ACC N/A

Year	GP-	GS	Min-	Avg.	FGM-I	GA -Pct.	3FG-	FGA -Pct.	FTM-F	TA -Pct.	Off. D	ef. F	leb-	Avg.	Α	то	Blk	Stl	TP	Avg.
2015-16	8	1	35	4.4	2	10 .200	1	8 .125	0	0 .000	2	0	2	0.3	1	2	0	1	5	0.6
2016-17	8	0	27	3.4	1	8 .125	1	8 .125	0	0 .000	0	1	1	0.1	0	0	0	0	3	0.4
TOTAL	16	1	62	3.9	3	18.167	2	16 .125	0	0.000	2	1	3	0.2	1	2	0	1	8	0.5

KHADIM SY

Freshman • Forward • 6-10 • 240 Dakar, Senegal • Oak Hill Academy

											c
Opponent MAINE	Min 15	FG-A-% 3-4-,750	3FG-A-% 0-0000	FT-A-% 0-0000	O-D-T 0-4-4	A 0	TO 0	Blk 3	Stl 0	Pts 6	
HIGH POINT	17	6-9667	0-0000	2-4500	4-2-6	1	1	1	0	14	
VMI	17	3-5600	0-0000	2-4500	4-2-0 0-2-2	0	1	1	0		
						-				6	
vs. New Mexico#	16	2-4500	0-0000	0-0000	4-6-10	0	1	0	0	4	
vs. Texas A&M#	9	1-2500	0-0000	0-0000	1-2-3	0	0	0	0	2	
vs. Nebraska#	11	0-2000	0-0000	0-0000	1-1-2	0	0	0	0	0	
at Michigan%	13	4-5800	0-0000	0-1000	2-2-4	0	2	0	1	8	
UMES	14	3-5600	0-0000	1-2500	1-3-4	2	2	2	0	7	
MISSISSIPPI	10	3-3-1.000	0-0000	0-0000	1-0-1	0	2	1	0	6	
THE CITADEL	15	6-6-1.000	1-1-1.000	1-2500	1-3-4	0	1	2	2	14	
CHARLESTON SOUTHERN		1-3333	0-0000	4-7571	2-2-4	1	1	2	0	6	
UMBC	10	0-1000	0-0000	0-0000	1-2-3	0	2	0	0	0	
DUKE	9	1-4250	0-0000	0-0000	2-4-6	0	0	1	0	2	
at NC State			Did Not Play								
at Florida State											
SYRACUSE											
NOTE DAME											
GEORGIA TECH											
at Clemson											
at North Carolina											
BOSTON COLLEGE											
at Virginia											
at Miami											
VIRGINIA											
at Pittsburgh											
at Louisville											
CLEMSON											
at Boston College											
MIAMI											
WAKE FOREST											

- Wooden Legacy (Fullerton, Calif.) ^ - Wooden Legacy (Fullerton, Calif.) % - Big 10/ACC Challenge;

2016-17: Has started every game this season ... Blocked three shots in the win over Maine ... Scored 14 points and had six rebounds in the win over High Point ... Grabbed a career-high 10 rebounds in 16 minutes of action in the win over New Mexico ... Scored eight points in 13 minutes in the win at Michigan ... Tied a career-high with 14 points in the win over The Citadel ... Also had four rebounds and a career-high two steals ... Missed the NC State game after injuring his right ankle in the afternoon shoot around.

CAREER HIGHS

Points

Career 14, 2x, last vs The Citadel (12/17/16) ACC 2 vs Duke (12/31/16)

Minutes Played

Career 18 vs CSU (12/20/16) ACC 9 vs Duke (12/31/16)

Field Goals Made

Career 6, 2x, last vs The Citadel (12/17/16) ACC 1 vs Duke (12/31/16)

Field Goal Attempts

Career 9 vs High Point (11/15/16) ACC 4 vs Duke (12/31/16)

3-PT Field Goals Made

Career 1 vs The Citadel (12/17/16) ACC N/A

3-PT Field Goal Attempts

Career 1 vs The Citadel (12/17/16) ACC N/A

Free Throws Made

Career 4 vs CSU (12/20/16) ACC N/A

Free Throw Attempts

Career 7 vs CSU (12/20/16) ACC N/A

Rebounds

Career 10 vs New Mexico (11/24/16) ACC 6 vs Duke (12/31/16)

Assists

Career 2 vs UMES (12/7/16) ACC N/A

Blocks

Career 3 vs Maine (11/11/16) ACC 1 vs Duke (12/31/16)

Steals

Career 2 vs The Citadel (12/17/16) ACC N/A

Year	GP-GS	Min-Avg.	FGM-FGA -Pct.	3FG-FGA -Pct.	FTM-FTA -Pct.	Off. Def. Reb-Avg.	ΑΤΟ	Blk Stl	TP Avg.
2016-17	13 13	170 13.1	33 53 .623	1 1 1.000	8 16 .500	20 33 53 4.1	4 13	13 3	75 5.8



TYRIE JACKSON

Freshman • Guard • 6-1 • 205 Tifton, Ga. • Tift County



Opponent MAINE HIGH POINT

VMI

UMES

UMBC DUKE

vs. New Mexico# vs. Texas A&M# vs. Nebraska# at Michigan% MISSISSIPPI THE CITADEL CHARLESTON SOUTHERN at NC State at Florida State SYRACUSE NOTE DAME GEORGIA TECH at Clemson at North Carolina **BOSTON COLLEGE** at Virginia at Miami VIRGINIA at Pittsburgh at Louisville CLEMSON at Boston College MIAMI WAKE FOREST

Min

FG-A-%

3FG-A-% FT-A-% O-D-T A TO Blk Sti Pts Did Not Play Did Not Play

- Wooden Legacy (Fullerton, Calif.) ^ - Wooden Legacy (Fullerton, Calif.) % - Big 10/ACC Challenge;

2016-17: Has not appeared in a game this season.

CAREER HIGHS

Points N/A Career ACC N/A

Minutes Played Career N/A ACC N/A

Field Goals Made N/A Career ACC N/A

Field Goal Attempts Career N/A ACC N/A

3-PT Field Goals Made

N/A Career ACC N/A

3-PT Field Goal Attempts

Career N/A ACC N/A

Free Throws Made

Career N/A ACC N/A

Free Throw Attempts

Career N/A ACC N/A

Rebounds

Career N/A ACC N/A

Assists Career

N/A ACC N/A

Blocks Career N/A ACC

N/A

Steals

N/A Career ACC N/A



2016-17: Must sit out the 2016-17 season due to transfer rules.



2016-17: Must sit out the 2016-17 season due to transfer rules.

THE STAT CREW SYSTEM Virginia Tech Combined Team Statistics (as of Jan 04, 2017) All games

RECORD:	OVERALL	HOME	AWAY	NEUTRAL
ALL GAMES	12-2	9-0	1-1	2-1
CONFERENCE	1-1	1-0	0-1	0-0
NON-CONFERENCE	11-1	8-0	1-0	2-1

					Total		3-Poir	nt	F-Thro	w		Rebou	inds									
##	Player	gp-gs	min	avg	fg-fga	fg%	3fg-fga	3fg%	ft-fta	ft%	off	def	tot	avg	pf	dq	а	to	blk	stl	pts	avg
32	Zach LeDay	14-1	407	29.1	76-153	.497	5-20	.250	68-90	.756	39	64	103	7.4	35	0	21	19	14	9	225	16.1
13	Ahmed Hill	14-14	428	30.6	68-147	.463	40-90	.444	37-51	.725	6	44	50	3.6	35	1	24	15	3	6	213	15.2
05	Justin Robinson	14-14	443	31.6	47-113	.416	21-54	.389	47-61	.770	12	38	50	3.6	34	1	65	37	1	10	162	11.6
15	Chris Clarke	14-14	382	27.3	60-95	.632	3-9	.333	35-56	.625	16	91	107	7.6	29	0	53	27	4	20	158	11.3
04	Seth Allen	14-0	372	26.6	59-107	.551	16-37	.432	16-29	.552	2	32	34	2.4	22	0	49	38	2	9	150	10.7
10	Justin Bibbs	14-14	383	27.4	39-101	.386	25-60	.417	12-12	1.000	4	33	37	2.6	31	0	21	15	2	5	115	8.2
02	Khadim Sy	13-13	170	13.1	33-53	.623	1-1	1.000	8-16	.500	20	33	53	4.1	22	0	4	13	13	3	75	5.8
42	Ty Outlaw	14-0	166	11.9	19-46	.413	17-39	.436	5-6	.833	3	29	32	2.3	21	0	2	7	3	3	60	4.3
22	Johnny Hamilton	3-0	21	7.0	4-4	1.000	0-0	.000	3-6	.500	3	1	4	1.3	3	0	0	0	1	2	11	3.7
33	Matt Galloway	8-0	27	3.4	1-8	.125	1-8	.125	0-0	.000	0	1	1	0.1	3	0	0	0	0	0	3	0.4
14	Greg Donlon	2-0	1	0.5	0-1	.000	0-0	.000	0-0	.000	0	0	0	0.0	0	0	0	0	0	0	0	0.0
	Team										18	21	39					1				
	Total	14	2800		406-828	.490	129-318	.406	231-327	.706	123	387	510	36.4	235	2	239	172	43	67	1172	83.7
	Opponents	14	2800		371-877	.423	98-320	.306	148-215	.688	144	347	491	35.1	288	-	168	194	50	68	988	70.6

TEAM STATISTICS	VT	OPP
SCORING	1172	988
Points per game	83.7	70.6
Scoring margin	+13.1	-
FIELD GOALS-ATT	406-828	371-877
Field goal pct	.490	.423
3 POINT FG-ATT	129-318	98-320
3-point FG pct	.406	.306
3-pt FG made per game	9.2	7.0
FREE THROWS-ATT	231-327	148-215
Free throw pct	.706	.688
F-Throws made per game	16.5	10.6
REBOUNDS	510	491
Rebounds per game	36.4	35.1
Rebounding margin	+1.4	-
ASSISTS	239	168
Assists per game	17.1	12.0
TURNOVERS	172	194
Turnovers per game	12.3	13.9
Turnover margin	+1.6	-
Assist/turnover ratio	1.4	0.9
STEALS	67	68
Steals per game	4.8	4.9
BLOCKS	43	50
Blocks per game	3.1	3.6
ATTENDANCE	64237	39356
Home games-Avg/Game	9-7137	2-13083
Neutral site-Avg/Game	-	3-4397
Score by Periods 1st	2nd Totals	
Virginia Tech 545	627 1172	
Opponents 455	533 988	

_	Date	Opponent		Score	Att.
	11/11/16	MAINE	W	80-67	9567
	11/15/16	HIGH POINT	W	99-73	6428
	11/19/16	VMI	W	88-72	7714
	11/24/16	vs New Mexico	W	92-72	3816
	11/25/16	vs Texas A&M	L	65-68	5153
	11/27/16	vs Nebraska	W	66-53	4221
	11/30/16	at Michigan	W	73-70	9981
	12/07/16	MD. EASTERN SHORE	W	75-59	7068
	12/11/16	OLE MISS	W	80-75	7522
	12/17/16	THE CITADEL	W	113-71	5664
	12/20/16	CHARLESTON SOUTHERN	W	87-59	5249
	12/28/16	UMBC	W	87-70	5458
*	12/31/16	DUKE	W	89-75	9567
*	01/04/17	at NC State	L	78-104	16185

* - Conference game

THE STAT CREW SYSTEM Virginia Tech Combined Team Statistics (as of Jan 04, 2017) Conference games

RECORD:	OVERALL	HOME	AWAY	NEUTRAL
ALL GAMES	1-1	1-0	0-1	0-0
CONFERENCE	1-1	1-0	0-1	0-0
NON-CONFERENCE	0-0	0-0	0-0	0-0

					Tota	I	3-Poi	nt	F-Thr	ow	I	Rebou	nds									
##	Player	gp-gs	min	avg	fg-fga	fg%	3fg-fga	3fg%	ft-fta	ft%	off	def	tot	avg	pf	dq	а	to	blk	stl	pts	avg
13	Ahmed Hill	2-2	69	34.5	11-26	.423	6-14	.429	6-9	.667	1	3	4	2.0	7	0	4	3	0	0	34	17.0
15	Chris Clarke	2-2	48	24.0	10-17	.588	0-1	.000	8-14	.571	2	8	10	5.0	5	0	7	5	0	3	28	14.0
32	Zach LeDay	2-1	68	34.0	8-17	.471	3-6	.500	8-13	.615	4	9	13	6.5	5	0	2	2	2	1	27	13.5
05	Justin Robinson	2-2	66	33.0	9-18	.500	4-7	.571	5-7	.714	1	6	7	3.5	7	1	12	5	0	3	27	13.5
10	Justin Bibbs	2-2	55	27.5	7-14	.500	5-8	.625	2-2	1.000	0	7	7	3.5	5	0	3	3	1	2	21	10.5
04	Seth Allen	2-0	53	26.5	8-14	.571	0-1	.000	3-5	.600	0	2	2	1.0	4	0	7	8	0	0	19	9.5
42	Ty Outlaw	2-0	31	15.5	3-6	.500	3-6	.500	0-0	.000	0	3	3	1.5	4	0	1	3	1	2	9	4.5
02	Khadim Sy	1-1	9	9.0	1-4	.250	0-0	.000	0-0	.000	2	4	6	6.0	3	0	0	0	1	0	2	2.0
33	Matt Galloway	1-0	1	1.0	0-0	.000	0-0	.000	0-0	.000	0	0	0	0.0	1	0	0	0	0	0	0	0.0
	Team										4	2	6									
	Total	2	400		57-116	.491	21-43	.488	32-50	.640	14	44	58	29.0	41	1	36	29	5	11	167	83.5
	Opponents	2	400		69-131	.527	11-33	.333	30-46	.652	25	56	81	40.5	41	-	29	28	11	16	179	89.5

TEAM STATISTICS			VT	OPP
SCORING			167	179
Points per game			83.5	89.5
Scoring margin			-6.0	-
FIELD GOALS-ATT			57-116	69-131
Field goal pct			.491	.527
3 POINT FG-ATT			21-43	11-33
3-point FG pct			.488	.333
3-pt FG made per game	9		10.5	5.5
FREE THROWS-ATT			32-50	30-46
Free throw pct			.640	.652
F-Throws made per gar	ne		16.0	15.0
REBOUNDS			58	81
Rebounds per game			29.0	40.5
Rebounding margin			-11.5	-
ASSISTS			36	29
Assists per game			18.0	14.5
TURNOVERS			29	28
Turnovers per game			14.5	14.0
Turnover margin			-0.5	-
Assist/turnover ratio			1.2	1.0
STEALS			11	16
Steals per game			5.5	8.0
BLOCKS			5	11
Blocks per game			2.5	5.5
ATTENDANCE			9567	16185
Home games-Avg/Gam	е		1-9567	1-16185
Neutral site-Avg/Game			-	0-0
Score by Periods	1st	2nd	Totals	
Virginia Tech	77	90	167	
Opponents	86	93	179	

_	Date	Opponent		Score	Att.
*	12/31/16	DUKE	W	89-75	9567
*	01/04/17	at NC State	L	78-104	16185

* - Conference game

THE STAT CREW SYSTEM Virginia Tech Team Game-by-Game Comparison (as of Jan 04, 2017) All games

Opponent	1st	2nd	Score	Mar	Total FG	FG Pct	3-Pointers	3FG Pct	Free Throws	FT Pct	Rebo	unds	Assist	T/Over	Block	Steal	Fouls
MAINE	39/29	41/38	80-67	+13	30-66/24-67	.455/.358	7-23/9-30	.304/.300	13-17/10-14	.765/.714	44/36	+8	14/11	10/11	3/1	3/2	11/17
HIGH POINT	60/34	39/39	99-73	+26	37-66/23-52	.561/.442	12-30/9-23	.400/.391	13-23/18-26	.565/.692	37/31	+6	24/10	9/14	3/1	8/4	22/20
VMI	44/34	44/38	88-72	+16	33-55/26-59	.600/.441	7-17/9-24	.412/.375	15-29/11-15	.517/.733	34/28	+6	19/17	12/12	4/3	2/4	19/25
New Mexico	44/36	48/36	92-72	+20	31-62/26-58	.500/.448	11-24/4-14	.458/.286	19-20/16-21	.950/.762	35/31	+4	20/11	8/11	3/4	6/2	21/22
Texas A&M	38/25	27/43	65-68	(3)	22-60/30-65	.367/.462	11-28/5-19	.393/.263	10-13/3-8	.769/.375	30/49	(19)	12/17	7/13	2/5	4/4	13/13
Nebraska	23/26	43/27	66-53	+13	21-50/17-57	.420/.298	8-18/4-21	.444/.190	16-22/15-18	.727/.833	38/37	+1	15/8	17/14	3/4	3/9	19/20
Michigan	30/39	43/31	73-70	+3	24-46/28-59	.522/.475	6-14/10-27	.429/.370	19-21/4-7	.905/.571	28/26	+2	8/11	14/9	1/1	4/3	17/21
MD. EASTERN SHORE	38/16	37/43	75-59	+16	26-57/24-51	.456/.471	8-26/8-19	.308/.421	15-19/3-5	.789/.600	34/25	+9	19/17	10/15	3/3	5/4	11/18
OLE MISS	33/32	47/43	80-75	+5	26-56/29-67	.464/.433	10-26/8-27	.385/.296	18-30/9-11	.600/.818	33/40	(7)	18/11	13/16	1/4	5/0	15/22
THE CITADEL	40/44	73/27	113-71	+42	42-69/28-76	.609/.368	11-18/10-37	.611/.270	18-26/5-10	.692/.500	52/28	+24	30/11	17/18	5/4	5/12	12/22
CHARLESTON SOUTHERN	39/27	48/32	87-59	+28	25-60/22-66	.417/.333	6-23/5-22	.261/.227	31-37/10-19	.838/.526	43/40	+3	10/7	12/17	4/5	5/2	17/28
UMBC	40/27	47/43	87-70	+17	32-65/25-69	.492/.362	11-28/6-24	.393/.250	12-20/14-15	.600/.933	44/39	+5	14/8	14/16	6/4	6/6	17/19
DUKE	47/31	42/44	89-75	+14	32-58/28-67	.552/.418	8-13/5-16	.615/.313	17-26/14-22	.654/.636	33/41	(8)	18/8	9/11	4/5	3/5	19/20
NC State	30/55	48/49	78-104	(26)	25-58/41-64	.431/.641	13-30/6-17	.433/.353	15-24/16-24	.625/.667	25/40	(15)	18/21	20/17	1/6	8/11	22/21

Note: Game totals are displayed in the format TEAM/OPPONENT for each category

THE STAT CREW SYSTEM Virginia Tech Points-Rebounds-Assists (as of Jan 04, 2017) All games

				02	04	05	10	13	14	15
Opponent	Date	Score		SY,KHADIM	ALLEN,SETH	ROBINSON,J	BIBBS,JUST	HILL,AHMED	DONLON, GRE	CLARKE,CHR
MAINE	11/11/16	80-67	W	6-4-0	8-1-2	13-6-4	6-2-3	14-3-1	DNP	12-9-2
HIGH POINT	11/15/16	99-73	W	14-6-1	17-5-5	5-4-4	7-3-3	20-3-4	DNP	9-5-6
VMI	11/19/16	88-72	W	6-2-0	15-1-5	6-5-6	13-2-1	6-0-0	DNP	13-7-5
vs New Mexico	11/24/16	92-72	W	4-10-0	7-0-0	22-4-8	13-1-2	18-2-3	DNP	8-9-4
vs Texas A&M	11/25/16	65-68	L	2-3-0	10-2-2	14-1-5	2-1-2	18-5-0	DNP	3-9-3
vs Nebraska	11/27/16	66-53	W	0-2-0	9-4-4	8-4-5	8-3-0	12-1-1	DNP	7-4-1
at Michigan	11/30/16	73-70	W	8-4-0	10-2-1	11-0-4	10-3-0	7-4-0	DNP	9-6-3
MD. EASTERN SHORE	12/07/16	75-59	W	7-4-2	11-3-8	12-3-2	10-4-1	4-4-2	DNP	5-8-3
OLE MISS	12/11/16	80-75	W	6-1-0	9-2-3	6-2-6	9-2-1	20-9-3	DNP	12-5-5
THE CITADEL	12/17/16	113-71	W	14-4-0	6-1-6	14-5-6	14-3-3	22-8-4	DNP	13-12-10
CHARLESTON SOUTHERN	12/20/16	87-59	W	6-4-1	12-5-2	12-4-2	0-3-0	20-2-1	0-0-0	17-11-2
UMBC	12/28/16	87-70	W	0-3-0	17-6-4	12-5-1	2-3-2	18-5-1	0-0-0	22-12-2
DUKE	12/31/16	89-75	W	2-6-0	14-1-5	14-5-7	18-1-1	17-3-2	DNP	13-6-2
at NC State	01/04/17	78-104	L	DNP	5-1-2	13-2-5	3-6-2	17-1-2	DNP	15-4-5

				22	32	33	42
Opponent	Date	Score		HAMILTON,J	LEDAY,ZACH	GALLOWAY,M	OUTLAW,TY
MAINE	11/11/16	80-67	W	0-0-0	20-12-2	0-0-0	1-3-0
HIGH POINT	11/15/16	99-73	W	9-3-0	12-5-1	0-0-0	6-2-0
VMI	11/19/16	88-72	W	DNP	23-12-2	0-0-0	6-2-0
vs New Mexico	11/24/16	92-72	W	2-1-0	16-3-2	0-0-0	2-3-1
vs Texas A&M	11/25/16	65-68	L	DNP	8-5-0	DNP	8-1-0
vs Nebraska	11/27/16	66-53	W	DNP	19-9-4	DNP	3-2-0
at Michigan	11/30/16	73-70	W	DNP	18-6-0	DNP	0-2-0
MD. EASTERN SHORE	12/07/16	75-59	W	DNP	23-6-1	DNP	3-1-0
OLE MISS	12/11/16	80-75	W	DNP	15-7-0	DNP	3-1-0
THE CITADEL	12/17/16	113-71	W	DNP	16-9-1	0-0-0	14-7-0
CHARLESTON SOUTHERN	12/20/16	87-59	W	DNP	14-7-2	3-1-0	3-5-0
UMBC	12/28/16	87-70	W	DNP	14-9-4	0-0-0	2-0-0
DUKE	12/31/16	89-75	W	DNP	11-7-0	DNP	0-2-1
at NC State	01/04/17	78-104	L	DNP	16-6-2	0-0-0	9-1-0

Official Basketball Box Score — Game Totals — Pinal Statistics Maine va Virginia Tech 11/11/16 9:00 PM at Cassell Collesum, Bincksburg, Va.

			Total	3-Ptz			-								
4	Player		FG-FGA	FG-FGA	FT-FTA	Off	Def	Tot	PF	TP		то	15k	33	Min
13	Aaron Calote	٠	2-10	0-6	3-3	o	1	1	۰	7	2	٥	Ö	0	31
12	Austin Howard		3-8	2-4	0-0	0	3	3	0	8	0	1	0	0	24
10	Was Nyars	•	6-13	Z-3	4-6	1	7	8	z	18	z	1	0	0	37
21	Ilker Er		2-10	2-6	2-3	0	3	3	5	8	0	2	0	0	20
80	Vincent Eze	•	1-2	0-0	0-0	0	3	3	5	2	0	1	0	0	10
80	Andrew Fleming		3-7	0-1	0-0	0	3	3	2	6	1	3	1	0	26
18	Ryan Bernetein	_	1-Z	0-0	0-0	1	1	Z	1	Z	Z	0	0	1	11
14	Marko Pirovic		1-4	0-3	1-2	0	-4	- 4	2	3	0	2	0	0	21
5	Danny Evans		0-3	0-2	0-0	1	3	- 4	0	0	з	0	0	0	14
23	Jaguan Mckennon		3-6	1-3	0-0	0	1	1	0	7	1	1	0	1	8
82	Dennis Ashley		2-2	2-2	0-0	Ø	0	o	0	-6	o	0	Ø	0	3
-	Team					-4	0	-4							
_	Totals		24-67	9-30	10-14	7	29	36	17	67	11	11	1	z	200

376 % 1st Haft 3-11 27.3% 2ad haft 6-19 31.6% Game: 9-30 30.0% IT % 1st Haft 6-5 75.0% 2ad haft 4-6 66.7% Game: 10-14 71.4%

Total 3-Ma

Virginia Tech 80 + 1-0

		10CM	3-140	-		0001	1050							
**	Player	FG-FGA	FG-FGA	FT-FTA	Off	Def	Tot	PF	TP		то	Ble	SH	Min
82	Khadim Sy .	3-4	0-0	0-0	0	- 4	- 4	0	- 6	0	0	3	0	15
05	Justin Robinson •	4-8	1-4	4-6	1	5	6	2	13	-4	2	0	1	27
30	Justin Bibbs •	2-11	Z-5	0-0	1	1	Z	1	6	з	1	0	0	31
13	Ahmed Hill •	5-11	3-6	1-1	0	3	3	1	14	1	1	0	0	30
35	Chris Clarke *	4-5	1-1	3-4	0	9	9	3	12	2	2	0	1	24
04	Seth Allen	4-7	0-2	0-0	0	1	1	1	8	2	1	0	1	24
22	Johnny Hamilton	0-0	0-0	0-0	0	0	0	0	0	0	0	0	0	3
32	Zach LeDay	8-13	0-1	4-4	5	7	12	0	20	2	2	0	0	26
33	Matt Galloway	0-2	0-2	0-0	0	-0	0	0	Ð	0	0	0	0	5
42	Ty Outlaw	0-5	0-2	1-2	1	2	3	3	1	0	1	0	0	15
	Team				0	- 4	- 4							
	Totals	30-66	7-23	13-17	8	36	44	11	80	14	10	3	з	200
R	% 1st Half: 15-31 48.4% 2s	dhalf: 12	-35 42.5	1% Gan	ne: J	30-64	5 45	5%					i	Deschall
34	% Lat Hal': 4-11 36.4% 2n	dhalf: 3	12 25.4	Ph Gan	-	7-23	30	4%					- 6	abounds
- FI	1% 1stHall: 5-6 83.3% Zr	dhaff:ð	11 72.3	W Gan	NE: 3	13-13	/ 76	576						2,1

Balancerte

Dificials: Roger Agens, Justin Parterfield, Scott Arbogest Technical Jouls: Maine-None, Virginia Tech-None.

Score by periods	3.00	2md	Total
Naire	29	38	67
Virginia Tech	39	41	80

icial Bastethall Box Score — Game Totala — Final Statistics VHII vs. Vinginia Tesch 11/1916 7.55 PH at Causell Colorum, Blackalorg, Va. Official Basket



			Total	3-Ptr		Re	bour	da .							
**	Player		FG-FGA	FG-FGA	FT-FTA	OIF	Def	Tot	PF	TP		TO	Bk	31	Min
8	Adrian Rich	•	3-5	2-4	2-2	0	1	1	z	10	4	1	0	1	25
95	Fred Iruafemi	- 1	3-4	0-0	0-0	1	1	2	4	6	2	1	1	2	19
LF	Trey Chapman	•1	5-12	0-2	0-0	Z	4	6	- 4	10	0	-4	1	1	37
22	Q3 Peterson	•	9-20	3-7	8-10	2	6	8	1	29	6	1	0	0	38
36	Julian Eleby	•	3-7	1-5	0-1	0	3	3	2	7	4	1	0	0	34
00	Austin Vereen		0-1	0-1	0-0	0	0	0	1	0	0	0	0	0	-4
Ō£.	Keith Smith		1-3	1-Z	0-0	0	0	0	3	3	0	1	1	0	14
02	Garrett Gilkeson		2-4	2-3	1-1	0	1	1	0	7	1	0	0	0	12
64	Chuchu Enechionyia	1	0-0	0-0	0-0	0	0	0	0	Ö	0	0	0	0	1
21	Armani Branch	1	0-1	0-0	0-0	1	0	1	2	0	0	0	0	0	7
24	Will Miller		0-Z	0-0	0-1	1	1	2	4	0	0	2	0	0	7
25	Tyler Creammer	1	0-0	0-0	0-0	0	0	0	2	0	0	1	0	0	2
	Team					2	2	- 4	-					_	
	Totals	Т	26-59	9-24	11-15	9	19	28	25	72	17	12	з	- 4	200
民族	% Ist Half 5-13 28.5% 2	Ind	halfs 4	28 46.4 11 36.4 11 72.3	NL Gar NL Gar	Me l	9-24 11-1	30	196						Anaditad absund 1,1

Virginia Tech B8 + 3-0

VMI 72 • 1-2

			l o Cal	3-96		Ras	baur	ds .							
*	Player		FG-FGA	FG-FGA	FT-FTA	off	Def	Tot	PF	TP		то	Bk	5 8	Min
2	Khedim Sy	•	3-5	0-0	0-0	0	2	Z	2	6	0	1	1	0	13
25	Justin Robinson		1-5	1-3	3-5	1	4	5	4	6	6	3	0	1	26
UÐ.	Justin Ribbs	•	5-7	3-5	0-0	0	2	2	2	13	1	3	0	0	37
3	Ahmed Hill		2-6	1-4	1-3	0	0	0	-4	6	0	0	0	0	19
8	Chris Clarke		6-9	0-2	1-2	1	6	7	3	13	5	3	1	1	36
14	Seth Allen		7-9	0-0	1-5	0	1	1	3	15	5	2	0	0	29
	Zach LeDay		7-11	0-0	9-14	3	9	12	1	23	2	0	1	ō	31
18	Matt Galloway		0-0	0-0	0-0	0	0	0	Ô	0	0	0	ō	0	1
				2-3	0-0	0	2	2	0	6		0	1	0	8
2	Ty Outlaw		2-3	Z-3	0.0			- 41							
2	Ty Outlaw Team		2-3	2-3	0-0	3	0	3			Ŭ			Ŭ	
R	Team Totals 5 1st Heff 17-30 S6.		33-55 dhalf: 10	7-17	15-29	3 8	0 26	3 34	19	88	_	12	4	2	200
	Team Totals 5 tactivit: 17 30 56. 5 tactivit: 2-6 33.	1% 2n 7% 2n d Stylen	33-55 d half: 10 d half: 5 d half: 7 n, Tony C	7-17 -11 45.3 -17 41.3	15-29	3 8	0 26 13 52 7-17	3 34 5 60 41	19 .8%		_	_	_	2	200
	Team Totals 5 tat Half: 17:00 S6.1 5 tat Half: 2-6 20.1 5 tat Half: 8-12 66.1 Sals: Tim Hestor, Raymon Nical Route: VHI Hore, Vi	1% 2m 7% 2m d Styon rginia Te	33-55 d half: 10 d half: 5 d half: 7 n, Tony Cl sch-None.	7-17 -11 45.3 -17 41.3	15-29	3 8 me: 3	0 26 3 52 7-17 15-25	34	19	88	19	12	4	2	200
	Team Totals 5 totals 5 total: 5 total:	1% 2m 7% 2m d Styon rginia Te	33-55 d half: 10 d half: 5 d half: 7 s, Tony C s, Tony C s, Tony C	7-17 25 644 11 453 17 413	15-29	3 8 me: 3	0 26 13 52 7-17	34	19 .8%	88	19	12	4	2	200

Largest lead - Well by 6 Set 17:00, VT by 20 2nd-13:60. Viel led for 10:24, VT bei for 27:58, Game was their for 01:38.

14	ph Point 73 = 1-1													
	Player		Total FG-FGA	3-Ptr FG-FGA	FT-FTA	Rebea	eds E Tuti	PF	TP		то	84	ad	Mir
	WRIGHT, Jamal	•	4-10	2-6	2-2	0 3		3	12	4	3	0	2	21
	FOX, Andre		9-16	4-6	1-2	0 2		0	23	1	3	0	0	31
ł	LINDAUER, Anthony	٠	0-4	0-3	4-4	0 0		1	4	3	2	0	0	2
	MADISON, Ricky	1	0-0	0-0	0-0	1 4		4	0	1	2	0	0	18
	BOWMAN JR, Miles WHITE, Austin		5-10	1-1	6-7	2 8 0 2		1	17	0	1	0	1	33
ï	WILLIAMS, Jalen		2-5	0-2	1-3	ŏ õ	Ô	1	ŝ	ö	2	ö	ĭ	ĩ.
	THOMPSON, Tarique		2-3	1-1	2-2	0 2	2	5	7	1	0	0	0	14
	VARGO, Luke		0-Z	0-2	0-2	0 4	- 4	2	0	0	0	1	0	1
1	THOMAS JR, CLIFF		0-0	0-0	2-4	0 2		0	2	0	0	0	0	-
	WHITEHEAD, Jordan Team		0-0	0-0	0-0	0 0		0	0	•	1	0	۰	-
	Totals	-	23-52	9-23	18-26		31	20	73	10	14	1	4	20
	: % 12 ний; 10-26 38.5% % 12 ний; 3-9 32.6% % 12 ний; 9-13 68.2% ginia Tech 99 + 2-0 Раум	216	Total	3-Pb	P6 Gar	Rebou Off Def	nds .	2% .1% .2%	19		10	Bk	94	4,1 Mi
	Khadim Sy	•	6-9	0-0	2-4	4 2		3	14	1	1	1	0	1
	Justin Robinson		2-6	0-4	1-1	1 3		4	5	4	2	0	1	2
	Justin Bibbs Abmed Hill	-	Z-6 7-12	1-4	2-2 0-2	0 3		3	7	3	0	0	0	25
ï	Chris Clarke		3-4	0-0	3-5	1 4		ż	- 9	6	2	0	1	21
	Seth Allen		6-10	3-4	2-2	0 5		1	17	5	3	1	1	25
	Johnny Hamilton		4-4	0-0	1-4	2 1		z	9	0	0	1	z	19
	Zach LeDay		5-8	0-1	2-3	0 5		3	12	1	0	0	1	2
			0-3	0-3	0-0	0 0	0	1	0	۰	0	o	0	
	Matt Galloway				0.0	0 0		100		- 10		- 194 -	- 64	
	Ty Outlaw Team Totals 5 totilaf: 23 32 71.95 5 totilaf: 8-14 57.35 5 totilaf: 6-9 66.75	2m 2m 2m	2-4 37-66 half: 14 half: 4 half: 7	2-3 12-30 34 41.3 15 254 14 504	- Ti Gar	ne: 37-6	2	22	6 99	24	9	3	0	200
	Ty Outlaw Team Totals Is tar Italii 23 32 71.5% Is tar Italii 24 71.5% Is tar I	2n 2n 2n Vrg 141 34 60	2-4 37-66 thalf: 14 thalf: 4 thalf: 7 Clarence / inia Tech 2nd Tr 39 7 39 5	2-3 12-30 34 41.3 15 25.0 14 50.0 Armstroeg Rone.	13-23 The Gar The Gar	1 0 9 28	2	22 .1% .5% .5%	99 07	24	9	3	B	200
	Ty Outlaw Team Totals Is take 123 32 21.3% Is take 123 32 21.3% Is take 124 32 32 21.3% Is take 124 32 32 21.3% Is take 124 32 32 32 32 32 32 32 32 32 32 32 32 32	2m 2m 2m 2m 2m 2m 2m 2m 2m 2m 2m 2m 2m 2	2-4 37-66 half: 14 half: 24 half: 7 Clarence / inia Tech 3red Tr 39 3 39 5 607. a wested	2-3 12-30 34-41.3 15-25.4 14-50.4 Armstroeg Rone. 1/3 99	13-23 TL Gan TL Gan	1 0 9 28 ne: 37 6 ne: 12-3 ne: 13-2 Pet SP SP SP SP SP SP SP SP SP SP SP SP SP	2 1 37 6 56 0 40 3 56	22 Januar	99 07 17 4 3 3	24	9	3	B	20
	Ty Outlaw Team Totals Issue 145 23 32 71.5% Is take 145 23 32 71.5% Is take 145 14 52.1% Issue 145 14 52.1\% Issue 145 145 145 145 145 145 145 145	2m 2m 2m 2m 2m 2m 2m 2m 2m 2m 2m 2m 2m 2	2-4 37-66 Ihalf: 14 Ihalf: 4 Ihalf: 7 Claveron a inia Tech 2nd Tr 39 3 39 5 607. In wes tool Satethal New 1 5 1:30 1	2-3 12-30 34 41.3 15 25.4 14 50.4 None. 14 50.4 None. 13 99 Her (0:17. Bes Scom Heradico PH at Tr 3-Ptr	13-23 The Gan The Gan	1 0 9 28 ne: 37 6 ne: 13 2 ne: 13 2 Pei site VT Totals – F	2 1 37 2 37 2 3 3 3 3 3 3 3 3 3 3 3 3 3 3 3	22 Jrs Jrs Jrs Jrs Jrs Jrs Jrs Jrs Jrs Jrs	99 0 7/ 3 tore d calif.	24 0 (1	9	3		10
	Ty Outlaw Team Totals Is tar total S to a traffic 23 to 21.5% Is tar total S to a total S to a total S to a total S to	2nx 2nx 2nx Vrg 141 34 60 34 60 60 60 60 60 60 60 60 60 60 60 60 60	2-4 37-66 5 half: 14 6 half: 4 1 half: 7 6 half: 7 6 half: 7 7 7 half: 7 7 7 half: 7 7 7 7 7 7 7 7 7 7 7 7 7 7 7 7 7 7 7	2-3 12-30 34-41.3 14-50.4 14-50.4 14-50.4 73 99 Here (0:17. Best Score PH-at T 3-Ptr rc2-rc34	13-23 TL Gan TL	1 0 9 28 ne: 37 0 ne: 13 2 ne: 13 2 Ne: 13 2 VT Totala – f inia Te m (Ful Rebou	2 1 37 2 SZ 0 40 3 SZ mas cha larta	22 175 175 175 175 175 175 175 175 175 175	99 07 77 33 cel d cel d cel d	24	9 34 11 11	3 6 1 2 3		200
	Ty Outlaw Toarn Totals Is tar tuff: 23 32 71.3% Is tuff: 24 71.3% Is	2m 2m 2m 2m Virg 34 34 60 32 404 60 60 60 60 60 60 60 60 60 60 60 60 60	2-4 37-66 half: 14 half: 2 half: 7 Clavence / inis Tech 239 2 39 2 39 2 607. was ted New 1 5 1:30 1 Tabel FG-FGA 8-13	2-3 12-30 34-41.3 15-25.4 14-50.4 14-50.4 Rene. 14-50.4 73-99 Hercice- PH-at Tr 3-Ptr FG-FGA 0-1	13-23 The Gar The Gar	1 0 9 28 me: 37 6 me: 13 2 me: 14 2 me: 12 2 me:	2 1 37 4 56 0 40 3 56 0 40 1 1 1 1 1 1 1 1 1 1 1 1 1 1 1 1 1 1 1	22 375 375 375 375 375 375 375 375	99 07 17 13 20 20 20 20 20 20 20 20 20 20 20 20 20	24 0 c wd	9 2M 11 11 10 1	3 6 1 1 2		200 1,2 1,2 1,2 1,2 1,2 1,2 1,2 1,2 1,2 1,2
	Ty Outlaw Team Totals Is take 145 23 22 71.5% Is take 146 23 22 71.5% Is take 146 23 22 71.5% Is take 146 24 23 22 71.5% Is take 146 24 24 24 24 24 24 24 24 24 24 24 24 24	2m 2m 2m 2m Ving 34 60 34 60 34 60 34 60 34 60 34 60 34 60 34 60 34 60 34 60 34 60 34 60 34 60 34 60 70 8 70 8 70 8 70 8 70 8 70 8 70 8 7	2-4 37-66 5 half: 14 6 half: 4 1 half: 7 6 half: 7 6 half: 7 7 7 half: 7 7 7 half: 7 7 7 7 7 7 7 7 7 7 7 7 7 7 7 7 7 7 7	2-3 12-30 34-41.3 14-50.4 14-50.4 14-50.4 73 99 Here (0:17. Best Score PH-at T 3-Ptr rc2-rc34	13-23 TL Gan TL	1 0 9 28 ne: 37 0 ne: 13 2 ne: 13 2 Ne: 13 2 VT Totala – f inia Te m (Ful Rebou	2 1 37 4 56 0 40 3 56 0 40 1 1 1 1 1 1 1 1 1 1 1 1 1 1 1 1 1 1 1	22 strik print 20 46 a b b b b b b b b b b b b b	99 07 77 33 cel d cel d cel d	24	9 34 11 11	3 6 1 2 3		200 1,3 1,7 17 4 17 4 17 4 17 4 17 4 17 4 17 4
	Ty Outlaw Team Totals Issue Inf. 23 32 71.5% Is tar Inf. 23 32 71.5% Is tar Inf. 23 32 71.5% Issue Inf. 24 32 71.5	2m 2m 2m 2m Virg 34 34 60 32 404 60 60 60 60 60 60 60 60 60 60 60 60 60	2-4 37-66 buff: 14 buff: 4 buff: 4 2nd To 39 2 39 507. 6 met bed 5 1:30 1 5 1:30 1 Takal FG-FGA 2-5 4-7 5-13	2-3 12-30 34 41.3 15 23.4 15 23.4 15 23.4 Armstrong Rens. tell 73 99 Ter Co:17 3-Rir TG-TGL 0-0 2-4 2-7 2-7	13-23 5 Gam 6 Gam 8 Gam 9	1 0 9 28 6 12 J ne: 12 J ne: 13 J Feither VT Feither VT	2 3 3 4 3 5 5 5 5 5 5 5 5 5 5 5 5 5	22 artic	99 0 17 4 3 2 10 10 16	24 Md	9 200 11 11 10 10 2 2	3 5 1 1 1 1 0 0		200 1,3 1,7 17 4 17 4 17 4
	Ty Outlaw Team Totals Issue of the second se	2m 2m 2m 2m Ving 34 60 4t04 0 4t04 0 4t04 0 1/11 1/11	2-4 37-66 61-46; 14 61-46; 44 61-46; 45 61-46; 45 339 5 339 5 339 5 339 5 8-45 8-45 8-13 2-5 5-13 01 7-5-13 1-4-7 5-13 1-5-15 1-5-	2-3 12-30 13-30 14-32 14-5	13-23 The Gar The G	1 0 9 28 ne: 12 0 ne: 12 13 3 ne: 13 3 ne: 13 3 VT VT VT VT VT VT VT VT VT VT VT VT VT	2 37 4 37 4 37 4 37 4 37 4 3 4 3 4 3 4 3 4 3 4 3 4 3 4 3	22 37 37 10 10 10 10 23 2 2	99 0 17 17 17 17 17 17 17 17 17 19 5 10 16 4	24 A 1 0 4 0 2	9 200 11 11 10 10 2 2 1	3 5 5 5 5 5 5 5 5 5 5 5 5 5 5 5 5 5 5 5		200 13 14 14 14 14 14 14 14 14 14 14 14 14
	Ty Outlaw Team Totals Is is tell: 23 32 71.5% Is is tell: 53 32 71.5% Is is tell: 54 32.7% Is is tell: 54 52.3% Is is tell: 54 52.3% Is is tell: 54 52.5% Is is is is tell: 54 52.5% Is is	2m 2m 2m 2m Ving 34 60 32 400 400 400 400 400 400 400 400 400 40	2-4 37-66 4-45: 14 4-45: 4 4-45: 4 4-45: 4 4-45: 4 4-45: 4 	2-3 12-30 12-30 14-50.4 Amstrong Reve. stal 3- 99 Her Co::17. Bas Scom PH at T1 - - - - - - - - - - - - - - - - - - -	13-23 	1 0 9 28 me: 37 6 12 7 12 7 me: 13 7 me	2 1 37 6 36 0 48 3 56 13 56 14 13 2 4 3 2 4 3 5 6 1 1 1 1 1 1 1 1 1 1 1 1 1	22 375 375 575 1 1 0 2 3 2 1	99 0 17 19 3 10 16 4 2	24 0 0 1 0 4 0 2 0	9 9 11 10 10 22 10	3 China 1	B 0 10 0 0 10 0 0	200 1,3 1,3 1,3 1,3 1,3 1,3 1,3 1,3 1,3 1,3
	Ty Outlaw Team Totals Is a lat haft 23 bz 71.5% Is tar haft 23 bz 71.5% Is tar haft 23 bz 71.5% Is tar haft 24 bz 70.5% Is tar	2m 2m 2m 2m Ving 34 60 32 400 400 400 400 400 400 400 400 400 40	2-4 37-66 draff: 4 draff: 4 draff: 7 Clavence. and To 39 2 39 5 39 5 30 5	2-3 12-30 15 23(1) 15 23(2) 14 50.4 Amethods Hence. Its 23(2) 14 50.4 Amethods Hence. Its 23(2) 14 50.4 Amethods Hence. Its 23(2) 14 50.4 Hence. Its 23(2) Its 23(13-23 13-23 13-23 13-23 13-23 13-23 14-2 1-1 0-0 0-1 2-2 1-1 1-1 1-2 1-2 1-2 1-2 1	1 0 9 28 million - 1 - 2 - 2 - 2 - 2 - 2 - 2 - 2 - 2 - 2	2 1 37 2 5 30 40 3 56 10 40 10 40 10 10 10 10 10 10 10 10 10 10 10 10 10	22 375 575 575 10 10 2 3 2 1 1	99 0 17 19 2 2 2 2 2 2 2 2 2 2 2 2 2 2 2 2 2 2	24 M	9 9 11 10 10 2 2 10 1	3 A A A A A A A A A A A A A A A A A A A	B 0 1 0 0 0 0	200 1,2 1,2 1,2 1,2 1,2 1,2 1,2 1,2 1,2 1,2
	Ty Outlaw Toam Totals Totals Is taken take	2m 2m 2m 2m Ving 34 60 32 400 400 400 400 400 400 400 400 400 40	2-4 37-66 4-45: 14 4-45: 4 4-45: 4 4-45: 4 4-45: 4 4-45: 4 	2-3 12-30 12-30 14-50.4 Amstrong Reve. stal 3- 99 Her Co::17. Bas Scom PH at T1 - - - - - - - - - - - - - - - - - - -	13-23 	1 0 9 28 me: 37 6 12 7 12 7 me: 13 7 me	2 1 37 6 36 0 48 3 56 13 56 14 13 2 4 3 2 4 3 5 6 1 1 1 1 1 1 1 1 1 1 1 1 1	22 375 375 575 1 1 0 2 3 2 1	999 00 17 17 17 19 19 10 10 10 10 10 10 10 10 10 10 10 10 10	24 0 0 1 0 4 0 2 0	9 9 11 10 10 22 10	3 6 1 1 1 1 1 1 1 1 1 1 1 1 1 1 1 1 1 1	8 0010000	200 17 17 17 17 17 17 17 17 17 17 17 17 17
	Ty Outlaw Team Totals Is a lat haft 23 bz 71.5% Is tar haft 23 bz 71.5% Is tar haft 23 bz 71.5% Is tar haft 24 bz 70.5% Is tar	2m 2m 2m 2m Ving 34 60 32 400 400 400 400 400 400 400 400 400 40	2-4 37-66 haff: 14 haff: 4 haff: 4 haff: 7 2ad 0 39 2 39 5 107. 1 met fad 8-13 2-5 1-30 1 7-5-13 2-6 6-1 2-3 0-2	2-3 12-30 13-30 14-50.4 Amethods 14-50.4 Amet	13-23 1-	1 0 9 28 me: 376 me: 12-3 me: 13-2 me:	2 1 37 4 36 56 56 56 57 56 56 56 56 56 56 56 56 56 56	22 175 10 10 10 10 10 10 10 10 10 10	99 0 17 19 2 2 2 2 2 2 2 2 2 2 2 2 2 2 2 2 2 2	24 A 1 0 2 0 3 0 3 0	9 9 10 10 10 22 1 0 1	3 A	B 0 1 0 0 0 0	200 1,2 1,2 1,2 1,2 1,2 1,2 1,2 1,2 1,2 1,2
	Ty Outlaw Team Totals Is is tell: 23 32 71.5% Is is tell: 53 32 71.5% Is is tell: 54 32.7% Is is tell: 54 52.3% Is is tell: 54 52.3% Is is tell: 54 52.5% Is is	2m 2m 2m 2m Ving 34 60 32 400 400 400 400 400 400 400 400 400 40	2-4 37-66 Haff: 14 Haff: 7 Haff: 7	2-3 12-30 13-30 14-50.4 Amstrone Rene. stal 14-50.4 Amstrone Rene. stal 14-50.4 Amstrone Rene. stal 13-74r 14-50.4 Bas Scoon PH at T 3-Ftr 14-50.4 0-0 2-4 2-7 0-0 0-0 0-0 0-0 0-0 0-0 0-0 0	13-23 13-23 5- Garat 5-	1 0 9 28 me: 376 me: 12-3 me:	2 1 37 4 33 4 34 5 5 6 4 5 5 6 4 1 3 5 6 4 1 3 5 6 4 1 3 5 6 4 1 5 5 6 1 5 5 6 1 5 5 6 1 5 5 6 1 5 5 6 1 5 5 6 5 6 1 5 5 6 1 5 5 6 1 5 5 5 5 5 5 5 5 5 5 5 5 5	22 375 375 375 375 375 375 375 375 375 375	99 07/4 17 19 19 10 16 4 2 5 0 2 7 0 4	A 1 0 4 0 2 0 3 0 0 0 1	9 11 10 10 10 10 10 10 10 10 10		B 0 0 1 0 0 0 0 1 0 0 0 1 0 0 0 0 1 0 0 0 0 0 1 0	200 1,2 1,2 1,2 1,2 1,2 1,2 1,2 1,2 1,2 1,2
	Ty Outlaw Team Totals Is tar left 23 to 71.5%. Is tar left 23 to 71.5%. Is tar left 24 to 74.5%. Is tar left 24 to 7	2m 2m 2m 2m Ving 34 60 32 400 400 400 400 400 400 400 400 400 40	2-4 37-66 61-46; 14 61-46; 45 61-46; 45 61-46; 45 61-46; 45 73-99	2-3 12-30 13-30 14-30 14-5	FT-FTA 3-4 1-1 2-2 2-4 3-4 1-1 1-1 2-2 1-1 2-2 2-2 1-1 2-2 2-2 0-0 2-2 2-2 0-0 0-0	1 0 9 28 ne: 17-5 ne:	2 1 37 6 496 6 496 7 7 7 7 7 7 7 7 7 7 7 7 7 7 7 7 7 7 7	22 11% 5% 10% 10% 10% 10% 10% 10% 10% 10% 10% 10	99 07 1 3 3 5 10 10 16 4 2 5 0 2 0	A 1 0 4 0 2 0 3 0 0 0	9 10 10 10 10 10 10 10 10 10 10	3 And 1 And	B 0 10 0 0 0 1 0 0 0 0 1 0	200 1,2 1,2 1,2 1,2 1,2 1,2 1,2 1,2 1,2 1,2
	Ty Outlaw Team Totals Is is tell: 23 32 71.5% Is is tell: 53 32 71.5% Is is tell: 54 32.7% Is is tell: 54 52.3% Is is tell: 54 52.3% Is is tell: 54 52.5% Is is	2m 2m 2m 2m Ving 34 60 32 400 400 400 400 400 400 400 400 400 40	2-4 37-66 Haff: 14 Haff: 7 Haff: 7	2-3 12-30 13-30 14-50.4 Amsteese Rerese	13-23 13-23 5- Garat 5-	1 0 9 28 me: 376 me: 12-3 me: 13-2 me:	2 37 37 38 38 39 39 39 39 39 39 39 39 39 39 39 39 39	22 375 375 375 375 375 375 375 375 375 375	99 17 17 17 19 10 16 10 16 4 2 5 0 2 0 4 5	A 1 0 4 0 2 0 3 0 0 0 1	9 11 10 10 10 10 10 10 10 10 10	3 A A A A A A A A A A A A A A A A A A A	B 00 1000001000	200 1,3 1,3 1,3 1,3 1,4 1,3 1,4 1,3 1,4 1,3 1,4 1,3 1,4 1,4 1,4 1,4 1,4 1,4 1,4 1,4 1,4 1,4

Virginia Tech 92 + 4-0 Idial 3-97 Rebaunds IG-FGA, IG-FG Total 3-95 PF TP A TO Bits 2 2 4 0 1 0 0 2 8 0 1 0 0 2 8 0 1 3 13 13 13 13 1 0 0 3 18 3 0 0 2 8 4 0 1 4 7 0 0 0 1 4 7 0 0 0 0 0 1 4 7 0 0 0 0 0 0 0 1 4 7 0 0 0 0 1 4 7 0 0 0 0 0 0 1 <t Player Khedim Sy SRI Min 0 16 0 40 1 25 0 31 1 27 1 13 0 2 3 31 0 4 0 11 ** Peryer Khadim Sy Sy Justin Robinson Justin Robinson Justin Robinson Justin Robinson Johnned Hill Chris Clarke Coris Clarke Johnny Hamilton Zosh LeDay Johnny Hamilton Zosh LeDay Johnny Hamilton Zosh LeDay Team t Team 92 20 8 6 200 3 FG % ist Halfi 15-23 42.9% 2ad halfi 16-27 29.3% Gamer 31-62 50.0% 3FG % ist Halfi 5-14 25.7% 2ad halfi 6-10 60.0% Gamer 11-24 43.8% FT % ist Halfi 9-9 100.0 2ad halfi 10-11 90.9% Gamer 19-20 93.0% Desibeli Rebrunde

Officialis: Chris Rostatter, Mile Scyphens, Jason Baker Technical Italis: New Mosker-None. Virginia Tech-None. Attendance: Game 2 of the 2016 Woodes Legacy

Carrie 2 of the 2016 Moto	an calary							
Score by periods	let 2	ad Total		In	017	2md	Feet	
New Hexico	36 3	6 72	Points	Palat	τų,	Chance	Break	Pench
Virginia Tech	44 4	8 92	1	10 Palat 28 34	12	2mi Chance 14	10	22
				44			24	-

Virginia Toch 66 + 5-1

Heyer
 Khadim Sy
 Khadim Sy
 Chris Clarke
 Justin Robinson
 Justin Bibbs
 Ahmed Hill
 seth Allen

Justin Bibbs Ahmod Hill Seth Allen Zach LeDay

04 82 42 Ty Outlaw Totale

Official Basketball Box Score — Game Totals — Final Statistics Texas AMM vs Virginia Tech 11/25/16 2:30 PH at Titan Gym (Fullerton, Calif.)

Tenas ABM 68 + 4-1

			Total	3-Ptr		Ret									
••	Player		FG-FGA	FG-FGA	FT-FTA	Off	Def	Tot	PF	TP		то	BİŁ	sti	Min
as	DJ Hogg	,	7-13	3-5	0-1	2	8	10	Z	17	4	z	1	0	34
10	Tonny Trocha-Morelos		3-10	0-3	1-2	2	3	5	1	7	0	- 2	0	0	21
*	Tyler Davis	c	6-10	0-0	0-2	3	7	10	Z	12	3	1	3	0	29
03	Admon Gilder		6-12	1-4	1-2	1	2	3	4	14	7	3	0	1	37
80	JC Hampton		0-5	0-3	0-0	0	-4	4	2	Ð	1	Z	0	0	22
62	Eric Vila		1-1	1-1	0-0	0	0	0	0	3	1	1	0	1	7
52	Chris Collins		0-2	0-2	0-0	0	1	1	1	0	0	1	0	0	13
23	Caleb Smith		0-0	0-0	0-0	0	1	1	1	0	0	1	0	0	6
62	Tavario Miller		1-1	0-0	0-0	0	3	Э	0	2	0	0	0	0	10
44	Robert Williams		6-11	0-1	1-1	5	5	10	0	13	1	0	1	2	21
	Team					2	0	2							
	Totals		30-65	5-19	3-8	15	34	49	13	68	17	13	5	- 4	200
'n	ginia Tech 65 • 4-1		Total	3-Ptr		Rei	hour	da							
	Player			FG-FGA	ET-ETA				PF	TP		то	Bİİ.	sel	Min
_															9
92	Khadim Sy	ţ	1-Z	0-0	0-0	1	2	3	3	2	0	0	0	0	9 36
012 015										2 14					36
012 015	Khadim Sy Justin Robinson		1-Z 4-10	0-0 1-3	0-0 5-6	1	2	3	3 1 1	2	0	2	0	0	36
05 10 13	Khadim Sy Justin Robinson Justin Bibbs		1-Z 4-10 0-4	0-0 1-3 0-2	0-0 5-6 2-2 0-0	1 0 0	2 1 1 5	3115	3 1 1 2	2 14 2 18	0 5 2 0	200	000	0	36 28 29
02 05 10 13	Khadim Sy Justin Robinson Justin Bibbs Ahmed Hill		1-2 4-10 0-4 6-14	0-0 1-3 0-2 6-11	0-0 5-6 2-2	1 0 0	2 1 1 5 7	3 1 1 5 9	3 1 1	2 14 2	0 5 2	0 2 0 0 2	0000	0	36
02 05 13 13 25 04	Khadim Sv Justin Robinson Justin Bibbs Ahmed Hill Chris Clarke		1-Z 4-10 0-4 6-14 1-6	0-0 1-3 0-2 6-11 0-1	0-0 5-6 2-2 0-0 1-2	1 0 0 2	2 1 1 5	3115	3 1 2 2 2	2 14 2 18 3	0 5 X 0 3	200	0000	0	36 28 29 24
02 05 13 13 13 13 13 13 13 13 13 13 13 13 13	Khadim Sy Justin Robinson Justin Bibbs Ahmed Hill Ohris Clarke Seth Allen		1-Z 4-10 0-4 6-14 1-6 4-10	0-0 1-3 0-2 6-11 0-1 2-6	0-0 5-6 2-2 0-0 1-2 0-1	1 0 0 2 0	211572	3 1 5 9 2	3 1 2 2 0	2 14 2 18 3 10	0 5 N 0 7 2	0 2 0 0 2 2	000100	001110	36 28 29 24 28
12 05 13 13 13 13 13 13 13 13 13 13 13 13 13	Khadim Sv Justin Robinson Justin Bibbs Ahmed Hill Chris Clarke Seth Allen Zach LeDay		1-2 4-10 0-4 6-14 1-6 4-10 4-11	0-0 1-3 0-2 6-11 0-1 2-6 0-2	0-0 5-6 2-2 0-0 1-2 0-1 0-0	1 0 0 2 0 2 0 2	2 1 5 7 2 3	3 1 5 9 2 5	3 1 2 2 0 3	2 14 18 3 10 8	0 5 Z 0 3 2 0	0 2 0 2 2 1	00010001	0111001	36 28 29 24 20 35
02 05 10 13 13 13 13 13 14 13 14 13	Khadim Sy Justin Robinson Justin Bibbs Ahmed Hill Ohrin Clarke Seth Allen Zach LeDay Ty Outlaw Team Totaly		1-2 4-10 0-4 6-14 1-6 4-10 4-11 2-3 22-60	0-0 1-3 0-2 6-11 0-1 2-6 0-2 2-3 11-28	0-0 5-6 2-2 0-0 1-2 0-1 0-0 2-2 10-13	1 0 0 2 0 2 0 2 0 1 6	2 1 5 7 2 3 1 2 24	3 1 5 9 2 5 1 30	3 1 2 2 0 3 1 13	2 14 18 3 10 8	0 5 Z 0 3 2 0 0	0 2 0 2 2 1	00010001	001110010	36 28 29 24 28 35 11 200
are F	Khadim Sy Justin Robinson Justin Robinson Justin Bibbs Ahmed Hill Chris Clarke Seth Allen Zach Leibay Ty Outlaw Team Totals 14 Las Halls 12-33 40.0% 16 Las Halls 12-33 40.0% 16 Las Halls 12-33 40.0% 16 Las Halls 12-38 40.0% 17 Las Halls 12-38 40.0% 18 Las Halls 12-38 40.0% 19 Las Halls 12-38 40.	o o o o o o o o o o o o o o o o o o o	1-2 4-10 0-4 6-14 1-6 4-10 4-11 2-3 22-60 5 Juli 13 5 Juli 4 4 Juli 13 5 Juli 14 5 Jul	0-0 1-3 0-2 6-11 2-6 0-2 2-3 11-28 13-302 13-302 15-600 html -Water.	0-0 5-6 2-2 0-0 1-2 0-1 0-0 2-2 10-13	1 0 0 2 0 2 0 2 0 1	2 1 5 7 2 3 1 2 4 2 4 2 4 2 4 2 4	3 1 5 9 2 5 1 30 30	3 1 2 2 0 3 1 13 375 375 375	2 14 2 18 3 10 8 8 65	05 2 0 3 2 0 0 12	0 2 0 2 2 0 2 2 1 0	0 0 1 0 1 0 2	001111010	36 28 29 24 28 35 11 200
02 05 10 13 13 13 13 13 13 13 13 13 13 13 13 13	Khadim Sy Justin Röhisnon Justin Röhisnon Justin Böbbs Ahmed Hill Ohris Clarke Seth Allen Zach LeDay Ty Qutlaw Totabr Totabr Totabr Totabr Totabr Totabr Sis ta Hall: 7-13 46.7% Sis ta Hall: 7-13 46.7%Sis ta Hall: 7-13 46.7%Sis ta Hall: 7-13 46.	2 2 2 2 2 2 2 2 2 2 2 2 2 2 2 2 2 2 2	1-2 4-10 0-4 6-14 1-6 4-10 4-11 2-3 22-60 d half: 4 d half: 4 d half: 4 d half: 4 d half: 7 Lind Walg pints Tech	0-0 1-3 0-2 6-11 2-6 0-2 2-3 11-28 13-28 13-302 13-3	0-0 5-6 2-2 0-0 1-2 0-1 0-0 2-2 10-13	1 0 0 2 0 2 0 2 0 2 0 2 0 1 6	2 1 5 7 2 3 1 2 24 22 4 22 4 22 4 22 4 22 4 22	3 1 5 9 2 5 1 30 30 30 30 30 30 30 30	3 1 2 2 0 3 1 13 375 375 375	2 14 2 18 3 10 8 8 65	0 5 2 0 3 2 0 0 1 2	0 2 0 2 2 1 0 7	0 0 0 1 0 0 1 0 2	00111101010	36 28 29 24 26 35 11 200
02 05 13 13 13 13 13 13 13 13 13 13 13 13 13	Khadim Sy Justin Robinson Justin Robinson Justin Bibbs Ahmed Hill Chris Clarke Seth Allen Zach LeDay Ty Outlaw Team Totals Is Las Halls 12-33 40.0% Is Las Halls 12-38 40.0% Is Las Halls 7-8 47.2% Is Las Halls 7-8 47.2%	2 2 2 2 2 2 2 2 2 2 2 2 2 2 2 2 2 2 2	1-Z 4-10 0-4 1-6 4-10 4-11 2-3 22-60 half: 14 half: 1 half: 1	0-0 1-3 0-2 6-11 2-6 0-2 2-3 11-28 13-302 13-302 15-600 html -Water.	0-0 5-6 2-2 0-0 1-2 0-1 0-0 2-2 10-13	1 0 0 2 0 2 0 2 0 2 0 2 0 1 6	2 1 5 7 2 3 1 2 2 4 2 4 2 4 2 4 2 4	3 1 5 9 2 5 1 30 30 30 30 30 30 30 30 30 30 30 30 30	3 1 2 2 0 3 1 13 7%	2 14 2 18 3 10 8 8 65	05Z03200 3200 1Z	0 2 0 2 2 1 0 7	0 0 0 1 0 0 1 0 2	00111101010	36 28 29 24 28 35 11 200

Last FG - TANK 2nd-00:32, VT 2nd-01:39, Lastest last - TANK by 3 2nd-02:53, VT by 17 2nd-54:55, TANK laster 22:08, VT last for 35:48, Some was that for 42:14.

Last FO - VT 2nd-01.02, MICH 2nd-00:43. Largest land - VT by 4 2nd-01:02, MICH by 15 3st-11:04. VT but is of 1-44 MiCh but is - 12:00, down was that for 01:34

Official Dankethall Dex Score - Game Totals - Final Statistics	
Virginia Tech vs Michigan	
11/30/16 7:00 PM at Crisler Center, Ann Arbor, M	l

Virginia Tech 73 + 6-1 Total 3-Pb Player Sy, Khadim Hill, Ahmed Clarke, Chris Robinson, Justin Bibbs, Justin FG-FGA FG-FGA Off Def Tat то ** 13 13 Ø 4-5 0-0 0-1 2 2 0 0 0 3 0 2 4 0 2 0 1 6 22 1 8 7 9 11 10 10 10 18 0 10010110 4 1 4 5 6 2 3 1 2 2 6 4 2 0 1 28 17 3-8 3-5 3-8 2-6 1-3 0-0 1-3 2-5 0-0 3-3 4-4 4-4 21 30 38 36 29 25 8 5221240 0 3 4 0 3 1 1 2 0000 05 10 04 82 42 4-6 5-8 0-0 2-3 0-0 0-0 0-0 8-9 0-0 1 3 0 2 0 0 0 1 0 Allen, Seth LeDay, Zach Outlaw, Ty Team 6-14 24-46 19-21 73 8 14 4 200 FG % Lot Half 10-19 32.6% 2nd half 14-27 51.9% Game: 24-46 52.2% 2FG % Lot Half 3-6 50.5% 2nd halfs 3-8 27.5% Game: 6-14 42.5% FF % Lot Half 7-9 77.8% 2nd halfs 12-12 30.0 Game: 39-21 90.3% Descipel Rebeende Nichigan 70 + 5-2 Total 3-Ptr
 Total
 3-Per
 Researds

 FG-FGA
 FG-FGA
 FT-FTA
 Off Orf Tet

 1
 4
 0-0
 0-0
 2
 1

 5-6
 0-0
 1-2
 1
 1
 2

 10-20
 3-8
 0-0
 1
 4
 5

 2-6
 2-5
 0-1
 1
 4
 5

 4-10
 2-4
 3-4
 1
 5
 6

 0-0
 0-0
 0
 0
 0
 0
 0

 0-0
 0-0
 0-0
 0
 0
 0
 0
 0

 0-0
 0-0
 0-0
 0
 0
 0
 0
 0

 0-1
 1-0
 0-0
 0
 0
 0
 0
 0

 0-1
 0-1
 0-0
 0
 0
 0
 0
 0

 0-1
 0-1
 0-0
 0
 2
 2
 2
 2
 Player Wilson, DJ Wagner, Moritz Irvin, Zak Walton Jr., Derrick 11 23 6 13 0 15 0 0 06 13 TO BL 581 Min 11 18 37 39 36 5 4 30 30 31 17 ۸ 0 S221221303 1 3 1 0 0 0 2 100000000000 0100000000 21. 5220100 12 Abdur-Rahkman, M-A 03 Simpson, Xavier Teske, Jon Robinson, Duncan Watson, Ibi 22 23 34 Donnal, Mark Totals 3 200 28-59 10-27 4-7 26 21 70 11 FG % 1st Half: 16-29 55.2% 2nd half: 12-38 40.0% Game: 28-39 47.5% 2FG % 1st Half: 7-14 50.0% 2nd half: 3-13 23.1% Game: 28-27 37.8% FT % 1st Half: 0-0 0.0% 2nd half: 4-7 37.1% Game: 4-7 57.1% Desibel Rebounds Officials: Terry Oginilay, Kally Pfeffer, Paul Sark: Technical Icula: Virginia Tech-Nove, Hickigan-Nov Alternionen 19911 Game Duration 2020 e Duration 2:02
 1et
 2mi
 Total

 30
 43
 73

 39
 31
 70
 Score by periods In OF 2nd Fast Paint T/O Classics Break Banch 30 9 5 0 20 30 23 7 0 15 Virginia Tech Nichioan Paints VI HECH

Score tied - 0 times. Land changed - 1 time

FG % isc half: 8-27 29.6% 2nd half: 13-23 56.5% Game: 21-30 42.0% 3FG % isc half: 4-18 40.0% 2nd half: 4-6 50.0% Game: 8-18 44.4% FT % isc half: 3-8 3.7.5% 2nd half: 13-14 47.2% Game: 16-22 72.7% Desthell Rebounde Nebraska 53 + 4-2
 Tatal
 3-Ptr
 Rebounds

 FG-FGA
 FG-FGA
 GF Def Tel
 FF

 Q-6
 0-2
 2-2
 2
 4
 6
 3

 0-6
 0-2
 2-2
 2
 4
 6
 3

 5-9
 0-0
 3-4
 6
 1
 7
 3

 6-11
 1-4
 10-12
 6
 8
 2

 1-11
 0-4
 0-0
 1
 4
 5

 0-6
 0-8
 0-0
 0
 0
 0
 2

 1-11
 0-0
 0-0
 0
 0
 2
 0
 3

 0-6
 0-7
 0-0
 0
 0
 0
 0
 2

 0-7
 0-1
 0-0
 0
 0
 0
 3
 2

 0-7
 0-0
 0
 0
 0
 0
 1
 1

 1-1
 0-0
 0
 0
 0
 0
 0
 3

 0-0
 Total 3.00
 A
 TO
 Bit
 32
 Hin

 S
 Z
 0
 0
 2
 3
 1

 10
 4
 0
 2
 2
 3
 1

 2
 2
 2
 1
 0
 4
 2

 2
 2
 2
 1
 0
 3
 4

 2
 2
 2
 1
 0
 5
 6

 0
 0
 0
 0
 0
 16

 0
 1
 0
 1
 4
 4

 0
 1
 2
 0
 1
 112

 0
 1
 2
 0
 1
 12

 0
 0
 2
 1
 0
 5

 0
 0
 2
 1
 0
 5
 Me Player 10 McVeigh, Jack 12 Jacobson, Mich 30 Marrow Jr., Ed Jacobson, Michael Morrow Jr., Ed Webster, Tai Walson Jr., Glynn 00 05 01 01 01 11 15 23 Gill, Anton Gill, Anton Horne, Isriah Taylor, Evan Roby, Isaiah Fuller, Nick Tahimanga, Jordy Team 32 9 200 53 8 14 4 FG % 1st Nafi 10-25 38.5% 2sd haft 7-31 22.4% Game: 17-37 23.8% 36 % 1st Nafi 2-7 28.5% 2sd haft 2-14 34.5% Game: 4-21 19.5% FT % 1st Nafi 4-4 10.0.9 2sd haft 11-14 78.4% Game: 15-18 KL3% Desided Records Officials: Chris Rastatter, Hike Greenstein, Donnie Eppley Technical fouls: Virginia Tech-Zach LeDay, Hebraska-Hone Attendance: Game 10 of the 2016 Wooden Legacy July Place Game Score by periods
 1et
 2ed
 Total

 23
 43
 66

 26
 27
 53
 30 Paint 24 34 017 2nd Fast 1/0 Chance Breat Banch 12 4 2 31 15 12 2 6 Points VT Virginia Tech Leat PD - VT 2nd-10:02, NEB 2nd-00:45, Lergent level - VT by 13 2nd-00:62, NEB by 8 3nt-05;16. VT leat for 38:22, NBD leat for 16:15, Game was that for 06:02. Score Hed - 4 three. Lee d changed - 7 thr Official Basketball Box Score -- Game Totals -- Final Statistics Md. Eastern Shore vs Virginia Tech 12/07/16 8:30 PM at Cassell Coliseum, Blacksburg, Va. Md. Eastern Shore 59 • 1-8 Total 3-Ptr Rehounds FG-FGA FG-FGA FT-FTA Off Def Tot PF TP A TO Blk Stl ## Player Min 2 1 6 5 1 0 3 5 1 1 0 1 3 1 39 24 23 29 12 Ryan Andino
Logan Mcintosh
Dontae Caldwell
Bakari Copeland 8-14 7-13 0 4 4 2 0 23 4 7 9 6 2 0 0
0
0
0 2-5 3-4 0-0 1-2 0-0 0-0 0-3 0-0 0-0 0-0 0-1 0-0 3-4 3-8 3-5 1-2 0-6 1 0 0 35 Isaac Taylor 01 Marc Seylan 02 Thomas River 7 16 Thomas Rivera 1 10 5 4 12 29 Deven Dorsett
Tyler Jones
Michael Chambers 0-2 0-0 1-2 3-3 0 0 0 0 3 0 0 2 6 0 0 1 0 0 0 0 2 1 0 Derrico Peck 24 Team Totals 1 0 4 21 24-51 8-19 3-5 25 18 59 17 15 4 200
 FG %
 1st Half:
 7-24
 29.2%
 2nd half:
 17-27
 63.0%

 3FG %
 1st Half:
 2-8
 25.0%
 2nd half:
 6-11
 54.5%

 FT %
 1st Half:
 0-0
 0.0%
 2nd half:
 3-5
 60.0%
 Game: 24-51 47.1% Game: 8-19 42.1% Game: 3-5 60.0% Deadball Rebounds Virginia Tech 75 • 7-1 Total 3-Ph Rehound ## Player 22 Khadim Sy
25 Justin Robinson
10 Justin Bibbs
13 Ahmed Hill
Chris Clarke 04 Seth Allen 32 Zach LeDay 42 Ty Outlaw Team Totals FG % 1st Half: 13-30 43.3% 2nd half: 13-27 48.1% Game: 26-57 45.6% 3FG % 1st Half: 4-14 28.6% 2nd half: 4-12 33.3% Game: 8-26 30.8% FT % 1st Half: 8-10 80.0% 2nd half: 7-9 77.8% Game: 15-19 78.9% Deadball Rebounds

iai Rastathail Nez Score – Gane Totals – Finai Stat Virginia Tech vs. Nebrasika 11/27/16 120 PM at Honda Center (Anahain, Galif.)

 Total
 3-Ptr
 Rebeards
 pro-fine
 pro-fine
 pro-fine
 pro-fine
 pro-fine
 pro-fine
 pro-fine
 pro-fine
 pro-fine
 pro-fine
 pro-fine
 pro-fine
 pro-fine
 pro-fine
 pro-fine
 pro-fine
 pro-fine
 pro-fine
 pro-fine
 pro-fine
 pro-fine
 pro-fine
 pro-fine
 pro-fine
 pro-fine
 pro-fine
 pro-fine
 pro-fine
 pro-fine
 pro-fine
 pro-fine
 pro-fine
 pro-fine
 pro-fine
 pro-fine
 pro-fine
 pro-fine
 pro-fine
 pro-fine
 pro-fine
 pro-fine
 pro-fine
 pro-fine
 pro-fine
 pro-fine
 pro-fine
 pro-fine
 pro-fine
 pro-fine
 pro-fine
 pro-fine
 pro-fine
 pro-fine
 pro-fine
 pro-fine
 pro-fine
 pro-fine
 pro-fine
 pro-fine
 pro-fine
 pro-fine
 pro-fine
 pro-fine
 pro-fine
 pro-fine
 pro-fine
 pro-fine
 pro-fine
 pro-fine
 pro-fine
 pro-fine
 pro-fine
 pro-fine
 pro-fine
 pro-fine
 p

66 15 17 3

3 200

Total 3-95

Officials: Mike Eades, Sean Hull, Tim Comer Technical fouls: Md. Eastern Shore-None. Virginia Tech-None. Attendance: 7068

Score by periods	1st	2nd	Total
Md. Eastern Shore	16	43	59
Virginia Tech	38	37	75

Points MDESM VT	In Paint 24 36	Off T/O 7 17	2nd Chance 2 11	Fast Break 0 16	Bench 10 37
			- 3 times ned - 2 ti		

Last FG - MDESM 2nd-01:08, VT 2nd-00:50. Largest lead - MDESM by 2 1st-16:43, VT by 27 2nd-17:17. MDESM led for 01:52. VT led for 32:42. Game was tied for 04:51.



Official Basketball Box Score -- Game Totals -- Final Statistics Ole Miss vs Virginia Tech 12/11/16 12:00 PM at Cassell Coliseum, Blacksburg, Va.



Ole Miss 75 • 6-3

Ole	e Miss 75 • 6-3														
			Total	3-Ptr		Ret	ooun	nds							
88	Player		FG-FGA	FG-FGA	FT-FTA	Off	Def	Tot	PF	TP	Α	то	Blk	Stl	Min
01	Deandre Burnett	*	2-9	0-5	3-4	0	1	1	2	7	2	4	0	0	25
03	Terence Davis	*	6-13	3-6	3-3	3	9	12	3	18	0	3	1	0	27
04	Breein Tyree	*	0-4	0-2	0-0	0	0	0	2	0	3	0	0	0	17
05	Marcanvis Hymon	*	1-3	0-0	0-0	2	3	5	4	2	1	1	1	0	22
11	Sebastian Saiz	*	9-13	0-0	3-4	3	6	9	3	21	0	1	2	0	38
00	D Fitzpatrick-Dorsey		0-0	0-0	0-0	0	0	0	0	0	0	0	0	0	3
02	Cullen Neal		5-10	2-6	0-0	2	2	4	3	12	3	3	0	0	23
14	Rasheed Brooks		3-10	3-7	0-0	0	4	4	2	9	2	1	0	0	25
32	Nate Morris		0-0	0-0	0-0	0	0	0	0	0	0	1	0	0	2
50	Justas Furmanavicius		3-5	0-1	0-0	2	1	3	3	6	0	2	0	0	18
	Team					2	0	2							
	Totals		29-67	8-27	9-11	14	26	40	22	75	11	16	4	0	200
3FG	% 1st Half: 3-16 18.8%	2nc		-31 48.4 11 45.5 -9 88.9	% Gan	ne:	9-67 8-27 9-11	29	.3% .6% .8%						Deadball ebounds 2

Virginia Tech 80 • 8-1

Total 3-Ptr Rebounds Team Totals 1 3 4 26-56 10-26 18-30 10 23 33 15 80 18 13 1 5 200

 FG % 1st Half:
 12-30
 40.0%
 2nd half:
 14-26
 53.8%
 Game:
 26-56
 46.4%

 3FG % 1st Half:
 5-16
 31.3%
 2nd half:
 5-10
 50.0%
 Game:
 10-26
 38.5%

 FT % 1st Half:
 4-11
 36.4%
 2nd half:
 14-19
 73.7%
 Game:
 18-30
 60.0%

Officials: Roger Ayers, Ron Groover, Chuck Jones Technical fouls: Ole Miss-None. Virginia Tech-None Attendance: 7522

Score by periods	1st	2nd	Total		In	Off	2nd	Fast	
Ole Miss	32	43	75	Points	Paint	T/0	Chance	Break	
Virginia Tech	33	47	80	OM VT	34 30	14 23	16 11	3 13	2
ast FG - OM 2nd-00:09, VT 2nd-0 argest lead - OM by 6 1st-16:52, ' DM led for 04:53. VT led for 33:08.	VT by						- 2 times iged - 3 ti		

Official Basketball Box Score -- Game Totals -- Final Statistics Charleston Southern vs Virginia Tech 12/20/16 9:00 PM at Cassell Coliseum, Blacksburg, Va.



Deadball Rebounds 6,1

Charleston Southern 59 • 4-7

Ch	arleston Southern 59	• 4	-7												
			Total	3-Ptr		Ret	ooun	nds							
88	Player		FG-FGA	FG-FGA	FT-FTA	Off	Def	Tot	PF	TP	Α	то	Blk	Stl	Min
01	Armel Potter	*	0-5	0-2	0-2	0	2	2	3	0	3	3	0	0	30
02	Cortez Mitchell	*	4-12	0-4	1-6	1	3	4	2	9	1	1	0	1	23
11	Christian Keeling	*	8-17	0-3	8-9	2	8	10	0	24	0	2	0	0	32
12	Antwan Maxwell	*	1-7	0-2	1-2	5	6	11	2	3	1	1	2	0	27
23	Javis Howard	*	1-6	0-0	0-0	1	0	1	4	2	1	1	1	0	22
00	Raemond Robinson		1-4	1-4	0-0	0	3	3	2	3	1	2	0	0	13
04	Patrick Wallace		1-6	0-3	0-0	0	0	0	4	2	0	1	0	0	14
05	Jamar Martin		2-2	1-1	0-0	0	1	1	4	5	0	3	0	0	8
13	Jordan Jones		1-4	0-0	0-0	1	0	1	4	2	0	2	1	1	10
24	Ugo Mmonu		0-0	0-0	0-0	2	3	5	2	0	0	0	1	0	12
30	Jamal Thomas		3-3	3-3	0-0	0	0	0	1	9	0	1	0	0	9
	Team					2	0	2							
	Totals		22-66	5-22	10-19	14	26	40	28	59	7	17	5	2	200
3FG	6 % 1st Half: 11-35 31.4% 6 % 1st Half: 3-14 21.4% 7 % 1st Half: 2-6 33.3%	2nc	i half: 2	-31 35.5 -8 25.0 -13 61.5	% Gan	ne: 2 ne: 1 ne: 1	5-22	22	.3% .7% .6%						Deadball Lebounds 6,1

Virginia Tech 87 • 10-1

				Total	3-Ptr		Rel	boun	ds							
	Player			FG-FGA	FG-FGA	FT-FTA	Off	Def	Tot	PF	TP	Α	то	Blk	Stl	Min
02	Khadim Sy		*	1-3	0-0	4-7	2	2	4	1	6	1	1	2	0	18
05	Justin Robinson		*	3-7	1-4	5-5	0	4	4	2	12	2	2	0	1	33
10	Justin Bibbs		*	0-6	0-5	0-0	0	3	3	4	0	0	2	0	0	16
13	Ahmed Hill		*	5-12	2-6	8-8	0	2	2	3	20	1	0	1	0	32
15	Chris Clarke		*	6-8	0-0	5-8	3	8	11	2	17	2	3	1	3	29
04	Seth Allen			3-7	1-3	5-5	0	5	5	0	12	2	3	0	1	27
14	Greg Donlon			0-1	0-0	0-0	0	0	0	0	0	0	0	0	0	1
32	Zach LeDay			5-11	0-0	4-4	4	3	7	2	14	2	1	0	0	25
33	Matt Galloway			1-2	1-2	0-0	0	1	1	1	3	0	0	0	0	5
42	Ty Outlaw			1-3	1-3	0-0	1	4	5	2	3	0	0	0	0	14
_	Team						0	1	1							
	Totals			25-60	6-23	31-37	10	33	43	17	87	10	12	4	5	200
FG	6 % 1st Half: 14-33	42.4% 2	nd	half: 11	-27 40.7	% Gan	ne: 2	25-60) 41	.7%					0	Deadball
	6 % 1st Half: 3-12	25.0% 2	nd	half: 3-	11 27.3			6-23		.1%					R	ebounds
FT	% 1st Half: 8-11	72.7% 2	nd	half: 23	-26 88.5	5% Gan	ne: 3	31-37	83	.8%						4
Offic	ials: Bill Covington Jr	. James B	ee	dina, Ber	t Smith											
	nical fouls: Charlesto					-None.										
Atte	ndance: 5249															

1st 2nd Total 27 32 59 39 48 87 Score by periods In Off 2nd Fast Points Paint T/O Chance Break Bench CSU 22 10 7 0 21 VT 36 19 13 12 32 narleston Southern Virginia Tech Last FG - CSU 2nd-00:18, VT 2nd-00:29. Largest lead - CSU by 5 1st-15:14, VT by 30 2nd-00:29. CSU led for 08:39. VT led for 29:15. Game was tied for 01:43. Score tied - 4 times. Lead changed - 8 times.



Official Basketball Box Score -- Game Totals -- Final Statistics The Citadel vs Virginia Tech 12/17/16 1:00 PM at Cassell Coliseum, Blacksburg, Va.



			Total	3-Ptr		Re	ooun	ds							
##	Player		FG-FGA	FG-FGA	FT-FTA	Off	Def	Tot	PF	TP	Α	то	Blk	Stl	Mir
01	Frankie Johnson	*	3-5	2-3	1-2	0	1	1	4	9	4	3	0	3	23
02	Quayson Williams	*	1-5	1-4	0-0	0	5	5	2	3	1	2	0	2	23
05	Warren Sledge	*	5-12	2-7	0-0	0	3	3	2	12	2	1	0	2	34
32	Brian White	*	1-4	0-1	0-0	1	0	1	0	2	1	1	0	0	14
35	Zane Najdawi	*	1-7	0-0	0-0	1	3	4	5	2	0	2	0	1	16
00	Preston Parks		8-16	3-9	1-2	0	2	2	2	20	1	3	0	2	24
03	Matt Frierson		1-6	1-6	0-0	0	0	0	1	3	1	1	0	0	13
04	Ezekiel Balogun		1-2	1-1	0-0	0	2	2	2	3	0	0	1	1	(
10	Leandro Allende		1-6	0-3	0-0	2	1	3	0	2	0	3	1	0	11
11	Tom Koopman		0-1	0-0	0-0	0	1	1	3	0	0	0	0	0	10
21	Bobby Duncan		0-0	0-0	0-0	0	0	0	0	0	0	0	0	0	2
23	Kaelon Harris		6-12	0-3	3-6	2	1	3	1	15	1	2	2	1	24
	Team					3	0	3							
	Totals		28-76	10-37	5-10	9	19	28	22	71	11	18	4	12	200

3FG % 1st Half: 8-18 44.4% 2nd half: 2-19 10.5% Game: 10-37 27.0% FT % 1st Half: 2-5 40.0% 2nd half: 3-5 60.0% Game: 5-10 50.0%

Virginia Tech 113 • 9-1

			Total	3-Ptr		Rel	ooun	ds							
	Player		FG-FGA	FG-FGA	FT-FTA	Off	Def	Tot	PF	TP	Α	то	Blk	Stl	Min
02	Khadim Sy	*	6-6	1-1	1-2	1	3	4	2	14	0	1	2	2	15
05	Justin Robinson	*	4-7	0-1	6-9	2	3	5	3	14	6	3	0	1	24
10	Justin Bibbs	*	6-8	2-2	0-0	1	2	3	2	14	3	1	0	0	27
13	Ahmed Hill	*	8-12	4-6	2-2	0	8	8	1	22	4	2	0	0	33
15	Chris Clarke	*	6-9	0-0	1-3	1	11	12	0	13	10	2	0	2	29
04	Seth Allen		3-9	0-2	0-1	0	1	1	1	6	6	4	0	0	27
32	Zach LeDay		4-11	0-0	8-9	5	4	9	2	16	1	3	2	0	25
33	Matt Galloway		0-0	0-0	0-0	0	0	0	0	0	0	0	0	0	5
42	Ty Outlaw		5-7	4-6	0-0	0	7	7	1	14	0	0	1	0	15
	Team					1	2	3				1			
	Totals		42-69	11-18	18-26	11	41	52	12	113	30	17	5	5	200
3FG	% 1st Half: 15-30 50.0% % 1st Half: 2-6 33.3% % 1st Half: 8-12 66.7%	2nc	i half: 27 I half: 9-	12 75.0	% Gan	ne: 4 ne: 1	1-18	61	.9% .1% 2%						Deadball ebounds 5,2

 3FG % 1st Half:
 2-6
 33.3%
 2nd half:
 9-12
 75.0%
 Game:
 11-18
 61.1%

 FT % 1st Half:
 8-12
 66.7%
 2nd half:
 10-14
 71.4%
 Game:
 18-26
 69.2%

Officials: Tony Chiazza, Tim Kelly, Trey Styons Technical fouls: The Citadel-None. Virginia Tech-None. Attendance: 5664

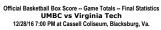
Score by periods	1st	2nd	Total
The Citadel	44	27	71
Virginia Tech	40	73	113

Off 2nd Fast T/O Chance Break Bench 16 4 16 43 28 12 24 36 In Paint 39 62 Points CIT Score tied - 6 times. Lead changed - 4 times.

Score tied - 3 times. Lead changed - 0 times.

Last FG - CIT 2nd-01:18, VT 2nd-00:00. Largest lead - CIT by 8 1st-11:21, VT by 42 2nd-00:00. CIT led for 15:04. VT led for 22:22. Game was tied for 02:34.





UMBC 70 • 9-4

			Total	3-Ptr		Reb	oun	ds							
	Player		FG-FGA	FG-FGA	FT-FTA	Off	Def	Tot	PF	TP	Α	то	Blk	Stl	Min
10	Jairus Lyles	*	8-19	2-4	3-3	2	6	8	2	21	0	3	0	0	36
11	K.J. Maura	*	2-9	0-4	1-1	0	4	4	1	5	5	2	0	2	32
12	Will Darley	*	3-10	0-3	4-4	0	2	2	4	10	0	4	0	0	22
13	Joe Sherburne	*	3-6	2-4	0-0	0	1	1	4	8	1	2	0	1	28
35	Nolan Gerrity	*	1-4	0-0	3-4	2	3	5	1	5	0	2	1	1	17
00	Daquon Ervin		0-0	0-0	0-0	1	0	1	1	0	0	2	0	0	3
02	Malcolm Brent		0-0	0-0	0-0	0	0	0	0	0	0	0	0	0	3
03	Ben Grace		0-2	0-2	0-0	0	0	0	0	0	0	0	0	0	0+
05	Jourdan Grant		4-11	0-2	3-3	1	6	7	1	11	1	1	0	1	31
23	Max Curran		0-0	0-0	0-0	0	1	1	1	0	0	0	0	0	3
33	Arkel Lamar		4-8	2-5	0-0	2	5	7	4	10	1	0	3	1	25
	Team					3	0	3							
	Totals		25-69	6-24	14-15	11	28	39	19	70	8	16	4	6	200
3FG	% 1st Half: 9-36 % 1st Half: 2-14 % 1st Half: 7-8	14.3% 2n		-33 48.5 -10 40.0 -7 100	% Gan		5-69 5-24 4-15	25	.2% .0% .3%						Deadball ebounds 0

Virginia Tech 87 • 11-1

Last FG - UMBC 2nd-01:38, VT 2nd-01:10. Largest lead - UMBC None, VT by 27 2nd-06:23. UMBC led for 00:00. VT led for 36:31. Game was tied for 03:29.

			Total	3-Ptr		Rel	oour	ds							
	Player		FG-FGA	FG-FGA	FT-FTA	Off	Def	Tot	PF	TP	Α	то	Blk	Stl	Min
02	Khadim Sy	*	0-1	0-0	0-0	1	2	З	1	0	0	2	0	0	10
05	Justin Robinson	*	4-7	4-6	0-1	1	4	5	3	12	1	7	0	1	27
10	Justin Bibbs	*	1-7	0-3	0-0	0	3	3	4	2	2	0	1	0	21
13	Ahmed Hill	*	6-11	3-8	3-5	0	5	5	2	18	1	0	1	2	32
15	Chris Clarke	*	9-12	0-0	4-5	1	11	12	1	22	2	2	1	2	33
04	Seth Allen		6-10	4-7	1-4	1	5	6	2	17	4	1	0	0	30
14	Greg Donlon		0-0	0-0	0-0	0	0	0	0	0	0	0	0	0	0+
32	Zach LeDay		5-12	0-0	4-5	5	4	9	3	14	4	1	3	0	29
33	Matt Galloway		0-0	0-0	0-0	0	0	0	0	0	0	0	0	0	1
42	Ty Outlaw		1-5	0-4	0-0	0	0	0	1	2	0	1	0	1	17
	Team					1	0	1							
	Totals		32-65	11-28	12-20	10	34	44	17	87	14	14	6	6	200
3FG	% 1st Half: 15-31 48.4% % 1st Half: 5-13 38.5% % 1st Half: 5-9 55.6%	5 2nd		-34 50.0 -15 40.0 -11 63.6	% Gan	ne: 3 ne: 1 ne: 1	1-28	3 39	.3%						Deadball Bebounds 3
Tech	ials: Tim Nestor, Jerry Hea Inical fouls: UMBC-None. Vi ndance: 5458														
Sco	re by periods	1st		otal					In	0		2nd		st	
UME	3C	27		70			Poin		Paint 36	T/ 1·		Lhanco 6		eak R	Bench 21
Virg	inia Tech	40	47 8	37			VT		40	1		9		3	33



Official Basketball Box Score -- Game Totals -- Final Statistics Duke vs Virginia Tech 12/31/16 12:00 PM at Cassell Coliseum, Blacksburg, Va.



Duke 75 • 12-2, 0-1

			Total	3-Ptr		Ret	ooun	ds							
	Player		FG-FGA	FG-FGA	FT-FTA	Off	Def	Tot	PF	TP	А	то	Blk	Stl	Min
00	Jason Tatum	*	6-14	2-5	4-6	3	4	7	3	18	2	3	1	1	38
05	Luke Kennard	*	11-19	3-6	9-11	3	4	7	2	34	1	2	0	1	38
13	Matt Jones	*	2-8	0-4	0-1	0	1	1	2	4	1	0	1	2	38
15	Frank Jackson	*	3-9	0-1	0-0	0	1	1	4	6	0	1	0	0	24
21	Amile Jefferson	*	4-9	0-0	1-2	4	8	12	4	9	3	4	2	1	37
01	Harry Giles		2-6	0-0	0-0	4	4	8	3	4	1	0	0	0	13
02	Chase Jeter		0-0	0-0	0-0	0	1	1	1	0	0	0	1	0	6
20	Marques Bolden		0-2	0-0	0-2	3	0	3	0	0	0	0	0	0	3
41	Jack White		0-0	0-0	0-0	1	0	1	1	0	0	0	0	0	3
	Team					0	0	0				1			
	Totals		28-67	5-16	14-22	18	23	41	20	75	8	11	5	5	200
3FC	5 % 1st Half: 13-33 39.4% 5 % 1st Half: 1-7 14.3% F % 1st Half: 4-8 50.0%	2 nc	i half: 15 i half: 4 i half: 10	-9 44.4	1% Gan	ne: 2 ne: 1 ne: 1	5-16	31	.8% .3% .6%						Deadball ebounds 4

Virginia Tech 89 • 12-1, 1-0

			Total	3-Ptr		Reb	oun	ds							
88	Player		FG-FGA	FG-FGA	FT-FTA	Off	Def	Tot	PF	TP	Α	то	Blk	Stl	Min
02	Khadim Sy		1-4	0-0	0-0	2	4	6	3	2	0	0	1	0	9
05	Justin Robinson		5-11	2-3	2-2	0	5	5	2	14	7	2	0	1	39
10	Justin Bibbs		6-9	4-5	2-2	0	1	1	2	18	1	1	1	2	24
13	Ahmed Hill		6-15	2-4	3-5	1	2	3	3	17	2	1	0	0	36
15	Chris Clarke		5-5	0-0	3-6	1	5	6	3	13	2	1	0	0	16
04	Seth Allen		6-8	0-0	2-2	0	1	1	3	14	5	2	0	0	32
32	Zach LeDay		3-5	0-0	5-9	2	5	7	1	11	0	1	2	0	31
42	Ty Outlaw		0-1	0-1	0-0	0	2	2	2	0	1	1	0	0	13
	Team					2	0	2							
_	Totals		32-58	8-13	17-26	8	25	33	19	89	18	9	4	3	200
3F		52.5% 2nd	d half: 14 d half: 3 d half: 11	-5 60.0)% Gan	ne: 3 ne: 8 ne: 1	3-13	61	.5%						Deadball ebounds 4
Teo Att	icials: Roger Ayers, Jeff hnical fouls: Duke-Non- endance: 9567	e. Virginia 1													

Duke is ranked #5 in the AP Poll

100

Virginia Tech 78 • 12-2, 1-1 ACC

Official Basketball Box Score -- Game Totals -- Final Statistics Virginia Tech vs NC State 01/04/17 9:00 p.m. at Raleigh, N.C. (PNC Arena)



Player ROBINSON,JUSTIN Min 27 88 os ROBINSON,JUSTII 10 BIBBS,JUSTIN 13 HILL,AHMED 15 CLARKE,CHRIS 22 LEDAY,ZACH 4 ALLEN,SETH 33 GALLOWAY,MATT 42 OUTLAW,TY Team Totals 05 27 31 33 32 37 21 1 18 8 200 FG % 1st Half: 11-30 36.7% 2nd half: 14-28 50.0% Game: 25-58 43.1% 3FG % 1st Half: 5-13 38.5% 2nd half: 8-17 47.1% Game: 13-30 43.3% FT % 1st Half: 3-5 60.0% 2nd half: 12-19 63.2% Game: 15-24 62.5% Deadball Rebounds 3.1 NC State 104 • 12-3, 1-1 ACC Total 3-Ptr Rebounds Player ABU,ABDUL-MALIK DORN,TORIN DORN,TORIN HORESON,TERY SMITH,JR, DEINIS HICKS,DARIUS HICKS,DARIUS HICKS,DARIUS JOHNSON,MARKELL JOHNSON,MARKELL BICKHOUSE,CHRIS BRICKHOUSE,CHRIS ANYA.REFLAY 13 CORCHIANI JR., CHRIS 13 BRICKHOUSE, CHRIS 21 ANYA, BEEJAY 22 KIRK, SHAUN 23 KAPITA, TED 24 ROWAN, MAVERICK 42 THOMPSON, TUCKER Team Totals 1 1 2 41-64 6-17 16-24 7 33 40 21 104 21 17 _ 6 11 200 FG % 1st Half: 23-33 69.7% 2nd half: 18-31 58.1% Game: 41-64 64.1% 3FG % 1st Half: 4-9 44.4% 2nd half: 2-8 25.0% Game: 6-17 35.3% FT % 1st Half: 5-7 71.4% 2nd half: 11-17 64.7% Game: 16-24 66.7% Deadball Rebounds

Officials: Les Jones, Raymond Styons, Lee Cassell Technical fouls: Virginia Tech-LEDAY,ZACH; CLARKE,CHRIS. NC State-ANYA,BEEJAY; HENDERSON,TERRY. Attendance: 16185

Attenuance: 10105	
Fouled out: VT: #5	Robinson, J. at 4:29 in 2nd half

Score by periods	1st	2nd	Total
Virginia Tech	30	48	78
NC State	55	49	104

Last FG - VT 2nd-04:05, ST 2nd-00:17. Largest lead - VT None, ST by 29 2nd-07:11. VT led for 00:00. ST led for 39:45. Game was tied for 00:15.

Points Paint VT 24 ST 62
 Off
 2nd
 Fast

 T/O
 Chance
 Break
 Bench

 23
 7
 14
 14

 23
 10
 26
 26
 Score tied - 0 times. Lead changed - 0 times.