2015-16 Virginia Tech Basketball

Virginia Tech - (14-13, 6-8 ACC)

Boston College - (7-20, 0-14 ACC) Feb. 23, 2016 - 9 p.m.

> Conte Forum (8,606) Chestnut Hill, Mass.



Top Topics

- Boston College leads the all-time series with the Hokies, 18-8
- The Hokies scored an 83-73 comefrom-behind victory over Florida State Saturday afternoon in Cassell Coliseum
- Seth Allen scored 23 points to lead five Hokies in double-figures in the win over Florida State
- Tonight begins a two-game road trip for the Hokies
- Howard Pardue has been named Virginia Tech's ACC Legend for 2016



Radio

Virginia Tech IMG Sports Network Jon Laaser & Mike Burnop

> Also available on: Satellite: Sirius: 135 XM: 193 Digital: Hokies Xtra & Tuneln (free on downloaded apps)

Television/Internet

Mike Couzens & Len Elmore



I/MG

Follow us on Twitter

@VT_MBall

SOCIAL MEDIA

Twitter: @hokiesports & @VT_MBBall Instagram: vthokiembb Snapchat: VTMBBall #Hokies



#VTvsBC

Media Notes

About Tonight's Game

The Hokies enter tonight's game 14-13 overall and 6-8 in ACC action ... Boston College is 7-20 on the season and 0-14 in league play.

Last Time Out: VT 83, FSU 73

The Hokies scored another come-frombehind ACC win on Saturday, as they defeated Florida State, 83-73, in Cassell Coliseum ... Tech trailed by as many as 12 points in the first half, but used a tough defense to come roaring back in the final 12 minutes to secure the win ... **Seth Allen** scored a game-high 23 points to lead five Hokies in double figures ... **Justin Robinson** scored all 13 of his points in the second half, including 10 points in the final four minutes.

Series Against the Eagles

The Eagles lead the all-time series, 18-8 ... BC has won the last four meetings, most recently a 66-59 victory in Cassell Coliseum last season ... Tech is 1-11 in road games in the series, all being played in the Conte Forum ... Tech is 5-12 in games played since the Eagles joined the ACC in the 2005-06 season ... All but one of the 26 previous meetings have come as regular season Big East or ACC games.

The Hot Hands of the Hokies

The Hokies shot 60.9 percent from the floor in the second half and 52.8 percent for the game in the win over Florida State ... That is the highest game percentage for the Hokies this season ... It is the highest field goal percentage for the Hokies in an ACC game since Tech shot 53.4 percent last season against Duke on Feb. 25, 2015.

Schedule

| Date | Opponent Emerald Coast Classic (Black | Time | TV |
|-------|--|-----------|----------|
| 11/14 | ALABAMA STATE# (ESPN3) | L | 82-85 |
| 11/18 | JACKSONVILLE STATE# (ESPN3) | _ | 71-62 |
| 11/10 | JACKSONVILLE STATE# (LSI NS) | VV | 71-02 |
| 11/21 | VMI (ESPN3) | W | 76-52 |
| 11/24 | NORTH CAROLINA A&T (ESPN3) | W | 90-60 |
| | | | |
| | Emerald Coast Classic (De | | |
| 11/27 | vs. #4 Iowa State# (CBSSN) | L | 77-99 |
| 11/28 | vs. UAB# | W | 82-77 OT |
| | Big Ten/ACC Challenge (Blac | kchura V | ٠.١ |
| 12/ 1 | NORTHWESTERN (ESPNU) | L | 79-81 OT |
| 12/ 1 | NONTHWESTERN (ESF NO) | L | 75-01 01 |
| 12/ 5 | ARKANSAS-PINE BLUFF (ESPN3) | W | 80-45 |
| 12/ 9 | at Radford | W | 74-65 |
| 12/13 | LAMAR (ESPN3) | W | 88-53 |
| 12/19 | GRAMBLING STATE (ESPN3) | W | 87-52 |
| 12/22 | vs. St. Joe's (ESPN3) | L | 62-79 |
| 12/30 | #19 WEST VIRGINIA (ESPNU) | L | 63-88 |
| 1/ 2 | NC STATE* (RSN) | W | 73-68 OT |
| 1/4 | #4 VIRGINIA* (ESPN2) | W | 70-68 |
| 1/9 | at #14 Duke* (ACCN) | L | 58-82 |
| 1/13 | WAKE FOREST* (RSN) | W | 93-91 |
| 1/16 | at Georgia Tech* (RSN) | W | 78-77 |
| 1/20 | at Notre Dame* (RSN) | L | 81-83 |
| 1/24 | #2 UNC* (ESPNnews/ESPNU) | L | 70-75 |
| 1/27 | #16 LOUISVILLE* (ACCN) | L | 83-91 |
| 1/31 | at arv/#23 Pittsburgh* (ESPNU) | L | 71-90 |
| 2/ 2 | at Syracuse* (ACCN) | L | 60-68 OT |
| 2/ 6 | CLEMSON* (RSN) | W | 60-57 |
| 2/ 9 | at #7/7 Virginia* | L | 49-67 |
| 2/17 | at #11/10 Miami* (RSN) | L | 49-65 |
| 2/20 | FLORIDA STATE* (ACCN) | W | 83-73 |
| 2/23 | AT BOSTON COLLEGE* | 9 P.M. | ESPNU |
| 2/28 | at Wake Forest* | 6:30 p.m. | ESPNU |
| 3/ 2 | PITTSBURGH* | 7 p.m. | ESPN3 |
| 3/ 5 | MIAMI* | 4 p.m. | ACCN |
| | | | |
| 3/ 8- | ACC Tournament | ACCN/ESF | N/ESPN2 |
| 12 | (Verizon Center, Washington D.C | ī.) | |

CAPS denote home games

* - Atlantic Coast Conference Games

- Emerald Coast Classic

All times are EST and are subject to change

Note - All conference games carried on an ESPN network will also be available on WatchESPN. All conference games carried on the ACC Network or a regional sports network will also be available on ESPN3.

Virginia Tech Strategic Communications

Primary Contact

Bill Dyer - Associate Director wdyer@vt.edu

(o) - 540-231-8853

(c) - 540-998-5906

Secondary ContactKelsey Appleton - Assistant Director

kelsey89@vt.edu (o) - 540-231-2228

(c) - 540-739-0002

Seth's Big Day

In the win over Florida
State on Saturday, **Seth Allen** had, perhaps, his
best game as a Hokie ...
The junior transfer from
Maryland led all scorers
with 23 points, 17 points
coming in the second half ...
Tech trailed by as many as 12



Seth Allen

points in the first half, but Allen's scoring and rebounding propelled the Hokies to the win ... He was 7-of-11 from the field and 4-of-5 from beyond the arc ... He also grabbed five rebounds and dished out two assists with no turnovers in just 25 minutes of action ... His playing time was cut short, missing six minutes in the second half due to lacerations above and below his left eye.

Clarke Update

Hokie freshman **Chris Clarke** sprained his left ankle in the first half of the Florida State game and did not return ... He will be reevaluated this week and his status for the Boston College game will be a game time decision ...



Chris Clarke

He returned to the Tech line-up in the loss at UVa after missing the previous 12 games following surgery on his right foot on Dec. 29 ... The injury occurred working out during the Christmas break ... Clarke was averaging 10.5 points and 7.4 rebounds per game prior to his return.

The News on 5

In the win over Florida State, **Justin Robinson** scored 13 points, his third consecutive double-figure game ... All 13 points cam in the second half and 10 points came in the final 3:44 of action ... He had a lay-up and back-to-back three-



Justin Robinson

pointers to give Tech a six-point lead and in the final minute, grabbed a big defensive rebound and made both free throws to secure the win ... In the last three games, Robinson has scored in double figures ... He led the team in scoring two of those games ... In the loss at No. 7/7 Virginia, Robinson scored 16 points and made 6-of-7 free throws ... In the loss at No. 11/10 Miami, he scored 12 points, to go along with three assists and a careerhigh four steals ... The four steals is the most for a Hokies in ACC competition this season and the most by a Hokie in an ACC regular season game since Erick Green had four steals at Florida State on Feb. 16, 2012 (four years and one day).

From 3!

The Hokies made 11-of-19 three-point field goal attempts in the win over Florida State ... That ties a season-high for Tech (Tech was 11-of-21 from beyond the arc at Pittsburgh) ... The 57.9 percent from three-point range is also a season high ... Tech made 12 three-pointers against Duke last season and last shot better than 57.9 percent from three-point range in a game against VMI two seasons ago, making 11-of-17, for 64.7 percent ... The last time the Hokies shot better than 57.9 percent from three-point range in an ACC games was on Feb. 22, 2011, when Tech made 8-of-12 three-point attempts in a win at Wake Forest.

Wrapping Up the FSU Game

Five Hokies scored in double-figures in the game ... That is a high for the Hokies in ACC play this season and the most for Tech since six players scored in double-figures in the win over Lamar in December ... The Hokies wore their black uniforms



Johnny Hamilton

trimmed in pink for Blackout! and in support of cancer awareness ... **Johnny Hamilton** made his first start of the season for the Hokies ... This was the Hokies' 11th different starting line-up of the season.

Cassell Heated Up in February

The Hokies enjoyed their fourth sellout of the season in the win over Florida State on Saturday ... This is the first time the Hokies have had four sellouts in a season since the 2011-12 season ... The Clemson game on Feb. 6 was the first February sellout against a team other than Virginia, Duke or North Carolina since Feb. 18, 2012, a sellout against Georgia Tech ... Tech sold out Cassell Coliseum later that season on March 4 against NC State.

All the Way Back

In the win over NC State on Jan. 2, the Hokies rallied from a 16-point deficit ... That is the largest comeback of the season and the first time the Hokies had rallied from a double-digit deficit since coming back from a 10-point deficit to defeat Georgia Tech last season ... The last time the Hokies overcame more than a 16-point deficit was a 17-point comeback over West Virginia on Nov. 12, 2013 ... On Jan. 16 in Atlanta, the Hokies rallied from a 15-point first half deficit to defeat Georgia Tech, 78-77 and Tech recovered from a 12-point first half deficit in the win over Florida State on Feb. 20 ... Tech has thrice come back from 10-point halftime deficits, the most by any ACC team.

Getting There

Fourteen games into the ACC season, the Hokies are averaging 24.4 free throws attempted per game ... Last season, Tech averaged 15.3 attempts per game ... Tech has already shot 341 free throws in ACC play this season, after attempting just 275 free throws in 18 ACC games a year ago ... A year ago, Tech shot 66.9 percent from the free throw line in conference play; this season, the Hokies are taking advantage of the increased number of free throw attempts, shooting 73.0 percent from the line in league play.

Close Encounters

So far this season, the Hokies are 6-4 in games decided by four points or less, or in overtime ... The 10 total games are the most by any ACC team this season.

New Guys

Twenty-seven games into the season, Tech has had 18 instances of a player scoring 20 points or higher ... Of those 18 times, 14 have been by either **Zach LeDay** or **Seth Allen**, each who began



Zach LeDay

their Hokie playing careers

this season ... **Justin Bibbs** and **Jalen Hudson** have collected the other four games ... LeDay has scored in double-figures in 22 of the 27 games and Allen in 21 of the 27 games.

200 and Rising

Zach LeDay now has 209 rebounds on the year ... The last time a Hokie had more than 209 rebounds in a season was 2011-12, when Dorian Finney-Smith had 232 boards.

558 in the Cassell

The Hokies have a 558-188 overall record in Cassell Coliseum, good for a .748 winning percentage ... The win over Florida State in 2011, was the 500th victory in the building ... Tech has had just one break-even home season and two losing seasons in Cassell Coliseum ... Tech is 5-2 in ACC games in Cassell Coliseum this season and 11-5 overall, assuring themselves of another home winning season both overall and in ACC play.

Hokies in Overtime

With the overtime loss at Syracuse on Feb. 2, the Hokies are now 63-49 all-time in overtime games ... Tech is 2-2 this season and was 1-1 in overtime games last season ... Tech is 27-25 in road overtime games, 28-11 in home overtime games, and 8-13 on neutral courts ... Tech is 15-8 in ACC overtime games ... Tech is 3-8 all-time in overtime games against ranked teams ... Tech is 5-9 in double-overtime games and 1-2 in triple overtime games.

Injury Report

Junior wing **Tyrone** Outlaw will miss the 2015-16 season due to a medical issue ... Outlaw transferred to Virginia Tech this spring after one season at Lee College, a junior college in Texas ... Sophomore wing Ahmed Hill is on the mend from surgery, performed on August 11 ... Hill had a partial tear of the left patellar tendon and had successful surgery at LewisGale Montgomery Hospital by Dr. Tony McPherron.



Ty Outlaw



Ahmed Hill

LeDay's Doubles

Zach LeDay came off the bench with 19 points and 12 rebounds to lead the Hokies to a 60-57 win over Clemson on Feb. 6 ... That marked his eighth double-double of the season and first in ACC play ... That is the most double-doubles for a Hokie since Jeff Allen had 15 double-doubles in the 2010-11 season ... Led by LeDay's eight double-doubles, the Hokies have 14 double-doubles this season, the most since that same 2010-11 season, when Tech played combined for 18 double-doubles.

Six Facts

The Hokies are 6-8 in the ACC ... Tech won just two league games each of the last two seasons ... Tech's 14 overall wins surpasses the team's win total of last season and is the most since the Hokies went 16-17 overall in the 2011-12 season ... The six ACC wins is most since going 9-7 in the 2010-11 season ... Tech is 5-2 at home in ACC play and has won five home conference games for the first time since the 2010-11 season, when the Hokies won six ACC home games.

It Is Better to Give, A Lot

Against Northwestern, **Devin Wilson** recorded five
assists, cracking the 300
career assists total ... He
now has 344 career assists,
good for 3.9 assists per
game ... Wilson entered the
top 10 in assists in school
history at 10th place in
the win over Grambling
State, when he dished out



Devin Wilson

four assists ... In front of his home-town fans in Pittsburgh, he moved into eighth place in career assists, passing Brendan Dunlap ... His 344 career assists is sixth among active ACC players.

A Double Fact

With **Justin Bibbs** recording his first double-double of the season at Syracuse on Feb. 2, the Hokies now have four players to record double-doubles this season ... That is the highest number of



luctin Rihh

Tech players with at least one double-double in a season since the 2012-13 season, when five Hokies hit the mark.

Keeping It to Ourselves

In the win over NC State on Jan. 2, the Hokies committed just four turnovers ... The four turnovers is the fewest-ever for the Hokies in a regular season ACC game ... It is the fewest turnovers for the Hokies since turned the ball over three times against Miami in the first round of the 2014 ACC Tournament ... Tech committed just eight turnovers in the win over No. 4 Virginia on Jan 4 and six in the win over Wake Forest.

Snapping Another Road Streak

When the Hokies defeated Georgia Tech, 78-77, in Atlanta on Jan. 16, it snapped an 18-game ACC road losing streak for the Hokies ... Tech's last ACC road win before the Georgia Tech game had been a 61-60 overtime victory at defending ACC Champion Miami on Dec. 8, 2013 ... Earlier in the season, Tech defeated Radford, 74-65, in the Dedmon Center to record its first road victory since that same Miami game.

Career Double-Doubles

2014-15 Season

Devin Wilson (2)

vs. Morgan State (10 pts./11 asts.*) vs. Duke (10 pts./11 asts.*)

Justin Bibbs (1)

vs. Syracuse (22 pts*./11 rebs.*)

2015-16 Season

Zach LeDay (8)

vs. Morgan State (26 pts.*/15 rebs.*)

vs. VMI (13 pts./10 rebs.)

vs. NC A&T (26 pts.*/12 rebs.)

vs. UAB (15 pts./10 rebs.)

vs. UAPB (13 pts./10 rebs.)

vs. Lamar (19 pts./10 rebs.)

vs. St. Joseph's (10 pts./11 rebs.)

vs. Clemson (19 pts/12 rebs.)

Chris Clarke (3)

vs. Jacksonville State (12 pts*./11 rebs.*)

vs. UAB (10 pts./16 rebs.*)

vs. Northwestern (11 pts./13 rebs.)

Kerry Blackshear Jr. (2)

vs. Lamar (11 pts./10 rebs.*)

vs. Grambling State (11 pts./12 rebs*)

Justin Bibbs (1)

at Syracuse (16 pts./11 rebs.*)

* - career highs at the time all current players' double-doubles

Buzz's Bunch

Buzz's Bunch is a non-profit organization that Coach Buzz Williams created six years ago when he was first named head coach at Marquette University.

Buzz's Bunch is a way to bring together children with disabilities and help them to fall in love with the game of basketball. Since it's creation, the group has evolved into so much more. Buzz's Bunch members create some unforgettable relationships and memories. Most of all, every player, coach, or staff member feels lucky to learn from these members and be touched by them.

Being a Buzz's Bunch member includes an invitation to a camp over the summer, which includes spending time with the team and staff, lunch and a free t-shirt. Additionally, there is a Buzz's Bunch calendar at the beginning of the year and another event over the winter. The team tries to keep in touch with members throughout the year and the organization changes with time as new opportunities exist.

For more information, contact info@ buzzsbunch.com or log-on to http://coachbuzzwilliams.com/buzzsbunch/

New Name, Same Place

Cassell Coliseum's floor has a new name ... The floor is now known as Virginia Tech Carilion Court at Cassell Coliseum ... This is in recognition of a generous sponsorship of Virginia Tech athletics by Carilion that will be used to fund scholarships and strategic initiatives, as well as to support public-health awareness ... Carilion was awarded naming privileges to the court for 10 years in recognition of a sponsorship that will provide \$500,000 a year over that time.

Compare & Contrast

| VT | ••••• | ВС |
|--------|----------------|-------|
| 73.7 | Points | 60.9 |
| 72.3 | Points Allowed | 69.7 |
| 43.9%. | FG% | 40.6% |
| 43.2%. | FG% Defense | 44.8% |
| 35.1%. | 3FG% | 33.1% |
| 33.0%. | 3FG% Defense | 37.1% |
| 68.9%. | FT% | 65.9% |
| 35.4 | Rebounds | 31.3 |
| -0.9 | Rebound Margin | 6.0 |
| 11.9 | Assists | 12.5 |
| 13.3 | Turnovers | 13.6 |
| 5.3 | Steals | 5.5 |
| 3.4 | Blocks | 3.0 |
| | | |

Coming Next Year

Virginia Tech signed Khadim Sy to a National Letter of Intent to play basketball for the Hokies beginning in the fall of 2016 ... Khadim Sy (pronounced hah-DEEM SEE), a 6-10, 245 lbs. post player from Dakar, Senegal, is currently a senior at Oak Hill Academy in Mouth of Wilson, Virginia.

Points for Pondering

Led VT in Scoring: LeDay (11), Allen (8), Hudson (3), Bibbs (3), Robinson (2), Henry (1)

Double Figure Scoring Games: LeDay (22), Allen (21), Bibbs (16), Clarke (9), Blackshear (8), Hudson (8), Robinson (6), Henry (2)

40-point Games: none

30-39-point Games: Bibbs (2)

20-29-point Games: LeDay (7), Allen (7), Hudson (2) Led VT in Rebounding: LeDay (15), Allen (5), Clarke (4), Blackshear (4), Hudson (2), Bibbs (2), Hamilton (1), Pierce (1), Robinson (1)

Double Figure Rebounding Games: LeDay (9), Clarke (3), Blackshear (2), Hamilton (1), Bibbs (1)

Led VT in Assists: Robinson (15), Allen (12), Wilson (7), LeDay (3), Bibbs (3), Clarke (1)

Double Figure Assist Games: none

Double-Doubles: LeDay (8), Clarke (3), Blackshear (2), Bibbs (1)

Most Points in a Half: 52 (2nd vs. GSU) Fewest Points in a Half: 20 (1st at Virginia) Most Points Allowed in a Half: 53 (2nd vs. WFU & 2nd vs. Louisville)

Fewest Points Allowed in a Half: 16 (1st vs. UAPB)

Largest Lead: 40 pts. (79-39 vs. Lamar) Largest Deficit: 30 pts. (65-35 at Duke)

Largest Margin of Victory: 35 pts. (80-45 vs. UAPB, 88-53 vs. Lamar & 87-52 vs. GSU)

Largest Margin of Defeat: 25 pts. (88-63 vs. WVU) Largest Deficit Overcome in a Victory: 16 pts. (32-16 vs. NC State)

Largest Lead Lost in a Loss: 11 pts. (31-20 vs. ASU) Largest Halftime Lead: 28 pts. (51-23 vs. Lamar) Largest Halftime Deficit: 27 pts. (50-23 at Duke)

Largest Halftime Deficit Overcome in a Victory: 10 pts. (34-24 vs. NC State & 43-33 at Georgia Tech)

Largest Halftime Lead Lost in a Loss: 8 pts. (45-37 at ND)

Average Margin of Victory: 14.6 ppv Average Margin of Defeat: 13.1 ppl

Average Margin: +1.3

* - Includes ties

VT vs. The Conferences

| ACC REGULAR SEASON | 6-8 |
|--|--------------------------|
| Atlantic 10 (St. Joseph's) | 0-1 |
| Big 12 (Iowa State, West Virginia) | 0-2 |
| Big South (Radford) | 1-0 |
| Big Ten (Northwestern) | 0-1 |
| Conference USA (UAB) | 1-0 |
| MEAC (NC A&T) | 1-0 |
| Ohio Valley (Jacksonville State) | 1-0 |
| SWAC (Alabama State, Grambling, UAPB) | 2-1 |
| Southern (VMI) | 1-0 |
| Southland (Lamar) | 1-0 |
| Total | |
| Ohio Valley (Jacksonville State)SWAC (Alabama State, Grambling, UAPB) Southern (VMI)Southland (Lamar) | 1-0 2-1 1-0 1-0 |

В

five times

On This Date

Virginia Tech is 17-9 all-time in games played on Feb. 23 ... Tech has won its last three games on this date, most recently a 92-84 home win over Georgia Tech in 2008 ... Tech is 5-7 in road games on this date ... Tech has never played Boston College on Feb. 23 ... Tech is 1-0 in ACC games and 4-2 on this date against schools currently in the ACC ... Tech is 161-123 all-time on Tuesdays and 1-4 in Tuesday games this season.

TOP INDIVIDUAL PERFORMANCES

| I RGIN DINTS | IIA TECH | OPPON Points | IENTS |
|------------------------|--|-----------------|---------------------------------------|
| 32 | Justin Bibbs vs. Wake Forest | 36 | Isaiah Miles, St. Joseph's |
| 31 | Justin Bibbs vs. Grambling State | 29 | Damion Lee, Louisville |
| 28 | Seth Allen at Pittsburgh | 27 | Marcus Georges-Hunt, Georgia Tech |
| 27 | Jalen Hudson, Louisville | 26 | QJ Peterson, VMI |
| 26 | Zach LeDay vs. Alabama State | 23 | Jameel McKay, Iowa State |
| 26 | Zach LeDay vs. NC A&T | 23 | Sheldon Jeter, Pittsburgh (A) |
| 26 | Seth Allen, Louisville | 22 | DeAndre Bembry, St. Joseph's |
| 25 | Seth Allen vs. Northwestern | 22 | London Perrantes, Virginia (H) |
| 23 | Seth Allen vs. UAB | 22 | Codi Miller-McIntyre, Wake Forest (H |
| 23 | Seth Allen vs. NC State | 22 | Zach Auguste, Notre Dame |
| 23 | Jalen Hudson vs. NC State | 22 | Trey Lewis, Louisville |
| 23 | Seth Allen vs. Florida State | 22 | Dwayne Bacon, Florida State |
| 22 | Zach LeDay, Virginia (H) | 21 | Jamel Waters, Alabama State |
| 22 | Zach LeDay at Notre Dame | 21 | Erik Durham, Jacksonville State |
| 21 | Zach Leday at Georgia Tech | 21 | Cat Barber, NC State |
| 20 | Zach LeDay vs. Wake Forest | 21 | Marshall Plumlee, Duke |
| 20 | Seth Allen at Notre Dame | REBOUND | |
| 20 | Zach LeDay, Louisville | 17 | Brice Johnson, UNC |
| BOUND | | 15 | Isaiah Miles, St. Joseph's |
| 16 | Chris Clarke vs. UAB | 15 | Zach Auguste, Notre Dame |
| 15 | Zach LeDay vs. Alabama State | 15 | Tyler Roberson, Syracuse |
| 13 | Chris Clarke vs. Northwestern | 13 | Jonathan Holton, WVU |
| 12 | Zach LeDay vs. NC A&T | 12 | BeeJay Anya, NC State |
| 12 | Kerry Blackshear Jr. vs. Grambling State | 12 | Landry Nnoko, Clemson |
| 12 | Zach LeDay vs. NC State | 11 | Abdel Nader, Iowa State |
| 12 | Zach Leday vs. Clemson | 11 | Brandon Holcomb, Radford |
| 11 | Chris Clarke vs. Jacksonville State | 11 | Devin Thomas, Wake Forest |
| 11 | Johnny Hamilton vs. VMI | 10 | Marshall Plumlee, Duke |
| 11 | Zach LeDay vs. St. Joseph's | 10 | Kamari Murphy, Miami (A) |
| 11 | Justin Bibbs at Syracuse | Assists | , , , , , , , , , , , , , , , , , , , |
| 10 | Zach LeDay vs. VMI | 11 | James Robinson, Pittsburgh (A) |
| 10 | Zach Leday vs. UAB | 7 | Jamel Waters, Alabama State |
| 10 | Zach LeDay vs. UAPB | 7 | Monte Morris, Iowa State |
| 10 | Kerry Blackshear Jr. vs. Lamar | 7 | Derryck Thornton, Duke |
| 10 | Zach LeDay vs. Lamar | 7 | Marcus Paige, UNC |
| SSISTS | , , , , , , , | 6 | Damion Lee, Louisville |
| 8 | Seth Allen at Notre Dame | 5 | five times |
| 7 | Seth Allen vs. Lamar | S TEALS | |
| 7 | Justin Robinson vs. Grambling State | 3 | eight times |
| 6 | Justin Robinson vs. Virginia (H) | B LOCKS | 3 |
| 5 | five times | 8 | LAndry Nnoko, Clemson |
| EALS | | 6 | Brandon Ingram, Duke |
| 5 | Jalen Hudson vs. UAPB | 5 | BeeJay Anya, NC State |
| 4 | Justin Robinson at Miami | 4 | Isaiah Miles, St. Joseph's |
| 3 | Jalen Hudson at Radford | 4 | Isaiah Wilkins, Virginia (H) |
| 3 | Devin Wilson vs. Wake Forest | 4 | Devin Thomas, Wake Forest (H) |
| 3 | Zach LeDay vs. Florida State | 4 | Ben Lammers, Georgia Tech |
| OCKS | <i>'</i> | 4 | Boris Bojanovsky, Florida State |
| 4 | Zach LeDay vs. St. Joseph's | 3 | 10 times |
| 4 | Zach LeDay at Georgia Tech | | |
| 1 | Zach LaDay vs. Clamson | | |

| 2015-16 Starters | |
|--|--|
| obinson, Bibbs, Clarke, LeDay, Henry4-2 | |
| ıllen, Hudson, Bibbs, LeDay, Henry4-6 | |
| Vilson, Bibbs, Clarke, LeDay, Hudson2-0 | |
| obinson, Allen, Galloway, Blackshear, Henry1-0 | |
| obinson, Bibbs, Clarke, LeDay, Hudson1-0 | |
| obinson, Bibbs, LeDay, Hudson, Hamilton1-0 | |
| obinson, Allen, Wilson, Bibbs, Blackshear1-1 | |
| Vilson, Allen, Bibbs, Clark, LeDay0-1 | |
| Vilson, Bibbs, Blackshear, LeDay, Hudson0-1 | |
| Vilson, Bibbs, Allen, LeDay, Hudson0-1 | |
| Vilson, Bibbs, Allen, LeDay, Blackshear | |

Head Coach Buzz Williams



Buzz Williams begins his second season as the head men's basketball coach at Virginia Tech. Williams led the Hokies to an 11-22 overall record in his first season in Blacksburg.

In his inaugural season at Virginia Tech, Williams began building the culture that will allow the Hokies future success. The team went a long ways towards establishing an identity of hard work, accountability both on and off the court and a tough, competitive nature.

Williams came to Virginia Tech following six seasons as the head coach of the Marquette Golden Eagles. At Marquette, Williams had a record of 139-69 and led the team to five NCAA appearances, including a trip to the regional finals in the 2012-13 season, the same season the team won the Big East Conference regular season title. Williams led the Golden Eagles to a 69-39 Big East Conference record during his time in Milwaukee. Six Marquette players have made it to the NBA during Williams' tenure. In his eight seasons as a collegiate head coach, Williams has an overall record of 178-121.

"Buzz Williams' first season at Virginia Tech set a tone for the future," Virginia Tech Director of Athletics Whit Babcock said. "This program achieved on the court, in the classroom and in the community. His focus and tireless work ethic is indelible throughout the program. His expectations and standards are high and we will continue to improve in all areas because of this environment."

Williams was an assistant at Marquette in the 2007-08 season. MU concluded the year 25-10 and advanced to the second round of the NCAA Tournament for the first time since 2003.

His coaching career has included stints as an assistant, associate head and head coach. He has been at the NCAA Division I level for 19 seasons, and 2013-14 was his seventh campaign as a head coach. Williams has recruited and coached over 20 players who have earned all-conference accolades, including two league players of the year, two conference freshmen of the year and four Associated Press All-Americans.

Williams arrived in Milwaukee after serving for one season as the head coach at the University of New Orleans. He guided the Privateers to a 14-win campaign in 2006-07 and his roster featured Bo McCalebb, the Sun Belt Conference Player of the Year. UNO claimed fourth place in the Sun Belt's Western Division and advanced to the league tournament quarterfinals. The squad claimed as many victories on the road that season as it had in the previous three seasons combined. His recruiting class for the 2007-08 season was ranked in the top-50 nationally by HoopScoopOnline.com.

Prior to UNO, Williams served as an assistant coach and recruiting coordinator at Texas A&M for two seasons (2004-05 and 2005-06) under head coach Billy Gillispie. Both of his recruiting classes with the Aggies were ranked among the best in the nation and featured some of the top-ranked talent at the prep level. The squad made its first NCAA Tournament appearance in 25 years in 2005-06 and the previous team posted the top turnaround in the nation, improving its win total in 2004-05 by 14 games compared to 2003-04.

Williams spent four seasons (2000-01 through 2003-04) at Colorado State, serving as an assistant the first three seasons before being promoted to associate head coach in 2003-04. Two of his recruiting classes were ranked among the 40-best in the nation, including the 2003 group, which was tabbed No. 1 in the Mountain West Conference. Colorado State made its first NCAA Tournament appearance in 13 years during his tenure and he was named one of the top assistants in the country by HoopScoopOnline.com.

The Van Alstyne, Texas, native was previously an assistant at Northwestern State (1999-2000), Texas A&M- Kingsville (1998-99) and Texas-Arlington (1994-98). He earned a bachelor's degree in kinesiology from Oklahoma City University in 1994 before completing his master's work in the same field at Texas A&M-Kingsville in 1999.

Williams is married to the former Corey Norman and the couple has two daughters, Zera and Addyson, and two sons, Calvin and Mason.



Virginia Tech Basketball **QR** Codes

Scan the following QR code for links to bios for the 2015-16 Virginia Tech Hokies



Scan the following QR code for link to home page for 2015-16 Virginia Tech Hokies



Scan the following QR code for a link to the media resources page 2015-16 Virginia Tech Hokies



Virginia Tech Strategic Communications ON THE INTERNET WHO TO CONTACT

www.hokiesports.com

The official Web site of Virginia Tech athletics provides media and fans with schedules, results, rosters, bios, statistics, general releases and game notes on the Hokies.

The Gameday section has live stats, radio and television coverage information and other pertinent information. This section is for home games

The improved HokieVision page offers a wide range of fun, insightful and useful videos on and about the Hokies.

hokiesports.com/media

A media-only Web site is designed to make the media's job easier. Here you will find highresolution, color mug shots of every Hokie basketball player and coach available to download. Please contact the Athletics Communications Office for access to this media-only site.

Twitter

Follow the Hokies on Twitter @VT_MBBall.

Instagram

Follow the Hokies on Instagram @vthokiembb.

#HokieHuddle

The newest feature on hokiesports.com, #HokieHuddle gives fans and other interested individuals a behind-the-scenes look at all Virginia Tech sports. The men's basketball Huddle, available from a link off of the men's basketball page, offers videos, photo galleries, tweets, instagams and blogs about the Hokies.

http://www.hokiesports.com/mbasketball/ huddle/

www.theacc.com

Updated standings, results, schedules, statistics and notes are posted each week during the season.

He's Legendary

One of Virginia Tech's all-time greats, Howard Pardue, will be the Hokies' "ACC Legend" this season at the ACC Tournament ... The Legends will be honored at this year's ACC Men's Basketball Tournament in Washington D.C. at the annual ACC Legends Luncheon, which will be held Friday, March 11, beginning at noon at the Washington Marriott Marquis hotel ... The 2016 class will then be introduced

that evening to the Verizon Center crowd during

halftime of the first semifinal game.

Associate Athletic Director **Strategic Communications**

Pete Moris (540) 231-9965 - office morisvt@vt.edu

Request for Interviews

Men's Basketball SID

Bill Dyer

(540) 231-8852 - office (540) 998-5906 - cell wdyer@vt.edu

Social Media Inquiries

Assistant Director

Kelsey Appleton (540) 231-2228 - office (540) 739-0002 - cell kelsey89@vt.edu

Requests for Photos

Director of Photography

Dave Knachel (540) 231-1838 dknachel@vt.edu



Bill Dyer Associate Director of Strategic Communications

Kelsey Appleton Assistant Director of Strategic Communications



Virginia Tech Media Policies

Virginia Tech will observe these post-game policies on the road ... Immediately following the game, head coach Buzz Williams will address the team in the locker room ... After a "coolingoff" period, he will leave the locker room to do his radio interview ... Following Coach Williams' radio obligations, he will proceed directly to the post-game interview room and make his postgame remarks to the media there ... When Coach Williams completes his post-game remarks in the interview room, 2-3 Virginia Tech players will be available in the hall outside the team locker room ... This area will NOT be the post-game interview room ... This will be the only availability for Virginia Tech players post-game.

The Last Time That...

Tech scored 100 points and won: 105-92, vs. VMI, 11-18-13

Tech scored 100 points and lost: 100-104 2OT vs. Maryland, 2-27-10

Tech played in overtime: 60-68, OT, at Syracuse, 2-2-16

Tech played in consecutive overtime games: 82-77 vs. UAB, 11-28-15 & 79-81 vs. Northwestern, 12-1-15

Tech played 2 OT: 57-62, 2OT at Pittsburgh, 2-8-14

Tech played 3 OT: 86-90 at WVU, 2-2-83

Tech scored 100+ points: 105-92, vs. VMI, 11-18-13
Tech scored 90-99 points: 93-91, vs. Wake Forest, 1-13-16
Tech scored 80-89 points: 83-73, vs. Florida State, 2-20-16
Tech scored 70-79 points: 71-90, at Pittsburgh, 1-31-16
Tech scored 60-69 points: 60-57, vs. Clemson, 2-6-16
Tech scored 50-59 points: 58-82, at Duke, 1-9-16

Tech scored 50-59 points: 58-82, at Duke, 1-9-16 Tech scored 40-49 points: 49-65 at Miami, 2-17-16

Tech scored 30-39 points: 33-43 at East Carolina, 1966-67 season Tech scored 20-29 points: 27-40 at McGuire Gen., 1945-46 season Tech scored 10-19 points: 16-45 at Virginia, 1938-1939 season Tech scored less than 10 points: 7-31 at W&L, 1922-1923 season Tech allowed 100+ points: 100-104, 2OT vs. Maryland, 2-27-10 Tech allowed 90-99 points: 71-90, at Pittsburgh, 1-31-16 Tech allowed 80-89 points: 81-83, at Notre Dame, 1-20-16 Tech allowed 70-79 points: 83-73, vs. Florida State, 2-20-16

Tech allowed 60-69 points: 49-65 at Miami, 2-17-16 Tech allowed 50-59 points: 60-57, vs. Clemson, 2-6-16 Tech allowed 40-49 points: 80-45, vs. UAPB, 12-5-15

Tech allowed 30-39 points: 99-34, vs. Mount St. Mary's, 1-2-11

Tech allowed 20-29 points: 31-25 vs. Richmond, 2-1-46

Tech allowed 10-19 points: 60-19 vs. Lynchburg College, 1-9-46

Tech allowed less than 10 points: 28-9 vs. Hampden-Sydney, 1-17-23

Largest margin of victory: 83 points vs. Randolph Macon Academy, 87-4, 1-10-1911 Largest margin of victory in an ACC game: 29 points vs. Wake Forest, 94-65, 1-15-11

Two Tech players recorded double-doubles in a game: Zach LeDay (19 pts./10 rebs.) & Kerry Blackshear Jr. (11 pts./10 rebs.) vs. Lamar, 12-13-15 Two Tech players recorded double-doubles in consecutive games: vs. UNC, ACC Tournament, 3-13-09 and vs. Duquesne, NIT, 3-18-09 Tech player had five or more steals: Manny Atkins (5) vs. Mount St. Mary's, 1-2-11

20-Plus for LeDay

Zach LeDay scored 20-or-more points in three consecutive games earlier this season ... That marks the first time that a Hokie has scored 20-or-more points in three consecutive games since Erick Green in the 2012-13 season ... Green opened that season by scoring 20-or-more points in the first 12 games of the season.

Really Young Again This Season

The Hokies once again this season field one of the youngest teams in the nation ... According to kenpom.com, Tech is 307 out of 351 NCAA Division I teams in experience, at just 1.24 years per player ... Tech is 14th out of 15 ACC teams in experience ... Players new to the Virginia Tech program this season account for 58.2 percent of minutes played for the Hokies, second-highest among ACC teams.

426 and Counting

Tech has now hit a three-point field goal in 426 consecutive games, the most in school history ... The Hokies have hit a three-pointer in every game since joining the ACC in the 2004-05 season ... Since the three-point arc was added for the 1986-87 season, the Hokies have hit at least one three in all but three games ... The last time Tech did not record a three-point field goal in a game was at Providence on Feb. 1, 2003.

Hokies in NCAA Stats

In the most current release of NCAA stats (Feb. 22, 2016), the Hokies are 12th in the nation in free throw attempts and 17th in free throws made.

Our Name, Please

When referring to Virginia Tech, we ask that you please leave it at that - Virginia Tech ... Virginia Tech University is not now and never has been a name for the school ... The official name of the university is Virginia Polytechnic Institute and State University ... "Vah Tech", VPI, VPI&SU, VPI and SU and Va. Tech are also not recognized names and should not be used ... VT is acceptable as a shortened, agate form ... When referring to the school by its nickname, please use "Hokies" ... Your help in these matters is appreciated.

VT Career Assists

Here is where **Devin Wilson** stands on the all-time assists list at Virginia Tech.

Career Assists

| 468 |
|-----|
| 407 |
| 380 |
| 369 |
| 344 |
| |

The Last Time That....

Tech player had 10 or more assists in a game: Devin Wilson (11) vs. Duke, 2-25-15

Tech player had 20 or more rebounds in a game: Jeff Allen (21) vs. Longwood, 12-14-08

Two Tech players had double figures in rebounds: Kerry Blackshear Jr. (10 rebs.) & Zach LeDay (10 rebs.) vs. Lamar, 12-13-15

Two Tech players had five or more assists: Devin Wilson (5) & Adam Smith (5) vs. Michigan State, 11-22-13

Two Tech players scored 20 or more points: Jalen Hudson (27 points), Seth Allen (26 points) and Zach LeDay (20 points) vs. Louisville, 1-27-16

Three Tech players scored 20 or more points: Jalen Hudson (27 points), Seth Allen (26 points) and Zach LeDay (20 points) vs. Louisville, 1-27-16

Same two Tech players scored 20 or more points in consecutive games: Erick Green & Jarell Eddie 11-19-12 & 11-23-12

Tech freshman scored 20 or more points in a game: 32, Jalen Hudson, vs. Wake Forest, 3-10-15

Two Tech freshmen scored in double figures in a game: Chris Clarke (11 pts.) & Justin Robinson (16 pts.) at Virginia, 2-9-16

Three Tech freshmen scored in double figures in a game: Ahmed Hill (11 pts.), Jalen Hudson (23 pts.) & Justin Bibbs (10 pts.) vs. Duke, 2-25-15

Tech player scored 30-39 points in a game: 32, Justin Bibbs vs. Wake Forest, 1-13-16

Tech player scored 40-49 points in a game: 41, Dorenzo Hudson vs. Seton Hall, 1-2-10

Tech player scored 50+ points in a game: 51, Bimbo Coles vs. Southern Miss., 2-6-88

Tech defeated a ranked opponent on the road: 80-77 at No. 12/13 Clemson, 2-25-09

Tech defeated a ranked opponent at home: 70-68, vs. No. 4/4 Virginia, 1-4-16

Tech defeated a ranked opponent on a neutral court: 72-64, vs. No. 21 Virginia, 12-28-95, Roanoke Civic Center

Tech player had consecutive double-doubles: Kerry Blackshear Jr., 12-13-15 & 12-19-15

Tech freshman had consecutive double-doubles: Kerry Blackshear Jr., 12-13-15 & 12-19-15

Tech player had seven consecutive double-doubles: Jeff Allen, 1-25-11, 1-30-11, 2-2-11, 2-5-11, 2-13-11, 2-15-11 & 2-19-11

Tech held opponent without a double-figure scorer: 65-47 vs. Miami, ACC Tournament, 3-12-09

No Tech player scored in double figures: 41-57 vs. Temple, 2-25-96

Tech had six players score in double figures: vs. Lamar, 12-13-15

Tech did not make a three-point field goal: at Providence, 2-1-03

Tech's opponent did not make a three-point field goal: at NC State, 2-10-10

Tech did not shoot a free throw in the first half: at Miami, 12-8-13

Tech did not shoot a free throw in the second half: vs. Virginia, 12-5-10

Tech allowed a triple-double: Iman Shumpert (22 pts., 12 rebs., 11 assists), at Georgia Tech, 1-25-11

Tech held an opponent under 10 points in a half: 9 points, vs. Eastern Michigan, 12-22-11

Tech held an opponent under 20 points in a half: 16 pts., vs. UAPB, 12-5-15

Tech had double-figures in blocked shots: 13, 87-82, vs. West Virginia, 11-12-13

Tech came back from a double-figure deficit to win: 12 pts. (29-17), vs. Florida State, 2-20-16

Tech led by 20-or-more points at half time of a game: 28 pts., 51-23, vs. Lamar, 12-13-15

Tech had a walk-on score in double figures: Christian Beyer, 13 pts., vs. Alabama A&M, 12-14-14

Generous to His Teammates

At Notre Dame on Jan. 20, the Hokies' **Seth Allen** dished out a career-high eight assists ... That is a team, season-high and the most assists for a Hokie in an ACC game since **Devin Wilson** had 11 assists against Duke on Feb. 25 of last season ... It is the most assists by a Hokie in an ACC road games since Erick Green had eight assists at NC State on Feb. 16, 2013.

Overall, A Good Month

The Hokies finished the month of January 4-5 in ACC play ... That marks the fifth time that Tech had won four ACC games in January ... The most games Tech has ever won in January is five ... The Hokies were 5-2 in January in the 2006-07 season ... The nine total ACC games played in January 2016 is the most ACC games Tech has played in January.

ACC Features Tough Competition

At Miami, the Hokies played their second consecutive game against a nationally-ranked team ... That marked the fourth time this season that this has occurred (either AP or coaches poll, or both) ... Overall, it was ninth game against a team ranked in either poll this season, with seven of those games coming against ACC competition ... Last season, Tech played a total of seven games against ranked teams and six games the year before ... The eight games against AP-ranked teams ties a high for a season for the Hokies since joining the ACC in the 2004-05 season.

What's Next?

The Hokies conclude this final two-game road swing on Sunday night, as they travel to Winston-Salem to take on Wake Forest ... Tip time is 6:30 p.m. and the game will be televised by ESPNU.

SWAT!

In the loss to St. Joseph's on Dec. 22, **Zach LeDay** recorded a career-high four blocked shots ... That is the most by a Hokie this season and the most by a Hokie since Joey van Zegeren blocked six shots against Morgan State on Nov. 30, 2014 ... He had three blocked shots in the win over NC State, tied his career-high with four blocked shots in the win over Georgia Tech and had three more blocked shots against North Carolina ... In the win over Clemson, LeDay tied his career-high with four blocks.

2015-16 Roster



| No. | Name | POS | HT | WT | CL | HOMETOWN | HS/OTHER |
|-----|----------------------|-----|------|-----|-------|---------------------|-----------------------------------|
| 0 | Shane Henry | F | 6-8 | 210 | Sr. | Decatur, Ga. | Newton/Georgia Perimeter College |
| 4 | Seth Allen | G | 6-1 | 190 | r-Jr. | Woodbridge, Va. | Fredericksburg Christian/Maryland |
| 5 | Justin Robinson | G | 6-1 | 180 | Fr. | Manassas, Va. | St. James School (Md.) |
| 10 | Justin Bibbs | G | 6-5 | 200 | So. | Dayton, Ohio | Montverde Academy (Fla.) |
| 11 | Devin Wilson | G | 6-4 | 190 | Jr. | McKees Rocks, Pa. | Montour |
| 13 | Ahmed Hill | G | 6-5 | 205 | So. | Augusta, Ga. | Aquinas |
| 14 | Greg Donlon | F | 6-8 | 225 | r-Jr. | Midlothian, Va. | Cosby |
| 15 | Chris Clarke | G/F | 6-6 | 205 | Fr. | Virginia Beach, Va. | Cape Henry Collegiate School |
| 21 | Satchel Pierce | F | 7-0 | 245 | So. | Barberton, Ohio | The Kiski School (Pa.) |
| 22 | Johnny Hamilton | C | 7-0 | 230 | Jr. | Trinidad & Tobago | Jacksonville College |
| 23 | Jalen Hudson | G | 6-5 | 195 | So. | Richmond, Va. | St. Vincent-St. Mary |
| 24 | Kerry Blackshear Jr. | F | 6-10 | 240 | Fr. | Orlando, Fla. | Maynard Evans |
| 32 | Zach LeDay | F | 6-7 | 235 | r-Jr. | Dallas, Texas | The Colony/South Florida |
| 33 | Matt Galloway | G | 6-3 | 195 | r-Jr. | Sterling, Va. | Potomac Falls/Hood College |
| 42 | Ty Outlaw | G/F | 6-6 | 215 | Jr. | Roxboro, N.C. | Person County/Lee College |

Coaching Staff

Head Coach: Buzz Williams (Oklahoma City, 1994)

Assistant Coaches: Isaac Chew (Avila, 1998), Steve Roccaforte (Lamar, 1989), Jamie McNeilly (New Orleans, 2007)

Director of Men's Basketball Operations: Jeff Reynolds (UNCG, 1978)

Director of Player Personnel: Devin Johnson

Director of Student-Athlete Development: Lyle Wolf

Assistant to the Head Coach: Cara Jacobson

Director of Strength & Conditioning, Basketball Programs: David Jackson

Assistant Athletic Director for Sports Medicine: Ernest Eugene



| Cassell Coliseum | Castle |
|------------------|---------------|
| Carilion Court | cuh-RILL-vun |
| Ahmed Hill | |
| Steve Roccaforte | ROCK- ah-fort |

SHANE HENRY

SENIOR • FORWARD • 6-8 • 190
DECATUR, GA. • GA. PERIMETER COLLEGE

#0



| Opponent | Min | FG-A-% | 3FG-A-% | FT-A-% | O-D-T | Α | то | Blk | Stl | Pts |
|---------------------|-----|-----------|---------|--------|-------|---|----|-----|-----|-----|
| ALABAMA STATE# | 9* | 0-2000 | 0-0000 | 1-2500 | 0-2-2 | 0 | 0 | 1 | 0 | 1 |
| JACKSONVILLE STATE# | 14* | 3-4750 | 0-0000 | 0-2000 | 3-2-5 | 0 | 1 | 0 | 1 | 6 |
| VMI | 14* | 1-2500 | 0-0000 | 0-0000 | 0-3-3 | 0 | 1 | 2 | 2 | 2 |
| NORTH CAROLINA A&T | 6* | 0-0000 | 0-0000 | 1-4250 | 0-0-0 | 0 | 0 | 0 | 0 | 1 |
| Iowa State^ | 8* | 0-2000 | 0-0000 | 0-2000 | 0-2-2 | 0 | 1 | 0 | 0 | 0 |
| UAB^ | 7* | 0-2000 | 0-0000 | 0-0000 | 2-1-3 | 0 | 0 | 0 | 0 | 0 |
| NORTHWESTERN% | 4* | 0-0000 | 0-0000 | 0-0000 | 0-2-2 | 0 | 0 | 0 | 0 | 0 |
| ARKANSAS-PINE BLUFF | 7 | 0-2000 | 0-0000 | 1-2500 | 3-1-4 | 0 | 2 | 0 | 0 | 1 |
| at Radford | | | DNP | | | | | | | |
| LAMAR | 3 | 0-0000 | 0-0000 | 0-0000 | 0-2-2 | 0 | 1 | 0 | 0 | 0 |
| GRAMBLING STATE | 11* | 0-0000 | 0-0000 | 0-0000 | 1-1-2 | 1 | 1 | 0 | 2 | 0 |
| St. Joseph's | 0+ | 0-1000 | 0-0000 | 0-0000 | 0-0-0 | 0 | 0 | 0 | 0 | 0 |
| WEST VİRGINIA | 16 | 4-4-1.000 | 0-0000 | 4-7571 | 1-3-4 | 0 | 1 | 0 | 0 | 12 |
| NC STATE | 17* | 0-3000 | 0-0000 | 0-4000 | 0-4-4 | 0 | 0 | 2 | 0 | 0 |
| VIRGINIA | 9* | 0-0000 | 0-0000 | 0-2000 | 0-4-4 | 2 | 1 | 0 | 0 | 0 |
| at Duke | 11* | 3-5600 | 0-0000 | 0-0000 | 0-4-4 | 0 | 0 | 0 | 0 | 6 |
| WAKE FOREST | 11* | 2-2-1.000 | 0-0000 | 0-0000 | 0-3-3 | 0 | 0 | 0 | 0 | 4 |
| at Georgia Tech | 9* | 1-1-1.000 | 0-0000 | 0-0000 | 0-2-2 | 0 | 1 | 0 | 0 | 2 |
| at Notre Dame | 20* | 4-4-1.000 | 0-0000 | 3-7429 | 1-2-3 | 0 | 1 | 1 | 0 | 11 |
| NORTH CAROLINA | 6* | 1-1-1.000 | 0-0000 | 0-0000 | 0-0-0 | 0 | 0 | 1 | 0 | 2 |
| LOUISVILLE | 18* | 0-2000 | 0-0000 | 0-0000 | 0-3-3 | 0 | 0 | 0 | 1 | 4 |
| at Pittsburgh | 9* | 1-1-1.000 | 0-0000 | 0-0000 | 0-1-1 | 0 | 0 | 0 | 0 | 2 |
| at Syracuse | | | DNP | | | | | | | |
| CLEMSON | 2 | 0-0000 | 0-0000 | 0-0000 | 0-1-1 | 0 | 1 | 0 | 0 | 0 |
| at Virginia | 1 | 0-0000 | 0-0000 | 0-0000 | 0-0-0 | 0 | 0 | 0 | 0 | 0 |
| at Miami | 4 | 0-0000 | 0-0000 | 0-0000 | 0-1-1 | 0 | 0 | 2 | 0 | 0 |
| FLORIDA STATE | 12 | 1-1-1.000 | 0-0000 | 0-2000 | 0-2-2 | 0 | 0 | 1 | 1 | 2 |
| at Boston College | | | | | | | | | | |
| at Wake Forest | | | | | | | | | | |
| | | | | | | | | | | |

^{*-} ACC games; # - Emerald Coast Classic (Blacksburg, Va.).; ^- Emerald Coast Classic (Destin, Fla.); % - Big 10/ACC Challenge;

PITTSBURGH

MIAMI

2015-16: Started in all six contests through UAB ... Grabbed four boards and picked up one point from the free throw line in the opener against Alabama State ... Scored a season high six points shooting 3-4 from the field with five rebounds in 14 minutes against Jacksonville State ... Blocked two shots, grabbed two steals and snagged three defensive boards against VMI, adding two points ... Picked up a point from the charity stripe in win over North Carolina A&T ... Grabbed two defensive rebounds against lowa State ... Cleaned three rebounds off the glass in a win over UAB ... Snagged two defensive rebounds against Northwestern ... Scored a point from the free throw line and grabbed three rebounds against Arkansas-Pine Bluff ... Grabbed two boards against Forambling State ... Drained a career-high 12 points on 4-for-4 from the field and picked up four points at the charity stripe against West Virginia ... Grabbed four rebounds and recorded two blocks against NC State ... Snagged four rebounds and ished out a career-high two assists against Virginia ... Scored six points, shooting 3-for-5 from the floor, and grabbed four rebounds against Duke ... Shot a perfect 2-for-2 from the floor for four points and three rebounds against Wake Forest ... Scored two points and grabbed two rebounds against Storm the floor for four points and three rebounds, recorded one steal and scored four points against Notre Dame ... Scored two points and recorded one rebound against Pitt ... Grabbed one rebound against Clemson ... Saw one minute of action against Virginia ... Grabbed one rebound and recorded two blocks against Miami ... Scored two points, snagged two boards and recorded one block and steal against Florida State.

2014-15: Has played in 31 games and logged 16 starts ... Brought down eight rebounds and blocked three shorts in the opener against Maryland-Eastern Shore ... Made the first start of his career against Northern lowa ... Blocked three shots and grabbed four rebounds against Morgan State ... Scored four points and grabbed three rebounds at Penn State ... Blocked a shot and grabbed two rebounds in nine minutes against Radford ... Had six boards and six points against Alabama A&M ... Scored six points and set a new career high with 13 boards against VMI ... Blocked two shots and grabbed five rebounds in 12 minutes against Presbyterian ... Missed just one shot en-route to a 10-point, nine-rebound performance at No. 15 North Carolina ... Scored nine points and grabbed eight rebounds in just seven minutes of action at Syracuse ... Played an efficient nine minutes against Florida State, not missing a shot en-route to a six-point, three-steal performance ... Didn't miss a field goal, putting up 10 points in 12 minutes against Georgia Tech ... Added four points, four rebounds and two blocks in the ACC Tournament win over Wake Forest.

Before Tech: Transferred to Tech after spending year playing at Georgia Perimeter College ... Earned Defensive Player of the Year honors, as well as First Team All-Conference and All-Freshman Team accolades ... Averaged 13.2 points, 12.5 rebounds and 4.7 blocks per game at Georgia Perimeter ... Lettered at Newton High School where he earned All-Region honors.

Personal: Shane Linden Henry ... Son of Henry Wynter and Kimberly Gethers-Wynter ... Has five siblings: Sandra, Shana, Trina, Tashauna and Makai ... Plans to major in psychology.

CAREER HIGHS

Points

Career 12 vs West Virginia (12/30/15) ACC 11 at Notre Dame (1/20/16)

Minutes Played

Career 24 VMI (12/22/14)

ACC 20, 2x, last at Notre Dame (1/20/16)

Field Goals Made

Career 4, 5x, last at Notre Dame (1/20/16) ACC 4, 4x, last at Notre Dame (1/20/16)

Field Goal Attempts

Career 8 VMI (12/22/14) ACC 6 at Syracuse (2/3/15)

3-PT Field Goals Made

Career N/A ACC N/A

3-PT Field Goal Attempts

Career N/A ACC N/A

Free Throws Made

Career 4 vs West Virginia (12/30/15) ACC 3 at Notre Dame (1/20/16)

Free Throw Attempts

Career 7, 2x, last at Notre Dame (1/20/16) ACC 7 at Notre Dame (1/20/16)

. 7 at Notre Dame (1/20)

Rebounds

Career 13 VMI (12/22/14)

ACC 9 at North Carolina (1/18/15)

Assists

Career 2 vs Virginia (1/4/16) ACC 2 vs Virginia (1/4/16)

Blocks

Career 3, 3x, last VMI (12/22/14) ACC 2, 3x, last vs Miami (2/17/16)

Steals

Career 3 vs Florida State (2/7/15) ACC 3 vs Florida State (2/7/15)

| Year | GP -GS | Min -Avg. | FGM -FGA -Pct. | 3FG -FGA -Pct. | FTM -FTA -Pct. | Off. Def. Reb-Avg. | А ТО | Blk Stl | TP Avg. |
|---------|--------|-----------|----------------|----------------|----------------|--------------------|------|---------|---------|
| 2014-15 | 31 16 | 318 10.3 | 31 73 .425 | 0 0 .000 | 10 22 .455 | 26 58 84 2.7 | 3 21 | 28 8 | 72 2.3 |
| 2015-16 | 25 17 | 228 9.1 | 21 39 .538 | 0 0 .000 | 10 34 .294 | 11 46 57 2.3 | 2 11 | 11 5 | 52 2.1 |
| ΤΟΤΔΙ | 56 33 | 546 9.8 | 52 112 464 | 0 0 000 | 20 56 357 | 37 104 141 25 | 5 32 | 39 13 | 124 22 |

DEVIN WILSON

Junior • Guard • 6-4 • 190 McKees Rocks, Pa. • Montour





| Opponent ALABAMA STATE# | Min | FG-A-% | 3FG-A-% DNP | FT-A-% | O-D-T | Α | то | Blk | Stl | Pts |
|-----------------------------------|-----|-----------|-----------------------|-----------|-------|---|----|-----|-----|-----|
| JACKSONVILLE STATE# | | | DNP | | | | | | | |
| VMI | | | DNP | | | | | | | |
| NORTH CAROLINA A&T | 23 | 0-0000 | 0-0000 | 2-4500 | 0-1-1 | 3 | 1 | 0 | 0 | 2 |
| Iowa State^ | 20 | 1-1-1.000 | 0-0000 | 0-0000 | 0-2-2 | 2 | 0 | 0 | 0 | 2 |
| UAB^ | 24 | 1-1-1.000 | 0-0000 | 5-6833 | 0-3-3 | 5 | 2 | 0 | 0 | 7 |
| NORTHWESTERN% | 31 | 1-3333 | 0-1000 | 2-2-1.000 | 0-1-1 | 5 | 1 | 0 | 1 | 4 |
| ARKANSAS-PINE BLUFF | 21 | 0-1000 | 0-0000 | 2-2-1.000 | 0-4-4 | 2 | 0 | 0 | 2 | 2 |
| at Radford | 27* | 3-3-1.000 | 1-1-1.000 | 0-0000 | 0-3-3 | 5 | 2 | 0 | 1 | 7 |
| LAMAR | 26* | 0-3000 | 0-1000 | 1-2500 | 0-1-1 | 3 | 0 | 0 | 1 | 1 |
| GRAMBLING STATE | 24 | 1-4250 | 0-0000 | 0-0000 | 0-0-0 | 4 | 1 | 0 | 2 | 2 |
| St. Joseph's | 26* | 0-4000 | 0-3000 | 1-2500 | 1-3-4 | 3 | 2 | 0 | 0 | 1 |
| WEST VIRGINIA | 34* | 2-2-1.000 | 0-0000 | 0-2000 | 0-0-0 | 1 | 4 | 0 | 1 | 4 |
| NC STATE | 19 | 0-2000 | 0-1000 | 1-2500 | 0-2-2 | 0 | 0 | 0 | 0 | 1 |
| VIRGINIA | 16 | 1-2500 | 0-1000 | 0-0000 | 0-2-2 | 2 | 0 | 0 | 1 | 2 |
| at Duke | 17 | 0-2000 | 0-0000 | 0-0000 | 0-2-2 | 1 | 0 | 0 | 0 | 0 |
| WAKE FOREST | 14 | 0-1000 | 0-0000 | 0-0000 | 0-0-0 | 0 | 0 | 0 | 3 | 0 |
| at Georgia Tech | 24 | 1-1-1.000 | 0-0000 | 2-2-1.000 | 0-0-0 | 1 | 1 | 0 | 1 | 4 |
| at Notre Dame | 11 | 0-0000 | 0-0000 | 0-0000 | 0-0-0 | 0 | 2 | 0 | 0 | 0 |
| NORTH CAROLINA | 22 | 2-3667 | 1-1-1.000 | 0-1000 | 0-3-3 | 3 | 1 | 0 | 2 | 3 |
| LOUISVILLE | 14 | 0-0000 | 0-0000 | 0-0000 | 1-0-1 | 0 | 0 | 0 | 0 | 0 |
| at Pittsburgh | 27 | 0-4000 | 0-2000 | 0-0000 | 0-3-3 | 4 | 3 | 0 | 0 | 0 |
| at Syracuse | 27* | 1-1-1.000 | 1-1-1.000 | 0-0000 | 0-0-0 | 2 | 3 | 0 | 1 | 3 |
| CLEMSON | 28* | 0-3000 | 0-1000 | 0-0000 | 0-2-2 | 4 | 1 | 0 | 1 | 0 |
| at Virginia | 34* | 0-3000 | 0-1000 | 0-0000 | 0-3-3 | 2 | 1 | 0 | 0 | 0 |
| at Miami | 25* | 0-3000 | 0-1000 | 0-1000 | 1-4-5 | 2 | 1 | 0 | 2 | 0 |
| FLORIDA STATE | 27 | 1-2500 | 0-1000 | 0-0000 | 0-2-2 | 2 | 1 | 0 | 1 | 2 |
| at Boston College | | | | | | | | | | |
| at Wake Forest | | | | | | | | | | |
| PITTSBURGH | | | | | | | | | | |

^{*-} ACC games; # - Emerald Coast Classic (Blacksburg, Va.).; ^- Emerald Coast Classic (Destin, Fla.); % - Big 10/ACC Challenge;

MIAMI

2015-16: Made his first appearance of the season against North Carolina A&T, recording two points and one rebound, with three assists ... Scored two points in 20 minutes of action against lows State, adding two defensive rebounds ... Scored five points from the free throw line against UAB en route to seven total points, with a season-high five assists and three rebounds ... Scored four points and dished out five assists in a season-high 31 minutes against Northwestern ... Added two points to four rebounds and two assists and steals against Arkansas-Pine Bluff ... Went a perfect 3-for-3 from the floor en route to seven points and dished out five assists against Radford ... Scored a single point from the free throw line to go along with three assists and a rebound against Lamar ... Moved into the program's top 10 all-time assists list after dishing out four dimes against Grambling State ... Scored one point from the free throw line and grabbed four boards to go alone with three assists against St. Joseph's ... Scored four points on a perfect 2-for-2 from the floor against West Virginia ... Grabbed two rebounds and scored one point from the free throw line against North Carolina State ... Scored two points, grabbed two boards and disributed two assists against Virginia ... Snagged two defensive rebounds and dished out one dime against Duke ... Dished out three dimes against Wake Forest ... Scored four points in addition to distributing one assist and one steal against Georgia Tech ... Saw 11 minutes of action against North Carolina ... Snagged one rebound against Louisville ... Grabbed three boards and dished out four assists against Pitt ... Scored three points, dished out two assists and snagged one steal against Syracuse ... Dished out four dimes, grabbed two rebounds and recorded one steal against Clemson ... Distributed two assists and grabbed three rebounds against Virginia ... Snagged five rebounds, dished out two dimes and recorded to blocks against Miami ... Scored two points, grabbed two rebounds and dis

2014-15: Played in all 33 games, starting 28 ... Had six assists and five points in the opener against Maryland-Eastern Shore ... Scored 13 points and added nine assists against Liberty ... Scored 10 points and added three assists and two steals against Appalachian State ... Had four assists against Northern lowa ... Scored seven points against Miami (OH) ... Recorded the first double-double of his career with 10 points and 11 assists, also adding seven rebounds against Morgan State ... Had three steals at Penn State ... Scored 11 points and grabbed six rebounds against Radford ... Had 10 points and five rebounds against The Citadel ... Put up 16 points and added six assists against VMI ... Had eight points and five assists against Presbyterian ... Scored seven points at No. 17 West Virginia ... Had 13 points and eight assists against Syracuse ... Never turned the ball over, finishing with seven assists and is points ... Had 14 points and afour rebounds at No. 6 Louisville ... Scored 11 points against No. 8 Notre Dame ... Grabbed five rebounds and scored seven points against No. 2 Virginia ... Had seven assists, the rebounds and five points in the win over Pitt ... Didn't miss a shot at Wake Forest, finishing the game with 11 points and six assists... Had five assists and three rebounds at Clemson ... Scored 11 points and grabbed four rebounds at No. 2 Virginia ... Had 13 sasists against No. 4 Duke ... Scored eight points and grabbed four rebounds at No. 2 Virginia ... Had five points and five assists against No. 4 Duke ... Scored eight points and grabbed four rebounds at No. 2 Virginia ... Had five points and five assists against No. 4 Duke ... Scored eight points and three steals in the Hokies' ACC Tournament.

High School: Won four letters under Coach Adam Kaufman at Montour High School ... Helped his team to the state championship twice, also bringing home a pair of district titles ... Earned First Team All-State honors ... Named Player of the Year by the Pittsburgh Post-Gazette and Tribune Review.

Personal: Devin Alexander Wilson ... Born October 17, 1994 in McKees Rocks, Pa. ... Son of Pierre and Romi Wilson ... Has one brother, Christian, who played football at North Carolina ... Plans to study political science.

CAREER HIGHS

Points

Career 26 vs Wake Forest (1/22/13) ACC 26 vs Wake Forest (1/22/13)

Minutes Played

Career 46 at Pittsburgh (2/8/14) ACC 46 at Pittsburgh (2/8/14)

Field Goals Made

Career 7 at Notre Dame (1/19/14) ACC 7 at Notre Dame (1/19/14)

Field Goal Attempts

Career 13 vs North Carolina (3/1/14) ACC 13 vs North Carolina (3/1/14)

3-PT Field Goals Made

Career 3 vs Wake Forest (1/22/14) ACC 3 vs Wake Forest (1/22/14)

3-PT Field Goal Attempts

Career 6 vs North Carolina (3/1/14) ACC 6 vs North Carolina (3/1/14)

Free Throws Made

Career 11 vs Wake Forest (1/22/14) ACC 11 vs Wake Forest (1/22/14)

Free Throw Attempts

Career 14 vs Wake Forest (1/22/14) ACC 14 vs Wake Forest (1/22/14)

Rehounde

Career 7 vs UNCG (12/28/13), vs MSU (11/30/14)

5, 2x, last at Miami (2/17/16)

Assists

ACC

Career 11, 3x, last vs Duke (2/25/15) ACC 11 vs Duke (2/25/15)

Blocks

Career 1, 6x, last vs Morgan State (11/30/14)) ACC 1, 3x, last vs North Carolina (3/1/14)

Steals

Career 3, 4x, last vs Wake Forest (1/13/16) ACC 3, 4x, last vs Wake Forest (1/13/16)

| Year | GP -GS | Min -Avg. | FGM -FG | A -Pct. | 3FG - | FGA -Pcf | . FTM | -FTA | -Pct. | Off. | Def. | Reb- | Avg. | Α | TO | Blk | Stl | TP | Avg. |
|---------|--------|-----------|---------|---------|-------|----------|-------|------|-------|------|------|------|------|-----|-----|-----|-----|-----|------|
| 2013-14 | 31 31 | 1081 34.9 | 75 20 |)1 .373 | 14 | 45 .31 | 1 122 | 185 | .659 | 15 | 85 | 100 | 3.2 | 148 | 90 | 5 | 25 | 286 | 9.2 |
| 2014-15 | 33 28 | 990 30.0 | 63 14 | 40 .450 | 8 | 27 .29 | 5 79 | 112 | .705 | 13 | 84 | 97 | 2.9 | 140 | 63 | 2 | 29 | 213 | 6.5 |
| 2015-16 | 24 8 | 561 23.4 | 15 | .306 | 3 | 16 .18 | 3 16 | 26 | .615 | 3 | 41 | 44 | 1.8 | 56 | 27 | 0 | 20 | 49 | 2.0 |
| TOTAL | 88 67 | 2632 29.9 | 153 39 | .392 | 25 | 88 .28 | 1 217 | 323 | .672 | 31 | 210 | 241 | 2.7 | 344 | 180 | 7 | 74 | 548 | 6.2 |

SETH ALLEN

R-JUNIOR • GUARD • 6-1 • 195 Woodbridge, Va. • Fredericksburg Christian / MARYLAND





| Opponent Min FG-A-% 3FG-A-% FT-A-% O-D-T A TO | Blk | Stl | Pts |
|--|-----|-----|-----|
| ALABAMA STATE# 27* 2-9222 2-7286 7-8875 0-4-4 4 4 | 0 | 0 | 13 |
| JACKSONVILLE STATE# 21 2-9222 0-4000 3-6500 0-3-3 1 5 | 0 | 0 | 7 |
| VMI 25 5-11455 3-5600 4-7571 0-6-6 3 4 | 1 | 0 | 17 |
| NORTH CAROLINA A&T 13 2-54000 0-2000 3-56000 0-2-2 2 1 | 0 | 0 | 7 |
| lowa State^ 27 4-13308 0-5000 2-3667 0-1-1 2 1 | 0 | 1 | 10 |
| UAB^ 36 7-19368 2-9222 7-8875 0-4-4 1 3 | 0 | 0 | 23 |
| NORTHWESTERN% 35 7-15467 4-8500 7-8875 0-4-4 2 3 | 0 | 2 | 25 |
| ARKANSAS-PINE BLUFF 20 3-8375 0-3000 5-6833 0-1-1 1 4 | 1 | 1 | 11 |
| at Radford 23 5-12417 1-5200 6-9667 0-2-2 2 1 | 0 | 0 | 17 |
| LAMAR 25 4-10400 1-4250 1-1-1.000 1-3-4 7 1 | 1 | 0 | 10 |
| GRAMBLING STATE 28* 5-14357 1-7143 2-4500 1-6-7 1 1 | 0 | 2 | 13 |
| St. Joseph's 32* 7-16438 3-7429 1-2500 0-4-4 1 5 | 0 | 1 | 18 |
| WEST VIRGINIA 18 2-3667 0-2000 4-4-1.000 0-2-2 1 4 | 0 | 1 | 10 |
| NC STATE 39* 9-19474 3-5600 2-2-1.000 1-3-4 1 2 | | 1 | 23 |
| VIRGINIA 34* 4-11364 2-5400 3-6500 0-2-2 3 3 | 0 | 1 | 13 |
| at Duke 30* 1-9111 0-2000 1-2500 0-3-3 2 5 | 1 | 0 | 3 |
| WAKE FOREST 32* 2-7286 0-3000 2-3667 0-1-1 4 1 | 0 | 0 | 6 |
| at Georgia Tech 26* 1-4250 0-1000 11-13846 0-2-2 4 5 | | 2 | 13 |
| at Notre Dame 30* 5-14357 1-5200 9-11818 0-2-2 8 3 | 0 | 1 | 20 |
| NORTH CAROLINA 34* 2-11182 1-5200 6-8750 1-4-5 4 4 | 0 | 2 | 11 |
| LOUISVILLE 30* 6-13462 1-7143 13-14929 0-4-4 2 4 | 0 | 1 | 26 |
| at Pittsburgh 33* 7-10700 5-5-1.000 9-12750 1-5-6 3 5 | 1 | 0 | 28 |
| at Syracuse 39* 4-12333 2-6333 1-2500 0-4-4 4 4 | 0 | 1 | 11 |
| CLEMSON 32* 4-11364 1-5200 1-1.000 1-2-3 1 3 | 0 | 0 | 10 |
| at Virginia 30* 3-9333 0-2000 0-0000 0-1-1 2 0 | | 0 | 6 |
| at Miami 19* 1-6167 1-2500 2-2-1.000 0-0-0 1 5 | - | 0 | 5 |
| FLORIDA STATE 25 7-11636 4-5800 5-7714 0-5-5 2 0 | 0 | 1 | 23 |
| at Boston College | | | |
| at Wake Forest | | | |

^{*-} ACC games; # - Emerald Coast Classic (Blacksburg, Va.).; ^- Emerald Coast Classic (Destin, Fla.); % - Big 10/ACC Challenge;

2015-16: Made his first start as a Hokie in the season opener against Alabama State, scoring 13 points with four boards and four assists ... Scored seven points, including three from the charity stripe, with three rebounds against Jacksonville State ... Dropped a career high 17 points shooting 5-for-11 from the floor, 3-for-5 from downtown and 4-for-7 from the line with a season high six rebounds and three dishes against VMI ... Drained seven points with two assists and two rebounds against North Carolina A&T. ... Scored in double-digits for the third time, draining 10 points to go along with one board, two assists and his first steal as a Hokie ... Went off for 23 points, his career's high, on 7-for-19 from the floor and a near-perfect 7-for-8 from the charity stripe with three rebounds ... Had a career night against Northwestern, scoring 25 points on 7-for-15, three from downtown, and grabbed four defensive boards to go along with two steals ... Drained 11 points, including 5-for-6 from the free throw line, to go along with one board, an assist, a block and a steal against Arkansas-Pine Bluff ... Scored 17 points in 23 minutes, including 6-for-9 from the charity stripe, and added two rebound and assists against Radford ... Dished out a career-high seven assists to go with 10 points and four boards against Lamar ... Grabbed a career-high seven boards, six on the defensive end, and scored 13 points against Grambling State ... Scored 18 points against St. Joseph's, including three from beyond the arc, and added four rebounds, one assist and one steal ... Drained 10 points for his 11th double-digit outing of the season against West Virginia ... Scored 23 points in 39 minutes with four rebounds, one assist one steal and one block against West Virginia ... Scored 23 points in 39 minutes with four rebounds, one assist and one steal ... Drained 10 points for his 11th double-digit outing of the season against West Virginia ... Scored 20 points, including 9-of-11 from the free throw line, scoring all 13 points and dish

2014-15: Sat out per NCAA transfer rules

PITTSBURGH

MIAMI

At Maryland: Played in 20 games as a sophomore for the Terps, making 15 starts ... Averaged 13.4 points and 3.0 assists in his second season after missing the first 12 games due to injury ... Tallied 36 steals as a freshman, also averaging 7.8 ppg ... Earned ACC Rookie of the Week honors (2/18/13) after scoring 16 points and sealing the upset of then-No. 2 Duke.

High School: Won a letter in each of his two years at Fredericksburg Christian ... Graded at 89 and a three-star prospect by ESPN.com ... Rated the 42nd best shooting guard by ESPN and the 7th best player in Virginia ... Averaged 20 points, five assists and four rebounds as a senior ... Led Fredericksburg Christian to a 31-2 record and a conference title as a junior ... Took just 42 high school games to score his 1,000th career point.

Personal: Born Oct. 20, 1994 in Fairfax, Virginia ... Son of Joe and Deborah Allen ... Is the youngest of four children: Starr (sister) and (brothers) Cameron and Brandon, who played basketball at Mount Olive College in North Carolina ... Father played running back at Arizona State University ... Plans to major in international studies.

CAREER HIGHS

Points

Career 28 at Pittsburgh (1/31/16) ACC 28 at Pittsburgh (1/31/16)

Minutes Played

39, 2x, last at Syracuse (2/2/16) Career ACC 39, 2x, last at Syracuse (2/2/16)

Field Goals Made

9 vs NC State (1/2/16) Career 9 vs NC State (1/2/16) ACC

Field Goal Attempts

19 vs NC State (1/2/16) 19 vs NC State (1/2/16) ACC

3-PT Field Goals Made

5 vs Pittsburgh (1/31/16) Career ACC 5 vs Pittsburgh (1/31/16)

3-PT Field Goal Attempts

9 vs UAB (11/28/15) Career 7 vs Louisville (1/27/16) ACC

Free Throws Made

Career 13 vs Louisville (1/27/16) 13 vs Louisville (1/27/16)

Free Throw Attempts

Career 14 vs Louisville (1/27/16) ACC 14 vs Louisville (1/27/16)

Rebounds

Career 7 vs Grambling State (12/19/15) ACC 6 at Pittsburgh (1/31/16)

Assists

Career 8 at Notre Dame (1/20/16) ACC 8 at Notre Dame (1/20/16)

Blocks

1, 8x, last at Virginia (2/9/16) Career ACC 1, 5x, last at Virginia (2/9/16)

Steals

Career 2, 4x, last vs North Carolina (1/24/16) ACC 2, 2x, lastvs North Carolina (1/24/16)

| Year | GP -GS | Min -Avg. | FGM -FGA | -Pct. | 3FG -F0 | GA -Pct. | FTM -FTA | -Pct. | Off. | Def. | Reb - | Avg. | Α | TO | Blk | Stl | TP Avg. |
|---------|--------|-----------|----------|-------|---------|----------|----------|-------|------|------|-------|------|----|----|-----|-----|----------|
| 2015-16 | 27 16 | 763 28.3 | 112 294 | .381 | 38 1 | 26 .302 | 117 154 | .760 | 6 | 80 | 86 | 3.2 | 69 | 82 | 7 | 20 | 379 14.0 |
| TOTAL | 27 16 | 763 28.3 | 112 294 | .381 | 38 1 | 26 .302 | 117 154 | .760 | 6 | 80 | 86 | 3.2 | 69 | 82 | 7 | 20 | 379 14.0 |

ZACH LEDAY

R-Junior • Forward • 6-7 • 235 Dallas, Texas • The Colony/South Florida

#32



| 0 | N/I: | FC A 0/ | 3FC A 0/ | FT A 0/ | 0 D T | | то. | Blk | CAI | Dan |
|----------------------------|------------|----------|-----------|-----------|--------|------------|-----|-----|-----|-----|
| Opponent ALABAMA STATE# | Min 35* | FG-A-% | 3FG-A-% | FT-A-% | O-D-T | A 2 | TO | | Stl | Pts |
| | | 10-16625 | 0-0000 | 6-9667 | 7-8-15 | _ | 0 | 1 | 0 | 26 |
| JACKSONVILLE STATE# | 33* | 6-11545 | 1-1-1.000 | 2-4500 | 5-4-9 | 2 | 2 | 2 | 1 | 15 |
| VMI | 34* | 3-11273 | 0-0000 | 7-7-1.000 | 3-7-10 | 0 | 2 | 1 | 0 | 13 |
| NORTH CAROLINA A&T | 26* | 8-14571 | 0-3000 | 10-12833 | 4-8-12 | 2 | 0 | 2 | 2 | 26 |
| lowa State^ | 23* | 8-14571 | 1-3333 | 2-4500 | 6-2-8 | 1 | 1 | 0 | 0 | 19 |
| UAB^ | 29* | 4-11364 | 0-1000 | 7-10700 | 5-5-10 | 2 | 2 | 1 | 0 | 15 |
| NORTHWESTERN% | 17* | 0-4000 | 0-1000 | 2-2-1.000 | 0-1-1 | 0 | 1 | 1 | 0 | 2 |
| ARKANSAS-PINE BLUFF | 26* | 2-8250 | 0-0000 | 9-10900 | 4-6-10 | 0 | 4 | 0 | 1 | 13 |
| at Radford | 27* | 3-7429 | 0-0000 | 1-2500 | 3-6-9 | 3 | 1 | 1 | 1 | 7 |
| LAMAR | 29* | 8-13615 | 0-2000 | 3-4750 | 4-6-10 | 0 | 3 | 2 | 1 | 19 |
| GRAMBLING STATE | 19 | 6-14429 | 0-0000 | 2-3667 | 6-3-9 | 2 | 1 | 2 | 1 | 14 |
| St. Joseph's | 35* | 4-9444 | 0-0000 | 2-3667 | 4-7-11 | 1 | 4 | 4 | 2 | 10 |
| WEST VIRGINIA | 33* | 2-7286 | 0-000 | 7-10700 | 2-7-9 | 2 | 1 | 1 | 1 | 11 |
| NC STATE | 41* | 2-6333 | 0-1000 | 5-6833 | 5-7-12 | 1 | 0 | 3 | 1 | 9 |
| VIRGINIA | 37* | 8-15533 | 3-4750 | 3-4750 | 3-4-7 | 1 | 1 | 1 | 2 | 22 |
| at Duke | 36* | 6-11545 | 0-1000 | 6-61000 | 3-6-9 | 2 | 1 | 1 | 0 | 18 |
| WAKE FOREST | 27* | 6-10600 | 4-4-1.000 | 4-5800 | 0-3-3 | 4 | 2 | 0 | 0 | 20 |
| at Georgia Tech | 33* | 7-15467 | 1-4250 | 6-8750 | 1-6-7 | 0 | 2 | 4 | 0 | 21 |
| at Notre Dame | 32* | 7-11636 | 2-2-1.000 | 6-7857 | 0-2-2 | 1 | 1 | 0 | 0 | 22 |
| NORTH CAROLINA | 34* | 3-8375 | 2-3667 | 9-11818 | 1-3-4 | 2 | 4 | 3 | 0 | 17 |
| LOUISVILLE | 38* | 6-11545 | 0-1000 | 8-8-1.000 | 1-2-3 | 1 | 1 | 2 | 1 | 20 |
| at Pittsburgh | 32* | 5-13384 | 1-4250 | 1-2500 | 3-6-9 | 1 | 3 | 1 | 1 | 12 |
| at Syracuse | 35* | 6-11545 | 0-1000 | 1-2500 | 3-5-8 | 2 | 3 | 0 | 2 | 13 |
| CLEMSON | 34 | 5-13384 | 0-0000 | 9-10900 | 4-8-12 | 2 | 0 | 4 | 1 | 19 |
| at Virginia | 17 | 1-7143 | 1-4250 | 4-4-1.000 | 0-4-4 | 1 | 4 | 0 | 1 | 7 |
| at Miami | 22* | 2-9-,222 | 0-3000 | 2-21000 | 2-1-3 | 0 | 0 | 0 | 0 | 6 |
| FLORIDA STATE | 30* | 6-9667 | 0-0000 | 0-2000 | 0-3-3 | 0 | 2 | 1 | 3 | 12 |
| at Boston College | | | . , | | | - | _ | | _ | |
| at Wake Forest | | | | | | | | | | |
| at traite to test | | | | | | | | | | |

| *- ACC games; # - Emerald Coast Classic (Blacksburg, Va.).; ^- Emerald Coast Classic (Des | rtin Ela 1.04 Pia 10/ACC Challango |
|---|---|
| -ACC garries, # - Errierala Coast Classic (blacksburg, va.)., ^- Errierala Coast Classic (be: | still, ria.), 70 - bly 10/ACC Challerige, |

2015-16: Opened his Virginia Tech career with a double-double, 26 points/15 rebounds and two assists, in the season opener against Alabama State ... Scored 15 points with two assists, two blocks and nine boards against Jacksonville State ... Made is three straight games in double figure, scoring 13 points with 10 rebounds, including a perfect 7-for-7 from the line against VMI ... Recorded his third double-double in four games with 26 points and 12 rebounds, adding four dishes, two blocks and two steals against North Carolina A&T ... Scored 19 points on 8-for-14 from the floor while cleaning up six offensive boards, eight total against lowa State ... Notched his fourth double-double as a Hokie with 15 points and 10 rebounds as well as two assists ... Went a perfect 2-for-2 from the free throw line and grabbed a defensive rebound against Northwestern ... Picked up his fifth double-double in eight games with 13 points and 10 rebounds, including 9-for-10 from the charity stripe ... Grabbed nine rebounds and scored seven points with a season-high three assists against Radford ... Scored 19 points to go along with 10 boards for his sixth double-double of the season against Lamar ... Narrowly missed another double-double against Grambling State, finishing with 19 points, 9 rebounds and two each of assists, blocks and steals ... Notched another double-double with 10 points and 11 assists, which recording a career-high four blocks against Virginia ... Scored ine points and grabbed 12 boards in an outing higlighted by three massive blocks against Virginia ... Scored nine points and grabbed 12 boards in an outing higlighted by three massive blocks against Virginia ... Scored 21 points, grabbed 18 points and grabbed nine rebounds and distributed three assists against Wake Forest ... Scored 21 points, grabbed seven boards and grabbed nine rebounds and an assist against North Carolina ... Scored 20 points and grabbed three rebounds, as a perfect 2-of-2 from three-point range, finishing with 22 points, two rebounds and an ass

2014-15: Sat out per NCAA transfer rules

PITTSBURGH

MIAMI

At South Florida: Played in 63 games through two seasons at South Florida ... Saw action in 32 games as a sophomore, making 16 starts ... Averaged 4.1 points and 2.5 rebounds per game at USF.

High School: Averaged 20.6 points, 8.4 rebounds and 1.5 blocks per game for The Colony High School as a senior.

 $\textbf{Personal:} \ Zachary \ Vincent \ LeDay \dots Born \ May \ 30, 1994 \ in \ Dallas, Texas \dots Son \ of \ Christy \ LeDay \dots Has \ two \ siblings, Seth \ and \ Chris \dots \ Plans \ to \ major \ in \ psychology.$

CAREER HIGHS

Points

Career 26, 2x, last vs North Carolina A&T (11/24/15) ACC 22, 2x, last at Notre Dame (1/20/16)

Minutes Played

Career 41 vs NC State (1/2/16) ACC 41 vs NC State (1/2/16)

Field Goals Made

Career 10 vs Alabama State (11/14/15) ACC 8 vs Virginia (1/4/16)

Field Goal Attempts

Career 16 vs Alabama State (11/14/15) ACC 15, 2x, last at Georiga Tech (1/16/16)

3-PT Field Goals Made

Career 4 vs Wake Forest (1/13/16) ACC 4 vs Wake Forest (1/13/16)

3-PT Field Goal Attempts

Career 4, 4x, last at Pittsburgh (1/31/16) ACC 4, 4x, last at Pittsburgh (1/31/16)

Free Throws Made

Career 10 vs North Carolina A&T (11/24/15) ACC 9, 2x, last vs Clemson (2/6/16)

Free Throw Attempts

Career 12 vs North Carolina A&T (11/24/15) ACC 11 vs North Carolina (1/24/16)

Rebounds

Career 15 vs Alabama State (11/14/15) ACC 12, 2x, last vs Clemson (2/6/16)

Assists

Career 4 vs Wake Forest (1/13/16) ACC 4 vs Wake Forest (1/13/16)

Blocks

Career 4, 3x, last last vs Clemson (2/6/16) ACC 4, 2x, last vs Clemson (2/6/16)

Steals

Career 3 vs Florida State (2/20/16) ACC 3 vs Florida State (2/20/16)

| Year | GP -GS | Min -Avg. | FGM -FGA -Po | t. 3F0 | G -FGA -Pct. | FTM -FTA -Pct. | Off. Def. Reb-Avg. | A TO | Blk | Stl TP Avg. |
|---------|--------|-----------|--------------|--------|--------------|----------------|--------------------|-------|-----|-------------|
| 2015-16 | 27 24 | 814 30.1 | 134 288 .46 | 55 16 | 6 43 .372 | 124 157 .790 | 79 130 209 7.7 | 35 46 | 38 | 22 408 15.1 |
| TOTAL | 27 24 | 814 30.1 | 134 288 .46 | 55 16 | 6 43 .372 | 124 157 .790 | 79 130 209 7.7 | 35 46 | 38 | 22 408 15.1 |

JUSTIN BIBBS

Sophomore • Guard • 6-5 • 220 Dayton, Ohio • Montverde Academy (Fla.)

#10



| _ | | | | | | _ | | | | |
|---------------------|-----|-----------|-----------|-----------|---------|---|----|-----|-----|-----|
| Opponent | Min | FG-A-% | 3FG-A-% | FT-A-% | O-D-T | Α | TO | Blk | Stl | Pts |
| ALABAMA STATE# | 32* | 4-11364 | 1-3333 | 0-0000 | 0-2-2 | 1 | 1 | 0 | 1 | 9 |
| JACKSONVILLE STATE# | 33* | 4-6667 | 3-4750 | 0-3000 | 0-7-7 | 1 | 1 | 0 | 0 | 11 |
| VMI | 31* | 4-6667 | 2-3667 | 1-2500 | 0-1-1 | 3 | 0 | 0 | 0 | 11 |
| NORTH CAROLINA A&T | 25* | 4-10400 | 2-2-1.000 | 2-3667 | 1-2-3 | 0 | 1 | 0 | 0 | 12 |
| Iowa State^ | 22* | 4-7571 | 2-5400 | 1-2500 | 0-0-0 | 0 | 2 | 0 | 1 | 11 |
| UAB^ | 31* | 3-5600 | 2-3667 | 0-0000 | 0-0-0 | 0 | 1 | 0 | 0 | 8 |
| NORTHWESTERN% | 41* | 7-11636 | 3-5600 | 0-0000 | 1-1-2 | 1 | 1 | 0 | 0 | 17 |
| ARKANSAS-PINE BLUFF | 23* | 4-4-1.000 | 4-4-1.000 | 1-2500 | 1-3-4 | 1 | 1 | 0 | 0 | 13 |
| at Radford | 34* | 4-9444 | 1-2500 | 2-5400 | 0-2-2 | 1 | 0 | 0 | 0 | 11 |
| LAMAR | 25* | 6-12500 | 5-9555 | 0-0000 | 0-4-4 | 1 | 0 | 0 | 0 | 17 |
| GRAMBLING STATE | 29* | 10-14714 | 7-10700 | 4-4-1.000 | 1-1-2 | 0 | 0 | 0 | 1 | 31 |
| St. Joseph's | 35* | 4-9444 | 0-2000 | 0-0000 | 0-0-0 | 1 | 0 | 0 | 0 | 8 |
| WEST VİRGINIA | 30* | 1-4250 | 1-3333 | 2-2-1.000 | 0-3-3 | 2 | 4 | 0 | 0 | 5 |
| NC STATE | 30* | 0-5000 | 0-3000 | 2-2-1.000 | 0-2-2 | 0 | 0 | 0 | 0 | 2 |
| VIRGINIA | 33* | 6-10600 | 4-5800 | 0-0000 | 0-0-0 | 2 | 1 | 0 | 0 | 16 |
| at Duke | 31* | 1-4250 | 0-2000 | 1-2500 | 0-4-4 | 1 | 0 | 0 | 0 | 3 |
| WAKE FOREST | 38* | 12-18667 | 3-7429 | 5-5-1.000 | 1-1-2 | 2 | 1 | 0 | 3 | 32 |
| at Georgia Tech | 33* | 2-8250 | 2-5400 | 2-2-1.000 | 0-5-5 | 1 | 0 | 0 | 0 | 8 |
| at Notre Dame | 39* | 5-10500 | 2-6333 | 0-0000 | 0-3-3 | 1 | 0 | 0 | 0 | 12 |
| NORTH CAROLINA | 20* | 2-5400 | 1-4250 | 1-1-1.000 | 0-3-3 | 0 | 1 | 0 | 0 | 6 |
| LOUISVILLE | 24* | 4-7571 | 2-4500 | 0-0000 | 0-2-2 | 1 | 2 | 0 | 0 | 10 |
| at Pittsburgh | 34* | 4-9444 | 2-6333 | 2-2-1.000 | 2-4-6 | 1 | 1 | 0 | 0 | 12 |
| at Syracuse | 43* | 6-16375 | 3-10300 | 1-2500 | 1-10-11 | 3 | 3 | 0 | 1 | 16 |
| CLEMSON | 36* | 5-13385 | 2-6333 | 0-0000 | 0-3-3 | 0 | 1 | 0 | 0 | 12 |
| at Virginia | 27* | 2-6333 | 0-2000 | 0-0000 | 0-2-2 | 0 | 1 | 0 | 0 | 4 |
| at Miami | | | | | | | | | | |

FLORIDA STATE at Boston College at Wake Forest

PITTSBURGH

MIAMI

2015-16: Played in six games, making six starts thus far ... Scored 9 points in the season debut, adding two rebounds against Alabama State ... Had 11 points shooting 4-for-6 from the floor and 3-for-4 from three-point land while grabbing a season-high seven boards against Jacksonville State ... Scored 11 points and dished out a season high three assists against VMI. ... Made it three straight games in double-figure scoring with 12 points on 4-for-10 from the floor and a perfect 2-for-2 from downtown against North Carolina A81. ... Added 11 points in 22 minutes on 4-for-7 from the floor ... Scored eight points, including two three-pointers, in the OT win over UAB ... Played a career-high 41 minutes against Northwestern, scoring a season high 17 points on 7-for-11 from the field ... Was a perfect 4-for-4 from the fled for 13 points and four boards against Arkansas-Pine Bluff ... Scored 11 points for three consecutive games in double digits while grabbing two rebounds against Radford ... Scored 17 points and tied a career high with five from three point range against Lamar ... Had a career night against Grambling State, scoring 31 points including seven three-point field goals and a perfect 4-of-4 from the free throw line ... Scored eight points and dished out one assist against St. Joseph's ... Picked up two points from the free throw line, five total, and snagged three rebounds against West Virginia ... Scored two points from the free throw line in the final seconds against North Carolina State ... Shot 4-of-5 from three point range en route to 16 points against Virginia ... Scored three points and cleaned up four defensive rebounds against Duke ... Had a career night against Wake Forest, scoring 32 points shooting 67 percent from the floor with two rebounds, two assists and three steals ... Scored eight points and snagged three rebounds against Droth Carolina Scored six points and grabbed three boards against North Carolina ... Scored 15 points and dished out on edime against Louisville ... Went 4-of-9 from th

2014-15: Played in 29 games, making 20 starts ... Scored 15 points in his collegiate debut against Maryland-Eastern Shore ... Had 10 points and two rebounds against Liberty ... Made it three straight games scoring in double figures with 10 points against Appalachian State ... Had eight points against Northern lowa ... Went 5-for-6 from three en route to a 22-point outing against Miami (OH) ... Grabbed five rebounds and added eight points against Morgan State ... Had 16 points, five rebounds and two steals at Penn State ... Had 10 points and four rebounds against Morgan State ... Had 16 points, five rebounds and two steals at Penn State ... Had 10 points and four rebounds against Morgan State ... Scored 11 points and added four assists against Alabama A&M ... Blocked the final shot of the game to seal the win and scored nine points against State ... Lat 10 points and grabbed four rebounds against Will ... Had 13 points, six rebounds and four assists against Presbyterian ... Was named ACC Rookie of the Week (12/29) ... Notched the first double-double of his career with 22 points and 11 rebounds against Syracuse ... Continued to roll in ACC play, scoring 25 points at Florida State ... Came off the bench for the first time, scoring 15 points and grabbing four rebounds at No. 6 Louisville ... Missed the game at No. 15 North Carolina and against No. 8 Notre Dame, No. 2 Virginia and Pitt due to a concussion ... Returned to action at Wake Forest, scoring 10 points ... Led the Hokies with 19 points, adding six rebounds and four assists at Syracuse ... Returned to the starting lineup and scored eight points against Georgia Tech ... Scored 11 points at Miami ... Led the way with 19 points and added four rebounds at KC State ... Scored 10 points and added four rebounds off teh bench against No. 4 Duke ... Scored 11 points against Miami ... Scored nine points in the Hokies' ACC Tournament win over Wake Forest.

High School: Won two letters at Chaminade Julienne before spending the final two years of his high school career at national powerhouse Montverde Academy ... Claimed back-to-back national championships at Montverde, helping his team to a 28-0 record as a senior ... Ranked as a top 40 shooting guard nationally by 247sports.com, Rivals.com and ESPN.

Personal: Justin Michael Bibbs ... Born Jan. 14, 1996 in Dayton, Ohio ... Son of Vincent and Gayle Bibbs ... Has a brother, Jonathan ... Uncle is NFL Hall of Famer Michael Haynes ... Plans to study art and graphic design.

CAREER HIGHS

Points

Career 32 vs Wake Forest (1/13/16) ACC 32 vs Wake Forest (1/13/16)

Minutes Played

Career 43 at Syracuse (2/2/16) ACC 43 at Syracuse (2/2/16)

Field Goals Made

Career 12 vs Wake Forest (1/13/16) ACC 12 vs Wake Forest (1/13/16)

Field Goal Attempts

Career 18, 2x, last vs Wake Forest (1/13/16) ACC 18, 2x, last vs Wake Forest (1/13/16)

3-PT Field Goals Made

Career 7 vs Grambling State (12/19/15) ACC 4, 2x, last at FSU (1/6/15)

3-PT Field Goal Attempts

Career 10, 2x, last at Syracuse (2/2/16) ACC 10 at Syracuse (2/2/16)

Free Throws Made

Career 8 vs VMI (12/22/14)

ACC 5, 2x, last vs Wake Forest (1/13/16)

Free Throw Attempts

Career 10 vs VMI (12/22/14) ACC 7 at Florida State (1/6/15)

Rebounds

Career 11, 2x, last at Syracuse (2/2/16) ACC 11, 2x, last at Syracuse (2/2/16)

Assists

Career 4, 4x, last at Syracuse (2/3/15) ACC 4 at Syracuse (2/3/15)

Blocks

Career 1 vs The Citadel (12/20/14)

ACC N/A

Steals

Career 3 vs Wake Forest (1/13/16) ACC 3 vs Wake Forest (1/13/16)

| Year | GP -GS | Min -Avg. | FGM -FGA -Pct. | 3FG -FGA -Pct. | FTM -FTA -Pct. | Off. Def. Reb-Avg. | A TO | Blk S | itl TP Avg. |
|---------|--------|-----------|----------------|----------------|----------------|--------------------|-------|-------|-------------|
| 2014-15 | 29 20 | 863 29.8 | 119 279 .427 | 45 109 .413 | 49 75 .653 | 10 77 87 3.0 | 52 56 | 1 : | 11 332 11.4 |
| 2015-16 | 25 24 | 779 31.2 | 108 219 .493 | 54 115 .470 | 27 39 .692 | 8 65 73 2.9 | 24 23 | 0 | 7 297 11.9 |
| TOTAL | 54 44 | 1642 30.4 | 227 498 456 | 99 224 442 | 76 114 .667 | 18 142 160 3.0 | 76 79 | 1 ' | 18 629 11.6 |

^{*-} ACC games; # - Emerald Coast Classic (Blacksburg, Va.).; ^- Emerald Coast Classic (Destin, Fla.); % - Big 10/ACC Challenge;

AHMED HILL

SOPHOMORE • GUARD • 6-5 • 195 AUGUSTA, GA. • AQUINAS





| Opponent ALABAMA STATE# JACKSONVILLE STATE# VMI NORTH CAROLINA A&T lowa State^ UAB^ NORTHWESTERN% ARKANSAS-PINE BLUFF at Radford LAMAR GRAMBLING STATE | Min | FG-A-% | 3FG-A-% DNP DNP DNP DNP DNP DNP DNP DNP DNP DNP DNP DNP DNP DNP DNP |
|--|-----|--------|---|
| St. Joseph's | | | DNP |
| WEST VIRGINIA | | | DNP |
| NC STATE | | | DNP |
| VIRGINIA | | | DNP |
| at Duke | | | DNP |
| WAKE FOREST | | | DNP |
| at Georgia Tech | | | DNP |
| at Notre Dame | | | DNP |
| NORTH CAROLINA | | | DNP |
| LOUISVILLE | | | DNP DNP |
| at Pittsburgh at Syracuse | | | DNP |
| CLEMSON | | | DNP |
| at Virginia | | | DNP |
| at Miami | | | DNP |
| FLORIDA STATE | | | DNP |
| at Boston College | | | |
| at Wake Forest | | | |

PITTSBURGH

MIAMI

*- ACC games; # - Emerald Coast Classic (Blacksburg, Va.).; ^- Emerald Coast Classic (Destin, Fla.); % - Big 10/ACC Challenge;

2014-15: Played in all 33 games, making 30 starts ... Scored 11 points and grabbed five rebounds in the opener against Maryland-Eastern Shore ... Scored nine points and added three rebounds against Appalachian State ... Had nine points in his first career start against Northern Iowa ... Had five points and four rebounds against Miami (OH) ... Scored 12 points and grabbed five rebounds against Morgan State ... Had nine boards and six points at Penn State ... Had four assists and four points against Radford ... Scored eight points and added three assists against Alabama A&M ... Had nine points and seven rebounds against The Citadel ... Had 10 points and six rebounds against VMI ... Scored 18 points and added six boards against Presbyterian ... Had eight points and three rebounds against Syracuse ... Scored 14 points and brought down seven rebounds at No. 6 Louisville ... Had seven points and three steals at No. 15 North Carolina ... Had 13 points, four assists and five rebounds against No. 8 Notre Dame ... Scored seven points against No. 2 Virginia ... Had 10 points and eight rebounds in the win over Pitt ... Scored 11 points, adding five rebounds and three assists at Wake Forest ... Helped lead Tech with 19 points, including four threes, against Florida State ... Scored seven points at Clemson and at NC State ... Had 11 points and three assists against No. 4 Duke ... Scored 10 points andf grabbed four rebounds at No. 2 Virginia ... Had seven points, three assists and three rebounds against Boston College ... Was perfect fromt he free throw line en route to a 17-point performance against Miami ... Put up 12 points for the Hokies in their ACC Tournament win over Wake Forest ... Scored 10 points and added six rebounds against Miami in the ACC Tournament.

High School: Played three years at Aquinas High School after transferring following his freshman year ... Is the third-leading scorer in the state of Georgia, scoring 3,024 points through his high school career ... Helped his team to a 22-7 record and state semifinal appearance as a senior ... Was a three-time All-Area and two-time All-State honoree ... Helped his team claim conference and regional championships as a junior, averaging 30.0 ppg and 12.0 rpg ... Was a four-star recruit according to ESPN, 24-7 Sports and Rivals.com ... Played AAU for Southern Stampede.

Personal: Ahmed Hill ... Born March 21, 1995 in Fort Valley, Georgia ... Son of Donna Hill ... Has two siblings, Braxton and Ducey ... Majoring in communications.

CAREER HIGHS

Points

FT-A-% O-D-T A TO Blk Stl Pts

Career 19 vs Florida State (2/7/15) ACC 19 vs Florida State (2/7/15)

Minutes Played

Career 43 vs Pitt (1/27/15) ACC 43 vs Pitt (1/27/15)

Field Goals Made

Career 6 vs FSU (2/7/15), vs Miami (3/7/15) ACC 6 vs FSU (2/7/15), vs Miami (3/7/15)

Field Goal Attempts

Career 14 vs Notre Dame (1/22/15) ACC 14 vs Notre Dame (1/22/15)

3-PT Field Goals Made

Career 4 vs Florida State (2/7/15) ACC 4 vs Florida State (2/7/15)

3-PT Field Goal Attempts

Career 7 vs Florida State (2/7/15) ACC 7 vs Florida State (2/7/15)

Free Throws Made

Career 8 vs PC (12/27/14)

ACC 5 vs Pitt (1/27/15), vs Miami (3/7/15)

Free Throw Attempts

Career 11 vs PC (12/27/14) ACC 7 vs Pitt (1/27/15)

Rebounds

Career 9 at Penn State (12/3/14) ACC 8 vs Pitt (1/27/15)

Assists

Career 4 vs RU (12/7/14), vs ND (1/22/15) ACC 4 vs Notre Dame (1/22/15)

Blocks

Career 1, 3x, last at Miami (2/18/15) ACC 1 at UL (1/13/15), at Miami (2/18/15)

Steals

Career 3 at North Carolina (1/18/15) ACC 3 at North Carolina (1/18/15)

| Year | GP -GS | Min -Avg. | FGM -FGA | -Pct. | 3FG -F | GA -Pct. | FTM · | -FTA | -Pct. | Off. | Def. Reb- | Avg. | Α | TO | Blk | Stl | TP . | Avg. |
|---------|--------|-----------|----------|-------|--------|----------|-------|------|-------|------|-----------|------|----|----|-----|-----|------|------|
| 2014-15 | 33 30 | 978 29.6 | 99 248 | .399 | 32 | 83 .386 | 58 | 84 | .690 | 35 | 87 122 | 3.7 | 51 | 51 | 4 | 15 | 288 | 8.7 |
| TOTAL | 33 30 | 978 29.6 | 99 248 | .399 | 32 | 83 .386 | 58 | 84 | .690 | 35 | 87 122 | 3.7 | 51 | 51 | 4 | 15 | 288 | 8.7 |

JALEN HUDSON

SOPHOMORE • GUARD • 6-5 • 195 RICHMOND, VA. • ST. VINCENT-ST. MARY (OHIO)



| 0 | N/1: | FC A 0/ | 3FC A 0/ | FT A 0/ | 0 D T | | то. | DIL | CAI | Dan |
|---------------------|------|-----------|-----------|-----------|-------|---|-----|-----|-----|-----|
| Opponent | Min | FG-A-% | 3FG-A-% | FT-A-% | O-D-T | A | TO | Blk | Stl | Pts |
| ALABAMA STATE# | 15* | 1-2500 | 0-0000 | 1-1-1.000 | 1-0-1 | 0 | 2 | 0 | 0 | 3 |
| JACKSONVILLE STATE# | 12 | 0-3000 | 0-1000 | 0-0000 | 0-0-0 | 1 | 1 | 0 | 0 | 0 |
| VMI | 5 | 0-0000 | 0-0000 | 0-0000 | 0-0-0 | 0 | 0 | 0 | 0 | 0 |
| NORTH CAROLINA A&T | 16 | 0-2000 | 0-2000 | 2-3667 | 0-0-0 | 1 | 1 | 0 | 0 | 2 |
| Iowa State^ | 18 | 2-5400 | 0-1000 | 3-4750 | 0-3-3 | 1 | 0 | 0 | 1 | 7 |
| UAB^ | 17 | 1-2500 | 1-1-1.000 | 0-0000 | 1-1-2 | 1 | 2 | 0 | 2 | 7 |
| NORTHWESTERN% | 25 | 3-6500 | 0-1000 | 2-4500 | 2-4-6 | 0 | 1 | 0 | 0 | 8 |
| ARKANSAS-PINE BLUFF | 25* | 3-4750 | 2-2-1.000 | 7-11636 | 1-3-4 | 2 | 4 | 0 | 5 | 15 |
| at Radford | 23* | 5-9555 | 0-0000 | 2-5400 | 0-2-2 | 2 | 1 | 1 | 3 | 12 |
| LAMAR | 24* | 5-10500 | 2-5400 | 2-5400 | 1-0-1 | 0 | 2 | 0 | 0 | 14 |
| GRAMBLING STATE | 9 | 1-5200 | 1-2500 | 1-2500 | 0-0-0 | 0 | 3 | 0 | 0 | 4 |
| St. Joseph's | 22 | 3-9333 | 0-4000 | 1-1-1.000 | 1-2-3 | 0 | 1 | 1 | 1 | 7 |
| WEST VİRGINIA | 21* | 2-5400 | 1-2500 | 4-6667 | 1-0-1 | 0 | 0 | 1 | 0 | 9 |
| NC STATE | 28* | 10-21476 | 1-5200 | 2-3667 | 2-1-3 | 0 | 1 | 1 | 0 | 23 |
| VIRGINIA | 15* | 0-2000 | 0-1000 | 2-2-1.000 | 0-0-0 | 0 | 1 | 0 | 1 | 2 |
| at Duke | 23* | 2-9222 | 0-4000 | 4-7571 | 0-0-0 | 1 | 3 | 0 | 0 | 8 |
| WAKE FOREST | 16* | 0-3000 | 0-1000 | 2-2-1.000 | 0-1-1 | 1 | 1 | 0 | 0 | 2 |
| at Georgia Tech | 21* | 3-6500 | 1-1-1.000 | 0-2000 | 0-1-1 | 2 | 0 | 0 | 0 | 7 |
| at Notre Dame | 32* | 4-11364 | 1-2-,500 | 0-0000 | 1-6-7 | 1 | 1 | 0 | 1 | 9 |
| NORTH CAROLINA | 32* | 6-16375 | 2-5400 | 0-0000 | 0-4-4 | 0 | 3 | 0 | 0 | 14 |
| LOUISVILLE | 37* | 7-14500 | 1-2500 | 12-14857 | 2-5-7 | 1 | 2 | 0 | 0 | 27 |
| at Pittsburgh | 15* | 4-6667 | 3-4750 | 2-2-1.000 | 0-0-0 | 0 | 2 | 0 | 1 | 13 |
| at Syracuse | 18* | 0-7000 | 0-4000 | 2-2-1.000 | 0-0-0 | 0 | 1 | 0 | 0 | 2 |
| CLEMSON | 24 | 5-12417 | 1-4250 | 2-2-1.000 | 0-2-2 | 0 | 1 | 1 | 0 | 13 |
| at Virginia | 21 | 2-8250 | 1-3333 | 0-2000 | 1-2-3 | 0 | 1 | 0 | 1 | 5 |
| at Miami | 18 | 2-5400 | 2-2-1.000 | 0-0000 | 1-0-1 | 0 | 2 | Ö | 0 | 6 |
| FLORIDA STATE | 26* | 4-11364 | 2-5400 | 3-4750 | 2-1-3 | 2 | 3 | 0 | 0 | 13 |
| at Boston College | 20 | 1 11 .504 | 2 3 .400 | 3 7.750 | 213 | _ | 5 | U | U | 13 |
| at boston college | | | | | | | | | | |

^{*-} ACC games; # - Emerald Coast Classic (Blacksburg, Va.).; ^- Emerald Coast Classic (Destin, Fla.); % - Big 10/ACC Challenge;

at Wake Forest **PITTSBURGH**

MIAMI

2015-16: Scored three points in 15 minutes in the season opener against Alabama State ... picked up two points from the charity stripe with one assist against North Carolina A&T ... Scored seven points with three rebounds against lowa State ... Added seven points with an assist and two steals against UAB ... Scored a season-high eight points and grabbed a best six boards against Northwestern ... Notched 15 points, including seven from the charity stripe, and 3-for-4 from the field, to go along with a career-high 5 steals, four boards and two dimes against Arkansas-Pine Bluff ... Drained 12 points to go along with three steals and two boards against Radford ... Scored in double digits for the third consecutive game with 14 points on 5-of-10 from the field against Lamar ... Scored four points against Grambling State ... Drained seven points from the floor and snagged three rebounds against Lamar ... Picked up four points from the line en route to nine points and a block against West Virginia ... Had a career night against NC State, scoring 23 points on 10-for-21 with three rebounds in the overtime win ... Recorded one steal and scored two points from the free throw line against Virginia ... Scored eight poionts with one assist against Duke ... Drained two points from the free throw line and distributed one assist against Wake Forest ... Scored seven points, including a three point field goal, with two assists against Georgia Tech ... Equaled a career-high with seven rebounds and scored nine points against Nortre Dame ... Scored 14 points on 6-of-16 from the floor and snagged four boards against North Carolina ... Scored a season-high 27 points and equaled a career-high seven boards against Syracuse ... Recorded one block, two rebounds and scored 13 points against Pitt ... Scored two points from the free-throw line against Syracuse ... Recorded one block, two rebounds and scored 13 points against Pitt ... Scored two points and against one board against Miami ... Grabbed three rebounds, scored 13 points and distrib two assists against Florida State.

2014-15: Played in 32 games, making three starts ... Had four points and three rebounds in the opener against Maryland-Eastern Shore ... Scored seven points and blocked two shots against Liberty ... Had five points, four rebounds and three assists in 14 minutes against Appalachian State Had three points and three assists against Northern lowa ... Scored three points and added three rebounds against Miami (OH) ... Scored six points at Penn State ... Had three steals and nine points against Radford ... Scored eight points and grabbed four rebounds against The Citadel ... Scored 12 points and blocked two shots in the win over VMI ... Put up 15 points against Presbyterian ... Did not play against Syracuse due to back pains ... Returned at Florida State and scored four points in limited action ... Had five points, two rebounds and two assists at No. 6 Louisville ... Had eight points and four assists at No. 15 North Carolina ... Scored 12 points in his first career start against No. 8 Notre Dame .. Scored four points and grabbed two rebounds in limited action at Wake Forest ... Impressed at Syracuse with 18 points, seven rebounds and three assists ... Added seven points and three rebounds for the Hokies against Florida State ... Scored six points in the win over Georgia Tech ... Scored six points at Clemson ... Scored nine straight first-half points en-route to a 23-point performance, adding six rebounds against No. 4 Duke ... Had four assists and nine points against Miami ... Went off for 32 points, going 10-for-10 from the free throw line, to help the Hokies pick up a first-round ACC Tournament win over Wake Forest.

High School: Won two letters at St. Vincent-St. Mary after transferring from Benedictine High School in Richmond prior to his junior year ... Averaged 18.0 ppg and 5.5 rpg in his senior season... Named to the Division II All-Ohio and Northeast Inland District first teams as a senior ... Helped lead his team to the D-II state finals as a junior, and semifinals as a senior ... Played AAU with Team Loaded (NC).

CAREER HIGHS

Points

Career 32 vs Wake Forest (3/10/15) ACC 32 vs Wake Forest (3/10/15)

Minutes Played

Career 32 at Notre Dame (1/20/16) ACC 32 at Notre Dame (1/20/16)

Field Goals Made

10 vs Wake Forest (3/10/15) Career ACC 10, 2x, last vs NC State (1/2/16)

Field Goal Attempts

21 vs NC State (1/2/16) 21 vs NC State (1/2/16) ACC

3-PT Field Goals Made

3, 2x, last at Pittsburgh (1/31/16) Career 3, 2x, last at Pittsburgh (1/31/16)

3-PT Field Goal Attempts

5, 5x, last vs Florida State (2/20/16) 5, 4x, last vs Florida State (2/20/16) ACC

Free Throws Made

Career 12 vs Louisville (1/27/16) 12 vs Louisville (1/27/16)

Free Throw Attempts

Career 14 vs Louisville (1/27/16) ACC 14 vs Louisville (1/27/16)

Career 7, 3x, last vs Louisville (1/27/16) ACC 7, 3x, last vs Louisville (1/27/16)

Assists

Career 4 at UNC (1/18/15), vs Miami (3/7/15) ACC 4 at UNC (1/18/15), vs Miami (3/7/15)

Blocks

2, 3x, last vs VMI (12/22/14) Career ACC 1, 5x, last vs Clemson (2/6/16)

Steals

Career 5 vs Arkansas-Pine Bluff (12/5/15) ACC 2 at North Carolina (1/18/15)

| Sister Briana ran track at North Carolina Plans to stud | y and reresa Hudson Has two sisters, Chaner and Briana ly business. |
|---|--|
| | |

| Year | GP -GS | Min -Avg. | FGM -FGA -Pct. | 3FG -FGA -Pct. | FTM -FTA -Pct. | Off. Def. Reb-Avg. | А ТО | Blk | Stl TP Avg. |
|---------|--------|-----------|----------------|----------------|----------------|--------------------|-------|-----|-------------|
| 2014-15 | 32 3 | 535 16.7 | 80 167 .479 | 15 53 .283 | 47 73 .644 | 23 40 63 2.0 | 37 51 | 10 | 17 222 6.9 |
| 2015-16 | 27 16 | 558 20.7 | 75 193 .389 | 22 64 .344 | 56 84 .667 | 17 38 55 2.0 | 16 40 | 5 | 16 228 8.4 |
| ΤΩΤΔΙ | 59 19 | 1093 185 | 155 360 431 | 37 117 316 | 103 157 656 | 40 78 118 2.0 | 53 91 | 15 | 33 450 76 |

SATCHEL PIERCE

SOPHOMORE • FORWARD • 7-0 • 255
BARBERTON, OHIO • KISKI SCHOOL (PA.)

#21



| 5 0 0 0 |
|------------------|
| 0 |
| 0 |
| 0 |
| - |
| _ |
| n |
| 2 |
| - |
| 2 |
| - |
| |
| 4 |
| ó |
| • |
| 0 |
| 6 |
| 6 |
| 0 |
| 2 |
| - |
| 0 |
| 0 |
| 0 |
| • |
| |
| 1 |
| • |
| |
| |
| |

^{*-} ACC games; # - Emerald Coast Classic (Blacksburg, Va.).; ^- Emerald Coast Classic (Destin, Fla.); % - Big 10/ACC Challenge;

MIAMI

2015-16: Scored five points in as many minutes while grabbing three boards against Alabama State in the season opener ... Dished out one assist against North Carolina A&T ... Grabbed a career-high seven boards, including five off the defensive glass, to go along with six points on a perfect record from the field against Northwestern ... Scored two points with two boards in 11 minutes against Arkansas-Pine Bluff ... Scored two points in as many minutes against Lamar ... Contributed four points against West Virginia ... Saw two minutes of action against NC State ... Grabbed one rebound and recorded one steal against Duke ... Scored six straight points for the Hokies and grabbed four boards, with one steal, against Wake Forest ... Shot 67% from the floor for six points and snagged three rebounds against Georgia Tech ... Grabbed one rebound in one minute of action against Notre Dame ... Scored two points and grabbed a defensive rebound in 12 minutes against North Carolina ... Saw three minutes of action against Pitt ... Recorded one steal and distributed a season-high two assists in nine minutes against Syracuse ... Dished out one dime and grabbed one board against Clemson ... Scored one point from the free throw line in two minutes of action against Florida State.

2014-15: Played in 31 games, making seven starts ... Had four points and two blocks against Maryland-Eastern Shore ... Scored five points and grabbed three rebounds against Appalachian State ... Had four points against Northern lowa ... Scored six points and added four rebounds against Miami (OH) ... Had four points against Alabama A&M ... Grabbed three rebounds and blocked a shot against The Citadel ... Scored six points and grabbed four rebounds against Presbyterian ... Put up 10 points and grabbed five rebounds at No. 17 West Virginia ... Had four points and four rebounds against Syracuse ... Scored five points and added three rebounds at Florida State ... Made his first career start at No. 6 Louisville, scoring six points and grabbing four rebounds ... Brought down six rebounds and scored four points against No. 8 Notre Dame ... Scored eight point and gave the Hokies great play on defense against No. 4 Duke ... Had five points and two rebounds against Boston College. ... Had a career day against Miami, scoring 13 points and grabbing seven rebounds.

High School: Won a letter in each of his two years at The Kiski School, where he helped lead Kiski to two state championship runner-up finishes ... Ranked as a three-star center ... Invited to NBAPA Top 100 Camp ... Played one year of AUU ball for Team Adidas PA ... Was selected to play basketball with World Vision Sports in China for 3 weeks in March 2014 ... Was a McDonald's All-American nominee.

Personal: Satchel Paige Pierce ... Born Nov. 16, 1994 in Barberton, Ohio ... Son of Eddie and Tina Pierce ... Has an older brother, Eddie ... Plans to study business.

CAREER HIGHS

Points

Career 13 vs Miami (3/7/15) ACC 13 vs Miami (3/7/15)

Minutes Played

Career 31 vs Duke (2/25/15) ACC 31 vs Duke (2/25/15)

Field Goals Made

Career 5 at WVU (12/30/14), vs Miami (3/7/15)

ACC 5 vs Miami (3/7/15)

Field Goal Attempts

Career 8 vs Miami (3/7/15) ACC 8 vs Miami (3/7/15)

3-PT Field Goals Made

Career N/A ACC N/A

3-PT Field Goal Attempts

Career N/A ACC N/A

Free Throws Made

Career 4 vs Miami (OH) (11/26/14) ACC 3 vs Miami (3/7/15)

Free Throw Attempts

Career 4, 4x, last vs Miami (3/7/15) ACC 4 vs Miami (3/7/15)

Pehounds

Career 7, 2x, last vs Northwestern (12/1/15)

ACC 7 vs Miami (3/7/15)

Assists

Career 3 at Louisville (1/13/15) ACC 3 at Louisville (1/13/15)

Blocks

Career 2, 7x, last vs Alabama State (11/14/15)

ACC 2, 5x, last vs Miami (3/7/15)

Steals

Career 1, 7x, last vs Wake Forest (1/13/16) ACC 1, 3x, last vs Wake Forest (1/13/16)

| Year | GP - | GS | Min - | Avg. | FGM · | -FGA | -Pct. | 3FG -F | GA | -Pct. | FTM - | -FTA | -Pct. | Off. | Def. | Reb - | Avg. | Α | то | Blk | Stl | TP | Avg. |
|---------|------|----|-------|------|-------|------|-------|--------|----|-------|-------|------|-------|------|------|-------|------|----|----|-----|-----|-----|------|
| 2014-15 | 31 | 7 | 428 | 13.8 | 39 | 81 | .481 | 0 | 0 | .000 | 21 | 33 | .636 | 35 | 39 | 74 | 2.4 | 14 | 39 | 23 | 6 | 99 | 3.2 |
| 2015-16 | 18 | 0 | 117 | 6.5 | 12 | 19 | .632 | 0 | 0 | .000 | 8 | 10 | .800 | 8 | 16 | 24 | 1.3 | 5 | 9 | 3 | 3 | 32 | 1.8 |
| TOTAL | 49 | 7 | 545 | 11.1 | 51 | 100 | .510 | 0 | 0 | .000 | 29 | 43 | .674 | 43 | 55 | 98 | 2.0 | 19 | 48 | 26 | 9 | 131 | 2.7 |

JOHNNY HAMILTON

JUNIOR • CENTER • 7-0 • 230
RIO CLARO, TRINIDAD & TOBAGO • ST. AUGUSTINE/
JACKSONVILLE COLLEGE

#22



| Opponent | Min | FG-A-% | 3FG-A-% | FT-A-% | O-D-T | Α | TO | Blk | Stl | Pts |
|---------------------|-----|-----------|---------|--------|--------|---|----|-----|-----|-----|
| ALABAMA STATE# | 2 | 0-1000 | 0-0000 | 0-0000 | 1-0-1 | 0 | 0 | 1 | 0 | 0 |
| JACKSONVILLE STATE# | 12 | 4-4-1.000 | 0-0000 | 0-1000 | 3-1-4 | 1 | 2 | 0 | 0 | 8 |
| VMI | 16 | 3-4750 | 0-0000 | 2-3667 | 6-5-11 | 1 | 1 | 3 | 0 | 8 |
| NORTH CAROLINA A&T | 14 | 2-4500 | 0-0000 | 2-5400 | 2-5-7 | 0 | 2 | 3 | 0 | 7 |
| Iowa State^ | 15 | 2-2-1.000 | 0-0000 | 0-0000 | 2-2-4 | 0 | 0 | 3 | 0 | 4 |
| UAB^ | 14 | 1-3333 | 0-0000 | 1-2500 | 1-1-2 | 0 | 0 | 2 | 0 | 3 |
| NORTHWESTERN% | 2 | 0-0000 | 0-0000 | 0-0000 | 0-0-0 | 0 | 0 | 0 | 0 | 0 |
| ARKANSAS-PINE BLUFF | | | DNP | | | | | | | |
| at Radford | | | DNP | | | | | | | |
| LAMAR | | | DNP | | | | | | | |
| GRAMBLING STATE | | | DNP | | | | | | | |
| St. Joseph's | 9 | 0-2000 | 0-0000 | 0-0000 | 0-0-0 | 1 | 0 | 2 | 0 | 0 |
| WEST VIRGINIA | 5 | 0-1000 | 0-0000 | 0-0000 | 0-0-0 | 0 | 0 | 0 | 0 | 0 |
| NC STATE | 5 | 0-0000 | 0-0000 | 0-0000 | 0-1-1 | 0 | 0 | 0 | 0 | 0 |
| VIRGINIA | | | DNP | | | | | | | |
| at Duke | 1 | 0-0000 | 0-0000 | 0-0000 | 0-0-0 | 0 | 0 | 0 | 0 | 0 |
| WAKE FOREST | | | DNP | | | | | | | |
| at Georgia Tech | | | DNP | | | | | | | |
| at Notre Dame | | | DNP | | | | | | | |
| NORTH CAROLINA | | | DNP | | | | | | | |
| LOUISVILLE | 9 | 0-2000 | 0-0000 | 0-2000 | 2-2-4 | 0 | 0 | 0 | 0 | 0 |
| at Pittsburgh | 4 | 0-0000 | 0-0000 | 0-0000 | 0-0-0 | 0 | 0 | 0 | 0 | 0 |
| at Syracuse | | | DNP | | | | | | | |
| CLEMSON | | | DNP | | | | | | | |
| at Virginia | | | DNP | | | | | | | |
| at Miami | | | DNP | | | | | | | |
| FLORIDA STATE | 6* | 0-1000 | 0-0000 | 0-0000 | 1-0-1 | 1 | 0 | 0 | 0 | 0 |
| at Boston College | | | | | | | | | | |
| at Wake Forest | | | | | | | | | | |
| PITTSBURGH | | | | | | | | | | |

^{*-} ACC games; # - Emerald Coast Classic (Blacksburg, Va.).; ^- Emerald Coast Classic (Destin, Fla.); % - Big 10/ACC Challenge;

MIAMI

2015-16: Grabbed one board in his Hokie debut in the season opener against Alabama State ... Scored a season-high eight points on a perfect 4-for-4 from the field with four rebounds and a dish against Jacksonville State ... Matched his season high in the next game, grabbing a career high 11 rebounds ... Scored seven points and snagged seven rebounds against North Carolina A&T ... Scored four points to go along with four boards against lowa State ... Grabbed two rebounds and scored three points against UAB ... Distributed one assist and recorded two blocks in his return to the court against St. Joseph's ... Snagged one rebound in five minutes of action against NC State ... Saw one minute of action against Duke ... Grabbed four rebounds against Louisville ... Saw four minutes of action against Syracuse ... Recorded one rebound in his first start as a Hokie against Florida State.

At Jacksonville College: Played at Jacksonville College, a junior college in Jacksonville, Texas ... Last season, as a sophomore at Jacksonville, he averaged 9.0 points and 8.9 rebounds per game and shot 61.7 percent from the field ... He also had 112 blocked shots for the Jaguars and was among the leaders nationally in blocked shots, averaging 4.3 blocked shots per game ... Had a career-best 18 points and 19 rebounds to go along with five blocked shots in a victory over Angelina College ... Jacksonville, which finished the season 19-12 overall, competes in the Texas Eastern Conference, one of the top junior college conferences in the nation.

Personal: Son of Princess and Tony Hamilton ... Has six siblings, Joshua, Jesse, Jason, Anthony, Liz and Tia ... Majoring in sociology.

CAREER HIGHS

Points

Career 8, 2x, last vs VMI (11/21/15)

ACC N/A

Minutes Played

Career 16 vs VMI (11/21/15) ACC 6 vs Florida State (2/20/16)

Field Goals Made

Career 4 vs Jacksonville State (11/18/15)

ACC N/A

Field Goal Attempts

Career 4, 3x, last vs North Carolina A&T (11/24/15)

ACC 1 vs Florida State (2/20/16)

3-PT Field Goals Made

Career N/A ACC N/A

3-PT Field Goal Attempts

Career N/A ACC N/A

Free Throws Made

Career 2, 2x, last vs North Carolina A&T (11/24/15)

ACC N/A

Free Throw Attempts

Career 5 vs North Carolina A&T (11/24/15)

ACC N/A

Rebounds

Career 11 vs VMI (11/21/15)

ACC 1, 2x, last vs Florida State (2/20/16)

Assists

Career 1, 2x, last vs VMI (11/21/15)

ACC N/A

Blocks

Career 3, 3x, last vs lowa State (11/27/15)

ACC N/A

Steals

Career N/A ACC N/A

| Year | GP - | GS | Min - | Avg. | FGM - | -FGA | -Pct. | 3FG -F | GA | -Pct. | FTM | -FTA | -Pct. | Off. | Def. | Reb - | Avg. | Α | TO | Blk | Stl | TP | Avg. |
|---------|------|----|-------|------|-------|------|-------|--------|----|-------|-----|------|-------|------|------|-------|------|---|----|-----|-----|----|------|
| 2015-16 | 14 | 1 | 114 | 8.1 | 12 | 24 | .500 | 0 | 0 | .000 | 5 | 13 | .385 | 18 | 17 | 35 | 2.5 | 4 | 5 | 14 | 0 | 29 | 2.1 |
| TOTAL | 14 | 1 | 114 | 8.1 | 12 | 24 | .500 | 0 | 0 | .000 | 5 | 13 | .385 | 18 | 17 | 35 | 2.5 | 4 | 5 | 14 | 0 | 29 | 2.1 |

TY OUTLAW

Junior • Guard/Forward • 6-6 • 215
Roxboro, N.C. • Person County/Lee College

#42



*- ACC games; # - Emerald Coast Classic (Blacksburg, Va.).; ^- Emerald Coast Classic (Destin, Fla.); % - Big 10/ACC Challenge;

Junior College/UNCG: Played at Lee College, a junior college in Baytown, Texas ... Averaged 21.8 points and 5.0 rebounds per game ... Was 12th in NJCAA in scoring ... All-conference selection ... Played his freshman year at UNC Greensboro ... Played in 30 games ... He averaged 5.4 points and 2.1 rebounds per game.

High School: Four-year letterwinner at Person County HS for coach Charles Dacus ... AP All-State as a senior and earned one of five spots on the All-USA North Carolina Boys All-State team ... MVP of the East-West All-Star Game ... AP All-State as a junior ... Two-time PAC-6 4A Player of the Year honoree ... Averaged 24.0 points, 12, 0 rebounds and 4.5 assists per game as a senior.

Personal: Son of Patricia Bumphus ... Has an older sister, Akira and a younger brother, Jamare ... Majoring in sociology.

Year

CAREER HIGHS

Points

Pts

Career N/A ACC N/A

Minutes Played Career N/A

ACC N/A

Field Goals Made

Career N/A ACC N/A

Field Goal Attempts

Career N/A ACC N/A

3-PT Field Goals Made

Career N/A ACC N/A

3-PT Field Goal Attempts

Career N/A ACC N/A

Free Throws Made

Career N/A ACC N/A

Free Throw Attempts

Career N/A ACC N/A

Rebounds

Career N/A ACC N/A

Assists

Career N/A ACC N/A

Blocks

Career N/A ACC N/A

Steals

Career N/A ACC N/A

KERRY BLACKSHEAR JR.

FRESHMAN • FORWARD • 6-10 • 240 ORLANDO, FLA. • MAYNARD EVANS



| Opponent | Min | FG-A-% | 3FG-A-% | FT-A-% | O-D-T | Α | то | Blk | Stl | Pts |
|---------------------|-----|-----------|-----------|-----------|--------|---|----|-----|-----|-----|
| ALABAMA STATE# | 25 | 3-6500 | 0-1000 | 1-5200 | 3-5-8 | 0 | 1 | 1 | 1 | 7 |
| JACKSONVILLE STATE# | 20 | 3-7429 | 0-3000 | 0-0000 | 2-6-8 | 1 | Ó | 0 | Ö | 6 |
| VMI | 15 | 0-2000 | 0-1000 | 0-0000 | 2-4-6 | 1 | 1 | 0 | 0 | Ö |
| NORTH CAROLINA A&T | 18 | 4-6667 | 0-0000 | 4-5800 | 0-2-2 | 1 | 2 | 1 | 1 | 12 |
| lowa State^ | 15 | 2-4500 | 0-1000 | 0-4000 | 1-1-2 | ò | 2 | 0 | 0 | 4 |
| UAB^ | 7 | 2-2-1.000 | 0-0000 | 0-0000 | 1-0-1 | 0 | 0 | 0 | 1 | 4 |
| NORTHWESTERN% | 18 | 3-7429 | 0-0000 | 0-0000 | 1-2-3 | 0 | 2 | 1 | 0 | 6 |
| ARKANSAS-PINE BLUFF | 8 | 0-1000 | 0-0000 | 0-0000 | 0-0-0 | 0 | 0 | 1 | 0 | Ö |
| at Radford | 32 | 6-9667 | 0-0000 | 1-3333 | 3-5-8 | 0 | 1 | 1 | 1 | 13 |
| LAMAR | 23 | 5-8625 | 0-0000 | 1-2500 | 4-6-10 | 1 | 0 | 1 | 1 | 11 |
| GRAMBLING STATE | 36* | 5-10500 | 1-3333 | 0-0000 | 4-8-12 | 0 | 3 | 0 | 1 | 11 |
| St. Joseph's | 14 | 2-4500 | 0-0000 | 2-2-1.000 | 1-2-3 | 0 | 1 | 0 | 0 | 6 |
| WEST VIRGINIA | 3* | 1-1-1.000 | 0-0000 | 0-0000 | 0-1-1 | 0 | 1 | 0 | 0 | 2 |
| NC STATE | 24 | 3-8375 | 1-2500 | 2-3667 | 5-3-8 | 0 | 1 | 0 | 0 | 9 |
| VIRGINIA | 32 | 4-6667 | 0-0000 | 2-3667 | 1-5-6 | 1 | 1 | 0 | 2 | 10 |
| at Duke | 24 | 6-12500 | 0-2000 | 0-0000 | 2-3-5 | 1 | 3 | 0 | 1 | 12 |
| WAKE FOREST | 31 | 1-2500 | 0-1000 | 4-6667 | 1-2-3 | 0 | 0 | 0 | 1 | 6 |
| at Georgia Tech | 25 | 2-6333 | 0-0000 | 6-7857 | 4-2-6 | 0 | 2 | 0 | 1 | 10 |
| at Notre Dame | 19 | 1-11000 | 0-0000 | 2-2-1.000 | 2-1-3 | 1 | 1 | 1 | 1 | 4 |
| NORTH CAROLINA | 27 | 4-4-1.000 | 1-1-1.000 | 3-7429 | 0-4-4 | 0 | 0 | 1 | 0 | 12 |
| LOUISVILLE | 14 | 0-0000 | 0-0000 | 0-0000 | 0-0-0 | 0 | 0 | 0 | 0 | 0 |
| at Pittsburgh | 22 | 2-6333 | 0-0000 | 0-2000 | 3-0-3 | 0 | 2 | 1 | 1 | 4 |
| at Syracuse | 21 | 4-5800 | 0-0000 | 0-1000 | 1-3-4 | 2 | 0 | 2 | 0 | 8 |
| CLEMSON | 18* | 2-4500 | 0-0000 | 2-3667 | 3-3-6 | 0 | 1 | 0 | 0 | 6 |
| at Virginia | 31* | 0-0000 | 0-0000 | 0-0000 | 1-3-4 | 1 | 1 | 0 | 1 | 0 |
| at Miami | 23* | 2-6333 | 0-1000 | 1-2500 | 1-7-8 | 0 | 0 | 0 | 1 | 5 |
| FLORIDA STATE | 9 | 0-0000 | 0-0000 | 0-0000 | 0-1-1 | 0 | 1 | 0 | 0 | 0 |
| at Boston College | | | | | | | | | | |
| at Wake Forest | | | | | | | | | | |
| DITTCRI IDCH | | | | | | | | | | |

^{*-} ACC games; # - Emerald Coast Classic (Blacksburg, Va.).; ^- Emerald Coast Classic (Destin, Fla.); % - Big 10/ACC Challenge;

MIAMI

2015-16: Scored seven points in his Virginia Tech debut against Alabama State, adding eight rebounds ... Tied his career high with eight boards, scoring 6 points against Jacksonville State ... Grabbed six boards and dished out one assist against VMI ... Scored in double figures for the first time against North Carolina A&T, dropping 12 points on 4-for-6 from the floor with two rebounds ... Scored four points in 15 minutes with two rebounds against lowa State ... Went a perfect 2-for-2 from the floor en route to four points against UAB ... Grabbed three rebounds to go along with six points and a block against Northwestern ... Recorded a block against Arkansas-Pine Bluff ... Had a career night against Radford, scoring 13 points on 6-for-9 from the field to go along with eight rebounds and a block and steal ... Drained 11 points on 5-of-8 from the floor and grabbed 10 boards for his first career double-double as a Hokie against Lamar ... Racked up back-to-back double-doubles with 11 points and 12 rebounds against Grambling State ... Scored six points and cleaned up three rebounds against St. Joseph's ... Scored two points as a starter against West Virginia ... Scored nine points and snagged eight rebounds in his ACC debut against NC State ... Racked up 10 points and six rebounds against Virginia ... Drained 12 points on 6-of-12 from the floor with five rebounds, an assist and a steal against Duke ... Scored six points, grabbed three rebounds and notched one steal against Wake Forest ... Snagged six rebounds and posted the state of the state scored 10 points, six from the FT line, against Georgia Tech ... Recorded one block, one steal and one assist to compliment three rebounds and four points against Notre Dame ... Equaled his ACC career-high with 12 points, four rebounds and a block against North Carolina ... Saw 14 minutes of action against Louisville ... Scored four points and grabbed three rebounds against Pitt ... Recorded a career-high two assists and blocks, grabbed four rebounds and scored eight points against Syracuse ... Scored six points and recorded six blocks against Clemson ... Recorded one assist, one steal and grabbed four rebounds against Virginia ... Grabbed eight rebounds and scored five points against Miami ... Snagged one rebound against Florida State.

High School: Four-year letter winner at Evans High School in Orlando, Florida for coaches Chucky Atkins and Matt Turner ... Two-time all-state performer ... Class 8A Player of the Year as a senior ... AAU team won national championship ... Winner of several academic awards at Evans.

Personal: Son of Kerry and Lamila Blackshear ... Has two younger siblings, Kenan and Kayla ... Father played basketball at Stetson, where he was the Atlantic Sun Player of the Year as a junior and graduated as the school's all-time leading scorer ... His father played professionally overseas for 10 years ... His mother also played basketball at Stetson, where she was one of the Hatters' top players ... Plans to major in business.

CAREER HIGHS

Points

Career 13 vs Radford (12/9/15)

ACC 12, 2x, last vs North Carolina (/24/16)

Minutes Played

36 vs Grambling State (12/19/15) Career

ACC 32 vs Virginia (1/4/16)

Field Goals Made

6 vs Radford (12/9/15) Career 6 at Duke (1/9/16) ACC

Field Goal Attempts

12 at Duke (1/9/16) 12 at Duke (1/9/16) ACC

3-PT Field Goals Made

1, 2s, last vs NC State (1/2/16) Career 1 vs NC State (1/2/16)

3-PT Field Goal Attempts

3, 2x, last vs Grambling State (12/19/15)

2, 2x, last at Duke (1/9/16)

Free Throws Made

Career 6 at Georgia Tech (1/16/16) ACC 6 at Georgia Tech (1/16/16)

Free Throw Attempts

Career 7, 2x, last vs North Carolina (1/24/16) ACC

7, 2x, last vs North Carolina (1/24/16)

Rebounds

12 vs Grambling State (12/19/15) Career ACC 8, 2x, last at Miami (2/17/16)

Assists

Career 2 at Syracuse (2/2/16 ACC 2 at Syracuse (2/2/16

Blocks

2 at Syracuse (2/2/16) Career ACC 2 at Syracuse (2/2/16)

Steals

Career 2 vs Virginia (1/4/16) ACC 2 vs Virginia (1/4/16)

| Year | GP - | -GS | Min -Avg. | FGM - | FGA | -Pct. | 3FG - | FGA | -Pct. | FTM | -FTA | -Pct. | Off. | Def. Reb- | Avg. | Α | TO | Blk | Stl | TP | Avg. |
|---------|------|-----|-----------|-------|-----|-------|-------|-----|-------|-----|------|-------|------|-----------|------|----|----|-----|-----|-----|------|
| 2015-16 | 27 | 5 | 536 19.9 | 67 | 127 | .528 | 3 | 16 | .188 | 31 | 57 | .544 | 46 | 79 125 | 4.6 | 10 | 27 | 11 | 15 | 168 | 6.2 |
| TOTAL | 27 | 5 | 536 19.9 | 67 | 127 | .528 | 3 | 16 | .188 | 31 | 57 | .544 | 46 | 79 125 | 4.6 | 10 | 27 | 11 | 15 | 168 | 6.2 |

CHRIS CLARKE

FRESHMAN • GUARD/FORWARD • 6-6 • 205 VIRGINIA BEACH, VA. • CAPE HENRY COLLEGIATE





| Opponent | Min | FG-A-% | 3FG-A-% | FT-A-% | O-D-T | Α | TO | Blk | Stl | Pts | |
|---------------------|-----|---------|---------|-----------|---------|---|----|-----|-----|-----|--|
| ALABAMA STATE# | 22 | 3-4750 | 0-0000 | 4-7571 | 1-2-3 | 2 | 1 | 0 | 1 | 10 | |
| JACKSONVILLE STATE# | 28* | 4-11364 | 0-1000 | 4-5800 | 4-7-11 | 2 | 4 | 0 | 0 | 12 | |
| VMI | 28* | 3-5600 | 0-0000 | 8-12667 | 1-4-5 | 2 | 0 | 0 | 1 | 14 | |
| NORTH CAROLINA A&T | 26* | 5-7714 | 0-1000 | 4-5800 | 3-5-8 | 2 | 3 | 0 | 2 | 14 | |
| Iowa State^ | 31* | 4-12333 | 0-0000 | 1-2500 | 2-4-6 | 2 | 2 | 0 | 0 | 9 | |
| UAB^ | 31* | 3-7429 | 0-0000 | 4-6667 | 5-11-16 | 2 | 4 | 0 | 2 | 10 | |
| NORTHWESTERN% | 25* | 4-14286 | 0-0000 | 3-5600 | 7-6-13 | 0 | 2 | 0 | 1 | 11 | |
| ARKANSAS-PINE BLUFF | 22* | 5-14357 | 0-0000 | 4-5800 | 3-3-6 | 2 | 0 | 0 | 1 | 14 | |
| at Radford | 22* | 2-4500 | 0-0000 | 0-0000 | 0-3-3 | 1 | 1 | 0 | 3 | 4 | |
| LAMAR | 24* | 3-5600 | 0-1000 | 5-8625 | 3-3-6 | 4 | 2 | 0 | 1 | 11 | |
| GRAMBLING STATE | | | DNP | | | | | | | | |
| St. Joseph's | 16* | 3-5600 | 0-0000 | 1-1-1.000 | 0-4-4 | 1 | 1 | 1 | 0 | 7 | |
| WEST VIRGINIA | | | DNP | | | | | | | | |
| NC STATE | | | DNP | | | | | | | | |
| VIRGINIA | | | DNP | | | | | | | | |
| at Duke | | | DNP | | | | | | | | |
| WAKE FOREST | | | DNP | | | | | | | | |
| at Georgia Tech | | | DNP | | | | | | | | |
| at Notre Dame | | | DNP | | | | | | | | |
| NORTH CAROLINA | | | DNP | | | | | | | | |
| LOUISVILLE | | | DNP | | | | | | | | |
| at Pittsburgh | | | DNP | | | | | | | | |
| at Syracuse | | | DNP | | | | | | | | |
| CLEMSON | | | DNP | | | | | | | | |
| at Virginia | 13 | 4-7571 | 0-0000 | 3-4750 | 1-3-4 | 0 | 2 | 0 | 2 | 11 | |
| at Miami | 24 | 2-7286 | 0-1000 | 3-4750 | 5-2-7 | 1 | 2 | 0 | 1 | 7 | |
| FLORIDA STATE | 6 | 2-3667 | 0-0000 | 1-1-1.000 | 1-1-2 | 0 | 0 | 0 | 0 | 5 | |
| at Boston College | | | | | | | | | | | |
| at Wake Forest | | | | | | | | | | | |
| PITTSBURGH | | | | | | | | | | | |

^{*-} ACC games; # - Emerald Coast Classic (Blacksburg, Va.).; ^- Emerald Coast Classic (Destin, Fla.); % - Big 10/ACC Challenge;

MIAMI

2015-16: Made his Hokie debut by scoring in double figures, 10 points with three rebounds and two assists, against Alabama State ... Picked up his first double-double against Jacksonville State, racking up 12 points with a career-high 11 boards and two assists ... Scored 14 points with five rebounds and two more assists against VMI ... Made is four straight games with double-digit scoring, dropping 14 points on a season-high five buckets from the field, and eight boards against North Carolina A&T ... Scored nine points and picked up six rebounds against lowa State ... Notched another double-double behind 10 points and 16 boards, including 11 on the defensive glass, against UAB ... 11 points and 13 boards gave Clarke his third consecutive double-double against Northwestern ... Put up a career high 14 points with six rebounds and two assists against Arkansas-Pine Bluff ... Scored four points and grabbed three rebounds with a career high three steals against Radford ... Distributed a career-high four assists and scored 11 points with six rebounds against Lamar ... Cleaned four rebounds off the defensive glass and scored seven points against St. Joseph's ... Returned to action against Virginia, scoring 11 points and grabbing four rebounds in 13 minutes of action ... Scored seven points and grabbed a team-high seven boards against Miami ... Scored five points and snagged two rebounds against Florida State.

High School: Played five years at Cape Henry Collegiate School in Virginia Beach, where he was an honor roll student ... 2015 VISAA Division I Player of the Year ... Led Cape Henry to two state championships ... 2015 All-Tidewater Player of the Year by the Virginian-Pilot ... Averaged 15.8 points, nine rebounds and four steals as a senior ... Rated the No. 1 player in the state by ESPN and 247Sports ... Four-star recruit by most recruiting services and ranked 54th on the ESPN 100 list ... Ranked 68th nationally by Yahoo Sports.

Personal: Son of Curt and Angel Clarke ... Has an older brother, Brandon and two older sisters, Yvonne and Alicia ... Brother played arena football and at Upper Iowa and Bowie State ... Plans to major in communications.

CAREER HIGHS

Points

Career 14, 3x, last vs Arkansas-Pine Bluff (12/5/15)

ACC 11 at Virginia (2/9/16)

Minutes Played

Career 31, 2x, last vs UAB (11/28/15)

ACC 24 at Miami (2/17/16)

Field Goals Made

Career 5, 2x, last vs Arkansas-Pine Bluff (12/5/15)

ACC 4 at Virginia (2/9/16)

Field Goal Attempts

Career 14, 2x, last vs Arkansas-Pine Bluff (12/5/15)

ACC 7 at Virginia (2/9/16)

3-PT Field Goals Made

Career N/A ACC N/A

3-PT Field Goal Attempts

Career 1, 4x, last at Miami (2/9/16) ACC 1 at Miami (2/9/16)

Free Throws Made

Career 8 vs VMI (11/21/15)

ACC 3, 2x, last at Miami (2/9/16)

Free Throw Attempts

Career 12 vs VMI (11/21/15) ACC 4, 2x, last at Miami (2/9/16)

Rebounds

Career 16 vs UAB (11/28/15) ACC 7 at Miami (2/9/16)

Assists

Career 4 vs Lamar (12/13/15) ACC 1 at Miami (2/9/16)

Blocks

Career 1 at St. Joseph's (12/22/15)

ACC N/

Steals

Career 3 vs Radford (12/9/15) ACC 2 at Virginia (2/9/16)

| Year | GP -GS | Min -Avg. | FGM - | -FGA | -Pct. | 3FG -F | GA -Pct. | FTM - | -FTA | -Pct. | Off. | Def. | Reb - | Avg. | Α | TO | Blk | Stl | TP | Avg. |
|---------|--------|-----------|-------|------|-------|--------|----------|-------|------|-------|------|------|-------|------|----|----|-----|-----|-----|------|
| 2015-16 | 14 10 | 326 23.3 | 47 | 105 | .448 | 0 | 4 .000 | 45 | 65 | .692 | 36 | 58 | 94 | 6.7 | 21 | 24 | 1 | 15 | 139 | 9.9 |
| TOTAL | 14 10 | 326 23.3 | 47 | 105 | .448 | 0 | 4 .000 | 45 | 65 | .692 | 36 | 58 | 94 | 6.7 | 21 | 24 | 1 | 15 | 139 | 9.9 |

JUSTIN ROBINSON

Freshman • Guard • 6-1 • 180 Manassas, Va. • St. James School (Md.) #5



| Opponent | Min | FG-A-% | 3FG-A-% | FT-A-% | O-D-T | Α | то | Blk | Stl | Pts |
|---------------------|-----|--------|-----------|-----------|-------|---|----|-----|-----|-----|
| ALABAMA STATE# | 28 | 2-3667 | 0-1000 | 4-7571 | 1-1-2 | 4 | 1 | 0 | 1 | 8 |
| JACKSONVILLE STATE# | 27* | 0-4000 | 0-2000 | 6-9667 | 1-3-4 | 3 | 1 | 0 | 1 | 6 |
| VMI | 30* | 4-8500 | 1-3333 | 2-2-1.000 | 0-4-4 | 3 | 5 | 0 | 0 | 11 |
| NORTH CAROLINA A&T | 22* | 0-3000 | 0-2000 | 4-4-1.000 | 0-1-1 | 5 | 3 | 0 | 1 | 4 |
| lowa State^ | 18* | 4-6667 | 0-0000 | 3-4750 | 2-3-5 | 2 | 2 | 0 | 0 | 11 |
| UAB^ | 21* | 4-7571 | 1-2500 | 0-0000 | 0-0-0 | 1 | 3 | 0 | 0 | 9 |
| NORTHWESTERN% | 8* | 0-4000 | 0-1000 | 0-0000 | 0-1-1 | 2 | 1 | 0 | 0 | Ó |
| ARKANSAS-PINE BLUFF | 24* | 1-3333 | 0-0000 | 2-2-1.000 | 1-0-1 | 5 | 0 | 0 | 0 | 4 |
| at Radford | 12 | 0-3000 | 0-0000 | 3-4750 | 0-0-0 | 3 | 1 | 0 | 0 | 3 |
| LAMAR | 16 | 1-4250 | 1-2500 | 0-0000 | 0-3-3 | 2 | 3 | Ō | 1 | 3 |
| GRAMBLING STATE | 28* | 4-8500 | 0-2000 | 0-1000 | 0-0-0 | 7 | 1 | 0 | 1 | 8 |
| St. Joseph's | 11 | 2-3667 | 1-1-1.000 | 0-0000 | 0-1-1 | 0 | 1 | 0 | 1 | 5 |
| WEST VİRGINIA | 27 | 1-5200 | 0-0000 | 4-8500 | 0-2-2 | 2 | 4 | 0 | 2 | 6 |
| NC STATE | 20 | 3-5600 | 0-1000 | 0-0000 | 1-2-3 | 1 | 0 | 0 | 0 | 6 |
| VIRGINIA | 24 | 1-5200 | 0-1000 | 3-5600 | 0-0-0 | 6 | 0 | 1 | 2 | 5 |
| at Duke | 24 | 2-4500 | 1-1-1.000 | 3-5600 | 0-2-2 | 3 | 2 | 0 | 0 | 8 |
| WAKE FOREST | 34 | 3-9333 | 1-2500 | 10-12833 | 0-4-4 | 2 | 1 | 1 | 0 | 17 |
| at Georgia Tech | 23 | 4-7571 | 0-1000 | 1-2500 | 0-2-2 | 4 | 1 | 0 | 1 | 9 |
| at Notre Dame | 16 | 1-3333 | 1-3333 | 0-0000 | 0-2-2 | 2 | 1 | 0 | 1 | 3 |
| NORTH CAROLINA | 13 | 0-2000 | 0-1000 | 1-2500 | 0-0-0 | 2 | 1 | 0 | 0 | 1 |
| LOUISVILLE | 16 | 0-2000 | 0-1000 | 0-0000 | 0-0-0 | 2 | 1 | 0 | 0 | 0 |
| at Pittsburgh | 21 | 0-2000 | 0-0000 | 0-0000 | 0-1-1 | 4 | 1 | 0 | 2 | 0 |
| at Syracuse | 32 | 2-5400 | 1-2500 | 2-4500 | 2-2-4 | 1 | 0 | 0 | 1 | 7 |
| CLEMSON | 22* | 0-0000 | 0-0000 | 0-0000 | 0-2-2 | 2 | 0 | 1 | 0 | 0 |
| at Virginia | 26* | 4-5800 | 2-2-1.000 | 6-7857 | 0-1-1 | 1 | 3 | 0 | 0 | 16 |
| at Miami | 29 | 5-9555 | 1-4250 | 1-1-1.000 | 1-0-1 | 3 | 3 | 0 | 4 | 12 |
| FLORIDA STATE | 20* | 4-5800 | 3-3-1.000 | 2-5400 | 1-1-2 | 1 | 2 | 0 | 0 | 13 |
| at Boston College | | | | | | | | | | |
| at Wake Forest | | | | | | | | | | |
| | | | | | | | | | | |

^{*-} ACC games; # - Emerald Coast Classic (Blacksburg, Va.).; ^- Emerald Coast Classic (Destin, Fla.); % - Big 10/ACC Challenge;

PITTSBURGH

MIAMI

2015-16: Scored eight points in season opener with two rebounds and four assists against Alabama State ... Made first start against Jacksonville State, scoring six points from the charity stripe and grabbing four boards, three assists ... Scored in double-digits for the first time as a Hokie, draining 11 points, including four from the floor, and three assists against VMI ... Dished out a season-high five assists to go with one rebound and four points against North Carolina A&T ... Scored in double figures for the second time against lowa State, draining 11 points on 4-for-6 from the field and 3-for-4 from the charity stripe, as well as a career high five rebounds ... Added nine points from four made field goals against UAB ... Snagged one rebound and dished out two assists against Northwestern ... Dished out five assists and the first that the first th scored four points against Arkansas-Pine Bluff ... Scored three points from the free throw line and distributed three assists against Radford ... Scored three points and recorded one steal and three rebounds against Lamar ... Distributed a career-high seven assists to go with eight points against Grambling State ... Scored five points and recorded one steal against St. Joseph's ... Scored six points with two rebounds in 27 minutes of action against West Virginia ... Dished out one assist and scored six points, grabbing three rebounds, against NC State ... Distributed a team-high six assists and scored five points, recording his first block against Virginia ... Dished out three assists and scored eight points, with two rebounds against Duke ... Had a career night against Wake Forest, scoring 17 points, including 10 from the free throw line, to go along with four rebounds, two assists and a block ... Scored nine points and distributed four assists against Georgia Tech ... Grabbed two boards and dished out two dimes, scoring three points, against Notre Dame ... Scored one point and distributed two assists against North Carolina ... Dished out two dimes against Louisville ... Distributed four assists and snagged two steals against Pitt ... Scored seven points and grabbed four rebounds against Syracuse ... Grabbed two rebounds, distributed two assists and recorded one block against Clemson ... Scored a team-high 16 points and dished out one dime against Virginia ... Led the team with 12 points, three assists, four steals and added one rebound against Miami ... Scored 13 points, including 3-of-3 from beyond the arc, and snagged two rebounds against Florida State.

High School: Three-year letter winner at Saint James School in Hagerstown, Maryland for coach Dan Prete ... Gatorade Player of the Year for Maryland as a senior ... Parade All-American ... First team all-conference and county Player of the Year ... Also lettered two years in baseball at Saint James, playing centerfield.

Personal: Son of Alyse and Verdell Robinson ... Has three older brothers, Denard, Leonard and Brandon.

CAREER HIGHS

Points

Career 17 vs Wake Forest (1/13/16) ACC 17 vs Wake Forest (1/13/16)

Minutes Played

Career 34 vs Wake Forest (1/13/16) ACC 34 vs Wake Forest (1/13/16)

Field Goals Made

Career 5 at Miami (2/17/16) ACC 5 at Miami (2/17/16)

Field Goal Attempts

Career 9, 2x, last at Miami (2/17/16) ACC 9, 2x, last at Miami (2/17/16)

3-PT Field Goals Made

Career 3 vs Florida State (2/20/16) ACC 3 vs Florida State (2/20/16)

3-PT Field Goal Attempts

Career 4 at Miami (2/17/16) ACC 4 at Miami (2/17/16)

Free Throws Made

Career 10 vs Wake Forest (1/13/16) ACC 10 vs Wake Forest (1/13/16)

Free Throw Attempts

Career 12 vs Wake Forest (1/13/16) ACC 12 vs Wake Forest (1/13/16)

Rebounds

Career 4, 3x, last vs Wake Forest (1/13/16) ACC 4 vs Wake Forest (1/13/16)

Assists

Career 7 vs Grambling State (12/19/15) ACC 6 vs Virginia (1/4/16)

Blocks

Career 1, 3x, last vs Clemson (2/6/16) ACC 1, 3x, last vs Clemson (2/6/16)

Steals

Career 4 at Miami (2/17/16) ACC 4 at Miami (2/17/16)

| Year | GP -GS | Min -Avg. | FGM -FGA -Pct. | 3FG -FGA -Pct. | FTM -FTA -Pct. | Off. Def. Reb-Avg. | A TO | Blk | Stl | TP Avg. |
|---------|--------|-----------|----------------|----------------|----------------|--------------------|-------|-----|-----|---------|
| 2015-16 | 27 11 | 592 21.9 | 52 124 .419 | 14 38 .368 | 57 84 .679 | 10 38 48 1.8 | 73 42 | 3 | 19 | 175 6.5 |
| TOTAL | 27 11 | 592 21.9 | 52 124 .419 | 14 38 .368 | 57 84 .679 | 10 38 48 1.8 | 73 42 | 3 | 19 | 175 6.5 |

GREG DONLON

R - Junior • Forward • 6-8 • 230 Midlothian, Va. • Cosby





| Opponent | Min | FG-A-% | 3FG-A-% | FT-A-% | O-D-T | Α | TO | Blk | Stl | Pts |
|--|-----|-----------|---------------|-----------|-------|---|----|-----|-----|-----|
| ALABAMA STATE# | | | DNP | | | | | | | |
| JACKSONVILLE STATE# | | | DNP | | | | | | | |
| VMI | | | DNP | | | | | | | |
| NORTH CAROLINA A&T | 2 | 2-2-1.000 | 0-0000 | 0-0000 | 0-0-0 | 0 | 1 | 0 | 0 | 4 |
| Iowa State^ | | | DNP | | | | | | | |
| UAB^ | | | DNP | | | | | | | |
| NORTHWESTERN% | | | DNP | | | | | | | |
| ARKANSAS-PINE BLUFF | 2 | 0-0000 | 0-0000 | 0-0000 | 0-2-2 | 0 | 0 | 0 | 0 | 0 |
| at Radford | | | DNP | | | | | | | |
| LAMAR | 1 | 0-1000 | 0-0000 | 0-0000 | 1-0-1 | 0 | 0 | 0 | 0 | 0 |
| GRAMBLING STATE | 1 | 1-1-1.000 | 0-0000 | 2-2-1.000 | 0-1-1 | 0 | 0 | 0 | 0 | 4 |
| St. Joseph's | | | DNP | | | | | | | |
| WEST VIRGINIA | | | DNP | | | | | | | |
| NC STATE | | | DNP | | | | | | | |
| VIRGINIA | | | DNP | | | | | | | |
| at Duke | | | | | | | | | | |
| WAKE FOREST | | | DNP | | | | | | | |
| at Georgia Tech | | | | | | | | | | |
| at Notre Dame | | | DNP | | | | | | | |
| | | | | | | | | | | |
| LOUISVILLE | | | | | | | | | | |
| at Pittsburgh | | | DNP | | | | | | | |
| at Syracuse | | | DNP | | | | | | | |
| | | | | | | | | | | |
| at Virginia | | | | | | | | | | |
| at Miami | | | DNP | | | | | | | |
| FLORIDA STATE | | | DNP | | | | | | | |
| at Boston College | | | | | | | | | | |
| at Wake Forest | | | | | | | | | | |
| PITTSBURGH | | | | | | | | | | |
| LAMAR GRAMBLING STATE St. Joseph's WEST VIRGINIA NC STATE VIRGINIA at Duke WAKE FOREST at Georgia Tech at Notre Dame NORTH CAROLINA LOUISVILLE at Pittsburgh at Syracuse CLEMSON at Virginia at Miami FLORIDA STATE at Boston College at Wake Forest | | | 0-0000 0-0000 | | | - | | 0 0 | | |

^{*-} ACC games; # - Emerald Coast Classic (Blacksburg, Va.).; ^- Emerald Coast Classic (Destin, Fla.); % - Big 10/ACC Challenge;

2015-16: Scored four points in two minutes of play, on a perfect 2-for-2 from the paint, against North Carolina A&T in his season debut ... Grabbed two boards off the defensive glass against Arkansas-Pine Bluff ... Snagged one rebound against Lamar ... Scored four points against Grambling State.

2014-15: Redshirted the 2014-15 season.

MIAMI

2013-14: Played in 11 games ... Took a shot against No. 1 Michigan State ... Scored his first career field goal and grabbed a rebound in the win over Radford ... Made a free throw against UMES ... Grabbed a rebound at Virginia ... Had one rebound against Maryland.

High School: Was a two-year letterwinner at Cosby High School ... Captained the team as a senior ... Helped his team to a district championship ... Was a member of the National Honor Society.

Personal: Gregory Thomas Donlon ... Son of Matt and Kim Donlon ... Born February 3, 1994 in Virginia ... Has a younger brother ... Is studying biology with the plan to become a sports medicine doctor..

CAREER HIGHS

Points

Career 13 vs Miami (3/7/15) ACC 13 vs Miami (3/7/15)

Minutes Played

Career 31 vs Duke (2/25/15) ACC 31 vs Duke (2/25/15)

Field Goals Made

Career 5 at WVU (12/30/14), vs Miami (3/7/15)

ACC 5 vs Miami (3/7/15)

Field Goal Attempts

Career 8 vs Miami (3/7/15) ACC 8 vs Miami (3/7/15)

3-PT Field Goals Made

Career N/A ACC N/A

3-PT Field Goal Attempts

Career N/A ACC N/A

Free Throws Made

Career 4 vs Miami (OH) (11/26/14) ACC 3 vs Miami (3/7/15)

Free Throw Attempts

Career 4, 4x, last vs Miami (3/7/15) ACC 4 vs Miami (3/7/15)

Rebounds

Career 7 vs Miami (3/7/15) ACC 7 vs Miami (3/7/15)

Assists

Career 3 at Louisville (1/13/15) ACC 3 at Louisville (1/13/15)

Blocks

Career 2, 6x, last vs Miami (3/7/15) ACC 2, 5x, last vs Miami (3/7/15)

Steals

Career 1, 6x, last at North Carolina (1/18/15) ACC 1 at UL (1/13/15), at UNC (1/18/15)

| Year | GP - | -GS | Min - | Avg. | FGM -I | GA | -Pct. | 3FG -F | GA | -Pct. | FTM - | FTA | -Pct. | Off. | Def. I | Reb - | Avg. | Α | TO | Blk | Stl | TP | Avg. |
|---------|------|-----|-------|--------|--------|----|-------|--------|----|-------|-------|-----|-------|------|--------|-------|------|---|----|-----|-----|----|------|
| 2012-13 | 10 | 0 | 13 | 1.3 | 0 | 1 | .000 | 0 | 0 | .000 | 1 | 2 | .500 | 0 | 1 | 1 | 0.1 | 0 | 0 | 0 | 0 | 1 | 0.1 |
| 2013-14 | 11 | 0 | 10 | 0.9 | 1 | 2 | .500 | 0 | 0 | .000 | 1 | 2 | .500 | 0 | 3 | 3 | 0.3 | 0 | 0 | 1 | 0 | 3 | 0.3 |
| 2014-15 | | | R | edshir | ted | | | | | | | | | | | | | | | | | | |
| 2015-16 | 4 | 0 | 6 | 1.5 | 3 | 4 | .750 | 0 | 0 | .000 | 2 | 2 | 1.000 | 1 | 3 | 4 | 1.0 | 0 | 1 | 0 | 0 | 8 | 2.0 |
| TOTAL | 24 | 0 | 34 | 1.4 | 4 | 7 | .571 | 0 | 0 | .000 | 4 | 6 | .667 | 1 | 7 | 8 | 0.3 | 0 | 1 | 1 | 0 | 12 | 0.5 |

MATT GALLOWAY

R-Junior • Guard • 6-3 • 195 Sterling, Va. • Potomac Falls/Hood College #33



| Opponent ALABAMA STATE# JACKSONVILLE STATE# VMI | Min | FG-A-% | 3FG-A-% DNP DNP | FT-A-% | O-D-T | A | то | Blk | Stl | Pts |
|--|-----------------|--------|--|--------|-------|---|----|-----|-----|-----|
| NORTH CAROLINA A&T lowa State^ UAB^ NORTHWESTERN% | 4 | 0-1000 | 0-1000 DNP DNP | 0-0000 | 0-0-0 | 0 | 0 | 0 | 0 | 0 |
| ARKANSAS-PINE BLUFF at Radford | 11 | 2-6333 | 1-5200 DNP | 0-0000 | 1-0-1 | 0 | 2 | 0 | 1 | 5 |
| LAMAR | 2 | 0-1000 | 0-0000 | 0-0000 | 0-0-0 | 0 | 0 | 0 | 0 | 0 |
| GRAMBLING STATE St. Joseph's WEST VIRGINIA NC STATE VIRGINIA at Duke WAKE FOREST at Georgia Tech at Notre Dame NORTH CAROLINA LOUISVILLE at Pittsburgh | 15 [*] | 0-2000 | 0-2000 DNP DNP DNP DNP DNP DNP DNP DNP DNP DNP DNP DNP DNP | 0-0000 | 1-0-1 | 1 | 0 | 0 | 0 | Ō |
| at Syracuse CLEMSON | 1 | 0-0000 | 0-0000 DNP | 0-0000 | 0-0-0 | 0 | 0 | 0 | 0 | 0 |
| at Virginia at Miami FLORIDA STATE at Boston College at Wake Forest PITTSBURGH MIAMI | 0+ | 0-0000 | 0-0000 DNP DNP | 0-0000 | 0-0-0 | 0 | 0 | 0 | 0 | 0 |

^{*-} ACC games; # - Emerald Coast Classic (Blacksburg, Va.).; ^- Emerald Coast Classic (Destin, Fla.); % - Big 10/ACC Challenge;

2015-16: Made his first appearance of the season against North Carolina A&T ... Scored five points in 11 minutes against Arkansas-Pine Bluff, with one rebound and a steal ... Saw two minutes of action against Lamar ... Grabbed a rebound in his first start against Grambling State ... Saw one minute of action against Syracuse ... Saw game action against Virginia.

At Hood: Transferred to Virginia Tech from Hood College in Frederick, Maryland, where he played for two seasons ... Named to the MAC Honor Roll in 2014.

High School: Two-year letterwinner at Potomac falls High School ... All-district performer as a senior ... Team won VHSL AA championship in 2011 and was runner-up in 2012 ... Also ran track at Potomac Falls ... All-state in track in 2010 and 2011 and all-state in cross country in 2010 ... Member of the National Honor Society.

Personal: Son of Carolyn and Steve Galloway ... Has a younger brother, Christopher ... Father played football at Virginia Tech, lettering three years and leading the team in receptions in 1975 ... Brother runs track and field/cross country at George Mason ... Mother has competed in 13 marathons ... Majoring in history.

CAREER HIGHS

Points

Career 5 vs Arkansas-Pine Bluff (12/5/15)

ACC N/A

Minutes Played

Career 11 vs Arkansas-Pine Bluff (12/5/15)

ACC 1 at Syracuse (2/2/16)

Field Goals Made

Career 2 vs Arkansas-Pine Bluff (12/5/15)

ACC N/A

Field Goal Attempts

Career 6 vs Arkansas-Pine Bluff (12/5/15)

ACC N/A

3-PT Field Goals Made

Career 1 vs Arkansas-Pine Bluff (12/5/15)

ACC N/A

3-PT Field Goal Attempts

Career 5 vs Arkansas-Pine Bluff (12/5/15)

ACC N/A

Free Throws Made

Career N/A ACC N/A

Free Throw Attempts

Career N/A ACC N/A

Rebounds

Career 1, 2x, last vs Grambling State (12/19/15)

ACC N/

Assists

Career 1 vs Grambling State (12/19/15)

ACC N/A

Blocks

Career N/A ACC N/A

Steals

Career 1 vs Arkansas-Pine Bluff (12/5/15)

ACC N//

| Year | GP - | -GS | Min - | Avg. | FGM - | FGA | -Pct. | 3FG -F | GA | -Pct. | FTM -F | ŦΑ | -Pct. | Off. D | ef. F | leb - | Avg. | Α | TO | Blk | Stl | TP | Avg. |
|---------|------|-----|-------|------|-------|-----|-------|--------|----|-------|--------|----|-------|--------|-------|-------|------|---|----|-----|-----|----|------|
| 2015-16 | 6 | 1 | 33 | 5.5 | 2 | 10 | .200 | 1 | 8 | .125 | 0 | 0 | .000 | 2 | 0 | 2 | 0.3 | 1 | 2 | 0 | 1 | 5 | 0.8 |
| TOTAL | 6 | 1 | 33 | 5.5 | 2 | 10 | .200 | 1 | 8 | .125 | 0 | 0 | .000 | 2 | 0 | 2 | 0.3 | 1 | 2 | 0 | 1 | 5 | 8.0 |

THE STAT CREW SYSTEM Virginia Tech Combined Team Statistics (as of Feb 20, 2016) All games

| RECORD: | OVERALL | HOME | AWAY | NEUTRAL |
|----------------|---------|------|------|---------|
| ALL GAMES | 14-13 | 11-5 | 2-6 | 1-2 |
| CONFERENCE | 6-8 | 5-2 | 1-6 | 0-0 |
| NON-CONFERENCE | 8-5 | 6-3 | 1-0 | 1-2 |

| | | | | | Total | | 3-Point F-Throw | | Rebounds | | | | | | | | | | | | | |
|----|----------------------|-------|------|------|----------|------|-----------------|------|----------|-------|-----|-----|-----|------|-----|----|-----|-----|-----|-----|------|------|
| ## | Player | gp-gs | min | avg | fg-fga | fg% | 3fg-fga | 3fg% | ft-fta | ft% | off | def | tot | avg | pf | dq | а | to | blk | stl | pts | avg |
| 32 | Zach LeDay | 27-24 | 814 | 30.1 | 134-288 | .465 | 16-43 | .372 | 124-157 | .790 | 79 | 130 | 209 | 7.7 | 84 | 1 | 35 | 46 | 38 | 22 | 408 | 15.1 |
| 04 | Seth Allen | 27-16 | 763 | 28.3 | 112-294 | .381 | 38-126 | .302 | 117-154 | .760 | 6 | 80 | 86 | 3.2 | 59 | 0 | 69 | 82 | 7 | 20 | 379 | 14.0 |
| 10 | Justin Bibbs | 27-26 | 852 | 31.6 | 113-238 | .475 | 58-126 | .460 | 33-45 | .733 | 10 | 71 | 81 | 3.0 | 43 | 0 | 28 | 26 | 0 | 8 | 317 | 11.7 |
| 15 | Chris Clarke | 14-10 | 326 | 23.3 | 47-105 | .448 | 0-4 | .000 | 45-65 | .692 | 36 | 58 | 94 | 6.7 | 25 | 0 | 21 | 24 | 1 | 15 | 139 | 9.9 |
| 23 | Jalen Hudson | 27-16 | 558 | 20.7 | 75-193 | .389 | 22-64 | .344 | 56-84 | .667 | 17 | 38 | 55 | 2.0 | 53 | 1 | 16 | 40 | 5 | 16 | 228 | 8.4 |
| 05 | Justin Robinson | 27-11 | 592 | 21.9 | 52-124 | .419 | 14-38 | .368 | 57-84 | .679 | 10 | 38 | 48 | 1.8 | 48 | 0 | 73 | 42 | 3 | 19 | 175 | 6.5 |
| 24 | Kerry Blackshear Jr. | 27-5 | 536 | 19.9 | 67-127 | .528 | 3-16 | .188 | 31-57 | .544 | 46 | 79 | 125 | 4.6 | 80 | 4 | 10 | 27 | 11 | 15 | 168 | 6.2 |
| 00 | Shane Henry | 25-17 | 228 | 9.1 | 21-39 | .538 | 0-0 | .000 | 10-34 | .294 | 11 | 46 | 57 | 2.3 | 39 | 1 | 2 | 11 | 11 | 5 | 52 | 2.1 |
| 22 | Johnny Hamilton | 14-1 | 114 | 8.1 | 12-24 | .500 | 0-0 | .000 | 5-13 | .385 | 18 | 17 | 35 | 2.5 | 14 | 0 | 4 | 5 | 14 | 0 | 29 | 2.1 |
| 11 | Devin Wilson | 24-8 | 561 | 23.4 | 15-49 | .306 | 3-16 | .188 | 16-26 | .615 | 3 | 41 | 44 | 1.8 | 48 | 0 | 56 | 27 | 0 | 20 | 49 | 2.0 |
| 14 | Greg Donlon | 4-0 | 6 | 1.5 | 3-4 | .750 | 0-0 | .000 | 2-2 | 1.000 | 1 | 3 | 4 | 1.0 | 0 | 0 | 0 | 1 | 0 | 0 | 8 | 2.0 |
| 21 | Satchel Pierce | 18-0 | 117 | 6.5 | 12-19 | .632 | 0-0 | .000 | 8-10 | .800 | 8 | 16 | 24 | 1.3 | 26 | 0 | 5 | 9 | 3 | 3 | 32 | 1.8 |
| 33 | Matt Galloway | 6-1 | 33 | 5.5 | 2-10 | .200 | 1-8 | .125 | 0-0 | .000 | 2 | 0 | 2 | 0.3 | 1 | 0 | 1 | 2 | 0 | 1 | 5 | 0.8 |
| | Team | | | | | | | | | | 53 | 40 | 93 | | | | | 10 | | | | |
| | Total | 27 | 5500 | | 665-1514 | .439 | 155-441 | .351 | 504-731 | .689 | 300 | 657 | 957 | 35.4 | 520 | 7 | 320 | 352 | 93 | 144 | 1989 | 73.7 |
| | Opponents | 27 | 5500 | | 701-1622 | .432 | 193-584 | .330 | 358-521 | .687 | 318 | 662 | 980 | 36.3 | 600 | - | 362 | 355 | 148 | 146 | 1953 | 72.3 |

| TEAM STATISTICS | VT | OPP | _ | Date | Opponent | | Score | Att. |
|------------------------|----------|----------|---|----------|---------------------|-----|-------|-------|
| SCORING | 1989 | 1953 | | 11/14/15 | ALABAMA STATE | L | 82-85 | 6519 |
| Points per game | 73.7 | 72.3 | | 11/18/15 | JACKSONVILLE STATE | W | 71-62 | 4984 |
| Scoring margin | +1.3 | - | | 11/21/15 | VMI | W | 76-52 | 5644 |
| FIELD GOALS-ATT | 665-1514 | 701-1622 | | 11/24/15 | NORTH CAROLINA A&T | W | 90-60 | 4464 |
| Field goal pct | .439 | .432 | | 11/27/15 | vs Iowa State | L | 77-99 | 2222 |
| 3 POINT FG-ATT | 155-441 | 193-584 | | 11/28/15 | vs UAB | Wot | 82-77 | 2222 |
| 3-point FG pct | .351 | .330 | | 12/01/15 | NORTHWESTERN | Lot | 79-81 | 4879 |
| 3-pt FG made per game | 5.7 | 7.1 | | 12/05/15 | ARKANSAS-PINE BLUFF | W | 80-45 | 4931 |
| FREE THROWS-ATT | 504-731 | 358-521 | | 12-09-15 | at Radford | W | 74-65 | 4013 |
| Free throw pct | .689 | .687 | | 12/13/15 | LAMAR | W | 88-53 | 4870 |
| F-Throws made per game | 18.7 | 13.3 | | 12/19/15 | GRAMBLING STATE | W | 87-52 | 4649 |
| REBOUNDS | 957 | 980 | | 12/22/15 | vs Saint Joseph's | L | 62-79 | 0 |
| Rebounds per game | 35.4 | 36.3 | | 12/30/15 | WEST VIRGINIA | L | 63-88 | 9567 |
| Rebounding margin | -0.9 | - | * | 01/02/16 | NC STATE | Wot | 73-68 | 4971 |
| ASSISTS | 320 | 362 | * | 01/04/16 | VIRGINIA | W | 70-68 | 6157 |
| Assists per game | 11.9 | 13.4 | * | 1/9/16 | at Duke | L | 58-82 | 9314 |
| TURNOVERS | 352 | 355 | * | 01/13/16 | WAKE FOREST | W | 93-91 | 4985 |
| Turnovers per game | 13.0 | 13.1 | * | 1/16/16 | at Georgia Tech | W | 78-77 | 6470 |
| Turnover margin | +0.1 | - | * | 1/20/16 | at Notre Dame | L | 81-83 | 7888 |
| Assist/turnover ratio | 0.9 | 1.0 | * | 01/24/16 | NORTH CAROLINA | L | 70-75 | 9567 |
| STEALS | 144 | 146 | * | 01/27/16 | LOUISVILLE | L | 83-91 | 7084 |
| Steals per game | 5.3 | 5.4 | * | 1/31/16 | at Pitt | L | 71-90 | 10049 |
| BLOCKS | 93 | 148 | * | 2/2/16 | at Syracuse | Lot | 60-68 | 21409 |
| Blocks per game | 3.4 | 5.5 | * | 02/06/16 | CLEMSON | W | 60-57 | 9567 |
| ATTENDANCE | 102405 | 84596 | * | 02/09/16 | at Virginia | L | 49-67 | 14395 |
| Home games-Avg/Game | 16-6400 | 8-10019 | * | 02-17-16 | at Miami | L | 49-65 | 6614 |
| Neutral site-Avg/Game | - | 3-1481 | * | 02/20/16 | FLORIDA STATE | W | 83-73 | 9567 |

| Score by Periods | 1st | 2nd | OT | Totals |
|------------------|-----|------|----|--------|
| Virginia Tech | 909 | 1047 | 33 | 1989 |
| Opponents | 932 | 988 | 33 | 1953 |

^{* -} Conference game

THE STAT CREW SYSTEM Virginia Tech Combined Team Statistics (as of Feb 20, 2016) Conference games

| RECORD: | OVERALL | HOME | AWAY | NEUTRAL |
|----------------|---------|------|------|---------|
| ALL GAMES | 6-8 | 5-2 | 1-6 | 0-0 |
| CONFERENCE | 6-8 | 5-2 | 1-6 | 0-0 |
| NON-CONFERENCE | 0-0 | 0-0 | 0-0 | 0-0 |

| | | | | | Total | | 3-Poi | nt | F-Throw | | Rebounds | | | | | | | | | | | |
|----|----------------------|-------|------|------|---------|------|---------|------|---------|------|----------|-----|-----|------|-----|----|-----|-----|-----|-----|------|------|
| ## | Player | gp-gs | min | avg | fg-fga | fg% | 3fg-fga | 3fg% | ft-fta | ft% | off | def | tot | avg | pf | dq | а | to | blk | stl | pts | avg |
| 32 | Zach LeDay | 14-12 | 448 | 32.0 | 70-149 | .470 | 14-32 | .438 | 64-77 | .831 | 26 | 60 | 86 | 6.1 | 48 | 1 | 18 | 24 | 20 | 12 | 218 | 15.6 |
| 04 | Seth Allen | 14-13 | 433 | 30.9 | 56-147 | .381 | 21-58 | .362 | 65-83 | .783 | 4 | 38 | 42 | 3.0 | 34 | 0 | 41 | 45 | 4 | 11 | 198 | 14.1 |
| 10 | Justin Bibbs | 14-14 | 461 | 32.9 | 54-130 | .415 | 25-71 | .352 | 20-22 | .909 | 6 | 45 | 51 | 3.6 | 26 | 0 | 16 | 14 | 0 | 5 | 153 | 10.9 |
| 23 | Jalen Hudson | 14-11 | 326 | 23.3 | 49-131 | .374 | 15-43 | .349 | 31-42 | .738 | 9 | 23 | 32 | 2.3 | 35 | 1 | 8 | 22 | 2 | 4 | 144 | 10.3 |
| 15 | Chris Clarke | 3-0 | 43 | 14.3 | 8-17 | .471 | 0-1 | .000 | 7-9 | .778 | 7 | 6 | 13 | 4.3 | 2 | 0 | 1 | 4 | 0 | 3 | 23 | 7.7 |
| 05 | Justin Robinson | 14-3 | 320 | 22.9 | 29-63 | .460 | 10-22 | .455 | 29-43 | .674 | 5 | 19 | 24 | 1.7 | 26 | 0 | 34 | 16 | 3 | 11 | 97 | 6.9 |
| 24 | Kerry Blackshear Jr. | 14-3 | 302 | 21.6 | 31-60 | .517 | 2-7 | .286 | 22-36 | .611 | 24 | 37 | 61 | 4.4 | 45 | 3 | 6 | 13 | 5 | 9 | 86 | 6.1 |
| 00 | Shane Henry | 13-9 | 129 | 9.9 | 13-20 | .650 | 0-0 | .000 | 3-15 | .200 | 1 | 27 | 28 | 2.2 | 24 | 0 | 2 | 4 | 7 | 2 | 29 | 2.2 |
| 21 | Satchel Pierce | 10-0 | 57 | 5.7 | 4-8 | .500 | 0-0 | .000 | 5-6 | .833 | 4 | 7 | 11 | 1.1 | 16 | 0 | 4 | 3 | 0 | 3 | 13 | 1.3 |
| 11 | Devin Wilson | 14-4 | 305 | 21.8 | 6-27 | .222 | 2-10 | .200 | 3-6 | .500 | 2 | 23 | 25 | 1.8 | 30 | 0 | 23 | 14 | 0 | 12 | 17 | 1.2 |
| 33 | Matt Galloway | 2-0 | 1 | 0.5 | 0-0 | .000 | 0-0 | .000 | 0-0 | .000 | 0 | 0 | 0 | 0.0 | 0 | 0 | 0 | 0 | 0 | 0 | 0 | 0.0 |
| 22 | Johnny Hamilton | 5-1 | 25 | 5.0 | 0-3 | .000 | 0-0 | .000 | 0-2 | .000 | 3 | 3 | 6 | 1.2 | 2 | 0 | 1 | 0 | 0 | 0 | 0 | 0.0 |
| | Team | | | | | | | | | | 31 | 19 | 50 | | | | | 8 | | | | |
| | Total | 14 | 2850 | | 320-755 | .424 | 89-244 | .365 | 249-341 | .730 | 122 | 307 | 429 | 30.6 | 288 | 5 | 154 | 167 | 41 | 72 | 978 | 69.9 |
| | Opponents | 14 | 2850 | | 370-807 | .458 | 97-285 | .340 | 218-314 | .694 | 164 | 359 | 523 | 37.4 | 281 | - | 199 | 167 | 90 | 67 | 1055 | 75.4 |

| TEAM STATISTICS | VT | OPP |
|------------------------|---------|---------|
| SCORING | 978 | 1055 |
| Points per game | 69.9 | 75.4 |
| Scoring margin | -5.5 | - |
| FIELD GOALS-ATT | 320-755 | 370-807 |
| Field goal pct | .424 | .458 |
| 3 POINT FG-ATT | 89-244 | 97-285 |
| 3-point FG pct | .365 | .340 |
| 3-pt FG made per game | 6.4 | 6.9 |
| FREE THROWS-ATT | 249-341 | 218-314 |
| Free throw pct | .730 | .694 |
| F-Throws made per game | 17.8 | 15.6 |
| REBOUNDS | 429 | 523 |
| Rebounds per game | 30.6 | 37.4 |
| Rebounding margin | -6.7 | - |
| ASSISTS | 154 | 199 |
| Assists per game | 11.0 | 14.2 |
| TURNOVERS | 167 | 167 |
| Turnovers per game | 11.9 | 11.9 |
| Turnover margin | +0.0 | - |
| Assist/turnover ratio | 0.9 | 1.2 |
| STEALS | 72 | 67 |
| Steals per game | 5.1 | 4.8 |
| BLOCKS | 41 | 90 |
| Blocks per game | 2.9 | 6.4 |
| ATTENDANCE | 51898 | 76139 |
| Home games-Avg/Game | 7-7414 | 7-10877 |
| Neutral site-Avg/Game | - | 0-0 |

| Score by Periods | 1st | 2nd | ОТ | <u>Totals</u> |
|------------------|-----|-----|----|---------------|
| Virginia Tech | 427 | 535 | 16 | 978 |
| Opponents | 487 | 549 | 19 | 1055 |

| | Date | Opponent | | Score | Att. |
|---|----------|-----------------|-----|-------|-------|
| * | 01/02/16 | NC STATE | Wot | 73-68 | 4971 |
| * | 01/04/16 | VIRGINIA | W | 70-68 | 6157 |
| * | 1/9/16 | at Duke | L | 58-82 | 9314 |
| * | 01/13/16 | WAKE FOREST | W | 93-91 | 4985 |
| * | 1/16/16 | at Georgia Tech | W | 78-77 | 6470 |
| * | 1/20/16 | at Notre Dame | L | 81-83 | 7888 |
| * | 01/24/16 | NORTH CAROLINA | L | 70-75 | 9567 |
| * | 01/27/16 | LOUISVILLE | L | 83-91 | 7084 |
| * | 1/31/16 | at Pitt | L | 71-90 | 10049 |
| * | 2/2/16 | at Syracuse | Lot | 60-68 | 21409 |
| * | 02/06/16 | CLEMSON | W | 60-57 | 9567 |
| * | 02/09/16 | at Virginia | L | 49-67 | 14395 |
| * | 02-17-16 | at Miami | L | 49-65 | 6614 |
| * | 02/20/16 | FLORIDA STATE | W | 83-73 | 9567 |

^{* -} Conference game

THE STAT CREW SYSTEM
Virginia Tech Team Game-by-Game Comparison (as of Feb 20, 2016)
All games

| Opponent | 1st | 2nd | Score | Mar | Total FG | FG Pct | 3-Pointers | 3FG Pct | Free Throws | FT Pct | Rebo | unds | Assist | T/Over | Block | Steal | Fouls |
|---------------------|-------|-------|-------|------|-------------|-----------|------------|-----------|-------------|-----------|-------|------|--------|--------|-------|-------|-------|
| ALABAMA STATE | 42/37 | 40/48 | 82-85 | (3) | 27-57/30-71 | .474/.423 | 3-12/9-28 | .250/.321 | 25-40/16-21 | .625/.762 | 41/36 | +5 | 13/12 | 11/8 | 6/4 | 4/4 | 19/29 |
| JACKSONVILLE STATE | 38/33 | 33/29 | 71-62 | +9 | 26-59/24-64 | .441/.375 | 4-16/8-29 | .250/.276 | 15-30/6-8 | .500/.750 | 54/29 | +25 | 12/10 | 17/9 | 2/2 | 3/8 | 15/23 |
| VMI | 29/29 | 47/23 | 76-52 | +24 | 23-49/19-74 | .469/.257 | 6-12/9-33 | .500/.273 | 24-33/5-6 | .727/.833 | 49/37 | +12 | 13/7 | 17/8 | 7/5 | 3/7 | 12/21 |
| NORTH CAROLINA A&T | 46/32 | 44/28 | 90-60 | +30 | 27-54/24-66 | .500/.364 | 2-13/6-21 | .154/.286 | 34-50/6-10 | .680/.600 | 41/33 | +8 | 17/12 | 15/20 | 6/3 | 6/7 | 17/34 |
| Iowa State | 30/52 | 47/47 | 77-99 | (22) | 31-67/37-64 | .463/.578 | 3-15/13-21 | .200/.619 | 12-25/12-17 | .480/.706 | 38/36 | +2 | 10/20 | 11/10 | 3/9 | 3/6 | 18/22 |
| UAB | 35/38 | 36/33 | 82-77 | +5 | 26-59/29-65 | .441/.446 | 6-16/9-26 | .375/.346 | 24-32/10-18 | .750/.556 | 46/30 | +16 | 12/16 | 17/12 | 3/7 | 5/5 | 21/22 |
| NORTHWESTERN | 36/45 | 37/28 | 79-81 | (2) | 27-66/32-67 | .409/.478 | 7-17/10-26 | .412/.385 | 18-23/7-11 | .783/.636 | 42/36 | +6 | 10/15 | 12/12 | 2/5 | 4/5 | 15/21 |
| ARKANSAS-PINE BLUFF | 37/16 | 43/29 | 80-45 | +35 | 21-52/15-52 | .404/.288 | 7-14/4-19 | .500/.211 | 31-40/11-17 | .775/.647 | 44/26 | +18 | 13/10 | 17/21 | 3/3 | 11/9 | 17/30 |
| Radford | 41/27 | 33/38 | 74-65 | +9 | 28-56/25-60 | .500/.417 | 3-8/3-20 | .375/.150 | 15-28/12-17 | .536/.706 | 33/39 | (6) | 17/10 | 8/14 | 3/2 | 9/4 | 16/20 |
| LAMAR | 51/23 | 37/30 | 88-53 | +35 | 33-68/18-54 | .485/.333 | 9-24/7-20 | .375/.350 | 13-23/10-15 | .565/.667 | 46/36 | +10 | 18/12 | 13/20 | 4/5 | 5/3 | 17/27 |
| GRAMBLING STATE | 35/32 | 52/20 | 87-52 | +35 | 33-72/21-51 | .458/.412 | 10-26/6-19 | .385/.316 | 11-16/4-7 | .688/.571 | 38/29 | +9 | 15/8 | 10/24 | 3/5 | 8/2 | 11/23 |
| Saint Joseph's | 26/35 | 36/44 | 62-79 | (17) | 25-62/26-66 | .403/.394 | 4-17/8-21 | .235/.381 | 8-11/19-25 | .727/.760 | 32/48 | (16) | 8/15 | 15/13 | 8/4 | 6/9 | 24/17 |
| WEST VIRGINIA | 36/46 | 27/42 | 63-88 | (25) | 18-38/31-61 | .474/.508 | 2-7/4-16 | .286/.250 | 25-39/22-35 | .641/.629 | 24/42 | (18) | 8/16 | 22/17 | 2/4 | 5/10 | 30/30 |
| NC STATE | 24/34 | 37/27 | 73-68 | +5 | 27-69/21-65 | .391/.323 | 5-18/5-23 | .278/.217 | 14-22/21-33 | .636/.636 | 41/50 | (9) | 3/7 | 4/10 | 7/8 | 2/1 | 24/19 |
| VIRGINIA | 26/21 | 44/47 | 70-68 | +2 | 24-51/24-49 | .471/.490 | 9-17/9-20 | .529/.450 | 13-22/11-14 | .591/.786 | 22/34 | (12) | 17/15 | 8/16 | 2/6 | 9/5 | 18/22 |
| Duke | 23/50 | 35/32 | 58-82 | (24) | 21-56/27-57 | .375/.474 | 1-12/9-24 | .083/.375 | 15-22/19-27 | .682/.704 | 33/42 | (9) | 11/16 | 15/13 | 2/8 | 2/4 | 24/18 |
| WAKE FOREST | 45/38 | 48/53 | 93-91 | +2 | 28-56/33-56 | .500/.589 | 8-18/13-24 | .444/.542 | 29-35/12-18 | .829/.667 | 22/31 | (9) | 14/17 | 6/16 | 1/4 | 8/4 | 18/25 |
| Georgia Tech | 33/43 | 45/34 | 78-77 | +1 | 23-51/32-66 | .451/.485 | 4-12/4-15 | .333/.267 | 28-36/9-16 | .778/.563 | 31/38 | (7) | 12/16 | 14/13 | 5/10 | 5/3 | 19/25 |
| Notre Dame | 45/37 | 36/46 | 81-83 | (2) | 27-54/29-57 | .500/.509 | 7-18/5-17 | .389/.294 | 20-27/20-28 | .741/.714 | 27/35 | (8) | 14/10 | 11/9 | 2/3 | 4/5 | 24/20 |
| NORTH CAROLINA | 34/39 | 36/36 | 70-75 | (5) | 20-50/28-74 | .400/.378 | 8-20/3-23 | .400/.130 | 22-32/16-25 | .688/.640 | 33/48 | (15) | 11/13 | 14/7 | 5/6 | 4/11 | 20/24 |
| LOUISVILLE | 34/38 | 49/53 | 83-91 | (8) | 23-51/27-52 | .451/.519 | 4-15/12-18 | .267/.667 | 33-38/25-34 | .868/.735 | 28/31 | (3) | 7/19 | 12/15 | 2/7 | 3/2 | 28/26 |
| Pitt | 32/41 | 39/49 | 71-90 | (19) | 23-51/36-68 | .451/.529 | 11-21/8-25 | .524/.320 | 14-20/10-15 | .700/.667 | 32/34 | (2) | 13/30 | 20/9 | 3/4 | 5/8 | 20/17 |
| Syracuse | 30/24 | 26/32 | 60-68 | (8) | 23-58/20-52 | .397/.385 | 7-24/8-24 | .292/.333 | 7-13/20-32 | .538/.625 | 37/44 | (7) | 16/11 | 14/14 | 2/5 | 7/4 | 24/16 |
| CLEMSON | 22/24 | 38/33 | 60-57 | +3 | 21-56/20-57 | .375/.351 | 4-16/7-25 | .250/.280 | 14-16/10-16 | .875/.625 | 35/39 | (4) | 10/10 | 8/10 | 6/10 | 2/3 | 16/17 |
| Virginia | 20/32 | 29/35 | 49-67 | (18) | 16-45/24-49 | .356/.490 | 4-14/2-10 | .286/.200 | 13-17/17-20 | .765/.850 | 26/30 | (4) | 7/18 | 15/10 | 0/8 | 6/4 | 18/15 |
| Miami | 22/21 | 27/44 | 49-65 | (16) | 16-54/24-48 | .296/.500 | 6-20/5-14 | .300/.357 | 11-14/12-15 | .786/.800 | 33/32 | +1 | 8/8 | 16/13 | 2/7 | 8/9 | 15/16 |
| FLORIDA STATE | 37/45 | 46/28 | 83-73 | +10 | 28-53/25-57 | .528/.439 | 11-19/7-23 | .579/.304 | 16-27/16-21 | .593/.762 | 29/35 | (6) | 11/9 | 10/12 | 2/4 | 7/4 | 20/21 |

Note: Game totals are displayed in the format TEAM/OPPONENT for each category

THE STAT CREW SYSTEM Virginia Tech Points-Rebounds-Assists (as of Feb 20, 2016) All games

| | | | 00 | 04 | 05 | 10 | 11 | 14 | 15 |
|--|---|--|---|--|---|---|---|--|------------------|
| Opponent | Date | Score | HENRY,SHAN | ALLEN,SETH | ROBINSON,J | BIBBS,JUST | WILSON, DEV | DONLON,GRE | CLARKE,CHR |
| ALABAMA STATE | 11/14/15 | 82-85 | L 1-2-0 | 13-4-4 | 8-2-4 | 9-2-1 | DNP | DNP | 10-3-2 |
| JACKSONVILLE STATE | 11/18/15 | | w 6-5-0 | 7-3-1 | 6-4-3 | 11-7-1 | DNP | DNP | 12-11-2 |
| VMI | 11/21/15 | | w 2-3-0 | 17-6-3 | 11-4-3 | 11-1-3 | DNP | DNP | 14-5-2 |
| NORTH CAROLINA A&T | 11/24/15 | | w 1-0-0 | 7-2-2 | 4-1-5 | 12-3-0 | 2-1-3 | 4-0-0 | 14-8-2 |
| vs Iowa State vs UAB | 11/27/15 11/28/15 | 77-99 82-77 | u 0-2-0 w 0-3-0 | 10-1-2 23-4-1 | 11-5-2 9-0-1 | 11-0-0 8-0-0 | 2-2-2 7-3-5 | DNP DNP | 9-6-2 10-16-2 |
| NORTHWESTERN | 12/01/15 | 79-81 | L 0-2-0 | 25-4-1 | 0-1-2 | 17-2-1 | 7-3-3 4-1-5 | DNP | 11-13-0 |
| ARKANSAS-PINE BLUFF | 12/05/15 | _ : : : | w 1-4-0 | 11-1-1 | 4-1-5 | 13-4-1 | 2-4-2 | 0-2-0 | 14-6-2 |
| at Radford | 12-09-15 | | w DNP | 17-2-2 | 3-0-3 | 11-2-1 | 7-3-5 | DNP | 4-3-1 |
| LAMAR | 12/13/15 | | w 0-2-0 | 10-4-7 | 3-3-2 | 17-4-1 | 1-1-3 | 0-1-0 | 11-6-4 |
| GRAMBLING STATE | 12/19/15 | | w 0-2-0 | 13-7-1 | 8-0-7 | 31-2-0 | 2-0-4 | 4-1-0 | DNP |
| vs Saint Joseph's | 12/22/15 | 62-79 | L 0-0-0 | 18-4-1 | 5-1-0 | 8-0-1 | 1-4-3 | DNP | 7-4-1 |
| WEST VIRGINIA | 12/30/15 | 63-88 | L 12-4-0 | 10-2-1 | 6-2-2 | 5-3-2 | 4-0-1 | DNP | DNP |
| NC STATE | 01/02/16 | | w 0-4-0 | 23-4-1 | 6-3-1 | 2-2-0 | 1-2-0 | DNP | DNP |
| VIRGINIA | 01/04/16 | | w 0-4-2 | 13-2-3 | 5-0-6 | 16-0-2 | 2-2-2 | DNP | DNP |
| at Duke WAKE FOREST | 1/9/16 01/13/16 | 58-82 93-91 | L 6-4-0 w 4-3-0 | 3-3-2 6-1-4 | 8-2-3 17-4-2 | 3-4-1 32-2-2 | 0-2-1 0-0-0 | DNP DNP | DNP DNP |
| at Georgia Tech | 1/16/16 | | w 4-3-0 w 2-2-0 | 13-2-4 | 9-2-4 | 8-5-1 | 4-0-1 | DNP | DNP |
| at Notre Dame | 1/20/16 | 81-83 | L 11-3-0 | 20-2-8 | 3-2-2 | 12-3-1 | 0-0-0 | DNP | DNP |
| NORTH CAROLINA | 01/24/16 | 70-75 | L 2-0-0 | 11-5-4 | 1-0-2 | 6-3-0 | 5-3-3 | DNP | DNP |
| LOUISVILLE | 01/27/16 | 83-91 | L 0-3-0 | 26-4-2 | 0-0-2 | 10-2-1 | 0-1-0 | DNP | DNP |
| at Pitt | 1/31/16 | 71-90 | L 2-1-0 | 28-6-3 | 0-1-4 | 12-6-1 | 0-3-4 | DNP | DNP |
| at Syracuse | 2/2/16 | 60-68 | L DNP | 11-4-4 | 7-4-1 | 16-11-3 | 3-0-2 | DNP | DNP |
| CLEMSON | 02/06/16 | | w 0-1-0 | 10-3-1 | 0-2-2 | 12-3-0 | 0-2-4 | DNP | DNP |
| at Virginia | 02/09/16 | 49-67 | L 0-0-0 | 6-1-2 | 16-1-1 | 4-2-0 | 0-3-2 | DNP | 11-4-0 |
| at Miami | 02-17-16 | 49-65 | L 0-1-0 | 5-0-1 | 12-1-3 | 8-2-1 | 0-5-2 | DNP | 7-7-1 |
| FLORIDA STATE | 02/20/16 | 83-73 | w 2-2-0 | 23-5-2 | 13-2-1 | 12-6-3 | 2-2-2 | DNP | 5-2-0 |
| | | | | | | | | | |
| | | | 21 | 22 | 23 | 24 | 32 | 33 | |
| Opponent | Date | Score | 21 PIERCE,SAT | 22 HAMILTON,J | 23 HUDSON,JAL | 24 ,KERRY BLA | 32 LEDAY,ZACH | 33 GALLOWAY,M | |
| Opponent ALABAMA STATE | Date 11/14/15 | Score 82-85 | | HAMILTON,J 0-1-0 | | , KERRY BLA 7-8-0 | | GALLOWAY,M DNP | |
| ALABAMA STATE JACKSONVILLE STATE | 11/14/15 11/18/15 | 82-85 71-62 | PIERCE,SAT L 5-2-0 W DNP | 0-1-0 8-4-1 | 3-1-0 0-0-1 | ,KERRY BLA 7-8-0 6-8-1 | 26-15-2 15-9-2 | GALLOWAY,M DNP DNP | |
| ALABAMA STATE JACKSONVILLE STATE VMI | 11/14/15 11/18/15 11/21/15 | 82-85 71-62 76-52 | PIERCE,SAT L 5-2-0 W DNP W 0-0-0 | 0-1-0 8-4-1 8-11-1 | 3-1-0 0-0-1 0-0-0 | 7-8-0 6-8-1 0-6-1 | 26-15-2 15-9-2 13-10-0 | DNP DNP DNP DNP | |
| ALABAMA STATE JACKSONVILLE STATE VMI NORTH CAROLINA A&T | 11/14/15 11/18/15 11/21/15 11/24/15 | 82-85 71-62 76-52 90-60 | PIERCE,SAT L 5-2-0 W DNP W 0-0-0 W 0-1-1 | 0-1-0 8-4-1 8-11-1 6-7-0 | 3-1-0 0-0-1 0-0-0 2-0-1 | 7-8-0 6-8-1 0-6-1 12-2-1 | 26-15-2 15-9-2 13-10-0 26-12-2 | DNP DNP DNP DNP DNP 0-0-0 | |
| ALABAMA STATE JACKSONVILLE STATE VMI NORTH CAROLINA A&T vs lowa State | 11/14/15 11/18/15 11/21/15 11/24/15 11/27/15 | 82-85 71-62 76-52 90-60 77-99 | PIERCE,SAT L 5-2-0 W DNP W 0-0-0 W 0-1-1 L 0-0-0 | 0-1-0 8-4-1 8-11-1 6-7-0 4-4-0 | 3-1-0 0-0-1 0-0-0 2-0-1 7-3-1 | 7-8-0 6-8-1 0-6-1 12-2-1 4-2-0 | 26-15-2 15-9-2 13-10-0 26-12-2 19-8-1 | DNP DNP DNP DNP 0-0-0 DNP | |
| ALABAMA STATE JACKSONVILLE STATE VMI NORTH CAROLINA A&T vs lowa State vs UAB | 11/14/15 11/18/15 11/21/15 11/24/15 11/27/15 11/28/15 | 82-85 71-62 76-52 90-60 77-99 82-77 | PIERCE,SAT L 5-2-0 W DNP W 0-0-0 W 0-1-1 L 0-0-0 W DNP | 0-1-0 8-4-1 8-11-1 6-7-0 4-4-0 3-2-0 | 3-1-0 0-0-1 0-0-0 2-0-1 7-3-1 3-2-1 | 7-8-0 6-8-1 0-6-1 12-2-1 4-2-0 4-1-0 | 26-15-2 15-9-2 13-10-0 26-12-2 19-8-1 15-10-2 | DNP DNP DNP O-0-0 DNP DNP | |
| ALABAMA STATE JACKSONVILLE STATE VMI NORTH CAROLINA A&T vs lowa State vs UAB NORTHWESTERN | 11/14/15 11/18/15 11/21/15 11/24/15 11/27/15 11/28/15 12/01/15 | 82-85 71-62 76-52 90-60 77-99 82-77 79-81 | PIERCE,SAT L 5-2-0 W DNP W 0-0-0 W 0-1-1 L 0-0-0 W DNP L 6-7-0 | 0-1-0 8-4-1 8-11-1 6-7-0 4-4-0 3-2-0 0-0-0 | 3-1-0 0-0-1 0-0-0 2-0-1 7-3-1 3-2-1 8-6-0 | 7-8-0 6-8-1 0-6-1 12-2-1 4-2-0 4-1-0 6-3-0 | 26-15-2 15-9-2 13-10-0 26-12-2 19-8-1 15-10-2 2-1-0 | DNP DNP DNP 0-0-0 DNP DNP DNP | |
| ALABAMA STATE JACKSONVILLE STATE VMI NORTH CAROLINA A&T vs lowa State vs UAB NORTHWESTERN ARKANSAS-PINE BLUFF | 11/14/15 11/18/15 11/21/15 11/24/15 11/27/15 11/28/15 12/01/15 12/05/15 | 82-85 71-62 76-52 90-60 77-99 82-77 79-81 80-45 | PIERCE,SAT L 5-2-0 W DNP W 0-0-0 W 0-1-1 L 0-0-0 W DNP L 6-7-0 W 2-2-0 | 0-1-0 8-4-1 8-11-1 6-7-0 4-4-0 3-2-0 0-0-0 DNP | 3-1-0 0-0-1 0-0-0 2-0-1 7-3-1 3-2-1 8-6-0 15-4-2 | 7-8-0 6-8-1 0-6-1 12-2-1 4-2-0 4-1-0 6-3-0 0-0-0 | 26-15-2 15-9-2 13-10-0 26-12-2 19-8-1 15-10-2 2-1-0 13-10-0 | DNP DNP DNP 0-0-0 DNP DNP DNP DNP DNP DNP DNP DNP 5-1-0 | |
| ALABAMA STATE JACKSONVILLE STATE VMI NORTH CAROLINA A&T vs lowa State vs UAB NORTHWESTERN | 11/14/15 11/18/15 11/21/15 11/24/15 11/27/15 11/28/15 12/01/15 12/05/15 12-09-15 | 82-85 71-62 76-52 90-60 77-99 82-77 79-81 80-45 74-65 | PIERCE,SAT L 5-2-0 W DNP W 0-0-0 W 0-1-1 L 0-0-0 W DNP L 6-7-0 W 2-2-0 W DNP | 0-1-0 8-4-1 8-11-1 6-7-0 4-4-0 3-2-0 0-0-0 | 3-1-0 0-0-1 0-0-0 2-0-1 7-3-1 3-2-1 8-6-0 | 7-8-0 6-8-1 0-6-1 12-2-1 4-2-0 4-1-0 6-3-0 | 26-15-2 15-9-2 13-10-0 26-12-2 19-8-1 15-10-2 2-1-0 13-10-0 7-9-3 19-10-0 | DNP DNP DNP O-0-0 DNP DNP DNP DNP DNP DNP DNP DNP DNP DNP | |
| ALABAMA STATE JACKSONVILLE STATE VMI NORTH CAROLINA A&T vs lowa State vs UAB NORTHWESTERN ARKANSAS-PINE BLUFF at Radford | 11/14/15 11/18/15 11/21/15 11/24/15 11/27/15 11/28/15 12/01/15 12/05/15 12-09-15 12/13/15 12/19/15 | 82-85 71-62 76-52 90-60 77-99 82-77 79-81 80-45 74-65 88-53 | Section | 0-1-0 8-4-1 8-11-1 6-7-0 4-4-0 3-2-0 0-0-0 DNP DNP | 3-1-0 0-0-1 0-0-0 2-0-1 7-3-1 3-2-1 8-6-0 15-4-2 12-2-2 | 7-8-0 6-8-1 0-6-1 12-2-1 4-2-0 4-1-0 6-3-0 0-0-0 13-8-0 | 26-15-2 15-9-2 13-10-0 26-12-2 19-8-1 15-10-2 2-1-0 13-10-0 7-9-3 | GALLOWAY,M DNP DNP DNP 0-0-0 DNP DNP DNP 5-1-0 DNP 0-0-0 0-1-1 | |
| ALABAMA STATE JACKSONVILLE STATE VMI NORTH CAROLINA A&T vs lowa State vs UAB NORTHWESTERN ARKANSAS-PINE BLUFF at Radford LAMAR GRAMBLING STATE vs Saint Joseph's | 11/14/15 11/18/15 11/21/15 11/24/15 11/27/15 11/28/15 12/01/15 12/05/15 12-09-15 12/13/15 12/19/15 | 82-85 71-62 76-52 90-60 77-99 82-77 79-81 80-45 74-65 88-53 87-52 62-79 | S-2-0 DNP L G-7-0 W DNP L G-7-0 W DNP L G-7-0 W DNP L DNP L DNP L DNP L DNP L DNP L DNP L DNP L DNP L DNP L DNP L DNP L DNP L DNP L DNP L DNP DNP L DNP DNP DNP L DNP DNP DNP L DNP DNP DNP DNP L DNP | 0-1-0 8-4-1 8-11-1 6-7-0 4-4-0 3-2-0 0-0-0 DNP DNP DNP DNP DNP DNP | 3-1-0 0-0-1 0-0-0 2-0-1 7-3-1 3-2-1 8-6-0 15-4-2 12-2-2 14-1-0 4-0-0 7-3-0 | 7-8-0 6-8-1 0-6-1 12-2-1 4-2-0 4-1-0 6-3-0 0-0-0 13-8-0 11-10-1 11-12-0 6-3-0 | 26-15-2 15-9-2 13-10-0 26-12-2 19-8-1 15-10-2 2-1-0 13-10-0 7-9-3 19-10-0 14-9-2 10-11-1 | GALLOWAY,M DNP DNP DNP 0-0-0 DNP DNP DNP 5-1-0 DNP 0-0-0 0-1-1 DNP | |
| ALABAMA STATE JACKSONVILLE STATE VMI NORTH CAROLINA A&T vs lowa State vs UAB NORTHWESTERN ARKANSAS-PINE BLUFF at Radford LAMAR GRAMBLING STATE vs Saint Joseph's WEST VIRGINIA | 11/14/15 11/18/15 11/21/15 11/24/15 11/27/15 11/28/15 12/01/15 12/05/15 12-09-15 12/13/15 12/13/15 12/13/15 12/22/15 12/30/15 | 82-85 71-62 76-52 90-60 77-99 82-77 79-81 80-45 74-65 88-53 87-52 62-79 63-88 | Section | 0-1-0 8-4-1 8-11-1 6-7-0 4-4-0 3-2-0 0-0-0 DNP DNP DNP DNP DNP DNP 0-0-1 0-0-0 | HUDSON,JAL 3-1-0 0-0-1 0-0-0 2-0-1 7-3-1 3-2-1 8-6-0 15-4-2 12-2-2 14-1-0 4-0-0 7-3-0 9-1-0 | 7-8-0 6-8-1 0-6-1 12-2-1 4-2-0 4-1-0 6-3-0 0-0-0 13-8-0 11-10-1 11-12-0 6-3-0 2-1-0 | 26-15-2 15-9-2 13-10-0 26-12-2 19-8-1 15-10-2 2-1-0 13-10-0 7-9-3 19-10-0 14-9-2 10-11-1 11-9-2 | GALLOWAY,M DNP DNP DNP 0-0-0 DNP DNP 5-1-0 DNP 0-0-0 0-1-1 DNP DNP | |
| ALABAMA STATE JACKSONVILLE STATE VMI NORTH CAROLINA A&T vs lowa State vs UAB NORTHWESTERN ARKANSAS-PINE BLUFF at Radford LAMAR GRAMBLING STATE vs Saint Joseph's WEST VIRGINIA NC STATE | 11/14/15 11/18/15 11/21/15 11/24/15 11/27/15 11/28/15 11/28/15 12/01/15 12/05/15 12-09-15 12/13/15 12/19/15 12/12/15 12/30/15 01/02/16 | 82-85 71-62 76-52 90-60 77-99 82-77 79-81 80-45 74-65 88-53 87-52 62-79 63-88 73-68 | DIERCE,SAT | 0-1-0 8-4-1 8-11-1 6-7-0 4-4-0 3-2-0 0-0-0 DNP DNP DNP DNP DNP 0-0-1 0-0-0 0-1-0 | 3-1-0 0-0-1 0-0-0 2-0-1 7-3-1 3-2-1 8-6-0 15-4-2 12-2-2 14-1-0 4-0-0 7-3-0 9-1-0 23-3-0 | 7-8-0 6-8-1 0-6-1 12-2-1 4-2-0 4-1-0 6-3-0 0-0-0 13-8-0 11-10-1 11-12-0 6-3-0 2-1-0 9-8-0 | 26-15-2 15-9-2 13-10-0 26-12-2 19-8-1 15-10-2 2-1-0 13-10-0 7-9-3 19-10-0 14-9-2 10-11-1 11-9-2 9-12-1 | GALLOWAY,M DNP DNP DNP 0-0-0 DNP DNP DNP 5-1-0 DNP 0-0-0 0-1-1 DNP DNP DNP DNP | |
| ALABAMA STATE JACKSONVILLE STATE VMI NORTH CAROLINA A&T vs lowa State vs UAB NORTHWESTERN ARKANSAS-PINE BLUFF at Radford LAMAR GRAMBLING STATE vs Saint Joseph's WEST VIRGINIA NC STATE VIRGINIA | 11/14/15 11/18/15 11/21/15 11/24/15 11/27/15 11/28/15 11/28/15 12/01/15 12/05/15 12-09-15 12/13/15 12/19/15 12/22/15 12/30/15 01/02/16 01/04/16 | 82-85 71-62 76-52 90-60 77-99 82-77 79-81 80-45 74-65 88-53 87-52 62-79 63-88 73-68 70-68 | Section | 0-1-0 8-4-1 8-11-1 6-7-0 4-4-0 3-2-0 0-0-0 DNP DNP DNP DNP DNP 0-0-1 0-0-0 DNP | 3-1-0 0-0-1 0-0-0 2-0-1 7-3-1 3-2-1 8-6-0 15-4-2 12-2-2 14-1-0 4-0-0 7-3-0 9-1-0 23-3-0 2-0-0 | 7-8-0 6-8-1 0-6-1 12-2-1 4-2-0 4-1-0 6-3-0 0-0-0 13-8-0 11-10-1 11-12-0 6-3-0 2-1-0 9-8-0 10-6-1 | 26-15-2 15-9-2 13-10-0 26-12-2 19-8-1 15-10-2 2-1-0 13-10-0 7-9-3 19-10-0 14-9-2 10-11-1 11-9-2 9-12-1 22-7-1 | GALLOWAY,M DNP DNP DNP O-0-0 DNP DNP DNP 5-1-0 DNP 0-0-0 0-1-1 DNP DNP DNP DNP DNP DNP DNP DN | |
| ALABAMA STATE JACKSONVILLE STATE VMI NORTH CAROLINA A&T vs lowa State vs UAB NORTHWESTERN ARKANSAS-PINE BLUFF at Radford LAMAR GRAMBLING STATE vs Saint Joseph's WEST VIRGINIA NC STATE VIRGINIA at Duke | 11/14/15 11/18/15 11/21/15 11/24/15 11/27/15 11/28/15 12/01/15 12/05/15 12-09-15 12/13/15 12/19/15 12/22/15 12/30/15 01/02/16 01/04/16 | 82-85 71-62 76-52 90-60 77-99 82-77 79-81 80-45 74-65 88-53 87-52 62-79 63-88 73-68 70-68 58-82 | Section | 0-1-0 8-4-1 8-11-1 6-7-0 4-4-0 3-2-0 0-0-0 DNP DNP DNP DNP DNP DNP DNP DNP DNP DNP | 3-1-0 0-0-1 0-0-0 2-0-1 7-3-1 3-2-1 8-6-0 15-4-2 12-2-2 14-1-0 4-0-0 7-3-0 9-1-0 23-3-0 2-0-0 8-0-1 | 7-8-0 6-8-1 0-6-1 12-2-1 4-2-0 4-1-0 6-3-0 0-0-0 13-8-0 11-10-1 11-12-0 6-3-0 2-1-0 9-8-0 10-6-1 12-5-1 | 26-15-2 15-9-2 13-10-0 26-12-2 19-8-1 15-10-2 2-1-0 13-10-0 7-9-3 19-10-0 14-9-2 10-11-1 11-9-2 9-12-1 22-7-1 18-9-2 | GALLOWAY,M DNP DNP DNP O-0-0 DNP DNP 5-1-0 DNP 0-0-0 0-1-1 DNP DNP DNP DNP DNP DNP DNP DN | |
| ALABAMA STATE JACKSONVILLE STATE VMI NORTH CAROLINA A&T vs lowa State vs UAB NORTHWESTERN ARKANSAS-PINE BLUFF at Radford LAMAR GRAMBLING STATE vs Saint Joseph's WEST VIRGINIA NC STATE VIRGINIA at Duke WAKE FOREST | 11/14/15 11/18/15 11/21/15 11/24/15 11/27/15 11/28/15 12/01/15 12/05/15 12-09-15 12/13/15 12/13/15 12/13/15 12/30/15 01/02/16 01/04/16 1/9/16 01/13/16 | 82-85 71-62 76-52 90-60 77-99 82-77 79-81 80-45 74-65 88-53 87-52 62-79 63-88 73-68 70-68 58-82 93-91 | Section | 0-1-0 8-4-1 8-11-1 6-7-0 4-4-0 3-2-0 0-0-0 DNP DNP DNP DNP 0-0-1 0-0-0 DNP | 3-1-0 0-0-1 0-0-0 2-0-1 7-3-1 3-2-1 8-6-0 15-4-2 12-2-2 14-1-0 4-0-0 7-3-0 9-1-0 23-3-0 2-0-0 8-0-1 2-1-1 | 7-8-0 6-8-1 0-6-1 12-2-1 4-2-0 4-1-0 6-3-0 0-0-0 13-8-0 11-10-1 11-12-0 6-3-0 2-1-0 9-8-0 10-6-1 12-5-1 6-3-0 | 26-15-2 15-9-2 13-10-0 26-12-2 19-8-1 15-10-2 2-1-0 13-10-0 7-9-3 19-10-0 14-9-2 10-11-1 11-9-2 9-12-1 22-7-1 18-9-2 20-3-4 | GALLOWAY,M DNP DNP DNP DNP DNP DNP DNP 5-1-0 DNP 0-0-0 0-1-1 DNP DNP DNP DNP DNP DNP DNP DN | |
| ALABAMA STATE JACKSONVILLE STATE VMI NORTH CAROLINA A&T vs lowa State vs UAB NORTHWESTERN ARKANSAS-PINE BLUFF at Radford LAMAR GRAMBLING STATE vs Saint Joseph's WEST VIRGINIA NC STATE VIRGINIA at Duke WAKE FOREST at Georgia Tech | 11/14/15 11/18/15 11/21/15 11/24/15 11/27/15 11/28/15 12/01/15 12/05/15 12/05/15 12/13/15 12/13/15 12/19/15 12/22/15 12/30/15 01/02/16 01/04/16 1/9/16 | 82-85 71-62 76-52 90-60 77-99 82-77 79-81 80-45 74-65 88-53 87-52 62-79 63-88 73-68 73-68 70-68 58-82 93-91 78-77 | Section | 0-1-0 8-4-1 8-11-1 6-7-0 4-4-0 3-2-0 0-0-0 DNP DNP DNP DNP 0-0-1 0-0-0 DNP DNP DNP | 3-1-0 0-0-1 0-0-0 2-0-1 7-3-1 3-2-1 8-6-0 15-4-2 12-2-2 14-1-0 4-0-0 7-3-0 9-1-0 23-3-0 2-0-0 8-0-1 2-1-1 7-1-2 | 7-8-0 6-8-1 0-6-1 12-2-1 4-2-0 4-1-0 6-3-0 0-0-0 13-8-0 11-10-1 11-12-0 6-3-0 2-1-0 9-8-0 10-6-1 12-5-1 6-3-0 10-6-0 | 26-15-2 15-9-2 13-10-0 26-12-2 19-8-1 15-10-2 2-1-0 13-10-0 7-9-3 19-10-0 14-9-2 10-11-1 11-9-2 9-12-1 22-7-1 18-9-2 20-3-4 21-7-0 | GALLOWAY,M DNP DNP DNP 0-0-0 DNP DNP 5-1-0 DNP 0-0-0 0-1-1 DNP DNP DNP DNP DNP DNP DNP DN | |
| ALABAMA STATE JACKSONVILLE STATE VMI NORTH CAROLINA A&T vs lowa State vs UAB NORTHWESTERN ARKANSAS-PINE BLUFF at Radford LAMAR GRAMBLING STATE vs Saint Joseph's WEST VIRGINIA NC STATE VIRGINIA at Duke WAKE FOREST at Georgia Tech at Notre Dame | 11/14/15 11/18/15 11/21/15 11/24/15 11/27/15 11/28/15 12/01/15 12/05/15 12/05/15 12/13/15 12/13/15 12/19/15 12/22/15 12/30/15 01/02/16 01/04/16 1/9/16 1/16/16 1/20/16 | 82-85 71-62 76-52 90-60 77-99 82-77 79-81 80-45 74-65 88-53 87-52 62-79 63-88 73-68 73-68 70-68 58-82 93-91 78-77 81-83 | Section | 0-1-0 8-4-1 8-11-1 6-7-0 4-4-0 3-2-0 0-0-0 DNP DNP DNP DNP 0-0-1 0-0-0 0-1-0 DNP DNP DNP | HUDSON,JAL 3-1-0 0-0-1 0-0-0 2-0-1 7-3-1 3-2-1 8-6-0 15-4-2 12-2-2 14-1-0 4-0-0 7-3-0 9-1-0 23-3-0 2-0-0 8-0-1 2-1-1 7-1-2 9-7-1 | 7-8-0 6-8-1 0-6-1 12-2-1 4-2-0 4-1-0 6-3-0 0-0-0 13-8-0 11-10-1 11-12-0 6-3-0 2-1-0 9-8-0 10-6-1 12-5-1 6-3-0 10-6-0 4-3-1 | 26-15-2 15-9-2 13-10-0 26-12-2 19-8-1 15-10-2 2-1-0 13-10-0 7-9-3 19-10-0 14-9-2 10-11-1 11-9-2 9-12-1 22-7-1 18-9-2 20-3-4 21-7-0 22-2-1 | GALLOWAY,M DNP DNP DNP 0-0-0 DNP DNP 5-1-0 DNP 0-0-0 0-1-1 DNP DNP DNP DNP DNP DNP DNP DN | |
| ALABAMA STATE JACKSONVILLE STATE VMI NORTH CAROLINA A&T vs lowa State vs UAB NORTHWESTERN ARKANSAS-PINE BLUFF at Radford LAMAR GRAMBLING STATE vs Saint Joseph's WEST VIRGINIA NC STATE VIRGINIA at Duke WAKE FOREST at Georgia Tech | 11/14/15 11/18/15 11/21/15 11/24/15 11/27/15 11/28/15 12/01/15 12/05/15 12/05/15 12/13/15 12/13/15 12/19/15 12/22/15 12/30/15 01/02/16 01/04/16 1/9/16 | 82-85 71-62 76-52 90-60 77-99 82-77 79-81 80-45 74-65 88-53 87-52 62-79 63-88 73-68 73-68 70-68 58-82 93-91 78-77 | Section | 0-1-0 8-4-1 8-11-1 6-7-0 4-4-0 3-2-0 0-0-0 DNP DNP DNP DNP 0-0-1 0-0-0 DNP DNP DNP | 3-1-0 0-0-1 0-0-0 2-0-1 7-3-1 3-2-1 8-6-0 15-4-2 12-2-2 14-1-0 4-0-0 7-3-0 9-1-0 23-3-0 2-0-0 8-0-1 2-1-1 7-1-2 | 7-8-0 6-8-1 0-6-1 12-2-1 4-2-0 4-1-0 6-3-0 0-0-0 13-8-0 11-10-1 11-12-0 6-3-0 2-1-0 9-8-0 10-6-1 12-5-1 6-3-0 10-6-0 4-3-1 12-4-0 0-0-0 | 26-15-2 15-9-2 13-10-0 26-12-2 19-8-1 15-10-2 2-1-0 13-10-0 7-9-3 19-10-0 14-9-2 10-11-1 11-9-2 9-12-1 22-7-1 18-9-2 20-3-4 21-7-0 22-2-1 17-4-2 20-3-1 | GALLOWAY,M DNP DNP DNP 0-0-0 DNP DNP 5-1-0 DNP 0-0-0 0-1-1 DNP DNP DNP DNP DNP DNP DNP DN | |
| ALABAMA STATE JACKSONVILLE STATE VMI NORTH CAROLINA A&T vs lowa State vs UAB NORTHWESTERN ARKANSAS-PINE BLUFF at Radford LAMAR GRAMBLING STATE vs Saint Joseph's WEST VIRGINIA NC STATE VIRGINIA at Duke WAKE FOREST at Georgia Tech at Notre Dame NORTH CAROLINA | 11/14/15 11/18/15 11/21/15 11/24/15 11/27/15 11/28/15 12/01/15 12/05/15 12-09-15 12/13/15 12/13/15 12/13/15 12/22/15 12/30/15 01/02/16 01/04/16 1/9/16 1/16/16 1/20/16 01/27/16 01/27/16 | 82-85 71-62 76-52 90-60 77-99 82-77 79-81 80-45 74-65 88-53 87-52 62-79 63-88 73-68 70-68 58-82 93-91 78-77 81-83 70-75 | Section | 0-1-0 8-4-1 8-11-1 6-7-0 4-4-0 3-2-0 0-0-0 DNP DNP DNP DNP 0-0-1 0-0-0 DNP DNP DNP DNP 0-0-1 0-0-0 DNP DNP DNP DNP DNP DNP O-0-0 DNP DNP DNP DNP DNP DNP DNP DNP DNP DNP | HUDSON,JAL 3-1-0 0-0-1 0-0-0 2-0-1 7-3-1 3-2-1 8-6-0 15-4-2 12-2-2 14-1-0 4-0-0 7-3-0 9-1-0 23-3-0 2-0-0 8-0-1 2-1-1 7-1-2 9-7-1 14-4-0 27-7-1 13-0-0 | 7-8-0 6-8-1 0-6-1 12-2-1 4-2-0 4-1-0 6-3-0 0-0-0 13-8-0 11-10-1 11-12-0 6-3-0 2-1-0 9-8-0 10-6-1 12-5-1 6-3-0 10-6-0 4-3-1 12-4-0 0-0-0 4-3-0 | 26-15-2 15-9-2 13-10-0 26-12-2 19-8-1 15-10-2 2-1-0 13-10-0 7-9-3 19-10-0 14-9-2 10-11-1 11-9-2 9-12-1 22-7-1 18-9-2 20-3-4 21-7-0 22-2-1 17-4-2 20-3-1 12-9-1 | GALLOWAY,M DNP DNP DNP 0-0-0 DNP DNP 5-1-0 DNP 0-0-1-1 DNP DNP DNP DNP DNP DNP DNP DNP DNP DNP | |
| ALABAMA STATE JACKSONVILLE STATE VMI NORTH CAROLINA A&T vs lowa State vs UAB NORTHWESTERN ARKANSAS-PINE BLUFF at Radford LAMAR GRAMBLING STATE vs Saint Joseph's WEST VIRGINIA NC STATE VIRGINIA at Duke WAKE FOREST at Georgia Tech at Notre Dame NORTH CAROLINA LOUISVILLE at Pitt at Syracuse | 11/14/15 11/18/15 11/21/15 11/24/15 11/27/15 11/28/15 11/28/15 12/01/15 12/05/15 12-09-15 12/13/15 12/13/15 12/19/15 12/22/15 12/30/15 01/02/16 01/04/16 1/9/16 01/13/16 01/24/16 01/27/16 | 82-85 71-62 76-52 90-60 77-99 82-77 79-81 80-45 74-65 88-53 87-52 62-79 63-88 70-68 58-82 93-91 78-77 81-83 70-75 83-91 71-90 60-68 | Section | 0-1-0 8-4-1 8-11-1 6-7-0 4-4-0 3-2-0 0-0-0 DNP DNP DNP DNP 0-0-1 0-0-0 DNP DNP DNP DNP O-0-1 0-0-0 DNP DNP DNP DNP DNP DNP DNP DNP DNP DNP | 3-1-0 0-0-1 0-0-1 7-3-1 3-2-1 8-6-0 15-4-2 12-2-2 14-1-0 4-0-0 7-3-0 9-1-0 23-3-0 2-0-0 8-0-1 2-1-1 7-1-2 9-7-1 14-4-0 27-7-1 13-0-0 2-0-0 | 7-8-0 6-8-1 0-6-1 12-2-1 4-2-0 4-1-0 6-3-0 0-0-0 13-8-0 11-10-1 11-12-0 6-3-0 2-1-0 9-8-0 10-6-1 12-5-1 6-3-0 10-6-0 4-3-1 12-4-0 0-0-0 4-3-0 8-4-2 | 26-15-2 15-9-2 13-10-0 26-12-2 19-8-1 15-10-2 2-1-0 13-10-0 7-9-3 19-10-0 14-9-2 10-11-1 11-9-2 9-12-1 22-7-1 18-9-2 20-3-4 21-7-0 22-2-1 17-4-2 20-3-1 12-9-1 13-8-2 | GALLOWAY,M DNP DNP DNP O-0-0 DNP DNP DNP 5-1-0 DNP 0-0-0 0-1-1 DNP DNP DNP DNP DNP DNP DNP DNP DNP DNP | |
| ALABAMA STATE JACKSONVILLE STATE VMI NORTH CAROLINA A&T vs lowa State vs UAB NORTHWESTERN ARKANSAS-PINE BLUFF at Radford LAMAR GRAMBLING STATE vs Saint Joseph's WEST VIRGINIA NC STATE VIRGINIA at Duke WAKE FOREST at Georgia Tech at Notre Dame NORTH CAROLINA LOUISVILLE at Pitt at Syracuse CLEMSON | 11/14/15 11/18/15 11/21/15 11/27/15 11/27/15 11/28/15 12/01/15 12/05/15 12-09-15 12/13/15 12/13/15 12/19/15 12/30/15 01/02/16 01/02/16 01/04/16 1/9/16 01/13/16 1/16/16 1/20/16 01/24/16 01/27/16 01/27/16 02/06/16 | 82-85 71-62 76-52 90-60 77-99 82-77 79-81 80-45 74-65 88-53 87-52 62-79 63-88 73-68 73-68 73-68 70-68 58-82 93-91 78-77 81-83 70-75 83-91 71-90 60-68 60-57 | DIERCE,SAT | 0-1-0 8-4-1 8-11-1 6-7-0 4-4-0 3-2-0 0-0-0 DNP DNP DNP DNP 0-0-1 0-0-0 DNP DNP DNP DNP O-0-0 DNP DNP DNP DNP DNP DNP DNP DNP DNP DNP | 3-1-0 0-0-1 0-0-0 2-0-1 7-3-1 3-2-1 8-6-0 15-4-2 12-2-2 14-1-0 4-0-0 7-3-0 9-1-0 23-3-0 2-0-0 8-0-1 2-1-1 7-1-2 9-7-1 14-4-0 27-7-1 13-0-0 2-0-0 13-2-0 | 7-8-0 6-8-1 0-6-1 12-2-1 4-2-0 4-1-0 6-3-0 0-0-0 13-8-0 11-10-1 11-12-0 6-3-0 2-1-0 9-8-0 10-6-1 12-5-1 6-3-0 10-6-0 4-3-1 12-4-0 0-0-0 4-3-0 8-4-2 6-6-0 | 26-15-2 13-9-2 13-10-0 26-12-2 19-8-1 15-10-2 2-1-0 13-10-0 7-9-3 19-10-0 14-9-2 10-11-1 11-9-2 9-12-1 22-7-1 18-9-2 20-3-4 21-7-0 22-2-1 17-4-2 20-3-1 12-9-1 13-8-2 19-12-2 | GALLOWAY,M DNP DNP DNP O-0-0 DNP DNP 5-1-0 DNP 0-0-0 0-1-1 DNP DNP DNP DNP DNP DNP DNP DNP DNP DNP | |
| ALABAMA STATE JACKSONVILLE STATE VMI NORTH CAROLINA A&T vs lowa State vs UAB NORTHWESTERN ARKANSAS-PINE BLUFF at Radford LAMAR GRAMBLING STATE vs Saint Joseph's WEST VIRGINIA NC STATE VIRGINIA at Duke WAKE FOREST at Georgia Tech at Notre Dame NORTH CAROLINA LOUISVILLE at Pitt at Syracuse CLEMSON at Virginia | 11/14/15 11/18/15 11/21/15 11/27/15 11/27/15 11/28/15 11/28/15 12/01/15 12/05/15 12/05/15 12/13/15 12/13/15 12/13/15 01/02/16 01/04/16 01/04/16 1/9/16 01/13/16 01/21/16 01/27/16 1/31/16 01/27/16 02/06/16 02/09/16 | 82-85 71-62 76-52 90-60 77-99 82-77 79-81 80-45 74-65 88-53 87-52 62-79 63-88 70-68 70-68 58-82 93-91 78-77 81-83 70-75 83-91 71-90 60-68 60-57 49-67 | Section | 0-1-0 8-4-1 8-11-1 6-7-0 4-4-0 3-2-0 0-0-0 DNP DNP DNP 0-0-1 0-0-0 DNP DNP DNP DNP DNP 0-0-1 0-0-0 DNP DNP DNP DNP DNP DNP DNP DNP DNP DNP | 3-1-0 0-0-1 0-0-0 2-0-1 7-3-1 3-2-1 8-6-0 15-4-2 12-2-2 14-1-0 4-0-0 7-3-0 9-1-0 23-3-0 2-0-0 8-0-1 2-1-1 7-1-2 9-7-1 14-4-0 27-7-1 13-0-0 2-0-0 13-2-0 5-3-0 | 7-8-0 6-8-1 0-6-1 12-2-1 4-2-0 4-1-0 6-3-0 0-0-0 13-8-0 11-10-1 11-12-0 6-3-0 2-1-0 9-8-0 10-6-1 12-5-1 6-3-0 10-6-0 4-3-1 12-4-0 0-0-0 4-3-0 8-4-2 6-6-0 0-4-1 | 26-15-2 13-10-0 26-12-2 19-8-1 15-10-2 2-1-0 13-10-0 7-9-3 19-10-0 14-9-2 10-11-1 11-9-2 9-12-1 22-7-1 18-9-2 20-3-4 21-7-0 22-2-1 17-4-2 20-3-1 12-9-1 13-8-2 19-12-2 7-4-1 | GALLOWAY,M DNP DNP DNP 0-0-0 DNP DNP 5-1-0 DNP 0-0-0 0-1-1 DNP DNP DNP DNP DNP DNP DNP DN | |
| ALABAMA STATE JACKSONVILLE STATE VMI NORTH CAROLINA A&T vs lowa State vs UAB NORTHWESTERN ARKANSAS-PINE BLUFF at Radford LAMAR GRAMBLING STATE vs Saint Joseph's WEST VIRGINIA NC STATE VIRGINIA at Duke WAKE FOREST at Georgia Tech at Notre Dame NORTH CAROLINA LOUISVILLE at Pitt at Syracuse CLEMSON | 11/14/15 11/18/15 11/21/15 11/27/15 11/27/15 11/28/15 12/01/15 12/05/15 12-09-15 12/13/15 12/13/15 12/19/15 12/30/15 01/02/16 01/02/16 01/04/16 1/9/16 01/13/16 1/16/16 1/20/16 01/24/16 01/27/16 01/27/16 02/06/16 | 82-85 71-62 76-52 90-60 77-99 82-77 79-81 80-45 74-65 88-53 87-52 62-79 63-88 73-68 73-68 73-68 70-68 58-82 93-91 78-77 81-83 70-75 83-91 71-90 60-68 60-57 | Section | 0-1-0 8-4-1 8-11-1 6-7-0 4-4-0 3-2-0 0-0-0 DNP DNP DNP DNP 0-0-1 0-0-0 DNP DNP DNP DNP O-0-0 DNP DNP DNP DNP DNP DNP DNP DNP DNP DNP | 3-1-0 0-0-1 0-0-0 2-0-1 7-3-1 3-2-1 8-6-0 15-4-2 12-2-2 14-1-0 4-0-0 7-3-0 9-1-0 23-3-0 2-0-0 8-0-1 2-1-1 7-1-2 9-7-1 14-4-0 27-7-1 13-0-0 2-0-0 13-2-0 | 7-8-0 6-8-1 0-6-1 12-2-1 4-2-0 4-1-0 6-3-0 0-0-0 13-8-0 11-10-1 11-12-0 6-3-0 2-1-0 9-8-0 10-6-1 12-5-1 6-3-0 10-6-0 4-3-1 12-4-0 0-0-0 4-3-0 8-4-2 6-6-0 | 26-15-2 13-9-2 13-10-0 26-12-2 19-8-1 15-10-2 2-1-0 13-10-0 7-9-3 19-10-0 14-9-2 10-11-1 11-9-2 9-12-1 22-7-1 18-9-2 20-3-4 21-7-0 22-2-1 17-4-2 20-3-1 12-9-1 13-8-2 19-12-2 | GALLOWAY,M DNP DNP DNP O-0-0 DNP DNP 5-1-0 DNP 0-0-0 0-1-1 DNP DNP DNP DNP DNP DNP DNP DNP DNP DNP | |



Official Baskelball Box Score — Game Totals — Final Statistics Alabama State vs Virginia Tech Nevamber 14, 2015 7:00 PM Cassall Collegum, Blacksburg, Vs.





Official Baskelball Box Score — Game Totals — Final Statistics Jacksonville Stale vs Virginia Tech Nevember 18, 2015 7:00 PM Cooxall Colinours, Blacksburg, Vs.



| Alabama : | State 85 | - 1-0 |
|-----------|-----------------|-------|
|-----------|-----------------|-------|

| | | , laneu | , 3I-P6 | | , Hoe | 70 470 | | | | | | | | |
|----|------------------|------------------------|---------|--------|-------|--------|-----|-----|----|----|----|-----|-----|----------------|
| ## | Player | FG-FGA | FG-FGA | FT-FTA | Off | Def | Tat | PF | TP | A | TO | ⊞k, | Sti | Min |
| 01 | Chidozie Omile f | 3-7 | 1-2 | 0-0 | 2 | 1 | 3 | 4 | 7 | 0 | 0 | 0 | 0 | 17 |
| 52 | Steve Rogers g | 4-11 | 1-4 | 0-0 | 4 | - 1 | 5 | 3 | 9 | 0 | 0 | 0 | - 1 | 28 |
| 45 | Robert Ojeah c | 1-1 | 0-0 | 0-0 | 0 | 0 | 0 | 2 | 2 | 0 | 0 | 0 | 0 | 5 |
| 12 | Jamel Waters q | 6-16 | 4-8 | 5-5 | 0 | 6 | 6 | 2 | 21 | 7 | 3 | 0 | 2 | 35 |
| 03 | Torloft Thomas g | 2-8 | 1-6 | 8-10 | 0 | 3 | 3 | 4 | 13 | 2 | 3 | 0 | 0 | 34 |
| 02 | Corvon Butler | 5-7 | 0-1 | 0-0 | 2 | 3 | 5 | 4 | 10 | 0 | 0 | 0 | 0 | 17 |
| 05 | Bobby Brown | 6-14 | 2-6 | 0-0 | 2 | 3 | 5 | - 1 | 14 | 0 | 2 | 1 | 0 | 28 |
| 20 | Glenn Hollaway | 2-2 | 0-0 | 2-2 | 2 | 3 | 5 | 5 | 6 | 1 | 0 | 3 | 0 | 20 |
| 25 | Mikel Tyson | 0-0 | 0-0 | 0-0 | 0 | 0 | 0 | 0 | 0 | 0 | 0 | 0 | 0 | 1 |
| 30 | Terrance LeFlore | 1-5 | 0-1 | 1-4 | 0 | 0 | 0 | 4 | 3 | 2 | 0 | 0 | 1 | 15 |
| | Team | | | | 3 | - 1 | 4 | | | | | | | |
| | Totals | 30-71 | 9-28 | 16-21 | 15 | 21 | 36 | 29 | 85 | 12 | 8 | 4 | 4 | 200 |
| | | Halt 17-3 | | Game: | | | 3% | | | | | | | medbell |
| | | Halt 4-10 Halt 10-1 | | Game: | | | 176 | | | | | | - | ebounds 4.8 |

| 711 | Smitte icru es . n-i | Tatal | . 3-Ptr | | Be | boun | de | | | | | | | |
|-----|--|----------|---------|-------------------------|-----|------|----------------------|-----|----|-----|-----|-----|-----|-------------------------|
| 44 | Player | | | FT-FTA | | Def | | PF | TP | A | TO | ⊞k. | Sti | Min |
| 23 | Jalen Hudson q | 1-2 | 0-0 | 1-1 | - 1 | 0 | - 1 | 0 | 3 | 0 | 2 | 0 | 0 | 15 |
| 10 | Justin Bibbs g | 4-11 | 1-3 | 0-0 | 0 | 2 | 2 | 2 | 9 | 1 | 1 | 0 | 1 | 32 |
| 00 | Shane Henry f | 0-2 | 0-0 | 1-2 | 0 | 2 | 2 | 3 | 1 | 0 | 0 | 1 | 0 | 9 |
| 04 | Seth Allen g | 2-9 | 2-7 | 7-8 | 0 | 4 | 4 | 4 | 13 | 4 | 4 | 0 | 0 | 27 |
| 32 | Zach LeDay f | 10-16 | 0-0 | 6-9 | 7 | 8 | 15 | 2 | 26 | 2 | 0 | 1 | 0 | 35 |
| 05 | Justin Robinson | 2-3 | 0-1 | 4-7 | 1 | - 1 | 2 | - 1 | 8 | - 4 | 1 | 0 | - 1 | 28 |
| 15 | Chris Clarke | 3-4 | 0-0 | 4-7 | 1 | 2 | 3 | 3 | 10 | 2 | 1 | 0 | 1 | 22 |
| 21 | Satchel Pierce | 2-3 | 0-0 | 1-1 | 0 | 2 | 2 | 3 | 5 | 0 | - 1 | 2 | 0 | 5 |
| 22 | Johnny Hamilton | 0-1 | 0-0 | 0-0 | 1 | 0 | 1 | 0 | 0 | 0 | 0 | 1 | 0 | 2 |
| 24 | Kerry Blackshear Jr. | 3-6 | 0-1 | 1-5 | 3 | 5 | 8 | - 1 | 7 | 0 | - 1 | - 1 | - 1 | 25 |
| | Team | | | | 0 | 1 | 1 | | | | | | | |
| | Totals | 27-57 | 3-12 | 25-40 | 14 | 27 | 41 | 19 | 82 | 13 | 11 | 6 | 4 | 200 |
| 31 | G % 1st Half: 14-33 42.4% 2nd G % 1st Half: 2-7 25.8% 2nd FT % 1st Half: 12-18 65.7% 2nd | Halt 1-5 | 20.0% | Game: Game: Game: | 3-1 | 2 2 | 7.4% i.0% 1.5% | | | | | | | Hedbell ebounds 7 |

Officials: Sean Hull, Matt Potter, Troy Styons Technical fouls: Alabama State-None, Virginia Tech-None, Attendance: 8,518

| Score by pariods | 1et | 24 | Total |
|------------------|-----|----|-------|
| Alabarra State | 37 | 48 | 85 |
| Viminia Tech | 42 | 40 | 82 |

Legt FG - ALST \$nd-01:00, VT \$nd-00:17 Legged lead - ALST by 6 \$nd-04:20, VT by 11 1el-00:14 ALB Tind for 11:10. VT ind for 20107. Carne was lied for 2:26.

| | | Total | 3-Ptr | | , Rei | bound | da . | | | | | | | |
|----|------------------------|--------|--------|--------|-------|-------|------|----|----|-----|-----|----|-----|-----|
| 44 | Player | FG-FGA | FG-FGA | FT-FTA | Off | Def | Tat | PF | TP | A | TO | Βĸ | Sti | Min |
| 21 | Malcolm Drumwright g | 6-20 | 1-6 | 0-0 | 0 | 0 | 0 | 4 | 13 | 4 | 0 | 0 | 2 | 31 |
| 31 | Christian Cunningham f | 0-2 | 0-0 | 0-0 | 1 | - 1 | 2 | 2 | 0 | 0 | 0 | 1 | 0 | 8 |
| 15 | Erik Durham g | 8-14 | 3-8 | 2-2 | 0 | 8 | 8 | 2 | 21 | - 1 | - 1 | 0 | 1 | 36 |
| 13 | Jared Hamilton f | 4-9 | 0-2 | 0-0 | 2 | - 1 | 3 | 2 | 8 | 3 | - 1 | 0 | 2 | 34 |
| 02 | Jaquail Townser g | 0-4 | 0-2 | 0-0 | 0 | 1 | 1 | 3 | 0 | 2 | 3 | 0 | 2 | 27 |
| 00 | Delfincko Bogan | 0-0 | 0-0 | 0-0 | 0 | 0 | 0 | 0 | 0 | 0 | - 1 | 0 | 0 | |
| 01 | Greg Tucker | 3-8 | 2-6 | 2-3 | 0 | 4 | 4 | 4 | 10 | 0 | 0 | 0 | 0 | 25 |
| 24 | Ousmane Ba | 0-0 | 0-0 | 0-0 | 0 | 0 | 0 | 0 | 0 | 0 | 0 | 0 | 0 | 2 |
| 32 | Jeremy Watson | 3-5 | 2-3 | 2-3 | 2 | 3 | 5 | 4 | 10 | 0 | 3 | 1 | 1 | 31 |
| 33 | Andre Statam | 0-2 | 0-2 | 0-0 | 0 | 2 | 2 | 2 | 0 | 0 | 0 | 0 | 0 | 5 |
| | Team | | | | 2 | 2 | 4 | | | | | | | |
| | Totals | 24-64 | 8-29 | 6-B | 7 | 22 | 29 | 23 | 62 | 1D | 9 | 2 | В | 200 |
| | | | | | | | | | | | | | | |

FG % 1st Half: 14-35 40.0% 2nd Half: 10-29 34.5% Game: 24-84 37.5% 3FG % 1st Half: 5-17 28.4% 2nd Half: 3-12 25.1% Game: 8-29 27.5% FT % 1st Half: 5-00 0% 2nd Half: 8-75 75.0% Game: 8-75 75.0% 3FG %

| /irginia | Tech | 71 | - 1-1 |
|----------|------|----|-------|
|----------|------|----|-------|

| | | | , lane | , 3I-PT | | , Hos | 2012 | 200 | | | | | | | |
|----|----------------------|---|--------|---------|--------|-------|------|-----|-----|----|----|-----|----|-----|-----|
| 44 | Player | | FG-FGA | FG-FGA | FT-FTA | Off | Def | Tat | PF | TP | Α | TO | Вĸ | Sti | Min |
| 00 | Shane Henry | f | 3-4 | 0-0 | 0-2 | 3 | 2 | 5 | - 1 | 0 | 0 | - 1 | 0 | 1 | 14 |
| 32 | Zach LeDay | f | 6-11 | 1-1 | 2-4 | 5 | 4 | 9 | 3 | 15 | 2 | 2 | 2 | 1 | 33 |
| 10 | Justin Bibbs | g | 4-6 | 3-4 | 0-3 | 0 | 7 | 7 | 0 | 11 | 1 | 1 | 0 | 0 | 33 |
| 15 | Chris Clarke | f | 4-11 | 0-1 | 4-5 | 4 | 7 | 11 | 4 | 12 | 2 | 4 | 0 | 0 | 28 |
| 05 | Justin Robinson | g | 0-4 | 0-2 | 6-9 | - 1 | 3 | 4 | 2 | 6 | 3 | - 1 | 0 | 1 | 27 |
| 04 | Soth Allon | | 2-9 | 0-4 | 3-6 | 0 | 3 | 3 | 1 | 7 | 1 | 5 | 0 | 0 | 21 |
| 22 | Johnny Hamilton | | 4-4 | 0-0 | 0-1 | 3 | 1 | 4 | 1 | 8 | 1 | 2 | 0 | 0 | 12 |
| 23 | Jalen Hudson | | 0-3 | 0-1 | 0-0 | 0 | 0 | 0 | - 1 | 0 | 1 | - 1 | 0 | 0 | 12 |
| 24 | Kerry Blackshear Jr. | | 3-7 | 0-3 | 0-0 | 2 | 6 | 8 | 2 | 6 | 1 | 0 | 0 | 0 | 20 |
| | Team | | | | | 2 | - 1 | 3 | | | | | | | |
| | Totals | | 26 59 | 4-16 | 15-30 | 20 | 34 | 54 | 15 | 71 | 12 | 17 | 2 | -3 | 200 |
| | | | | | | | | | | | | | | | |

FG % 1st Haif: 14-34 41.2% 2nd Haif: 12-25 48.0% Game: 28-58 44.1% 34-66 % 1st Haif: 3-10 30.0% 2nd Haif: 18-7% Game: 4-18 25.0% FT % 1st Haif: 7-13 53.8% 2nd Haif: 8-7 47.1% Game: 15-30 50.0%

| Score by periods | 1et | 24 | Total |
|-------------------|-----|----|-------|
| Judozowille State | 33 | 79 | 62 |
| Virginia Tech | 35 | 33 | 71 |

Last FG - JBU 2nd-02:40, VT 2nd-00:38 Lasged lead - JBU by 4 1st-16:26, VT by 12 2nd-15:59 JBU led by 14:11, VT led for 24:36, Carne was lied by 4:18.



Official Basketball Box Score — Game Totals — Final Statistics VMI vs Virginia Tech Nevamber 21, 2015 7:00 PM Cascall Colicours, Blacksburg, Vs.



Official Basketball Box Score — Game Totals — Final Statistics Morth Carolina A&T vs Virginia Tech Nevember 24, 2015 7:00 PM Cascall Colinsons, Blacksburg, Vs.



| | | | Tatal | 3-Ptr | | , Rea | boun | de . | | | | | | | |
|----|------------------|---|--------|--------|--------|-------|------|------|----|----|-----|----|-----|-----|-----|
| 44 | Player | | FG-FGA | FG-FGA | FT-FTA | Off | Def | Tat | PF | TP | Α | TO | ⊞k. | Sti | Min |
| 23 | Tim Marshall | g | 0-3 | 0-3 | 0-0 | 1 | 0 | - 1 | 1 | 0 | 0 | 1 | 0 | 1 | 8 |
| 32 | Phillip Anglade | f | 2-7 | 0-0 | 0-0 | 5 | 4 | 9 | 4 | 4 | 0 | 1 | - 1 | 1 | 22 |
| 35 | Julian Eleby | g | 4-13 | 4-9 | 3-4 | 2 | 2 | 4 | 4 | 15 | 2 | 1 | 0 | 1 | 38 |
| 22 | QJ Peterson | g | 10-29 | 4-15 | 2-2 | 2 | 4 | 6 | 2 | 26 | 2 | 2 | 0 | 2 | 39 |
| 15 | Tray Chapman | f | 0-7 | 0-0 | 0-0 | 1 | 2 | 3 | 3 | 0 | - 1 | 0 | - 1 | 0 | 28 |
| 00 | Austin Vereen | | 0-2 | 0-1 | 0-0 | 0 | 0 | 0 | 0 | 0 | 0 | 0 | 0 | 0 | 14 |
| 03 | Adrian Rich | | 1-6 | 0-1 | 0-0 | 1 | - 1 | 2 | 2 | 2 | 0 | 2 | 0 | - 1 | 21 |
| 05 | Fred Iruafemi | | 1-3 | 0-0 | 0-0 | 1 | 5 | 6 | 2 | 2 | 1 | 1 | 3 | 1 | 16 |
| 12 | D'Andre Mahaffey | | 0-1 | 0-1 | 0-0 | 0 | - 1 | - 1 | 0 | 0 | 0 | 0 | 0 | 0 | 2 |
| 40 | Jordan Weethee | | 1-3 | 1-3 | 0-0 | 0 | 0 | 0 | 3 | 3 | 1 | 0 | 0 | 0 | 12 |
| | Team | | | | | 4 | - 1 | 5 | | | | | | | |
| | Totals | | 19-74 | 9-33 | 5-6 | 17 | 20 | 37 | 21 | 52 | 7 | 8 | 5 | 7 | 200 |

FG % its Half: 11-35 31.4% 2nd Halt 8-39 20.5% Game: 18-74 25.7% 3FG % its Half: 7-18 38.9% 2nd Halt 2-15 13.3% Game: 9-39 27.3% FT % its Half: 0-0 0.0% 2nd Half: 5-8 33.7% Game: 5-8 83.9%

| | Seem Iccario E-I | | Total | 3-Ptr | | . Ref | boun | da . | | | | | | | |
|----|----------------------|---|--------|--------|--------|-------|------|------|-----|----|----|-----|-----|-----|-----|
| 44 | Player | | FG-FGA | FG-FGA | FT-FTA | Off | Def | Tat | PF | TP | Α | TO | ⊞k. | Sti | Min |
| 00 | Shane Henry | f | 1-2 | 0-0 | 0-0 | 0 | 3 | 3 | - 1 | 2 | 0 | - 1 | 2 | 2 | 14 |
| 32 | Zach LeDay | f | 3-11 | 0-0 | 7-7 | 3 | 7 | 10 | 3 | 13 | 0 | 2 | 1 | 0 | 34 |
| 10 | Justin Bibbs | g | 4-6 | 2-3 | 1-2 | 0 | - 1 | - 1 | 0 | 11 | 3 | 0 | 0 | 0 | 31 |
| 15 | Chris Clarke | f | 3-5 | 0-0 | 8-12 | 1 | 4 | 5 | 2 | 14 | 2 | 0 | 0 | 1 | 28 |
| 05 | Justin Robinson | q | 4-8 | 1-3 | 2-2 | 0 | 4 | 4 | 2 | 11 | 3 | 5 | 0 | 0 | 30 |
| 04 | Soth Allon | _ | 5-11 | 3-5 | 4-7 | 0 | 6 | 6 | 3 | 17 | 3 | 4 | 1 | 0 | 25 |
| 21 | Satchel Pierce | | 0-0 | 0-0 | 0-0 | 0 | 0 | 0 | 0 | 0 | 0 | 2 | 0 | 0 | 2 |
| 22 | Johnny Hamilton | | 3-4 | 0-0 | 2-3 | 6 | 5 | 11 | - 1 | 8 | 1 | 1 | 3 | 0 | 16 |
| 23 | Jalen Hudson | | 0-0 | 0-0 | 0-0 | 0 | 0 | 0 | 0 | 0 | 0 | 0 | 0 | 0 | 5 |
| 24 | Kerry Blackshear Jr. | | 0-2 | 0-1 | 0-0 | 2 | 4 | 6 | 0 | 0 | 1 | 1 | 0 | 0 | 15 |
| | Team | | | | | 0 | 3 | 3 | | | | 1 | | | |
| | Tritale | | 23.49 | 6-12 | 24,33 | 12 | 37 | AD | 12 | 76 | 13 | 17 | 7 | - 3 | 200 |

FG % 1st Half: 7-17 41.2% 2nd Half: 18-32 50.0% Game: 23-48 48.9% 3FG % 1st Half: 0-3 0.0% 2nd Half: 8-8 65.7% Game: 8-12 50.0% FT % 1st Half: 15-18 53.3% 2nd Half: 8-15 60.0% Game: 24-33 72.7%

Officials: Roger Ayers, Tim Corner, Tony Chiazza Technical fouls: WH-Julian Beby (1). Virginia Tech-Chris Clarks (1). Attendance: 5,644 Notes: Geog Donlon (14 VT) ejected for leaving the banch - 3:42 (2nd Helf)

Score by periods 1st Znd Total 28 Z3 52 28 47 76

Last PG - VM 2m3-04:74, VT 2m3-00:30 Lasged lead - VM by 2 M-11:36, VT by 24 2m3-00:30 VM lad for 2x45, VT led for 34:00, Game was lied for 1:50.






| | | Tatel | 3-Ptr | Pabounds FT-FTA Off Def Tot PF TP A TO BIK Still | | | | | | | | | | |
|----|-------------------|--------|--------|---|-----|-----|-----|-----|-----|-----|-----|----|-----|-----|
| 44 | Player | FG-FGA | FG-FGA | FT-FTA | Off | Def | Tat | PF | TP | A | TO | Βk | Sti | Min |
| 32 | BECKFORD,Bruce 1 | 5-10 | 2-3 | 2-2 | 2 | 2 | 4 | 4 | 14 | 1 | 3 | 1 | 0 | 25 |
| 44 | BURROUGH,Steven c | 2-2 | 0-0 | 0-0 | 0 | 0 | 0 | 5 | 4 | 0 | - 1 | 0 | 1 | 8 |
| 12 | ABDULLAH, Ahmad | 3-5 | 2-3 | 0-0 | - 1 | - 1 | 2 | 2 | 8 | 3 | 2 | 0 | 1 | 26 |
| 03 | EGHAREVBA,Ede 1 | 3-7 | 0-1 | 1-2 | 0 | 0 | 0 | 4 | 7 | 0 | 0 | 1 | 0 | 13 |
| 01 | SINGLETON, Joshea | 0-6 | 0-2 | 0-0 | 0 | 5 | 5 | 3 | 0 | 1 | 2 | 0 | 0 | 16 |
| 02 | HUNT,Sam | 1-6 | 0-3 | 0-0 | 0 | 2 | 2 | 2 | 2 | - 1 | 2 | 0 | 0 | 13 |
| 04 | REESE,Nick | 1-1 | 1-1 | 0-0 | 0 | 0 | 0 | 2 | 3 | 1 | - 1 | 0 | 1 | 10 |
| 05 | LACKEY, Jamin | 3-6 | 0-0 | 0-0 | 2 | 2 | 4 | 2 | 6 | 1 | 2 | 1 | 0 | 15 |
| 10 | BREMERS, Arturs | 0-3 | 0-3 | 0-0 | 0 | 0 | 0 | 0 | 0 | 0 | - 1 | 0 | 0 | 7 |
| 11 | WHITAKER, James | 3-7 | 1-3 | 1-1 | 2 | 0 | 2 | 1 | 8 | 0 | - 1 | 0 | 0 | 14 |
| 13 | WILLIAMS, Austin | 0-3 | 0-1 | 1-2 | 0 | - 1 | - 1 | - 1 | - 1 | 2 | 2 | 0 | 2 | 15 |
| 20 | JAMES, Deion | 1-5 | 0-1 | 0-2 | 1 | 4 | 5 | 2 | 2 | 2 | 0 | 0 | 2 | 14 |
| 24 | OWONA,Mike | 1-2 | 0-0 | 1-1 | 3 | 2 | 5 | 1 | 3 | 0 | 2 | 0 | 0 | 10 |
| 34 | DOBY,Khary | 1-3 | 0-0 | 0-0 | 1 | - 1 | 2 | 5 | 2 | 0 | - 1 | 0 | 0 | 14 |
| | Team | | | | 0 | - 1 | - 1 | | | | | | | |
| | Totals | 24-66 | 6-21 | G-10 | 12 | 21 | 33 | 34 | 60 | 12 | 20 | 3 | 7 | 200 |

Virginia Tech 90 - 3-1

| | | Total | | | | | | | | | | | | |
|----|----------------------|--------|--------|--------|-----|-----|-----|-----|-----|----|-----|-----|-----|-----|
| 44 | Player | FG-FGA | FG-FGA | FT-FTA | Off | Def | Tat | PF | TP | Α | TO | ER. | Sti | Min |
| 00 | Shane Henry f | 0-0 | 0-0 | 1-4 | 0 | 0 | 0 | - 1 | - 1 | 0 | 0 | 0 | 0 | 6 |
| 32 | Zach LeDay f | 8-14 | 0-3 | 10-12 | 4 | 8 | 12 | 3 | 26 | 2 | 0 | 2 | 2 | 26 |
| 10 | Justin Bibbs g | 4-10 | 2-2 | 2-3 | 1 | 2 | 3 | 0 | 12 | 0 | 1 | 0 | 0 | 25 |
| 15 | Chris Clarke f | 5-7 | 0-1 | 4-5 | 3 | 5 | 8 | 3 | 14 | 2 | 3 | 0 | 2 | 26 |
| 05 | Justin Robinson g | 0-3 | 0-2 | 4-4 | 0 | - 1 | - 1 | 0 | 4 | 5 | 3 | 0 | 1 | 22 |
| 04 | Seth Allen | 2-5 | 0-2 | 3-5 | 0 | 2 | 2 | 3 | 7 | 2 | - 1 | 0 | 0 | 13 |
| 11 | Devin Wilson | 0-0 | 0-0 | 2-4 | 0 | 1 | 1 | 1 | 2 | 3 | 1 | 0 | 0 | 23 |
| 14 | Greg Donlon | 2-2 | 0-0 | 0-0 | 0 | 0 | 0 | 0 | 4 | 0 | - 1 | 0 | 0 | 2 |
| 21 | Satchel Pierce | 0-0 | 0-0 | 0-0 | 0 | 1 | 1 | 0 | 0 | 1 | 0 | 0 | 0 | 5 |
| 22 | Johnny Hamilton | 2-4 | 0-0 | 2-5 | 2 | 5 | 7 | 3 | 6 | 0 | 2 | 3 | 0 | 14 |
| 23 | Jalen Hudson | 0-2 | 0-2 | 2-3 | 0 | 0 | 0 | 0 | 2 | 1 | - 1 | 0 | 0 | 16 |
| 24 | Kerry Blackshear Jr. | 4-6 | 0-0 | 4-5 | 0 | 2 | 2 | 3 | 12 | 1 | 2 | 1 | 1 | 18 |
| 33 | Matt Galloway | 0-1 | 0-1 | 0-0 | 0 | 0 | 0 | 0 | 0 | 0 | 0 | 0 | 0 | 4 |
| | Team | | | | 2 | 2 | 4 | | | | | | | |
| | Totals | 27-54 | 2-13 | 34-50 | 12 | 29 | 41 | 17 | 90 | 17 | 15 | 6 | 6 | 200 |

FG % 1st Half: 15-31 48.4% 2nd Haif: 12-23 52.2% Ganns: 27-54 5IL0% GR % 1st Half: 1-9 11.1% 2nd Haif: 1-4 52.1% Ganns: 2-13 15.4% FT% 1st Half: 15-26 57.7% 2nd Haif: 19-24 79.2% Ganns: 3-450 IBL0%

| Score by periods | 1et | Znd | Total |
|--------------------|-----|-----|-------|
| North Carolina A&T | 32 | 78 | 80 |
| Virginia Tach | 40 | 44 | 90 |





Official Basketball Box Score - Game Totals -- Final Statistics Virginia Tech vs Iowa State November 27, 2015 6:00 PM Emerald Coast Classic



Virginia Tech 77 · 3-2

| Vir | ginia Tech 77 · 3-2 | | | | | _ | | | | | | | | | |
|-----|--|-------|---------------------------------------|-----------------|----------------|----------------------|-------------|----------------------|-----|----|-----|-----|-----|-----|-------------------------|
| ## | Player | | Total FG-FGA | 3-Ptr FG-FGA | FT-FTA | | boun Def | as Tot | PF | TP | Α | то | Blk | Stl | Min |
| 32 | Zach LeDay | * | 8-14 | 1-3 | 2-4 | - 6 | 2 | 8 | 4 | 19 | 1 | 1 | 0 | 0 | 23 |
| 15 | Chris Clarke | * | 4-12 | 0-0 | 1-2 | 2 | 4 | 6 | - 1 | 9 | 2 | 2 | 0 | 0 | 31 |
| 0 | Shane Henry | * | 0-2 | 0-0 | 0-2 | 0 | 2 | 2 | 2 | 0 | 0 | - 1 | 0 | 0 | 8 |
| 10 | Justin Bibbs | * | 4-7 | 2-5 | 1-2 | 0 | 0 | 0 | 0 | 11 | 0 | 2 | 0 | - 1 | 22 |
| 5 | Justin Robinson | * | 4-6 | 0-0 | 3-4 | 2 | 3 | 5 | - 1 | 11 | 2 | 2 | 0 | 0 | 18 |
| 4 | Seth Allen | | 4-13 | 0-5 | 2-3 | 0 | - 1 | 1 | 2 | 10 | 2 | - 1 | 0 | - 1 | 27 |
| 11 | Devin Wilson | | 1-1 | 0-0 | 0-0 | 0 | 2 | 2 | - 1 | 2 | 2 | 0 | 0 | 0 | 20 |
| 21 | Satchel Pierce | | 0-1 | 0-0 | 0-0 | 0 | 0 | 0 | 0 | 0 | 0 | 0 | 0 | 0 | 3 |
| 22 | Johnny Hamilton | | 2-2 | 0-0 | 0-0 | 2 | 2 | 4 | 2 | 4 | 0 | 0 | 3 | 0 | 15 |
| 23 | Jalen Hudson | | 2-5 | 0-1 | 3-4 | 0 | 3 | 3 | 2 | 7 | - 1 | 0 | 0 | - 1 | 18 |
| 24 | Kerry Blackshear Jr. | | 2-4 | 0-1 | 0-4 | - 1 | - 1 | 2 | 3 | 4 | 0 | 2 | 0 | 0 | 15 |
| | Totals | | 31-67 | 3-15 | 12-25 | 15 | 23 | 38 | 18 | 77 | 10 | 11 | 3 | 3 | 200 |
| 3F | FG % 1st Half: 14-37 37.8 FG % 1st Half: 0-6 0.0 FT % 1st Half: 2-7 28.6 | 6 2nd | Half: 17-3 Half: 3-9 Half: 10-1 | 33.3% | Game: Game: | 31-6 3-15 12-2 | 5 20 | 3.3% 0.0% 3.0% | | | | | | | eadball ebounds 5 |

Iowa State 99 · 4-0

| | | Total | 3-Ptr | | Re | boun | ds . | | | | | | | |
|----------------------|-----------|------------|---------|--------|------|------|------|-----|----|-----|-----|-----|-----|---------|
| ## Player | | FG-FGA | FG-FGA | FT-FTA | Off | Def | Tot | PF | TP | Α | TO | Blk | Stl | Min |
| 31 Niang, Georges | * | 4-11 | 2-3 | 4-4 | 0 | 7 | 7 | 4 | 14 | 6 | 3 | 3 | - 1 | 31 |
| 11 Morris, Monte | * | 6-11 | 1-3 | 1-2 | 0 | 2 | 2 | 2 | 14 | 7 | 0 | 0 | - 1 | 33 |
| 15 Mitrou-Long,Naz | * | 4-6 | 2-4 | 2-2 | 0 | - 1 | - 1 | 3 | 12 | 3 | - 1 | 0 | 0 | 27 |
| 01 McKay,Jameel | * | 10-16 | 0-0 | 3-7 | 4 | 4 | 8 | 3 | 23 | 0 | 0 | 3 | - 1 | 34 |
| 02 Nader, Abdel | * | 6-11 | 2-3 | 2-2 | 2 | 9 | 11 | 4 | 16 | - 1 | 3 | 1 | 2 | 26 |
| 00 Carter,Simeon | | 0-0 | 0-0 | 0-0 | 0 | - 1 | - 1 | - 1 | 0 | 0 | 0 | 0 | 0 | 2 |
| 03 Cooke, Hallice | | 4-5 | 3-4 | 0-0 | 0 | - 1 | - 1 | - 1 | 11 | 1 | - 1 | 1 | 0 | 16 |
| 21 Thomas,Matt | | 2-3 | 2-3 | 0-0 | 0 | 2 | 2 | 4 | 6 | 2 | 2 | 1 | - 1 | 27 |
| 23 Ashton, Jordan | | 1-1 | 1-1 | 0-0 | 0 | 0 | 0 | 0 | 3 | 0 | 0 | 0 | 0 | 2 |
| 33 Ernst, Brady | | 0-0 | 0-0 | 0-0 | 0 | 0 | 0 | 0 | 0 | 0 | 0 | 0 | 0 | 2 |
| Team | | | | | 1 | 2 | 3 | | | | | | | |
| Totals | | 37-64 | 13-21 | 12-17 | 7 | 29 | 36 | 22 | 99 | 20 | 10 | 9 | 6 | 200 |
| FG % 1st Half: 20-29 | 69.0% 2nd | Half: 17-3 | 5 48.6% | Game: | 37-6 | 4 57 | .8% | | | | | | | eadball |
| 3FG % 1st Half: 7-11 | 63.6% 2nd | | | Game: | 13-2 | | .9% | | | | | | Re | ebounds |
| FT % 1st Half: 5-8 | 62.5% 2nd | Half: 7-9 | 77.8% | Game: | 12-1 | 7 70 | 0.6% | | | | | | | 2 |

Officials: John Higgins, Doug Shows, Steve Olson Technical fouls: Virginia Tech-None. Iowa State-None. Attendance: 2,222

| Score by periods | 1st | 2nd | Total |
|------------------|-----|-----|-------|
| Virginia Tech | 30 | 47 | 77 |
| Iowa State | 52 | 47 | 99 |

Last FG - VT 2nd-01:43, ISU 2nd-00:15 Largest lead - VT by 2 1st-19:27, ISU by 32 2nd-12:24 VT led for :09. ISU led for 39:18. Game was tied for :33.

| Points VT ISU | In Paint | Off T/O 11 15 | 2nd Chance 21 5 | Fast Break | Bench 17 20 |
|---------------------|-------------|------------------------|--------------------------|---------------|-------------------|
|---------------------|-------------|------------------------|--------------------------|---------------|-------------------|

Score tied - 3 times. Lead changed - 4 times.



Official Basketball Box Score -- Game Totals -- Final Statistics Virginia Tech vs UAB November 28, 2015 3:30 PM Emerald Coast Classic



| | • | | | | Total | 3-Ptr | | Re | boun | ds . | | | | | | | |
|----|----------------|---------|-------|-------|-------------|--------|--------|-----|------|------|----|------|------|------|------|-----|---------|
| ## | Player | | | | FG-FGA | FG-FGA | FT-FTA | Off | Def | Tot | PF | TP | Α | TO | Blk | Stl | Min |
| 32 | Zach LeDay | | | * | 4-11 | 0-1 | 7-10 | 5 | 5 | 10 | 4 | 15 | 2 | 2 | 1 | 0 | 29 |
| 15 | Chris Clarke | | | * | 3-7 | 0-0 | 4-6 | 5 | 11 | 16 | 2 | 10 | 2 | 4 | 0 | 2 | 39 |
| 0 | Shane Henry | y | | * | 0-2 | 0-0 | 0-0 | 2 | - 1 | 3 | 1 | 0 | 0 | 0 | 0 | 0 | 7 |
| 10 | Justin Bibbs | | | * | 3-5 | 2-3 | 0-0 | 0 | 0 | 0 | 2 | 8 | 0 | - 1 | 0 | 0 | 31 |
| 5 | Justin Robin | son | | * | 4-7 | 1-2 | 0-0 | 0 | 0 | 0 | 1 | 9 | - 1 | 3 | 0 | 0 | 21 |
| 4 | Seth Allen | | | | 7-19 | 2-9 | 7-8 | 0 | 4 | 4 | 2 | 23 | - 1 | 3 | 0 | 0 | 36 |
| 11 | Devin Wilson | n | | | 1-1 | 0-0 | 5-6 | 0 | 3 | 3 | 2 | 7 | 5 | 2 | 0 | 0 | 24 |
| 22 | Johnny Ham | ilton | | | 1-3 | 0-0 | 1-2 | - 1 | - 1 | 2 | 3 | 3 | 0 | 0 | 2 | 0 | 14 |
| 23 | Jalen Hudso | n | | | 1-2 | 1-1 | 0-0 | 1 | - 1 | 2 | 1 | 3 | - 1 | 2 | 0 | 2 | 17 |
| 24 | Kerry Blacks | hear Jr | | | 2-2 | 0-0 | 0-0 | - 1 | 0 | - 1 | 3 | 4 | 0 | 0 | 0 | - 1 | 7 |
| | Totals | | | | 26-59 | 6-16 | 24-32 | 17 | 29 | 46 | 21 | 82 | 12 | 17 | 3 | 5 | 225 |
| F | FG % 1st Half: | 13-29 | 44.8% | 2nd H | lalf: 9-24 | 37.5% | OT: | 4-6 | 66 | 6.7% | G | ame: | 26-5 | 9 44 | 1.1% | D | eadball |
| 38 | FG % 1st Half: | 3-8 | 37.5% | 2nd F | lalf: 2-6 | 33.3% | OT: | 1-2 | 50 | 0.0% | G | ame: | 6-16 | 3 37 | .5% | Re | ebounds |
| 1 | FT % 1st Half: | 6-8 | 75.0% | 2nd F | lalf: 16-20 | 80.0% | OT: | 2-4 | - 50 | 0.0% | G | ame: | 24-3 | 2 75 | 5.0% | | 3,1 |

UAB 77 · 3-3

| | | - 1 | lotai | , 3-Ptr , | | , re | Doung | 1S | | | | | | | |
|----|----------------------------------|------|------------|-----------|--------|------|-------|-----|-----|-----|------|------|-----|-----|----------|
| ## | Player | | FG-FGA | FG-FGA | FT-FTA | Off | Def | Tot | PF | TP | Α | TO | Blk | Stl | Min |
| 04 | Brown,Robert | * | 5-15 | 2-5 | 4-7 | - 1 | 2 | 3 | 2 | 16 | 5 | 2 | 0 | - 1 | 39 |
| 21 | Mehinti, Tosin | * | 2-3 | 0-0 | 0-2 | 2 | 2 | 4 | - 1 | 4 | 0 | 2 | - 1 | 0 | 15 |
| 34 | Lee,William | * | 4-10 | 0-4 | 0-0 | 3 | 2 | 5 | 4 | 8 | 4 | - 1 | 3 | 0 | 32 |
| 02 | Norton, Nick | * | 6-12 | 5-11 | 0-0 | 0 | 4 | 4 | 2 | 17 | 4 | 0 | 0 | 0 | 35 |
| 00 | Baxter, Hakeem | * | 6-13 | 2-4 | 2-2 | 1 | 0 | - 1 | 5 | 16 | 1 | 1 | 0 | 0 | 35 |
| 01 | Watts, Denzell | | 0-1 | 0-1 | 0-0 | 0 | 0 | 0 | 3 | 0 | 1 | 3 | 0 | 1 | 9 |
| 03 | Cokley,Chris | | 5-7 | 0-0 | 2-2 | 1 | 7 | 8 | 1 | 12 | 1 | 1 | 2 | 2 | 28 |
| 11 | Williams, Dirk | | 0-2 | 0-1 | 0-0 | 0 | - 1 | - 1 | 0 | 0 | 0 | 0 | 0 | - 1 | 8 |
| 22 | Madison, Tyler | | 0-0 | 0-0 | 0-3 | - 1 | 0 | - 1 | 3 | 0 | 0 | - 1 | - 1 | 0 | 12 |
| 35 | Sullivan, Lewis | | 1-2 | 0-0 | 2-2 | 0 | - 1 | - 1 | - 1 | 4 | 0 | - 1 | 0 | 0 | 12 |
| | Team | | | | | 1 | 1 | 2 | | | | | | | ĺ |
| | Totals | Т | 29-65 | 9-26 | 10-18 | 10 | 20 | 30 | 22 | 77 | 16 | 12 | 7 | 5 | 225 |
| | C 9/ 1 of Holf: 14 27 E1 09/ 200 | 4 14 | lolf: 14.9 | 4 4E 00/ | OT: | 17 | - 4.4 | 20/ | 0 | mo: | 20.6 | E 4/ | 00/ | г | leadhall |

Officials: John Higgins, Mark Whitehead, Steve Olson Technical fouls: Virginia Tech-None. UAB-None. Attendance: 2,222

| Score by periods | 1st | 2nd | ОТ | Total |
|------------------|-----|-----|----|-------|
| Virginia Tech | 35 | 36 | 11 | 82 |
| IIΔR | 38 | 33 | 6 | 77 |

Last FG - VT OT-00:59, UAB OT-01:31 Largest lead - VT by 5 2nd-09:14, UAB by 8 1st-08:16 VT led for 13:45. UAB led for 26:10. Game was tied for 5:05.

In Off 2nd Fast
Paint T/O Chance Break Bench
16 14 17
18 11 16

Score tied - 10 times. Lead changed - 12 times.



Official Basketball Box Score -- Game Totals -- Final Statistics Northwestern vs Virginia Tech December 1, 2015 7:00 PM Cassell Coliseum, Blacksburg, Va.



Northwestern 81 · 6-1

| | | | | | | | | ds | | | | | | | |
|---------------------|---|--|---------------------|-----------------|---|-----------------------------------|--------|--------|--------|--------|--------|--------|--------|--------|---------|
| Player | | | FG-FGA | FG-FGA | FT-FTA | Off | Def | Tot | PF | TP | Α | TO | Blk | Stl | Min |
| Scottie Lindsey | | g | 1-3 | 1-2 | 0-0 | 0 | 0 | 0 | 3 | 3 | 0 | 3 | 0 | - 1 | 12 |
| Bryant McIntosh | | g | 8-15 | 2-3 | 1-2 | 1 | 4 | 5 | 2 | 19 | 4 | 4 | 0 | 3 | 40 |
| Sanjay Lumpkin | | f | 5-7 | 1-2 | 1-3 | 2 | 5 | 7 | 3 | 12 | 3 | 0 | 0 | - 1 | 35 |
| Tre Demps | | g | 8-21 | 1-9 | 0-0 | - 1 | 5 | 6 | - 1 | 17 | 4 | - 1 | 0 | 0 | 45 |
| Alex Olah | | C | 2-6 | 1-1 | 0-1 | - 1 | 2 | 3 | - 1 | 5 | 1 | 0 | 3 | 0 | 30 |
| Joey van Zegeren | | | 2-3 | 0-0 | 0-0 | 1 | - 1 | 2 | 4 | 4 | 0 | 2 | - 1 | 0 | 14 |
| Jordan Ash | | | 0-1 | 0-1 | 0-0 | 0 | 0 | 0 | 0 | 0 | 1 | 0 | 0 | 0 | 3 |
| Nathan Taphorn | | | 4-7 | 3-5 | 0-0 | - 1 | 2 | 3 | 2 | 11 | 1 | 0 | - 1 | 0 | 21 |
| Aaron Falzon | | | 1-3 | 1-3 | 3-3 | 0 | 5 | 5 | 2 | 6 | 0 | - 1 | 0 | 0 | 15 |
| Gavin Skelly | | | 1-1 | 0-0 | 2-2 | - 1 | 0 | - 1 | 3 | 4 | 1 | - 1 | 0 | 0 | 10 |
| Team | | | | | | 0 | 4 | 4 | | | | | | | |
| Totals | | | 32-67 | 10-26 | 7-11 | 8 | 28 | 36 | 21 | 81 | 15 | 12 | 5 | 5 | 225 |
| G % 1st Half: 17-30 | 56.7% | 2nd I | Half: 12-2 | 9 41.4% | OT: | 3-8 | | | G | ame: | 32-67 | 7 47 | 7.8% | | eadball |
| FG % 1st Half: 6-14 | 42.9% | 2nd I | Half: 2-9 | 22.2% | OT: | 2-3 | 66 | 3.7% | G | ame: | 10-26 | 38 | 3.5% | R | ebounds |
| FT % 1st Half: 5-7 | 71.4% | 2nd I | Half: 2-4 | 50.0% | OT: | 0-0 | 0 | .0% | G | ame: | 7-11 | 63 | 3.6% | | 2 |
| | Bryant McIntosh Sanjay Lumpkin Tre Demps Alex Olah Joey van Zegeren Jordan Ash Nathan Taphorn Aaron Falzon Gavin Skelly Team Totals FG % 1st Half: 17-30 | Scottle Lindsey Bryant McIntosh Sanjay Lumpkin Tre Demps Alex Olah Joey van Zegeren Jordan Ash Nathan Taphorn Aaron Falzon Gavin Skelly Team Totals FG % 1st Half: 17-30 56.7% FG % 1st Half: 6-14 42.9% | Scottle Lindsey 9 | Player FG-FGA | Player FG-FGA FG-FGA FG-FGA Scottle Lindsey g 1-3 1-2 1-2 1-3 1-2 1-3 1-2 1-3 1-2 1-3 1-2 1-3 1-2 1-3 1-2 1-3 | Player FG-FGA FG-FGA FT-FTA | Player | Player | Player | Player | Player | Player | Player | Player | Player |

Virginia Tech 79 · 4-3

| | | | , Total | , 3-Ptr | | | boun | ds , | | | | | | | |
|----|----------------------------|-----|-------------|---------|--------|-----|------|------|----|------|------|------|------|-----|---------|
| ## | Player | | FG-FGA | FG-FGA | FT-FTA | Off | Def | Tot | PF | TP | Α | TO | Blk | Stl | Min |
| 00 | Shane Henry | f | 0-0 | 0-0 | 0-0 | 0 | 2 | 2 | 0 | 0 | 0 | 0 | 0 | 0 | 4 |
| 32 | Zach LeDay | f | 0-4 | 0-1 | 2-2 | 0 | - 1 | - 1 | 2 | 2 | 0 | - 1 | - 1 | 0 | 17 |
| 10 | Justin Bibbs | g | 7-11 | 3-5 | 0-0 | - 1 | - 1 | 2 | 1 | 17 | - 1 | - 1 | 0 | 0 | 41 |
| 15 | Chris Clarke | f | 4-14 | 0-0 | 3-5 | 7 | 6 | 13 | 1 | 11 | 0 | 2 | 0 | - 1 | 25 |
| 05 | Justin Robinson | g | 0-4 | 0-1 | 0-0 | 0 | - 1 | - 1 | 1 | 0 | 2 | - 1 | 0 | 0 | 8 |
| 04 | Seth Allen | | 7-15 | 4-8 | 7-8 | 0 | 4 | 4 | 1 | 25 | 2 | 3 | 0 | 2 | 35 |
| 11 | Devin Wilson | | 1-3 | 0-1 | 2-2 | 0 | - 1 | - 1 | 4 | 4 | 5 | - 1 | 0 | - 1 | 31 |
| 21 | Satchel Pierce | | 2-2 | 0-0 | 2-2 | 2 | 5 | 7 | 1 | 6 | 0 | 0 | 0 | 0 | 19 |
| 22 | Johnny Hamilton | | 0-0 | 0-0 | 0-0 | 0 | 0 | 0 | 0 | 0 | 0 | 0 | 0 | 0 | 2 |
| 23 | Jalen Hudson | | 3-6 | 0-1 | 2-4 | 2 | 4 | 6 | 2 | 8 | 0 | - 1 | 0 | 0 | 25 |
| 24 | Kerry Blackshear Jr. | | 3-7 | 0-0 | 0-0 | - 1 | 2 | 3 | 2 | 6 | 0 | 2 | - 1 | 0 | 18 |
| | Team | | | | | - 1 | - 1 | 2 | | | | | | | |
| | Totals | | 27-66 | 7-17 | 18-23 | 14 | 28 | 42 | 15 | 79 | 10 | 12 | 2 | 4 | 225 |
| | | | | | · | ٠ | | ' | _ | | · | | | | eadball |
| | FG % 1st Half: 12-33 36.4% | 2nd | | | OT: | 3-8 | | .5% | | ame: | 27-6 | |).9% | | |
| | FG % 1st Half: 4-9 44.4% | 2nd | | 50.0% | OT: | 0-2 | | .0% | | ame: | 7-17 | | .2% | He | ebounds |
| | FT % 1st Half: 8-10 80.0% | 2nd | Half: 10-13 | 3 76.9% | OT: | 0-0 | 0 | .0% | G | ame: | 18-2 | 3 78 | 3.3% | | 2,1 |

Officials: Tim Nestor, Roger Ayers, Tim Clougherty Technical fouls: Northwestern-None. Virginia Tech-None. Attendance: 4,879

| Score by periods | 1st | 2nd | OT | Total | B.: |
|------------------|-----|-----|----|-------|--------------|
| Northwestern | 45 | 28 | 8 | 81 | Points NU |
| Virginia Tech | 36 | 37 | 6 | 79 | VT |

Last FG - NU OT-00:27, VT OT-02:23 Largest lead - NU by 10 1st-03:23, VT by 4 OT-03:47 NU led for 38:39. VT led for 2:27. Game was tied for 3:54.

Official Basketball Box Score -- Game Totals -- Final Statistics Arkansas-Pine Bluff vs Virginia Tech December 5, 2015 3:00 PM Cassell Coliseum, Blacksburg, Va.



Arkansas-Pine Bluff 45 · 2-7

| | | | , Total | , 3-Ptr , | | Ret | ooun | ds , | | | | | | | |
|----|---------------------|-----------|------------|-----------|--------|------|------|------|----|----|-----|----|-----|-----|---------|
| ## | Player | | FG-FGA | FG-FGA | FT-FTA | Off | Def | Tot | PF | TP | Α | TO | Blk | Stl | Min |
| 14 | Marcus Wallace | ç | 0-3 | 0-1 | 2-2 | 3 | 0 | 3 | 2 | 2 | - 1 | 0 | 0 | - 1 | 23 |
| 15 | Trent Whiting | f | 2-5 | 0-2 | 1-2 | 0 | - 1 | 1 | 1 | 5 | - 1 | 2 | 2 | 0 | 25 |
| 22 | Jovaughn Love | f | 1-5 | 0-1 | 0-0 | 0 | 1 | - 1 | 4 | 2 | 0 | 2 | 0 | - 1 | 15 |
| 23 | Ghiavonni Robinson | g | 1-12 | 0-7 | 2-5 | 0 | 0 | 0 | 3 | 4 | 2 | 5 | 0 | 2 | 34 |
| 25 | Chauncy Parker | Č | 0-0 | 0-0 | 0-0 | 0 | 2 | 2 | 3 | 0 | 0 | 3 | 0 | 0 | 8 |
| 01 | Charles Jackson | | 1-2 | 1-2 | 0-0 | 0 | 0 | 0 | 4 | 3 | - 1 | 1 | 1 | - 1 | 8 |
| 03 | Thaddeus Handley | | 4-7 | 1-1 | 0-0 | 5 | 3 | 8 | 3 | 9 | 0 | 1 | 0 | 0 | 16 |
| 10 | Jaquan Lynch | | 4-8 | 2-4 | 0-0 | - 1 | - 1 | 2 | 0 | 10 | 3 | 2 | 0 | 2 | 20 |
| 12 | Marquis Cunninghan | n | 0-0 | 0-0 | 0-0 | 0 | 2 | 2 | 3 | 0 | 0 | 0 | 0 | 0 | 3 |
| 13 | Austin Cox | | 0-1 | 0-0 | 0-0 | 1 | 0 | 1 | 0 | 0 | 0 | 0 | 0 | 0 | 5 |
| 21 | Larry Johnson | | 0-0 | 0-0 | 0-0 | 0 | 0 | 0 | 0 | 0 | 0 | 0 | 0 | 0 | 4 |
| 30 | Deshon Bayless | | 1-7 | 0-1 | 4-6 | 0 | 2 | 2 | 4 | 6 | 0 | 2 | 0 | 2 | 23 |
| 34 | Devin Berry | | 1-2 | 0-0 | 2-2 | - 1 | 1 | 2 | 1 | 4 | 2 | 2 | 0 | 0 | 12 |
| 52 | David Tillman | | 0-0 | 0-0 | 0-0 | 0 | 0 | 0 | 1 | 0 | 0 | 1 | 0 | 0 | 4 |
| | Team | | | | | - 1 | 1 | 2 | 1 | | | | | | |
| | Totals | | 15-52 | 4-19 | 11-17 | 12 | 14 | 26 | 30 | 45 | 10 | 21 | 3 | 9 | 200 |
| | | 11.5% 2nd | Half: 12-2 | 6 46.2% | Game: | 15-5 | 2 28 | 3.8% | | | | | | | eadball |
| 31 | FG % 1st Half: 1-12 | 8.3% 2nd | Half: 3-7 | 42.9% | Game: | 4-19 | 21 | 1.1% | | | | | | Re | ebounds |
| | FT % 1st Half: 9-15 | 60.0% 2nd | Half: 2-2 | 100.0% | Game: | 11-1 | 7 64 | 1.7% | | | | | | | 5,2 |
| | | | | | | | | | | | | | | | |

| VII | giilla recii ou · 5-3 | | | | _ | | | | | | | | | |
|-----|-----------------------|---------|---------|--------|-----|------|-----|-----|-----|-----|-----|-----|-----|-----|
| | | , Total | , 3-Ptr | | | boun | | | | | | | | |
| ## | Player | FG-FGA | FG-FGA | FT-FTA | Off | Def | Tot | PF | TP | Α | TO | Blk | Stl | Min |
| 23 | Jalen Hudson | 3-4 | 2-2 | 7-11 | - 1 | 3 | 4 | 3 | 15 | 2 | 4 | 0 | 5 | 25 |
| 32 | Zach LeDay | 2-8 | 0-0 | 9-10 | 4 | 6 | 10 | 1 | 13 | 0 | 4 | 0 | 1 | 26 |
| 10 | Justin Bibbs | 4-4 | 4-4 | 1-2 | - 1 | 3 | 4 | 1 | 13 | - 1 | - 1 | 0 | 0 | 23 |
| 15 | Chris Clarke | 5-14 | 0-0 | 4-5 | 3 | 3 | 6 | 1 | 14 | 2 | 0 | 0 | 1 | 22 |
| 05 | Justin Robinson | 1-3 | 0-0 | 2-2 | - 1 | 0 | - 1 | 2 | 4 | 5 | 0 | 0 | 0 | 24 |
| 00 | Shane Henry | 0-2 | 0-0 | 1-2 | 3 | 1 | 4 | 0 | - 1 | 0 | 2 | 0 | 0 | 7 |
| 04 | Seth Allen | 3-8 | 0-3 | 5-6 | 0 | - 1 | - 1 | 1 | 11 | - 1 | 4 | - 1 | - 1 | 20 |
| 11 | Devin Wilson | 0-1 | 0-0 | 2-2 | 0 | 4 | 4 | 1 | 2 | 2 | 0 | 0 | 2 | 21 |
| 14 | Greg Donlon | 0-0 | 0-0 | 0-0 | 0 | 2 | 2 | 0 | 0 | 0 | 0 | 0 | 0 | 2 |
| 21 | Satchel Pierce | 1-1 | 0-0 | 0-0 | - 1 | - 1 | 2 | 3 | 2 | 0 | 0 | - 1 | 0 | 11 |
| 24 | Kerry Blackshear Jr. | 0-1 | 0-0 | 0-0 | 0 | 0 | 0 | 3 | 0 | 0 | 0 | - 1 | 0 | 8 |
| 33 | Matt Galloway | 2-6 | 1-5 | 0-0 | - 1 | 0 | - 1 | - 1 | 5 | 0 | 2 | 0 | - 1 | 11 |
| | Team | | | | 3 | 2 | 5 | | | | | | | |
| | Totals | 21-52 | 7-14 | 31-40 | 18 | 26 | 44 | 17 | 80 | 13 | 17 | 3 | 11 | 200 |

FG % 1st Half: 6-23 26.1% 2nd Half: 15-29 51.7% Game: 21-52 40.4% 3FG % 1st Half: 3-7 42.9% 2nd Half: 4-7 57.1% Game: 7-14 50.9% FT % 1st Half: 22-30 73.3% 2nd Half: 9-10 90.0% Game: 31-40 75.5%

Officials: James Luckie, Sean Hull, William Humes Technical fouls: Arkansas-Pine Bluft-Jovaughn Love (1) Team (1). Virginia Tech-None. Attendance: 4,931

| Score by periods | 1st | 2nd | Total |
|---------------------|-----|-----|-------|
| Arkansas-Pine Bluff | 16 | 29 | 45 |
| Virginia Tech | 37 | 43 | 80 |

Last FG - UAPBM 2nd-02:37, VT 2nd-00:43 Largest lead - UAPBM None, VT by 35 2nd-00:43 UAPBM led for :00 VT led for 39:47 Game was field for :11



Score tied - 0 times. Lead changed - 0 times.



Official Basketball Box Score -- Game Totals -- Final Statistics Virginia Tech vs Radford December 9, 2015 7:00 PM Radford, VA (Dedmon Center)



Virginia Tech 74 · 6-3

| | | | , I otal | , 3-Ptr | | , не | boun | as . | | | | | | | |
|----|----------------------|--------|---|---------|-------------------------|------|------|----------------------|-----|----|-----|-----|-----|-----|-------------------------|
| ## | Player | | FG-FGA | FG-FGA | FT-FTA | Off | Def | Tot | PF | TP | Α | TO | Blk | Stl | Min |
| 23 | Jalen Hudson | g | 5-9 | 0-0 | 2-5 | 0 | 2 | 2 | 2 | 12 | 2 | 1 | 1 | 3 | 23 |
| 32 | Zach LeDay | f | 3-7 | 0-0 | 1-2 | 3 | 6 | 9 | 3 | 7 | 3 | - 1 | 1 | 1 | 27 |
| 11 | Devin Wilson | g | 3-3 | 1-1 | 0-0 | 0 | 3 | 3 | 2 | 7 | 5 | 2 | 0 | - 1 | 27 |
| 15 | Chris Clarke | f | 2-4 | 0-0 | 0-0 | 0 | 3 | 3 | 2 | 4 | - 1 | - 1 | 0 | 3 | 22 |
| 10 | Justin Bibbs | g | 4-9 | 1-2 | 2-5 | 0 | 2 | 2 | - 1 | 11 | - 1 | 0 | 0 | 0 | 34 |
| 04 | Seth Allen | | 5-12 | 1-5 | 6-9 | 0 | 2 | 2 | 2 | 17 | 2 | - 1 | 0 | 0 | 23 |
| 05 | Justin Robinson | | 0-3 | 0-0 | 3-4 | 0 | 0 | 0 | 0 | 3 | 3 | - 1 | 0 | 0 | 12 |
| 24 | Kerry Blackshear Jr. | | 6-9 | 0-0 | 1-3 | 3 | 5 | 8 | 4 | 13 | 0 | - 1 | 1 | 1 | 32 |
| | Team | | | | | 2 | 2 | 4 | | | | | | | |
| | Totals | | 28-56 | 3-8 | 15-28 | 8 | 25 | 33 | 16 | 74 | 17 | 8 | 3 | 9 | 200 |
| 31 | | 0% 2nd | Half: 11-2: Half: 0-2 Half: 11-2: | 0.0% | Game: Game: Game: | 3-8 | 37 | 0.0% 7.5% 8.6% | | | | | | | eadball ebounds 8 |

Radford 65 · 5-5

| | | | Total | . 3-Ptr . | | Re | boun | ds | | | | | | | |
|----|-------------------|---|--------|-----------|--------|-----|------|-----|-----|----|-----|-----|-----|-----|-----|
| ## | Player | | FG-FGA | FG-FGA | FT-FTA | Off | Def | Tot | PF | TP | Α | TO | Blk | Stl | Min |
| 00 | BROWN, Kion | f | 5-8 | 0-0 | 2-2 | 3 | 0 | 3 | 2 | 12 | 0 | 0 | 0 | 0 | 22 |
| 55 | HOLCOMB, Brandon | f | 5-6 | 0-0 | 3-4 | - 1 | 10 | 11 | 3 | 13 | 0 | - 1 | - 1 | 0 | 28 |
| 05 | DAVIS, Rashun | g | 2-11 | 0-3 | 0-0 | 0 | 0 | 0 | 4 | 4 | 4 | 5 | 0 | - 1 | 31 |
| 14 | COUSIN, Justin | g | 0-4 | 0-4 | 0-0 | 0 | 0 | 0 | 0 | 0 | - 1 | - 1 | 0 | 0 | 12 |
| 03 | JONES, Cameron | g | 6-13 | 3-6 | 1-2 | 2 | 1 | 3 | 4 | 16 | - 1 | 4 | 0 | 0 | 27 |
| 01 | OWENS, Taj | | 2-5 | 0-1 | 6-6 | 2 | 0 | 2 | - 1 | 10 | 3 | - 1 | 0 | 1 | 14 |
| 10 | TANNER, Caleb | | 0-0 | 0-0 | 0-0 | 0 | 0 | 0 | 0 | 0 | 0 | 0 | 0 | 0 | 0+ |
| 11 | ANDERSON, YaYa | | 3-9 | 0-4 | 0-0 | 1 | 3 | 4 | 2 | 6 | 0 | 0 | 0 | 1 | 27 |
| 24 | POLITE JR, Ed | | 1-1 | 0-0 | 0-3 | 3 | 2 | 5 | - 1 | 2 | 0 | 0 | - 1 | - 1 | 23 |
| 25 | LUTETE, Christian | | 0-2 | 0-2 | 0-0 | 0 | 5 | 5 | 2 | 0 | - 1 | - 1 | 0 | 0 | 9 |
| 45 | BOLSTAD, Darius | | 1-1 | 0-0 | 0-0 | - 1 | - 1 | 2 | - 1 | 2 | 0 | - 1 | 0 | 0 | 7 |
| | Team | | | | | 1 | 3 | 4 | | | | | | | |
| | Totals | | 25-60 | 3-20 | 12-17 | 14 | 25 | 39 | 20 | 65 | 10 | 14 | 2 | 4 | 200 |

Officials: Matthew Potter, Sean Casady, Tim Comer Technical fouls: Virginia Tech-None. Radford-None. Attendance: 4,013

| Score by periods | 1st | 2nd | Total |
|------------------|-----|-----|-------|
| Virginia Tech | 41 | 33 | 74 |
| Radford | 27 | 38 | 65 |

Last FG - VT 2nd-00:09, RAD 2nd-00:06 Largest lead - VT by 20 1st-10:28, RAD None VT led for 39:22. RAD led for :00. Game was tied for :38.

| Points VT RAD | In Paint | Off T/O 13 10 | 2nd Chance 4 17 | Fast Break | Bench 33 20 |
|---------------------|-------------|------------------------|--------------------------|---------------|-------------------|
|---------------------|-------------|------------------------|--------------------------|---------------|-------------------|

Score tied - 0 times. Lead changed - 0 times.



Official Basketball Box Score – Game Totals – Final Statistics Grambling State vs Virginia Tech December 19, 2015 6:00 PM Cassell Coliseum, Blacksburg, Va.



Grambling State 52 · 2-9

| Gra | mbling State 52 • | 2-9 | | | | | | | | | | | | | | |
|-----|---------------------|-------|-------|------------|--------|--------|------|------|------|-----|----|-----|----|-----|-----|---------|
| | | | | Total | 3-Ptr | | Rel | boun | ds , | | | | | | | |
| ## | Player | | | FG-FGA | FG-FGA | FT-FTA | Off | Def | Tot | PF | TP | Α | TO | Blk | Stl | Min |
| 04 | Remond Brown | | g | 5-8 | 0-0 | 2-2 | 2 | 5 | 7 | 3 | 12 | 3 | 3 | 0 | 0 | 33 |
| 10 | Chase Cormier | | g | 1-2 | 1-2 | 2-2 | 0 | 1 | - 1 | 2 | 5 | 1 | 4 | 0 | 0 | 18 |
| 33 | Ugur Hortum | | Č | 0-3 | 0-0 | 0-0 | - 1 | - 1 | 2 | 3 | 0 | - 1 | 2 | 0 | 0 | 23 |
| 03 | Deonte Hearns | | f | 4-10 | 0-0 | 0-1 | 0 | 5 | 5 | 4 | 8 | 0 | 3 | 2 | 0 | 25 |
| 01 | Michael Bethea, Jr. | | f | 1-8 | 0-6 | 0-0 | 0 | - 1 | - 1 | 0 | 2 | 1 | 2 | 1 | - 1 | 22 |
| 00 | Ervin Mitchell | | | 1-4 | 0-2 | 0-0 | 0 | 0 | 0 | 2 | 2 | - 1 | 2 | 0 | 0 | 12 |
| 02 | Nigel Ribeiro | | | 6-10 | 3-6 | 0-1 | - 1 | 5 | 6 | 3 | 15 | - 1 | 2 | 0 | - 1 | 27 |
| 11 | Arnold Richmond | | | 0-3 | 0-1 | 0-0 | 0 | 0 | 0 | 0 | 0 | 0 | 1 | 0 | 0 | 4 |
| 12 | Kyle Williams | | | 0-0 | 0-0 | 0-0 | 0 | 0 | 0 | - 1 | 0 | 0 | 0 | 0 | 0 | 10 |
| 22 | Carlton Lowe | | | 1-1 | 1-1 | 0-0 | 0 | 0 | 0 | - 1 | 3 | 0 | 0 | 0 | 0 | 4 |
| 24 | Mark Gray | | | 2-2 | 1-1 | 0-1 | 2 | 4 | 6 | 3 | 5 | 0 | 4 | 2 | 0 | 20 |
| 32 | Velario Altheimer | | | 0-0 | 0-0 | 0-0 | 0 | 0 | 0 | - 1 | 0 | 0 | 0 | 0 | 0 | 2 |
| | Team | | | | | | 0 | 1 | - 1 | | | | 1 | | | |
| | Totals | | | 21-51 | 6-19 | 4-7 | 6 | 23 | 29 | 23 | 52 | 8 | 24 | 5 | 2 | 200 |
| F | G % 1st Half: 14-28 | 50.0% | 2nd I | Half: 7-23 | 30.4% | Game: | 21-5 | 1 4 | 1.2% | | | | | | D | eadball |
| 3F | G % 1st Half: 4-9 | 44.4% | 2nd I | Half: 2-10 | 20.0% | Game: | 6-19 | | 1.6% | | | | | | Re | ebounds |
| | T % 1st Half: 0-1 | 0.0% | 2nd I | Half: 4-6 | 66.7% | Game: | 4-7 | 57 | 7.1% | | | | | | | 1,2 |

Virginia Tech 87 · 8-3

| | - | | Total | . 3-Ptr | | . Re | bound | ds , | | | | | | | |
|----|---|-----------|--|---------|----------------|------|-------|----------------------|-----|----|-----|-----|-----|-----|---------------------------|
| ## | Player | | FG-FGA | FG-FGA | FT-FTA | Off | Def | Tot | PF | TP | Α | TO | Blk | Stl | Min |
| 33 | Matt Galloway | | 0-2 | 0-2 | 0-0 | - 1 | 0 | - 1 | 0 | 0 | - 1 | 0 | 0 | 0 | 15 |
| 24 | Kerry Blackshear J | r. | 5-10 | 1-3 | 0-0 | 4 | 8 | 12 | 3 | 11 | 0 | 3 | 0 | - 1 | 36 |
| 05 | Justin Robinson | | 4-8 | 0-2 | 0-1 | 0 | 0 | 0 | 3 | 8 | 7 | - 1 | 0 | - 1 | 28 |
| 04 | Seth Allen | | 5-14 | 1-7 | 2-4 | - 1 | 6 | 7 | 0 | 13 | - 1 | - 1 | 0 | 2 | 28 |
| 00 | Shane Henry | | f 0-0 | 0-0 | 0-0 | - 1 | 1 | 2 | - 1 | 0 | 0 | 0 | 1 | 0 | 11 |
| 10 | Justin Bibbs | | 10-14 | 7-10 | 4-4 | - 1 | 1 | 2 | - 1 | 31 | 0 | 0 | 0 | - 1 | 29 |
| 11 | Devin Wilson | | 1-4 | 0-0 | 0-0 | 0 | 0 | 0 | 0 | 2 | 4 | - 1 | 0 | 2 | 24 |
| 14 | Greg Donlon | | 1-1 | 0-0 | 2-2 | 0 | 1 | 1 | 0 | 4 | 0 | 0 | 0 | 0 | 1 |
| 23 | Jalen Hudson | | 1-5 | 1-2 | 1-2 | 0 | 0 | 0 | 1 | 4 | 0 | 3 | 0 | 0 | 9 |
| 32 | Zach LeDay | | 6-14 | 0-0 | 2-3 | 6 | 3 | 9 | 2 | 14 | 2 | 1 | 2 | - 1 | 19 |
| | Team | | | | | 3 | - 1 | 4 | | | | | | | |
| | Totals | | 33-72 | 10-26 | 11-16 | 17 | 21 | 38 | 11 | 87 | 15 | 10 | 3 | 8 | 200 |
| 3 | FG % 1st Half: 15-35 FG % 1st Half: 4-16 FT % 1st Half: 1-2 | 25.0% 2nd | i Half: 18-3 i Half: 6-10 i Half: 10-1 | 60.0% | Game: Game: | 10-2 | 6 38 | 5.8% 8.5% 8.8% | | | | | | | eadball ebounds 2,5 |

Officials: Dwayne Gladden, Anthony Franklin, Alfred Smith Technical fouls: Grambling State-None. Virginia Tech-None Attendance: 4,649

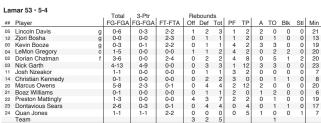
| Score by periods | 1st | 2nd | Total |
|------------------|-----|-----|-------|
| Grambling State | 32 | 20 | 52 |
| Virginia Tech | 35 | 52 | 87 |

Last FG - GSU 2nd-00:20, VT 2nd-00:32 Largest lead - GSU by 2 1st-19:34, VT by 37 2nd-00:32 GSU led for :18, VT led for 38:02 Game was field for 1:40

Score tied - 2 times. Lead changed - 1 times.



Official Basketball Box Score — Game Totals — Final Statistics Lamar vs Virginia Tech December 13, 2015 3:00 PM Cassell Coliseum, Blacksburg, Va.



10-15 FG % 1st Half: 8-26 30.8% 2nd Half: 10-28 3FG % 1st Half: 2-7 28.6% 2nd Half: 5-13 FT % 1st Half: 5-7 71.4% 2nd Half: 5-8 35.7% 38.5% 62.5%

18-54 7-20

Virginia Tech 88 · 7-3

24 Quan Jones

| | | , I otal | , 3-Ptr | | . не | boun | os, | | | | | | | |
|----|----------------------|----------|---------|--------|------|------|-----|-----|-----|-----|-----|-----|-----|-----|
| ## | Player | FG-FGA | FG-FGA | FT-FTA | Off | Def | Tot | PF | TP | Α | TO | Blk | Stl | Min |
| 23 | Jalen Hudson | 5-10 | 2-5 | 2-5 | - 1 | 0 | - 1 | 2 | 14 | 0 | 2 | 0 | 0 | 24 |
| 32 | Zach LeDay | 8-13 | 0-2 | 3-4 | 4 | 6 | 10 | 1 | 19 | 0 | 3 | 2 | - 1 | 29 |
| 11 | Devin Wilson | 0-3 | 0-1 | 1-2 | 0 | 1 | - 1 | 3 | - 1 | 3 | 0 | 0 | - 1 | 26 |
| 15 | Chris Clarke | 3-5 | 0-1 | 5-8 | 3 | 3 | 6 | 1 | 11 | 4 | 2 | 0 | - 1 | 24 |
| 10 | Justin Bibbs | 6-12 | 5-9 | 0-0 | 0 | 4 | 4 | 3 | 17 | - 1 | 0 | 0 | 0 | 25 |
| 00 | Shane Henry | 0-0 | 0-0 | 0-0 | 0 | 2 | 2 | 0 | 0 | 0 | - 1 | 0 | 0 | 3 |
| 04 | Seth Allen | 4-10 | 1-4 | 1-1 | - 1 | 3 | 4 | - 1 | 10 | 7 | - 1 | - 1 | 0 | 25 |
| 05 | Justin Robinson | 1-4 | 1-2 | 0-0 | 0 | 3 | 3 | - 1 | 3 | 2 | 3 | 0 | - 1 | 16 |
| 14 | Greg Donlon | 0-1 | 0-0 | 0-0 | - 1 | 0 | - 1 | 0 | 0 | 0 | 0 | 0 | 0 | - 1 |
| 21 | Satchel Pierce | 1-1 | 0-0 | 0-1 | - 1 | 0 | - 1 | 0 | 2 | 0 | - 1 | 0 | 0 | 2 |
| 24 | Kerry Blackshear Jr. | 5-8 | 0-0 | 1-2 | 4 | 6 | 10 | 5 | 11 | - 1 | 0 | - 1 | - 1 | 23 |
| 33 | Matt Galloway | 0-1 | 0-0 | 0-0 | 0 | 0 | 0 | 0 | 0 | 0 | 0 | 0 | 0 | 2 |
| | Team | | | | 1 | 2 | 3 | | | | | | | |
| | Totals | 33-68 | 9-24 | 13-23 | 16 | 30 | 46 | 17 | 88 | 18 | 13 | 4 | 5 | 200 |

FG % 1st Half: 19-35 54.3% 2nd Half: 14-33 42.4% Game: 33-68 48.5% 3FG % 1st Half: 6-12 50.0% 2nd Half: 3-12 25.0% Game: 9-24 37.5% FT % 1st Half: 7-11 63.6% 2nd Half: 6-12 50.0% Game: 13-23 56.5%

Officials: Bryan Kersey, Jerry Heater, Louie Andrakakos Technical fouls: Lamar-None. Virginia Tech-None. Attendance: 4,870

Last FG - LU 2nd-00:10, VT 2nd-00:19 Largest lead - LU None, VT by 40 2nd-07:06 LU led for :00. VT led for 39:26. Game was tied for :16.

| Score by periods | 1st | 2nd | Total | ı |
|------------------|-----|-----|-------|---|
| Lamar | 23 | 30 | 53 | |
| Virginia Tech | 51 | 37 | 88 | |

Score tied - 0 times. Lead changed - 0 times

36 27 53 12 20

3 200



Official Basketball Box Score – Game Totals – Final Statistics Saint Joseph's vs Virginia Tech December 22, 2015 1:00 PM Brooklyn, N.Y. (Barclays Center)

| 9 | | A. | |
|-------|-----|----|--|
| IAVA | v.c | | |
| IAVAY | | | |

Saint Joseph's 79 · 9-2

| ## | Player | | FG-FGA | FG-FGA | FT-FTA | Off | Def | Tot | PF | TP | Α | TO | Blk | Stl | Min |
|----|----------------------|---|--------|--------|--------|-----|-----|-----|-----|----|----|-----|-----|-----|-----|
| 24 | Oliva, Pierfrancesco | f | 0-3 | 0-1 | 0-0 | 1 | 2 | 3 | - 1 | 0 | 5 | 0 | 0 | 0 | 15 |
| 43 | Bembry, DeAndre' | f | 9-19 | 2-6 | 2-4 | 1 | 6 | 7 | - 1 | 22 | 2 | 4 | 0 | - 1 | 39 |
| 15 | Miles, Isaiah | f | 11-18 | 3-5 | 11-12 | 8 | 7 | 15 | 2 | 36 | 0 | 0 | 4 | 0 | 39 |
| 02 | Brown, Aaron | g | 1-1 | 1-1 | 0-0 | 0 | 0 | 0 | 3 | 3 | 2 | - 1 | 0 | - 1 | 10 |
| 01 | Newkirk, Shavar | g | 3-9 | 2-5 | 0-0 | 0 | 1 | - 1 | 0 | 8 | 2 | 3 | 0 | - 1 | 26 |
| 00 | Kimble, Lamarr | | 0-4 | 0-0 | 1-2 | 0 | 1 | - 1 | 3 | 1 | 3 | 0 | 0 | 0 | 14 |
| 03 | Booth, Michael | | 0-0 | 0-0 | 2-2 | 0 | 0 | 0 | 1 | 2 | 0 | 0 | 0 | 0 | 1 |
| 11 | Clover, Chris | | 0-2 | 0-0 | 1-2 | 0 | 1 | - 1 | 1 | 1 | 0 | 1 | 0 | 0 | 4 |
| 12 | Ndao, Papa | | 0-2 | 0-2 | 0-0 | 0 | 1 | - 1 | 2 | 0 | 0 | 2 | 0 | 3 | 15 |
| 20 | Casper, Brendan | | 0-0 | 0-0 | 0-0 | 0 | 0 | 0 | 0 | 0 | 0 | - 1 | 0 | 0 | 1 |
| 21 | Thompson, Kyle | | 0-0 | 0-0 | 0-0 | 0 | 1 | - 1 | 0 | 0 | 0 | 0 | 0 | 0 | 1 |
| 25 | Demery, James | | 2-6 | 0-1 | 1-1 | 1 | 6 | 7 | 2 | 5 | 0 | 0 | 0 | 2 | 26 |
| 32 | Williams, Jai | | 0-0 | 0-0 | 0-0 | 0 | 1 | - 1 | 0 | 0 | 0 | 0 | 0 | 0 | 1 |
| 34 | Baumann, Javon | | 0-2 | 0-0 | 1-2 | 2 | 0 | 2 | 1 | 1 | 1 | 0 | 0 | - 1 | 8 |
| | Team | | | | | 6 | 2 | 8 | | | | 1 | | | |
| | Totals | 7 | 26-66 | 8-21 | 19-25 | 19 | 29 | 48 | 17 | 79 | 15 | 13 | 4 | 9 | 200 |
| | | | | | | | | | | | | | | | |

Virginia Tech 62 · 8-4

| | | lotai | , 3-Ptr , | | , Re | boun | as , | | | | | | | |
|----|----------------------|--------|-----------|--------|------|------|------|-----|-----|---|-----|-----|-----|-----|
| ## | Player | FG-FGA | FG-FGA | FT-FTA | Off | Def | Tot | PF | TP | Α | TO | Blk | Stl | Min |
| 11 | Devin Wilson g | 0-4 | 0-3 | 1-2 | - 1 | 3 | 4 | 2 | - 1 | 3 | 2 | 0 | 0 | 26 |
| 32 | Zach LeDay f | 4-9 | 0-0 | 2-3 | 4 | 7 | 11 | 4 | 10 | 1 | 4 | 4 | 2 | 35 |
| 10 | Justin Bibbs g | 4-9 | 0-2 | 0-0 | 0 | 0 | 0 | 4 | 8 | 1 | 0 | 0 | 0 | 35 |
| 15 | Chris Clarke f | 3-5 | 0-0 | 1-1 | 0 | 4 | 4 | 3 | 7 | 1 | - 1 | - 1 | 0 | 16 |
| 04 | Seth Allen g | 7-16 | 3-7 | 1-2 | 0 | 4 | 4 | 2 | 18 | 1 | 5 | 0 | 2 | 32 |
| 00 | Shane Henry | 0-1 | 0-0 | 0-0 | 0 | 0 | 0 | 0 | 0 | 0 | 0 | 0 | 0 | 0+ |
| 05 | Justin Robinson | 2-3 | 1-1 | 0-0 | 0 | 1 | - 1 | 4 | 5 | 0 | - 1 | 0 | - 1 | 11 |
| 22 | Johnny Hamilton | 0-2 | 0-0 | 0-0 | 0 | 0 | 0 | 0 | 0 | 1 | 0 | 2 | 0 | 9 |
| 23 | Jalen Hudson | 3-9 | 0-4 | 1-1 | - 1 | 2 | 3 | - 1 | 7 | 0 | - 1 | - 1 | - 1 | 22 |
| 24 | Kerry Blackshear Jr. | 2-4 | 0-0 | 2-2 | - 1 | 2 | 3 | 4 | 6 | 0 | - 1 | 0 | 0 | 14 |
| | Team | | | | 2 | 0 | 2 | | | | | | | |
| | Totals | 25-62 | 4-17 | 8-11 | 9 | 23 | 32 | 24 | 62 | 8 | 15 | 8 | 6 | 200 |

FG % 1st Half: 11-29 37.9% 2nd Half: 14-33 42.4% Game: 25-62 40.3% 3FG % 1st Half: 1-7 14.3% 2nd Half: 3-10 30.0% Game: 4-17 23.5% FT % 1st Half: 3-4 75.0% 2nd Half: 5-7 71.4% Game: 8-11 72.7%

Officials: Tim Nestor, Gary Prager, Louie Andrakakos Technical fouls: Saint Joseph's-None. Virginia Tech-None. Attendance: 0 Notes: ACC/A10 Doubleheader Game #1

| Score by periods | 1st | 2nd | Total |
|------------------|-----|-----|-------|
| Saint Joseph's | 35 | 44 | 79 |
| Virginia Tech | 26 | 36 | 62 |

Last FG - SJU 2nd-01:26, VT 2nd-00:24 Largest lead - SJU by 20 2nd-06:04, VT by 2 1st-19:46 S III led for 35:24 VT led for 3:08. Game was tied for 1:28



Official Basketball Box Score -- Game Totals -- Final Statistics West Virginia vs Virginia Tech 12/30/15 12:00 PM at Cassell Coliseum, Blacksburg, Va.



West Virginia 88 • 11-1

| | | | lotai | . 3-Ptr | | . Kei | oour | ıas į | | | | | | | |
|----|------------------|---|--------|---------|--------|-------|------|-------|----|----|----|----|-----|-----|-----|
| ## | Player | | FG-FGA | FG-FGA | FT-FTA | Off | Def | Tot | PF | TP | Α | TO | Blk | Stl | Min |
| 01 | Jonathan Holton | f | 5-8 | 0-0 | 2-6 | 5 | 8 | 13 | 3 | 12 | 2 | 3 | 1 | 0 | 22 |
| 23 | Esa Ahmad | f | 2-3 | 0-0 | 2-3 | 0 | 2 | 2 | 3 | 6 | 2 | 3 | 0 | 2 | 20 |
| 41 | Devin Williams | f | 3-7 | 0-0 | 3-4 | 4 | 2 | 6 | 3 | 9 | 1 | 1 | 0 | 0 | 19 |
| 02 | Jevon Carter | g | 8-10 | 1-1 | 1-1 | 1 | 1 | 2 | 2 | 18 | 3 | 1 | 0 | 1 | 22 |
| 04 | Daxter Miles Jr. | g | 2-8 | 0-3 | 1-2 | 0 | 2 | 2 | 4 | 5 | 2 | 1 | 0 | 2 | 22 |
| 00 | Teyvon Myers | | 0-1 | 0-1 | 0-0 | 0 | 1 | 1 | 2 | 0 | 0 | 1 | 0 | 0 | 6 |
| 05 | Jaysean Paige | | 5-11 | 2-7 | 5-8 | 4 | 1 | 5 | 3 | 17 | 1 | 1 | 0 | 0 | 27 |
| 11 | Nathan Adrian | | 0-4 | 0-2 | 0-0 | 1 | 1 | 2 | 3 | 0 | 1 | 0 | 0 | 2 | 13 |
| 12 | Tarik Phillip | | 3-6 | 1-2 | 5-7 | 2 | 2 | 4 | 4 | 12 | 2 | 3 | 0 | 2 | 25 |
| 20 | Brandon Watkins | | 0-0 | 0-0 | 0-0 | 0 | 0 | 0 | 0 | 0 | 0 | 1 | 0 | 0 | 2 |
| 45 | Elijah Macon | | 3-3 | 0-0 | 3-4 | 1 | 3 | 4 | 3 | 9 | 2 | 1 | 3 | 1 | 22 |
| | Team | | | | | 0 | 1 | 1 | | | | 1 | | | |
| | Totals | | 31-61 | 4-16 | 22-35 | 18 | 24 | 42 | 30 | 88 | 16 | 17 | 4 | 10 | 200 |

FG % 1st Half: 15-28 53.6% 2nd half: 16-33 48.5% Game: 31-61 50.8% 3FG % 1st Half: 2-8 25.0% 2nd half: 2-8 25.0% Game: 4-16 25.0% FT % 1st Half: 14-20 70.0% 2nd half: 8-15 53.3% Game: 22-35 62.9%

Virginia Tech 63 • 8-5

| | | Total | 3-Ptr | | Rel | bour | ıds | | | | | | | |
|----|----------------------|--------|--------|--------|-----|------|-----|----|----|---|----|-----|-----|-----|
| ## | Player | FG-FGA | FG-FGA | FT-FTA | Off | Def | Tot | PF | TP | Α | TO | Blk | Stl | Min |
| 24 | Kerry Blackshear Jr. | 1-1 | 0-0 | 0-0 | 0 | 1 | 1 | 2 | 2 | 0 | 1 | 0 | 0 | 3 |
| 32 | Zach LeDay | 2-7 | 0-0 | 7-10 | 2 | 7 | 9 | 4 | 11 | 2 | 1 | 1 | 1 | 33 |
| 10 | Justin Bibbs | 1-4 | 1-3 | 2-2 | 0 | 3 | 3 | 2 | 5 | 2 | 4 | 0 | 0 | 30 |
| 11 | Devin Wilson | 2-2 | 0-0 | 0-2 | 0 | 0 | 0 | 2 | 4 | 1 | 4 | 0 | 1 | 34 |
| 23 | Jalen Hudson | 2-5 | 1-2 | 4-6 | 1 | 0 | 1 | 3 | 9 | 0 | 0 | 1 | 0 | 21 |
| 00 | Shane Henry | 4-4 | 0-0 | 4-7 | 1 | 3 | 4 | 5 | 12 | 0 | 1 | 0 | 0 | 16 |
| 04 | Seth Allen | 3-6 | 0-2 | 4-4 | 0 | 2 | 2 | 3 | 10 | 1 | 4 | 0 | 1 | 18 |
| 05 | Justin Robinson | 1-5 | 0-0 | 4-8 | 0 | 2 | 2 | 4 | 6 | 2 | 4 | 0 | 2 | 27 |
| 21 | Satchel Pierce | 2-3 | 0-0 | 0-0 | 0 | 0 | 0 | 3 | 4 | 0 | 2 | 0 | 0 | 13 |
| 22 | Johnny Hamilton | 0-1 | 0-0 | 0-0 | 0 | 0 | 0 | 2 | 0 | 0 | 0 | 0 | 0 | 5 |
| | Team | | | | 2 | 0 | 2 | | | | 1 | | | |
| | Totals | 18-38 | 2-7 | 25-39 | 6 | 18 | 24 | 30 | 63 | 8 | 22 | 2 | 5 | 200 |

FG % 1st Half: 12-20 60.0% 2nd half: 6-18 33.3% Game: 18-38 47.4% 3FG % 1st Half: 2-2 100.0 2nd half: 0-5 0.0% Game: 2-7 28.6% FT% 1st Half: 10-18 55.5% 2nd half: 15-21 71.4% Game: 25-39 64.1%

Deadball Rebounds 4,1

Officials: Roger Ayers, Tim Comer, Brian O'Connell Technical fouls: West Virginia-None. Virginia Tech-None. Attendance: 9567

| Score by periods | 1st | 2nd | Total |
|------------------|-----|-----|-------|
| West Virginia | 46 | 42 | 88 |
| Virginia Tech | 36 | 27 | 63 |

Last FG - WVU 2nd-00:26, VT 2nd-04:08. Largest lead - WVU by 26 2nd-04:46, VT None. WVU led for 38:57. VT led for 00:00. Game was tied for 01:02.

| Points | In Paint | Off T/O | 2nd Chance | Fast Break | Bench |
|--------|-------------|------------|---------------|---------------|-------|
| WVU | 46 | 26 | 16 | 16 | 38 |
| VT | 32 | 17 | 7 | 2 | 32 |

Score tied - 1 time. Lead changed - 0 times.



Official Basketball Box Score -- Game Totals -- Final Statistics Virginia vs Virginia Tech 01/04/16 9:00 PM at Cassell Coliseum, Blacksburg, Va.



Virginia 68 • 12-2, 1-1

| | | lotal | 3-Ptr | | Rel | oour | ıds | | | | | | | |
|----|--------------------|--------|--------|--------|-----|------|-----|----|----|----|----|-----|-----|-----|
| ## | Player | FG-FGA | FG-FGA | FT-FTA | Off | Def | Tot | PF | TP | Α | TO | Blk | Stl | Min |
| 13 | Anthony Gill f | 7-9 | 1-1 | 2-3 | 5 | 3 | 8 | 3 | 17 | 3 | 3 | 1 | 0 | 35 |
| 21 | Isaiah Wilkins f | 2-6 | 0-0 | 2-3 | 2 | 6 | 8 | 3 | 6 | 3 | 1 | 4 | 1 | 28 |
| 15 | Malcolm Brogdon g | 4-11 | 1-5 | 6-6 | 1 | 6 | 7 | 5 | 15 | 4 | 4 | 0 | 1 | 38 |
| 32 | London Perrantes g | 7-12 | 7-9 | 1-2 | 0 | 3 | 3 | 3 | 22 | 2 | 2 | 0 | 1 | 37 |
| 51 | Darius Thompson g | 0-3 | 0-2 | 0-0 | 0 | 1 | 1 | 0 | 0 | 1 | 2 | 0 | 2 | 23 |
| 00 | Devon Hall | 1-2 | 0-1 | 0-0 | 0 | 2 | 2 | 0 | 2 | 0 | 2 | 0 | 0 | 16 |
| 04 | Marial Shayok | 0-1 | 0-1 | 0-0 | 0 | 0 | 0 | 1 | 0 | 2 | 0 | 0 | 0 | 6 |
| 10 | Mike Tobey | 2-2 | 0-0 | 0-0 | 1 | 1 | 2 | 4 | 4 | 0 | 1 | 1 | 0 | 9 |
| 11 | Evan Nolte | 0-1 | 0-1 | 0-0 | 0 | 0 | 0 | 1 | 0 | 0 | 0 | 0 | 0 | 4 |
| 31 | Jarred Reuter | 1-2 | 0-0 | 0-0 | 1 | 1 | 2 | 2 | 2 | 0 | 1 | 0 | 0 | 4 |
| | Team | | | | 0 | 1 | 1 | | | | | | | |
| | Totals | 24-49 | 9-20 | 11-14 | 10 | 24 | 34 | 22 | 68 | 15 | 16 | 6 | 5 | 200 |

FG % 1st Half: 8-22 36.4% 2nd half: 16-27 59.3% Game: 24-49 49.0% 3FG % 1st Half: 4-6 16.7% 2nd half: 8-14 57.1% Game: 9-20 45.0% FT % 1st Half: 4-4 10.00. 2nd half: 7-10 70.0% Game: 11-14 78.6%

T-4-1 2 Dt-

Virginia Tech 70 • 10-5, 2-0


| | | | Total | 3-Ptr | | Rel | ooun | ds . | | | | | | | |
|----|----------------------|---|--------|--------|--------|-----|------|------|----|----|----|----|-----|-----|-----|
| ## | Player | | FG-FGA | FG-FGA | FT-FTA | Off | Def | Tot | PF | TP | Α | TO | Blk | Stl | Min |
| 00 | Shane Henry | f | 0-0 | 0-0 | 0-2 | 0 | 4 | 4 | 3 | 0 | 2 | 1 | 0 | 0 | 9 |
| 32 | Zach LeDay | f | 8-15 | 3-4 | 3-4 | 3 | 4 | 7 | 3 | 22 | 1 | 1 | 1 | 2 | 37 |
| 04 | Seth Allen | g | 4-11 | 2-5 | 3-6 | 0 | 2 | 2 | 1 | 13 | 3 | 3 | 0 | 1 | 34 |
| 10 | Justin Bibbs | g | 6-10 | 4-5 | 0-0 | 0 | 0 | 0 | 1 | 16 | 2 | 1 | 0 | 0 | 33 |
| 23 | Jalen Hudson | g | 0-2 | 0-1 | 2-2 | 0 | 0 | 0 | 2 | 2 | 0 | 1 | 0 | 1 | 15 |
| 05 | Justin Robinson | | 1-5 | 0-1 | 3-5 | 0 | 0 | 0 | 1 | 5 | 6 | 0 | 1 | 2 | 24 |
| 11 | Devin Wilson | | 1-2 | 0-1 | 0-0 | 0 | 2 | 2 | 4 | 2 | 2 | 0 | 0 | 1 | 16 |
| 24 | Kerry Blackshear Jr. | | 4-6 | 0-0 | 2-3 | 1 | 5 | 6 | 3 | 10 | 1 | 1 | 0 | 2 | 32 |
| | Team | | | | | 1 | 0 | 1 | | | | | | | |
| | Totals | | 24-51 | 9-17 | 13-22 | 5 | 17 | 22 | 18 | 70 | 17 | 8 | 2 | 9 | 200 |

FG % 1st Half: 9-25 36.0% 2nd half: 15-26 57.7% Game: 24-51 47.1% 3FG % 1st Half: 3-9 33.3% 2nd half: 6-8 75.0% Game: 9-17 52.9% FT% 1st Half: 5-8 62.5% 2nd half: 8-14 57.1% Game: 13-22 59.1%

Officials: Bryan Kersey, Brian Dorsey, Pat Driscoll Technical fouls: Virginia-None. Virginia Tech-None Attendance: 6157 Virginia is ranked #4 in the AP Poll.

| Score by periods | 1st | 2nd | Total |
|------------------|-----|-----|-------|
| Virginia | 21 | 47 | 68 |
| Virginia Tech | 26 | 44 | 70 |

Last FG - VA 2nd-00:18, VT 2nd-02:10. Largest lead - VA by 4 1st-11:16, VT by 11 2nd-02:10. VA led for 11:24. VT led for 22:54. Game was tied for 05:42.



Score tied - 9 times. Lead changed - 8 times.



Official Basketball Box Score -- Game Totals -- Final Statistics NC State vs Virginia Tech 01/02/16 2:00 PM at Cassell Coliseum, Blacksburg, Va.



NC State 68 • 10-4, 0-1

| | | | Total | 3-Ptr | | Rel | bour | ıds | | | | | | | |
|----|-----------------|---|--------|--------|--------|-----|------|-----|----|----|---|----|-----|-----|-----|
| ## | Player | | FG-FGA | FG-FGA | FT-FTA | Off | Def | Tot | PF | TP | Α | TO | Blk | Stl | Min |
| 00 | Abdul-Malik Abu | f | 3-7 | 0-0 | 2-4 | 1 | 7 | 8 | 3 | 8 | 2 | 0 | 0 | 0 | 25 |
| 14 | Caleb Martin | f | 4-17 | 3-13 | 3-3 | 1 | 3 | 4 | 2 | 14 | 0 | 2 | 1 | 0 | 40- |
| 21 | BeeJay Anya | f | 1-4 | 0-0 | 4-10 | 7 | 5 | 12 | 4 | 6 | 1 | 0 | 5 | 0 | 33 |
| 12 | Anthony Barber | g | 7-21 | 2-6 | 5-6 | 0 | 7 | 7 | 2 | 21 | 2 | 3 | 0 | 0 | 45 |
| 24 | Maverick Rowan | g | 1-8 | 0-4 | 4-5 | 0 | 1 | 1 | 1 | 6 | 0 | 1 | 0 | 0 | 24 |
| 01 | Lennard Freeman | | 2-4 | 0-0 | 2-3 | 3 | 3 | 6 | 5 | 6 | 2 | 1 | 1 | 0 | 31 |
| 15 | Cody Martin | | 3-4 | 0-0 | 1-2 | 3 | 1 | 4 | 2 | 7 | 0 | 1 | 1 | 1 | 27 |
| | Team | | | | | 6 | 2 | 8 | | | | 2 | | | |
| | Totals | | 21-65 | 5-23 | 21-33 | 21 | 29 | 50 | 19 | 68 | 7 | 10 | 8 | 1 | 225 |

Virginia Tech 73 • 9-5, 1-0

| | | | Total | 3-Ptr | | Rel | ooun | ds | | | | | | | |
|----|----------------------|---|--------|--------|--------|-----|------|-----|----|----|---|----|-----|-----|-----|
| ## | Player | | FG-FGA | FG-FGA | FT-FTA | Off | Def | Tot | PF | TP | Α | TO | Blk | Stl | Min |
| 00 | Shane Henry | f | 0-3 | 0-0 | 0-4 | 0 | 4 | 4 | 2 | 0 | 0 | 0 | 2 | 0 | 17 |
| 32 | Zach LeDay | f | 2-6 | 0-1 | 5-6 | 5 | 7 | 12 | 4 | 9 | 1 | 0 | 3 | 1 | 41 |
| 04 | Seth Allen | g | 9-19 | 3-5 | 2-2 | 1 | 3 | 4 | 3 | 23 | 1 | 2 | 1 | 1 | 39 |
| 10 | Justin Bibbs | g | 0-5 | 0-3 | 2-2 | 0 | 2 | 2 | 2 | 2 | 0 | 0 | 0 | 0 | 30 |
| 23 | Jalen Hudson | g | 10-21 | 1-5 | 2-3 | 2 | 1 | 3 | 5 | 23 | 0 | 1 | 1 | 0 | 28 |
| 05 | Justin Robinson | | 3-5 | 0-1 | 0-0 | 1 | 2 | 3 | 2 | 6 | 1 | 0 | 0 | 0 | 20 |
| 11 | Devin Wilson | | 0-2 | 0-1 | 1-2 | 0 | 2 | 2 | 2 | 1 | 0 | 0 | 0 | 0 | 19 |
| 21 | Satchel Pierce | | 0-0 | 0-0 | 0-0 | 0 | 0 | 0 | 1 | 0 | 0 | 0 | 0 | 0 | 2 |
| 22 | Johnny Hamilton | | 0-0 | 0-0 | 0-0 | 0 | 1 | 1 | 0 | 0 | 0 | 0 | 0 | 0 | 5 |
| 24 | Kerry Blackshear Jr. | | 3-8 | 1-2 | 2-3 | 5 | 3 | 8 | 3 | 9 | 0 | 1 | 0 | 0 | 24 |
| | Team | | | | | 2 | 0 | 2 | | | | | | | |
| | Totals | | 27-69 | 5-18 | 14-22 | 16 | 25 | 41 | 24 | 73 | 3 | 4 | 7 | 2 | 225 |

FG % 1st Half: 10-32 31.3% 2nd half: 14-29 48.3% OT: 3-8 37.5% Game: 27-69 39.1% Deadball 3FG % 1st Half: 1-10 10.0% 2nd half: 4-7 57.1% OT: 0-1 0.0% Game: 5-18 27.8% Rebounds FT % 1st Half: 3-6 50.0% 2nd half: 5-7 71.4% OT: 6-9 66.7% Game: 14-22 63.6% 5.2

Officials: Mike Eades, Lamar Simpson, Bill McCarthy Technical fouls: NC State-None. Virginia Tech-None. Attendance: 4971

| Score by periods | 1st | 2nd | ОТ | Total |
|------------------|-----|-----|----|-------|
| NC State | 34 | 27 | 7 | 68 |
| Virginia Tech | 24 | 37 | 12 | 73 |

Last FG - ST OT-03:06, VT OT-01:23. Largest lead - ST by 16 1st-02:34, VT by 5 OT-00:13. ST led for 32:27. VT led for 07:23. Game was tied for 05:05.

| In Off 2nd Fast | Points | Paint | T/O | Chance Break | Bench | ST | 24 | 2 | 18 | 4 | 13 | VT | 36 | 15 | 20 | 10 | 16 |

Score tied - 8 times. Lead changed - 6 times.

Official Basketball Box Score -- Game Totals -- Final Statistics Virginia Tech vs Duke January 9, 2016 12:06 PM Cameron Indoor Stadium (Durham, N.C.)



Virginia Tech 58 · 10-6 (2-1)

| | | | | . Total . | 3-Ptr | | . Rel | ooung | ds, | | | | | | | |
|----|---------------------|-------|-------|-------------|---------|--------|-------|-------|------|-----|----|-----|-----|-----|-----|---------|
| ## | Player | | | FG-FGA | FG-FGA | FT-FTA | Off | Def | Tot | PF | TP | Α | TO | Blk | Stl | Min |
| 23 | Jalen Hudson | | g | 2-9 | 0-4 | 4-7 | 0 | 0 | 0 | 4 | 8 | - 1 | 3 | 0 | 0 | 23 |
| 10 | Justin Bibbs | | g | 1-4 | 0-2 | 1-2 | 0 | 4 | 4 | 2 | 3 | - 1 | 0 | 0 | 0 | 31 |
| 00 | Shane Henry | | f | 3-5 | 0-0 | 0-0 | 0 | 4 | 4 | 4 | 6 | 0 | 0 | 0 | 0 | 11 |
| 04 | Seth Allen | | g | 1-9 | 0-2 | 1-2 | 0 | 3 | 3 | 2 | 3 | 2 | 5 | - 1 | 0 | 30 |
| 32 | Zach LeDay | | f | 6-11 | 0-1 | 6-6 | 3 | 6 | 9 | 4 | 18 | 2 | - 1 | - 1 | 0 | 36 |
| 05 | Justin Robinson | | | 2-4 | 1-1 | 3-5 | 0 | 2 | 2 | 2 | 8 | 3 | 2 | 0 | 0 | 24 |
| 11 | Devin Wilson | | | 0-2 | 0-0 | 0-0 | 0 | 2 | 2 | - 1 | 0 | - 1 | 0 | 0 | 0 | 17 |
| 21 | Satchel Pierce | | | 0-0 | 0-0 | 0-0 | 0 | - 1 | - 1 | 0 | 0 | 0 | 0 | 0 | - 1 | 3 |
| 22 | Johnny Hamilton | | | 0-0 | 0-0 | 0-0 | 0 | 0 | 0 | 0 | 0 | 0 | 0 | 0 | 0 | 1 |
| 24 | Kerry Blackshear Jr | | | 6-12 | 0-2 | 0-0 | 2 | 3 | 5 | 5 | 12 | - 1 | 3 | 0 | - 1 | 24 |
| | Team | | | | | | 3 | 0 | 3 | | | | - 1 | | | |
| | Totals | | | 21-56 | 1-12 | 15-22 | 8 | 25 | 33 | 24 | 58 | 11 | 15 | 2 | 2 | 200 |
| F | G % 1st Half: 8-29 | 27.6% | 2nd l | Half: 13-27 | 7 48.1% | Game: | 21-5 | 6 37 | .5% | | | | | | D | eadball |
| 3F | G % 1st Half: 0-8 | 0.0% | 2nd l | Half: 1-4 | 25.0% | Game: | 1-12 | . 8 | 3% | | | | | | R | ebounds |
| 1 | FT % 1st Half: 7-9 | 77.8% | 2nd I | Half: 8-13 | 61.5% | Game: | 15-2 | 2 68 | 3.2% | | | | | | | 2 |

Duke 82 · 14-2 (3-0)

| | | | Total | . 3-Ptr | | . Rel | bound | ds . | | | | | | | |
|----|----------------------------|-------|-------------|---------|--------|-------|-------|------|-----|----|-----|-----|-----|-----|---------------|
| ## | Player | | FG-FGA | FG-FGA | FT-FTA | Off | Def | Tot | PF | TP | Α | TO | Blk | Stl | Min |
| 13 | Matt Jones | g | 5-10 | 3-5 | 0-0 | 0 | 2 | 2 | 2 | 13 | 2 | 2 | 0 | 3 | 34 |
| 14 | Brandon Ingram | f | 4-7 | 3-6 | 5-9 | - 1 | 8 | 9 | - 1 | 16 | 2 | 2 | 6 | - 1 | 37 |
| 40 | Marshall Plumlee | С | 6-7 | 0-0 | 9-10 | 3 | 7 | 10 | 1 | 21 | 0 | 0 | 2 | 0 | 32 |
| 12 | Derryck Thornton | g | 2-10 | 0-3 | 1-2 | - 1 | 4 | 5 | 3 | 5 | 7 | 5 | 0 | 0 | 30 |
| 03 | Grayson Allen | g | 6-14 | 2-7 | 2-4 | - 1 | 6 | 7 | 4 | 16 | 4 | 3 | 0 | 0 | 32 |
| 02 | Chase Jeter | - | 0-0 | 0-0 | 0-0 | - 1 | 0 | - 1 | 4 | 0 | 0 | 0 | 0 | 0 | 8 |
| 05 | Luke Kennard | | 4-8 | 1-2 | 2-2 | - 1 | 2 | 3 | 3 | 11 | - 1 | - 1 | 0 | 0 | 26 |
| 45 | Nick Pagliuca | | 0-1 | 0-1 | 0-0 | 0 | 0 | 0 | 0 | 0 | 0 | 0 | 0 | 0 | 1 |
| | Team | | | | | 2 | 3 | 5 | | | | | | | |
| | Totals | | 27-57 | 9-24 | 19-27 | 10 | 32 | 42 | 18 | 82 | 16 | 13 | 8 | 4 | 200 |
| | EG % 1et Half: 16-33 50.0% | and I | Half: 11.9: | 5 44 0% | Game: | 97.5 | 7 47 | 100 | | | | | | | , Jeadhall |

FG % 1st Half: 16-32 50.0% 2nd Half: 11-25 44.0% Game: 27-57 47.4% SFG % 1st Half: 8-17 47.1% 2nd Half: 1-7 14.3% Game: 9-24 37.5% FT % 1st Half: 10-13 76.9% 2nd Half: 9-14 64.3% Game: 19-27 70.4% Officials: Tim Clougherty, Jeffrey Anderson, Wally Rutecki Technical fouls: Virginia Tech-None. Duke-None. Attendance: 9,314 Notes: VT - Blackshear fouled out at 2:56 in 2nd

| Score by periods | 1st | 2nd | Total |
|------------------|-----|-----|-------|
| Virginia Tech | 23 | 35 | 58 |
| Duke | 50 | 32 | 82 |

Last FG - VT 2nd-00:39, DU 2nd-00:10 Largest lead - VT None, DU by 30 2nd-12:54 VT led for :00. DU led for 39:45. Game was tied for :15.

Score tied - 0 times. Lead changed - 0 times.



Official Basketball Box Score -- Game Totals -- Final Statistics Wake Forest vs Virginia Tech 01/13/16 9:00 PM at Cassell Coliseum, Blacksburg, Va.



Wake Forest 91 • 10-6, 1-3

| | | Total | 3-Ptr | | Reb | ooun | ıds | | | | | | | |
|----|------------------------|--------|--------|--------|-----|------|-----|----|----|----|----|-----|-----|-----|
| ## | Player | FG-FGA | FG-FGA | FT-FTA | Off | Def | Tot | PF | TP | Α | TO | Blk | Stl | Min |
| 02 | Devin Thomas f | 6-10 | 0-0 | 4-6 | 4 | 7 | 11 | 4 | 16 | 4 | 1 | 4 | 0 | 34 |
| 44 | Dinos Mitoglou f | 5-11 | 3-9 | 1-2 | 1 | 4 | 5 | 4 | 14 | 0 | 2 | 0 | 2 | 32 |
| 00 | Codi Miller-McIntyre g | 8-11 | 3-3 | 3-5 | 2 | 2 | 4 | 4 | 22 | 5 | 2 | 0 | 0 | 32 |
| 10 | Mitchell Wilbekin g | 5-10 | 3-5 | 0-0 | 0 | 1 | 1 | 3 | 13 | 4 | 1 | 0 | 0 | 36 |
| 13 | Bryant Crawford g | 4-7 | 1-3 | 4-5 | 0 | 4 | 4 | 3 | 13 | 3 | 5 | 0 | 1 | 30 |
| 04 | Doral Moore | 0-0 | 0-0 | 0-0 | 0 | 0 | 0 | 1 | 0 | 0 | 0 | 0 | 0 | 1 |
| 11 | Greg McClinton | 0-0 | 0-0 | 0-0 | 0 | 1 | 1 | 0 | 0 | 0 | 0 | 0 | 0 | 5 |
| 20 | John Collins | 1-1 | 0-0 | 0-0 | 0 | 0 | 0 | 0 | 2 | 0 | 0 | 0 | 0 | 5 |
| 23 | Rondale Watson | 4-4 | 3-3 | 0-0 | 0 | 1 | 1 | 4 | 11 | 1 | 1 | 0 | 1 | 16 |
| 25 | Cornelius Hudson | 0-2 | 0-1 | 0-0 | 1 | 3 | 4 | 2 | 0 | 0 | 3 | 0 | 0 | 9 |
| | Team | | | | 0 | 0 | 0 | | | | 1 | | | |
| | Totals | 33-56 | 13-24 | 12-18 | R | 23 | 31 | 25 | 91 | 17 | 16 | 4 | 4 | 200 |

FG % 1st Half: 15-29 51.7% 2nd half: 18-27 65.7% Game: 33-56 58.9% 3FG % 1st Half: 3-10 30.0% 2nd half: 10-14 71.4% Game: 13-24 54.2% FT % 1st Half: 5-6 83.3% 2nd half: 7-12 58.3% Game: 12-18 65.7%

Virginia Tech 93 • 11-6, 3-1

| | | | Total | 3-Ptr | | Reb | our | ıds ˌ | | | | | | | |
|----|----------------------|---|--------|--------|--------|-----|-----|-------|----|----|----|----|-----|-----|-----|
| ## | Player | | FG-FGA | FG-FGA | FT-FTA | Off | Def | Tot | PF | TP | Α | TO | Blk | Stl | Min |
| 00 | Shane Henry | f | 2-2 | 0-0 | 0-0 | 0 | 3 | 3 | 0 | 4 | 0 | 0 | 0 | 0 | 11 |
| 32 | Zach LeDay | f | 6-10 | 4-4 | 4-5 | 0 | 3 | 3 | 3 | 20 | 4 | 2 | 0 | 0 | 27 |
| 04 | Seth Allen | g | 2-7 | 0-3 | 2-3 | 0 | 1 | 1 | 2 | 6 | 4 | 1 | 0 | 0 | 32 |
| 10 | Justin Bibbs | g | 12-18 | 3-7 | 5-5 | 1 | 1 | 2 | 1 | 32 | 2 | 1 | 0 | 3 | 38 |
| 23 | Jalen Hudson | g | 0-3 | 0-1 | 2-2 | 0 | 1 | 1 | 2 | 2 | 1 | 1 | 0 | 0 | 16 |
| 05 | Justin Robinson | | 3-9 | 1-2 | 10-12 | 0 | 4 | 4 | 2 | 17 | 2 | 1 | 1 | 0 | 34 |
| 11 | Devin Wilson | | 0-1 | 0-0 | 0-0 | 0 | 0 | 0 | 1 | 0 | 0 | 0 | 0 | 3 | 14 |
| 21 | Satchel Pierce | | 2-4 | 0-0 | 2-2 | 4 | 0 | 4 | 3 | 6 | 1 | 0 | 0 | 1 | 15 |
| 24 | Kerry Blackshear Jr. | | 1-2 | 0-1 | 4-6 | 1 | 2 | 3 | 4 | 6 | 0 | 0 | 0 | 1 | 13 |
| | Team | | | | | 1 | 0 | 1 | | | | | | | |
| | Totals | | 28-56 | 8-18 | 29-35 | 7 | 15 | 22 | 18 | 93 | 14 | 6 | 1 | 8 | 200 |

FG % 1st Half: 15-29 51.7% 2nd half: 13-27 48.1% Game: 28-56 50.0% 3F6 % 1st Half: 4-10 40.0% 2nd half: 4-8 50.0% Game: 8-18 44.4% FT% 1st Half: 11-12 91.7% 2nd half: 18-23 78.3% Game: 29-38 8.2%

Officials: Joe Lindsay, Brian O'Connell, Louie Andrakakos Technical fouls: Wake Forest-Bryant Crawford. Virginia Tech-Justin Robinson. Attendance: 4985 Flagrant 1 foul on WF #44 - 12:45 2nd Half

| Score by periods | 1st | 2nd | Total |
|------------------|-----|-----|-------|
| Wake Forest | 38 | 53 | 91 |
| Virginia Tech | 45 | 48 | 93 |

Last FG - WF 2nd-00:07, VT 2nd-01:06. Largest lead - WF by 3 1st-19:38, VT by 10 1st-04:28. WF led for 03:15. VT led for 34:54. Game was tied for 01:51.

| Points WF VT | In Paint 34 34 | Off T/O 7 24 | 2nd Chance 9 11 | Fast Break 7 6 | Bench 13 29 |
|--------------------|-------------------------|-----------------------|--------------------------|-------------------------|-------------------|
| VI | 34 | 24 | 11 | 6 | 29 |

Score tied - 5 times. Lead changed - 7 times.

Official Basketball Box Score -- Game Totals -- Final Statistics Virginia Tech vs Notre Dame 1/20/16 7 PM at Notre Dame, Ind. - Purcell Pavilion

Virginia Tech 81 • 12-7, 4-2

| | | | Total | 3-Ptr | | Rel | ooun | ıds į | | | | | | | |
|----|----------------------|---|--------|--------|--------|-----|------|-------|----|----|----|----|-----|-----|-----|
| ## | Player | | FG-FGA | FG-FGA | FT-FTA | Off | Def | Tot | PF | TP | Α | TO | Blk | Stl | Min |
| 00 | Shane Henry | f | 4-4 | 0-0 | 3-7 | 1 | 2 | 3 | 4 | 11 | 0 | 1 | 1 | 0 | 20 |
| 32 | Zach LeDay | f | 7-11 | 2-2 | 6-7 | 0 | 2 | 2 | 4 | 22 | 1 | 1 | 0 | 0 | 32 |
| 04 | Seth Allen | g | 5-14 | 1-5 | 9-11 | 0 | 2 | 2 | 2 | 20 | 8 | 3 | 0 | 1 | 30 |
| 10 | Justin Bibbs | g | 5-10 | 2-6 | 0-0 | 0 | 3 | 3 | 1 | 12 | 1 | 0 | 0 | 0 | 39 |
| 23 | Jalen Hudson | g | 4-11 | 1-2 | 0-0 | 1 | 6 | 7 | 2 | 9 | 1 | 1 | 0 | 1 | 32 |
| 05 | Justin Robinson | | 1-3 | 1-3 | 0-0 | 0 | 2 | 2 | 3 | 3 | 2 | 1 | 0 | 1 | 16 |
| 11 | Devin Wilson | | 0-0 | 0-0 | 0-0 | 0 | 0 | 0 | 2 | 0 | 0 | 2 | 0 | 0 | 11 |
| 21 | Satchel Pierce | | 0-0 | 0-0 | 0-0 | 0 | 1 | 1 | 1 | 0 | 0 | 0 | 0 | 0 | 1 |
| 24 | Kerry Blackshear Jr. | | 1-1 | 0-0 | 2-2 | 2 | 1 | 3 | 5 | 4 | 1 | 1 | 1 | 1 | 19 |
| | Team | | | | | 2 | 2 | 4 | | | | 1 | | | |
| | Totals | | 27-54 | 7-18 | 20-27 | 6 | 21 | 27 | 24 | 81 | 14 | 11 | 2 | 4 | 200 |

FG % 1st Half: 16-29 55.2% 2nd half: 11-25 44.0% Game: 27-54 50.0% 3FG % 1st Half: 4-11 36.4% 2nd half: 3-7 42.9% Game: 7-18 38.9% FT % 1st Half: 9-13 69.2% 2nd half: 11-14 78.6% Game: 20-27 74.1%

Notre Dame 83 • 13-5, 4-2 Total _ 3-Ptr

| | | lotai | 3-Ptr | | . Kei | our | ias , | | | | | | | |
|----|---------------------|--------|--------|--------|-------|-----|-------|----|----|----|----|-----|-----|-----|
| ## | Player | FG-FGA | FG-FGA | FT-FTA | Off | Def | Tot | PF | TP | Α | TO | Blk | Stl | Min |
| 03 | V.J. Beachem f | 3-9 | 2-5 | 0-2 | 1 | 2 | 3 | 3 | 8 | 0 | 0 | 0 | 1 | 29 |
| 04 | Matt Ryan f | 1-4 | 1-4 | 1-2 | 0 | 2 | 2 | 2 | 4 | 0 | 0 | 0 | 0 | 12 |
| 30 | Zach Auguste f | 8-11 | 0-0 | 6-10 | 6 | 9 | 15 | 4 | 22 | 1 | 2 | 1 | 0 | 34 |
| 11 | Demetrius Jackson g | 7-11 | 1-2 | 3-3 | 1 | 1 | 2 | 3 | 18 | 4 | 2 | 0 | 2 | 37 |
| 32 | Steve Vasturia g | 4-11 | 1-4 | 5-5 | 0 | 2 | 2 | 2 | 14 | 5 | 2 | 1 | 0 | 40- |
| 00 | Rex Pflueger | 1-3 | 0-2 | 0-0 | 2 | 1 | 3 | 2 | 2 | 0 | 0 | 0 | 2 | 18 |
| 01 | Austin Torres | 0-0 | 0-0 | 0-0 | 0 | 0 | 0 | 0 | 0 | 0 | 0 | 0 | 0 | 1 |
| 05 | Matt Farrell | 0-0 | 0-0 | 0-0 | 0 | 0 | 0 | 0 | 0 | 0 | 0 | 0 | 0 | 2 |
| 35 | Bonzie Colson | 5-8 | 0-0 | 5-6 | 0 | 5 | 5 | 4 | 15 | 0 | 3 | 1 | 0 | 27 |
| | Team | | | | 0 | 3 | 3 | | | | | | | |
| | Totals | 29-57 | 5-17 | 20-28 | 10 | 25 | 35 | 20 | 83 | 10 | 9 | 3 | 5 | 200 |
| | | | | | | | | | | | | | | |

FG % 1st Half: 12-26 46.2% 2nd half: 17-31 54.8% Game: 29-57 50.9% 3FG % 1st Half: 4-11 36.4% 2nd half: 1-6 16.7% Game: 5-17 29.4% FT % 1st Half: 9-12 75.0% 2nd half: 11-16 68.8% Game: 20-28 71.4%

Officials: Roger Ayers, Jeffery Anderson, James Breeding Technical fouls: Virginia Tech-None. Notre Dame-None. Attendance: 7888

| Score by periods | 1st | 2nd | Total |
|------------------|-----|-----|-------|
| Virginia Tech | 45 | 36 | 81 |
| Notre Dame | 37 | 46 | 83 |

Last FG - VT 2nd-00:41, ND 2nd-00:57. Largest lead - VT by 9 1st-00:40, ND by 4 2nd-01:38. VT led for 25:36. ND led for 08:42. Game was tied for 05:42.

Score tied - 10 times. Lead changed - 14 times.

Official Basketball Box Score -- Game Totals -- Final Statistics Virginia Tech vs Georgia Tech 1/16/16 12 p.m. at McCamish Pavilion, Atlanta, Ga.

Virginia Tech 78 • 12-6, 4-1 ACC

| | | | Total | 3-Ptr | | Rel | bour | ıds | | | | | | | |
|----|----------------------|---|--------|--------|--------|-----|------|-----|----|----|----|----|-----|-----|-----|
| ## | Player | | FG-FGA | FG-FGA | FT-FTA | Off | Def | Tot | PF | TP | Α | TO | Blk | Stl | Min |
| 00 | Henry,Shane | f | 1-1 | 0-0 | 0-0 | 0 | 2 | 2 | 3 | 2 | 0 | 1 | 0 | 0 | 9 |
| 32 | LeDay,Zach | f | 7-15 | 1-4 | 6-8 | 1 | 6 | 7 | 1 | 21 | 0 | 2 | 4 | 0 | 33 |
| 04 | Allen,Seth | g | 1-4 | 0-1 | 11-13 | 0 | 2 | 2 | 3 | 13 | 4 | 5 | 1 | 2 | 26 |
| 10 | Bibbs, Justin | g | 2-8 | 2-5 | 2-2 | 0 | 5 | 5 | 2 | 8 | 1 | 0 | 0 | 0 | 33 |
| 23 | Hudson, Jalen | g | 3-6 | 1-1 | 0-2 | 0 | 1 | 1 | 0 | 7 | 2 | 0 | 0 | 0 | 21 |
| 05 | Robinson, Justin | | 4-7 | 0-1 | 1-2 | 0 | 2 | 2 | 2 | 9 | 4 | 1 | 0 | 1 | 23 |
| 11 | Wilson, Devin | | 1-1 | 0-0 | 2-2 | 0 | 0 | 0 | 1 | 4 | 1 | 1 | 0 | 1 | 24 |
| 21 | Pierce,Satchel | | 2-3 | 0-0 | 0-0 | 0 | 3 | 3 | 4 | 4 | 0 | 1 | 0 | 0 | 6 |
| 24 | Blackshear Jr, Kerry | | 2-6 | 0-0 | 6-7 | 4 | 2 | 6 | 3 | 10 | 0 | 2 | 0 | 1 | 25 |
| | Team | | | | | 0 | 3 | 3 | | | | 1 | | | |
| | Totals | | 23-51 | 4-12 | 28-36 | 5 | 26 | 31 | 19 | 78 | 12 | 14 | 5 | 5 | 200 |

Georgia Tech 77 • 11-7, 1-4 ACC

| | | | Total | 3-Ptr | | . Rel | our | ıds ˌ | | | | | | | |
|----|----------------------|---|--------|--------|--------|-------|-----|-------|----|----|----|----|-----|-----|-----|
| ## | Player | | FG-FGA | FG-FGA | FT-FTA | Off | Def | Tot | PF | TP | Α | TO | Blk | Stl | Min |
| 00 | Mitchell, Charles | f | 3-8 | 0-0 | 0-2 | 3 | 2 | 5 | 5 | 6 | 3 | 2 | 1 | 1 | 23 |
| 12 | Stephens, Quinton | f | 1-3 | 0-2 | 2-2 | 1 | 2 | 3 | 2 | 4 | 1 | 0 | 1 | 0 | 13 |
| 33 | White, James | f | 1-3 | 0-0 | 0-2 | 0 | 5 | 5 | 3 | 2 | 0 | 0 | 3 | 0 | 19 |
| 02 | Smith, Adam | 9 | 2-13 | 1-7 | 0-0 | 0 | 1 | 1 | 3 | 5 | 3 | 0 | 0 | 0 | 31 |
| 03 | Georges-Hunt, Marcus | 9 | 11-18 | 2-4 | 3-4 | 1 | 3 | 4 | 2 | 27 | 2 | 4 | 0 | 0 | 34 |
| 01 | Jackson, Tadric | - | 3-5 | 1-2 | 0-0 | 0 | 2 | 2 | 1 | 7 | 1 | 2 | 0 | 0 | 14 |
| 10 | Jorgenson, Travis | | 1-1 | 0-0 | 0-0 | 0 | 3 | 3 | 2 | 2 | 4 | 0 | 0 | 1 | 13 |
| 11 | Heath, Josh | - | 1-2 | 0-0 | 1-2 | 0 | 0 | 0 | 2 | 3 | 2 | 3 | 0 | 0 | 15 |
| 32 | Jacobs, Nick | | 7-11 | 0-0 | 1-2 | 2 | 5 | 7 | 2 | 15 | 0 | 2 | 1 | 1 | 21 |
| 44 | Lammers, Ben | - | 2-2 | 0-0 | 2-2 | 2 | 4 | 6 | 3 | 6 | 0 | 0 | 4 | 0 | 17 |
| | Team | | | | | 1 | 1 | 2 | | | | | | | |
| | Totals | Т | 32-66 | 4-15 | 9-16 | 10 | 28 | 38 | 25 | 77 | 16 | 13 | 10 | 3 | 200 |

FG % 1st Half: 17-34 50.0% 2nd half: 15-32 46.9% Game: 32-66 48.5% 3FG % 1st Half: 3-7 42.9% 2nd half: 1-8 12.5% Game: 4-15 26.7% FT % 1st Half: 6-7 85.7% 2nd half: 3-9 33.3% Game: 9-16 56.7%

Officials: Bryan Kersey, Jamie Luckie, William Humes Technical fouls: Virginia Tech-None. Georgia Tech-None. Attendance: 6470

| Score by periods | 1st | 2nd | Total |
|------------------|-----|-----|-------|
| Virginia Tech | 33 | 45 | 78 |
| Georgia Tech | 43 | 34 | 77 |

Last FG - VT 2nd-00:58, GT 2nd-00:30. Largest lead - VT by 2 2nd-00:58, GT by 15 1st-08:40. VT led for 00:08. GT led for 37:37. Game was tied for 02:15.



Official Basketball Box Score -- Game Totals -- Final Statistics North Carolina vs Virginia Tech 01/24/16 3:00 PM at Cassell Coliseum, Blacksburg, Va.



North Carolina 75 • 18-2, 7-0

| | | Total | 3-Ptr | | Rel | bour | ıds | | | | | | | |
|----|----------------|--------|--------|--------|-----|------|-----|----|----|----|----|-----|-----|-----|
| ## | Player | FG-FGA | FG-FGA | FT-FTA | Off | Def | Tot | PF | TP | Α | TO | Blk | Stl | Min |
| 03 | Kennedy Meeks | 2-5 | 0-0 | 3-4 | 3 | 2 | 5 | 4 | 7 | 0 | 0 | 3 | 1 | 20 |
| 11 | Brice Johnson | 8-15 | 0-0 | 3-5 | 6 | 11 | 17 | 2 | 19 | 0 | 2 | 3 | 3 | 28 |
| 44 | Justin Jackson | 4-11 | 0-3 | 1-3 | 1 | 2 | 3 | 5 | 9 | 3 | 1 | 0 | 0 | 24 |
| 02 | Joel Berry II | 5-17 | 3-11 | 0-0 | 0 | 2 | 2 | 1 | 13 | 3 | 0 | 0 | 3 | 33 |
| 05 | Marcus Paige | 2-10 | 0-5 | 3-4 | 1 | 1 | 2 | 1 | 7 | 7 | 2 | 0 | 3 | 34 |
| 00 | Nate Britt | 3-6 | 0-2 | 2-3 | 2 | 1 | 3 | 3 | 8 | 0 | 1 | 0 | 0 | 12 |
| 01 | Theo Pinson | 1-5 | 0-2 | 2-2 | 2 | 2 | 4 | 2 | 4 | 0 | 0 | 0 | 0 | 19 |
| 04 | Isaiah Hicks | 3-4 | 0-0 | 0-0 | 2 | 3 | 5 | 4 | 6 | 0 | 0 | 0 | 0 | 17 |
| 24 | Kenny Williams | 0-0 | 0-0 | 0-0 | 0 | 0 | 0 | 0 | 0 | 0 | 0 | 0 | 0 | 2 |
| 32 | Luke Maye | 0-1 | 0-0 | 2-4 | 2 | 3 | 5 | 2 | 2 | 0 | 1 | 0 | 1 | 11 |
| | Team | | | | 1 | 1 | 2 | | | | | | | |
| | Totals | 28-74 | 3-23 | 16-25 | 20 | 28 | 48 | 24 | 75 | 13 | 7 | 6 | 11 | 200 |

FG % 1st Half: 15-41 36.6% 2nd half: 13-33 39.4% Game: 28-74 37.8% G3F % 1st Half: 1-12 8.3% 2nd half: 2-11 18.2% Game: 3-23 13.0% FT % 1st Half: 8-13 61.5% 2nd half: 8-12 66.7% Game: 16-25 64.0%

Virginia Tech 70 • 12-8, 4-3

| | | | Total | 3-Ptr | | Rel | ooun | ıds ˌ | | | | | | | |
|----|----------------------|---|--------|--------|--------|-----|------|-------|----|----|----|----|-----|-----|-----|
| ## | Player | | FG-FGA | FG-FGA | FT-FTA | Off | Def | Tot | PF | TP | Α | TO | Blk | Stl | Min |
| 00 | Shane Henry | f | 1-1 | 0-0 | 0-0 | 0 | 0 | 0 | 0 | 2 | 0 | 0 | 1 | 0 | 6 |
| 32 | Zach LeDay | f | 3-8 | 2-3 | 9-11 | 1 | 3 | 4 | 4 | 17 | 2 | 4 | 3 | 0 | 34 |
| 04 | Seth Allen | g | 2-11 | 1-5 | 6-8 | 1 | 4 | 5 | 2 | 11 | 4 | 4 | 0 | 2 | 34 |
| 10 | Justin Bibbs | g | 2-5 | 1-4 | 1-1 | 0 | 3 | 3 | 4 | 6 | 0 | 1 | 0 | 0 | 20 |
| 23 | Jalen Hudson | g | 6-16 | 2-5 | 0-0 | 0 | 4 | 4 | 3 | 14 | 0 | 3 | 0 | 0 | 32 |
| 05 | Justin Robinson | | 0-2 | 0-1 | 1-2 | 0 | 0 | 0 | 2 | 1 | 2 | 1 | 0 | 0 | 13 |
| 11 | Devin Wilson | | 2-3 | 1-1 | 0-1 | 0 | 3 | 3 | 2 | 5 | 3 | 1 | 0 | 2 | 22 |
| 21 | Satchel Pierce | | 0-0 | 0-0 | 2-2 | 0 | 1 | 1 | 1 | 2 | 0 | 0 | 0 | 0 | 12 |
| 24 | Kerry Blackshear Jr. | | 4-4 | 1-1 | 3-7 | 0 | 4 | 4 | 2 | 12 | 0 | 0 | 1 | 0 | 27 |
| | Team | | | | | 4 | 5 | 9 | | | | | | | |
| | Totals | | 20-50 | 8-20 | 22-32 | 6 | 27 | 33 | 20 | 70 | 11 | 14 | 5 | 4 | 200 |

FG % 1st Half: 8-25 32.0% 2nd half: 12-25 48.0% Game: 20-50 40.0% 3FG % 1st Half: 5-10 50.0% 2nd half: 3-10 30.0% Game: 8-20 40.0% FT % 1st Half: 13-20 65.0% 2nd half: 9-12 75.0% Game: 22-32 68.8%

Officials: Tim Nestor, Sean Hull, Brian O'Connell Technical fouls: North Carolina-None. Virginia Tech-None. Attendance: 9567

| Score by periods | 1st | 2nd | Total |
|------------------|-----|-----|-------|
| North Carolina | 39 | 36 | 75 |
| Virginia Tech | 34 | 36 | 70 |

| In Off 2nd Fast | Points | Paint | T/O | Chance Break Bench | NC | 42 | 19 | 18 | 11 | 20 | VT | 24 | 8 | 11 | 6 | 20 |

Last FG - NC 2nd-01:11, VT 2nd-04:05. Largest lead - NC by 20 1st-05:48, VT by 2 2nd-08:05. NC led for 37:13. VT led for 00:23. Game was tied for 02:24. Score tied - 3 times. Lead changed - 2 times.



Official Basketball Box Score -- Game Totals -- Final Statistics Louisville vs Virginia Tech 01/27/16 8:00 PM at Cassell Coliseum, Blacksburg, Va.



Louisville 91 • 17-3, 6-1

| | | | Total | . 3-Ptr | | Rei | Dour | ias . | | | | | | | |
|----|------------------|---|--------|---------|--------|-----|------|-------|----|----|----|----|-----|-----|-----|
| ## | Player | | FG-FGA | FG-FGA | FT-FTA | Off | Def | Tot | PF | TP | Α | TO | Blk | Stl | Min |
| 10 | Jaylen Johnson | f | 5-9 | 1-1 | 0-1 | 2 | 7 | 9 | 2 | 11 | 3 | 1 | 1 | 0 | 29 |
| 32 | Chinanu Onuaku | f | 4-4 | 0-0 | 1-1 | 1 | 4 | 5 | 5 | 9 | 0 | 3 | 2 | 0 | 14 |
| 00 | Damion Lee | g | 6-8 | 6-7 | 11-12 | 0 | 5 | 5 | 2 | 29 | 6 | 5 | 0 | 1 | 40 |
| 02 | Quentin Snider | g | 1-8 | 1-3 | 2-2 | 0 | 1 | 1 | 2 | 5 | 5 | 2 | 0 | 0 | 34 |
| 03 | Trey Lewis | g | 6-14 | 4-7 | 6-6 | 2 | 3 | 5 | 2 | 22 | 1 | 1 | 0 | 0 | 32 |
| 05 | Matz Stockman | | 2-2 | 0-0 | 0-2 | 1 | 0 | 1 | 1 | 4 | 0 | 0 | 1 | 0 | 9 |
| 13 | Ray Spalding | | 0-0 | 0-0 | 4-6 | 0 | 2 | 2 | 4 | 4 | 1 | 0 | 0 | 0 | 11 |
| 14 | Anas Mahmoud | | 2-5 | 0-0 | 0-0 | 0 | 0 | 0 | 5 | 4 | 0 | 0 | 3 | 0 | 15 |
| 23 | David Levitch | | 0-0 | 0-0 | 0-0 | 0 | 0 | 0 | 0 | 0 | 1 | 0 | 0 | 0 | 2 |
| 45 | Donovan Mitchell | | 1-2 | 0-0 | 1-4 | 1 | 0 | 1 | 3 | 3 | 2 | 3 | 0 | 1 | 14 |
| | Team | | | | | 1 | 1 | 2 | | | | | | | |
| | Totals | | 27-52 | 12-18 | 25-34 | 8 | 23 | 31 | 26 | 91 | 19 | 15 | 7 | 2 | 200 |

FG % 1st Half: 14-30 46.7% 2nd half: 13-22 59.1% Game: 27-52 51.9% 3FG % 1st Half: 5-8 62.5% 2nd half: 7-10 70.0% Game: 12-18 66.7% FT% 1st Half: 5-8 62.5% 2nd half: 20-26 76.9% Game: 25-34 73.6%

Virginia Tech 83 • 12-9, 4-4

| | | | Total | 3-Ptr | | Reb | ooun | ds | | | | | | | |
|----|----------------------|---|--------|--------|--------|-----|------|-----|----|----|---|----|-----|-----|-----|
| ## | Player | | FG-FGA | FG-FGA | FT-FTA | Off | Def | Tot | PF | TP | Α | то | Blk | Stl | Min |
| 00 | Shane Henry | f | 0-2 | 0-0 | 0-0 | 0 | 3 | 3 | 4 | 0 | 0 | 0 | 0 | 1 | 18 |
| 32 | Zach LeDay | f | 6-11 | 0-1 | 8-8 | 1 | 2 | 3 | 4 | 20 | 1 | 1 | 2 | 1 | 38 |
| 04 | Seth Allen | g | 6-13 | 1-7 | 13-14 | 0 | 4 | 4 | 3 | 26 | 2 | 4 | 0 | 1 | 30 |
| 10 | Justin Bibbs | g | 4-7 | 2-4 | 0-0 | 0 | 2 | 2 | 4 | 10 | 1 | 2 | 0 | 0 | 24 |
| 23 | Jalen Hudson | g | 7-14 | 1-2 | 12-14 | 2 | 5 | 7 | 3 | 27 | 1 | 2 | 0 | 0 | 37 |
| 05 | Justin Robinson | | 0-2 | 0-1 | 0-0 | 0 | 0 | 0 | 1 | 0 | 2 | 1 | 0 | 0 | 16 |
| 11 | Devin Wilson | | 0-0 | 0-0 | 0-0 | 1 | 0 | 1 | 3 | 0 | 0 | 0 | 0 | 0 | 14 |
| 22 | Johnny Hamilton | | 0-2 | 0-0 | 0-2 | 2 | 2 | 4 | 1 | 0 | 0 | 0 | 0 | 0 | 9 |
| 24 | Kerry Blackshear Jr. | | 0-0 | 0-0 | 0-0 | 0 | 0 | 0 | 5 | 0 | 0 | 0 | 0 | 0 | 14 |
| | Team | | | | | 2 | 2 | 4 | | | | 2 | | | |
| | Totals | | 23-51 | 4-15 | 33-38 | 8 | 20 | 28 | 28 | 83 | 7 | 12 | 2 | 3 | 200 |

FG % 1st Half: 8-22 36.4% 2nd half: 15-29 51.7% Game: 23-51 45.1% 3FG % 1st Half: 1-6 16.7% 2nd half: 3-9 33.3% Game: 4-15 26.7% FT % 1st Half: 17-18 94.4% 2nd half: 16-20 80.0% Game: 33-38 86.8%

Officials: Brian Dorsey, Jerry Heater, Michael Roberts Technical fouls: Louisville-None. Virginia Tech-None. Attendance: 7084

| Score by periods | 1st | 2nd | Total |
|------------------|-----|-----|-------|
| Louisville | 38 | 53 | 91 |
| Virginia Tech | 34 | 49 | 83 |

Last FG - LOU 2nd-01:29, VT 2nd-00:19. Largest lead - LOU by 11 2nd-02:57, VT by 8 1st-10:44. LOU led for 28:43. VT led for 09:20. Game was tied for 01:56.

| | In | Off | 2nd | Fast | |
|--------|-------|-----|--------|-------|-------|
| Points | Paint | T/O | Chance | Break | Bench |
| LOU | 28 | 8 | 9 | 4 | 15 |
| VT | 30 | 11 | 6 | 6 | 0 |
| | | | | | |

Official Basketball Box Score -- Game Totals -- Final Statistics Virginia Tech vs Syracuse 2/2/16 8:06 p.m. at Carrier Dome, Syracuse, N.Y.

Virginia Tech 60 • (12-11) (4-6)

| | | Total | 3-Ptr | Rebounds | | | | | | | | | | |
|----|----------------------|--------|--------|----------|-----|-----|-----|----|----|----|----|-----|-----|-----|
| ## | Player | FG-FGA | FG-FGA | FT-FTA | Off | Def | Tot | PF | TP | Α | TO | Blk | Stl | Min |
| 32 | Zach LeDay f | 6-11 | 0-1 | 1-2 | 3 | 5 | 8 | 3 | 13 | 2 | 3 | 0 | 2 | 35 |
| 04 | Seth Allen g | 4-12 | 2-6 | 1-2 | 0 | 4 | 4 | 2 | 11 | 4 | 4 | 0 | 1 | 39 |
| 10 | Justin Bibbs g | 6-16 | 3-10 | 1-2 | 1 | 10 | 11 | 3 | 16 | 3 | 3 | 0 | 1 | 43 |
| 11 | Devin Wilson g | 1-1 | 1-1 | 0-0 | 0 | 0 | 0 | 4 | 3 | 2 | 3 | 0 | 1 | 27 |
| 23 | Jalen Hudson g | 0-7 | 0-4 | 2-2 | 0 | 0 | 0 | 3 | 2 | 0 | 1 | 0 | 0 | 18 |
| 05 | Justin Robinson | 2-5 | 1-2 | 2-4 | 2 | 2 | 4 | 3 | 7 | 1 | 0 | 0 | 1 | 32 |
| 21 | Satchel Pierce | 0-1 | 0-0 | 0-0 | 0 | 0 | 0 | 2 | 0 | 2 | 0 | 0 | 1 | 9 |
| 24 | Kerry Blackshear Jr. | 4-5 | 0-0 | 0-1 | 1 | 3 | 4 | 4 | 8 | 2 | 0 | 2 | 0 | 21 |
| 33 | Matt Galloway | 0-0 | 0-0 | 0-0 | 0 | 0 | 0 | 0 | 0 | 0 | 0 | 0 | 0 | 1 |
| | Team | | | | 4 | 2 | 6 | | | | | | | |
| | Totals | 23-58 | 7-24 | 7-13 | 11 | 26 | 37 | 24 | 60 | 16 | 14 | 2 | 7 | 225 |
| | | | | | | | | | | | | | | |

FG % 1st Half: 11-22 50.0% 2nd half: 10-29 34.5% 0T: 2-7 28.6% Game: 23-58 39.7% Deadball 3FG % 1st Half: 5-11 45.5% 2nd half: 2-10 20.0% 0T: 0-3 0.0% Game: 7-24 29.2% Rebound FT % 1st Half: 3-6 50.0% 2nd half: 4-6 65.7% 0T: 0-1 0.0% Game: 7-13 53.8% 1

Rebounds

| ## | Player | FG-FGA | FG-FGA | FT-FTA | Off | Def | Tot | PF | TP | Α | TO | Blk | Stl | Min |
|----|----------------------|--------|--------|--------|-----|-----|-----|----|----|----|----|-----|-----|-----|
| 21 | Tyler Roberson f | 4-6 | 0-0 | 4-8 | 6 | 9 | 15 | 2 | 12 | 1 | 3 | 1 | 0 | 41 |
| 23 | Malachi Richardson f | 4-13 | 3-8 | 2-3 | 0 | 3 | 3 | 2 | 13 | 4 | 2 | 0 | 0 | 42 |
| 32 | DaJuan Coleman c | 0-2 | 0-0 | 3-4 | 2 | 4 | 6 | 1 | 3 | 0 | 0 | 1 | 0 | 16 |
| 00 | Michael Gbinije g | 6-13 | 2-6 | 3-4 | 1 | 2 | 3 | 4 | 17 | 3 | 3 | 2 | 0 | 43 |
| 10 | Trevor Cooney g | 2-10 | 2-8 | 3-7 | 1 | 2 | 3 | 1 | 9 | 3 | 1 | 0 | 3 | 45 |
| 01 | Franklin Howard | 0-1 | 0-0 | 1-2 | 0 | 1 | 1 | 1 | 1 | 0 | 2 | 1 | 1 | 9 |
| 20 | Tyler Lydon | 4-7 | 1-2 | 4-4 | 3 | 3 | 6 | 5 | 13 | 0 | 2 | 0 | 0 | 29 |
| | Team | | | | 2 | 5 | 7 | | | | 1 | | | |
| | Totals | 20-52 | 8-24 | 20-32 | 15 | 29 | 44 | 16 | 68 | 11 | 14 | 5 | 4 | 225 |

FG % 1st Half: 8-27 29.6% 2nd half: 8-19 42.1% OT: 4-6 66.7% Game: 20-52 38.5% Deadball 3FG % 1st Half: 2-14 44.3% 2nd half: 4-8 50.0% OT: 2-2 100.0 Game: 8-24 33.3% Rebound FT % 1st Half: 6-11 54.5% 2nd half: 12-17 70.6% OT: 2-4 50.0% Game: 20-32 62.5% 3

Officials: Bryan Kersey, Lamar Simpson, John Gaffney Technical fouls: Virginia Tech-None. Syracuse-None. Attendance: 21409

| Score by periods | 1 | 1st | 2nd | ОТ | Total |
|------------------|---|-----|-----|----|-------|
| Virginia Tech | | 30 | 26 | 4 | 60 |
| Syracuse | | 24 | 32 | 12 | 68 |

Official Basketball Box Score -- Game Totals -- Final Statistics Virginia Tech vs Pitt 1/31/16 6:30 PM at Petersen Events Center (Pittsburgh, PA)

Virginia Tech 71 ● (12-10,4-5 ACC)

| | | | Total | 3-Ptr | | Rei | ooun | ıds | | | | | | | |
|----|---------------------------|----|----------|----------|--------|-------|------|-----|-----|----|----|----|-----|-----|----------|
| ## | Player | | FG-FGA | FG-FGA | FT-FTA | Off | Def | Tot | PF | TP | Α | TO | Blk | Stl | Min |
| 00 | Shane Henry | f | 1-1 | 0-0 | 0-0 | 0 | 1 | 1 | 1 | 2 | 0 | 0 | 0 | 0 | 9 |
| 32 | Zach LeDay | f | 5-13 | 1-4 | 1-2 | 3 | 6 | 9 | 5 | 12 | 1 | 3 | 1 | 1 | 32 |
| 04 | Seth Allen | g | 7-10 | 5-5 | 9-12 | 1 | 5 | 6 | 3 | 28 | 3 | 5 | 1 | 0 | 33 |
| 10 | Justin Bibbs | g | 4-9 | 2-6 | 2-2 | 2 | 4 | 6 | 1 | 12 | 1 | 1 | 0 | 0 | 34 |
| 23 | Jalen Hudson | g | 4-6 | 3-4 | 2-2 | 0 | 0 | 0 | 3 | 13 | 0 | 2 | 0 | 1 | 15 |
| 05 | Justin Robinson | | 0-2 | 0-0 | 0-0 | 0 | 1 | 1 | 0 | 0 | 4 | 1 | 0 | 2 | 21 |
| 11 | Devin Wilson | | 0-4 | 0-2 | 0-0 | 0 | 3 | 3 | 2 | 0 | 4 | 3 | 0 | 0 | 27 |
| 21 | Satchel Pierce | | 0-0 | 0-0 | 0-0 | 0 | 0 | 0 | 3 | 0 | 0 | 2 | 0 | 0 | 3 |
| 22 | Johnny Hamilton | | 0-0 | 0-0 | 0-0 | 0 | 0 | 0 | 0 | 0 | 0 | 0 | 0 | 0 | 4 |
| 24 | Kerry Blackshear, Jr | | 2-6 | 0-0 | 0-2 | 3 | 0 | 3 | 2 | 4 | 0 | 2 | 1 | 1 | 22 |
| | Team | | | | | 2 | 1 | 3 | | | | 1 | | | |
| | Totals | | 23-51 | 11-21 | 14-20 | 11 | 21 | 32 | 20 | 71 | 13 | 20 | 3 | 5 | 200 |
| FG | % 1st Half: 11-25 44.0% 2 | 'n | half: 12 | -26 46.2 | % Gan | ne: 2 | 3-51 | 45 | .1% | | | | | | Deadhall |

FG % 1st Half: 1-25 44.0% 2nd half: 12-26 46.2% Game: 23-51 45.1% FG % 1st Half: 5-9 55.6% 2nd half: 6-12 50.0% Game: 11-21 52.4% FT % 1st Half: 5-9 55.6% 2nd half: 9-11 81.8% Game: 14-20 70.0%

Pitt 90 • (17-4, 6-3 ACC)

| | | | Total | 3-Ptr | | Rebound | | | | | | | | | |
|----|---------------------|---|--------|--------|--------|---------|-----|-----|----|----|----|----|-----|-----|-----|
| ## | Player | | FG-FGA | FG-FGA | FT-FTA | Off | Def | Tot | PF | TP | Α | TO | Blk | Stl | Min |
| 01 | Jamel Artis | f | 5-11 | 1-4 | 0-1 | 2 | 4 | 6 | 3 | 11 | 4 | 2 | 0 | 1 | 24 |
| 02 | Michael Young | f | 6-9 | 0-0 | 1-3 | 3 | 4 | 7 | 0 | 13 | 5 | 3 | 0 | 0 | 28 |
| 21 | Sheldon Jeter | f | 9-13 | 0-2 | 5-6 | 4 | 3 | 7 | 3 | 23 | 1 | 1 | 1 | 1 | 23 |
| 00 | James Robinson | g | 3-8 | 0-3 | 2-2 | 0 | 1 | 1 | 3 | 8 | 11 | 0 | 1 | 0 | 34 |
| 15 | Sterling Smith | g | 2-8 | 2-6 | 0-0 | 0 | 2 | 2 | 2 | 6 | 5 | 0 | 0 | 1 | 21 |
| 03 | Damon Wilson | | 3-4 | 1-1 | 1-1 | 0 | 1 | 1 | 1 | 8 | 2 | 0 | 0 | 0 | 11 |
| 04 | Ryan Luther | | 4-5 | 1-1 | 0-0 | 1 | 1 | 2 | 1 | 9 | 0 | 2 | 0 | 2 | 18 |
| 05 | Rafael Maia | | 0-0 | 0-0 | 0-0 | 0 | 0 | 0 | 0 | 0 | 0 | 0 | 0 | 0 | 2 |
| 12 | Chris Jones | | 0-1 | 0-1 | 0-0 | 0 | 1 | 1 | 3 | 0 | 2 | 1 | 0 | 1 | 13 |
| 23 | Cameron Johnson | | 3-8 | 3-7 | 0-0 | 1 | 1 | 2 | 0 | 9 | 0 | 0 | 0 | 1 | 16 |
| 24 | Mike Lecak | | 0-0 | 0-0 | 0-0 | 0 | 0 | 0 | 0 | 0 | 0 | 0 | 0 | 0 | 1 |
| 33 | Alonzo Nelson-Ododa | | 0-0 | 0-0 | 1-2 | 0 | 1 | 1 | 1 | 1 | 0 | 0 | 2 | 1 | 8 |
| 50 | Ryan Seelye | | 1-1 | 0-0 | 0-0 | 0 | 0 | 0 | 0 | 2 | 0 | 0 | 0 | 0 | 1 |
| | Team | | | | | 3 | 1 | 4 | | | | | | | |
| | Totals | | 36-68 | 8-25 | 10-15 | 14 | 20 | 34 | 17 | 90 | 30 | 9 | 4 | 8 | 200 |

FG % 1st Half: 16-27 59.3% 2nd half: 20-41 48.8% Game: 36-68 52.9% 3FG % 1st Half: 5-14 35.7% 2nd half: 3-11 27.3% Game: 8-25 32.0% FT % 1st Half: 4-5 80.0% 2nd half: 6-10 60.0% Game: 10-15 66.7%

Officials: Ed Corbett (R), Tim Kelly, Brian O'Connell Technical fouls: Virginia Tech-None. Pitt-None. Attendance: 10049

| Score by periods | 1st | 2nd | Total | l |
|------------------|-----|-----|-------|---|
| Virginia Tech | 32 | 39 | 71 | 1 |
| Pitt | 41 | 49 | 90 | 1 |

Last FG - VT 2nd-00:24, UP 2nd-00:17. Largest lead - VT by 3 1st-18:29, UP by 22 2nd-08:20. VT led for 00:37. UP led for 35:54. Game was tied for 03:24.

Score tied - 6 times. Lead changed - 2 times.



Official Basketball Box Score – Game Totals – Final Statistics Clemson vs Virginia Tech 02/06/16 4:00 PM at Cassell Coliseum, Blacksburg, Va.

Clemson 57 • 14-9, 7-4

| | | | Total | 3-Ptr | | Reb | oun | ıds į | | | | | | | |
|----|-------------------|---|--------|--------|--------|-----|-----|-------|----|----|----|----|-----|-----|-----|
| ## | Player | | FG-FGA | FG-FGA | FT-FTA | Off | Def | Tot | PF | TP | Α | TO | Blk | Stl | Min |
| 05 | Jaron Blossomgame | f | 3-10 | 2-5 | 0-1 | 0 | 5 | 5 | 3 | 8 | 0 | 5 | 1 | 1 | 35 |
| 15 | Donte Granthem | f | 2-5 | 1-3 | 6-6 | 0 | 5 | 5 | 3 | 11 | 1 | 1 | 0 | 0 | 33 |
| 35 | Landry Nnoko | С | 7-11 | 0-0 | 3-5 | 6 | 6 | 12 | 2 | 17 | 2 | 1 | 8 | 0 | 34 |
| 12 | Avry Holmes | g | 2-8 | 0-5 | 1-2 | 1 | 3 | 4 | 3 | 5 | 3 | 2 | 0 | 1 | 30 |
| 20 | Jordan Roper | g | 6-18 | 4-9 | 0-2 | 2 | 6 | 8 | 2 | 16 | 2 | 1 | 0 | 1 | 40 |
| 10 | Gabe DeVoe | | 0-2 | 0-2 | 0-0 | 0 | 0 | 0 | 1 | 0 | 2 | 0 | 0 | 0 | 15 |
| 11 | Ty Hudson | | 0-1 | 0-1 | 0-0 | 0 | 0 | 0 | 0 | 0 | 0 | 0 | 0 | 0 | 3 |
| 33 | Josh Smith | | 0-0 | 0-0 | 0-0 | 0 | 0 | 0 | 0 | 0 | 0 | 0 | 0 | 0 | 4 |
| 50 | Sidy Djitte | | 0-2 | 0-0 | 0-0 | 1 | 1 | 2 | 3 | 0 | 0 | 0 | 1 | 0 | 6 |
| | Team | | | | | 2 | 1 | 3 | | | | | | | |
| | Totals | | 20-57 | 7-25 | 10-16 | 12 | 27 | 39 | 17 | 57 | 10 | 10 | 10 | 3 | 200 |

FG % 1st Half: 9-27 33.3% 2nd half: 11-30 36.7% Game: 20-57 35.1% 3FG % 1st Half: 4-15 26.7% 2nd half: 3-10 30.0% Game: 7-25 28.0% FT % 1st Half: 2-4 50.0% 2nd half: 8-12 66.7% Game: 10-16 62.5%

Virginia Tech 60 • 13-11, 5-6

| | | | Total | 3-Ptr | | Rel | boun | ids . | | | | | | | |
|----|----------------------|---|--------|--------|--------|-----|------|-------|----|----|----|----|-----|-----|-----|
| ## | Player | | FG-FGA | FG-FGA | FT-FTA | Off | Def | Tot | PF | TP | Α | TO | Blk | StI | Min |
| 24 | Kerry Blackshear Jr. | f | 2-4 | 0-0 | 2-3 | 3 | 3 | 6 | 1 | 6 | 0 | 1 | 0 | 0 | 18 |
| 04 | Seth Allen | g | 4-11 | 1-5 | 1-1 | 1 | 2 | 3 | 3 | 10 | 1 | 3 | 0 | 0 | 32 |
| 05 | Justin Robinson | g | 0-0 | 0-0 | 0-0 | 0 | 2 | 2 | 2 | 0 | 2 | 0 | 1 | 0 | 22 |
| 10 | Justin Bibbs | g | 5-13 | 2-6 | 0-0 | 0 | 3 | 3 | 2 | 12 | 0 | 1 | 0 | 0 | 36 |
| 11 | Devin Wilson | g | 0-3 | 0-1 | 0-0 | 0 | 2 | 2 | 2 | 0 | 4 | 1 | 0 | 1 | 28 |
| 00 | Shane Henry | | 0-0 | 0-0 | 0-0 | 0 | 1 | 1 | 1 | 0 | 0 | 1 | 0 | 0 | 2 |
| 21 | Satchel Pierce | | 0-0 | 0-0 | 0-0 | 0 | 1 | 1 | 0 | 0 | 1 | 0 | 0 | 0 | 4 |
| 23 | Jalen Hudson | | 5-12 | 1-4 | 2-2 | 0 | 2 | 2 | 2 | 13 | 0 | 1 | 1 | 0 | 24 |
| 32 | Zach LeDay | | 5-13 | 0-0 | 9-10 | 4 | 8 | 12 | 3 | 19 | 2 | 0 | 4 | 1 | 34 |
| | Team | | | | | 2 | 1 | 3 | | | | | | | |
| | Totals | | 21-56 | 4-16 | 14-16 | 10 | 25 | 35 | 16 | 60 | 10 | 8 | 6 | 2 | 200 |

FG % 1st Half: 8-29 27.6% 2nd half: 13-27 48.1% Game: 21-56 37.5% 3FG % 1st Half: 1-8 12.5% 2nd half: 3-8 37.5% Game: 4-16 25.0% FT % 1st Half: 5-5 100.0 2nd half: 9-11 81.8% Game: 14-16 87.5%

Officials: Bill Covington, Jr., Chuck Jones, William Humes Technical fouls: Clemson-None. Virginia Tech-None. Attendance: 9567

| Score by periods | 1st | 2nd | Total |
|------------------|-----|-----|-------|
| Clemson | 24 | 33 | 57 |
| Virginia Tech | 22 | 38 | 60 |

Last FG - CU 2nd-00:23, VT 2nd-01:23. Largest lead - CU by 8 1st-04:52, VT by 12 2nd-07:33. CU led for 19:37. VT led for 16:51. Game was tied for 03:32.

| In Off 2nd Fast | Paint T/O Chance Break | Bench CU 24 11 20 0 0 0 VT 34 12 8 0 32

Score tied - 2 times. Lead changed - 5 times.



Official Basketball Box Score — Game Totals — Final Statistics Virginia Tech vs Virginia February 9, 2016 8:00 PM Charlottesville, Va. (JPJ)



Virginia Tech 49 · 13-12, 5-7 ACC

| | J | , | | Total | . 3-Ptr | | Rel | ooun | ds . | | | | | | | |
|----|--|-------------------------|-------------------------|-----------|---------|----------------|----------------------|------|----------------------|-----|----|-----|-----|-----|-----|---------------------------|
| ## | Player | | | FG-FGA | FG-FGA | FT-FTA | Off | Def | Tot | PF | TP | Α | TO | Blk | Stl | Min |
| 11 | Devin Wilson | | g | 0-3 | 0-1 | 0-0 | 0 | 3 | 3 | 4 | 0 | 2 | - 1 | 0 | 0 | 34 |
| 24 | Kerry Blackshear | Jr. | f | 0-0 | 0-0 | 0-0 | - 1 | 3 | 4 | 2 | 0 | - 1 | - 1 | 0 | - 1 | 31 |
| 10 | Justin Bibbs | | g | 2-6 | 0-2 | 0-0 | 0 | 2 | 2 | 2 | 4 | 0 | - 1 | 0 | 0 | 27 |
| 05 | Justin Robinson | | g | 4-5 | 2-2 | 6-7 | 0 | - 1 | - 1 | - 1 | 16 | - 1 | 3 | 0 | 0 | 26 |
| 04 | Seth Allen | | g | 3-9 | 0-2 | 0-0 | 0 | - 1 | - 1 | 2 | 6 | 2 | - 1 | 0 | - 1 | 30 |
| 00 | Shane Henry | | | 0-0 | 0-0 | 0-0 | 0 | 0 | 0 | 0 | 0 | 0 | 0 | 0 | 0 | 1 |
| 15 | Chris Clarke | | | 4-7 | 0-0 | 3-4 | - 1 | 3 | 4 | 2 | 11 | 0 | 2 | 0 | 2 | 13 |
| 23 | Jalen Hudson | | | 2-8 | 1-3 | 0-2 | - 1 | 2 | 3 | - 1 | 5 | 0 | - 1 | 0 | - 1 | 21 |
| 32 | Zach LeDay | | | 1-7 | 1-4 | 4-4 | 0 | 4 | 4 | 4 | 7 | - 1 | 4 | 0 | - 1 | 17 |
| 33 | Matt Galloway | | | 0-0 | 0-0 | 0-0 | 0 | 0 | 0 | 0 | 0 | 0 | 0 | 0 | 0 | 0+ |
| | Team | | | | | | 4 | 0 | 4 | | | | - 1 | | | |
| | Totals | | | 16-45 | 4-14 | 13-17 | 7 | 19 | 26 | 18 | 49 | 7 | 15 | 0 | 6 | 200 |
| 38 | G % 1st Half: 7-20 G % 1st Half: 2-8 T % 1st Half: 4-6 | 35.0% 25.0% 66.7% | 2nd I 2nd I 2nd I | Half: 2-6 | 33.3% | Game: Game: | 16-4 4-14 13-1 | 28 | 5.6% 8.6% 8.5% | | | | | | | eadball ebounds 2,1 |

Virginia 67 • 20-4, 9-3 ACC

| | | | | . Total | . 3-Ptr | | . Re | boun | ds . | | | | | | | |
|----|--|--------------------------|-------------------|-----------|---------|----------------|----------------------|------|----------------------|-----|----|-----|-----|-----|-----|---------------------------|
| ## | Player | | | FG-FGA | FG-FGA | FT-FTA | Off | Def | Tot | PF | TP | Α | TO | Blk | Stl | Min |
| 15 | Malcolm Brogdon | | g | 4-12 | 1-4 | 3-3 | - 1 | 2 | 3 | 2 | 12 | 3 | 2 | 0 | 0 | 31 |
| 00 | Devon Hall | | g | 1-6 | 0-3 | 0-0 | 1 | 4 | 5 | 3 | 2 | 5 | 2 | 3 | 0 | 29 |
| 32 | London Perrantes | | g | 1-4 | 1-1 | 3-3 | 0 | 5 | 5 | - 1 | 6 | 4 | 2 | 0 | - 1 | 32 |
| 13 | Anthony Gill | | f | 6-11 | 0-0 | 4-5 | - 1 | - 1 | 2 | - 1 | 16 | - 1 | - 1 | - 1 | 0 | 29 |
| 21 | Isaiah Wilkins | | f | 5-7 | 0-1 | 4-4 | 3 | - 1 | 4 | 4 | 14 | - 1 | - 1 | - 1 | - 1 | 23 |
| 04 | Marial Shayok | | | 0-0 | 0-0 | 0-0 | 0 | 2 | 2 | - 1 | 0 | 0 | 2 | 0 | - 1 | 11 |
| 10 | Mike Tobey | | | 4-5 | 0-0 | 2-3 | 0 | - 1 | - 1 | 2 | 10 | 0 | 0 | - 1 | 0 | 11 |
| 11 | Evan Nolte | | | 2-3 | 0-1 | 0-0 | 0 | 2 | 2 | 0 | 4 | - 1 | 0 | - 1 | - 1 | 15 |
| 31 | Jarred Reuter | | | 0-0 | 0-0 | 0-0 | 0 | 0 | 0 | 0 | 0 | 0 | 0 | 0 | 0 | 2 |
| 51 | Darius Thompson | | | 1-1 | 0-0 | 1-2 | 0 | 2 | 2 | - 1 | 3 | 3 | 0 | - 1 | 0 | 17 |
| | Team | | | | | | - 1 | 3 | 4 | | | | | | | |
| | Totals | | | 24-49 | 2-10 | 17-20 | 7 | 23 | 30 | 15 | 67 | 18 | 10 | 8 | 4 | 200 |
| 31 | FG % 1st Half: 13-27 FG % 1st Half: 2-8 FT % 1st Half: 4-4 | 48.1% 25.0% 100.0% | 2nd 2nd 2nd | Half: 0-2 | 0.0% | Game: Game: | 24-4 2-10 17-2 | 20 | 9.0% 0.0% 5.0% | | | | | | | eadball ebounds 1,1 |

Officials: Mike Eades, Joe Lindsay, Michael Roberts Technical fouls: Virginia Tech-Jalen Hudson (1). Virginia-None. Attendance: 14,395

| Score by periods | 1st | 2nd | Total |
|------------------|-----|-----|-------|
| Virginia Tech | 20 | 29 | 49 |
| Virginia | 32 | 35 | 67 |

Last FG - VT 2nd-00:12, VA 2nd-03:07 Largest lead - VT None, VA by 22 2nd-03:51





Official Basketball Box Score -- Game Totals -- Final Statistics Florida State vs Virginia Tech 02/20/16 3:00 PM at Cassell Coliseum, Blacksburg, Va.



Florida State 73 • 16-11, 6-9

Total 3-Ptr

| | | | Total | 3-Ptr | | Ret | our | ıds | | | | | | | |
|----|----------------------|---|--------|--------|--------|-----|-----|-----|----|----|---|----|-----|-----|-----|
| ## | Player | | FG-FGA | FG-FGA | FT-FTA | Off | Def | Tot | PF | TP | Α | TO | Blk | Stl | Min |
| 15 | Bojanovsky, Boris | С | 5-6 | 0-0 | 1-1 | 1 | 5 | 6 | 2 | 11 | 0 | 1 | 4 | 0 | 20 |
| 04 | Bacon, Dwayne | g | 8-16 | 5-10 | 1-2 | 1 | 2 | 3 | 3 | 22 | 1 | 3 | 0 | 0 | 30 |
| 05 | Beasley, Malik | g | 3-12 | 2-6 | 3-4 | 4 | 4 | 8 | 4 | 11 | 2 | 3 | 0 | 1 | 33 |
| 22 | Rathan-Mayes, Xavier | g | 4-9 | 0-3 | 6-8 | 0 | 2 | 2 | 4 | 14 | 1 | 1 | 0 | 2 | 30 |
| 32 | Brandon, Montay | g | 0-2 | 0-0 | 1-2 | 2 | 5 | 7 | 0 | 1 | 2 | 0 | 0 | 0 | 27 |
| 01 | Bookert, Devon | | 1-7 | 0-4 | 2-2 | 1 | 1 | 2 | 3 | 4 | 1 | 1 | 0 | 0 | 24 |
| 03 | Bell, Benji | | 0-0 | 0-0 | 0-0 | 0 | 0 | 0 | 0 | 0 | 2 | 1 | 0 | 0 | 7 |
| 14 | Mann, Terance | | 0-0 | 0-0 | 2-2 | 0 | 1 | 1 | 1 | 2 | 0 | 0 | 0 | 0 | 12 |
| 21 | Koumadje, Chris | | 0-0 | 0-0 | 0-0 | 0 | 0 | 0 | 1 | 0 | 0 | 0 | 0 | 0 | 2 |
| 23 | Smith, Jarquez | | 4-5 | 0-0 | 0-0 | 2 | 2 | 4 | 3 | 8 | 0 | 1 | 0 | 1 | 15 |
| | Team | | | | | 1 | 1 | 2 | | | | 1 | | | |
| | Totals | | 25-57 | 7-23 | 16-21 | 12 | 23 | 35 | 21 | 73 | 9 | 12 | 4 | 4 | 200 |
| | | | | | | | | | | | | | | | |

FG % 1st Half: 14-28 50.0% 2nd half: 11-29 37.9% Game: 25-57 43.9% 3FG % 1st Half: 5-12 41.7% 2nd half: 2-11 18.2% Game: 7-23 30.4% FT % 1st Half: 12-15 80.0% 2nd half: 4-6 66.7% Game: 16-21 76.2%

Deadball Rebounds

Virginia Tech 83 • 14-13, 6-8

| | | | Total | 3-Ptr | | Rel | ooun | ds . | | | | | | | |
|----|----------------------|---|--------|--------|--------|-----|------|------|----|----|----|----|-----|-----|-----|
| ## | Player | | FG-FGA | FG-FGA | FT-FTA | Off | Def | Tot | PF | TP | Α | TO | Blk | Stl | Min |
| 32 | Zach LeDay | f | 6-9 | 0-0 | 0-2 | 0 | 3 | 3 | 3 | 12 | 0 | 2 | 1 | 3 | 30 |
| 22 | Johnny Hamilton | С | 0-1 | 0-0 | 0-0 | 1 | 0 | 1 | 1 | 0 | 1 | 0 | 0 | 0 | 6 |
| 05 | Justin Robinson | g | 4-5 | 3-3 | 2-5 | 1 | 1 | 2 | 3 | 13 | 1 | 2 | 0 | 0 | 20 |
| 10 | Justin Bibbs | g | 3-10 | 2-5 | 4-4 | 2 | 4 | 6 | 1 | 12 | 3 | 1 | 0 | 1 | 37 |
| 23 | Jalen Hudson | g | 4-11 | 2-5 | 3-4 | 2 | 1 | 3 | 3 | 13 | 2 | 3 | 0 | 0 | 26 |
| 00 | Shane Henry | | 1-1 | 0-0 | 0-2 | 0 | 2 | 2 | 1 | 2 | 0 | 0 | 1 | 1 | 12 |
| 04 | Seth Allen | | 7-11 | 4-5 | 5-7 | 0 | 5 | 5 | 3 | 23 | 2 | 0 | 0 | 1 | 25 |
| 11 | Devin Wilson | | 1-2 | 0-1 | 0-0 | 0 | 2 | 2 | 2 | 2 | 2 | 1 | 0 | 1 | 27 |
| 15 | Chris Clarke | | 2-3 | 0-0 | 1-1 | 1 | 1 | 2 | 0 | 5 | 0 | 0 | 0 | 0 | 6 |
| 21 | Satchel Pierce | | 0-0 | 0-0 | 1-2 | 0 | 0 | 0 | 1 | 1 | 0 | 0 | 0 | 0 | 2 |
| 24 | Kerry Blackshear Jr. | | 0-0 | 0-0 | 0-0 | 0 | 1 | 1 | 2 | 0 | 0 | 1 | 0 | 0 | 9 |
| | Team | | | | | 1 | 1 | 2 | | | | | | | |
| | Totals | | 28-53 | 11-19 | 16-27 | 8 | 21 | 29 | 20 | 83 | 11 | 10 | 2 | 7 | 200 |

FG % 1st Half: 14-30 46.7% 2nd half: 14-23 60.9% Game: 28-53 52.8% 3FG % 1st Half: 5-10 50.0% 2nd half: 6-9 66.7% Game: 11-19 57.9% FT % 1st Half: 4-12 33.3% 2nd half: 12-15 80.0% Game: 16-27 59.3%

Deadball Rebounds 4

Officials: Jerry Heater, Tim Comer, Lamar Simpson Technical fouls: Florida State-None. Virginia Tech-None. Attendance: 9567

| Score by periods | 1st | 2nd | Total |
|------------------|-----|-----|-------|
| Florida State | 45 | 28 | 73 |
| Virginia Tech | 37 | 46 | 83 |

| | In | Off | 2nd | Fast | |
|--------|-------|-----|--------|-------|-------|
| Points | Paint | T/O | Chance | Break | Bench |
| FS | 32 | 10 | 13 | 4 | 14 |
| VT | 34 | 13 | 7 | 11 | 33 |

Official Basketball Box Score -- Game Totals -- Final Statistics Virginia Tech vs Miami 02-17-16 9 p.m. at BankUnited Center | Coral Gables, Fla.

Virginia Tech 49 • 13-13 (5-8)

| | | | Total | 3-Ptr | | Rel | ooun | ds | | | | | | | |
|----|----------------------|---|--------|--------|--------|-----|------|-----|----|----|---|----|-----|-----|-----|
| ## | Player | | FG-FGA | FG-FGA | FT-FTA | Off | Def | Tot | PF | TP | Α | TO | Blk | Stl | Min |
| 24 | Kerry Blackshear Jr. | f | 2-6 | 0-1 | 1-2 | 1 | 7 | 8 | 4 | 5 | 0 | 0 | 0 | 1 | 23 |
| 32 | Zach LeDay | f | 2-9 | 0-3 | 2-2 | 2 | 1 | 3 | 3 | 6 | 0 | 0 | 0 | 0 | 22 |
| 04 | Seth Allen | g | 1-6 | 1-2 | 2-2 | 0 | 0 | 0 | 3 | 5 | 1 | 5 | 0 | 0 | 19 |
| 10 | Justin Bibbs | g | 2-9 | 2-6 | 2-2 | 0 | 2 | 2 | 0 | 8 | 1 | 2 | 0 | 0 | 36 |
| 11 | Devin Wilson | g | 0-3 | 0-1 | 0-1 | 1 | 4 | 5 | 0 | 0 | 2 | 1 | 0 | 2 | 25 |
| 00 | Shane Henry | | 0-0 | 0-0 | 0-0 | 0 | 1 | 1 | 1 | 0 | 0 | 0 | 2 | 0 | 4 |
| 05 | Justin Robinson | | 5-9 | 1-4 | 1-1 | 1 | 0 | 1 | 2 | 12 | 3 | 3 | 0 | 4 | 29 |
| 15 | Chris Clarke | | 2-7 | 0-1 | 3-4 | 5 | 2 | 7 | 0 | 7 | 1 | 2 | 0 | 1 | 24 |
| 23 | Jalen Hudson | | 2-5 | 2-2 | 0-0 | 1 | 0 | 1 | 2 | 6 | 0 | 2 | 0 | 0 | 18 |
| | Team | | | | | 3 | 2 | 5 | | | | 1 | | | |
| | Totals | | 16-54 | 6-20 | 11-14 | 14 | 19 | 33 | 15 | 49 | 8 | 16 | 2 | 8 | 200 |
| | | | | | | | | | | | | | | | |

FG % 1st Half: 8-28 28.6% 2nd half: 8-26 30.8% Game: 16-54 29.6% Deadball 3FG % 1st Half: 3-10 30.0% Znd half: 3-10 30.0% Game: 6-20 30.0% Rebounds FT % 1st Half: 3-5 60.0% Znd half: 8-9 88.9% Game: 11-14 78.6%

Miami 65 • 21-4 (10-3)

| | | Total | 3-Ptr | | Ret | our | ıds | | | | | | | |
|----|-------------------|--------|--------|--------|-----|-----|-----|----|----|---|----|-----|-----|-----|
| ## | Player | FG-FGA | FG-FGA | FT-FTA | Off | Def | Tot | PF | TP | Α | TO | Blk | Stl | Min |
| 21 | Murphy,Kamari | 2-3 | 0-0 | 2-4 | 2 | 8 | 10 | 2 | 6 | 0 | 1 | 1 | 1 | 29 |
| 23 | Jekiri,Tonye | 5-10 | 0-0 | 1-1 | 3 | 2 | 5 | 4 | 11 | 1 | 1 | 2 | 1 | 31 |
| 05 | Reed,Davon | 3-6 | 1-3 | 5-6 | 0 | 5 | 5 | 1 | 12 | 2 | 1 | 2 | 1 | 31 |
| 10 | McClellan,Sheldon | 3-5 | 1-2 | 4-4 | 0 | 2 | 2 | 4 | 11 | 0 | 1 | 0 | 1 | 24 |
| 13 | Rodriguez, Angel | 6-10 | 2-5 | 0-0 | 0 | 2 | 2 | 2 | 14 | 4 | 5 | 0 | 3 | 39 |
| 03 | Lawrence, Anthony | 2-3 | 1-1 | 0-0 | 1 | 1 | 2 | 0 | 5 | 0 | 0 | 2 | 1 | 15 |
| 12 | Palmer,James | 3-9 | 0-1 | 0-0 | 1 | 2 | 3 | 3 | 6 | 1 | 3 | 0 | 1 | 25 |
| 15 | Izundu,Ebuka | 0-0 | 0-0 | 0-0 | 0 | 0 | 0 | 0 | 0 | 0 | 0 | 0 | 0 | 1 |
| 33 | CruzUceda, Ivan | 0-2 | 0-2 | 0-0 | 0 | 1 | 1 | 0 | 0 | 0 | 0 | 0 | 0 | 5 |
| | Team | | | | 0 | 2 | 2 | | | | 1 | | | |
| | Totals | 24-48 | 5-14 | 12-15 | 7 | 25 | 32 | 16 | 65 | 8 | 13 | 7 | 9 | 200 |

Officials: Michael Roberts, Tim Kelly, Jeffrey Anderson Technical fouls: Virginia Tech-None. Miami-None. Attendance: 6614

| Score by periods | 1st | 2nd | Total |
|------------------|-----|-----|-------|
| Virginia Tech | 22 | 27 | 49 |
| Miami | 21 | 44 | 65 |

Last FG - VT 2nd-00:06, UM 2nd-01:20. Largest lead - VT by 7 1st-03:30, UM by 21 2nd-04:18. VT led for 13:59. UM led for 21:18. Game was tied for 04:43. 34 19 6 6

Score tied - 5 times.