







Wake Forest (13-18, 5-13)

Today's Tech Topics

Hokies face Wake Forest on Opening Day at 2015 **ACC Tournament**

Tues., March 10, 2015 • 3 p.m. Greensboro Coliseum (21,533) Greensboro, N.C.

Series vs. WFU: WFU, 30-29 Series Streak: WFU, three Last Meeting vs. the Demon Deacons: WFU, 73-70, 1-31-15, LJVMC

Live Stats: theacc.com

Television

Sean McDonough, Shane Battier & Allison Williams

The ACC Network

Tim Brando, Cory Alexander & Debbie Antonelli



Radio

Virginia Tech IMG Sports Network Bill Roth & Mike Burnop

> Also available on: Satellite: Sirius: 136 XM: 204 Digital: Hokies Xtra & TuneIn (free on downloaded apps)

HokieVision

This week's @VT_MBBall on HokieVision:

http://www.hokiesports.com/videos/#!/videos/ all/c5MGRuczruwUda9P-QEIIHCmgKLEs4BI

About Today's Game

The Hokies enter the 2015 New York Life ACC Tournament as the 14-seed and are

10-21 overall and 2-16 in ACC action ... Wake Forest is the 11-seed and is 13-18 overall and 5-13 in conference play



... This is the second meeting of the season between the two schools, as Wake Forest defeated the Hokies, 73-70, in Winston-Salem on January 31.

Last Game: Miami 82, VT 61

The Hokies wrapped up the regular season with an 82-61 loss to Miami on Saturday afternoon ... Ahmed Hill led the Hokies with 17 points, while Satchel Pierce added a career-high 13 points and Justin Bibbs scored 11 points for Tech.

We Have the Smarts

Three Virginia Tech Hokies have been named to the 2015 All-ACC Academic Men's Basketball team ... Seniors Will Johnston and Christian Beyer, along with sophomore **Devin Wilson** have earned the honor ... This is the second appearance on the team by both Beyer and Johnston.

Thank You Seniors

#Hokies

Prior to the Miami game, the Hokies honored seniors Will Johnston and Christian Beyer ... Both players joined the program as walk-ons, but through their hard work, were awarded scholarships ... Both players started in the game and scored in their final appearance in Cassell Coliseum.

> **Today's #Hashtags** #VTvsWF #ACCTOURNEY

(10-21, 2-16)

Date Opponent

11/14	UMES (ESPN3)	W	71-46
	Cancun Challenge (Black	sburg, Va	.)
11/19	LIBERTY# (ESPN3)	W	73-63
11/22	APPALACHIAN STATE (ESPN3)	L	63-65
	Cancun Challenge (Cancu	ın, Mexic	o)
11/25	vs. Northern Iowa# (CBSSN)	L	54-73
11/26	Miami University# (CBSSN)	W	78-63
	Cancun Challenge (Black	sburg, Va	.)
11/30	MORGAN STATE# (ESPN3)	W	83-63
	ACC/Big Ten Challenge (Unive	ersity Parl	k, Pa.)
12/ 3	at Penn State (ESPNU	L	58-61
12/ 7	RADFORD (ESPN3)	L	66-68
12/14	ALABAMA A&M (ESPN3)	W	65-55
12/20	THE CITADEL (ESPN3)	W	64-61
12/22	VMI (ESPN3)	W	87-74
12/27	PRESBYTERIAN (ESPN3)	W	87-65
12/30	at 17/15 West Virginia (ESPNU)	L	51-82
1/ 3	SYRACUSE* (RSN)	L	66-68
1/6	at Florida State* (RSN)	L	75-86
1/13	at 6/7 Louisville* (RSN)	L	63-78
1/18	at 15/16 UNC* (ESPNU)	L	53-68
1/22	8/9 NOTRE DAME* (RSN)	L	60-85
1/25	2/2 VIRGINIA* (ACCN)	L	47-50
1/27	PITTSBURGH* (ESPNU)	W OT	70-67
1/31	at Wake Forest* (RSN)	L	70-73
2/ 3	at Syracuse* (ESPNU)	L	70-72
2/ 7	FLORIDA STATE* (ACCN)	L	65-73
2/ 9	GEORGIA TECH* (ESPNU)	W	65-63
2/14	at Clemson* (RSN)	L	54-75
2/18	at Miami* (RSN)	L	52-76
2/21	at NC State* (ESPN2)	L	53-69
2/25	4/5 DUKE* (ESPN2)	L OT	86-91
2/28	at 2/3 Virginia* (ACCN)	L	57-69
3/ 2	BOSTON COLLEGE* (ESPNU)	L	59-66
3/ 7	MIAMI* (RSN)	L	61-82
N	Vouk Life ACC Tournament	Cuaanaha	NC)

New York Life ACC Tournament (Greensboro, N.C.)

3/10 vs. Wake Forest 3 p.m. ACCN/ESPN2

* - Atlantic Coast Conference Games

- Cancun Challenge

All times are EST and are subject to change

Note - The ACC's regional sports network (RSN) consists Fox Sports South, Fox Sports Carolinas, Fox Sports Florida, Sun Sports, Fox Sports Indiana, Fox Sports Midwest, Comcast SportsNet Mid-Atlantic, NESN, YES Network, MSG Network and ROOT Sports.

Follow us on Twitter

@VT_MBall

Virginia Tech Athletics Communications

Primary Contact

Bill Dyer - Associate Director

wdyer@vt.edu

(o) - 540-231-8853

(c) - 540-998-5906

Secondary Contact

Rachel Perreault - Assistant Director rachelp5@vt.edu

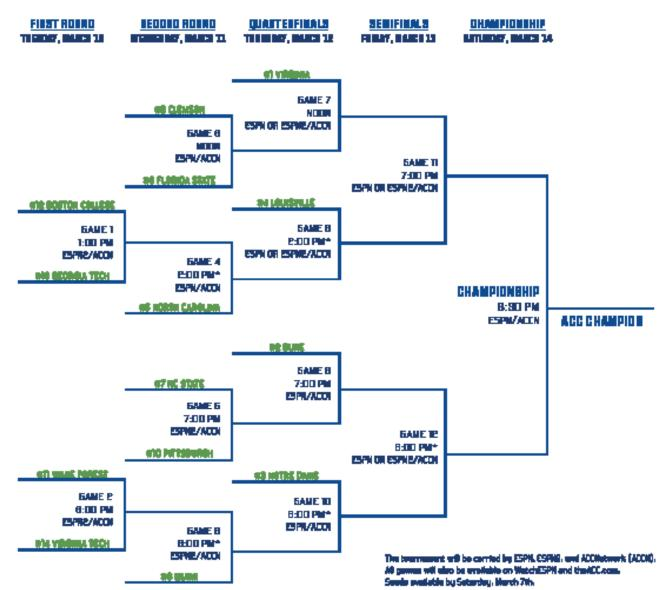
(o) - 540-231-2228



2015 New York Life ACC Tournament



2015 NEW YORK LIFE ACC TOURNAMENT



2015 New York Life ACC Tournament

Heading to The Gate City

Virginia Tech will make its 11th appearance in the ACC Tournament this week in Greensboro, North Carolina ... Tech finished the regular season in 15th place ... Tech is the 14-seed and will play 11-seed Wake Forest in the first round on Tuesday ... The winner of that game will play 6-seed Miami at 9 p.m., on Wednesday night.

The Hokies in Greensboro

Tech has played in the Greensboro Coliseum 18 times over the years, with a 6-12 record ... Tech is 3-11 all-time in the building against teams currently in the ACC ... Tech's last appearance in the building was on March 12, 2014, when the Hokies lost to Miami, 57-53, in last season's ACC Tournament ... Tech is 2-5 in ACC Tournament games in this arena.

The Series vs. Wake Forest

This will be the 60th meeting between the two schools, in a series that began in 1912 ... The Demon Deacons lead the all-time series, 30-29 ... Tech has lost the last three meetings in the series, most recently 73-70 in Lawrence Joel Coliseum in January ... This will be the second meeting between the two schools alltime in the ACC Tournament ... Tech defeated Wake Forest, 71-52, in the guarterfinal of the 2007 ACC Tournament in Tampa, Florida ... Tech is 1-3 against Wake Forest in neutral court games and 7-17 against the Demon Deacons in the State of North Carolina ... Tech played in a "road" game against Wake Forest in the Greensboro Coliseum on Dec. 2 1983, falling 88-81.

Tech vs. Wake Forest This Season

The Hokies lost at Wake Forest, 73-70, on Jan. 31 at the Lawrence Joel Coliseum in Winston-Salem ... The game was close throughout and the Hokies had a couple of looks in the final seconds to tie the game, but could not get the shots to fall ... A balanced scoring attack featured six Hokies in double figures, led by **Adam Smith** with 12 points and **Devin Wilson** and **Ahmed Hill** with 11 points each ... **Justin Bibbs** returned from missing the previous four games to score 10 points in 20 minutes of action.

Tech in Conference Tournaments

This will be the 11th ACC Tournament for the Hokies and the 12th-straight conference tournament for the Hokies ... Tech is 8-11 in ACC Tournament action ... The Hokies have a combined 32-51 all-time record in post-season conference tournaments ... Tech is 9-18 all-time against current ACC members in post-season conference tournaments.

The ACC Tournament

This is the 62nd annual ACC Tournament ... This is the Hokies' sixth trip to the Greensboro Coliseum for an ACC Tournament ... Greensboro has hosted 26 ACC Tournaments ... The next most-common venue is Reynolds Coliseum in Raleigh (13) ... Of the 10 other arenas to host the event, three, the Capital Centre in Landover, Maryland, the Charlotte Coliseum and the Omni in Atlanta, are no longer standing ... Virginia is the defending ACC Tournament Champion.

Hokies in the ACC First Round Games

The Hokies are 4-3 in ACC first round games since joining the league.

He's Legendary

Virginia Tech's all-time winningest men's basketball coach, **Charlie Moir**, will be the Hokies'"ACC Legend" this season at the ACC Tournament ... The Legends will be honored at this year's ACC Men's Basketball Tournament in Greensboro at the annual ACC Basketball Legends Brunch, which will be held at noon in the Guilford Ballroom of the Sheraton Four Seasons

VT Legends

Here is a list of Virginia Tech players honored each year as an ACC Legend.

ACC Legends

Hotel on Friday.

2005	Allan Bristow
2006	Dell Curry
2007	Bimbo Coles
2008	Glen Combs
2009	John Wetzel
2010	Chris Smith
2011	Wayne Robinson
2012	Dale Solomon
2013	Ace Custis
2014	Bobby Stevens
	Charlie Moir

ACC Tournament



What's Next?

Survive and Advance ... If the Hokies win, they will advance to the second round on Wednesday and play the 6-seed Miami at 9 p.m. ... The game will be shown on both ESPN2 and The ACC Network.

Family Ties

Tech senior Christian Beyer's step-brother, Sasha Seymore, is a senior walk-on of the UNC team this season ... This is Beyer's third season on the Tech roster, while this is Seymore's first year on the Carolina squad ... Both excel in the classroom, as well, as Beyer won the 2014 Skelton Award, given annually by Virginia Tech to the top academic male and female student-athletes ... Since the second semester has begun, Beyer was named to the Capital One Academic All-District 3 first team and was a recipient of the Weaver-James-Corrigan Award ... Seymore attends Carolina on a Morehead-Cain Scholarship, the most prestigious academic scholarship awarded at UNC and is the senior class president at UNC ... Seymore tore his ACL against UAB and will miss the remainder of the season.

VT Media Availability at the ACC Tournament

Virginia Tech will abide by all media policies of the Atlantic Coast Conference during the 2015 ACC Tournament ... Virginia Tech will practice in the Greensboro Coliseum from 2-2:55 p.m. on Monday, March 9 ... Following the open practice, Hokie players and coaches will be available to the media for 30 minutes in the locker room area of the Coliseum ... Following this media period, Virginia Tech players will be available to the media only under prior arrangement or in a post-game situation ... For more information, contact Bill Dyer, Associate Director of Athletics Communications and the primary men's basketball contact for the Hokies ... Mr. Dyer will be staying at the team hotel and can be reached on his cell phone or by e-mail ... Contact information for Mr. Dyer is located on page 7 of this release.

#HOKIES

Youthful Points

The Hokies' five freshmen are averaging 36.1 points per game and the 1,060 points account for 52.3 percent of the team's scoring ... The group has made 72 of the 155 available starts and has 41 games of double-figure



Justin Bibl

scoring, including six games of 20-or-more points ... In ACC play, **Adam Smith** leads the Hokies in scoring, at 15.5 points per game ... The next four players on the Tech scoring list are freshmen, led by **Justin Bibbs** at 11.6 points per game in ACC play ... In the Hokies' regular season finale against Miami, the five freshmen scored 53 of Tech's 61 points.

More Freshman Scoring Numbers

So far this season, Virginia Tech's freshman class has scored 1,060 points ... That is the second-most points by a freshman class since the Hokies joined the ACC in 2004-05 ... The top number is the 2007-08 class of Malcolm Delaney, Jeff Allen, Hank Thorns, Dorenzo Hudson, J.T. Thompson and Terrell Bell, which scored 1,230 points.

The Leader

In the final regular season stats for the ACC, **Adam Smith** led the league in three-point field goal percentage in all games, making 43.1 percent of his attempts for the season ... He is 17th nationally in



Adam Smith

the category ... The Hokies led the league as a team in three-point field goal percentage, at 39.3 percent ... Tech was fourth in made three-pointers, at 7.42 per game and Smith was fourth in three-pointers made, at 2.52 per game ... Tech led the ACC in three-point field goals made in ACC games, at 8.33 per game and was second in three-point field goal percentage in ACC games, at 38.7 percent.

Three's Company

In the Duke game, Virginia Tech made 12 three-point field goals, tied for the most three-pointers in a game this season ... The 12 three-pointers is tied for the most by a Virginia Tech team in an ACC regular season game ... Tech also made 12 threes earlier this season in the win over Pittsburgh and last season in the road win at Miami ... The last time the Hokies made more than 12 three-pointers in a single game was on Nov. 22, 2013, when the Hokies made 13 three-pointers against No. 1 Michigan State in the Barclays Center in Brooklyn ... The school record for threes in a game is 16 against Marquette in 1989.

More About Threes

So far this season, the Hokies have made 150 three-point field goals in ACC play, for an average of 8.3 per game ... Last season, Tech made a school, ACC-record 106 total three-point field goals, for an average of 5.9 threes per game ... The ACC adopted an 18-game league schedule in the 2012-13 season, but the 8.3 threes per game this season is also the record for the best average of three-pointers per game for the Hokies in an ACC season.

The 300-Club

In the loss to No. 4/5 Duke, freshman **Justin Bibbs** scored his 300th point of the season ... In doing so, he becomes just the third Virginia Tech freshman to score 300 points in a season since the Hokies joined the ACC in the 2004-05 season ... The other two Hokies to do so were both in the 2007-08 season ... Jeff Allen scored 388 points in his freshman season and Malcolm Delaney scored 336 points that same season ... Bibbs now has 319 points this season.

That's A Record!

In the Duke game, **Devin Wilson** recorded a double-double with 10 points and 11 assists ... The 11 assists ties a career-high and sets a new Tech record for assists in an ACC game ... It is also one assist shy of the Virginia Tech overall record for assists in a game.



Devin Wilson

A New High for the Hokies

With the nine made three-point field goals in the loss at No. 2/3 Virginia, the Hokies set a new school record for most three-point field goals in a season, with 217, at that time ... The old mark was 215 three-pointers, set last season ... After six made threes against Miami, the Hokies now have 230 made threes this season and 150 in ACC play.

ACC Provides Top Competition

The Hokies played No. 4/5 Duke on Feb. 25 and No. 2/3 Virginia on Feb. 28 ... That marked just the second time in school history that Tech played consecutive games against top 5 teams ... The only other time that happened was on Dec. 5 and 6, 1997, when the Hokies played back-to-back games against No. 5 South Carolina and No. 3 North Carolina at the Charlotte Coliseum ... With No. 8/9 Notre Dame and No. 2/2 Virginia playing in Cassell Coliseum earlier this season, it marked the first time that the Hokies played consecutive games against top-10 teams since Feb. 28 and March 4, 2009, when Tech hosted No. 7 Duke and No. 2 North Carolina.

The Honors Keep Coming for Beyer

Christian Beyer has been named a recipient of the Weaver-James-Corrigan

Award, given annually by the ACC ... The postgraduate scholarships are awarded to selected student-athletes who intend to pursue a graduate degree following completion of their undergraduate requirements ... Each recipient will receive



Christian Beyer

\$5,000 toward his or her graduate education ... Those honored have performed with distinction in both the classroom and their respective sport, while demonstrating exemplary conduct in the community.

Smith for 3!

In the win over Pittsburgh, **Adam Smith** was 6-for-11 from three-point range and made a three-pointer with 0.7 seconds remaining in regulation to send the game to overtime and then, with 3.4 seconds remaining in the extra session, nailed his final three-pointer of the night to give the Hokies their first ACC win of the season ... The six three-pointers ties Smith's career-high and is the most for him in an ACC game and is tied for the most by a Tech player in an ACC game.

More on Smith

Prior to being held to three points in the regular season finale, Adam Smith had recorded double figure scoring in each of the previous 12 games for the Hokies ... That was the longest such streak for a Hokie since Jarell Eddie scored in double-figures in the first 11 games of last season and the last three of the 2012-13 season ... The last time a Hokie recorded double-figures in more than 14 consecutive games was Erick Green, who scored in double-figures in all 32 games of his senior season of 2012-13, plus the final three games of his junior season, for a total of 35 consecutive games ... Green led the nation in scoring as a senior and both Green and Eddie are currently playing the in NBA (Green with Denver, Eddie with Atlanta).

Combining the Two

When **Devin Wilson** recorded his first career double-double with 10 points and 11 assists in the win over Morgan State, it was the first time a Tech player had a non-points/rebounds double-double since Erick Green had 23 points and 10 assists in the loss at West Virginia on Dec. 8, 2012 ... Wilson duplicated the feat with 10 points and 11 assists in the overtime loss to No. 4/5 Duke.

Mixing It Up

In the regular season finale, the Hokies used their 13th different starting line-up of the season ... That is the most different starting line-ups for the Hokies in a single season since joining the ACC in the 2004-05 season ... Tech used 10 different starting lineups a season ago.

Young Minutes

Virginia Tech freshmen are playing 51.8 percent of the minutes so far this season ... That is the highest percentage of minutes for freshmen by any team in the ACC ... Second among ACC schools is Duke, at 48.9 percent ... In ACC play, the Hokies are at 52.6 percent, second is Duke at 51.3 percent.

Off the Road, Again

The game on Feb. 21 at NC State was the Hokies' final game of a second, three-game road swing during the ACC regular season ... Earlier this season, Tech played at Florida State, No. 6 Louisville and No. 15 North Carolina in succession ... The most recent stretch saw the Hokies play three road games in eight days ... Tech is one of four ACC teams with a stretch of three-consecutive conference road games, but the only ACC team with two such stretches.

Sell Outs

The Hokies' home games against Virginia and Duke were the school's first two sellouts of the season ... These games mark Tech's first sellouts since the final home game of the 2011-12 season ... The Hokies hosted No. 8/9 Notre Dame on Jan. 22 in front of a crowd of 7,451 ... That was the largest home attendance since Feb. 21, 2013, when 7,585 watched the Hokies and No. 6 Duke ... The Hokies averaged 5,744 in attendance at Cassell Coliseum in all games, a number that improves to 7,056 for ACC games ... Last season, the Hokies averaged 4,812 in home attendance and 4,985 for ACC games.

Giving to Us, Not to Them

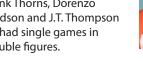
Devin Wilson took great care of the ball during ACC play ... During the ACC regular season, Wilson had 77 assists and just 33 turnovers in 561 minutes of action ... At Clemson, Wilson handed out his 250th career assist as a Hokie, in just his 56th game ... Wilson now has a career average of 4.5 assists per game, higher than Malcolm Delaney, Jamon Gordon, Al Young or Dell Curry, second through fifth on the all-time assists list ... All-time leader Bimbo Coles averaged 4.8 assists per game ... Wilson enters the ACC Tournament with 131 assists this season, six short of becoming the only player with his freshman and sophomore seasons on the Virginia Tech top-ten single-season assists list.

A First Tough Stretch

The Hokies faced No. 8/9 Notre Dame on Jan. 22 and No. 2/2 Virginia on Jan. 25 ... Those games, along with the games at No. 6/7 Louisville and No. 15/16 North Carolina became the first time in school history that Tech faced four-consecutive top-15 teams ... In addition, Tech has also played West Virginia, which was ranked No. 17/15 at the time ... Also, the Hokies have faced current No. 11/12 Northern Iowa in Cancun, but the Panthers were not ranked at that time ... The last time an ACC team faced such a stretch in the regular season was NC State in 2001.

All Five

All five Virginia Tech freshmen have scored in double figures in a game this season and three, Justin Bibbs, Jalen Hudson and Malik Müller, have recorded 20-plus point games ... That marks the most freshmen to score in double figures in a game in a single season since the 2007-08 season, when Malcolm Delaney, Jeff Allen, Hank Thorns, Dorenzo Hudson and J.T. Thompson all had single games in double figures.



A Young Three

In Tech's win over UMES, freshmen Malik Müller. Justin Bibbs and Ahmed Hill all scored in doublefigures ... That marked the first time since Nov. 18, 2000 that three freshmen making their collegiate debuts for the Hokies all scored in double figures ... That night, a 92-68 win over VMI, Carlos Dixon (21 points), Chris Exilus (20 points) and Bryant Matthews (17 points) pulled off the same feat ... Four more times this season Tech has accomplished the same feat, most recently in



Satchel Pierce

the regular season finale against Miami, as Hill, Bibbs and Satchel Pierce all scored in double-figures.

Bibbs was Honored

Freshman guard Justin Bibbs was named the ACC Rookie of the Week, for the week ending Dec. 28, 2014.

Pointing out a Point on Points

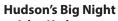
The Hokies scored 86 points in the loss to No. 4/5 Duke ... That marks just the second time in school history that Tech has scored more than 85 points against a top 5 team ... The other time was a 94-88 win over No. 1 North Carolina in Cassell Coliseum in 2007.

396 and Counting

The Hokies have hit at least one threepointer in every game since joining the ACC in the 2004-05 season ... Tech has now hit a three in 396 consecutive games, the most in school history ... Since the three-point arc was added for the 1986-87 season, the Hokies have hit at least one three in all but three games ... The last time Tech did not record a three-point field goal in a game was at Providence on Feb. 1, 2003.

Rise and Give Me 20

In the loss to Boston College, Adam Smith led all scorers with 22 points ... It marked the fifth time this season that Smith has surpassed 20 points in a game ... Smith is leading the Hokies in scoring this season at 13.7 points per game, increasing to 14.8 points per game in ACC play.



A Strong Start

Jalen Hudson scored a career-high 23 points in the loss to No. 4/5 Duke, including 11 points in the first half. ... The 11 points is the most points Hudson has scored in a half this season ... His previous career-high was 18 points at Syracuse ... He joins classmates Justin Bibbs and Malik Müller in the 20-plus point club this season.

Justin Bibbs scored 22 points at home

Malik Müller

Jalen Hudson

Ahmed Hill

against Syracuse, tying his then-career-high and followed that with 25 points at Florida State ... Following his 11-point game in the regular season finale against Miami, Bibbs now has 18 games in double-figures and four games of 20-or-more points ... That marks the first time that a Virginia Tech freshman has achieved that feat since Dell Curry recorded five games of 20-or-more points the 1983-84 season ... The last Hokie freshman to record 18 or such games was Jeff Allen, who had 22 games in double figures in the 2007-08 season.

Even More Bibbs

Justin Bibbs grabbed a career-high 11 rebounds in the home loss to Syracuse to go along with his 22 points and recorded his first career double-double ... His double-double was the first by a Tech freshman since Jan. 22, 2014, when Trevor Thompson had 10 points and 12 rebounds in a loss to Wake Forest.

#HOKIES

Points for Pondering

Led VT in Scoring: Smith (15), Bibbs (6), Hill (4), van Zegeren (3), Müller (3), Beyer (1), Pierce (1), Hudson (1)

Double Figure Scoring Games: Smith (24), Bibbs (18), Wilson (11), Hill (11), van Zegeren (8), Müller (5), Hudson (5), Beyer (2), Henry (2), Pierce (2)

40-point Games: none **30-39-point Games:** none

20-29-point Games: Smith (5), Bibbs (4), Müller (1), Hudson (1)

Led VT in Rebounding: Henry (8), Beyer (7), Müller (4), van Zegeren (4), Hill (3), Wilson (3), Pierce (3), Smith (2), Bibbs (1), Hudson (1)

Double Figure Rebounding Games: van Zegeren (2), Henry (1), Bibbs (1)

Led VT in Assists: Wilson (19), Bibbs (7), Hudson (4), Hill (3), Müller (7), Beyer (2), van Zegeren (1))

Double Figure Assist Games: Wilson (2)
Double-Doubles: Wilson (2), van Zegeren (2),
Bibbs (1)

Most Points in a Half: 51 (1st vs. VMI)

Fewest Points in a Half: 18 (1st vs. Miami) Most Points Allowed in a Half: 53 (1st at FSU) Fewest Points Allowed in a Half: 17 (1st vs. MU) Largest Lead: 29 pts. (67-38 vs. MU)

Largest Deficit: 29 pts. (63-34 at Louisville)
Largest Margin of Victory: 25 pts. (71-46 vs. UMES)

Largest Margin of Defeat: 31 pts. (82-51 at WVU)

Largest Deficit Overcome in a Victory: 10 pts. (58-48 vs. Georgia Tech)

Largest Lead Lost in a Loss: 13 pts. (63-50 at Syracuse)

Largest Halftime Lead: 24 pts. (51-27 vs. VMI) Largest Halftime Deficit: 28 pts. (46-18 vs. Miami)

Largest Halftime Deficit Overcome in a
Victory: 5 pts. (27-22 vs. The Citadel & 31-26
vs. Georgia Tech)

Largest Halftime Lead Lost in a Loss: 2 pts. (39-37 vs. Duke)

Average Margin of Victory: 12.3 ppv **Average Margin of Defeat:** 11.8 ppl

Average Margin: -4.0

* - Includes ties

Müller Comes Up Big

Malik Müller played 27 minutes and led the Hokies with 17 points and four assists in the win over Georgia Tech ... He made a three-pointer with 16.1 seconds remaining to give the Hokies their first lead of the second half ... Müller made six-of-his eight field goal attempts, including three-of-his-five threepoint attempts ... Müller matched that 17 points in the loss at Clemson, as he made a career-best five three-point field goals ... In the win over Pittsburgh, Müller had his most-productive game of his collegiate career, scoring a career-high 22 points, with four rebounds, three assists and three steals ... The 22 points was the first double-figure scoring game for Müller since he netted 15 points in the season-opening win over UMES.

TOP INDIVIDUAL PERFORMANCES

VIRGINIA TECH

Points

- 26 Adam Smith vs. Miami U.
- 26 Adam Smith vs. Pitt
- 25 Justin Bibbs at FSU
- 24 Adam Smith at FSU
- 23 Jalen Hudson vs. Duke
- 22 Justin Bibbs vs. Miami U.
- 22 Adam Smith vs. MSU
- 22 Justin Bibbs vs. Syracuse
- 22 Malik Müller vs. Pitt
- 22 Adam Smith vs. Boston College
- 20 Justin Bibbs vs. VMI
- 19 Adam Smith at Louisville
- 19 Justin Bibbs at Syracuse
- 19 Ahmed Hill vs. Florida State (H)
- 19 Adam Smith vs. Florida State (H)
- 19 Justin Bibbs at NC State
- 19 Adam Smith at Virginia
- 18 Joey van Zegeren at Penn State
- 18 Ahmed Hill vs. Presbyterian
- 18 Jalen Hudson at Syracuse
- 17 Joey van Zegeren vs. Liberty
- 17 Malik Müller vs. Georgia Tech
- 17 Malik Müller at Clemson
- 17 Ahmed Hill vs. Miami
- 16 thrice

Rebounds

- 13 Shane Henry vs. VMI
- 11 Justin Bibbs vs. Syracuse
- 10 twice

Assists

- 11 Devin Wilson vs. MSU
- 11 Devin Wilson vs. Duke
- 9 Devin Wilson vs. Liberty
- 8 Devin Wilson vs. Syracuse
- 7 Devin Willson at FSU
- 7 Devin Wilson vs. Pitt
- 6 thrice

Steals

- 4 Malik Müller vs. Liberty
- 3 seven times

Blocks

- 6 Joey van Zegeren vs. MSU
- 3 Shane Henry vs. UMES
- 3 Shane Henry vs. MSU
- 3 Shane Henry vs. VMI

OPPONENTS

Points

- 30 Jahlil Okafor, Duke
 - 27 Ashton Moore, The Citadel
 - 26 Quinn Cook, Duke
 - 25 R.J. Price, Radford
- 22 Xavier Rathan-Mayes, FSU (A)
- 21 Blake Bozeman, MSU
- 21 Jordan Roper, Clemson
- 21 Sheldon McClellan, Miami (A)
- 20 Ladarius Tabb, AAMU
- 20 Manu Lecomte, Miami (H)
- 19 Frank Eaves, App. State
- 19 Jordan Downing, Presbyterian
- 19 Codi Miller-McIntyre, Wake Forest
- 19 Malcolm Brogdon, Virginia (A)
- 18 D.J. Newbill, Penn State
- 18 Tim Marshall, VMI
- 18 Jawan Staten, WVU
- 18 Trevor Cooney, Syracuse (H)
- 18 Jerian Grant, Notre Dame
- 18 Michael Gbinjie, Syracuse (A)
- 18 Trevor Cooney, Syracuse (A)
- 18 Ralston Turner, NC State
- 18 Dimitri Batten, Boston College
- 18 Ivan Cruz Uceda, Miami (H)
- 17 Nicholas West, AAMU
- 17 Rakeem Christmas, Syracuse (H)
- 17 Pat Connaughton, Notre Dame
- 17 Jamel Artis, Pitt
- 17 Charles Mitchell, Georgia Tech
- 17 James Palmer, Miami (H)
- 16 7 times

Rebounds

- 17 Tyler Roberson, Syracuse (H)
- 16 Ladarius Tabb, AAMU
- 15 Tonye Jekiri, Miami (A)
- 13 William Truss, Presbyterian
- 12 Rakeem Christmas, Syracuse (A)
- 11 Tommy Spagnolo, App. State
- 11 Cedric Blossom, MSU
- 11 Nicholas West, AAMU
- 11 Devin Williams, WVU
- 11 Brice Johnson, UNC
- 11 Tyler Roberson, Syracuse (A)
- 10 five times

Assists

- 11 Chris Jones, Louisville
- 11 Xavier Rathan-Mayes, FSU (H)
- 9 Tyus Jones, Duke
- 8 Rashun Davis, Radford
- 8 Rakiya Battle, AAMU

Steals

- 5 Jevon Carter, WVU
- 5 Patrick Heckmann, Boston College
- 4 Ladarius Tabb, AAMU
- 4 Michael Gbinijie, Syracuse (A)
- 4 Rakeem Christmas, Syracuse (A)
- 3 six times

Blocks

- 6 Phillip Anglade, VMI
- 5 Rakeem Christmas, Syracuse (A)
- 3 8 times

Where to Find It

Many Virginia Tech men's basketball facts are available on hokiesports.com ... Below is a listing of URLs that may be helpful to the media.

The Last Time:

http://www.hokiesports.com/lasttime.html

Tech's all-time games vs. ranked opponents:

http://www.hokiesports.com/mbasketball/rankedopp.html

Opponent History:

http://www.hokiesports.com/mbasketball/opponents.html

Past Schedules:

http://www.hokiesports.com/mbasketball/ pastschedules.html

All-time overtime games:

http://www.hokiesports.com/lasttime.html go to men's basketball and toggle the "Show Only OT Games" button

The Last Time page is customizable to search a wide range of topics.

Player bio pages have career highs, multiple splits and career game-by-game stats.

Beyer Earns Academic Award

Christian Beyer was named to the Capital One Academic All-District 3 first team ... The senior from New Bern, North Carolina, a former walk-on who has earned a scholarship, will graduate in May with a degree in human nutrition, food & exercise and has accepted a place in medical school at UNC next year.

Hokies in Overtime

The Hokies are now 61-47 all-time in overtime games ... Tech is 1-1 this season and was 1-1 in overtime games last season ... Tech is 27-24 in road overtime games, 27-10 in home overtime games, and 7-13 on neutral courts ... Tech is 14-7 in ACC overtime games ... Tech is 3-8 all-time in overtime games against ranked teams ... Tech is 5-9 in double-overtime games and 1-2 in triple overtime games.

Finally a Two

After hitting a twopoint field goal in the loss at Miami, **Will Johnston** has made 67 field goals and all but six of them have been three-pointers ... He made a career-high four three-pointers in the



Will Johnston

win over Furman, a feat he matched at FSU last season.

Virginia Tech Athletics Communications ON THE INTERNET WHO TO CONTACT

www.hokiesports.com

The official Web site of Virginia Tech athletics provides media and fans with schedules, results, rosters, bios, statistics, general releases and game notes on the Hokies.

The Gameday section has live stats, radio and television coverage information and other pertinent information. This section is for home games only.

The improved HokieVision page offers a wide range of fun, insightful and useful videos on and about the Hokies.

hokiesports.com/media

A media-only Web site is designed to make the media's job easier. Here you will find highresolution, color mug shots of every Hokie basketball player and coach available to download. Please contact the Athletics Communications Office for access to this media-only site.

Twitter

Follow the Hokies on Twitter @VT_MBBall.

Instagram

Follow the Hokies on Instagram @vthokiembb.

#HokieHuddle

The newest feature on hokiesports.com, #HokieHuddle gives fans and other interested individuals a behind-the-scenes look at all Virginia Tech sports. The men's basketball Huddle, available from a link off of the men's basketball page, offers videos, photo galleries, tweets, instagams and blogs about the Hokies.

http://www.hokiesports.com/mbasketball/huddle/

www.theacc.com

Updated standings, results, schedules, statistics and notes are posted each week during the season.

What is a Hokie?

That's the most frequently asked question regarding Virginia Tech athletics ... The answer leads all the way back to 1896 when Virginia Agricultural and Mechanical College changed its name to Virginia Polytechnic Institute ... With the change came the necessity for writing a new cheer and a contest for such a purpose was held by the student body ... Senior O.M. Stull won first prize for his "Old Hokie" yell which still is used today ... Later, when asked if "Hokie" had any special meaning, Stull explained the words he used had no hidden or symbolic meaning, but had been thought up in an effort to get attention ... Hokie soon became a nickname for all Tech teams and for those people loyal to Tech athletics.

Request for Interviews

Men's Basketball ACO

Bill Dyer (540) 231-8852 - office (540) 998-5906 - cell wdyer@vt.edu

Social Media Contact

April Goode a.goode@vt.edu

Requests for Photos

Director of Photography

Dave Knachel (540) 231-1838 dknachel@vt.edu



Bill Dyer
Associate Director of
Athletics Communications

April Goode
Director of
Social Communications



Coming Attractions

On Wednesday, Nov. 12, Virginia Tech announced the signings of three players to National Letters of Intent ... Chris Clarke is a 6-6, 185 lbs., wing from Virginia Beach, Virginia ... Justin Robinson is a 6-1, 170 lbs. point guard from Manassas, Virginia ... Kerry Blackshear Jr., is a 6-8, 230 lbs., forward from Orlando, Florida ... This trio will enroll at Virginia Tech in the fall of 2015.

Our Name, Please

When referring to Virginia Tech, we ask that you please leave it at that - Virginia Tech ... Virginia Tech University is not now and never has been a name for the school ... The official name of the university is Virginia Polytechnic Institute and State University ... "Vah Tech", VPI, VPI&SU, VPI and SU and Va. Tech are also not recognized names and should not be used ... VT is acceptable as a shortened, agate form ... When referring to the school by its nickname, please use "Hokies" ... Your help in these matters is appreciated.

Head Coach Buzz Williams



Buzz Williams is in his first season as the head men's basketball coach at Virginia Tech. Williams came to the Hokies following six seasons as the head coach of the Marquette Golden Eagles. At Marquette, Williams had a record of 139-69 and led the team to five NCAA appearances, including a trip to the regional finals in the 2012-13 season, the same season the team won the Big East Conference regular season title. Williams led the Golden Eagles to a 69-39 Big East Conference record during his time in Milwaukee. Six Marquette players have made it to the NBA during Williams' tenure. His overall coaching record entering the 2015 ACC Tournament is 163-107.

"I am extremely excited about welcoming Buzz Williams to the Hokie Nation," Virginia Tech Director of Athletics Whit Babcock said at the time of Williams' hiring in March. "Buzz is a proven winner who has earned his way up through the ranks with a strong track record of success. I am confident he will energize our fan base and help make Virginia Tech basketball competitive in the Atlantic Coast Conference. I know he will recruit at the highest level."

"It's never easy to leave a great school like Marquette, where I spent seven wonderful years, six as the head coach," Williams said. "But this is a special situation to work at a place like Virginia Tech. I've heard tremendous things about this terrific institution and this is

an outstanding opportunity to build a program. My family and I look forward to becoming a part of this great university and community, and taking on the challenges associated with succeeding in the ACC."

Williams was an assistant at Marquette in the 2007-08 season. MU concluded the year 25-10 and advanced to the second round of the NCAA Tournament for the first time since 2003.

His coaching career has included stints as an assistant, associate head and head coach. He has been at the NCAA Division I level for 19 seasons, and 2013-14 was his seventh campaign as a head coach. Williams has recruited and coached over 20 players who have earned all-conference accolades, including two league players of the year, two conference freshmen of the year and four Associated Press All-Americans.

Williams arrived in Milwaukee after serving for one season as the head coach at the University of New Orleans. He guided the Privateers to a 14-win campaign in 2006-07 and his roster featured Bo McCalebb, the Sun Belt Conference Player of the Year, UNO claimed fourth place in the Sun Belt's Western Division and advanced to the league tournament quarterfinals. The squad claimed as many victories on the road that season as it had in the previous three seasons combined. His recruiting class for the 2007-08 season was ranked in the top-50 nationally by HoopScoopOnline.com.

Prior to UNO, Williams served as an assistant coach and recruiting

coordinator at Texas A&M for two seasons (2004-05 and 2005-06) under head coach Billy Gillispie. Both of his recruiting classes with the Aggies were ranked among the best in the nation and featured some of the top-ranked talent at the prep level. The squad made its first NCAA Tournament appearance in 25 years in 2005-06 and the previous team posted the top turnaround in the nation, improving its win total in 2004-05 by 14 games compared to 2003-04.

Williams spent four seasons (2000-01 through 2003-04) at Colorado State, serving as an assistant the first three seasons before being promoted to associate head coach in 2003-04. Two of his recruiting classes were ranked among the 40-best in the nation, including the 2003 group, which was tabbed No. 1 in the Mountain West Conference. Colorado State made its first NCAA Tournament appearance in 13 years during his tenure and he was named one of the top assistants in the country by HoopScoopOnline.com.

The Van Alstyne, Texas, native was previously an assistant at Northwestern State (1999-2000), Texas A&M- Kingsville (1998-99) and Texas-Arlington (1994-98). He earned a bachelor's degree in kinesiology from Oklahoma City University in 1994 before completing his master's work in the same field at Texas A&M-Kingsville in 1999.

Williams is married to the former Corey Norman and the couple has two daughters, Zera and Addyson, and two sons, Calvin and Mason.



2014-15 Roster



Numerical Roster

No.	Name	POS	HT	WT	CL	HOMETOWN	HS/OTHER
0	Shane Henry	F	6-8	190	Jr.	Decatur, Ga.	Newton/Georgia Perimeter College
1	Malik Müller	G	6-3	220	r-Fr.	Frankfurt, Germany	Urspring
3	Adam Smith	G	6-1	170	r-Jr.	Jonesboro, Ga.	Fayette County /UNC Wilmington
4	Seth Allen*	G	6-1	195	Jr.	Woodbridge, Va.	Fredericksburg Christian/Maryland
10	Justin Bibbs	G	6-5	220	Fr.	Dayton, Ohio	Montverde Academy (Fla.)
11	Devin Wilson	G	6-4	190	So.	McKees Rocks, Pa.	Montour
13	Ahmed Hill	G	6-5	195	Fr.	Augusta, Ga.	Aquinas
14	Greg Donlon	F	6-8	230	Jr.	Midlothian, Va.	Cosby
21	Satchel Pierce	F	7-0	255	Fr.	Barberton, Ohio	The Kiski School (Pa.)
22	Christian Beyer	F	6-7	220	Sr.	New Bern, N.C.	New Bern
23	Jalen Hudson	G	6-5	195	Fr.	Richmond, Va.	St. Vincent-St. Mary
25	Will Johnston	G	6-4	210	Sr.	Midlothian, Va.	Midlothian
32	Zach LeDay*	F	6-7	235	Jr.	Dallas, Texas	The Colony/South Florida

^{* -} Must sit out 2014-15 season due to NCAA Transfer rules

Coaching Staff

Head Coach: Buzz Williams (Oklahoma City, 1994) **Assistant Coaches:** Isaac Chew (Avila, 1998)

Steve Roccaforte (Lamar, 1989) Jamie McNeilly (New Orleans, 2007)

Director of Men's Basketball Operations: Jeff Reynolds (UNCG, 1978)

Director of Player Personnel: Devin Johnson

Director of Student-Athlete Development: Steve Thomas

Director of Strength & Conditioning, Basketball Programs: David Jackson

Assistant Athletics Director/Sports Medicine: Ernest Eugene

Assistant to the Head Coach: Lyle Wolf



Hokies in NCAA Stats

In the most current release of NCAA stats (March 8, 2015), the Hokies are 22nd in three-point field goal percentage and 66th in made three-pointers per game.

How To Say It

Cassell Coliseum	Castle
Malik Müller	ma-LEEK MUHL-ler
Ahmed Hill	uh-MED
Christian Beyer	BUY-er
Steve Roccaforte	ROCK- ah-fort

The Last Time That...

Tech scored 100 points and won: 105-92, vs. VMI, 11-18-13

Tech scored 100 points and lost: 100-104 2OT vs. Maryland, 2-27-10

Tech played in overtime: 86-91, OT, vs. Duke, 2-25-15

Tech played in consecutive overtime games: 75-74 at Clemson, 2-8-06 & 77-81 at Virginia, 2-11-06

Tech played 2 OT: 57-62, 2OT at Pittsburgh, 2-8-14

Tech played 3 OT: 86-90 at WVU, 2-2-83

Tech scored 100+ points: 105-92, vs. VMI, 11-18-13
Tech scored 90-99 points: 95-79, vs. lowa, 11-27-12
Tech scored 80-89 points: 86-91, OT, vs. Duke, 2-25-15
Tech scored 70-79 points: 70-72, at Syracuse, 2-3-15
Tech scored 60-69 points: 61-82, vs. Miami, 3-7-15

Tech scored 50-59 points: 59-66, vs. Boston College, 3-2-15

Tech scored 40-49 points: 47-50 vs. Virginia, 1-25-15

Tech scored 30-39 points: 33-43 at East Carolina, 1966-67 season Tech scored 20-29 points: 27-40 at McGuire Gen., 1945-46 season Tech scored 10-19 points: 16-45 at Virginia, 1938-1939 season Tech scored less than 10 points: 7-31 at W&L, 1922-1923 season Tech allowed 100+ points: 100-104, 20T vs. Maryland, 2-27-10

Tech allowed 90-99 points: 86-91, OT, vs. Duke, 2-25-15 Tech allowed 80-89 points: 61-82, vs. Miami, 3-7-15

Tech allowed 70-79 points: 52-76, at Miami, 2-18-15

Tech allowed 60-69 points: 59-66, vs. Boston College, 3-2-15

Tech allowed 50-59 points: 47-50 vs. Virginia, 1-25-15

Tech allowed 40-49 points: 71-46, vs. Maryland-Eastern Shore, 12-14-14

Tech allowed 30-39 points: 99-34, vs. Mount St. Mary's, 1-2-11

Tech allowed 20-29 points: 31-25 vs. Richmond, 2-1-46

Tech allowed 10-19 points: 60-19 vs. Lynchburg College, 1-9-46 Tech allowed less than 10 points: 28-9 vs. Hampden-Sydney, 1-17-23

Largest margin of victory: 83 points vs. Randolph Macon Academy, 87-4, 1-10-11 Largest margin of victory in an ACC game: 29 points vs. Wake Forest, 94-65, 1-15-11

Two Tech players recorded double-doubles in a game: C.J. Barksdale (14 pts./10 rebs.) & Jarell Eddie (13 pts./10 rebs.) vs. Radford, 11-29-13 Two Tech players recorded double-doubles in consecutive games: vs. UNC, ACC Tournament, 3-13-09 and vs. Duquesne, NIT, 3-18-09

VT vs. The Conferences

ACC REGULAR SEASON	2-16
Big 12 (West Virginia)	0-1
Big South (Liberty, Radford, Presbyterian)	2-1
Big Ten (Penn State)	0-1
Mid-American (Miami University)	1-0
MEAC (UMES, Morgan State)	2-0
Missouri Valley (Northern Iowa)	0-1
SWAC (Alabama State)	1-0
Southern (The Citadel, VMI)	2-0
Sun Belt (Appalachian State)	0-1
Total	10-21

Seven the Hard Way

Virginia Tech will play at least seven nationally-ranked teams this season, tied for the most in one season since joining the ACC in the 2004-05 season ... Tech also played seven ranked teams in the 2011-12, 2008-09 and 2005-06 seasons.

Buzz's Bunch

Buzz's Bunch is a non-profit organization that Coach Buzz Williams created five years ago when he was first named head coach at Marquette University.

Buzz's Bunch is a way to bring together children with disabilities and help them to fall in love with the game of basketball. Since it's creation, the group has evolved into so much more. Buzz's Bunch members create some unforgettable relationships and memories. Most of all, every player, coach, or staff member feels lucky to learn from these members and be touched by them.

Being a Buzz's Bunch member includes an invitation to a camp over the summer, which includes spending time with the team and staff, lunch and a free t-shirt. Additionally, there is a Buzz's Bunch calendar at the beginning of the year and another event over the winter. The team tries to keep in touch with members throughout the year and the organization changes with time as new opportunities exist.

For more information, contact info@ buzzsbunch.com or log-on to http:// coachbuzzwilliams.com/buzzsbunch/

Compare & Contrast

W I	••••••	441 0
65.4	Points	68.7
68.4	Points Allowed	71.8
44.6%	FG%	42.0%
43.9%	FG% Defense	44.9%
39.3%	3FG%	33.4%
35.0%	3FG% Defense	33.5%
63.4%	FT%	63.5%
29.8	Rebounds	37.5
-6.3	Rebound Margin	+3.0
12.1	Assists	13.9
12.0	Turnovers	13.5
4.3	Steals	6.6
3.0	Blocks	3.8

Career Double-Doubles

2014-15 Season

Devin Wilson (2)

vs. Morgan State (10 pts./11 asts.*) vs. Duke (10 pts./11 asts.*)

Justin Bibbs (1)

vs. Syracuse (22 pts*./11 asts.*)

* - career highs at the time

The Last Time That...

Tech player had five or more steals: Manny Atkins (5) vs. Mount St. Mary's, 1-2-11

Tech player had 10 or more assists in a game: Devin Wilson (11) vs. Duke, 2-25-15

Tech player had 20 or more rebounds in a game: Jeff Allen (21) vs. Longwood, 12-14-08

Two Tech players had double figures in rebounds: C.J. Barksdale (10 rebs.) & Jarell Eddie (10 rebs.) vs. Radford, 11-29-13

Two Tech players had five or more assists: Devin Wilson (5) & Adam Smith (5) vs. Michigan State, 11-22-13

Two Tech players scored 20 or more points: Adam Smith (26 points) and Malik Muller (22 points) vs. Pittsburgh, 1-27-15

Two Tech players scored 20 or more points in consecutive games: Erick Green & Jarell Eddie 11-19-12 & 11-23-12

Tech freshman scored 20 or more points in a game: 23, Jalen Hudson, vs. Duke, 2-25-15

Two Tech freshmen scored in double figures in a game: Justin Bibbs (19 pts.) & Jalen Hudson (18 pts.) at Syracuse, 2-3-15

Three Tech freshmen scored in double figures in a game: Ahmed Hill (11 pts.), Jalen Hudson (23 pts.) & Justin Bibbs (10 pts.) vs. Duke, 2-25-15

Tech player scored 30-39 points in a game: 34, Jarell Eddie vs. Winthrop, 12-3-13

Tech player scored 40-49 points in a game: 41, Dorenzo Hudson vs. Seton Hall, 1-2-10

Tech player scored 50+ points in a game: 51, Bimbo Coles vs. Southern Miss., 2-6-88

Tech defeated a ranked opponent on the road: 80-77 at No. 12/13 Clemson, 2-25-09

Tech defeated a ranked opponent at home: 81-71, vs. No. 15/17 Oklahoma State, 12-1-12

Tech defeated a ranked opponent on a neutral court: 72-64, vs. No. 21 Virginia, 12-28-95, Roanoke Civic Center

Tech player had consecutive double-doubles: Jarell Eddie, 11-26-13 & 11-29-13

Tech player had seven consecutive double-doubles: Jeff Allen, 1-25-11, 1-30-11, 2-2-11, 2-5-11, 2-13-11, 2-15-11 & 2-19-11

Tech held opponent without a double-figure scorer: 65-47 vs. Miami, ACC Tournament, 3-12-09

No Tech player scored in double figures: 41-57 vs. Temple, 2-25-96

Tech had six players score in double figures: at Wake Forest, 1-31-15

Tech did not make a three-point field goal: at Providence, 2-1-03

Tech's opponent did not make a three-point field goal: at NC State, 2-10-10

Tech did not shoot a free throw in the first half: at Miami, 12-8-13

Tech did not shoot a free throw in the second half: vs. Virginia, 12-5-10

Tech allowed a triple-double: Iman Shumpert (22 pts., 12 rebs., 11 assists), at Georgia Tech, 1-25-11

Tech held an opponent under 10 points in a half: 9 points, vs. Eastern Michigan, 12-22-11

Tech held an opponent under 20 points in a half: 17 pts., vs. Furman, 11-26-13

Tech had double-figures in blocked shots: 13, 87-82, vs. West Virginia, 11-12-13

Tech came back from a double-figure deficit to win: 13 pts. (37-24), at Miami, 12-8-13

Tech led by 20-or-more points at half time of a game: 22 pts., 39-17, vs. Miami University, 11-26-14 Tech had a walk-on score in double figures: Christian Beyer, 13 pts., vs. Alabama A&M, 12-14-14

2014-15 Starters						
Smith, Johnston, Hill, Bibbs, Beyer						
Wilson, Müller, Smith, Bibbs, van Zegeren	2-1					
Wilson, Smith, Hill, Bibbs, Henry	2-3					
Wilson, Johnston, Hill, Bibbs, Henry	1-0					
Wilson Johnston Hill Hudson Henry	1-1					
Smith, Bibbs, Hill, Müller, Henry	1-2					
Wilson, Müller, Hill, Bibbs, Henry	1-3					
Wilson, Johnston, Hill, Smith, Pierce	0-1					
Wilson, Johnston, Hill, Smith, Beyer	0-1					
Wilson, Johnston, Hill, Müller, Pierce	0-2					
Wilson, Smith, Hill, Müller, Pierce	0-2					
Wilson, Johnston, Hill, Hudson, Pierce	0-2					
Wilson, Smith, Hill, Müller, Beyer	0-3					
·						

Keeping an Eye Open

Entering the ACC Tournament, the Hokies are shooting 39.3 percent from three-point range, best in the ACC ... The Virginia Tech school record for three-point field goal percentage in a season is 39.5 percent, set in the 1995-96 season ... Current Virginia Tech strength coach **David Jackson** was a member of the team, along with his twin brother. Jim.

It Runs in the Family

Virginia Tech senior **Will Johnston** is not the only student-athlete in his family ... Older sister, Paige, ran track at Arkansas ... Younger sister, Marie, runs track at Virginia Tech this season after transferring from Wake Forest ... Youngest sister, Kari, was a freshman on Virginia Tech's nationally-ranked women's soccer team ... Will has seven sisters in all.

On This Date

Virginia Tech is 2-5 all-time in games played on March 10 ... Tech lost its last game on this date, 90-79 at Wake Forest in 2013 ... Tech is 1-1 in ACC Tournament games on this date, most recently a 59-43 win over Georgia Tech in the first round of the 2011 ACC Tournament here in the Greensboro Coliseum ... Tech is 2-3 in conference tournament games on March 10 ... The Hokies are 0-1 against Wake Forest on this date ... Tech is 159-119 all-time on Tuesdays.

500-Plus in the Cassell

The Hokies have a 547-183 overall record in Cassell Coliseum, good for a .749 winning percentage ... The win over Florida State on Jan. 8, 2011, was the 500th victory in the building ... Tech defeated Rhode Island, 86-63, on Nov. 20, 2002, in its 500th game in the arena ... Tech has had just one break-even home season and two losing season in Cassell Coliseum ... The Hokies finished 9-9 in Cassell Coliseum this season.

CHRISTIAN BEYER

#22



SENIOR • FORWARD • 6-7 • 220 NEW BERN, N.C. • NEW BERN

ASO		

Opponent Maryland-Eastern Shore Liberty # Appalachian State vs. Northern Iowa #	Min 1	FG-A-% 0-0000 DNP DNP DNP	3FG-A-% 0-0000	FT-A-% 0-0000	O-D-T 0-0-0	A 0	TO 0	Blk 1	Stl 0	Pts 0
vs. Miami (OH) #	2	0-1000	0-0000	0-0000	0-0-0	0	0	0	0	0
Morgan State # at Penn State ^ Radford	1	0-0000 DNP DNP	0-0000	0-0000	0-0-0	0	0	0	0	0
- Alabama A&M	27	5-7714	0-0000	3-4750	4-5-9	2	2	0	1	13
- The Citadel	6	0-1000	0-0000	0-0000	1-0-1	0	0	0	0	0
VMI	8	1-2500	0-0000	0-0000	0-2-2	1	1	0	0	2
Presbyterian	12	0-0000	0-0000	0-0000	0-2-2	0	1	0	0	0
at 17/15 West Virginia Syracuse*	1	0-0000 DNP DNP	0-0000	0-0000	0-0-0	0	0	0	0	0
at Florida State*	2	0-0000	0-0000	0-0000	0-0-0	0	0	0	0	0
at 6/7 Louisville*	5	0-0000	0-0000	0-0000	0-0-0	0	1	0	0	0
at 15/16 North Carolina*	7	3-4750	1-1-1.000	0-0000	1-2-3	0	0	0	1	7
8/9 Notre Dame*	13	2-3667	0-0000	0-0000	0-3-3	0	0	0	0	4
2/2 Virginia*	28	3-6500	0-0000	1-1-1.000	3-2-5	0	1	1	0	7
Pittsburgh* at Wake Forest* at Syracuse*	27	4-5800 DNP	0-0000	2-4500	2-4-6	0	Ó	Ó	0	10
Florida State*	22	1-3333	0-0000	1-1-1.000	0-4-4	3	1	0	0	3
Georgia Tech*	26	3-4750	0-0000	1-2500	1-4-5	0	0	0	2	7
at Clemson*	14	1-3333	1-1-1.000	0-0000	0-4-4	0	2	0	0	3
at Miami*	17	0-2000	0-0000	0-0000	1-0-1	1	0	0	0	0
- at NC State*	23	4-4-1.000	0-0000	0-0000	4-3-7	3	1	0	0	8
- #4 Duke	12	0-0000	0-0000	2-2-1.000	0-3-3	0	1	0	1	2
- at #2 Virginia*	22	3-6500	0-0000	0-0000	3-3-6	0	0	0	0	6
- Boston College*	23	3-5600	0-0000	0-0000	2-6-8	0	2	1	1	6
- Miami* Wake Forest +	10	1-1-1.000	0-0000	0-0000	0-1-1	0	- 1	0	0	2

^{*-} ACC games; # - Cancun Challenge; ^ -ACC/Big Ten Challenge; + - ACC Tournament

2014-2015 NOTES

Made his first start of the season against Alabama A&M, scoring 13 points and grabbing nine rebounds ... Had two points and two rebounds against VMI .. Scored seven points and grabbed three rebounds in just seven minutes off the bench against No. 8 Notre Dame ... Gave the Hokies quality minutes off the bench and added four points and three rebounds against No. 2 Virginia ... Scored seven points and grabbed five rebounds in the win over Pitt ... Had 10 points and six rebounds at Wake Forest ... Scored three points and grabbed four rebounds against Florida State ... Brought down five rebounds and scored seven points in the win against Georgia Tech ... Grabbed four rebounds and added a three-pointer at Clemson ... Didn't miss a shot, scoring eight points and adding seven rebounds and three assists at NC State ... Scored six points and grabbed six rebounds at No. 2 Virginia ... Brought down eight rebounds and scored six points against Boston College.

SEASON/CAREER GAME HIGHS

POINTS

Season 13 vs Alabama A&M (12/14/14) Career 13 vs Alabama A&M (12/14/14) ACC 10 at Wake Forest (1/31/15)

MINUTES PLAYED

 Season
 28 vs Pitt (1/27/15)

 Career
 28 vs Pitt (1/27/15)

 ACC
 28 vs Pitt (1/27/15)

FIELD GOALS MADE

Season 5 vs Alabama A&M (12/14/14) Career 5 vs Alabama A&M (12/14/14) ACC 4 at WF (1/31/15), at NC State (2/21/15)

FIELD GOAL ATTEMPTS

Season 7 vs Alabama A&M (12/14/14) Career 7 vs Alabama A&M (12/14/14) ACC 6 vs Pitt (1/27/15), at Virginia (2/28/15)

3-PT FIELD GOALS MADE

 Season
 1 vs ND(1/22/15), at CU (2/14/15)

 Career
 1, 5x, last at Clemson (2/14/15)

 ACC
 1, 3x, last at Clemson (2/14/15)

3-PT FIELD GOAL ATTEMPTS

Season 1vs ND (1/22/15), at CU (2/14/15) Career 3 vs MVSU (12/10/12) ACC 1, 9x, last at Clemson (2/14/15)

FREE THROWS MADE

Season 3 vs Alabama A&M (12/14/14) Career3 vs Brad. (12/22/12), vs Al A&M (12/14/14) ACC 2 vs BC (1/9/13), at WF (1/31/15)

FREE THROW ATTEMPTS

Season 4 vs Al A&M (12/14/14), at WF (1/31/15) Career 4, 3x, last at Wake Forest (1/31/15) ACC 4 at Wake Forest (1/31/15)

REBOUNDS

 Season
 9 vs Alabama A&M (12/14/14)

 Career
 11 vs BYU (12/19/12)

 ACC
 8 vs BC (1/9/13), vs BC (3/2/15)

ASSISTS

 Season
 3 at NC State (2/21/15)

 Career
 3 at NC State (2/21/15)

 ACC
 3at NC State (2/21/15)

BLOCKS

Season 1, 3x, last vs Boston College (3/2/15) Career 1, 7x, lastvs Boston College (3/2/15) ACC 1, 4x, last vs Boston College (3/2/15)

STEALS

Season 2 vs Georgia Tech (2/10/15) Career 2 vs Brad (12/22/12), vs GT (2/10/15) ACC 2 at Md (1/7/13), vs GT (2/10/15)



		CARLER STATISTICS												
1	Year	GP-GS	Min-Avg.	FGM-FGA-Pct.	3FG-FGA-Pct.	FTM-FTA-Pct.	OffDef.	Reb-Avg.	A-TO	Blk	Stl	TP-Avg.		
	12-13	23-0	218-9.5	15-37405	1-9111	11-16688	23-42	65-2.8	5-10	3	4	42-1.8		
	13-14	28-1	269-9.6	13-25520	2-7286	3-9333	19-44	63-2.3	10-14	1	5	31-1.1		
	14-15	23-7	309-13.4	34-57596	2-2-1.000	10-15667	22-49	71-3.1	10-14	3	7	80-3.5		
	Career	74-8	796-10.8	62-119521	5-18278	24-40600	64-135	199-2.7	25-38	7	16	153-2.1		
ı														

WILL JOHNSTON

SENIOR • GUARD • 6-4 • 225 MIDLOTHIAN, VA. • MIDLOTHIAN #25



SEASON STATISTICS

Opponent	Min	FG-A-%	3FG-A-%	FT-A-%	O-D-T	Α	то	Blk	Stl	Pts
Maryland-Eastern Shore	7	1-1-1.000	1-1-1.000	0-0000	0-1-1	0	0	0	0	3
Liberty #	1	0-0000	0-0000	0-0000	0-0-0	0	0	0	0	0
Appalachian State	13	1-4250	1-4250	0-0000	0-0-0	1	0	0	0	3
vs. Northern Iowa #	8	1-2500	1-2500	0-0000	0-2-2	0	0	0	0	3
-vs. Miami (OH) #	13	0-1000	0-1000	0-0000	0-0-0	0	0	0	1	0
Morgan State #	15	2-2-1.000	1-1-1.000	3-3-1.000	1-1-2	0	1	0	0	8
at Penn State ^	2	0-0000	0-0000	0-0000	0-0-0	0	0	0	0	0
Radford		DNP								
-Alabama A&M	26	3-8375	2-7286	0-0000	1-1-2	0	0	0	0	8
-The Citadel	7	0-0000	0-0000	0-0000	0-1-1	0	0	0	0	0
VMI		DNP								
Presbyterian		DNP								
at 17/15 West Virginia	11	2-3667	2-3667	0-0000	0-0-0	1	0	0	1	6
Syracuse*	14	2-3667	2-3667	1-2500	3-0-3	1	1	0	0	7
at Florida State*	20	2-3667	2-3667	0-0000	0-1-1	3	0	0	0	6
-at 6/7 Louisville*	9	0-1000	0-1000	0-0000	0-1-1	0	0	0	0	0
at 15/16 North Carolina*	27	3-9333	3-7429	0-0000	0-1-1	0	0	0	0	9
-8/9 Notre Dame*	26	1-3333	1-3333	0-0000	1-2-3	1	0	0	0	3
-2/2 Virginia*	14	0-3000	0-2000	0-0000	0-0-0	0	0	1	0	0
-Pittsburgh*	11	0-1000	0-1000	0-0000	0-1-1	0	0	0	0	0
-at Wake Forest*	5	0-1000	0-1000	0-0000	1-0-1	0	0	0	0	0
at Syracuse*		DNP								
Florida State*		DNP								
Georgia Tech*		DNP								
at Clemson*		DNP								
at Miami*	15	1-3333	0-2000	0-0000	0-2-2	0	0	0	1	2
at NC State*	9	0-3000	0-1000	0-0000	0-0-0	1	0	0	0	0
#4 Duke	1	0-0000	0-0000	0-0000	0-0-0	0	0	0	0	0
at #2 Virginia*	2	0-1000	0-0000	0-0000	0-0-0	0	0	0	0	0
Boston College*	3	0-0000	0-0000	0-0000	0-0-0	0	0	0	0	0
-Miami*	18	1-3333	1-3333	0-0000	0-4-4	0	0	0	0	3
Wake Forest +										

^{*-} ACC games; # - Cancun Challenge; ^ -ACC/Big Ten Challenge; + - ACC Tournament

2014-2015 NOTES

Scored three points aginst UMES and Appalachian State ... Had three points and two rebounds against Northern lowa ... Didn't miss a shot against Morgan State, finishing with eight points and two rebounds ... Scored eight points and grabbed two rebounds against Alabama A&M ... Scored six points in limited action at No. 17 West Virginia ... Had seven points and three rebounds against Syracuse ... Scored six points and added three assists at Florida State ... Scored nine points at No. 15 North Carolina ... Missed four games following surgery on his right elbow ... Returned to action at Miami ... Hit a three and grabbed a season-best four rebounds against Miami.

SEASON/CAREER GAME HIGHS

POINTS

Season 8 vs MSU (11/30/14), vs Al A&M (12/14/14) Career 12 vs Furman (11/26/13), at FSU (2/5/14) ACC 12 at Florida State (2/5/14)

MINUTES PLAYED

 Season
 27 at North Carolina (1/18/15)

 Career
 38 at Maryland (3/4/14)

 ACC
 38 at Maryland (3/4/14)

FIELD GOALS MADE

Season 3 vs Al. A&M (12/14/14), at UNC (1/18/15) Career 4 vs Furman (11/26/13), at FSU (2/5/14) ACC 4 at Florida State (2/5/14)

FIELD GOAL ATTEMPTS

Season 9 at North Carolina (1/18/15) Career 9 at North Carolina (1/18/15) ACC 9 at North Carolina (1/18/15)

3-PT FIELD GOALS MADE

Season 3 at North Carolina (1/18/15) Career 4 vs Furman (11/26/13), at FSU (2/5/14) ACC 4 at Florida State (2/5/14)

3-PT FIELD GOAL ATTEMPTS

Season 7 vs Al A&M (12/14/14), at UNC (1/18/15) Career 7, 4x, last at North Carolina (1/18/15) ACC 7 at FSU (2/5/14), at UNC (1/18/15)

FREE THROWS MADE

Season 3 vs Morgan State (11/30/14) Career 3 at BYU (12/29/12), vs MSU (11/30/14) ACC 2 vs WF (1/22/14), vs Maryland (2/1/14)

FREE THROW ATTEMPTS

 Season
 3 vs Morgan State (11/30/14)

 Career
 4 at BYU (12/29/12)

 ACC
 3 vs Wake Forest (1/22/14)

REBOUNDS

 Season
 4 vs Miami (3/7/15)

 Career
 6 vs Virginia (2/18/14)

 ACC
 6 vs Virginia (2/18/14)

ASSISTS

Season 3 at Florida State (1/6/15) Career 3 at Florida State (1/6/15) ACC 3 at Florida State (1/6/15)

BLOCKS

 Season
 1 vs Virginia (1/25/15)

 Career
 1 vs Virginia (1/25/15)

 ACC
 1 vs Virginia (1/25/15)

STEALS

Season1 vs Miami (OH) (11/26), at WVU (12/30/14) Career 3 vs Florida State (2/24/13) ACC 3 vs Florida State (2/24/13)



	CAREER STATISTICS													
Year	GP-GS	Min-Avg.	FGM-FGA-Pct.	3FG-FGA-Pct.	FTM-FTA-Pct.	OffDef.	Reb-Avg.	A-TO	Blk	Stl	TP-Avg.			
11-12	4-0	8-2.0	1-3333	1-3333	0-0000	0-0	0-0.0	0-0	0	0	3-0.8			
12-13	29-4	322-11.1	18-52346	17-48354	5-11455	3-9	12-0.4	8-5	0	7	58-2.0			
13-14	30-10	598-19.9	29-82354	27-75360	11-17647	5-57	62-2.1	20-14	1	10	96-3.2			
14-15	24-10	277-11.5	20-55364	17-46370	4-5800	7-18	25-1.0	8-2	1	3	61-2.5			
Career	87-24	1205-13.9	68-192354	62-172360	20-33606	15-84	99-1.1	36-21	2	20	218-2.5			

ADAM SMITH

#3



R-JUNIOR • GUARD • 6-1 • 170 JONESBORO, GA • UNC WILMINGTON

SEASON STATISTICS

Opponent	Min	FG-A-%	3FG-A-%	FT-A-%	O-D-T	Α	то	Blk	Stl	Pts
-Maryland-Eastern Shore	27	3-6500	1-4250	0-0000	0-3-3	0	1	0	0	7
-Liberty #	31	5-8625	3-4750	0-1000	0-1-1	1	0	0	1	13
-Appalachian State	25	5-10500	1-4250	0-0000	0-1-1	0	2	0	1	11
vs. Northern Iowa #	26	3-8375	1-5200	0-0000	0-1-1	1	1	0	0	7
vs. Miami (OH) #	33	9-14643	5-7714	3-4750	0-6-6	1	1	1	0	26
Morgan State #	32	7-11636	6-10600	2-3667	0-3-3	0	1	0	0	22
at Penn State ^	30	2-8250	0-4000	0-0000	0-0-0	1	0	0	0	4
Radford	28	4-9444	2-4500	2-2-1.000	1-2-3	0	2	0	0	12
-Alabama A&M	18	3-7429	1-1-1.000	0-2000	0-1-1	2	0	0	1	7
-The Citadel	30	5-16313	2-7286	4-5800	1-4-5	0	0	1	0	16
-VMI	32	5-13385	0-1000	0-0000	0-2-2	2	0	0	1	10
-Presbyterian	25	5-8625	4-4-1.000	0-0.000	2-5-7	2	0	0	0	14
-at 17/15 West Virginia	29	3-8375	2-4500	2-3667	0-4-4	1	6	0	1	10
-Syracuse*	33	3-13231	1-8125	0-0000	0-1-1	2	1	0	0	7
-at Florida State*	32	8-18444	5-10500	3-3-1.000	3-1-4	1	1	0	0	24
at 6/7 Louisville*	28	7-13538	5-7714	0-1000	1-3-4	0	0	0	1	19
at 15/16 North Carolina*	20	4-9444	3-6500	0-0000	0-2-2	1	1	0	2	11
8/9 Notre Dame*	23	2-11181	0-5000	0-0000	1-2-3	1	0	0	0	4
2/2 Virginia*	36	5-12417	3-9333	2-2-1.000	0-3-3	0	0	0	1	15
Pittsburgh*	42	9-17529	6-11.545	2-2-1.000	0-0-0	1	1	1	0	26
-at Wake Forest*	36	4-11364	2-8250	2-21000	0-4-4	3	1	0	1	12
-at Syracuse*	40	5-11455	3-7429	0-0000	1-1-2	3	2	1	0	13
-Florida State*	36	6-14429	3-6500	4-4-1.000	1-0-1	2	1	0	0	19
-Georgia Tech*	34	6-13462	1-3333	2-3667	1-3-4	0	1	0	1	15
-at Clemson*	33	4-11364	2-6333	3-5600	0-3-3	0	1	0	0	13
-at Miami*	25	5-9555	3-5600	2-3667	0-2-2	0	2	1	1	15
-at NC State*	40	6-12500	3-7429	0-0000	0-3-3	0	1	0	0	15
-#4 Duke	30	5-11455	3-8375	2-2-1.000	1-2-3	0	0	0	0	15
-at #2 Virginia*	36	5-9556	4-7571	5-6833	0-4-4	1	0	0	0	19
-Boston College*	33	7-16438	3-7429	5-6833	1-0-1	1	1	Ō	Ō	22
-Miami*	18	1-6167	0-2000	1-3000	0-0-0	0	0	Ō	Ō	3
Wake Forest +	_					-	-	-	-	_
Trance : Orest 1										

^{*-} ACC games; # - Cancun Challenge; ^ -ACC/Big Ten Challenge; + - ACC Tournament

2014-2015 NOTES

Scored seven points and added three rebounds in the opener against Maryland-Eastern Shore ... Put up 13 points against Liberty ... Led the Hokies with 11 points against Appalachian State ... Scored seven points against Northern Iowa ... Went 5-for-7 frm three to finish with 26 points and six rebounds against Miami (OH) ... Led the way with 22 points, including six threes, against Morgan State ... Had 12 points against Radford ... Scored seven points and returned to the starting line-up against Alabama A&M ... Led the Hokies with 16 points, adding five rebounds against The Citadel ... Scored 10 points and added two assists against VMI. ... Grabbed seven rebounds and put up 14 points against Presbyterian ... Scored 10 points and brought down four rebounds at No. 17 West Virginia ... Scored seven points against Syracuse ... Had his best conference game to date, putting up 24 points, including five three-pointers, and adding four rebounds ... Scored 19 points and grabbed four rebounds at No. 6 Louisville ... Led the Hokies with 11 points at No. 15 North Carolina ... Paced Tech with 15 points, also grabbing three rebounds against No. 2 Virginia ... Hit a long three to force overtime and then sealed the win with another three at the end of overtime to knock off Pitt, dropping 26 points in the game ... Scored 12 points and added four rebounds and three assists at Wake Forest ... Put up 13 points and added three assists at Syracuse ... Helped lead Tech with 19 points against Florida State ... Scored 15 points and grabbed four rebounds in the win over Georgia Tech ... Had 13 points and three rebounds at Clemson ... Scored 15 points at Miami ... Put up 15 points and grabbed three rebounds at NC State ... Scored 15 points against No. 4 Duke ... Put up 19 points and grabbed four rebounds at No. 2 Virginia ... Led the way with 22 points against Boston College.

SEASON/CAREER GAME HIGHS

POINT

Season 26 vs Miami (OH) (11/26), vs Pitt (1/27/15) Career 28 vs Radford (11/29/13) ACC 26 vs Pitt (1/27/15)

MINUTES PLAYED

 Season
 42 vs Pitt (1/27/15)

 Career
 42 vs Pitt (1/27/15)

 ACC
 42 vs Pitt (1/27/15)

FIELD GOALS MADE

Season 9 vs Miami (OH) (11/26), vs Pitt (1/27/15) Career 9, 4x, last vs Pitt (1/27/15) ACC 9 vs Pitt (1/27/15)

FIELD GOAL ATTEMPTS

Season 18 at Florida State (1/6/15) Career 19 vs Michigan State (11/22/13) ACC 18 at Florida State (1/6/15)

3-PT FIELD GOALS MADE

Season 6 vs MSU (11/30/14), vs Pitt (1/27/15) Career 6 vs MSU (11/30/14), vs Pitt (1/27/15) ACC 6 vs Pitt (1/27/15)

3-PT FIELD GOAL ATTEMPTS

 Season
 11 vs Pitt (1/27/15)

 Career
 11 vs Pitt (1/27/15)

 ACC
 11 vs Pitt (1/27/15)

FREE THROWS MADE

Season 5 at UVA (2/28/15), vs BC (3/2/15) Career 8 vs Radford (11/29/13) ACC 5 at UVA (2/28/15), vs BC (3/2/15)

FREE THROW ATTEMPTS

Season 6 at UVA (2/28/15), vs BC (3/2/15) Career 10 vs Radford (11/29/13) ACC 6 at UVA (2/28/15), vs BC (3/2/15)

REBOUNDS

Season 7 vs PC (12/27/14) Career 7 vs PC (12/27/14) ACC 4, 5x, last at Virginia (2/28/15)

ASSISTS

Season 3 at WF (1/31/15), at SU (2/3/15) Career 5 vs MSU (11/22), vs Radford (11/29/13) ACC 3, 3x, last at Syracuse (2/3/15)

BLOCKS

Season 1, 3x, last at Miami (2/18/15) Career 1, 3x, last at Miami (2/18/15) ACC 1 vs Pitt (1/27/15), at Miami (2/18/15)

STEALS

Season 2 at North Carolina (1/18/15) Career 2 at North Carolina (1/18/15) ACC 2 at North Carolina (1/18/15)



		CAREER STATISTICS													
1	Year	GP-GS	Min-Avg.	FGM-FGA-Pct.	3FG-FGA-Pct.	FTM-FTA-Pct.	OffDef.	Reb-Avg.	A-TO	Blk	Stl	TP-Avg.			
	(11-12*	31-29	939-30.3	150-396379	58-175331	67-82817	12-88	100-3.2	49-47	1	15	425-13.7)			
	13-14	14-9	361-25.8	56-146384	24-67358	18-22818	3-29	32-2.3	30-20	0	2	154-11.0			
	14-15	31-21	941-30.4	151-342442	78-181431	46-62742	14-67	81-2.6	29-26	4	12	426-13.7			
	Career	45-30	1302-28.9	207-488424	102-248411	64-84762	17-96	113-2.5	59-46	4	14	580-12.9			
ı	*While at UI	VCW													

SHANE HENRY

#0



Junior • Forward • 6-8 • 190
Decatur, Ga • Georgia Perimeter College

SEASON STATISTICS

Opponent Maryland-Eastern Shore	Min 13	FG-A-% 1-6167	3FG-A-% 0-0000	FT-A-% 1-2500	O-D-T	A	TO	Blk 3	Stl 0	Pts
Liberty #	13	DNP	0 0 .000	1 2 .500	1 7 0	U	O	,	U	,
Appalachian State	4	0-0000	0-0000	0-0000	0-0-0	0	1	0	0	0
-vs. Northern Iowa #	10	1-2500	0-0000	0-0000	0-0-0	0	1	0	0	2
	6	0-2000	0-0000	0-0000	1-1-2	0	2	0	0	0
-vs. Miami (OH) #	11	1-2500	0-0000	0-0000	0-4-4	1	1	3	0	2
-Morgan State #	8	2-5200	0-0000	0-0000	1-2-3	0	0	0	1	4
-at Penn State ^	9	1-3333	0-0000	0-0000	0-2-2	0	0	1	0	2
-Radford	17	3-5600	0-0000	0-0000	4-2-6	0	1	2	0	6
Alabama A&M	9	1-2500	0-0000	0-0000	1-1-2	0	0	2	0	2
The Citadel	_		0-0000	0-0000	4-9-13	0	1	3	0	6
-VMI	24	3-8375			4-9-13 2-3-5	0	3	2	-	0
-Presbyterian	12	0-1000	0-0000	0-0000		•	-	_	0	-
at 17/15 West Virginia	3	0-0000	0-0000	0-0000	0-0-0	0	0	0	0	0
-Syracuse*	18	1-4250	0-0000	0-0000	1-1-2	1	0	2	0	2
-at Florida State*	10	0-0000	0-0000	2-2-1.000	0-1-1	0	1	1	1	2
at 6/7 Louisville*	9	0-1000	0-0000	1-2500	1-0-1	0	1	1	0	1
at 15/16 North Carolina*	20	4-5800	0-0000	2-4500	3-6-9	0	2	1	1	10
-8/9 Notre Dame*	18	0-1000	0-0000	0-2000	0-4-4	1	1	0	0	0
-2/2 Virginia*	6	0-2000	0-0000	0-0000	0-0-0	0	0	1	0	0
-Pittsburgh*	4	0-3000	0-0000	0-0000	2-0-2	0	0	1	0	2
at Wake Forest*	2	0-0000	0-0000	0-0000	0-0-0	0	0	0	0	0
at Syracuse*	7	4-6667	0-0000	1-2500	1-7-8	0	0	1	0	9
Florida State*	9	3-3-1.000	0-0000	0-0000	0-0-0	0	1	0	3	6
-Georgia Tech*	12	4-4-1.000	0-0000	2-3667	0-2-2	0	2	0	0	10
-at Clemson*	19	0-3000	0-0000	0-0000	0-2-2	0	1	1	1	0
-at Miami*	11	0-2000	0-0000	1-2500	0-1-1	0	1	0	1	1
at NC State*	12	0-0000	0-0000	0-0000	1-0-1	0	0	1	0	0
#4 Duke		DNP								
at #2 Virginia*	2	0-1000	0-0000	0-100	0-0-0	0	0	0	0	0
Boston College*	5	0-0000	0-0000	0-0000	0-0-0	0	0	0	0	0
Miami*	6	0-0000	0-0000	0-0000	0-1-1	0	0	0	0	0
Wake Forest +										

^{*-} ACC games; # - Cancun Challenge; ^ -ACC/Big Ten Challenge; + - ACC Tournament

2014-2015 NOTES

Brought down eight rebounds and blocked three shorts in the opener against Maryland-Eastern Shore ... Made the first start of his career against Northern lowa ... Blocked three shots and grabbed four rebounds against Morgan State ... Scored four points and grabbed three rebounds at Penn State ... Blocked a shot and grabbed two rebounds in nine minutes against Radford ... Had six boards and six points against Alabama A&M ... Scored six points and set a new career high with 13 boards against VMI ... Blocked two shots and grabbed five rebounds in 12 minutes against Presbyterian ... Missed just one shot en-route to a 10-point, nine-rebound performance at No. 15 North Carolina ... Scored nine points and grabbed eight rebounds in just seven minutes of action at Syracuse ... Played an efficient nine minutes against Florida State, not missing a shot en-route to a six-point, three-steal performance ... Didn't miss a field goal, putting up 10 points in 12 minutes against Georgia Tech.

SEASON/CAREER GAME HIGHS

POINTS

Season 10 at UNC (1/18/15), vs GT (2/10/15) Career 10 at UNC (1/18/15), vs GT (2/10/15) ACC 10 at UNC (1/18/15), vs GT (2/10/15)

MINUTES PLAYED

 Season
 24 VMI (12/22/14)

 Career
 24 VMI (12/22/14)

 ACC
 20 at North Carolina (1/18/15)

FIELD GOALS MADE

 Season
 4, 3x, last vs Georgia Tech (2/10/15)

 Career
 4, 3x, last vs Georgia Tech (2/10/15)

 ACC
 4, 3x, last vs Georgia Tech (2/10/15)

FIELD GOAL ATTEMPTS

 Season
 8 VMI (12/22/14)

 Career
 8 VMI (12/22/14)

 ACC
 6 at Syracuse (2/3/15)

3-PT FIELD GOALS MADE

Season N/A Career N/A ACC N/A

3-PT FIELD GOAL ATTEMPTS

Season N/A Career N/A ACC N/A

FREE THROWS MADE

 Season
 2, 3x, vs Georgia Tech (2/10/15)

 Career
 2, 3x, vs Georgia Tech (2/10/15)

 ACC
 2, 3x, vs Georgia Tech (2/10/15)

FREE THROW ATTEMPTS

Season 4 at North Carolina (1/18/15) Career 4 at North Carolina (1/18/15) ACC 4 at North Carolina (1/18/15)

REBOUNDS

 Season
 13 VMI (12/22/14)

 Career
 13 VMI (12/22/14)

 ACC
 9 at North Carolina (1/18/15)

ASSISTS

Season 1, 3x, lastvs Notre Dame (1/22/15) Career 1, 3x, lastvs Notre Dame (1/22/15) ACC 1 vs Syracuse (1/3/15), vs ND (1/22/15)

BLOCKS

 Season
 3, 3x, last VMI (12/22/14)

 Career
 3, 3x, last VMI (12/22/14)

 ACC
 2 vs Syracuse (1/3/15)

STEALS

Season 3 vs Florida State (2/7/15) Career 3 vs Florida State (2/7/15) ACC 3 vs Florida State (2/7/15)



CAREER STATISTICS												
Year	GP-GS	Min-Avg.	FGM-FGA-Pct.	3FG-FGA-Pct.	FTM-FTA-Pct.	OffDef.	Reb-Avg.	A-TO	Blk	Stl	TP-Avg.	
14-15	29-16	296-10.2	29-71408	0-0000	10-22455	23-56	79-2.7	3-20	26	8	68-2.3	

DEVIN WILSON

#11



SOPHOMORE • GUARD • 6-4 • 190 MCKEES ROCKS, PA • MONTOUR

SEASON STATISTICS

Opponent	Min	FG-A-%	3FG-A-%	FT-A-%	O-D-T	Α	то	Blk	Stl	Pts
- Maryland-Eastern Shore	24	2-2-1.000	0-0000	1-5200	0-3-3	6	0	0	2	5
- Liberty #	33	2-2-1.000	0-0000	9-10900	0-3-3	9	3	0	2	13
- Appalachian State	27	4-6667	0-0000	2-2-1.000	0-2-2	3	1	0	2	10
- vs. Northern Iowa #	32	0-2000	0-0000	0-0000	0-4-4	4	1	0	0	0
- vs. Miami (OH) #	23	3-5600	0-1000	1-1-1.000	0-1-1	1	3	0	1	7
- Morgan State #	29	2-6333	1-2500	5-6833	2-5-7	11	3	1	0	10
- at Penn State ^	28	1-6167	0-1000	0-0000	2-2-4	3	3	0	3	2
- Radford	36	5-9556	0-1000	1-1-1.000	2-4-6	4	3	0	2	11
Alabama A&M	11	0-0000	0-0000	1-2500	0-0-0	1	0	0	1	1
The Citadel	29	3-4750	1-2500	3-6500	0-5-5	1	2	0	0	10
- VMI	34	4-6667	2-2-1.000	6-7857	0-2-2	6	4	0	1	16
- Presbyterian	23	1-2500	0-0000	6-8750	0-2-2	5	3	0	0	8
- at 17/15 West Virginia	32	2-2-1.000	0-0000	3-4750	0-2-2	0	3	0	0	7
- Syracuse*	38	3-10300	0-1000	7-9778	0-3-3	8	1	0	0	13
- at Florida State*	35	2-5400	0-0000	2-4500	0-1-1	7	0	0	1	6
- at 6/7 Louisville*	29	0-4000	0-1000	1-2500	2-2-4	5	1	0	1	1
- at 15/16 North Carolina*	35	0-3000	0-2000	3-4750	0-2-2	3	5	0	3	3
- 8/9 Notre Dame*	27	5-8625	1-2500	0-0000	0-2-2	1	1	0	0	11
- 2/2 Virginia*	35	3-5600	0-1000	1-11000	0-5-5	3	4	0	1	7
- Pittsburgh*	41	1-5200	1-2500	2-4500	1-4-5	7	1	0	1	5
- at Wake Forest*	30	2-2-1.000	1-1-1.000	6-6-1.000	0-3-3	6	2	0	0	11
- at Syracuse*	20	1-1-1.000	0-000	0-0000	1-1-2	3	1	0	1	2
- Florida State*	28	0-3000	0-1000	2-4500	1-0-1	2	2	0	1	2
Georgia Tech*	23	1-3333	0-0000	0-0000	0-2-2	2	2	0	0	2
at Clemson*	23	0-1000	0-0000	3-4750	0-3-3	5	1	0	0	3
at Miami*	29	3-5600	0-1000	5-6833	1-3-4	2	1	1	1	11
- at NC State*	37	1-8125	0-3000	2-4500	0-3-3	3	1	0	1	4
- #4 Duke	38	3-5600	0-1000	4-7571	0-4-4	11	3	0	0	10
- at #2 Virginia*	40	3-6500	0-1000	2-2-1.000	0-4-4	2	3	0	1	8
- Boston College*	33	2-5400	1-1-1.000	0-2000	0-2-2	5	3	0	0	5
- Miami*	20	0-1000	0-0000	0-0000	0-1-1	2	1	0	0	0
Wake Forest +										

^{*-} ACC games; # - Cancun Challenge; ^ -ACC/Big Ten Challenge; + - ACC Tournament

2014-2015 NOTES

Had six assists and five points in the opener against Maryland-Eastern Shore ... Scored 13 points and added nine assists against Liberty ... Scored 10 points and added three assists and two steals against Appalachian State ... Had four assists against Northern Iowa ... Scored seven points against Miami (OH) ... Recorded the first double-double of his career with 10 points and 11 assists, also adding seven rebounds against Morgan State ... Had three steals at Penn State ... Scored 11 points and grabbed six rebounds against Radford ... Had 10 points and five rebounds against The Citadel ... Put up 16 points and added six assists against VMI ... Had eight points and five assists against Presbyterian ... Scored seven points at No. 17 West Virginia ... Had 13 points and eight assists against Syracuse ... Never turned the ball over, finishing with seven assists and six points ... Had five assists and afour rebounds at No. 6 Louisville ... Scored 11 points against No. 8 Notre Dame ... Grabbed five rebounds and scored seven points against No. 2 Virginia ... Had seven assists, five rebounds and five points in the win over Pitt ... Didn't miss a shot at Wake Forest, finishing the game with 11 points and six assists ... Had five assists and three rebounds at Clemson ... Scored 11 points and grabbed four rebounds at NC State ... Notched the second double-double of his career with 10 points and 11 assists against No. 4 Duke ... Scored eight points and grabbed four rebounds at No. 2 Virginia ... Had five points and five assists against Boston College.

SEASON/CAREER GAME HIGHS

POINTS Season 16 vs

 Season
 16 vs VMI (12/22/14)

 Career
 26 vs Wake Forest (1/22/13)

 ACC
 26 vs Wake Forest (1/22/13)

MINUTES PLAYED

 Season
 41 vs Pitt (1/27/15)

 Career
 46 at Pittsburgh (2/8/14)

 ACC
 46 at Pittsburgh (2/8/14)

FIELD GOALS MADE

Season 5 vs RU (12/7/14), vs ND (1/22/15) Career 7 at Notre Dame (1/19/14) ACC 7 at Notre Dame (1/19/14)

FIELD GOAL ATTEMPTS

 Season
 10 vs Syracuse (1/3/15)

 Career
 13 vs North Carolina (3/1/14)

 ACC
 13 vs North Carolina (3/1/14)

3-PT FIELD GOALS MADE

 Season
 2 vs VMI (12/22/14)

 Career
 3 vs Wake Forest (1/22/14)

 ACC
 3 vs Wake Forest (1/22/14)

3-PT FIELD GOAL ATTEMPTS

 Season
 3 at NC State (2/21/15)

 Career
 6 vs North Carolina (3/1/14)

 ACC
 6 vs North Carolina (3/1/14)

FREE THROWS MADE

 Season
 9 vs Liberty (11/19/14)

 Career
 11 vs Wake Forest (1/22/14)

 ACC
 11 vs Wake Forest (1/22/14)

FREE THROW ATTEMPTS

 Season
 10 vs Liberty (11/19/14)

 Career
 14 vs Wake Forest (1/22/14)

 ACC
 14 vs Wake Forest (1/22/14)

REBOUNDS

Season 7 vs Morgan State (11/30/14) Career 7 vs UNCG (12/28/13), vs MSU (11/30/14) ACC 5 vs Pitt (1/27/15)

ASSISTS

Season 11 vs MSU (11/30/14), vs DU (2/25/15) Career 11, 3x, last vs Duke (2/25/15) ACC 11 vs Duke (2/25/15)

BLOCKS

Season 1 vs Morgan State (11/30/14) Career 1, 6x, last vs Morgan State (11/30/14)) ACC 1, 3x, last vs North Carolina (3/1/14)

STEALS

Season 3 at PSU (12/3/14), at UNC (1/18/15) Career 3, 3x, last at North Carolina (1/18/15) ACC 3 at FSU (2/5/14), at UNC (1/18/15)



	CAREER STATISTICS														
Г	Year	GP-GS	Min-Avg.	FGM-FGA-Pct.	3FG-FGA-Pct.	FTM-FTA-Pct.	OffDef.	Reb-Avg.	A-TO	Blk	Stl	TP-Avg.			
	13-14	31-31	1081-34.9	75-201373	14-45311	122-185659	15-85	100-3.2	148-90	5	25	286-9.2			
	14-15	31-26	922-29.7	59-132447	8-27296	78-111703	12-80	92-3.0	131-62	2	26	204-6.6			
	Career	62-57	2003-32.3	134-333402	22-72306	200-296676	27-165	192-3.1	279-152	7	51	490-7.9			

MALIK MÜLLER

R-Freshman • Guard • 6-3 • 220 Edingen, Germany • Urspring #1



SEASON STATISTICS

Opponent	Min	FG-A-%	3FG-A-%	FT-A-%	O-D-T	Α	то	Blk	Stl	Pts
-Maryland-Eastern Shore	27	5-5-1.000	2-2-1.000	3-4750	0-3-3	0	1	0	1	15
-Liberty#	29	2-6333	2-4500	3-4750	0-4-4	4	2	0	4	9
-Appalachian State	24	0-4000	0-3000	2-6333	0-6-6	1	2	0	1	2
-vs. Northern Iowa #	19	1-6167	1-4250	0-0000	0-2-2	3	2	0	1	3
vs. Miami (OH) #	16	0-4000	0-2000	1-2500	0-1-1	1	2	0	2	1
-Morgan State #	23	2-3667	1-1-1.000	0-0000	1-1-2	3	1	1	0	5
-at Penn State ^	16	0-5000	0-1000	0-0000	0-2-2	2	0	0	1	0
-Radford	27	3-6500	2-4500	0-0000	0-0-0	2	1	0	1	8
Alabama A&M	11	2-3667	0-0000	0-2000	0-1-1	1	0	0	0	4
The Citadel	8	0-2000	0-2000	0-0000	0-1-1	0	2	0	0	0
VMI	5	1-2500	1-1-1.000	0-0000	0-0-0	1	2	0	0	3
Presbyterian	19	0-2000	0-0000	0-0000	0-1-1	0	0	0	0	0
at 17/15 West Virginia	19	3-4750	0-1000	1-1-1.000	1-1-2	1	1	0	0	7
Syracuse*	10	1-3333	1-3333	0-0000	0-2-2	0	2	0	0	3
at Florida State*	8	0-2000	0-2000	0-0000	1-3-4	0	0	0	0	0
-at 6/7 Louisville*	16	0-6000	0-2000	2-2-1.000	0-6-6	0	2	0	0	2
-at 15/16 North Carolina*	23	1-7143	1-6167	0-0000	0-2-2	2	0	0	1	3
8/9 Notre Dame*	16	2-5400	2-3667	0-0000	0-1-1	0	1	0	0	6
2/2 Virginia*	29	4-11364	1-5200	0-0000	0-2-2	2	1	0	3	9
Pittsburgh*	36	8-19421	4-9444	2-3667	1-3-4	3	2	0	3	22
at Wake Forest*	22	4-11364	2-6333	0-1000	1-4-5	1	0	0	2	10
-at Syracuse*	32	3-7429	3-4750	0-0000	1-2-3	4	4	0	1	9
-Florida State*	34	2-6333	1-4250	1-2500	1-4-5	2	1	1	1	6
-Georgia Tech*	27	6-8750	3-5600	2-4500	0-3-3	4	3	0	1	17
-at Clemson*	31	6-13462	5-11455	0-0000	0-4-4	2	1	0	1	17
-at Miami*	21	2-5400	0-3000	1-1-1.000	0-2-2	1	4	0	0	5
-at NC State*	12	0-1000	0-1000	0-0000	0-1-1	0	3	0	0	0
-#4 Duke	15	3-3-1.000	1-1-1.000	0-0000	0-1-1	0	0	0	1	7
-at #2 Virginia*	20	3-6500	3-3-1.000	0-0000	0-0-0	3	1	1	1	9
-Boston College*	24	3-8375	2-6333	0-0000	0-5-5	1	0	0	0	8
Miami*	13	1-2500	1-2500	0-0000	0-2-2	2	1	0	0	3
Wake Forest +										

^{*-} ACC games; # - Cancun Challenge; ^ -ACC/Big Ten Challenge; + - ACC Tournament

2014-2015 NOTES

Scored 15 points, going 5-for-5 from the field, in his collegiate debut against Maryland-Eastern Shore ... Had four rebounds, assists and steals to go along with nine points against Liberty ... Gabbed six rebounds against Appalachian State ... Had five points and three assists against Morgan State ... Scored eight points against Radford ... Had seven points at No. 17 West Virginia ... Grabbed four rebounds at Florida State ... Returned to the starting lineup and grabbed six rebounds at No. 6/7 Louisville ... Scored six points against No. 8 Notre Dame ... Scored nine points and added three steals against No. 2 Virginia ... Went off for 22 points, adding four rebounds and three assists in the win over Pitt ... Had 10 points and five rebounds at Wake Forest ... Scored nine points and added four assists and three rebounds at Syracuse ... Scored six point and grabbed five rebounds against Florida State. ... Hit the go-ahead three with 15 seconds left against Georgia Tech, finishing the game with 17 points, four assists and three drawn charges ... Led the Hokies with 17 points and four rebounds at Clemson ... Didn't miss a shot, scoring seven points against No. 4 Duke ... Scored nine points, going 3-for-3 from three-point range at No. 2 Virginia ... Had eight points and five rebounds against Boston College.

SEASON/CAREER GAME HIGHS

POINTS	
Season	22 vs Pitt (1/27/15)
Career	22 vs Pitt (1/27/15)
ACC	22 vs Pitt (1/27/15)

MINUTES PLAYED

 Season
 36 vs Pitt (1/27/15)

 Career
 36 vs Pitt (1/27/15)

 ACC
 36 vs Pitt (1/27/15)

FIELD GOALS MADE

 Season
 8 vs Pitt (1/27/15)

 Career
 8 vs Pitt (1/27/15)

 ACC
 8 vs Pitt (1/27/15)

FIELD GOAL ATTEMPTS

 Season
 19 vs Pitt (1/27/15)

 Career
 19 vs Pitt (1/27/15)

 ACC
 19 vs Pitt (1/27/15)

3-PT FIELD GOALS MADE

 Season
 5 at Clemson (2/14/15)

 Career
 5 at Clemson (2/14/15)

 ACC
 5 at Clemson (2/14/15)

3-PT FIELD GOAL ATTEMPTS

 Season
 11 at Clemson (2/14/15)

 Career
 11 at Clemson (2/14/15)

 ACC
 11 at Clemson (2/14/15)

FREE THROWS MADE

Season 3 vs UMES (11/14/14), vs LU (11/19) Career 3 vs UMES (11/14/14), vs LU (11/19) ACC 2, 3x, last vs Georgia Tech (2/10/15)

FREE THROW ATTEMPTS

 Season
 6 vs App State (11/22/14)

 Career
 6 vs App State (11/22/14)

 ACC
 4 vs Georgia Tech (2/10/15)

REBOUNDS

Season 6 vs App St (11/22/14), at UL (1/13/15) Career 6 vs App St (11/22/14), at UL (1/13/15) ACC 6 at Louisville (1/13/15))

ASSISTS

Season 4, 3x, last vs Georgia Tech (2/10/15) Career 4, 3x, last vs Georgia Tech (2/10/15) ACC 4 at SU (2/3/15), vs GT (2/10/15)

BLOCKS

Season 1, 3x, last at Virginia (2/28/15) Career 1, 3x, last at Virginia (2/28/15) ACC 1 vs FSU (2/7/15), at Virginia (2/28/15)

STEALS

Season 4 vs Liberty (11/19/14) Career 4 vs Liberty (11/19/14) ACC 3 vs Virginia (1/25/15), vs Pitt (1/27/15)



CAREER STATISTICS

Year	GP-GS	Min-Avg.	FGM-FGA-Pct.	3FG-FGA-Pct.	FTM-FTA-Pct.	OffDef.	Reb-Avg.	A-TO	Blk	Stl	TP-Avg.
14-15	31-18	632-20.4	68-175389	39-101386	18-32563	7-70	77-2.5	46-42	3	28	193-6.2

JUSTIN BIBBS

Freshman • Guard • 6-5 • 220

Dayton, Ohio. • Montverde Academy (Fla.)

#10



25 at Florida State (1/6/15)

SEASON STATISTICS

Opponent	Min	FG-A-%	3FG-A-%	FT-A-%	O-D-T	Α	то	Blk	Stl	Pts
- Maryland-Eastern Shore	29	6-10600	1-2500	2-2-1.000	0-0-0	2	0	0	1	15
- Liberty #	35	4-7571	2-3667	0-1000	0-2-2	1	3	0	0	10
- Appalachian State	30	5-11455	0-2000	0-0000	1-1-2	3	3	0	0	10
- vs. Northern Iowa #	28	3-4750	2-2-1.000	0-0000	0-0-0	1	3	0	0	8
- vs. Miami (OH) #	30	6-8750	5-6833	5-6833	0-3-3	3	6	0	0	22
- Morgan State #	30	3-5600	2-2-1.000	0-0000	0-5-5	1	3	0	0	8
- at Penn State ^	37	5-12417	3-5600	3-5600	1-4-5	1	0	0	2	16
- Radford	22	4-8500	1-3333	1-3333	0-4-4	1	1	0	0	10
- Alabama A&M	36	5-12417	1-4250	0-0000	0-2-2	4	1	0	0	11
- The Citadel	34	3-8375	0-3000	3-4750	0-3-3	1	1	1	0	9
- VMI	34	6-10600	0-0000	8-10800	1-3-4	2	4	0	1	20
- Presbyterian	28	5-11456	3-7429	0-2000	2-4-6	4	1	0	1	13
- at 17/15 West Virginia	27	2-7286	0-3000	0-0000	0-0-0	4	8	0	0	4
- Syracuse*	39	7-14500	4-8500	4-6667	2-9-11	1	3	0	1	22
- at Florida State*	38	8-17471	4-9444	5-7714	0-3-3	2	2	0	1	25
at 6/7 Louisville*	30	6-11545	1-2500	2-2-1.000	0-4-4	0	3	0	0	15
at 15/16 North Carolina*		DNP								
8/9 Notre Dame*		DNP								
2/2 Virginia*		DNP								
Pittsburgh*		DNP								
at Wake Forest*	20	3-7429	1-4250	3-3-1.000	0-2-2	1	1	0	0	10
at Syracuse*	30	7-18389	1-2500	4-4-1.000	0-6-6	4	5	0	0	19
Florida State*	20	0-6000	0-3000	3-6500	0-0-0	1	0	0	1	3
- Georgia Tech*	31	3-9333	1-2500	1-3333	0-2-2	1	0	0	1	8
- at Clemson*	16	0-4000	0-2000	2-2-1.000	0-3-3	0	1	0	0	2
- at Miami*	33	3-9333	3-6500	2-4500	0-0-0	2	0	0	0	11
at NC State*	30	8-14571	3-6500	0-1000	0-5-5	0	0	0	1	19
#4 Duke	33	4-8500	2-4500	0-0000	1-3-4	3	1	0	0	10
at #2 Virginia*	20	1-10100	1-6167	0-2000	0-3-3	3	1	0	0	3
Boston College*	21	2-6333	1-1-1.000	0-0000	1-2-3	1	1	0	0	5
Miami*	31	4-10400	2-4500	1-2500	0-1-1	1	1	0	0	11
Wake Forest +										

^{*-} ACC games; # - Cancun Challenge; ^ -ACC/Big Ten Challenge; + - ACC Tournament

2014-2015 NOTES

Scored 15 points in his collegiate debut against Maryland-Eastern Shore ... Had 10 points and two rebounds against Liberty ... Made it three straight games scoring in double figures with 10 points against Appalachian State ... Had eight points against Northern Iowa ... Went 5-for-6 from three en route to a 22-point outing against Miami (OH) ... Grabbed five rebounds and added eight points against Morgan State ... Had 16 points, five rebounds and two steals at Penn State ... Had 10 points and four rebounds against Radford ... Scored 11 points and added four assists against Alabama A&M ... Blocked the final shot of the game to seal the win and scored nine points against The Citadel ... Put up 20 points and grabbed four rebounds against VMI ... Had 13 points, six rebounds and four assists against Presbyterian ... Was named ACC Rookie of the Week (12/29) ... Notched the first doubledouble of his career with 22 points and 11 rebounds against Syracuse ... Continued to roll in ACC play, scoring 25 points at Florida State ... Came off the bench for the first time, scoring 15 points and grabbing four rebounds at No. 6 Louisville ... Missed the game at No. 15 North Carolina and against No. 8 Notre Dame, No. 2 Virginia and Pitt due to a concussion ... Returned to action at Wake Forest, scoring 10 points ... Led the Hokies with 19 points, adding six rebounds and four assists at Syracuse ... Returned to the starting lineup and scored eight points against Georgia Tech ... Scored 11 points at Miami ... Led the way with 19 points and added five rebounds at NC State ... Scored 10 points and added four rebounds off teh bench against No. 4 Duke ... Scored 11 points against Miami.

SEASON/CAREER GAME HIGHS

POINTS
Season 25 at Florida State (1/6/15)
Career 25 at Florida State (1/6/15)

MINUTES PLAYED

ACC

 Season
 39 vs Syracuse (1/3/15)

 Career
 39 vs Syracuse (1/3/15)

 ACC
 39 vs Syracuse (1/3/15)

FIELD GOALS MADE

Season 8 at FSU (1/6/15), at NC State (2/21/15) Career 8 at FSU (1/6/15), at NC State (2/21/15) ACC 8 at FSU (1/6/15), at NC State (2/21/15)

FIELD GOAL ATTEMPTS

 Season
 18 at Syracuse (2/3/15)

 Career
 18 at Syracuse (2/3/15)

 ACC
 18 at Syracuse (2/3/15)

3-PT FIELD GOALS MADE

 Season
 5 vs Miami (OH) (11/26/14)

 Career
 5 vs Miami (OH) (11/26/14)

 ACC
 4 vs SU (1/3/15), at FSU (1/6/15)

3-PT FIELD GOAL ATTEMPTS

Season 9 at Florida State (1/6/15) Career 9 at Florida State (1/6/15) ACC 9 at Florida State (1/6/15)

FREE THROWS MADE

 Season
 8 vs VMI (12/22/14)

 Career
 8 vs VMI (12/22/14)

 ACC
 5 at Florida State (1/6/15)

FREE THROW ATTEMPTS

 Season
 10 vs VMI (12/22/14)

 Career
 10 vs VMI (12/22/14)

 ACC
 7 at Florida State (1/6/15)

REBOUNDS

 Season
 11 vs Syracuse (1/3/15)

 Career
 11 vs Syracuse (1/3/15)

 ACC
 11 vs Syracuse (1/3/15)

ASSISTS

 Season
 4, 4x, last at Syracuse (2/3/15)

 Career
 4, 4x, last at Syracuse (2/3/15)

 ACC
 4 at Syracuse (2/3/15)

BLOCKS

Season 1 vs The Citadel (12/20/14) Career 1 vs The Citadel (12/20/14) ACC N/A

STEALS

Season Career ACC 2 at Penn State (12/3/14) 2 at Penn State (12/3/14) 1, 5x, last at NC State (2/21/15)



CAREER STATISTICS												
Year	GP-GS	Min-Avg.	FGM-FGA-Pct.	3FG-FGA-Pct.	FTM-FTA-Pct.	OffDef.	Reb-Avg.	A-TO	Blk	Stl	TP-Avg.	
14-15	27-18	792-29.3	113-256441	44-101436	49-75653	9-74	83-3.1	48-53	1	10	319-11.8	

AHMED HILL

Freshman • Guard • 6-5 • 195 AUGUSTA, GA. • AQUINAS



SEASON STATISTICS

Opponent	Min	FG-A-%	3FG-A-%	FT-A-%	O-D-T	Α	то	Blk	Stl	Pts
Maryland-Eastern Shore	20	3-6500	1-3333	4-5800	2-3-5	2	1	0	0	11
Liberty #	17	2-5200	0-1000	0-2000	1-1-2	0	2	0	0	4
Appalachian State	23	4-8500	0-1000	1-1-1.000	0-3-3	1	1	0	0	9
-vs. Northern Iowa #	28	3-7428	2-3667	1-2500	1-1-2	0	1	0	0	9
-vs. Miami (OH) #	22	2-7286	0-1000	1-1-1.000	2-2-4	0	5	0	1	5
-Morgan State #	21	4-7571	1-2500	3-4750	1-4-5	0	1	0	0	12
-at Penn State ^	34	2-8250	1-3333	1-2500	1-8-9	2	2	0	0	6
-Radford	23	1-2500	1-1-1.000	1-2500	0-1-1	4	2	0	0	4
- Alabama A&M	31	2-6333	1-4250	3-4750	0-0-0	3	2	0	2	8
-The Citadel	26	4-7571	0-1000	1-2500	2-5-7	0	1	0	0	9
-VMI	32	4-9444	1-2500	1-2500	2-4-6	0	1	1	0	10
- Presbyterian	31	5-9556	0-1000	8-11727	3-3-6	0	1	0	0	18
at 17/15 West Virginia	25	2-8250	0-2000	0-0000	0-2-2	2	2	0	0	4
-Syracuse*	32	3-7429	2-2-1.000	0-0000	1-2-3	1	1	0	0	8
-at Florida State*	26	1-5200	0-2000	1-2500	0-2-2	0	1	0	1	3
-at 6/7 Louisville*	34	4-12333	2-5400	4-4-1.000	4-3-7	2	1	1	0	14
-at 15/16 North Carolina*	25	3-10300	1-3333	0-1000	0-2-2	2	1	0	3	7
-8/9 Notre Dame*	35	5-14357	1-5200	2-3667	2-3-5	4	2	0	0	13
-2/2 Virginia*	38	3-3-1.000	1-1-1.000	0-1000	0-1-1	2	4	0	0	7
-Pittsburgh*	43	2-7286	1-4250	5-7714	1-7-8	3	1	0	0	10
-at Wake Forest*	38	4-13308	3-6500	0-0000	2-3-5	3	3	0	0	11
-at Syracuse*	22	0-7000	0-1000	0-0000	0-4-4	1	1	0	1	0
-Florida State*	29	6-9667	4-7571	3-4750	2-2-4	2	3	0	0	19
-Georgia Tech*	30	0-3000	0-2000	0-0000	0-2-2	1	2	0	1	0
-at Clemson*	33	3-65000	0-1000	1-3333	1-1-2	0	2	0	0	7
-at Miami*	32	2-7286	1-2500	1-2500	2-0-2	3	1	1	1	6
-at NC State*	36	3-6500	1-2500	0-0000	1-1-2	2	2	0	1	7
-#4 Duke	35	3-6500	3-4750	2-2-1.000	1-0-1	3	2	0	0	11
- at #2 Virginia*	31	3-7429	1-2500	3-4750	1-3-4	0	0	0	1	10
-Boston College*	34	2-6333	0-2000	3-3-1.000	1-2-3	3	0	0	1	7
- Miami*	35	6-11545	0-1000	5-5-1.000	1-3-4	1	1	0	0	17
Wake Forest +										

^{*-} ACC games; # - Cancun Challenge; ^ -ACC/Big Ten Challenge; + - ACC Tournament

Year

2014-2015 NOTES

Scored 11 points and grabbed five rebounds in the opener against Maryland-Eastern Shore ... Scored nine points and added three rebounds against Appalachian State ... Had nine points in his first career start against Northern Iowa ... Had five points and four rebounds against Miami (OH) ... Scored 12 points and grabbed five rebounds against Morgan State ... Had nine boards and six points at Penn State ... Had four assists and four points against Radford ... Scored eight points and added three assists against Alabama A&M ... Had nine points and seven rebounds against The Citadel ... Had 10 points and six rebounds against VMI ... Scored 18 points and added six boards against Presbyterian ... Had eight points and three rebounds against Syracuse ... Scored 14 points and brought down seven rebounds at No. 6 Louisville ... Had seven points and three steals at No. 15 North Carolina ... Had 13 points, four assists and five rebounds against No. 8 Notre Dame ... Scored seven points against No. 2 Virginia ... Had 10 points and eight rebounds in the win over Pitt ... Scored 11 points, adding five rebounds and three assists at Wake Forest ... Helped lead Tech with 19 points, including four threes, against Florida State ... Scored seven points at Clemson and at NC State ... Had 11 points and three assists against No. 4 Duke ... Scored 10 points andf grabbed four rebounds at No. 2 Virginia ... Had seven points, three assists and three rebounds against Boston College ... Was perfect fromt he free throw line en route to a 17-point performance against Miami.

SEASON/CAREER GAME HIGHS

POINTS

Season 19 vs Florida State (2/7/15) Career 19 vs Florida State (2/7/15) ACC 19 vs Florida State (2/7/15)

MINUTES PLAYED

43 vs Pitt (1/27/15) Season Career 43 vs Pitt (1/27/15) ACC 43 vs Pitt (1/27/15)

FIELD GOALS MADE

6 vs FSU (2/7/15), vs Miami (3/7/15) Season 6 vs FSU (2/7/15), vs Miami (3/7/15) Career 6 vs FSU (2/7/15), vs Miami (3/7/15)

FIELD GOAL ATTEMPTS

14 vs Notre Dame (1/22/15) Season Career 14 vs Notre Dame (1/22/15) ACC 14 vs Notre Dame (1/22/15)

3-PT FIELD GOALS MADE

4 vs Florida State (2/7/15) Season 4 vs Florida State (2/7/15) Career ACC 4 vs Florida State (2/7/15)

3-PT FIELD GOAL ATTEMPTS

7 vs Florida State (2/7/15) Season 7 vs Florida State (2/7/15) Career 7 vs Florida State (2/7/15) ACC

FREE THROWS MADE

8 vs PC (12/27/14) 8 vs PC (12/27/14) Season Career 5 vs Pitt (1/27/15), vs Miami (3/7/15) ACC

FREE THROW ATTEMPTS

11 vs PC (12/27/14) Season Career 11 vs PC (12/27/14) 7 vs Pitt (1/27/15)

REBOUNDS

9 at Penn State (12/3/14) Season 9 at Penn State (12/3/14) Career 8 vs Pitt (1/27/15)

ASSISTS

Season 4 vs RU (12/7/14), vs ND (1/22/15) 4 vs RU (12/7/14), vs ND (1/22/15) Career 4 vs Notre Dame (1/22/15)

BLOCKS

1, 3x, last at Miami (2/18/15) Season Career ACC 1, 3x, last at Miami (2/18/15) 1 at UL (1/13/15), at Miami (2/18/15)

STEALS

Season 3 at North Carolina (1/18/15) 3 at North Carolina (1/18/15) Career 3 at North Carolina (1/18/15) ACC



CAREER STATISTICS GP-GS Min-Avg. FGM-FGA-Pct. 3FG-FGA-Pct. FTM-FTA-Pct. Off.-Def. Reb-Avg. A-TO Blk TP-Avg. 14-15 31-28 921-29.7 91-228-.399 29-77-.377 55-79-.696 35-78 113-3.6 47-50 4 13 266-8.6

JALEN HUDSON

#23

Freshman • Guard • 6-5 • 195 RICHMOND, Va. • St. VINCENT-St. Mary (OHIO)



SEASON STATISTICS

	Opponent	Min	FG-A-%	3FG-A-%	FT-A-%	O-D-T	Α	то	Blk	Stl	Pts
	Maryland-Eastern Shore	18	0-2000	0-2000	4-6667	0-3-3	0	2	0	0	4
	Liberty #	13	3-4750	0-1000	1-4250	0-1-1	1	3	2	1	7
	Appalachian State	14	2-4500	1-2500	0-2000	1-3-4	3	1	0	0	5
	vs. Northern Iowa #	16	1-3333	0-2000	1-1-1.000	0-2-2	3	3	0	1	3
	vs. Miami (OH) #	21	1-3333	0-1000	1-2500	1-2-3	1	1	2	1	3
	Morgan State #	9	1-1-1.000	0-0000	1-2500	0-0-0	2	1	0	0	3
	at Penn State ^	15	3-4750	0-0000	0-0000	0-0-0	2	0	0	0	6
	Radford	24	4-6667	1-2500	0-2000	3-0-3	0	1	0	3	9
	Alabama A&M	6	0-1000	0-1000	2-2-1.000	0-0-0	0	1	0	0	2
	The Citadel	22	2-4500	0-1000	4-4-1.000	1-3-4	1	1	1	0	8
	VMI	17	5-7714	0-1000	2-3667	1-0-1	0	2	2	2	12
	Presbyterian	23	6-8750	1-3333	2-2-1.000	0-0-0	2	2	0	0	15
	at 17/15 West Virginia	15	0-2000	0-1000	1-3333	0-3-3	0	3	0	2	1
	Syracuse*		DNP								
	at Florida State*	9	1-3333	0-2000	2-2-1.000	1-0-1	0	0	0	0	4
	at 6/7 Louisville*	14	2-7286	0-1000	1-2500	2-0-2	2	0	0	0	5
	at 15/16 North Carolina*	26	3-9333	2-5400	0-2000	0-0-0	4	2	0	2	8
-	8/9 Notre Dame*	27	5-12417	1-5200	1-2500	0-2-2	2	4	0	0	12
-	2/2 Virginia*	9	1-2500	0-1000	1-3333	1-0-1	0	2	1	0	3
	Pittsburgh*	8	0-0000	0-0000	0-0000	0-1-1	0	2	0	0	0
	at Wake Forest*	9	1-1-1.000	0-0000	2-21.000	1-1-2	0	2	0	1	4
	at Syracuse*	30	7-11636	2-4500	2-2-1.000	1-6-7	3	3	0	1	18
	Florida State*	15	3-4750	0-0000	1-2500	1-2-3	2	1	0	0	7
	Georgia Tech*	13	2-3667	0-0000	2-2-1.000	0-1-1	2	2	1	0	6
	at Clemson*	20	3-7429	0-2000	0-0000	1-1-2	0	1	0	1	6
	at Miami*	9	0-3000	0-2000	1-2500	0-1-1	0	1	0	0	0
	at NC State*	1	0-0000	0-0000	0-0000	0-0-0	0	0	0	0	0
	#4 Duke	30	9-20450	3-4750	2-21.000	4-2-6	0	2	1	0	23
	at #2 Virginia*	14	0-1000	0-0000	0-0000	1-0-1	0	1	0	0	1
	Boston College*	12	0-4000	0-3000	1-2500	0-1-1	1	2	0	1	1
	Miami*	26	3-6500	2-3667	1-3333	0-1-1	4	4	0	0	9
	Wake Forest +										

^{*-} ACC games; # - Cancun Challenge; ^ -ACC/Big Ten Challenge; + - ACC Tournament

2014-2015 NOTES

Had four points and three rebounds in the opener against Maryland-Eastern Shore ... Scored seven points and blocked two shots against Liberty ... Had five points, four rebounds and three assists in 14 minutes against Appalachian State Had three points and three assists against Northern Iowa ... Scored three points and added three rebounds against Miami (OH) ... Scored six points at Penn State ... Had three steals and nine points against Radford ... Scored eight points and grabbed four rebounds against The Citadel ... Scored 12 points and blocked two shots in the win over VMI ... Put up 15 points against Presbyterian ... Did not play against Syracuse due to back pains ... Returned at Florida State and scored four points in limited action ... Had five points, two rebounds and two assists at No. 6 Louisville ... Had eight points and four assists at No. 15 North Carolina ... Scored 12 points in his first career start against No. 8 Notre Dame .. Scored four points and grabbed two rebounds in limited action at Wake Forest ... Impressed at Syracuse with 18 points, seven rebounds and three assists ... Added seven points and three rebounds for the Hokies against Florida State ... Scored six points in the win over Georgia Tech ... Scored six points at Clemson ... Scored nine straight first-half points en-route to a 23-point performance, adding six rebounds against No. 4 Duke ... Had four assists and nine points against Miami.

SEASON/CAREER GAME HIGHS

POINTS

 Season
 23 vs Duke (2/25/15)

 Career
 23 vs Duke (2/25/15)

 ACC
 23 vs Duke (2/25/15)

MINUTES PLAYED

Season 30 at SU (2/3/15), vs Duke (2/25/15) Career 30 at SU (2/3/15), vs Duke (2/25/15) ACC 30 at SU (2/3/15), vs Duke (2/25/15)

FIELD GOALS MADE

 Season
 9 vs Duke (2/25/15)

 Career
 9 vs Duke (2/25/15)

 ACC
 9 vs Duke (2/25/15)

FIELD GOAL ATTEMPTS

 Season
 20 vs Duke (2/25/15)

 Career
 20 vs Duke (2/25/15)

 ACC
 20 vs Duke (2/25/15)

3-PT FIELD GOALS MADE

 Season
 3 vs Duke (2/25/15)

 Career
 3 vs Duke (2/25/15)

 ACC
 3 vs Duke (2/25/15)

3-PT FIELD GOAL ATTEMPTS

Season 5 at UNC (1/18/15), vs ND (1/22/15) Career 5 at UNC (1/18/15), vs ND (1/22/15) ACC 5 at UNC (1/18/15), vs ND (1/22/15)

FREE THROWS MADE

Season 4 vs UMES (11/14), vs The Citadel (12/20) Career 4 vs UMES (11/14), vs The Citadel (12/20) ACC 2, 4x, last vs Duke (2/25/15)

FREE THROW ATTEMPTS

Season 6 vs UMES (11/14/14) Career 6 vs UMES (11/14/14) ACC 3 vs UVA(1/25/15), vs Miami (3/7/15)

REBOUNDS

 Season
 7 at Syracuse (2/3/15)

 Career
 7 at Syracuse (2/3/15)

 ACC
 7 at Syracuse (2/3/15)

ASSISTS

Season 4 at UNC (1/18/15), vs Miami (3/7/15) Career 4 at UNC (1/18/15), vs Miami (3/7/15) ACC 4 at UNC (1/18/15), vs Miami (3/7/15)

BLOCKS

 Season
 2, 3x, last vs VMI (12/22/14)

 Career
 2, 3x, last vs VMI (12/22/14)

 ACC
 1, 3x, last vs Duke (2/25/15)

STEALS

 Season
 3 vs Radford (12/7/14)

 Career
 3 vs Radford (12/7/14)

 ACC
 2 at North Carolina (1/18/15)



CAREER STATISTICS Off.-Def. Year GP-GS Min-Avg. FGM-FGA-Pct. 3FG-FGA-Pct. FTM-FTA-Pct. Reb-Avg. A-TO Blk TP-Avg. 14-15 485-16.2 36-61-.590 30 - 368-142-.479 13-49-.265 20-36 56-1.9 35-50 10 16 185-6.2

SATCHEL PIERCE

FRESHMAN • FORWARD • 7-0 • 255
BARBERTON, OHIO • KISKI SCHOOL (PA.)

#21



SEASON STATISTICS

	Opponent	Min	FG-A-%	3FG-A-%	FT-A-%	O-D-T	Α	то	Blk	Stl	Pts
	Maryland-Eastern Shore	15	1-2500	0-0000	2-4500	1-1-2	1	1	2	0	4
	Liberty #	7	0-0000	0-0000	0-0000	0-0-0	0	1	0	0	0
	Appalachian State	22	1-3000	0-0000	3-4750	3-0-3	0	1	0	0	5
	vs. Northern Iowa #	8	2-21.000	0-0000	0-0000	0-1-1	1	0	1	0	4
	vs. Miami (OH) #	13	1-1-1.000	0-0000	4-4-1.000	1-3-4	0	2	1	1	6
	Morgan State #	7	0-5000	0-0000	0-0000	3-1-4	1	2	1	1	0
	at Penn State ^	8	1-3333	0-0000	0-0000	0-1-1	0	1	1	0	2
	Radford	1	0-0000	0-0000	0-0000	0-0-0	0	0	0	0	0
	Alabama A&M	7	2-3667	0-0000	0-1000	0-1-1	0	1	0	0	4
	The Citadel	8	0-1000	0-0000	0-0000	0-3-3	0	0	1	0	0
	VMI		DNP								
	Presbyterian	13	3-6500	0-0000	0-0000	1-3-4	0	2	0	1	6
	at 17/15 West Virginia	23	5-7714	0-0000	0-1000	2-3-5	0	2	1	1	10
	Syracuse*	16	2-2-1.000	0-0000	0-0000	1-3-4	0	2	1	0	4
	at Florida State*	22	2-5400	0-0000	1-3333	3-0-3	1	1	1	0	5
-	at 6/7 Louisville*	29	3-5600	0-0000	0-2000	4-0-4	3	0	0	1	6
-	at 15/16 North Carolina*	19	1-1-1.000	0-0000	0-0000	0-1-1	0	2	2	1	2
	8/9 Notre Dame*	21	1-4250	0-0000	2-3667	4-2-6	0	0	1	0	4
	2/2 Virginia*	20	1-11000	0-0000	0-0000	0-3-3	1	3	2	0	2
	Pittsburgh*	12	0-2000	0-0000	0-0000	1-2-3	1	1	1	0	0
-	at Wake Forest*	11	0-0000	0-0000	2-2-1.000	1-1-2	0	2	0	0	2
-	at Syracuse*	19	0-3000	0-0000	0-0000	1-1-2	1	0	0	0	0
	Florida State*	7	0-4000	0-0000	0-0000	1-0-1	1	2	0	0	0
	Georgia Tech*	4	0-1000	0-0000	0-0000	0-0-0	1	1	2	0	0
	at Clemson*	11	1-1-1.000	0-0000	1-2500	1-0-1	0	1	0	0	3
	at Miami*	8	0-1000	0-0000	0-0000	1-0-1	1	1	0	0	0
	at NC State*		DNP								
	#4 Duke	31	4-5800	0-0000	0-0000	1-1-2	1	2	2	0	8
	at #2 Virginia*	13	0-000	0-000	2-2-1.000	1-2-3	0	1	0	0	2
	Boston College*	12	2-45000	0-0000	1-1-1.000	0-2-2	0	0	0	0	5
	Miami*	23	5-8625	0-0000	3-4750	4-3-7	0	3	2	0	13
	Wake Forest +										

^{*-} ACC games; # - Cancun Challenge; ^ -ACC/Big Ten Challenge; + - ACC Tournament

2014-2015 NOTES

Had four points and two blocks against Maryland-Eastern Shore ... Scored five points and grabbed three rebounds against Appalachian State ... Had four points against Northern lowa ... Scored six points and added four rebounds against Miami (OH) ... Had four points against Alabama A&M ... Grabbed three rebounds and blocked a shot against The Citadel ... Scored six points and grabbed four rebounds against Presbyterian ... Put up 10 points and grabbed five rebounds at No. 17 West Virginia ... Had four points and four rebounds against Syracuse ... Scored five points and added three rebounds at Florida State ... Made his first career start at No. 6 Louisville, scoring six points and grabbing four rebounds ... Brought down six rebounds and scored four points against No. 8 Notre Dame ... Scored eight point and gave the Hokies great play on defense against No. 4 Duke ... Had five points and two rebounds against Boston College. ... Had a career day against Miami, scoring 13 points and grabbing seven rebounds.

SEASON/CAREER GAME HIGHS

POINTS	
Season	13 vs Miami (3/7/15)
Career	13 vs Miami (3/7/15)
ACC	13 vs Miami (3/7/15)

MINUTES PLAYED

 Season
 31 vs Duke (2/25/15)

 Career
 31 vs Duke (2/25/15)

 ACC
 31 vs Duke (2/25/15)

FIELD GOALS MADE

Season S at WVU (12/30/14), vs Miami (3/7/15) Career 5 at WVU (12/30/14), vs Miami (3/7/15) ACC 5 vs Miami (3/7/15)

FIELD GOAL ATTEMPTS

 Season
 8 vs Miami (3/7/15)

 Career
 8 vs Miami (3/7/15)

 ACC
 8 vs Miami (3/7/15)

3-PT FIELD GOALS MADE

Season N/A Career N/A ACC N/A

3-PT FIELD GOAL ATTEMPTS

Season N/A Career N/A ACC N/A

FREE THROWS MADE

Season 4 vs Miami (OH) (11/26/14) Career 4 vs Miami (OH) (11/26/14) ACC 3 vs Miami (3/7/15)

FREE THROW ATTEMPTS

 Season
 4, 4x, last vs Miami (3/7/15)

 Career
 4, 4x, last vs Miami (3/7/15)

 ACC
 4 vs Miami (3/7/15)

REBOUNDS

 Season
 7 vs Miami (3/7/15)

 Career
 7 vs Miami (3/7/15)

 ACC
 7 vs Miami (3/7/15)

ASSISTS

Season 3 at Louisville (1/13/15) Career 3 at Louisville (1/13/15) ACC 3 at Louisville (1/13/15)

BLOCKS

 Season
 2, 6x, last vs Miami (3/7/15)

 Career
 2, 6x, last vs Miami (3/7/15)

 ACC
 2, 5x, last vs Miami (3/7/15)

STEALS

Season 1, 6x, last at North Carolina (1/18/15) Career 1, 6x, last at North Carolina (1/18/15) ACC 1 at UL (1/13/15), at UNC (1/18/15)



CAREER STATISTICS FGM-FGA-Pct. Off.-Def. Year GP-GS Min-Avg. 3FG-FGA-Pct. FTM-FTA-Pct. Reb-Avg. A-TO Blk Stl TP-Avg. 14-15 29-5 410-14.1 38-80-.475 0-0-.000 21-33-.636 35-38 73-2.5 14-35 22 97-3.3

VIRGINIA TECH 71, UMES 46

GAME 2

VIRGINIA TECH 73, LIBERTY 63

GAME 3

APPALACHIAN STATE 65, VIRGINIA TECH 63 NOV. 22, 2014 • 1 PM • BLACKSBURG, VA.

NOV. 14, 2014 • 7 PM • BLACKSBURG, VA.

Keys to the Game:

- -- Justin Bibbs and Malik Müller both made their first career starts in the opener and led the Hokies in scoring with 15 points apiece.
- -- Tech moved to 10-1 in home openers since joining the ACC in 2004, and 49-3 all-time in openers.
- -- The Hokies had just six turnovers in the game and didn't commit a turnover until 32 minutes and 15 seconds in.
- --Tech held UMES to just 27% shooting frm the field and never trailed in the game.
- -- Justin Bibbs scored 9 of Tech's first 18 points in the game and 6 of the first 8 to start the second half.
- --The Hokies led by as many as 28 points against UMES.
- --All five eligable newcomers saw the court and scored.

UMES (0-1)

Player	MP	FG	_ FI	TR	PF_	_A_	10	Blk	Stl	<u> </u>
Michael Myers, f	27	1-4	7-14	10	4	3	1	0	0	9
Dominique Elliott, f	12	1-1	0-0	0	4	0	3	1	0	2
Devin Martin, g	27	4-14	0-0	1	5	2	2	0	0	9
Devon Walker, g	31	2-6	0-0	1	1	0	0	1	1	5
Isaac Smith, g	34	1-5	1-2	3	2	4	5	0	1	3
Ryan Andino	16	3-9	2-2	0	1	0	0	0	1	11
Iman Johnson	13	0-0	0-0	4	4	0	2	0	0	0
Ishaq Pitt	24	0-3	0-2	6	1	1	1	0	0	0
Mark Blackmon	3	1-2	0-0	0	1	0	0	0	1	2
Stephen Spurlock	2	0-1	0-0	4	0	0	0	0	0	0
Shane Randall	11	0-2	5-6	3	3	0	0	1	0	5
TEAM			3				1			
Totals	200	13-47	15-26	35	26	10	15	3	4	46

VIRGINIA TECH (1-0)

	١.	٧,								
Player	MP	FG	FT	TR	PF	Α	TO	Blk	Stl	TP
Joey van Zegeren, f	19	2-6	0-1	4	5	0	0	2	0	4
Malik Müller, g	27	5-5	3-4	3	2	0	1	0	1	15
Adam Smith, g	27	3-6	0-0	3	2	0	1	0	0	7
Justin Bibbs, g	29	6-10	2-2	0	1	2	0	0	1	15
Devin Wilson, g	24	2-2	1-5	3	1	6	0	0	2	5
Shane Henry	13	1-6	1-2	8	2	0	0	3	0	3
Ahmed Hill	20	3-6	4-5	5	0	2	1	0	0	11
Satchel Pierce	15	1-2	2-4	2	5	1	1	2	0	4
Christian Beyer	1	0-0	0-0	0	0	0	0	1	0	0
Jalen Hudson	18	0-2	4-6	3	3	0	2	0	0	4
Will Johnston	7	1-1	0-0	1	0	0	0	0	0	3
TEAM				1_						
Totals	200	24-46	17-29	33	21	11	6	8	4	71
Blocks V Steals	T 8 (H	Henry	MES 5 3, Piero UMES VT	(An te 2, 3 () 4 ()	dino , var Ellio Vilso	o 3, n Ze ett, F on 2	Mar gere Ranc 2, Bil	tin, \ en 2, lall, \ obs,	Nall Bey Nall Mül	(er) (er) (er) ler)
Officials Technicals Attendance									N	one
Percentages: UMES Virginia Tech		FG% FG%			5% 5%				65 65	
UMES Virginia Tech		20 30		26 41			-		40	

NOV. 19, 2014 • 7 PM • BLACKSBURG, VA.

Keys to the Game:

- -- Joey van Zegeren earned the first doubledouble of his career, leading the Hokies with 17 points and 10 rebounds.
- -- van Zegeren is the only current player on Tech's roster with a double-double.
- -- Three other players scored in double figures for the Hokies (Smith-13, Bibbs-10, Wilson-13).
- -- Wilson also neared a double-double adding 9 assists.
- -- Play remained close the entire first half, with neither team'leading by more than two possessions, but Tech pulled away in the second half.
- -- Tech outscored the Flames 36-28 in the paint.

Kevs to the Game:

- -- Three Hokies scored in double-figures as Tech suffered its first loss of the season. Adam Smith led the way with 11 points.
- -- Justin Bibbs has scored in double figures in three straight games, he's the first Tech freshman to start the year with three straight doublefigure scoring games since Jeff Allen in 2007.
- -- Tech used a 10-1 run late in the first half to make it a game and neither team would again lead by more than six points.
- -- The game was decided on a late circus shot by App. State's Frank Eaves. Tech committed a lane violation on the backend of a 1-and-1 after tying it with the first shot. Eaves tried to drive the lane and tossed up last-second effort that rolled around the rim and in with one second left.

LIBERTY (2-1)

Player	MP	FG	FT	TR	PF	Α	TO	Blk	Stl	TP
Andrew Smith, f	26	3-7	0-0	8	4	2	2	1	1	6
Tomasz Gielo, f	31	4-12	2-2	3	3	3	0	0	1	13
James Johnson, f	20	4-5	0-0	1	3	0	2	0	1	8
Joe Retic, g	18	3-4	2-2	2	4	4	6	0	1	10
Peter Moller, g	32	3-8	0-0	3	1	3	4	0	0	6
David Andoh	22	3-7	0-1	7	1	0	3	0	0	6
Jordan Dembley	3	0-1	0-0	0	0	0	0	0	0	0
A.C. Reid	20	0-6	0-0	3	3	2	1	0	0	0
Ryan Kemrite	9	4-4	0-1	1	0	0	2	0	2	11
Theo Johnson	8	0-1	3-4	1	0	0	0	0	0	3
Ethan Layer	4	0-1	0-0	0	0	0	0	0	0	0
Evan Maxwell	7	0-0	0-0	0	2	0	0	0	0	0
TEAM				2			1			
Totals	200	24-56	7-10	31	21	14	21	1	6	63

VIRGINIA TECH (2-0)

Player	MP	FG	FT	TR	PF	Α	TO	Blk	Stl	TP
Joey van Zegeren, f	34	7-9	3-6	10	2	0	4	1	1	17
Malik Müller, g	29	2-6	3-4	4	4	4	2	0	4	9
Adam Smith, g	31	5-8	0-1	1	2	1	0	0	1	13
Justin bibbs, g	35	4-7	0-1	2	3	1	3	0	0	10
Devin Wilson, g	33	2-2	9-10	3	2	9	3	0	2	13
Ahmed Hill	17	2-5	0-2	2	1	0	2	0	0	4
Satchel Pierce	7	0-0	0-0	0	1	0	1	0	0	0
Jalen Hudson	13	3-4	1-4	1	2	1	3	2	1	7
Will Johnston	1	0-0	0-0	0	0	0	0	0	0	0
TEAM				3			1_			
Totals	200	25-41	16-28	26	17	16	19	3	9	73
3-Pointers			LU 8 (VT :	Giel 3 (H	o 3, uds	Ker on 2	nrit 2, va	e 3, l ın Ze	Reti eger	c 2) en)
StealsVT 9 (Müll	er 4,	Wilsor	1 2, Hu	dso	n, Si	mith	ı, va	n Ze	ger	en)

Officials	Kersey, Nestor, Driscoll
Technicals	None
	5,586

....LU 6 (Kemrite 2, Gielo, Johnson, Retic, Smith)

ľ	erc	ento	ages	5:
			-	

Liberty Virginia Tech	FG%61.0	3FG%38.1 3FG%53.8	FT%57.1
Liberty	28	35 –	63
Virginia Tech	31	42 –	73

APPALACHIAN STATE (1-2)

Player	MP	FG	FT	TR	PF	Α	TO	Blk	Stl	TP
Mike Kobani, f	8	0-3	0-0	1	2	0	2	1	0	0
Tommy Spagnolo, f	28	6-8	1-2	11	4	1	3	0	2	13
Dustin Clarke, g	31	4-9	1-2	2	0	2	0	0	0	11
Chris Burgess, g	24	2-3	0-0	6	2	1	4	0	1	4
Frank Eaves, g	28	5-12	7-8	2	4	1	2	0	0	1
Landon Goesling	13	0-3	0-0	5	1	1	1	0	0	0
Griffin Kinney	29	1-4	1-3	7	2	2	2	0	0	3
Rantavious Gilbert	2	0-0	0-0	0	0	0	0	0	0	0
Jake Babic	21	2-8	0-1	2	1	3	2	0	0	6
Jacob Lawson	16	4-8	1-2	3	2	0	2	2	0	9
TEAM				3						
Totals	200	24-58	11-18	42	18	11	18	3	3	65

VIRGINIA TECH (2-1)

Player	MP_	16		<u>IK</u>	<u> </u>	A	10	RIK	211	<u> </u>
Joey van Zegeren, f	18	3-6	2-3	2	4	0	2	1	1	8
Malik Müller, g	24	0-4	2-6	6	1	1	2	0	1	2
Adam Smith, g	25	5-10	0-0	1	1	0	2	0	1	11
Justin Bibbs, g	30	5-11	0-0	2	2	3	3	0	0	10
Devin Wilson, g	27	4-6	2-2	2	4	3	1	0	2	10
Shane Henry	4	0-0	0-0	0	0	0	1	0	0	0
Ahmed Hill	23	4-8	1-1	3	0	1	1	0	0	9
Satchel Pierce	22	1-3	3-4	3	4	0	1	0	0	5
Jalen Hudson	14	2-4	0-2	4	0	3	1	0	0	5
Will Johnston	13	1-4	0-0	0	2	1	0	0	0	3
TEAM				4						
Totals	200	25-56	10-18	27	18	12	14	1	5	63

3-Pointers	VT 3 (Hudon, Johnston, Smith)
	ASU 6 (Babic 2, Clarke 2, Eaves 2)
Blocks	VT 1 (van Zegeren)
	ASU 3 (Lawson 2, Kobani)
Steals	VT 5 (Wilson 2, Müller, Smith, van Zegeren)
	1011010 1 0 0 1

Officials	Ayers, Luckie, Humes
Technicals	None
Attendance	2 970

Percentages:

Appalachian State	29 28	36 –	65 63
Appalachian State		3FG%31.6	FT%61.1
Virginia Tech		3FG%17.6	FT%55.6

NORTHERN IOWA 73, VIRGINIA TECH 54

GAME 5VIRGINIA TECH 78, MIAMI (OH) 63

GAME 6
A TECH 83 MORGAN STATE 63

VIRGINIA TECH 83, MORGAN STATE 63

NOV. 25. 2014 • 6 PM • CANCUN. MEXICO

Keys to the Game:

- -- Joey van Zegeren was the only Hokies to score in double figures, leading the way with 15 points and six boards.
- -- This game saw the first lineup change of the year for the Hokies as Ahmed Hill and Shane Henry made their first starts.
- -- The Hokies trailed 40-31 at the break, but a 17-2 run by the Panthers to open the second half helped put the game away.
- --- UNI was 6-11 from three in the first half, but shot just 14 percent (1-7) in the second.
- --Tech saw more than half of its total points come from bench players in the game.
- -- This was the first meeting between the Pathers and Hokies.
- -- This is the second trip the Hokies have taken to Mexico after playin Seton Hall in the Cancun Governor's Cup in 2010.

NOV. 26, 2014 • 6 PM • CANCUN, MEXICO

Keys to the Game:

- -- Adam Smith came off the bench to lead the Hokies with 26 points.
- -- Justin Bibbs added 22 points, going 5-of-6 from 3-point range.
- -- Tech closed out the first half on a 36-10 run to lead 39-17 at the break.
- -- Miami's 17 points in the first half is the fewest Tech has allowed in a half since Miami (Fla.) scored 15 points in the first half in Cassell Coliseum on Feb. 15, 2013.
- -- The Hokies are now 2-1 all-time in games played in Mexico.

Keys to the Game:

- -- Adam Smith led the way for the Hokies with 22 points, going 6 of 10 from 3-point range. He was one three away from matching the school single-game record.
- -- Devin Wilson also neared a school record with a career-high-tying 11 assists in the game. He notched the first double-double of his career adding 10 points. He also matched a career-best with seven rebounds.
- -- Joey van Zegeren added 12 points for the Hokies and matched a career high with six blocks.
- -- Play was close for much of the opening minutes of the game, but a 10-1 run started by Justin Bibbs just before the first media helped create distance.
- -- Tech remined in control of the first half and was up 42-27 at the half.
- -- The Bears never got back to within single digits in the game.

NORTHERN IOWA (7-0)

<u>Player</u>	MP	FG	FT	TR	PF	Α	TO	Blk	Stl	TP
Seth Tuttle, f	25	3-7	5-6	5	3	3	2	1	0	11
Marvin Singleton, f	25	4-6	2-2	9	2	2	0	0	0	10
Deon Mitchell, g	14	1-4	4-4	2	2	0	2	0	2	7
Jeremy Morgan, g	30	0-3	0-0	4	1	2	0	0	1	0
Matt Bohannon, g	37	4-7	2-2	1	1	2	1	0	0	13
Klint Carlson	1	0-0	0-0	0	0	0	0	0	0	0
Paul Jesperson	13	1-2	0-0	0	0	0	0	0	0	3
Wes Washpun	22	4-8	1-1	2	1	5	3	0	0	9
Nate Buss	13	4-6	0-1	0	1	0	0	0	1	10
Robert Knar	1	0-0	0-0	0	0	0	0	0	0	0
Max Martino	2	0-0	0-0	0	1	0	0	0	0	0
Bennett Koch	9	1-2	4-4	2	0	0	0	0	0	6
Wyatt Lohaus	8	2-3	0-0	0	0	0	0	0	0	4
TEAM				2			1			
Totals	200	24-48	18-20	27	12	14	9	1	4	73

VIRGINIA TECH (2-2)

3.Pointars

Player	MP	Fb	ti	<u>IK</u>	Pł-	A	10	RIK	711	<u> </u>
Devin Wllson, g	32	0-2	0-0	4	1	4	1	0	0	0
Shane Henry, f	10	1-2	0-0	0	2	0	1	0	0	2
Justin Bibbs, g	28	3-4	0-0	0	4	1	3	0	0	8
Ahmed Hill, g	28	3-7	1-2	2	2	0	1	0	0	9
Malik Müller, g	19	1-6	0-0	2	1	3	2	0	1	3
Joey van Zegeren	25	7-10	1-5	6	3	0	2	1	0	15
Adam Smith	26	3-8	0-0	1	0	1	1	0	0	7
Satchel Pierce	8	2-2	0-0	1	3	1	0	1	0	4
Jalen Hudson	16	1-3	1-1	2	2	3	3	0	1	3
Will Johnston	8	1-2	0-0	2	0	0	0	0	0	3
TEAM				4	1					
Totals	200	22-46	3-8	24	19	13	14	2	2	54

3-1 01111C13 V 1	/ (DIDDS 2, MIII 2, JOHNSTON, MUNIEL, SITHUI)
UNI 7	(Bohannon 3, Buss 2, Jesperson, Mitchell)
Blocks	VT 2 (Pierce, van Zegeren)
	UNI 1 (Tuttle)
Steals	VT 2 (Hudson, Müller)
	UNI 4 (Mitchell 2,Buss, Morgan)
	•

VT 7 (Ribbs 2 Hill 2 Johnston Müller Smith)

Technicals	Vejsicky, Schipper, Juzenas None 650
Percentages:	

Northern Iowa	40	33 –	73
Virginia Tech	31		54
Northern Iowa Virginia Tech		3FG%38.9 3FG%38.9	,

MIAMI (OH) (2-3)

Player	MP	FG	FT	TR	PF	A	T0	Blk	Stl	TP
Geovonie McKnight	, g23	2-7	0-0	1	3	1	1	0	1	4
Chris Bryant, f	19	2-2	4-6	6	1	0	1	1	0	8
Will Sullivan, g	31	3-8	0-1	2	1	1	1	0	0	9
LJ Livingston, f	18	3-4	1-2	1	1	0	4	2	0	7
Zach McCormick, g	27	4-9	1-2	3	1	1	3	1	1	12
Rod Mills	4	1-1	0-0	0	2	0	1	0	0	3
Joshua Oswald	7	1-3	0-0	0	0	0	1	0	0	2
Jaryd Eustace	5	0-3	0-0	0	1	0	0	0	0	0
Logan McLane	15	1-1	0-0	2	4	2	2	0	3	2
Tre Hawkins	1	0-0	0-0	0	0	1	0	0	1	0
Kalif Wright	6	1-2	0-0	0	1	0	2	0	0	2
Willie Moore	17	2-6	0-0	2	3	2	3	0	2	5
Eric Washington	18	3-6	2-2	1	0	6	3	0	2	9
John Hawkins	9	0-1	0-0	2	0	0	0	0	1	0
TEAM				5						
Totals	200	23-52	8-13	25	18	14	22	4	11	63

VIRGINIA TECH (3-2)

3-Pointers

Iluyoi	1111	10		111			10	אוע	JII	
Devin WIlson, g	23	3-5	1-1	1	1	1	3	0	1	7
Shane Henry, f	6	0-2	0-0	2	3	0	2	0	0	0
Will Johnston, g	13	0-2	0-0	0	0	0	0	0	1	0
Justin Bibbs, g	30	6-8	5-6	3	2	3	6	0	0	22
Ahmed Hill, g	22	2-7	1-1	4	2	0	5	0	1	5
Malik Müller	16	0-4	1-2	1	0	1	2	0	2	1
Joey van Zegeren	21	3-5	2-4	9	2	1	1	1	0	8
Adam Smith	33	9-14	3-4	6	1	2	0	0	0	26
Satchel Pierce	13	1-1	4-4	4	3	0	2	1	1	6
Christian Beyer	2	0-1	0-0	0	0	0	0	0	0	0
Jalen Hudson	21	1-3	1-2	3	3	1	1	2	1	3
TEAM				2						
Totals	200	25-51	18-24	35	17	9	22	4	7	78

0-1 0111013
MIAMI 9 (McCormick 3, Sullivan 3, Mills, Moore, Washington
Blocks VT 4 (Hudsin 2, Pierce, van Zegeren
MIAMI 4 (Livingston 2, Bryant, McCormick
Steals VT 7 (Müller 2, Hill, Hudson, Johnston, Pierce, Wilson
UM 11 (McLane 3, Moore 2, Washngton 2, J. Hawkins
T. Hawkins, McCormick, McKnight

Officials Technicals	Juzenas, Smith, (Clarke
Attendance		

Miami (OH)	17	46 –	63
Virginia Tech	30		78
Percentages: Miami (OH) Virginia Tech		3FG%50.0 3FG%52.6	FT%61.5 FT%75.0

MORGAN STATE (1-6)

Player	MP	FG	- FI	TR	PF	A	10	Blk	Stl	<u> </u>
Cedric Blossom, f	38	7-14	1-2	11	1	1	1	0	0	15
Zech Smith, c	11	0-5	2-2	7	1	0	0	2	0	2
Donte Pretlow, g	27	1-12	0-0	4	2	5	1	0	1	2
Torin Childs-Harris, g	15	1-7	0-0	2	4	0	1	0	0	3
Blake Bozeman, g	39	8-16	1-2	4	2	2	3	0	1	21
Rasean Simpson	1	0-0	0-0	0	0	0	1	0	0	0
Cliff Cornish	17	1-5	3-4	3	3	0	0	2	0	5
Conrad Chambers	4	0-2	0-0	0	0	1	0	0	0	0
Emmanuel Matey	8	0-1	0-0	0	1	3	1	0	0	0
Clive Vaughn Jr.	7	0-1	0-0	0	1	0	0	0	0	0
Jamar Redmond	17	5-9	0-0	2	0	1	0	0	1	13
Kyle Thomas	2	0-1	0-0	1	0	0	0	0	0	0
Jeremiah Curtis	12	1-3	0-0	1	2	0	0	0	0	2
Anthony Vernon	2	0-0	0-0	0	1	0	0	0	0	0
TEAM				2						
Totals	200	24-76	7-10	37	18	13	8	4	3	63

VIRGINIA TECH (4-2)

Player	MP	Fb	H	IK	PF	A	10	RIK	211	
Shane Henry, f	11	1-2	0-0	4	1	1	1	3	0	2
Malik Müller, g	23	2-3	0-0	2	4	3	1	1	0	5
Justin Bibbs, g	30	3-5	0-0	5	1	1	3	0	0	8
Devin Wilson, g	29	2-6	5-6	7	1	11	3	1	0	10
Ahmed Hill, g	21	4-7	3-4	5	2	0	1	0	0	12
Joey van Zegeren	22	6-8	1-4	8	3	0	2	6	0	13
Adam Smith	32	7-11	2-3	3	1	0	1	0	0	22
Satchel Pierce	7	0-5	0-0	4	1	1	2	1	1	0
Christian Beyer	1	0-0	0-0	0	0	0	0	0	0	0
Jalen Hudson	9	1-1	1-2	0	1	2	1	0	0	3
Will Johnston	15	2-2	3-3	2	0	0	1	0	0	8
TEAM				3			1			
Totals	200	28-50	15-22	43	15	19	17	12	1	83

Officials	Hull, Tyburski, Armstrong
Technicals	None
Attendance	3 996

MSU 3 (Bozeman, Pretlow, Redmond)

Morgan State	27	36 –	63
Virginia Tech	42	41 –	83
Percentages: Morgan State Virginia Tech		3FG%29.6 3FG%66.7	FT%70.0 FT%68.2

PENN STATE 61, VIRGINIA TECH 58

GAME 8

RADFORD 68, VIRGINIA TECH 66

DEC. 7 2014 • 3 PM • BLACKSBURG, VA.

GAME 9

VIRGINIA TECH 65, ALABAMA A&M 55 DEC. 14, 2014 • 3 PM • BLACKSBURG, VA.

DEC. 3, 2014 • 6 PM • UNIVERSITY PARK, PA.

DEC. 3, 2014 • 6 PM • UNIVERSITY PARK, PA.

Keys to the Game:

- -- Joey van Zegeren led the Hokies with is second double-double of th season (18 & 10).
- $\operatorname{\mathsf{--}Tech}$ is now 3-6 all-time in the Challenge , 1-4 on the road.
- -- Play was close for the entire first half, and the Hokies didn't trail until a Shep Garner bucket with 1:24 left until the half. Tech was down 30-27 at the break.
- -- Tech went up 42-34 with 11:39 to play, but The Nittany Lions then went on a 19-2 run to go up 53-44 with 4:11 to play.
- -- The Hokies comimitted just one turnover in the first half, and eight in the game.
- -- Tech score 15 points off of the 17 Penn State turnovers it forced.

Kevs to the Game:

- -- Tech began the game with five straight points, but Radford then went on a 13-0 run to take control.
- -- The Highlanders took a 39-30 lead into halftime, but Justin Bibbs scored Tech's first eight points of the second half to help make it a one-possession game five minutes in.
- -- Tech stayed within two possessions before taking its first lead since the beginning of the game with 6:21 remaining.
- -- Radford called a timeout with 39 seconds left, trailing 66-65. The Hokies were unable to get the ball over half court, and R.J. Price capitalized on the Tech turnover, hitting the go-ahead jumper with 27 seconds on the clock.
- -- The game was still in reach in the closing seconds, but Tech wasn't able to hit a shot on either of its final possessions.
- -- This was just the second time Tech has lost to Radford, the last coming in 1999.
- -- Tech had four players score in double figures, and scored 22 points off of Radford's 15 turnovers.

Kevs to the Game:

- -- The Hokies used their fourth different starting line-up of the year, as Christian Beyer made his first start of the season.
- -- Beyer set a new career high with 13 points in the victory and neared a double-double with 9 boards.
- -- Both teams got out to a slow start in the game, which remained close until the Hokies closed the first half on a 17-0 run.
- -- Beyer had 9 pts and 8 reb at the break, as he and four other starters never left the court.
- -- Adam Smith was the only starter to see the bench in the first half. Shane Henry and Joey van Zegeren were the only subs.
- -- Henry went to work in his 11 minutes of action in the first half, scoring 6 pts and grabbing 5 reb.
- -- Tech went up by as many as 19 points in the second half.

The Hokies scored 30 points off of the Bulldogs' 18 turnovers.

--Devin Wilson did not get the start and ended his 39-game streak.

VIRGINIA TECH (4-3)

Player	MP	FG	FT	TR	PF	_A_	<u>TO</u>	Blk	Stl	<u>TP</u>
Devin Wilson, g	28	1-6	0-0	4	2	3	3	0	3	2
Shane Henry, f	8	2-5	0-0	3	1	0	0	0	1	4
Justin Bibbs, g	37	5-12	3-5	5	5	1	0	0	2	16
Ahmed Hill, g	34	2-8	1-2	9	4	2	2	0	0	6
Malik Müller, g	16	0-5	0-0	2	3	2	0	0	1	0
Joey van Zeger	en 22	9-14	0-7	10	5	0	2	0	1	18
Adam Smith	30	2-8	0-0	0	2	1	0	0	0	4
Satchel Pierce	8	1-3	0-0	1	2	0	1	1	0	2
Jalen Hudson	15	3-4	0-0	0	0	2	0	0	0	6
Will Johnston	2	0-0	0-0	0	1	0	0	0	0	0
TEAM				4						
Totals	200	25-65	4-14	38	25	11	8	1	8	58

PENN STATE (7-1)

Virginia Tech Penn State

I LIVIN SIAIL ()	٠,									
Player	MP	FG	FT	TR	PF	Α	TO	Blk	Stl	TP
Brandon Taylor, f	25	2-7	2-3	7	3	0	2	2	1	7
Jordan Dickerson, c	16	1-1	0-2	8	2	0	2	1	0	2
Shep Garner, g	25	4-10	4-4	2	1	2	3	0	1	13
Ross Travis, f	27	2-6	1-5	10	3	0	3	0	0	6
D. J. Newbill, g	37	6-14	5-9	4	1	1	2	0	1	18
Payton Banks	12	0-2	0-1	5	1	0	0	0	0	0
John Johnson	23	2-4	1-2	1	2	1	1	0	0	5
Donovon Jack	16	2-5	0-0	7	4	0	1	0	0	4
Geno Thorpe	17	1-5	4-4	2	1	0	3	0	1	6
Julian Moore	2	0-0	0-0	1	0	0	0	1	0	0
TEAM				0						
Totals	200	20-54	17-30	47	18	4	17	4	4	61
3-Pointers										
Percentages: Virginia Tech Penn State	••••••	FG%	.38.5	3FC	5% 5%	.28	.6	FT9	7 , 62	8.6

RADFORD (4-3)

TOTAL ONLY	,									
Player	MP	FG	FT	TR	PF	Α	TO	Blk	Stl	TP
Javonte Green, f	30	2-7	4-5	10	2	2	4	3	1	8
Kyle Noreer, f	26	0-0	0-0	4	1	0	3	0	0	0
Brandon Holcomb, c	27	7-8	0-0	7	2	0	0	3	1	14
Rashun Davis, g	28	2-7	0-0	2	4	8	5	0	2	5
R.J. Price, g	31	9-17	2-2	1	0	1	0	0	3	25
Kion Brown	10	0-0	1-3	1	3	1	2	0	0	1
Taj Owens	7	1-2	0-0	0	0	1	0	0	0	2
Camerona Jones	5	0-0	0-0	0	1	0	0	0	0	0
YaYa Anderson	24	3-7	0-0	0	1	0	0	0	0	9
Lucas Dyer	3	0-0	0-0	0	0	0	0	0	0	0
Jalen Carethers	9	2-2	0-0	1	1	1	1	1	0	4
TEAM				1						
Totals	200	26-50	7-10	27	15	14	15	7	7	68

VIRGINIA TECH (4-4)

Justin Bibbs, g	22	4-8	1-3	4	4	1	1	0	0	10
Shane Henry, f	9	1-3	0-0	2	1	0	0	1	0	2
Malik Müller, g	27	3-6	0-0	0	1	2	1	0	1	8
Devin Wilson, g	36	5-9	1-1	6	2	4	3	0	2	11
Ahmed Hill, g	23	1-2	1-2	1	1	4	2	0	0	4
Joey van Zegeren	30	5-11	0-0	5	1	0	2	2	0	10
Adam Smith	28	4-9	2-2	3	1	0	2	0	0	12
Satchel Pierce	1	0-0	0-0	0	1	0	0	0	0	0
Jalen Hudson	24	4-6	0-2	3	3	0	1	0	3	9
TEAM				3						
Totals	200	27-54	5-10	27	15	11	12	3	6	66
3-PointersVT 7 (Müller 2, Smith 2, Bibbs, Hill, Hudson)										
Steals		۱۱	/T 6 (F	lud	son	3, W	/ilso	n 2,	Mü	ller)

Officials	Hull, Ebersole, Casad
Technicals	RU-Carether
Attendance	5.394
7	

rercentage	S
Radford	

Radford		3FG%40.9	FT%70.0
Virginia Tech		3FG%46.7	FT%50.0
Radford	39	29 –	68
Virginia Tech	30	36 –	66

ALABAMA A&M (1-6)

МP	FG	FT	TR	PF	Α	TO	Blk	Stl	<u>TP</u>
40	9-23	0-4	16	4	0	2	0	4	20
22	1-3	0-0	1	4	1	1	0	0	2
33	6-11	4-4	11	5	0	6	1	0	17
26	1-7	0-0	1	1	2	2	0	0	2
30	0-5	4-5	6	3	8	3	0	1	4
5	1-1	0-0	0	0	0	1	0	0	3
r 7	1-3	2-2	0	0	0	0	0	1	4
19	1-1	0-0	1	2	1	2	0	0	3
14	0-0	0-1	3	1	0	0	0	1	0
4	0-0	0-0	1	1	0	1	0	0	0
			2						
200	20-54	10-16	42	21	12	18	1	7	55
	40 22 33 26 30 5 r 7 19 14 4	40 9-23 22 1-3 33 6-11 26 1-7 30 0-5 5 1-1 r 7 1-3 19 1-1 14 0-0 4 0-0	40 9-23 0-4 22 1-3 0-0 33 6-11 4-4 26 1-7 0-0 30 0-5 4-5 5 1-1 0-0 r 7 1-3 2-2 19 1-1 0-0 14 0-0 0-1 4 0-0 0-0	40 9-23 0-4 16 22 1-3 0-0 1 33 6-11 4-4 11 26 1-7 0-0 1 30 0-5 4-5 6 5 1-1 0-0 0 r 7 1-3 2-2 0 19 1-1 0-0 1 14 0-0 0-1 3 4 0-0 0-0 1	40 9-23 0-4 16 4 22 1-3 0-0 1 4 33 6-11 4-4 11 5 26 1-7 0-0 1 1 30 0-5 4-5 6 3 5 1-1 0-0 0 0 r 7 1-3 2-2 0 0 r 7 1-3 2-2 0 0 19 1-1 0-0 1 2 14 0-0 0-1 3 1 4 0-0 0-0 1 1	40 9-23 0-4 16 4 0 22 1-3 0-0 1 4 1 33 6-11 4-4 11 5 0 26 1-7 0-0 1 1 2 30 0-5 4-5 6 3 8 5 1-1 0-0 0 0 0 19 1-1 0-0 1 2 1 14 0-0 0-1 3 1 0 4 0-0 0-0 1 1 0	40 9-23 0-4 16 4 0 2 22 1-3 0-0 1 4 1 1 1 33 6-11 4-4 11 5 0 6 26 1-7 0-0 1 1 2 2 30 0-5 4-5 6 3 8 3 5 1-1 0-0 0 0 0 1 r7 1-3 2-2 0 0 0 0 19 1-1 0-0 1 2 1 2 14 0-0 0-1 3 1 0 0 4 0-0 0-0 1 1 0 1	40 9-23 0-4 16 4 0 2 0 22 1-3 0-0 1 4 1 1 0 33 6-11 4-4 11 5 0 6 1 26 1-7 0-0 1 1 2 2 0 30 0-5 4-5 6 3 8 3 0 5 1-1 0-0 0 0 0 1 0 77 1-3 2-2 0 0 0 0 0 0 19 1-1 0-0 1 2 1 2 0 14 0-0 0-1 3 1 0 0 0 4 0-0 0-0 1 1 0 0	40 9-23 0-4 16 4 0 2 0 4 22 1-3 0-0 1 4 1 1 0 0 33 6-11 4-4 11 5 0 6 1 0 26 1-7 0-0 1 1 2 2 0 0 30 0-5 4-5 6 3 8 3 0 1 5 1-1 0-0 0 0 0 1 0 0 0 1 77 1-3 2-2 0 0 0 0 0 0 0 1 19 1-1 0-0 1 2 1 2 0 0 14 0-0 0-1 3 1 0 0 0 1 4 0-0 0-0 1 1 0 0 2

VIRGINIA TECH (5-4)

Player	MP	FG	FT	TR	PF	Α_	T0	Blk	Stl	<u>TP</u>
Christian Beyer, f	27	5-7	3-4	9	2	2	2	0	1	13
Adam Smith, g	18	3-7	0-2	1	3	2	0	0	1	7
Justin Bibbs, g	36	5-12	0-0	2	3	4	1	0	0	11
Ahmed Hill, g	31	2-6	3-4	0	3	3	2	0	2	8
Will Johnston, g	26	3-8	0-0	2	3	0	0	0	0	8
Shane Henry	17	3-5	0-0	6	0	0	1	2	0	6
Malik Müller	11	2-3	0-2	1	1	1	0	0	0	4
Joey van Zegeren	10	0-0	1-3	3	1	0	0	1	0	1
Devin Wilson	11	0-0	1-2	0	2	1	0	0	1	1
Satchel Pierce	7	2-3	0-1	1	1	0	1	0	0	4
Jalen Hudson	6	0-1	2-2	0	1	0	1	0	0	2
TEAM				3						
Totals	200	28-50	15-22	43	15	19	17	12	1	83

3-Pointers	VT 5 (Johnston 2, Bibbs, Hill, Smith)
	Al A&M 5 (Tabb 2, Cotton, Davis, West)
Blocks	
	Al A&M 1 (West)
Steals	VT 5 (Hill 2, Beyer, Smith, Wilson)
	Al A&M 7 (Tabb 4, Battle, Edwards, Merriweather)

Officials	Nestor, Heater, Gladden
Technicals	None
Attendance	

Percentages:

Alabama A&M	,	3FG%21.7	FT%62.5
Virginia Tech		3FG%29.4	FT%50.0
Alabama A&M	20	35 –	55
Virginia Tech	36	29 –	65

VIRGINIA TECH 64, THE CITADEL 61

GAME 11

VIRGINIA TECH 87, VMI 74

GAME 12

VIRGINIA TECH 87, PRESBYTERIAN 65

DEC. 20, 2014 • 1 PM • BLACKSBURG, VA.

Keys to the Game:

- -- Adam Smith led the Hokies with 16 points, 14 of which came in the second half.
- -- Play was close in the first half, as neither team led by more than two possessions.
- -- The Hokies opened the second half on a 10-2 run, much in part to eight quick points from Smith, and led by as many as nine before The Citadel worked its way back.
- -- Tech went 4-6 from the free throw line in the final 37 seconds of the game to help seal the win, and also forced the Citadel into missing five on its last six shots.
- -- The Citadel's Ashton Moore scored a gamehigh 27 pts and set a new Cassell opponent record for most 3-point attempts in a game (15).

DEC. 22, 2014 • 7 PM • BLACKSBURG, VA.

Keys to the Game:

- -- After VMI scored the first bucket of the game, Tech went on an 18-2 run and never trailed again in the game.
- -- The Hokies' biggest lead was 26 points.
- -- Tech recorded seven dunks in the game, all coming in the first half.
- -- The Hokies scored 50 points in the paint.
- -- Tech's 51 points in the first half was its highest point total in any half this season.
- -- This was the first game this year that Tech has had five players score in double figures.
- -- Devin Wilson returned to the starting lineup against VMI and capped off a 10-1 run with a 3-pointer at the buzzer at the buzzer.

DEC. 27, 2014 • 7 PM • BLACKSBURG, VA.

Keys to the Game:

- -- The Hokies made it back-to-back games with the same starting lineup.
- -- Five Hokies scored in double figures for the second straight game.
- -- Ahmed Hill led the Hokies with a career-high 18 points.
- -- Tech used a 15-5 run early in the first half to begin to pull away from the Blue Hose.
- -- The Hokies neared another 50-point half, up by 18 at the break.
- -- The Hokies continued to roll in the second half and led by as many as 24 points.

THE CITADEL (4-6)

Player	MP	FG	FT	TR	PF	Α	TO	Blk	Stl	TP
C.J. Bray, f	24	2-6	0-0	6	3	0	1	0	0	6
P.J. Horgan, c	23	2-4	1-2	6	5	1	1	3	0	5
Warren Sledge, g	34	1-5	0-0	2	2	5	1	0	0	3
Ashton Moore, g	38	8-22	4-4	8	3	4	2	0	0	27
Quinton Marshall, g	21	1-4	0-0	3	3	0	0	0	1	2
Tim Broom	9	0-0	0-0	0	2	3	0	0	0	0
Jake Wright	33	4-14	1-2	3	0	1	0	0	0	12
Brian White	18	3-7	0-0	4	0	0	1	0	1	6
TEAM				3			1			
Totals	200	21-62	6-8	35	18	14	7	3	2	61

VIRGINIA TECH (6-4)

Player	MP	FG	FT	TR	PF	Α_	T0	Blk	Stl	<u>TP</u>
Christian Beyer, f	6	0-1	0-0	1	0	0	0	0	0	0
Adam Smith, g	30	5-16	4-5	5	2	0	0	1	0	16
Justin Bibbs, g	34	3-8	3-4	3	0	1	1	1	0	9
Ahmed Hill, g	26	4-7	1-2	7	1	0	1	0	0	9
Will Johnston, g	7	0-0	0-0	1	1	0	0	0	0	0
Shane Henry	9	1-2	0-0	2	2	0	0	2	0	2
Malik Müller	8	0-2	0-0	1	1	0	2	0	0	0
Joey van Zegeren	21	5-10	0-4	5	0	1	0	1	0	10
Devin Wilson	29	3-4	3-6	5	2	1	2	0	0	10
Satchel Pierce	8	0-1	0-0	3	1	0	0	1	0	0
Jalen Hudson	22	2-4	4-4	4	1	1	1	1	0	8
TEAM				2						
Totals	200	23-55	15-25	39	11	4	7	7	0	64

Blocks	
Officials Technicals Attendance	Tyburski, Humes, TestaNone3,454
Percentages:	

Percentages: The Citadel Virginia Tech	FG%33.9 FG%41.8		
The Citadel	27	34	- 61
Virginia Tech	22	42	- 64

VMI (5-7)

MP	FG	FT	TR	PF	Α	TO	Blk	Stl	TP
12	0-5	0-0	0	2	1	3	1	0	0
18	2-4	1-2	5	3	1	1	2	1	5
24	3-9	2-2	1	1	0	0	0	2	10
26	4-18	6-7	8	3	1	1	1	2	14
22	6-15	1-1	1	1	1	1	0	1	18
11	0-3	0-0	5	2	1	0	0	0	0
2	0-0	0-0	0	0	0	0	0	0	0
22	1-2	2-2	1	4	0	2	0	1	4
2	0-1	0-0	0	0	0	1	0	1	0
19	3-7	0-0	4	1	0	0	2	1	9
24	3-4	3-4	9	2	1	2	6	0	9
18	1-2	3-4	3	3	2	4	0	0	5
			3						
200	23-70	18-22	40	22	8	15	12	9	74
	12 18 24 26 22 11 2 22 2 19 24 18	12 0-5 18 2-4 24 3-9 26 4-18 22 6-15 11 0-3 2 0-0 22 1-2 2 0-1 19 3-7 24 3-4 18 1-2	12 0-5 0-0 18 2-4 1-2 24 3-9 2-2 64 -18 6-7 22 6-15 1-1 11 0-3 0-0 2 0-0 0-0 22 1-2 2-2 2 0-1 0-0 19 3-7 0-0 24 3-4 3-4 18 1-2 3-4	12 0-5 0-0 0 18 2-4 1-2 5 24 3-9 2-2 1 26 4-18 6-7 8 22 6-15 1-1 1 11 0-3 0-0 5 2 0-0 0-0 0 22 1-2 2-2 1 2 0-1 0-0 0 19 3-7 0-0 4 24 3-4 3-4 9 18 1-2 3-4 3	12 0-5 0-0 0 2 18 2-4 1-2 5 3 24 3-9 2-2 1 1 26 4-18 6-7 8 3 22 6-15 1-1 1 1 11 0-3 0-0 5 2 2 0-0 0-0 0 0 22 1-2 2-2 1 4 2 0-1 0-0 0 0 19 3-7 0-0 4 1 24 3-4 3-4 9 2 18 1-2 3-4 3	12 0-5 0-0 0 2 1 18 2-4 1-2 5 3 1 24 3-9 2-2 1 1 0 26 4-18 6-7 8 3 1 22 6-15 1-1 1 1 1 11 0-3 0-0 5 2 1 2 0-0 0-0 0 0 0 22 1-2 2-2 1 4 0 2 0-1 0-0 0 0 0 19 3-7 0-0 4 1 0 24 3-4 3-4 9 2 1 18 1-2 3-4 3 2	12 0-5 0-0 0 2 1 3 18 2-4 1-2 5 3 1 1 24 3-9 2-2 1 1 0 0 26 4-18 6-7 8 3 1 1 122 6-15 1-1 1 1 1 1 11 0-3 0-0 5 2 1 0 2 0-0 0-0 0 0 0 0 22 1-2 2-2 1 4 0 2 2 0-1 0-0 0 0 0 1 19 3-7 0-0 4 1 0 0 24 3-4 3-4 9 2 1 2 18 1-2 3-4 3	12 0-5 0-0 0 2 1 3 1 1 8 2-4 1-2 5 3 1 1 1 2 2 4 3-9 2-2 1 1 0 0 0 0 1 1 0 1 1 0 1 0 1 0 1 0 1	12 0-5 0-0 0 2 1 3 1 0 18 2-4 1-2 5 3 1 1 2 1 24 3-9 2-2 1 1 0 0 0 2 26 4-18 6-7 8 3 1 1 1 2 22 6-15 1-1 1 1 1 1 0 0 2 0-0 0-0 5 2 1 0 0 0 2 0-0 0-0 0 0 0 0 0 0 2 0-1 0-0 0 0 0 0 0 0 0 2 0-1 0-0 0 0 0 0 1 0 1 2 0-1 0-0 0 0 0 0 1 0 1 2 0-1 0-0 0 1 0 0 1 2 0-1 0-0 0 0 0 0 1 0 1 2 1-2 2-2 1 4 0 2 0 1 2 0-1 0-0 0 1 0 0 2 1 24 3-4 3-4 9 2 1 2 6 0 18 1-2 3-4 3 3 2 4 0 0

VIRGINIA TECH (7-4)

ľ	layer	MP	<u> 16</u>	<u> </u>	IK	<u> </u>	A	10	RIK	711	<u> </u>
S	hane Henry, f	24	3-8	0-2	13	2	0	1	3	0	6
Α	dam Smith, g	32	5-13	0-0	2	3	2	0	0	1	10
J	ustin Bibbs, g	34	6-10	8-10	4	3	2	4	0	1	20
С	Pevin Wilson, g	34	4-6	6-7	2	4	6	4	0	1	16
Α	hmed Hill, g	32	4-9	1-2	6	1	0	1	1	0	10
٨	Nalik Müller	5	1-2	0-0	0	0	1	2	0	0	3
J	oey van Zegeren	14	4-5	0-0	4	2	0	0	0	0	8
C	hristian Beyer	8	1-2	0-0	2	1	1	1	0	0	2
J,	alen Hudson	17	5-7	2-3	1	2	0	2	2	2	12
Ι	EAM				10						
T	otals	200	33-62	17-24	44	18	12	15	6	5	87

3-Pointers	VT 4 (Wilson 2, Hill, Müller)
	VMI 10 (Marshall 5, Hinton 3, Brown 2)
Blocks	
VMI 12 (Anglade 6	6, Hinton 2, Watson 2, Peterson, Weethee)
Steals	VT 5 (Hudson 2, Bibbs, Smith, Wilson)
VMI 9 (Brown 2	, Peterson 2, Branch, Champman, Hinton,
	Marshall Watson)

Officials	Hess. Styons. Eade:
Technicals	None
Attendance	

Percentages:

Virginia Tech	,	3FG%57.1	FT%70.8
VMI	27	47 –	74
Virginia Tech	51	36 –	87

PRESBYTERIAN (4-9)

Player	MP	FG	FT	TR	PF	Α	TO	Blk	Stl	TP
Markus Terry, g	33	6-12	0-0	2	0	0	1	0	1	12
Austin Anderson, f	17	4-4	0-1	1	4	10	0	0	0	9
William Truss, f	27	3-6	3-7	13	5	0	2	0	0	9
Jordan Downing, g	35	6-22	4-6	3	4	2	1	0	0	19
Ruben Arroyo-Felix,	g33	4-10	0-2	2	2	0	3	0	1	8
Jaron Withers	13	0-0	0-0	1	3	4	2	0	0	0
Davon Bell	22	1-3	2-4	5	1	0	1	0	1	4
Janeil Jenkins	0+	1-1	0-0	0	0	0	0	0	0	2
Stephen Osu	0+	0-0	0-0	0	0	0	0	0	0	0
Will Adams	0+	0-0	0-0	0	0	0	0	0	0	0
Ed Drew	13	0-2	2-2	1	2	0	2	1	0	2
Jake Campbell	7	0-0	0-0	1	1	0	0	0	0	0
TEAM				1_						
Totals	200	25-60	11-22	30	22	7	12	1	3	65

VIRGINIA TECH (8-4)

iluyoi	1411	10		111			10	אוע	JII	
Shane Henry, f	12	0-1	0-0	5	2	0	3	2	0	0
Adam Smith, g	25	5-8	0-0	7	1	2	0	0	0	14
Juston Bibbs, g	28	5-11	0-2	6	1	4	1	0	10	13
Devin Wilson, g	23	1-2	6-8	2	0	5	3	0	0	8
Ahmed Hill, g	31	5-9	8-11	6	2	0	1	0	0	18
Malik Müller	19	0-2	0-0	1	4	0	0	0	0	0
Joey van Zegeren	14	5-9	3-4	1	2	1	0	2	2	13
Satchel Pierce	13	3-6	0-0	4	2	0	2	0	1	6
Christian Beyer	12	0-0	0-0	2	0	0	1	0	0	0
Jalen Hudson	23	6-8	2-2	0	4	2	2	0	0	15
TEAM				4						
Totals	200	30-56	19-27	38	18	14	13	4	4	87

3-Pointers	VT 8 (Smith 4, Bibbs 3, Hudson)
	PC 4 (Downing 3, Anderson)
Blocks	VT 4 (Henry 2, van Zegeren 2)
	PC 1 (Drew)
Steals	VT4 (van Zegeren 2, Bibbs, Pierce)
	PC 3 (Arroyo-Felix, Bell, Terry)

Officials	Nestor, Anderson, Ebersole
Technicals	None

Presbyterian	32	33 –	65
Virainia Tech	45	42 –	87
Presbyterian	,	3FG%26.7	FT%50
Virginia Tech		3FG%53.3	FT%70

WEST VIRGINIA 82, VIRGINIA TECH 51

GAME 14

SYRACUSE 68, VIRGINIA TECH 66

GAME 15 FLORIDA STATE 86, VIRGINIA TECH 75

DEC. 30, 2014 • 2 PM • MORGANTOWN, W. VA.

JAN. 3, 2015 • 12 PM • BLACKSBURG, VA.

Keys to the Game:

- -- Satchel Pierce had a career day with 10 points and 5 rebounds to help lead the Hokies. Adam Smith also scored 10 points.
- -- This was Tech's first game of the year against a ranked opponent.
- -- The Hokies trailed by just 3 points at the break
- -- The Mountaineers started the second half with a 15-4 run.
- -- Tech's 25 turnovers led to 37 West Virginia points.

VIRGINIA TECH (8-5)

Player	MP	FG	FT	TR	PF	Α	TO	Blk	Stl	TP
Shane Henry, f	3	0-0	0-0	0	0	0	0	0	0	0
Adam Smith, g	29	3-8	2-3	4	1	1	6	0	1	10
Justin Bibbs, g	27	2-7	0-0	0	2	4	8	0	0	4
Devin Wilson, g	32	2-2	3-4	2	2	0	3	0	0	7
Ahmed Hill, g	25	2-8	0-0	2	2	2	2	0	0	4
Malik Müller	19	3-4	1-1	2	2	1	1	0	2	7
Joey van Zegeren	15	1-2	0-0	2	3	0	0	0	0	2
Satchel Pierce	23	5-7	0-1	5	4	0	2	1	1	10
Christian Beyer	1	0-0	0-0	0	0	0	0	0	0	0
Jalen Hudson	15	0-2	1-3	3	2	0	3	0	2	1
Will Johnston	11	2-3	0-0	0	0	1	0	0	1	6
TEAM				2	1					
Totals	200	20-43	7-12	22	19	9	25	1	7	51

No. 17/15 WEST VIRGINIA (12-1)

Player	MP	FG	FI	TR	PF	A	10	Blk	Stl	<u> </u>
Jonathan Holton, f	23	2-5	2-4	3	0	1	1	0	1	6
Daxter Miles, Jr., f	17	2-5	0-1	6	3	2	1	0	2	5
Devin Williams, f	22	4-7	1-1	11	2	3	5	0	1	9
Juwan Staten, g	26	6-12	3-4	3	0	4	2	0	0	18
GaryBrowne, g	19	4-6	2-2	0	2	1	1	0	0	12
Jaysean Paige	18	3-4	1-2	3	3	1	2	0	2	8
Jevon Carter	17	1-5	0-0	1	2	4	1	0	5	3
Chase Connor	10	1-3	0-0	0	1	0	0	0	1	3
Nathan Adrian	15	4-5	1-3	4	1	2	2	0	3	9
Tarik Phillip	10	0-1	0-1	2	0	1	1	0	1	0
James Long	2	1-1	0-0	0	0	0	0	0	0	3
Brandon Watkins	7	1-2	0-0	1	2	0	0	0	0	2
Richard Romeo	2	0-0	0-0	0	0	0	0	0	0	0
Elijah Macon	12	1-3	2-2	1	1	2	1	0	0	4
TEAM				1						
Totals	200	30-59	12-20	36	17	21	17	0	16	82

3-Pointers	VT 4 (Johnston 2, Smith 2)
	WVU 10 (Staten 3, Browne 2, Carter, Connor, Long,
	Miles, Jr., Paige)
Blocks	VT 1 (Paige)
	WVU 0
Steals	VT 7 (Hudson 2, Müller 2, Johnston, Pierce, Smith)
	WVU 16 (Carter 5, Adrian 3, Miles, Jr., 2, Paige 2,
	Connor, Holton, Phillip, Williams)

	Connor, Holton, Phillip, Williams)
Officials	George, Kissinger, Cassell VT-Team
Technicals	VT-Team 13.330
Attendance	13,330
Percentages:	

Virginia Tech	30	21 –	51
West Virginia	33		82
Virginia Tech		3FG%28.6	FT%58.3
West Virginia		3FG%41.7	FT%60.0

Kevs to the Game:

- -- Justin Bibbs notched the first double-double of his career, tying his previous high of 22 pts and setting a new career mark with 11 rebounds.
- -- Devin Wilson neared his second doubledouble with 13 points and eight assists. He committed just one turnover in the game.
- -- Tech trailed by as many as 22 points in the first half, and was down 42-23 at the break, but got back to within two late in the game.
- -- A pair of free throws from Devin Wilson with 6:34 to play made it 51-49, but Syrcuse scored six straight points to regain some distance.
- -- Despite the Hokies being forced to foul late in the game, Syracuse couldn't put it away, making just seven of its final 17 free throws in the game. -- Syracuse's Ron Patterson went to the line with 4.3 seconds left and missed them both. With no timeouts remaining Justin Bibbs brought the ball down the court and found an open Malik Müller in the corner, but his three-point attempt at the buzzer was just short.
- -- Piror to the game, redshirt junior Joey van Zegeren was suspended indefinitely.

SYRACUSE (10-4, 1-0 ACC)

	٠, ٠		,							
Player	МP	FG	ĒΤ	TR	PF	Α	TO	Blk	Stl	TP
Chris McCullough, f	18	1-2	0-0	7	2	1	1	3	0	2
Rakeem Christmas, f	36	6-12	5-6	9	3	1	0	3	0	17
Michael Gbinije, g	38	3-6	2-5	4	4	3	3	0	3	10
Trevor Cooney, g	40	6-21	2-5	2	1	3	1	0	2	18
Kaleb Joseph, g	17	0-2	2-2	0	4	3	1	0	0	2
Ron Patterson	21	3-9	2-6	2	2	3	0	1	0	8
Tyler Roberson	30	4-7	3-4	17	2	1	2	0	0	11
TEAM				1						
Totals	200	23-59	16-28	42	15	15	8	7	5	68

VIRGINIA TECH (8-6, 0-1 ACC)

Player	MP	FG	FT	TR	PF	Α	TO	Blk	Stl	TP
Shane Henry, f	18	1-4	0-0	2	5	1	0	2	0	2
Adam Smith, g	33	3-13	0-0	1	1	2	1	0	0	7
Justin Bibbs, g	39	7-14	4-6	11	1	1	3	0	1	22
Devin Wilson, g	38	3-10	7-9	3	1	8	1	0	0	13
Ahmed Hill, g	32	3-7	0-0	3	5	1	1	0	0	8
Malik Müller	10	1-3	0-0	2	1	0	2	0	0	3
Satchel Pierce	16	2-2	0-0	4	5	0	2	1	0	4
Will Johnston	14	2-3	1-2	3	4	1	1	0	0	7
TEAM				5						
Totals	200	22-56	12-17	34	23	14	11	3	1	66

3-Pointers	VT 10 (Bibbs 4, Hill 2, Johnston 2, Müller, Smith)
	SU 6 (Coonev 4, Gbiniie 2)
Blocks	VT 3 (Henry 2, Pierce 1)
	SU 7 (Christmas 3, McCullough 3, Patterson)
Steals	VT1 (Bibbs)
	SU 5 (Gbinije 3, Cooney 2)
Officials	Chause Continueton In Armetrona

Technicals Attendance			
Percentages: Syracuse Virginia Tech	,	3FG%28.6 3FG%40.0	FT%57.1 FT%70.6

Svracuse Virainia Tech 68

Kevs to the Game:

-- Freshman Justin Bibbs made it back-to-back 20+ point games with a career high 25 points. Adam Smith added 24 points for the Hokies.

JAN. 6, 2015 • 7 PM • TALLAHASSEE, FLA.

- -- Despiste Tech never leading in the first half, the difference remained within two possessions until there was eight minutes remaining until
- -- Florida State kept a double-digit lead for the majority of the second half, leading by as many as 14 points.
- -- The Hokies committed a season-low six turnovers in the game. Devin Wilson finished with zero and had just one against Syracuse, while adding seven assists.
- -- Florida State nearly doubled up on the Hokies on the boards.

VIRGINIA TECH (8-7, 0-2 ACC)

Player	MP	FG	FT	TR	PF	A	TO_	Blk	Stl	<u>TP</u>
Devin Wilson, g	35	2-5	2-4	1	4	7	0	0	1	6
Shane Henry, f	10	0-0	2-2	1	2	0	1	1	1	2
Justin Bibbs, g	38	8-17	5-7	3	5	2	2	0	1	25
Ahmed Hill, g	26	1-5	1-2	2	1	0	1	0	1	3
Adam Smith, g	32	8-18	3-3	4	2	1	1	0	0	24
Malik Müller	8	0-2	0-0	4	1	0	0	0	0	0
Satchel Pierce	22	2-5	1-3	3	4	1	1	1	0	5
Jalen Hudson	9	1-3	2-2	1	2	0	0	0	0	4
Will Johnston	20	2-3	0-0	1	3	3	0	0	0	6
TEAM				2						
Totals	200	24-58	16-23	22	24	14	6	2	4	75

FLORIDA STATE (9-6, 1-1 ACC)

riayer	ML	ГU	П	IK	гг	A	10	DIK	SII	<u> </u>
Montay Brandon, g	25	2-5	6-8	8	3	0	2	0	1	10
Michael Ojo, c	4	0-0	1-2	2	1	0	1	0	0	1
Phil Cofer, f	18	3-7	3-4	7	4	1	0	1	0	9
X. Rathan-Mayes, g	37	8-14	4-5	2	1	3	4	0	0	22
Devon Bookert, g	40	4-10	4-4	7	1	2	1	0	2	16
Dayshawn Watkins	5	0-0	0-0	0	0	1	2	0	0	0
Jarquez Smith	17	1-1	0-2	2	0	2	1	1	0	2
Kiel Turpin	16	2-5	3-5	4	5	0	3	2	0	7
Boris Bojanovsky	16	2-2	2-3	1	1	0	0	2	0	6
Robbie Berwick	22	5-8	1-2	6	2	2	0	0	1	13
TEAM				3						
Totals	200	27-52	24-35	42	18	11	14	6	4	86

3-Pointers	
	FSU 8 (Bookert 4, Berwick 2, Rathan-Mayes 2)
Blocks	VT 2 (Henry, Pierce)
	FSU 6 (Bojanovsky 2, Turpin 2, Cofer, Smith)
Steals	VT 4 (Bibbs, Henry, Hill, Wilson)
	FSU 4 (Bookert 2, Berwick, Brandon)

Officials	Luckie. Roberts. Simpson
Technicals	
Attendance	

Percentages: Virginia Tech Florida State		3FG%39.3 3FG%50.0	FT%69.6 FT%68.6
Virginia Tech	45	30 –	75
Florida State	53	33 –	86

LOUISVILLE 78, VIRGINIA TECH 63

GAME 17

NORTH CAROLINA 68, VIRGINIA TECH 53

GAME 18

NOTRE DAME 85, VIRGINIA TECH 60

Kevs to the Game:

- -- Satchel Pierce made his first career start, now 9 on Tech's 10 active players have started a game.
- -- Justin Bibbs missed his first start of the season, but saw 30 minutes of action.
- -- Lousiville opened the game going up 17-2 as the Hokies never led in the road game.
- -- Tech trailed by 19 points at the break, and by as many as 29 points in the game.
- -- Smith led the Hokies with 19 points, including 5 threes.

JAN. 18, 2015 • 6:30 PM • CHAPEL HILL, N.C. Keys to the Game:

- -- Adam Smith led the Hokies with 11 points off the bench, and Shane Henry neared his first double-double with a career-high 10 points and nine rebounds
- -- The Hokies tallied a season best 13 steals in the game.
- -- Freshman Justin Bibbs did not travel for the game, not playing due to a concussion.
- -- Tech got back to within eight after back-toback dunks by Shane Henry and a 3 from Adam Smith with 2:08 to play.
- -- The Hokies never led in the game and trailed by as many as 18 points with just under seven minutes to play.

Keys to the Game:

- -- The Hokieswere again without leading scorer Justin Bibbs, still dealing with a concussion.
- -- Jalen Hudson made his first career start and finished with 12 points.
- -- The Hokies never led in the game and trailed by as many as 29 points, despite it being a 10-point game at the half.

VIRGINIA TECH (8-8, 0-3 ACC)

Player	MP	FG	FT	TR	PF	A	TO_	Blk	Stl	TP
Satchel Pierce, f	29	3-5	0-2	4	3	3	0	0	1	6
Malik Müller, g	16	0-6	2-2	6	0	0	2	0	0	2
Devin Wilson, g	29	0-4	1-2	4	2	5	1	0	1	1
Ahmed Hill, g	34	4-12	4-4	7	2	2	1	1	0	14
Will Johnston, g	9	0-1	0-0	1	1	0	0	0	0	0
Shane Henry	9	0-1	1-2	1	0	0	1	1	0	1
Adam Smith	28	7-13	0-1	4	2	0	0	0	1	19
Justin Bibbs	30	6-11	2-2	4	2	0	3	0	0	15
Christian Beyer	2	0-0	0-0	0	0	0	0	0	0	0
Jalen Hudson	14	2-7	1-2	2	1	2	0	0	0	5
TEAM										
Totals	200	22-60	11-17	33	13	12	8	2	3	63

No. 6/7 LOUISVILLE (15-2, 3-1 ACC)

Player	MP	FU	- H	IK	<u> </u>	A	10	RIK	211	<u> </u>
Montrezl Harrell, f	26	4-7	2-2	8	2	3	1	3	0	11
Wayne Blackshear, f	24	6-10	0-0	6	1	0	0	1	0	15
Mangok Mathiang, o	23	5-7	1-2	8	1	0	0	2	1	11
Terry Rozier, g	19	6-12	0-0	3	2	1	0	0	0	16
Chris Jones, g	30	3-7	1-1	2	1	11	2	0	1	7
Anton Gill	11	2-3	0-0	0	0	0	1	0	0	4
Quentin Snider	17	0-8	0-0	3	3	4	0	0	1	0
Dillon Avare	5	0-1	0-0	0	1	0	0	0	0	0
Matz Stockman	7	0-0	0-0	3	2	0	1	2	0	0
Jaylen Johnson	11	3-4	0-0	4	2	0	1	0	0	6
Anas Mahmoud	9	0-1	0-0	1	2	0	0	0	0	0
Shaqquan Aaron	7	2-4	0-0	1	0	0	0	0	0	6
David Levitch	8	0-1	2-2	0	0	0	0	0	0	2
Chinanu Onuaku	3	0-0	0-0	0	0	0	1	0	0	0
TEAM				_1_						
Totals	200	31-65	6-7	40	17	19	7	8	3	78

3-Pointers	VT 8 (Smith 5, Hill 2, Bibbs)
U	L 10 (Rozier 4, Blackshear 3, Aaron 2, Harrell)
Blocks	
UL 8 (Ha	arrell 3, Mathiang 2, Stockman 2, Blackshear)
Steals	VT 3 (Pierce, Smith, Wilson)
	UL 3 (Jones, Mathiang, Snider)

Officials	Styons, Jr., Anderson, Clougherty
Attendance	21, 684

Percentages	
i orcomuyos	•

Virginia Tech	24 43	39 –	63 78
Virginia Tech	,	3FG%42.1	FT%64.7
Louisville		3FG%40.0	FT%85.7

VIRGINIA TECH (8-9, 0-4 ACC)

Player	MP	FG	FT	TR	PF	Α	TO	Blk	Stl	TP
Satchel Pierce, f	19	1-1	0-0	1	4	0	2	2	1	2
Will Johnston, g	27	3-9	0-0	1	2	0	0	0	0	9
Malik Müller, g	23	1-7	0-0	2	3	2	0	0	1	3
Devin Wilson, g	35	0-3	3-4	2	2	3	5	0	3	3
Ahmed Hill, g	25	3-10	0-1	2	0	2	1	0	3	7
Shane Henry	20	4-5	2-4	9	4	0	2	1	1	10
Christian Beyer	5	0-0	0-0	1	1	0	1	0	0	0
Jalen Hudson	26	3-9	0-2	0	3	4	2	0	2	8
Adam Smith	20	4-9	0-0	2	0	1	1	0	2	11
TEAM				2						
Totals	200	19-53	5-11	22	19	12	14	3	13	53

No. 15/16 NORTH CAROLINA

Player	MP	FU	H	IK	PF	A	10	RIK	211	<u> </u>
J.P. Tokoto, f	29	4-10	1-2	3	1	4	4	0	2	10
Brice Johnson, f	25	5-9	2-4	11	1	1	1	1	2	12
Kennedy Meeks, f	19	3-4	2-4	3	0	0	1	0	0	8
Justin Jackson, f	27	5-10	4-4	7	0	4	2	2	0	16
Marcus Paige, g	34	5-10	0-0	6	3	3	4	0	1	8
Nate Britt	15	0-5	2-2	0	2	3	2	0	0	2
Isaiah Hicks	18	4-7	0-1	6	2	1	0	0	2	8
Joel James	10	0-1	0-0	3	2	0	1	0	0	0
Theo Pinson	17	2-2	0-0	5	2	0	0	0	0	4
Desmond Hubert	2	0-0	0-0	1	0	0	1	0	0	0
Jackson Simmons	4	0-1	0-0	0	0	0	0	0	0	0
TEAM				4			1			
Totals	200	26-59	11-17	49	13	16	17	3	7	68

3-Pointers VT 1	0 (Johnston 3, Smith 3, Hudson 2, Hill, Müller)
	UNC 5 (Jackson 2, Paige 2, Tokoto)
Blocks	VT 3 (Pierce 2, Henry)
	UNC 3 (Jackson 2, Johnson)
Steals	VT 13 (Hill 3, Wilson 3, Hudson 2, Smith 2,
	Henry, Müler, Pierce)
	UNC 7 (Hicks 2, Johnson 2, Tokoto 2, Paige)

Officials	Driscoll, Lindsay, Stuart
Technicals	None
	19.745

No. 8/9 NOTRE DAME (18-2, 6-1 ACC)

Player	MP	FG	FT	TR	PF	Α	T0	Blk	Stl	TP
Steve Vasturia, g	22	3-6	0-0	5	5	4	0	0	1	7
Demetrius Jackson,	g 31	4-8	1-2	4	1	2	1	0	0	12
Jerian Grant, g	36	6-9	4-4	7	1	6	3	2	2	18
Pat Connaughton, g	36	6-8	0-0	10	2	2	0	0	1	17
Zach Auguste, f	20	5-10	6-10	8	4	0	2	0	0	16
Austin Torres	3	2-2	0-0	0	0	1	0	0	0	4
V.J. Beachem	25	0-10	0-0	3	0	0	0	10	0	0
Matt Farrell	3	0-1	0-0	2	0	1	0	0	0	0
Eric Katenda	1	0-0	1-2	0	0	0	0	0	0	1
Austin Burgett	4	1-1	0-0	1	0	0	0	0	0	3
Martinas Geben	5	1-1	0-0	1	0	2	0	0	0	2
Bonzie Colson	14	1-3	3-3	2	0	1	0	2	0	5
TEAM										
Totals	200	29-59	15-21	43	13	19	6	5	4	85

VIRGINIA TECH (8-10, 0-5 ACC)

Player	MP	FG	FT	TŘ	PF	Α	TO	Blk	Stl	TP
Jalen Hudson, g	27	5-12	1-2	2	1	2	4	0	0	12
Shane Henry, f	18	0-1	0-2	4	3	1	1	0	0	0
Devin Wilson, g	27	5-8	0-0	2	2	1	1	0	0	11
Will Johnston, g	26	1-3	0-0	3	1	1	0	0	0	3
Ahmed Hill, g	35	5-14	2-3	5	3	4	2	0	0	13
Malik Müller	16	2-5	0-0	1	1	0	1	0	0	6
Adam Smith	23	2-11	0-0	3	0	1	0	0	0	4
Satchel Pierce	21	1-4	2-3	6	2	0	0	1	0	4
Christian Beyer	7	3-4	0-1	3	0	0	0	0	1	7
TEAM										
Totals	200	24-62	5-11	29	13	10	9	1	1	60

3-Pointers VT 7 (Müller 2, Beyer, Hill, Hudson, Johnston, Wilson) ...ND 12 (Connaughton 5, Jackson 3, Grant 2, Burgett, Vasturia)
Blocks......VT 1 (Pierce)ND 5 (Colson 2, Grant 2, Beachem) ...VT 1 (Beyer) ND 4 (Grant 2, Connaughton, Vasturia)

Officials	Avers. Luckie. Roberts
Technicals	None
Attendance	

Percentages:

Notre Dame	38	47 –	85
Virginia Tech	28	32 –	60
Virginia Tech		3FG%40.2 3FG%29.2	

VIRGINIA 50, VIRGINIA TECH 47

GAME 20

VIRGINIA TECH 70, PITTSBURGH 67 (OT) JAN. 27, 2015 • 7 PM • BLACKSBURG, VA.

GAME 21

WAKE FOREST 73, VIRGINIA TECH 70 JAN. 31, 2015 • 2 PM • WINSTON-SALEM, N.C.

JAN. 25, 2015 • 1 PM • BLACKSBURG, VA.

Keys to the Game:

- -- The Hokies were without leading scorer Justin Bibbs for the third straight game.
- -- Adam Smith attempted a game-tying 3 at the end of regulation but the shot rattled out at the buzzer.
- -- The Hokies led by as many as 10 points in the second half.
- -- Tech trailed by just three points at the half, and after a half-opening three by UVa's Malcolm Brogdon, the Hokies went on a 16-0 run to open the second half.
- -- The Hokies went cold following the midway point of the second half and Virginia was able to work its way back.
- -- Virginia shot just 27-percent from the field in the second half.

0

3

0 0

1 0

0 0

1

200 17-49 10-12 33 13 12 13 3 5 50

FT TR PF

0

3

1

0-1

200 19-42 4-7 21 16 8

2

0

0

4-4 6 1

0-0

0-0

No. 2/2 VIRGINIA (19-0, 7-0 ACC)

37 3-10 0-0 3 2 0

19 0-5 0-0

13 2-4

9

VIRGINIA TECH (8-11, 0-6 ACC)

35 3-5 1-1

29 4-11 0-0

36 5-12 2-2 3 3

20

13 2-3 0-0

3-7

2-8

0-0 0-0

FG

3-3 38

> 1-2 1-3

0-3

Darion Atkins, f

Anthony Gill, f Justin Andrerson, g 33

Devon Hall Marial Shayok

Mike Tobey

Evan Nolte

TEAM

Totals

Player

Isaiah Wilkins

Shane Henry, f Devin Wilson, g

Ahmed Hill, g

Jalen Hudson, g

Will Johnston, g

Malik Müller

Adam Smith

Satchel Pierce Christian Beyer

TEAM

Totals

Malcolm Borgdon, g

London Perrantes, g 37

Keys to the Game:

- -- Adam Smith's late heroics earned the Hokies their first ACC win of the season as he forced overtime with a late three and later sealed the win with another big three with three seconds remaining.
- -- Smith finished with 26 points, matching his season best, hitting six threes.
- -- Malik Muller had his best performance of the year, scoring 22 points. It was his first doubledigit scoring game since the opener (15 vs
- -- The victory Buzz Williams' first ACC win.
- -- The Hokies were agains without Justin Bibbs.
- -- The Hokies held their first halftime lead since the Presybterian game.
- -- Tech scored a team and conference high 55 bench points in the game.
- -- Tech rallied from being down 60-53 with two minutes to play.
- -- This was Tech's first OT game of the year, and the first OT win since topping Miami on the road

- UMES).

- in 2013.

PITTSBURGH (13-8, 3-5 ACC)

Player	MP	FG	- FT	TR	PF	A	TO	Blk	Stl	TP
Jamel Artis, f	36	7-13	1-1	9	3	4	3	0	0	17
Michael Young, f	41	2-5	2-4	10	1	1	1	2	1	6
James Robinson, g	32	5-10	0-0	3	3	4	1	0	0	12
Cameron Wright, g	40	6-16	2-6	4	2	4	1	1	1	14
Chris Jones, g	38	4-9	0-2	3	3	2	1	0	0	8
Ryan Luther	7	1-1	0-0	3	1	0	0	0	0	2
Derrick Randall	2	1-1	0-0	2	1	0	0	0	0	2
Josh Newkirk	17	0-3	0-0	2	1	1	3	0	0	0
Aron Phillips-Nwank	wo 3	0-0	0-0	0	0	0	1	0	0	0
Sheldon Jeter	9	1-3	4-4	4	1	0	0	0	1	6
TEAM				5						
Totals	225	27-61	9-17	45	16	16	11	3	3	67

VIRGINIA TECH (9-11, 1-6 ACC)

	10	BIK	511	<u> </u>	
)	0	1	0	0	
	4	0	1	7	
	4	0	0	7	
١	2	1	0	3	
)	0	1	0	0	
	1	0	3	9	
)	0	0	1	15	
	3	2	0	2	
١	0	0	0	4	
;	14	5	5	47	

3-Pointers	VT 5 (Smith 3, Hill, Müller)
	UVA 6 (Anderson 2, Brogdon 2, Hall, Perrantes)
Blocks	VT 5 (Pierce 2, Henry, Hudson, Johnston)
	UVA 3 (Atkins, Shavok, Wilkins)
Steals	VT 5 (Müller 3, Smith, Wilson)
	UVA 5 (Anderson 2, Atkins, Brogdon, Perrantes)

Officials Kerse	v. Eades. Stvons
Technicals	None
Attendance	9.847

ercentages:		
'irginia ¯	FG%34.7	3FG

Virginia Tech	FG%45.2	3FG%26.3	FT%57.1
Virginia	30	20 –	50
Virginia Tech	27	20 –	47

Player	MP	ŀb	H	IK	PF.	A	10	RIK	211	112
Shane Hnery, f	4	0-3	0-0	2	1	0	0	1	0	0
Devin Wilson, g	41	1-5	2-4	5	2	7	1	0	1	5
Ahmed Hill, g	43	2-7	5-7	8	3	3	1	0	0	10
Jalen Hudson, g	8	0-0	0-0	1	0	0	2	0	0	0
Will Johnston, g	11	0-1	0-0	1	0	0	0	0	0	0
Malik Müller	36	8-19	2-3	4	4	3	2	0	3	22
Adam Smith	42	9-17	2-2	0	1	1	1	1	0	26
Satchel Pierce	12	0-2	0-0	3	3	1	1	1	0	0
Christian Beyer	28	3-6	1-1	5	2	0	1	1	0	7
TEAM				5						
Totals	225	23-60	12-17	34	16	15	9	4	4	70

3-Pointers	VT 12 (Smith 6, Müller 4, Hill, Wilson)
	PITT 4 (Artis 2, Robinson 2)
Blocks	VT 4 (Beyer, Henry, Pierce, Smith)
	PITT 3 (Young 2, Wright)
Steals	VT 4 (Müller, Wilson)
	PITT 3 (Jeter, Wright, Young)
οtc-:I-	Nt Al 0/CII

Officials	Nestor, Anderson, O'Connel
Technicals	None
	5.206

er'	ce	nto	19	es:

Virginia Tech

Pittshurah	24	38 –	67
Virginia Tech	FG%38.3	3FG%44.4	FT%70.6
Pittsburgh	FG%44.3	3FG%36.4	FT%59.2
i erceinages.			

33

70

29

Keys to the Game:

- -- Adam Smith lead the Hokies for the thirdstraight game, this time scoring 12 points.
- -- The Hokies had six players score in double figures for the first time since 2011, the opponent was also Wake Forest.
- -- Freshman Justin Bibbs returned to action after missing four games with a concussion.
- -- Tech trailed by ten points in the second, but rallied back for its first second-half lead late in the game with under two minutes to play.
- -- The two teams traded leads down to the end of regulation, but Wake pulled it out.

VIRGINIA TECH (9-12, 1-7 ACC)

MP	FG	FT	TR	PF	Α	TO	Blk	Stl	TP
11	0-0	2-2	2	3	0	2	0	0	2
36	4-11	2-2	4	4	3	1	0	1	12
30	2-2	6-6	3	3	6	2	0	0	11
38	4-13	0-0	5	3	3	3	0	0	11
5	0-1	0-0	1	0	0	0	0	0	0
2	0-0	0-0	0	0	0	0	0	0	0
22	4-11	0-1	5	1	1	0	0	2	10
20	3-7	3-3	2	3	1	1	0	0	10
27	4-5	2-4	6	4	0	0	0	0	10
9	1-1	2-2	2	5	0	2	0	1	4
			2						
200	22-51	17-20	32	26	14	11	0	4	70
	11 36 30 38 5 2 22 20 27 9	11 0-0 36 4-11 30 2-2 38 4-13 5 0-1 2 0-0 22 4-11 20 3-7 27 4-5 9 1-1	11 0-0 2-2 36 4-11 2-2 30 2-2 6-6 38 4-13 0-0 5 0-1 0-0 2 0-0 0-0 22 4-11 0-1 20 3-7 3-3 27 4-5 2-4 9 1-1 2-2	11 0-0 2-2 2 36 4-11 2-2 4 30 2-2 6-6 3 38 4-13 0-0 5 5 0-1 0-0 1 2 0-0 0-0 0 22 4-11 0-1 5 20 3-7 3-3 2 27 4-5 2-4 6 9 1-1 2-2 2	11 0-0 2-2 2 3 36 4-11 2-2 4 4 30 2-2 6-6 3 3 38 4-13 0-0 5 3 5 0-1 0-0 1 0 2 0-0 0-0 0 0 0 22 4-11 0-1 5 1 20 3-7 3-3 2 3 27 4-5 2-4 6 4 9 1-1 2-2 2 5	11 0-0 2-2 2 3 0 36 4-11 2-2 4 4 3 30 2-2 6-6 3 3 6 38 4-13 0-0 5 3 3 5 0-1 0-0 1 0 0 2 0-0 0-0 0 0 0 0 22 4-11 0-1 5 1 1 1 20 3-7 3-3 2 3 1 1 27 4-5 2-4 6 4 0 0 9 1-1 2-2 2 5 0 0	11 0-0 2-2 2 3 0 2 36 4-11 2-2 4 4 3 1 30 2-2 6-6 3 3 6 2 38 4-13 0-0 5 3 3 3 5 5 0-1 0-0 1 0<	11 0-0 2-2 2 3 0 2 0 36 4-11 2-2 4 4 3 1 0 30 2-2 6-6 3 3 6 2 0 38 4-13 0-0 5 3 3 3 0 5 0-1 0-0 1 0 0 0 0 0 2 0-0 0-0 0 <t< td=""><td>11 0-0 2-2 2 3 0 2 0 0 36 4-11 2-2 4 4 3 1 0 1 30 2-2 6-6 3 3 6 2 0 0 38 4-13 0-0 5 3 3 3 0 0 5 0-1 0-0 1 0<</td></t<>	11 0-0 2-2 2 3 0 2 0 0 36 4-11 2-2 4 4 3 1 0 1 30 2-2 6-6 3 3 6 2 0 0 38 4-13 0-0 5 3 3 3 0 0 5 0-1 0-0 1 0<

WAKE FOREST (10-12, 2-7 ACC)

riuyei	M.F	FU	- []	11/	- 11	<u> </u>	10	DIK	JII	11
Devin Thomas, f	30	3-5	3-6	8	4	5	3	2	0	9
Greg McClinton, f	17	0-1	0-2	8	3	1	1	2	1	0
Dinos Mitoglou, f	22	5-11	2-4	5	1	0	1	0	0	15
Codi Miller-McIntyre	, g 35	7-7	5-7	1	2	3	2	2	1	19
Mitchell Wilbekin, g	36	4-11	4-6	3	2	1	0	0	2	15
Madison Jones	18	3-4	2-2	3	4	3	1	0	0	8
Darius Leonard	7	1-6	0-0	2	0	0	0	0	0	3
Cornelius Hudson	26	2-10	0-0	1	2	0	1	1	0	4
Andre Washington	0+	0-0	0-0	0	0	0	0	0	0	0
Aaron Rountree	9	0-0	0-0	0	2	2	0	1	0	0
TEAM				5						
Totals	200	25-55	16-27	36	20	15	9	8	4	73
3-Pointers	VT 9	(Hill 3	Mülle	r 2.	Smi	th 2	Bib	hs.	Nils	on)

3-roilliers	V I 9 (Hill 3, Muller 2, Smith 2, Bibbs, Wilson)
Blocks	VT 0
	WF 8 (McClinton 2, Miller-McIntyre 2, Thomas 2,
	Hudson, Rountree)
Steals	VT 4 (Müller 2, Hudson, Smith)
	WF 4 (Wilbekin 2, McClinton, Miller-McIntyre)

Officials	Luckie, Clinton, Tyburski
Technicals	None
	11.752

Percentages:	
Virginia Tech	
M/- I F	

Yirginia Tech Vake Forest		3FG%34.6 3FG%28.0	FT%59.3
irginia Tech	28	42 -	- 70
Vake Forest	32	41 -	- 73

SYRACUSE 72, VIRGINIA TECH 70

GAME 23

FLORIDA STATE 73, VIRGINIA TECH 65

GAME 24

VIRGINIA TECH 65, GEORGIA TECH 63

FEB. 3, 2015 • 9 PM • SYRACUSE, N.Y.

Keys to the Game:

- -- Justin Bibbs led the Hokies with 19 points, while Jalen Hudson set new highs in an impressive 18-point, 7-rebound performance.
- -- THe Hokies led by as many as 13 points with just over six minutes to play.
- -- Tech was unble to score a field goal in the final 4:45 of regulation, but never trailed until the game-deciding shot.
- -- The Hokies committed six turnovers in the final 3:40 of the game and Syracuse was able to capitalize and work its way back.
- -- Tech turned the ball over immediately following their final timeout with 26 seconds remaining. THe Hokies fouled and Michael Gbinije hit them both to tie the game. Tech turned it over on its final possession and it was against Gbinije with the dagger, leaving less than a second on the clock.
- -- This was Tech's seventh loss by three-or-less points.

Keys to the Game:

- -- Ahmed Hill helped lead Tech with a seasonbest 19 points, including four threes. Adam Smith also added 19 points for the Hokies.
- -- The Hokies kept things close in the first half, always hanging around, and trailed at the break 31-26.
- -- Florida State pulled away in the second half and used a 17-6 run to disntace itself just past the midway point.
- -- The Hokies got back to within six late in the game, but were unable to get any closer.

Keys to the Game:

- -- Malik Müller hit the go-ahead three with 15 seconds left in the game to cap off a team-best, 17-point night.
- -- Müller also drew three charges in the game.
- -- This was the Hokies' third win of the year by three-or-less points (10 attempts).
- -- Jalen Hudson drove the lane and kicked it to Müller for the three in the corner to put the Hokies up one late.
- -- The Virginia Tech defense got a stop on Georgia Tech's final possession as the officials ruled the ball went out of bounds off of Marcus Georges-Hunt on his late attempt. Georgia Tech fouled Adam Smith who it 1-of-2 from the line to up the difference.
- -- The Hokies rallied back from being down 10 with under five minutes to play and scored on their final eight possessions.
- -- Virginia Tech went up 14-2 to start the game, but let Georgia Tech get back into it and take a lead into the halftime break.

VIRGINIA TECH (9-13, 1-8 ACC)

Player	MP	<u>FG</u>	<u>FT</u>	TR	PF	A	T0_	Blk	Stl	TP
Devin Wilson, g	20	1-1	0-0	2	2	3	1	0	1	2
Ahmed Hill, g	22	0-7	0-0	4	1	1	1	0	1	0
Satchel Pierce, f	19	0-3	0-0	2	5	1	0	0	0	0
Malik Müller, g	32	3-7	0-0	3	3	4	4	0	1	9
Adam Smith, g	40	5-11	0-0	2	3	3	2	1	0	13
Shane Henry	7	4-6	1-2	8	5	0	0	1	0	9
Justin Bibbs	30	7-18	4-4	6	1	4	5	0	0	19
Jalen Hudson	30	7-11	2-2	7	5	3	3	0	1	18
TEAM				6						
Totals	200	27-64	7-8	40	25	19	16	2	4	70

SYRACUSE (15-7, 6-3 ACC)

Player	MP	FG	FT	TR	PF	Α	TO	Blk	Stl	TP
Michael Gbinije, f	40	5-9	6-10	2	2	7	4	0	4	18
Tyler Roberson, f	33	3-8	0-0	11	3	1	3	2	1	6
Rakeem Christmas, o	40	5-12	5-10	12	4	2	3	5	4	15
Trevor Cooney, g	40	7-18	2-3	3	2	1	0	0	1	18
Kaleb Joseph, g	17	1-3	3-6	3	1	2	1	1	1	5
B.J. Johnson	7	1-4	0-0	3	0	0	0	0	0	2
Ron Patterson	23	4-7	0-0	4	1	2	1	0	1	8
TEAM				2						
Totals	200	26-61	16-29	40	13	15	12	8	12	72

J-I UIIIIEI 3	v i 9 (Muller 3, Smith 3, Hudson 2, blbbs)						
	SU 4 (Cooney 2, Gbinije 2)						
Blocks	VT 2 (Bibbs, Henry)						
	SU 8 (Christmas 5, Roberson 2, Joseph)						
Steals	VT 4 (Hill, Hudson, Müller, Wilson)						
	SU 12 (Christmas 4, Gbinije 4,						
0.00 + 1	6 1 4 6.						

Officials	Corbett. Avers. Stvons
Technicals	None
Attendance	
	,

Percentages:	
Virginia Tech	

Virginia Tech	30	40 –	70
Syracuse	34	38 –	72
Virginia Tech	,	3FG%50.0	FT%87.5
Syracuse		3FG%19.0	FT%55.2

FLORIDA STATE (13-11, 5-6 ACC)

Player	MP	FG	<u> </u>	<u>IK</u>	<u> </u>	A	10	Blk	Stl	<u> </u>
Phil COfer, f	18	2-3	0-0	3	1	0	0	2	0	5
Michael Ojo, c	12	2-3	0-1	4	0	0	3	2	0	4
Devon Bookert, g	20	3-4	1-2	4	4	3	2	0	0	10
Xavier Rathan-Mayes	, g 3	5 3-8	6-8	4	2	11	4	0	0	12
Montay Brandon, g	34	6-9	3-5	6	3	2	4	1	0	16
Jarquez Smith	20	3-5	0-0	2	3	0	3	2	0	7
Kiel Turpin	14	2-5	2-2	0	4	0	1	0	0	6
Boris Bojanovsky	15	1-2	1-1	3	3	1	3	2	0	3
Robbie Berwick	18	1-3	0-0	2	1	0	0	0	1	3
Brandon Allen	13	2-4	2-2	4	0	1	0	0	0	7
TEAM										
Totals	200	25-46	15-21	32	21	18	20	9	1	73

VIRGINIA TECH (9-14, 1-9 ACC)

Player	MP	FG	<u>FT</u>	TR	PF	Α_	<u>T0</u>	Blk	Stl	<u>TP</u>
Satchel Pierce, f	7	0-4	0-0	1	1	1	2	0	0	0
Malik Müller, g	34	2-6	1-2	5	3	2	1	1	1	6
Adam Smith, g	36	6-14	4-4	1	3	2	1	0	0	19
Devin Wilson, g	28	0-3	2-4	1	1	2	2	0	1	2
Ahmed Hill, g	29	6-9	3-4	4	5	2	3	0	0	19
Shane Henry	9	3-3	0-0	0	1	0	1	0	3	6
Justin Bibbs	20	0-6	3-6	0	2	1	0	0	1	3
CHristian Beyer	22	1-3	1-1	4	3	3	1	0	0	3
Jalen Hudson	15	3-4	1-2	3	2	2	1	0	0	7
TEAM				4						
Totals	200	21-52	15-23	23	21	15	12	1	6	65

3-PointersFSU 8 (Bookert 3, Allen, Boblocks	erwick, Brandon, Cofer, Smith)
FSU 9 (Bojanovsky 2, Co StealsVT 6 (I	fer 2, Ojo 2, Smith 2, Brandon) Henry 3, Bibbs, Müller, Wilson)
	FSU 1 (Berwick)

Officials	Covington, Jr., Kelly, Hume
Technicals	Non
Attendance	
	, ,
Parcantagas:	

Percentages: Florida State Virginia Tech	,	3FG%44.4 3FG%38.1	FT%71.4 FT%65.2
Florida State	31	42 –	73
Virginia Tech	26	39 –	65

GEORGIA TECH (11-13, 2-10 ACC)

Player	MP	FG	FT	TR	ΡF	Α	TO	Blk	Stl	TP
Marcus Georges-Hu	nt, f 3	7 3-12	4-4	5	2	0	1	1	0	11
Robert Sampson, f	5	0-2	0-0	1	4	1	2	0	0	0
Demarco Cox, c	20	1-5	0-1	6	2	0	2	0	0	2
Chris Bolden, g	30	4-11	1-1	3	1	0	2	0	0	10
Travis Jorgenson, g	24	2-4	0-0	2	1	4	3	1	2	4
Charles Mitchell	22	7-10	3-7	8	2	1	0	0	0	17
Tadric Jackson	18	4-9	0-0	3	2	0	1	0	0	10
Corey Heyward	14	0-1	0-0	1	1	0	0	0	1	0
Josh Heath	16	0-1	5-6	3	1	2	1	0	1	5
Quinton Stephens	14	2-6	0-0	4	2	0	0	1	0	4
TEAM				3			1			
Totals	200	23-61	13-19	39	18	8	13	3	4	63

VIRGINIA TECH (10-14, 2-9 ACC)

lluyci	mi	10		11/		<u> </u>	10	אוע	JII	
Shane Henry, f	12	4-4	2-3	2	5	0	2	0	0	10
Malik Müller, g	27	6-8	2-4	3	3	4	3	0	1	17
Adam Smith, g	34	6-13	2-3	4	2	0	1	0	1	15
Justin Bibbs, g	31	3-9	1-3	2	0	1	0	0	1	8
Ahmed Hill, g	30	0-3	0-0	2	2	1	2	1	1	0
Devin Wilson	23	1-3	0-0	2	3	2	2	0	0	2
Satchel Pierce	4	0-1	0-0	0	0	1	1	2	0	0
Christian Beyer	26	3-4	1-2	5	1	0	0	0	2	7
Jalen Hudson	13	2-3	2-2	1	3	2	2	1	0	6
TEAM				6						
Totals	200	25-48	10-17	27	19	11	13	4	6	65

3-Pointers	VT 5 (Müller 3, Bibbs, Smith)
	GT 4 (Jackson 2, Bolden, Georges-Hunt)
Blocks	VT 4 (Pierce 2, Hill, Hudson)
	GT 3 (Georges-Hunt, Jorgenson, Stephens)
Steals	VT 6 (Beyer 2, Bibbes, Hill, Müller, Smith)
	GT 4 (Jorgenson 2, Heath, Heyward)

Officials Technicals	Nestor, Wymer, Kersey
Attendance	5,346

Percentages

Georgia Tech	31	32 –	63		
Virginia Tech	26	39 –	65		
Georgia Tech		3FG%21.1	FT%68.4		
Virginia Tech		3FG%41.7	FT%58.8		
rercentages:					

CLEMSON 75, VIRGINIA TECH 54

GAME 26

MIAMI 76, VIRGINIA TECH 52

GAME 27

NC STATE 69, VIRGINIA TECH 53

FEB. 14, 2015 • 12 PM • CLEMSON, S.C.

Keys to the Game:

- -- Malik Müller led the Hokies in scoring for the second straight game, again with 17 points, including five three-pointers.
- -- The Tigers made eight of their first 11 shots in the game to help them jump out to a 21-4 lead before the midway point in the half.
- -- The Hokies were unable to ever work their way back into it, never getting cloaser that 19 points in the second half.

FEB. 18, 2015 • 7 PM • CORAL GABLES, FLA.

Keys to the Game:

-- Adam Smith led three players in double figures with 15 points at Miami.

Tech jumped out to an 8-2 lead in the opening minutes of the contest on three-point field goals by Ahmed Hill and Adam Smith and a layup by Malik Müller. The game remained close throughout the first half, as Miami took a 29-26 lead into the half.

The Hurricanes opened the second half on a 5-0 run and never trailed after the intermission. Miami held the Hokies to just 31.8 percent from the field.

FEB. 21, 2015 • 6 PM • RALEIGH, N.C.

Keys to the Game:

- -- Justin Bibbs led the Hokies off the bench with 19 points, Adam Smith marked his ninth straight game in double figures with 15 points.
- -- NC State jumped out to an early lead, going up 30-14 on the Hokies, but Tech battled back in the final four minutes of the first half to cut it to a seven-point difference.
- -- Tech started the second half with an 11-7 run but was unable to get any closer.

VIRGINIA TECH (10-15, 2-10 ACC)

Player	MP	FG	FT	TR	PF	Α	TO	Blk	Stl	TP
Ahmed Hill, g	33	3-6	1-3	2	2	0	2	0	0	7
Justin Bibbs, g	16	0-4	2-2	3	3	0	1	0	0	2
Adam Smith, g	33	4-11	3-5	3	1	1	0	0	0	13
Shane Henry, f	19	0-3	0-0	2	1	0	1	1	1	0
Malik Müller, g	31	6-13	0-0	4	1	2	1	0	1	17
Devin Wilson	23	0-1	3-4	3	1	5	1	0	0	3
Satchel Pierce	11	1-1	1-2	1	4	0	1	0	0	3
Christian Beyer	14	1-3	0-0	4	1	0	2	0	0	3
Jalen Hudson	20	3-7	0-0	2	3	0	1	0	1	6
TEAM				4			1			
Totals	200	18-49	10-16	28	16	8	11	1	3	54

VIRGINIA TECH (10-16, 2-11)

Player	MP	FG	FT	TR	PF	Α	T0	Blk	Stl	TP
Justin Bibbs, g	33	3-9	2-4	0	1	2	0	0	0	11
Shane Henry, f	11	0-2	1-2	1	2	0	1	0	1	1
Adam Smith, g	25	5-9	2-3	2	1	0	2	1	1	15
Ahmed Hill, g	32	2-7	1-2	2	4	3	1	1	1	6
Malik Müller, g	21	2-5	1-1	2	0	1	4	0	0	5
Devin Wilson	29	3-5	5-6	4	2	2	1	1	1	11
Satchel plerce	8	0-1	0-0	1	2	1	1	0	0	0
Christian Beyer	17	0-2	0-0	1	2	1	0	0	0	0
Jalen Hudson	9	0-3	1-2	1	2	0	1	0	0	1
Will Johnston	15	1-3	0-0	2	1	0	0	0	1	2
TEAM				3						
Totals	200	16-46	13-20	19	17	10	11	3	5	52

VIRGINIA TECH (10-17, 2-12 ACC)

		/-			-,					
Player	MP	FG	FT	TR	PF	Α	TO	Blk	Stl	TP
Malike Müller, g	12	0-1	0-0	1	3	0	3	0	0	0
Adam Smith, g	40	6-12	0-0	3	1	0	1	0	0	15
Devin Wilson, g	37	1-8	2-4	3	3	3	1	0	1	4
Ahmed Hill, g	36	3-6	0-0	2	1	2	2	0	1	7
Christian Beyer, f	23	4-4	0-0	7	2	3	1	0	0	8
Shane Henry	12	0-0	0-0	1	1	0	0	1	0	0
Justin Bibbs	30	8-14	0-1	5	2	0	0	0	1	19
Jalen Hudson	1	0-0	0-0	0	0	0	0	0	0	0
Will Johnston	9	0-3	0-0	0	0	1	0	0	0	0
TEAM				1						
Totals	200	22-48	2-5	23	13	9	8	1	3	53

CLEMSON (15-10, 7-6 ACC)

2 Pointors

Clemson

Player	MP	FG	FT	TR	PF	A	T0	Blk	Stl	TP
Donte Grantham, f	23	3-8	0-2	5	1	1	1	2	1	8
Landry Nnoko, c	23	4-5	0-0	6	3	3	0	3	0	8
Rod Hall, g	31	2-6	4-5	1	1	4	1	0	1	9
Jordan Roper, g	33	8-11	0-0	3	2	5	3	0	2	21
Jaron Blossomgame	, f 21	6-8	0-0	7	1	0	0	0	1	14
Patrick Rooks	1	0-1	0-0	0	0	0	0	0	0	0
Austin Ajukwa	14	1-4	2-2	5	1	2	1	0	1	5
Gabe DeVoe	12	0-4	0-0	2	2	0	0	0	0	0
Damarcus Harrison	24	1-5	2-3	3	1	1	0	0	1	4
Josh Smith	10	1-3	0-0	1	0	0	1	0	0	2
Riley McGillan	1	0-0	0-0	1	0	0	0	0	0	0
Sidy Djitte	7	1-2	2-3	3	0	0	0	0	0	4
TEAM				1			1			
Totals	200	27-57	10-15	38	12	16	8	5	7	75

J-I UIIIIGI 3	v i o (iviuliei 3, 3111tii 2, beyei)
CU 11 (Roper 5, Blos	ssomgame 2, Grantham 2, Ajukwa, Hall)
Blocks	VT 1 (Henry)
	CU 5 (Nnoko 3, Grantham 2)
Steals	VT 3 (Henry, Hudson, Müller)
	CU 7 (Roper 2, Ajukwa, Blossomgame,
Steals	

VT 9 (Millor E Smith 2 Payor)

Officials	Luckie. Humes. Hull
Technicals	None
Attendance	8.645

Virginia Tech	22	32 –	54
Percentages: Virginia Tech Clemson		3FG%34.8 3FG%37.9	FT%62.5 FT%66.7

MIAMI (17-9, 7-6)

<u>Player</u>	MP	FG	<u>H</u>	<u>IK</u>	<u> </u>	A	10	Blk	Stl	<u> </u>
Angel Rodriguez, g	31	3-8	4-5	3	4	4	2	0	3	11
Tonye Jekiri, f	28	6-7	3-4	15	1	2	1	2	1	15
Sheldon McClellan,	g 28	7-10	5-6	3	0	3	1	1	1	21
James Palmer, f	23	3-8	0-0	3	1	3	1	0	0	8
Davon Reed, g	33	3-7	3-5	3	2	5	2	0	1	9
Ja'Quan Newton	5	0-0	0-0	0	0	1	0	0	0	0
Deandre Burnett	17	0-3	2-2	1	1	2	2	0	0	2
Joe Thomas	7	0-0	0-0	1	0	0	0	0	0	0
Mike Fernandez	1	0-1	0-0	0	1	0	0	0	0	0
Manu Lecomte	13	2-4	0-2	3	2	0	0	0	0	6
Omar Sherman	10	2-3	0-0	2	1	1	2	1	0	4
lan CruzUceda	3	0-0	0-0	1	0	0	0	0	0	0
Chris Stowell	1	0-0	0-0	0	0	0	0	0	0	0
TEAM				5						
Totals	200	26-51	17-24	40	13	21	12	4	6	76

3-Pointers	VT 7 (Bibbs 3, Smith 3, Hill)
UM 7 (Le	comte 2, McClennan 2, Palmer 2, Rodriguez)
Blocks	VT 3 (Hill, Smith, Wilson)
	UM 4 (Jeriki 2, McClellan, Sherman)
Steals	VT 5 (Henry, Hill, Johnston, Smith, Wilson)
	UM 6 (Rodriguez 3, Jekiri, McClellan, Reed)

Officials	Covington, Jr., Styons, Anderson
	5,007
ъ .	

ercentages:			
irginia Tech	FG%34.8	3FG%33.3	FT%65.0
liami	EC0% 51.0	3EC0% 31.9	ET0% 70 Q

Miami	FG%51.0	3FG%31.8	FT%70.8
Virginia Tech	26	26 -	52
Miami	29	47 -	76

NC STATE (16-11, 7-7 ACC)

Player	MP	FG	FT	TR	PF	A	T0_	Blk	Stl	<u>TP</u>
Abdul-Malik Abu, f	22	3-3	0-0	2	2	3	2	1	0	6
Tevor Lacey, g	39	6-13	0-0	5	0	6	1	1	0	14
Lennard Freeman, f	24	2-3	0-2	4	0	0	0	0	0	4
Anthony Barber, g	29	3-6	2-2	0	1	4	2	0	1	10
Ralston Turner, g	32	6-11	2-2	2	2	0	1	0	0	18
Chris Brickhouse	1	0-0	0-0	0	0	0	0	0	0	0
Desmond Lee	9	1-3	1-1	2	1	1	1	0	0	3
Chris Corchiani	1	1-1	0-0	0	0	0	0	0	0	2
Caleb Martin	20	3-6	0-0	1	0	1	0	0	0	8
Patrick Wallace	1	0-1	0-0	0	0	0	0	0	0	0
BeeJay Anya	20	0-0	4-4	7	0	0	0	3	1	4
Chase Cannon	1	0-0	0-0	0	0	0	0	0	0	0
Staats Battle	1	0-1	0-0	0	0	0	0	0	0	0
TEAM				5						
Totals	200	30-56	19-27	38	18	14	13	4	4	87

3-Pointers	VT 7 (Bibbs 3, Smith 3, Hill)
	NCST 10 (Turner 4, Barber 2, Lacey 2, Martin 2)
Blocks	
	NCST 5 (Anya 3, Abu, Lacey)
Steals	VT 3 (Bibbs, Hill, Wilson)
	NCST 2 (Anya, Barber)

Officials	Heater, Kelly, Simpson
Technicals	None
Attendance	

NC State	FG%52.1	3FG%38.5	FT%81.8
Virginia Tech	25	28 –	53
NC State	32	37 –	69
Percentages: Virginia Tech	FG%45.8	3FG%35.0	FT%40.0

DUKE 91, VIRGINIA TECH 86

GAME 29

VIRGINIA 69, VIRGINIA TECH 57

GAME 30BOSTON COLLEGE 66, VIRGINIA TECH 59

FEB. 25, 2015 • 9 PM • BLACKSBURG, VA.

Kevs to the Game:

- -- Jalen Hudson went off for a career-high 23 points and led the Hokies with six rebounds.
- -- Adam Smith scored in double figures for the tenth straight game with 15 points.
- -- Devin Wilson notched the second doubledouble of the year and his career with 10 points and 11 assists.
- -- This was the first overtime game of the year for the Hokies.
- --Virginia Tech led by as many as eight points in the second half, but the Blue Devils rallied. They took a 77-75 lead on a basket by Justice Winslow with 1:04 remaining, but Virginia Tech's Justin Bibbs tied the game on a basket with 49 seconds to qo.
- --The Hokies got a 3-pointer from Ahmed Hill with 3:48 on the clock to take a one-point lead, but they didn't hit another field goal. Duke controlled the action from that point on, scoring on seven of its final eight possessions.
- --Virginia Tech shot 53.4 percent from the floor, marking just the second time in ACC play that the Hokies have shot better than 50 percent. Tech scored on 16 of its final 18 possessions of the first half and made 16 of its 23 shots in the first half a blistering 69.6 percent.

No. 4 DUKE (25-3, 12-3 ACC)

Player	MP	FG	FT	TR	PF	Α	TO	Blk	Stl	TP
Justise Winslow, f	39	7-12	0-1	7	5	1	2	1	2	15
Jahlil Okafor, c	37	13-18	4-9	9	2	2	2	1	0	30
Quinn Cook, g	45	8-13	4-6	2	2	3	1	0	1	26
Tyus Jones, g	45	3-10	0-0	2	1	9	3	0	1	7
Matt Jones, g	32	3-4	0-0	1	2	2	0	1	3	7
Grayson Allen	7	1-2	1-2	0	1	0	0	0	0	4
Amile Jefferson	14	0-0	2-4	6	2	1	0	1	0	2
Marshall Plumlee	6	0-0	0-0	2	2	0	1	0	0	0
TEAM				2						
Totals	225	35-59	11-22	31	17	18	9	4	7	91

VIRGINIA TECH (10-18, 2-13 ACC)

3-Pointers

<u>Player</u>	MP	FG	FT	TR	PF	Α	TO_	Blk	Stl	TP
Christian Beyer, f	12	0-0	2-2	3	2	0	1	0	1	2
Malik Müller, g	15	3-3	0-0	1	0	0	0	0	1	7
Adam Smith, g	30	5-11	2-2	3	4	0	0	0	0	15
Devin Wilson, g	38	3-5	4-7	4	3	11	3	0	0	10
Ahmed Hill, g	35	3-6	2-2	1	3	3	2	0	0	11
Justin Bibbs	33	4-8	0-0	4	2	3	1	0	0	10
Satchel Pierce	31	4-5	0-0	2	5	1	2	2	0	8
Jalen Hudson	30	9-20	2-2	6	0	0	2	1	0	23
Will Johnston	1	0-0	0-0	0	0	0	0	0	0	0
TEAM				2						
Totals	225	31-58	12-15	26	19	18	11	3	2	86

Technicals	Luckie, Eades, O'Connell None
000 - 1	
	DU 7 (M. Jones 3, Winslow 2, Cook, T. Jones)
Steals	VT 2 (Beyer, Müller)
	DLL4 (Jefferson M. Jones Okafor Winslow)
Blocks	
	DU 10 (Cook 6, Allen, M. Jones, T. Jones, Winslow)
J-1 UIIIIGI 3	. V 1 12 (HIII 3, HUUSUII 3, 3111111 3, BIDDS 2, WIUIIEI)

VT 12 (Hill 3 Hudson 3 Smith 3 Ribbs 2 Müller)

Allenaance	 	•••••	•••••

Duke Virginia Tech	37 39	40 38	14	-	91 84
Duke Virginia Tech			G%43.5 G%54.5	FT%	

FEB. 28, 2015 • 4 PM • CHARLOTTESVILLE, VA

Keys to the Game:

- -- Adam Smith led the Hokies and made it 11-straight games in double figures with 19 points at Virginia.
- --The Hokies jumped out to an early lead, up 11-4 with 13:34 remaining in the first half and kept the game close the rest of the half, as Virginia took a 28-24 lead into the intermission. In the second half, the Cavaliers opened a 13-point lead with less than 12 minutes remaining, but Tech fought back and cut the score to 50-46 on a pair of Satchel Pierce free throws with 7:32 remaining. Virginia then ended the game on a 19-11 run to secure the 69-57 victory.

Keys to the Game:

- -- Adam Smith led the Hokies with 22 points, marking his 12th straight game in double figures.
- -- The Hokies led 19-17 after a 3-pointer by Devin Wilson with 8:40 left in the first half, but the Eagles outscored the Hokies 24-9 to close out the half, using a 14-2 run to grab the lead, with Batten hitting two 3-pointers during that stretch. BC did not trail again.
- -- Boston College opened the second half with an 11-2 run and took a 52-30 lead, its biggest of the game, on two free throws by Garland Owens with 15:44 remaining.
- -- The Hokies responded with a 16-2 run, getting eight points from Smith in that run, and Christian Beyer's layup with 8:18 pulled Virginia Tech within six

The Hokies cut the lead to 60-54 on a 3-pointer by Smith with 2:13 to go.

-- The Eagles made 4 of 6 from the line in the final in the final 46 seconds to seal it.

VIRGINIA TECH (10-19, 2-14 ACC)

Player	MP	FG	FT	TR	PF	Α	TO	Blk	Stl	TP
Devin Wilson, g	40	3-6	2-2	4	3	2	3	0	1	8
Christian Beyer, f	22	3-6	0-0	6	3	0	0	0	0	6
Adam Smith, g	36	5-9	5-6	4	3	1	0	0	0	19
Ahmed Hill, g	31	3-7	3-4	4	4	0	0	0	1	10
Malik Müller, g	20	3-6	0-0	0	1	3	1	1	1	9
Shane Henry	2	0-1	0-1	0	1	0	0	0	0	0
Justin Bibbs	20	1-10	0-2	3	1	3	1	0	0	3
Satchel Pierce	13	0-0	2-2	3	2	0	1	0	0	2
Jalen Hudson	14	0-1	0-0	1	2	0	1	0	0	0
Will Johnston	2	0-1	0-0	0	0	0	0	0	0	0
TEAM				6			1_			
Totals	200	18-47	12-17	31	20	9	8	1	3	57

No. 2 VIRGINIA (27-1, 15-1 ACC)

Evan Nolte, f

Officials

Technicals

Anthony Gill, f	29	6-8	4-5	5	2	- 1	- 1	- 1	- 1	16
London Perrantes, g	33	4-4	0-0	2	2	6	1	1	0	11
Darion Atkins, f	34	7-11	2-5	6	2	3	1	2	2	16
Malcolm Brogdon, g	36	5-12	7-8	8	4	1	1	1	0	19
Devon Hall	16	1-3	0-0	1	1	0	0	0	0	2
Marial Shayok	1	0-0	0-0	0	2	0	0	0	0	0
Mike Tobey	4	0-3	0-0	2	2	0	1	1	0	0
Isaiah Wilkins	12	0-1	0-1	2	0	1	0	1	0	0
Maleek Frazier	1	0-0	0-0	0	0	0	0	0	0	0
Rob Vozenilek	1	0-0	0-0	0	0	0	0	0	0	0
TEAM				1						
Totals	200	24-47	15-21	29	17	14	6	7	3	69
3-PointersVT 9 (Smith 4, Müller 3, Hill)							lte)			
Blocks							V	T 1 (Mül	ler)
UVA 7 (Atkin	s 2. E	Broado	n, Gill.	Par	rant	tes.	Sha	vok.	Tob	ev)
Steals	, -		, =,	VT	3 (1	Hill.	Mü	ار اler، ۱	Wils	on)
					Ú	VA 3	3 (A	tkins	2.0	Gill)
									-,	,

2-2

Virginia Tech Virginia	24 28	33 – 41 –	57 69
Percentages: Virginia Tech Virginia	,	3FG%47.4 3FG%46.2	FT%70.6 FT%71.4
Allelluulite	•••••	••••••	17,273

Anderson, Covington, Jr., Humes

BOSTON COLLEGE (11-18, 3-14 ACC)

Player	MP	<u> </u>	H	<u>IK</u>	PF_	_A_	10	BIK	<u> Sti</u>	<u> </u>
Dennis Clifford, c	33	4-6	1-2	9	1	1	2	2	1	10
Dimitri Batten, g	29	7-9	0-0	2	2	1	2	0	0	18
Olivier Hanlan, g	40-	5-13	4-4	6	3	1	1	0	0	15
Aaron Brown, g	38	3-9	6-8	3	3	2	2	0	0	13
Patrick Heckmann, g	30	2-3	1-3	5	3	4	4	1	5	5
Garland Owens	13	1-1	3-3	1	0	0	1	0	0	5
Eddie Odio	12	0-1	0-0	1	1	2	0	1	0	0
John Cain Carney	5	0-0	0-0	0	1	0	0	0	0	0
TEAM										
Totals	200	22-42	15-20	27	14	11	12	4	6	66

VIRGINIA TECH (10-20, 2-15 ACC)

riuyei	IVLE	<u>ru</u>		11/	- 11	A	10_	DIK	JII	<u> 11</u>
Christian Beyer, f	23	3-5	0-0	8	3	0	2	1	2	6
Malik Müller, g	24	3-8	0-0	5	1	1	0	0	0	8
Adam Smith, g	33	7-16	5-6	1	1	1	1	0	0	22
Devin Wllson, g	33	2-5	0-2	2	4	5	3	0	0	5
Ahmed Hill, g	34	2-6	3-3	3	4	3	0	0	1	7
Shane Henry	5	0-0	0-0	0	1	0	0	0	0	0
Justin Bibbs	21	2-6	0-0	3	0	1	1	0	0	5
Satchel Pierce	12	2-4	1-1	2	0	0	0	0	0	5
Jalen Hudson	12	0-4	1-2	1	0	1	2	0	1	1
Will Johnston	3	0-0	0-0	0	2	0	0	0	0	0
TEAM				4						
Totals	200	21-54	10-14	29	16	12	9	1	4	59

3-rollilers	V I / (Cmith 3, Muller 2, Bibbs, Wilson)
	BC 7 (Batten 4, Brown, Clifford, Hanlan)
Blocks	VT 1 (Hill)
	BC 4 (Clifford 2, Heckmann, Odio)
Steals	VT 4 (Beyer 2, Hill, Hudson)
	RC 6 (Heckmann 5 Clifford)

Officials	Kersey, Stephens, Greene
Technicals	None
	5,730

Percentages:

2 Daintare

Boston College	41	25 –	66
Virginia Tech	28	31 –	59
Boston College	,	3FG%35.0	FT%75.0
Virginia Tech		3FG%35.0	FT%71.4

MIAMI 82, VIRGINIA TECH 61

GAME 32

VIRGINIA TECH VS WAKE FOREST

MARCH 10, 2015 • 3 PM • GREENSBORO, N.C.

MARCH 7, 2015 • 12 PM • BLACKSBURG, VA.

Keys to the Game:

- -- Miami dominated the last 15 minutes of the first half to pull away, using separate runs of 10-0 and 13-0 to lead by as many as 29 points.
- --The 'Canes buried 10 3-pointers in the first half alone, including four by Manu Lecomte, who scored 14 in the first half.
- --Ivan Cruz Uceda added 12 in the first half, including two 3-pointers, and James Palmer hit three 3-pointers en route to nine points.
- --The Hokies opened the second half with a 10-2 run, cutting a 46-18 halftime deficit to 48-28 on Satchel Pierce's basket with 15:59 remaining.
- -- The 'Canes went on a 10-0 run, with four different players scoring, to push the lead to 58-28
- -- The Hokies shot 53.6 percent in the second half and held Miami to 34.6 percent from the floor in the final 20 minutes, but couldn't make up the deficit.

MIAMI (20-11, 10-8 ACC)

Player	MP	FG	FT	TR	PF	Α	TO	Blk	Stl	TP
Tonye Jekiri, c	16	1-4	2-2	3	0	1	2	0	1	4
Davon Reed, g	30	1-3	1-2	5	3	2	1	2	2	4
Sheldon McClellan,	g 35	2-8	2-2	4	1	5	1	1	2	6
James Palmer, g	27	5-10	2-2	4	2	1	1	0	0	17
Manu Lacomte, g	24	6-8	3-4	1	4	0	0	0	0	20
Ja'Quan Newton	22	2-6	4-4	4	1	3	1	0	0	8
Deandre Burnett	20	1-5	0-0	3	2	3	0	0	0	2
Mike Fernandez	1	0-0	0-0	0	0	0	0	0	0	0
Omar Sherman	2	1-1	0-0	0	0	0	0	0	0	3
Ivan Cruz Ucede	22	7-11	1-1	5	3	0	1	0	1	18
Chris Stowell	1	0-0	0-0	0	0	0	0	0	0	0
TEAM				2						
Totals	200	26-56	15-17	21	16	15	7	3	6	22

VIRGINIA TECH (10-21, 2-16 ACC)

<u>Player</u>	MP	FG	FT	TR	PF	Α	TO	Blk	Stl	TP
Christian Beyer, f	10	1-1	0-0	1	3	0	1	0	0	2
Adam Smith, g	18	1-6	1-3	0	1	0	0	0	0	3
Devin Wilson, g	20	0-1	0-0	1	0	2	1	0	0	0
Ahmed Hill, g	35	6-11	5-5	4	1	1	1	0	0	17
Will Johnston, g	18	1-3	0-0	4	0	0	0	0	0	3
Shane Henry	6	0-0	0-0	1	0	0	0	0	0	0
Malike Müller	13	1-2	0-0	2	1	2	1	0	0	3
Justin Bibbs	31	4-10	1-2	1	3	1	1	0	0	11
Satchel Pierce	23	5-8	3-4	7	4	0	3	2	0	13
Jalen Hudson	26	3-6	1-3	1	2	4	4	0	0	9
TEAM				5						
Totals	200	22.40	11 17	27	15	10	12	2	0	61

3-Pointers	VT 6 (Bibbs 2, Hudson 2, Johnston, Müller
UM 15 (Le	comte 5, Palmer 5, Uceda 3, Reed, Sherman
Blocks	VT 2 (Pierce
	UM 3 (Reed 2, McClellan
Steals	VT (
	UM 6 (McClellan 2, Reed 2, Jekiri, Uceda
Officials	Hantar Gladdan Casad

lechnicals	None
Attendance	
	,

Percentages

Miami	46	36 –	82
Virginia Tech	18	43 –	61
Virginia Tech		3FG%60.0 3FG%40.0	

THE STAT CREW SYSTEM Virginia Tech Combined Team Statistics (as of Mar 07, 2015) All games

RECORD:	OVERALL	HOME	AWAY	NEUTRAL
ALL GAMES	10-21	9-9	0-11	1-1
CONFERENCE	2-16	2-7	0-9	0-0
NON-CONFERENCE	8-5	7-2	0-2	1-1

					Total		3-Poir	nt	F-Thro	w		Rebou	nds									
##	Player	gp-gs	min	avg	fg-fga	fg%	3fg-fga	3fg%	ft-fta	ft%	off	def	tot	avg	pf	dq	а	to	blk	stl	pts	avg
03	Adam Smith	31-21	941	30.4	151-342	.442	78-181	.431	46-62	.742	14	67	81	2.6	53	0	29	26	4	12	426	13.7
10	Justin Bibbs	27-18	792	29.3	113-256	.441	44-101	.436	49-75	.653	9	74	83	3.1	57	2	48	53	1	10	319	11.8
02	Joey van Zegeren	13-3	265	20.4	57-95	.600	0-1	.000	13-41	.317	30	39	69	5.3	33	2	3	15	18	5	127	9.8
13	Ahmed Hill	31-28	921	29.7	91-228	.399	29-77	.377	55-79	.696	35	78	113	3.6	68	2	47	50	4	13	266	8.6
11	Devin Wilson	31-26	922	29.7	59-132	.447	8-27	.296	78-111	.703	12	80	92	3.0	63	0	131	62	2	26	204	6.6
01	Malik Muller	31-18	632	20.4	68-175	.389	39-101	.386	18-32	.563	7	70	77	2.5	54	0	46	42	3	28	193	6.2
23	Jalen Hudson	30-3	485	16.2	68-142	.479	13-49	.265	36-61	.590	20	36	56	1.9	55	2	35	50	10	16	185	6.2
22	Christian Beyer	23-7	309	13.4	34-57	.596	2-2	1.000	10-15	.667	22	49	71	3.1	31	0	10	14	3	7	80	3.5
21	Satchel Pierce	29-5	410	14.1	38-80	.475	0-0	.000	21-33	.636	35	38	73	2.5	78	4	14	35	22	6	97	3.3
25	Will Johnston	24-10	277	11.5	20-55	.364	17-46	.370	4-5	.800	7	18	25	1.0	22	0	8	2	1	3	61	2.5
00	Shane Henry	29-16	296	10.2	29-71	.408	0-0	.000	10-22	.455	23	56	79	2.7	48	3	3	20	26	8	68	2.3
	Team										48	57	105		2			4				
	Total	31	6250		728-1633	.446	230-585	.393	340-536	.634	262	662	924	29.8	564	15	374	373	94	134	2026	65.4
	Opponents	31	6250		761-1734	.439	238-680	.350	390-588	.663	390	729	1119	36.1	521	-	430	385	139	168	2150	69.4

TEAM STATISTICS	VT	OPP		Date	Opponent		Score	Att.
SCORING	2026	2150	_	11/14/14	UMES	W	71-46	6191
Points per game	65.4	69.4		11/19/14	LIBERTY	W	73-63	5586
Scoring margin	-4.0	-		11/22/14	APPALACHIAN STATE	L	63-65	2970
FIELD GOALS-ATT	728-1633	761-1734		11/25/14	vs Northern Iowa	L	54-73	650
Field goal pct	.446	.439		11/26/14	vs MIAMI (OH)	W	78-63	650
3 POINT FG-ATT	230-585	238-680		11/30/14	MORGAN STÁTE	W	83-63	3996
3-point FG pct	.393	.350		12/3/14	at Penn State	L	58-61	7326
3-pt FG made per game	7.4	7.7		12/07/14	RADFORD	L	66-68	5394
FREE THROWS-ATT	340-536	390-588		12/14/14	ALABAMA A&M	W	65-55	3559
Free throw pct	.634	.663		12/20/14	THE CITADEL	W	64-61	3454
F-Throws made per game	11.0	12.6		12/22/14	VMI	W	87-74	5326
REBOUNDS	924	1119		12/27/14	PRESBYTERIAN	W	87-65	3420
Rebounds per game	29.8	36.1		12/30/14	at West Virginia	L	51-82	13330
Rebounding margin	-6.3	-	*	01/03/15	SYRACUSE	L	66-68	6838
ASSISTS	374	430	*	01/06/15	at Florida State	L	75-86	6353
Assists per game	12.1	13.9	*	1/13/15	at LOUISVILLE	L	63-78	21684
TURNOVERS	373	385	*	01/18/15	at North Carolina	L	53-68	19745
Turnovers per game	12.0	12.4	*	01/22/15	NOTRE DAME	L	60-85	7451
Turnover margin	+0.4	-	*	01/25/15	VIRGINIA	L	47-50	9847
Assist/turnover ratio	1.0	1.1	*	01/27/15	PITTSBURGH	Wot	70-67	5206
STEALS	134	168	*	01/31/15	at Wake Forest	L	70-73	11752
Steals per game	4.3	5.4	*	2/3/15	at Syracuse	L	70-72	22928
BLOCKS	94	139	*	02/07/15	FLORIDA STATE	L	65-73	7819
Blocks per game	3.0	4.5	*	02/09/15	GEORGIA TECH	W	65-63	5346
ATTENDANCE	103401	151815	*	2/14/15	at Clemson	L	54-75	8645
Home games-Avg/Game	18-5744	11-13683	*	02-18-15	at Miami	L	52-76	5007
Neutral site-Avg/Game	-	2-650	*	2-21-15	at NC State	L	53-69	19500
			*	02/25/15	DUKE	Lot	86-91	9847
Score by Periods 1st		otals	*	02/28/15	at Virginia	L	57-69	14245
Virginia Tech 931		2026	*	03/02/15	BOSTON COLLEGE	L	59-66	5730
Opponents 1015	1116 19 2	2150	*	03/07/15	MIAMI	L	61-82	5421

Score by Periods	1st	2nd	ОТ	Totals
Virginia Tech	931	1078	17	2026
Opponents	1015	1116	19	2150

^{* -} Conference game

THE STAT CREW SYSTEM Virginia Tech Combined Team Statistics (as of Mar 07, 2015) Conference games

RECORD:	OVERALL	HOME	AWAY	NEUTRAL
ALL GAMES	2-16	2-7	0-9	0-0
CONFERENCE	2-16	2-7	0-9	0-0
NON-CONFERENCE	0-0	0-0	0-0	0-0

					Total		3-Poir	nt	F-Thro	W		Rebou	ınds									
##	Player	gp-gs	min	avg	fg-fga	fg%	3fg-fga	3fg%	ft-fta	ft%	off	def	tot	avg	pf	dq	а	to	blk	stl	pts	avg
03	Adam Smith	18-13	575	31.9	92-216	.426	50-122	.410	33-42	.786	10	34	44	2.4	33	0	17	13	3	7	267	14.8
10	Justin Bibbs	14-5	392	28.0	56-143	.392	24-59	.407	27-42	.643	4	43	47	3.4	26	1	20	19	0	5	163	11.6
13	Ahmed Hill	18-18	588	32.7	53-139	.381	21-52	.404	30-41	.732	20	41	61	3.4	47	2	33	28	3	10	157	8.7
01	Malik Muller	18-11	389	21.6	49-123	.398	30-76	.395	8-13	.615	5	47	52	2.9	30	0	27	26	2	15	136	7.6
23	Jalen Hudson	17-3	272	16.0	40-93	.430	10-32	.313	17-28	.607	13	19	32	1.9	31	2	20	29	3	6	107	6.3
11	Devin Wilson	18-15	561	31.2	30-80	.375	4-18	.222	40-59	.678	6	45	51	2.8	39	0	77	33	1	12	104	5.8
22	Christian Beyer	15-5	251	16.7	28-46	.609	2-2	1.000	7-11	.636	17	40	57	3.8	28	0	7	10	2	6	65	4.3
21	Satchel Pierce	17-5	278	16.4	22-47	.468	0-0	.000	12-19	.632	24	21	45	2.6	50	3	11	22	14	2	56	3.3
00	Shane Henry	17-8	170	10.0	16-35	.457	0-0	.000	9-18	.500	9	25	34	2.0	32	3	2	10	10	7	41	2.4
25	Will Johnston	14-7	174	12.4	10-34	.294	9-27	.333	1-2	.500	5	12	17	1.2	15	0	6	1	1	1	30	2.1
	Team										30	30	60					2				
	Total	18	3650		396-956	.414	150-388	.387	184-275	.669	143	357	500	27.8	331	11	220	193	39	71	1126	62.6
	Opponents	18	3650		464-987	.470	140-374	.374	243-363	.669	213	452	665	36.9	275	_	274	191	95	89	1311	72.8

TEAM STATISTICS	VT	OPP
SCORING	1126	1311
Points per game	62.6	72.8
Scoring margin	-10.3	-
FIELD GOALS-ATT	396-956	464-987
Field goal pct	.414	.470
3 POINT FG-ATT	150-388	140-374
3-point FG pct	.387	.374
3-pt FG made per game	8.3	7.8
FREE THROWS-ATT	184-275	243-363
Free throw pct	.669	.669
F-Throws made per game	10.2	13.5
REBOUNDS	500	665
Rebounds per game	27.8	36.9
Rebounding margin	-9.2	-
ASSISTS	220	274
Assists per game	12.2	15.2
TURNOVERS	193	191
Turnovers per game	10.7	10.6
Turnover margin	-0.1	-
Assist/turnover ratio	1.1	1.4
STEALS	71	89
Steals per game	3.9	4.9
BLOCKS	39	95
Blocks per game	2.2	5.3
ATTENDANCE	63505	129859
Home games-Avg/Game	9-7056	9-14429
Neutral site-Avg/Game	-	0-0

Score by Periods	1st	2nd	OT	Totals
Virginia Tech	489	620	17	1126
Opponents	646	646	19	1311

	Date	Opponent		Score	Att.
*	01/03/15	SYRACUSE	L	66-68	6838
*	01/06/15	at Florida State	L	75-86	6353
*	1/13/15	at LOUISVILLE	L	63-78	21684
*	01/18/15	at North Carolina	L	53-68	19745
*	01/22/15	NOTRE DAME	L	60-85	7451
*	01/25/15	VIRGINIA	L	47-50	9847
*	01/27/15	PITTSBURGH	Wot	70-67	5206
*	01/31/15	at Wake Forest	L	70-73	11752
*	2/3/15	at Syracuse	L	70-72	22928
*	02/07/15	FLORIDA STATE	L	65-73	7819
*	02/09/15	GEORGIA TECH	W	65-63	5346
*	2/14/15	at Clemson	L	54-75	8645
*	02-18-15	at Miami	L	52-76	5007
*	2-21-15	at NC State	L	53-69	19500
*	02/25/15	DUKE	Lot	86-91	9847
*	02/28/15	at Virginia	L	57-69	14245
*	03/02/15	BOSTON COLLEGE	L	59-66	5730
*	03/07/15	MIAMI	L	61-82	5421

^{* -} Conference game

THE STAT CREW SYSTEM
Virginia Tech Team Game-by-Game Comparison (as of Mar 07, 2015)
All games

Opponent	1st	2nd	Score	Mar	Total FG	FG Pct	3-Pointers	3FG Pct	Free Throws	FT Pct	Rebo	unds	Assist	T/Over	Block	Steal	Fouls
UMES	30/20	41/26	71-46	+25	24-46/13-47	.522/.277	6-14/5-22	.429/.227	17-29/15-26	.586/.577	33/35	(2)	11/10	6/15	8/3	4/4	21/26
LIBERTY	31/28	42/35	73-63	+10	25-41/24-56	.610/.429	7-13/8-21	.538/.381	16-28/7-10	.571/.700	26/31	(5)	16/14	19/21	3/1	9/6	17/21
APPALACHIAN STATE	28/29	35/36	63-65	(2)	25-56/24-58	.446/.414	3-17/6-19	.176/.316	10-18/11-18	.556/.611	27/42	(15)	12/11	14/18	1/3	5/3	18/18
Northern Iowa	31/40	23/33	54-73	(19)	22-46/24-48	.478/.500	7-18/7-18	.389/.389	3-8/18-20	.375/.900	24/27	(3)	13/14	14/9	2/1	2/4	19/12
MIAMI (OH)	39/17	39/46	78-63	+15	25-51/23-53	.490/.434	10-19/9-18	.526/.500	18-24/8-13	.750/.615	35/25	+10	9/14	22/22	4/4	7/11	17/18
MORGAN STATE	42/27	41/36	83-63	+20	28-50/24-76	.560/.316	12-18/8-27	.667/.296	15-22/7-10	.682/.700	43/37	+6	19/13	17/8	12/4	1/3	15/18
Penn State	27/30	31/31	58-61	(3)	25-65/20-54	.385/.370	4-14/4-24	.286/.167	4-14/17-30	.286/.567	38/47	(9)	11/4	8/17	1/4	8/4	25/18
RADFORD	30/39	36/29	66-68	(2)	27-54/26-50	.500/.520	7-15/9-22	.467/.409	5-10/7-10	.500/.700	27/27	-	11/14	12/15	3/7	6/7	15/15
ALABAMA A&M	36/20	29/35	65-55	+10	25-52/20-54	.481/.370	5-17/5-23	.294/.217	10-20/10-16	.500/.625	28/42	(14)	13/12	8/18	3/1	5/7	20/21
THE CITADEL	22/27	42/34	64-61	+3	23-55/21-62	.418/.339	3-16/13-34	.188/.382	15-25/6-8	.600/.750	39/35	+4	4/14	7/7	7/3	0/2	11/18
VMI	51/27	36/47	87-74	+13	33-62/23-70	.532/.329	4-7/10-39	.571/.256	17-24/18-22	.708/.818	44/40	+4	12/8	15/15	6/12	5/9	18/22
PRESBYTERIAN	45/32	42/33	87-65	+22	30-56/25-60	.536/.417	8-15/4-15	.533/.267	19-27/11-22	.704/.500	38/30	+8	14/7	13/12	4/1	4/3	18/22
West Virginia	30/33	21/49	51-82	(31)	20-43/30-59	.465/.508	4-14/10-24	.286/.417	7-12/12-20	.583/.600	22/36	(14)	9/21	25/17	1/0	7/16	19/17
SYRACUSE	23/42	43/26	66-68	(2)	22-56/23-59	.393/.390	10-25/6-21	.400/.286	12-17/16-28	.706/.571	34/42	(8)	14/15	11/8	3/7	1/5	23/18
Florida State	45/53	30/33	75-86	(11)	24-58/27-52	.414/.519	11-28/8-16	.393/.500	16-23/24-35	.696/.686	22/42	(20)	14/11	6/14	2/6	4/4	24/18
LOUISVILLE	24/43	39/35	63-78	(15)	22-60/31-65	.367/.477	8-19/10-25	.421/.400	11-17/6-7	.647/.857	33/40	(7)	12/19	8/7	2/8	3/3	13/17
North Carolina	21/34	32/34	53-68	(15)	19-53/26-59	.358/.441	10-29/5-16	.345/.313	5-11/11-17	.455/.647	22/49	(27)	12/16	14/17	3/3	13/7	19/13
NOTRE DAME	28/38	32/47	60-85	(25)	24-62/29-59	.387/.492	7-24/12-26	.292/.462	5-11/15-21	.455/.714	29/43	(14)	10/19	9/6	1/5	1/4	13/13
VIRGINIA	27/30	20/20	47-50	(3)	19-42/17-49	.452/.347	5-19/6-18	.263/.333	4-7/10-12	.571/.833	21/33	(12)	8/12	14/13	5/3	5/5	16/13
PITTSBURGH	29/24	33/38	70-67	+3	23-60/27-61	.383/.443	12-27/4-11	.444/.364	12-17/9-17	.706/.529	34/45	(11)	15/16	9/11	4/3	4/3	16/16
Wake Forest	28/32	42/41	70-73	(3)	22-51/25-55	.431/.455	9-26/7-25	.346/.280	17-20/16-27	.850/.593	32/36	(4)	14/15	11/9	0/8	4/4	26/20
Syracuse	30/34	40/38	70-72	(2)	27-64/26-61	.422/.426	9-18/4-21	.500/.190	7-8/16-29	.875/.552	40/40	-	19/15	16/12	2/8	4/12	25/13
FLORIDA STATE	26/31	39/42	65-73	(8)	21-52/25-46	.404/.543	8-21/8-18	.381/.444	15-23/15-21	.652/.714	23/32	(9)	15/18	12/20	1/9	6/1	21/21
GEORGIA TECH	26/31	39/32	65-63	+2	25-48/23-61	.521/.377	5-12/4-19	.417/.211	10-17/13-19	.588/.684	27/39	(12)	11/8	13/13	4/3	6/4	19/18
Clemson	22/41	32/34	54-75	(21)	18-49/27-57	.367/.474	8-23/11-29	.348/.379	10-16/10-15	.625/.667	28/38	(10)	8/16	11/8	1/5	3/7	16/12
Miami	26/29	26/47	52-76	(24)	16-46/26-51	.348/.510	7-21/7-22	.333/.318	13-20/17-24	.650/.708	19/40	(21)	10/21	11/12	3/4	5/6	17/13
NC State	25/32	28/37	53-69	(16)	22-48/25-48	.458/.521	7-20/10-26	.350/.385	2-5/9-11	.400/.818	23/28	(5)	9/15	8/7	1/5	3/2	13/6
DUKE	39/37	38/40	86-91	(5)	31-58/35-59	.534/.593	12-22/10-23	.545/.435	12-15/11-22	.800/.500	26/31	(5)	18/18	11/9	3/4	2/7	19/17
Virginia	24/28	33/41	57-69	(12)	18-47/24-47	.383/.511	9-19/6-13	.474/.462	12-17/15-21	.706/.714	31/29	+2	9/14	8/6	1/7	3/3	20/17
BOSTON COLLEGE	28/41	31/25	59-66	(7)	21-54/22-42	.389/.524	7-20/7-20	.350/.350	10-14/15-20	.714/.750	29/27	+2	12/11	9/12	1/4	4/6	16/14
MIAMI	18/46	43/36	61-82	(21)	22-48/26-56	.458/.464	6-15/15-25	.400/.600	11-17/15-17	.647/.882	27/31	(4)	10/15	12/7	2/3	0/6	15/16

Note: Game totals are displayed in the format TEAM/OPPONENT for each category

THE STAT CREW SYSTEM Virginia Tech Points-Rebounds-Assists (as of Mar 07, 2015) All games

					All gai					
				00	01	02	03	10	11	13
Opponent	Date	Score		HENRY,SHAN	MULLER,MAL	ZEGEREN,JO	SMITH,ADAM	BIBBS,JUST	WILSON,DEV	HILL,AHMED
UMES	11/14/14	71-46	W	3-8-0	15-3-0	4-4-0	7-3-0	15-0-2	5-3-6	11-5-2
LIBERTY	11/19/14	73-63	W	DNP	9-4-4	17-10-0	13-1-1	10-2-1	13-3-9	4-2-0
APPALACHIAN STATE	11/22/14	63-65	L	0-0-0	2-6-1	8-2-0	11-1-0	10-2-3	10-2-3	9-3-1
vs Northern Iowa	11/25/14	54-73	L	2-0-0	3-2-3	15-6-0	7-1-1	8-0-1	0-4-4	9-2-0
vs MIAMI (OH)	11/26/14	78-63	W	0-2-0	1-1-1	8-9-1	26-6-2	22-3-3	7-1-1	5-4-0
MORGAN STÁTE	11/30/14	83-63	W	2-4-1	5-2-3	13-8-0	22-3-0	8-5-1	10-7-11	12-5-0
at Penn State	12/3/14	58-61	L	4-3-0	0-2-2	18-10-0	4-0-1	16-5-1	2-4-3	6-9-2
RADFORD	12/07/14	66-68	L	2-2-0	8-0-2	10-5-0	12-3-0	10-4-1	11-6-4	4-1-4
ALABAMA A&M	12/14/14	65-55	W	6-6-0	4-1-1	1-3-0	7-1-2	11-2-4	1-0-1	8-0-3
THE CITADEL	12/20/14	64-61	W	2-2-0	0-1-0	10-5-1	16-5-0	9-3-1	10-5-1	9-7-0
VMI	12/22/14	87-74	W	6-13-0	3-0-1	8-4-0	10-2-2	20-4-2	16-2-6	10-6-0
PRESBYTERIAN	12/27/14	87-65	W	0-5-0	0-1-0	13-1-1	14-7-2	13-6-4	8-2-5	18-6-0
at West Virginia	12/30/14	51-82	L	0-0-0	7-2-1	2-2-0	10-4-1	4-0-4	7-2-0	4-2-2
SYRACUSE	01/03/15	66-68	L	2-2-1	3-2-0	DNP	7-1-2	22-11-1	13-3-8	8-3-1
at Florida State	01/06/15	75-86	L	2-1-0	0-4-0	DNP	24-4-1	25-3-2	6-1-7	3-2-0
at LOUISVILLE	1/13/15	63-78	L		2-6-0	DNP	19-4-0	15-4-0	1-4-5	14-7-2
at North Carolina	01/18/15	53-68	L	10-9-0	3-2-2	DNP	11-2-1	DNP	3-2-3	7-2-2
NOTRE DAME	01/10/15	60-85	L		6-1-0	DNP	4-3-1	DNP	11-2-1	13-5-4
VIRGINIA	01/25/15	47-50	L	0-4-1	9-2-2	DNP	15-3-0	DNP	7-5-3	7-1-2
PITTSBURGH	01/23/15	70-67	W	0-0-0	9-2-2 22-4-3	DNP	26-0-1	DNP	7-5-3 5-5-7	10-8-3
	01/27/15	70-07		0-2-0	10-5-1	DNP	12-4-3	10-2-1	11-3-6	11-5-3
at Wake Forest	2/3/15	70-73	L	9-8-0	9-3-4		13-2-3	19-6-4	2-2-3	0-4-1
at Syracuse	2/3/13	10-12 CE 72	L	9-0-0	9-3-4	DNP		19-0-4	2-2-3	10.4.0
FLÓRIDA STATE	02/07/15	65-73	L	6-0-0	6-5-2	DNP	19-1-2	3-0-1	2-1-2	19-4-2
GEORGIA TECH	02/09/15	65-63	W	10-2-0	17-3-4	DNP	15-4-0	8-2-1	2-2-2	0-2-1
at Clemson	2/14/15	54-75	L	0-2-0	17-4-2	DNP	13-3-1	2-3-0	3-3-5	7-2-0
at Miami	02-18-15	52-76	L	1-1-0	5-2-1	DNP	15-2-0	11-0-2	11-4-2	6-2-3
at NC State	2-21-15	53-69	L	0-1-0	0-1-0	DNP	15-3-0	19-5-0	4-3-3	7-2-2
DUKE	02/25/15	86-91	L		7-1-0	DNP	15-3-0	10-4-3	10-4-11	11-1-3
at Virginia	02/28/15	57-69	L	0-0-0	9-0-3	DNP	19-4-1	3-3-3	8-4-2	10-4-0
BOSTON COLLEGE	03/02/15	59-66	L		8-5-1	DNP	22-1-1	5-3-1	5-2-5	7-3-3
MIAMI	03/07/15	61-82	L	0-1-0	3-2-2	DNP	3-0-0	11-1-1	0-1-2	17-4-1
				21	22	23	25			
Opponent	Date	Score		PIERCE,SAT	BEYER,CHRI	HUDSON,JAL	JOHNSTON,W	-		
UMES	11/14/14	71-46	W	4-2-1	0-0-0	4-3-0	3-1-0			
LIBERTY	11/19/14	73-63	W	0-0-0	DNP	7-1-1	0-0-0			
APPALACHIAN STATE	11/22/14	63-65	L	5-3-0	DNP	5-4-3	3-0-1			
vs Northern Iowa	11/25/14	54-73	L	4-1-1	DNP	3-2-3	3-2-0			
vs MIAMI (OH)	11/26/14	78-63	W	6-4-0	0-0-0	3-3-1	0-0-0			
MORGAN STATE	11/30/14	83-63	W	0-4-1	0-0-0	3-0-2	8-2-0			
at Penn State	12/3/14	58-61	L	2-1-0	DNP	6-0-2	0-0-0			
RADFORD	12/07/14	66-68	L	0-0-0	DNP	9-3-0	DNP			
ALABAMA A&M	12/07/14	65-55	W	4-1-0	13-9-2	2-0-0	8-2-0			
THE CITADEL	12/14/14	64-61	W	0-3-0	0-1-0	8-4-1	0-2-0 0-1-0			
	12/20/14	87-74		DNP			DNP			
VMI	12/22/14	01-14	W	שאוט	2-2-1	12-1-0	DINE			

Date	Score		PIERCE,SAT	BEYER,CHRI	HUDSON,JAL	JOHNSTON,W
11/14/14	71-46	W	4-2-1	0-0-0	4-3-0	3-1-0
11/19/14	73-63	W	0-0-0	DNP	7-1-1	0-0-0
11/22/14	63-65	L				3-0-1
11/25/14	54-73	L				3-2-0
	78-63	W		0-0-0	3-3-1	0-0-0
11/30/14		W				8-2-0
		L				0-0-0
		L				DNP
		W				8-2-0
		W				0-1-0
		W				DNP
		W				DNP
		L				6-0-1
		L				7-3-1
		L				6-1-3
		L				0-1-0
		L				9-1-0
		L				3-3-1
01/25/15		L				0-0-0
						0-1-0
						0-1-0
						DNP
						DNP
		W				DNP
		L				DNP
		L				2-2-0
						0-0-1
						0-0-0
		L				0-0-0
		L				0-0-0
03/07/15	61-82	L	13-7-0	2-1-0	9-1-4	3-4-0
	11/14/14 11/19/14 11/22/14	11/14/14 71-46 11/19/14 73-63 11/22/14 63-65 11/25/14 54-73 11/26/14 78-63 11/30/14 83-63 12/3/14 58-61 12/07/14 66-68 12/14/14 65-55 12/20/14 64-61 12/22/14 87-74 12/27/14 87-65 12/30/14 51-82 01/03/15 66-68 01/06/15 75-86 1/13/15 63-78 01/18/15 53-68 01/22/15 60-85 01/25/15 47-50 01/27/15 70-67 01/31/15 70-73 2/3/15 70-72 02/07/15 65-73 02/09/15 65-63 2/14/15 54-75 02-18-15 52-76 02/25/15 86-91 02/25/15 86-91 02/25/15 57-69 03/02/15 59-66	11/14/14 71-46 W 11/19/14 73-63 W 11/22/14 63-65 L 11/25/14 54-73 L 11/26/14 78-63 W 11/30/14 83-63 W 12/3/14 58-61 L 12/07/14 66-68 L 12/14/14 65-55 W 12/20/14 64-61 W 12/22/14 87-74 W 12/22/14 87-65 W 12/22/14 87-65 W 12/30/14 51-82 L 01/03/15 66-68 L 01/06/15 75-86 L 1/13/15 63-78 L 01/12/15 60-85 L 01/22/15 60-85 L 01/22/15 70-67 W 01/31/15 70-73 L 2/3/15 70-72 L 02/07/15 65-73 L 02/07/15 65-73 L 02/07/15 65-73 L 02/09/15 65-63 W 2/14/15 54-75 L 02-18-15 52-76 L 02/25/15 86-91 L 02/28/15 57-69 L 03/02/15 59-66 L	11/14/14 71-46 W 4-2-1 11/19/14 73-63 W 0-0-0 11/22/14 63-65 L 5-3-0 11/25/14 54-73 L 4-1-1 11/26/14 78-63 W 6-4-0 11/30/14 83-63 W 0-4-1 12/3/14 58-61 L 2-1-0 12/07/14 66-68 L 0-0-0 12/14/14 65-55 W 4-1-0 12/20/14 87-74 W DNP 12/27/14 87-65 W 6-4-0 12/20/14 87-74 W DNP 12/27/14 87-65 W 6-4-0 12/30/14 51-82 L 10-5-0 01/03/15 66-68 L 4-4-0 01/06/15 75-86 L 5-3-1 1/13/15 63-78 L 6-4-3 01/18/15 53-68 L 2-1-0 01/22/15 60-85 L 4-6-0 01/25/15 47-50 L 2-3-1 01/27/15 70-67 W 0-3-1 01/31/15 70-73 L 2-2-0 2/3/15 70-72 L 0-2-1 02/07/15 65-73 L 0-1-1 02/09/15 65-63 W 0-0-1 2/14/15 54-75 L 3-1-0 02/25/15 53-69 L DNP 02/25/15 86-91 L 8-2-1 02/28/15 57-69 L 2-3-0 03/02/15 59-66 L 5-2-0	11/14/14 71-46 W 4-2-1 0-0-0 11/19/14 73-63 W 0-0-0 DNP 11/22/14 63-65 L 5-3-0 DNP 11/25/14 54-73 L 4-1-1 DNP 11/26/14 78-63 W 6-4-0 0-0-0 11/30/14 83-63 W 0-4-1 0-0-0 12/3/14 58-61 L 2-1-0 DNP 12/07/14 66-68 L 0-0-0 DNP 12/14/14 65-55 W 4-1-0 13-9-2 12/20/14 64-61 W 0-3-0 0-1-0 12/22/14 87-74 W DNP 2-2-1 12/27/14 87-65 W 6-4-0 0-2-0 12/30/14 51-82 L 10-5-0 0-0-0 01/03/15 66-68 L 4-4-0 DNP 01/06/15 75-86 L 5-3-1 DNP 01/06/15 75-86 L 5-3-1 DNP 01/06/15 60-85 L 4-6-0 0-1-0 01/22/15 60-85 L 4-6-0 7-3-0 01/25/15 47-50 L 2-3-1 4-3-0 01/27/15 70-67 W 0-3-1 7-5-0 01/31/15 70-73 L 2-2-0 10-6-0 2/3/15 70-72 L 0-2-1 DNP 02/07/15 65-73 L 0-1-1 3-4-3 02/09/15 65-63 W 0-0-1 7-5-0 2/14/15 54-75 L 3-1-0 3-4-0 02/25/15 55-76 L 0-1-1 0-1-1 2-21-15 53-69 L DNP 8-7-3 02/25/15 86-91 L 8-2-1 2-3-0 02/25/15 57-69 L 2-3-0 6-6-0 03/02/15 59-66 L 5-2-0 6-8-0	11/14/14 71-46 W 4-2-1 0-0-0 4-3-0 11/19/14 73-63 W 0-0-0 DNP 7-1-1 11/22/14 63-65 L 5-3-0 DNP 5-4-3 11/25/14 54-73 L 4-1-1 DNP 3-2-3 11/26/14 78-63 W 6-4-0 0-0-0 3-3-1 11/30/14 83-63 W 0-4-1 0-0-0 3-0-2 12/3/14 58-61 L 2-1-0 DNP 6-0-2 12/07/14 66-68 L 0-0-0 DNP 9-3-0 12/14/14 65-55 W 4-1-0 13-9-2 2-0-0 12/20/14 64-61 W 0-3-0 0-1-0 8-4-1 12/22/14 87-74 W DNP 2-2-1 12-1-0 12/27/14 87-65 W 6-4-0 0-2-0 15-0-2 12/30/14 51-82 L 10-5-0 0-0-0 1-3-0 01/03/15 66-68 L 4-4-0 DNP DNP 01/06/15 75-86 L 5-3-1 DNP 4-1-0 11/3/15 63-78 L 6-4-3 0-0-0 5-2-2 01/18/15 53-68 L 2-1-0 0-1-0 8-0-4 01/22/15 60-85 L 4-6-0 7-3-0 12-2-2 01/125/15 47-50 L 2-3-1 4-3-0 3-1-0 01/27/15 70-67 W 0-3-1 7-5-0 0-1-0 01/31/15 70-73 L 2-2-0 10-6-0 4-2-0 2/3/15 70-72 L 0-2-1 DNP 18-7-3 02/07/15 65-73 L 0-1-1 3-4-3 7-3-2 02/09/15 65-63 W 0-0-1 7-5-0 6-1-2 2/14/15 54-75 L 3-1-0 3-4-0 6-2-0 02/25/15 86-91 L 8-2-1 2-3-0 23-6-0 02/25/15 86-91 L 8-2-1 2-3-0 23-6-0 02/25/15 57-69 L 2-3-0 6-6-0 0-1-0 03/02/15 59-66 L 5-2-0 6-8-0 1-1-1