## Game 12

2013-14

# VIRGINIA TECH HOKIE HOOPS



VS.



Hokies open five game homestand in Cassell Coliseum against **UNC Greensboro** 

Sat., Dec. 28, 2013 • noon Cassell Coliseum (9,847) Blacksburg, Va.

Series vs. UNCG: VT, 8-0 Series Streak: VT, eight Last Meeting vs. the Spartans:

VT, 96-87, 11-19-12, Greensboro Coliseum

Live Stats: hokiesports.com Sirius: 108 XM: 192 Virginia Tech broadcast

## **#VTMBBTweets**

## **About Today's Game**

The Hokies are 7-4 on the season and 1-0 in ACC action.

The Spartans are 6-7 overall after a 59-51 loss at Wake Forest last Saturday.

The Hokies lead the all-time series, 8-0.

## **VCU 82, VT 52**

The Hokies lost to VCU, 82-52, in the Governor's Holiday Hoops Classic in the Richmond Coliseum last Saturday evening.

Jarell Eddie and Ben Emelogu led the Hokies with 12 points each.

## **Eddie Honored by ACC**

Jarell Eddie was named the ACC Player of the Week for the week ending Dec. 8. Eddie scored 34 points in the win over Winthrop and 24 points in the conference win at Miami.

## **Hokies Lead the Nation**

Virginia Tech leads the nation in three-point field goal percentage.

## Rankin Leaves Team

Junior guard Marquis Rankin has decided to leave the team, effective immediately, but will remain at Virginia Tech as a student.

#### 10 With 10

So far this season, 10 different Hokies have recorded at least 10 points or more in a game.

## Longest ACC Streak

Jarell Eddie has scored in double figures in each of the last 14 games in which he has played, including all 11 games this season. That is the longest streak of consecutive double-figure scoring game in the ACC.

## **Up Next**

Tech will continue this elongated homestand on Dec. 31, as they play Maryland-Eastern Shore at 4 p.m. in Cassell Coliseum.

## SCHEDULE & RESULTS

Opponent

Coaches Vs. Cancer Classic (Blacksburg, Va.)					
11/ 9	USC UPSTATE (ESPN3)	L	63-64		
11/12	WEST VIRGINIA (ESPN)	W	87-82		
	Coaches Vs. Cancer Class	ic (Blacks	burg, Va.)		
11/15	WESTERN CAROLINA (ESPI	N3) W	79-61		
11/18	VMI (ESPN3)	W	105-92		
Coaches Vs. Cancer Classic (Brooklyn, N.Y.)					
11/22	vs. #1 Michigan State# (tru	iTV)L	77-96		
11/22 11/23	vs. #1 Michigan State# (tru vs. Seton Hall# (truTV)	TV)L L	77-96 67-68		
	•				
11/23	vs. Seton Hall# (truTV)	Ĺ	67-68		
11/23 11/26	vs. Seton Hall# (truTV) FURMAN (ESPN3)	L W	67-68 75-54		

## Governor's Holiday Hoops Classic (Richmond, Va.)

12/21	vs. VCU% (NBCSN)	L	52-82
12/28	UNC GREENSBORO	12 p.m.	ESPN3
12/31	MARYLAND-EASTERN SHORE	4 p.m.	ESPN3
1/ 7	SYRACUSE*	9 p.m.	ACCN
1/11	BOSTON COLLEGE*	12 p.m.	RSN
1/15	CLEMSON*	7 p.m.	RSN
1/19	at Notre Dame*	6 p.m.	ESPNU
1/22	WAKE FOREST*	7 p.m.	RSN
1/25	at Virginia*	3 p.m.	ACCN
1/29	at Boston College*	7 p.m.	RSN
2/ 1	MARYLAND*	12 p.m.	ACCN
2/ 5	at Florida State*	9 p.m.	RSN
2/ 8	at Pittsburgh*	12 p.m.	RSN
2/15	MIAMI*	6 p.m.	RSN
2/18	VIRGINIA*	9 p.m.	ACCN
2/22	NC STATE*	2 p.m.	RSN
2/25	at Duke*	7 p.m.	ESPNU
3/ 1	NORTH CAROLINA*	2:30 p.m.	ACCN
3/ 4	at Maryland*	8 p.m.	ACCN
3/ 8	at Georgia Tech*	2 p.m.	ESPN/2

#### ACC Tournament (Greensboro, N.C.)

3/13-	ACC Tournament	ACCN/ESPN/ESPN2
3/16	(Greensboro Coliseum, G	Greensboro, N.C.)

- \* Atlantic Coast Conference Games
- # Coaches Vs. Cancer Classic
- % Governor's Holiday Hoops Classic

All times are EST and are subject to change

## Television/Internet

Adam Witten & Jeff Kleppin



Radio

(SiriusXm)

Virginia Tech IMG Sports Network Andrew Allegretta

## Hokie starters from last game

F	33	Marshall Wood	So.	6-8	Rustburg, Va.
_	2	Returned to the starting line-u Joey van Zegeren	,	over Miaı <b>6-10</b>	mi Hoogeveen, The Netherlands
•	_	Scored 10 points in win over F		0-10	noogeveen, me Netherlands
F	31	Jarell Eddie	Sr.	6-7	Charlotte, N.C.
		ACC Player of the Week for we	ek ending D	ec. 8	
G	15	Ben Emelogu	Fr.	6-5	Grand Prairie, Texas
		Earned first career start vs. VC	U		
G	11	Devin Wilson	Fr.	6-4	McKees Rocks, Pa.

Had 11 points and 8 assists in the win over Winthrop

## Follow us on twitter @VT\_MBBall

## **Virginia Tech Athletics Communications Primary Contact**

Bill Dyer - Associate Director wdyer@vt.edu (o) - 540-231-8853

(c) - 540-998-5906 Secondary Contact

Rachel Perreault - Assistant Director rachelp5@vt.edu (o) - 540-231-2228

#### The Series vs. UNC Greensboro

The Hokies are 8-0 all-time against UNC Greensboro ... Tech is 5-0 in home games against the Spartans ... The Hokies won the last meeting, 96-87, on Nov. 19, 2012 in the Greensboro Coliseum and won the last meeting in Cassell Coliseum, 92-70, on Nov. 21, 2010 ... The Hokies are 90-45 all-time against teams currently in the Southern Conference and 2-0 this season against SoCon schools

## Last Time Out: VCU 82, VT 52

The Hokies lost to VCU, 82-52, in the Governor's Holiday Hoops Classic in the Richmond Coliseum last Saturday evening ... Jarell Eddie and Ben Emelogu each scored 12 points to lead the Hokies ... Christian Beyer and Trevor Thompson each came off the bench to lead the team with eight rebounds ... Tech out rebounded the Rams, 44-38, but turned the ball over a season-high 27 times in the game.

## Streaking

Jarell Eddie has scored in double figures in each of the last 14 games in which he has played ... That is the longest such streak among ACC players.

## Cap & Gown

On Friday, Dec. 20, the Virginia Tech men's basketball team traveled to Richmond, Va., to play the next day against VCU in the Governor's Holiday Hoops Classic ... Before the bus rolled down the highway, the team and, in particular, **Cadarian Raines** had something to do ...



VIRGINIA

Cadarian Raines

Raines earned his bachelor's degree from the College of Liberal Arts that morning in Cassell Coliseum and his teammates were all there to see the accomplishment ... After plenty of photos and congratulations from family, friends and teammates, Raines hopped on the bus for the three hour trip to the State Capital.

#### **Eddie is Honored**

Jarell Eddie was named the ACC Player of the Week for the week ending Dec. 9, 2013 ... This is the first time that Eddie has won the award and is the first Hokie to earn the honor this season ... The same week, Tech women's basketball player Uju Ugoka won the same award for ACC women, marking the first time since joining the conference in 2004 that the Hokies have swept the award in the same week.

## **Doing It All**

In the win over Winthrop, Jarell Eddie had perhaps his best, and unquestionably his busiest, night as a collegian ... Due to injuries, the Hokies played the game without guards Adam Smith and Ben Emelogu ... Eddie, who at times in his Tech career has played the power forward spot, was forced to not only start at his natural small forward position, but to also play both guard spots, including a run at the point ... Eddie proved he was up to the challenge, as he scored a career-high 34 points, tied a career-high with six three-pointers and grabbed a team-high seven rebounds in 37 minutes of action ... His 34 points are the most by a Hokie since Erick Green scored 35 points in the home loss to #14/15 Miami on Jan. 30, 2013.

#### First Start

In the loss to VCU, **Ben Emelogu** earned the first of what will surely be many career starts for the Hokies ... The freshman captain led the Hokies with 12 points, plus he tied a career-high with six rebounds.



Ben Emelogu

## **Rankin Leaves Team**

Virginia Tech guard Marquis Rankin has decided to leave the team, effective immediately ... The junior from Charlotte, N.C., has not appeared in a game this season, due to personal reasons ... He has appeared in 53 career games, starting



Marquis Rankin

13 times and averaged 3.0 points and 1.0 assists per game for his career ... He has decided to stay at Virginia Tech in order to work towards his undergraduate degree.

## **Dishing It Out**

In the win over Furman, **Devin Wilson** recorded 11 assists ... The last Hokie freshman to record 11 assists in a single game was Dell Curry, who had 11 assists as a freshman against Maryland-Eastern



Devin Wilson

Shore on Dec. 4, 1982 ... The 11 assists is also one assist shy of the Tech overall school record of 12, set by Dave Sensibaugh, Bimbo Coles and, most recently, Troy Manns in 1997 ... Wilson also has two games of eight assists each ... His 59 assists are the most by a Hokie through 11 games since Bimbo Coles in the 1986-87 season.

## **Dishing It Out, Part Deux**

On the strength of **Devin Wilson's** 11 assists, the Hokies recorded a season-high 19 assists in the win over Furman ... It is the most assists for the Hokies since the opening game of last season, an 80-62 win over East Tennessee State in Cassell Coliseum.

## **Always There When You Need Him**

In the loss to VCU, Christian Beyer was

forced into increased action due to injuries and foul trouble ... The walk-on from New Bern, N.C., was more than up to the task ... Coming off the bench, Beyer saw 16 minutes of action, all coming in the second half ... He led the team with eight rebounds,



Christian Beyer

including three off the offensive glass.

## **Reaching New Levels**

In the win over Radford, **Jarell Eddie** recorded his 900th career point ... He currently has 976 career points, 24 points shy of becoming the 44th player in Virginia Tech history to score 1,000 career points.

## **Smith Likes the Big Time**

**Adam Smith** scored 27 points in the loss to No. 1 Michigan State ... Smith, who transfered from UNC Wilmington last season, played against two "equity" conference teams at

UNCW, scoring 32 points against Maryland and 23 points against Wake Forest ... So far this season, Smith has scored 19 points against West Virginia, 27 points vs. Michigan State and 11 points in the loss to Seton Hall.



Adam Smith

## **Injury Update**

Virginia Tech has two injuries to report ... C.J.

Barksdale missed the win at Miami with a sprained right knee ... Adam Smith missed the win over
Winthrop with a strained left calf muscle, but played limited minutes in the win



C.J. Barksdale

at Miami ... Both played in the loss to VCU, but left the game due to injuries ... Smith re-aggrevated the calf injury and Barksdale sprained his left ankle in the first half of that game ... Both are questionable for today's game.

## **Hokies in Overtime**

With the win at Miami, the Hokies are now 60-45 all-time in overtime games ... Tech is 1-0 this season and was 2-2 in overtime games last season ... Tech is 27-23 in road overtime games, 26-9 in home overtime games and 7-13 on neutral courts ... Tech is 13-5 in ACC overtime games ... Tech is 3-6 all-time in overtime games against ranked teams ... Tech is 5-8 in double-overtime games and 1-2 in triple overtime games.

## **Spreading the Offense Around**

When Will Johnston and Joey van

Zegeren scored in double figures in the win over Furman, it marked the ninth and 10th different players to record a double-figure scoring game this season ... All eight scholarship players scored at least 10 points in a game in the previous four seasons.



Will Johnston

## JvZ Comes Up Big Joey van Zegeren

continued his strong earlyseason improvement in the win over Furman ... The redshirt sophomore from The Netherlands tied a career-high with 10 points and added five rebounds



Joey van Zegeren

in 22 minutes of action ... JvZ earned his first start of the season in the win over Radford, grabbing six rebounds and blocking three shots and followed that with nine points and seven rebounds in the win over Winthrop, including scoring eight points in the first four minutes of the game ... In the ACC overtime win at Miami, van Zegeren grabbed a career-high 10 rebounds, while adding eight points in a career-high 35 minutes of action ... He blocked three shots and grabbed five rebounds in the loss to VCU, but played just 20 minutes due to foul troubles.

## **Keep Off the Glass**

In the win over Winthrop, the Hokies outrebounded the Eagles, 37-22 ... The 22 rebounds by WU is the fewest by a Tech opponent since Boston College had 19 rebounds in a 66-65 Hokie win in Cassell Coliseum on Feb. 12, 2012 ... The 59 combined rebounds in the Winthrop game is the fewest in a Virginia Tech game since March 2, 2013, when Tech and Clemson combined for 54 rebounds in a 69-61 Hokies win in Cassell Coliseum.

## **Two With Doubles**

In the win over Radford, **C.J. Barksdale** (14 pts./10 rebs.) and **Jarell Eddie** (13 pts./10 rebs.) each recorded double-doubles ... It marked the first time since Jeff Allen (18 pts./15 rebs.) and Victor Davila (12 pts./10 rebs.) each recorded double-doubles in the win over No. 1 Duke on Feb. 26, 2011.

## **Early Start to Conference Play**

The Hokies' 61-60 overtime win over Miami marked the conference opener for the Hokies and the Hurricanes ... This was the earliest date that Tech has won an ACC game, on the third-earliest date the Hokies had opened ACC play since joining the league in the 2004-05 season ... The earliest Tech ever opened an ACC season was on Dec. 4, 2005, a heart-breaking 77-75 loss at No. 1 Duke ... Tech also played arch-rival Virginia on Dec. 5, 2010.

## Hot From the Field

The Hokies made 29 of 48 attempts from the field in the win over Winthrop ... The 60.4 percent from the field is the highest percentage Tech has shot under **James Johnson** and the highest percentage the Hokies have made since shooting 62.5 percent from the floor (30 of 48) in a win over Monmouth on Nov. 14, 2011.

## **Eddie Starts Fast**

Jarell Eddie opened his senior season by leading all players with 18 points in the loss to USC Upstate ... He also grabbed a teamhigh-tying seven rebounds in a team-high 35 minutes of action ... In the win over West Virginia, Eddie scored 10 points and then led all scorers with 17 points in the win over Western Carolina ... Eddie scored 23 points in the loss to No. 1 Michigan State and made a career-high six three-pointers in the game ... He is the only Hokie to score in double figures in all 11 games this season.

## **Quite A Break**

The VCU game was the Hokies' first game since winning their ACC opener at Miami on Dec. 8 ... The 13-day break was the longest for the Hokies since the 2007-08 season, when Tech opened the season on Nov. 9 with a win over Elon and did not play again until Nov. 22, when they defeated Eastern Washington in the Great Alaska Shootout in Anchorage.

## Playing D

So far this season, the Hokies are allowing opponents just 38.3 percent from the field ... In eight of the 11 games, including a recently-ended five game stretch, the Hokies allowed its opponents less than 40.0 percent from the field ... Only one opponent this season, No. 1 Michigan State, has shot better than 50.0 percent from the field.

## **Tripling on Doubles**

In the loss to Seton Hall, **Jarell Eddie** recorded his first double-double of the season with 19 points and 11 rebounds, to go along with four blocked shots and four assists ... He made it two straight double-doubles with 14 points and 10 rebounds in the win over Furman and in the win over Radford, he pushed the streak to three consecutive double-doubles, with 13 points and 10 rebounds ... It marked the first time since Feb. 13, 15 and 19 of 2001 that a Hokie has had three consecutive double-doubles, when Jeff Allen recorded the last three of his seven consecutive double-doubles.

## **Low Points for the Opposition**

In the win over Furman, the Hokies allowed the Paladins just 54 points, including 17 first half points... Both figures are season-lows for Tech opposition ... The 54 points is the lowest total allowed by Tech since Dec. 10, 2012, when Tech defeated Mississippi Valley State, 70-49, in Cassell Coliseum ... The 17 points allowed in the first half is the lowest point total in a half by a Tech opponent since Tech allowed Eastern Michigan nine first half points on Dec. 22, 2011.

## **Hitting Threes**

The Hokies made a season-high 13 three-pointers in the loss to No. 1 Michigan State ... It is the most three-point field goals made by the Hokies since they made 14 threes in a win at UNC Greensboro on Nov. 19, 2012 ... With the 12 made three-pointers in the win over Furman, Tech made 10-or-more three-pointers in four consecutive games, the first time that has happened at least since the 1999-2000 season ... With the 12 three-point field goals in the overtime win at Miami, the Hokies have made at least 10 three-pointers in five of their 11 games, plus three more games of 8-or-more three-pointers.

## **Limited Trips to the Line**

The Hokies attempted just three free throws in the win at Miami, making just one ... That was the fewest attempted and made free throws in a game for the Hokies since joining the ACC in the 2004-05 season.

## Two With Twenty

In the loss to No. 1 Michigan State, **Adam Smith** scored 27 points and **Jarell Eddie** scored 23 points ... It marked the first time that two Hokies each had 20-or-more points in the same game since Jan. 9, 2013, when Erick Green scored 24 points and Eddie had 21 points in a loss to Boston College.

## The Hokies Under James Johnson

VT outrebounds opponent14-6
Opponent outrebounds VT5-14
Rebounds are equal1-2
VT leads at the half14-4
VT trails at the half6-17
Game is tied at the half0-1
VT shoots 50% or better8-1
VT outshoots opponent19-5
Opponent outshoots VT 0-17
Percentage is the same1-0
VT holds opp. under 40% 12-5
VT scores 100+ points1-0
VT scores 90-99 points3-0
VT scores 80-89 points7-1
VT scores 70-79 points4-7
VT scores 60-69 points5-5
VT scores less than 60 points0-9
Opponent scores 100+ points0-0
Opponent scores 90-99 points1-5
Opponent scores 80-89 points3-5
Opponent scores 70-79 points4-7
Opponent scores 60-69 points8-5
Opp. scores less than 60 points4-0
VT in games 5-or-fewer points or OT5-7
VT at home17-8
VT on the road3-9
VT at a neutral site1-5
Overtime games3-2
VT against conference foes5-14
VT vs. ranked teams (AP only)1-5
VT as a ranked team (AP only)0-0

## **Finally a Two**

Will Johnston earned significant playing time last season and a lot was because of his three-point shooting ... After hitting a three-pointer in the loss to VCU, he has now made 29 field goals and all but one of them have been three-pointers ... Johnston earned his first career start at Virginia last season ... During the off-season, Johnston was awarded a scholarship for his efforts both on and off the court ... He made a career-high four three-pointers in the win over Furman.

## There's a First Time for Everything

Will Johnston made his first collegiate start at Virginia last year ... It marked the first time a walk-on had started for the Hokies since Joey Racer started in the home finale against NC State two seasons ago ... It was the first time that the Hokies have started a walk-on in a non-Senior Day situation since at least the 1999-2000 season ... Johnston also got the start at NC State and again in the win over Florida State and at Miami last season and this season, got the start in the win over Winthrop, playing a career-high 30 minutes and again in the overtime win at Miami.

## **Hot Night at the Line**

In the loss to No. 1 Michigan State, the Hokies were 14-15 from the free throw line ... The 93.3 percent is Tech's highest free throw percentage in a game in which they have shot at least 10 free throws since Feb. 21, 2010, when the Hokies made 15-16 from the line in a loss at No. 6 Duke ... An interesting side note, the Hokies have made 25 of their last 26 free throw attempts against Big Ten Conference opponents (96.2 percent).

## That's A Lot of Points

The 105 points scored in the win over VMI on Nov. 18 is the most points scored in a game by the Hokies since March 18, 2009, a 116-108 double overtime victory over Duquesne in the first round of the 2009 NIT in Cassell Coliseum ... It is the most points scored in a regulation game (40 minutes) and in a regular season game by the Hokies since Dec. 7, 1994, a 110-75 win over VMI in Cassell Coliseum ... It is the first time the Hokies have scored more than 100 points in a game since Feb. 13, 2011, a 102-77 win over Georgia Tech in Cassell Coliseum..

## **Lotsa Swats**

Virginia Tech recorded 13 blocked shots in the win over West Virginia ... The last time Tech had reached double figures in blocked shots in a game was Feb. 10, 2010, when the Hokies blocked 12 shots in a win at NC State ... The last time Tech blocked more than 13 shots in a game was on Dec. 9, 2009, when the Hokies tied a school record of 15 blocks in a win over VMI in Cassell Coliseum ... Tech also blocked 15 shots in a win over Coastal Carolina on Dec. 4, 1993 ... Tech had nine blocked shots in the win over VMI and eight in the win over Winthrop ... Tech is second in the ACC in blocked shots this season.

## **Wood Could**

Marshall Wood had struggled offensively early in the season, but snapped out in a big way in the win over Furman ... Wood came off the bench and scored 13 points for the Hokies, making three-of-five threepoint attempts ... Wood had



Marshall Wood

made just three, three-pointers in the first six games of the season combined ... In the win over Radford, Wood followed his Furman performance with 10 points and six rebounds against the Highlanders ... Since the start of the Furman games, Wood has made 9-of-his 18 three-point attempts.

## **Rebounding Differential**

In the win over VMI, the Hokies outrebounded the Keydets, 52-31 ... The 21-rebound differential is the largest for the Hokies since outrebounding Oklahoma State, 47-24, on Dec. 31, 2011 in a 67-61 Tech win in Stillwater.

## **Eddie's Strong Showing Rewarded**

Jarell Eddie was named to the All-Tournament team of the Coaches Vs. Cancer Classic ... In two games in Brooklyn, Eddie combined for 42 points, and 12 rebounds and registered his first double-double of the season ... He made a career-high six three-pointers in the loss to No. 1 Michigan State.

#### **Call It a Comeback**

Virginia Tech trailed West Virginia, 29-12, with 8:21 remaining in the first half ... From that point forward, the Hokies outscored their rivals from Morgantown, 75-52, to claim an 87-82 victory ... The 17 points is the largest deficit overcome by the Hokies since Feb. 8, 2009, when Tech came back from an 18 point deficit in an overtime win at NC State ... In the overtime win at Miami, the Hokies came back from a 13-point second-half deficit, the largest deficit overcome in a conference game by Tech since the NC State game.

## **Career Double-Doubles**

2009-10 Season

No active players

2010-11 Season

No active players

2011-12 Season

Jarell Eddie (1)

vs. BYU (12 pts./14 rebs.\*)

## 2012-13 Season

Jarell Eddie (2)

vs. ETSU (17 pts./10 rebs.)

vs. Oklahoma State (15 pts./12 rebs.

## Cadarian Raines (2)

vs. Rhode Island (10 pts./12 rebs.\*) vs. VMI (14 pts./10 rebs.)

C.J. Barksdale (1)

at Georgia Tech (11 pts.\*/10 reb.)

Marshall Wood (1)

at NC State (14 pts.\*/16 reb.\*)

## 2013-14 Season

Jarell Eddie (3)

vs. Seton Hall (19 pts./11 rebs.)

vs. Furman (14 pts./10 rebs.)

vs. Radford (13 pts./10 rebs.)

## Trevor Thompson (1)

vs. WCU (15 pts.\*/11 rebs.\*)

#### C.J. Barksdale (1)

vs. Radford (14 pts./10 rebs.)

\* - career highs at the time

## **Waiting His Turn**

Trevor Thompson did not play in the loss to USC Upstate, but head coach James Johnson told him immediately following that game to be prepared against West Virginia ... And Thompson took those words to heart, as he scored seven points, grabbed five rebounds and recorded three blocked shots in just 17 minutes of action against the Mountaineers ... He led the Hokies with eight rebounds in the loss to VCU.

#### **More on Trevor**

In the win over VMI, Trevor Thompson recorded five blocked shots ... That is the most blocked shots by a Virginia Tech freshman since Cadarian Raines blocked five shots in a win over UMBC on Dec. 22, 2009 ... In the win over Western Carolina, he recorded his first career double-double ... He scored 15 points and grabbed 11 rebounds in just 21 minutes of action ... Its the first double-double by a Hokie freshman since Marshall Wood had 14 points and 16 rebounds in an overtime loss at NC State last season ... It was Tech's first double-double of the season.

#### The State We're In

With the loss to VCU, Virginia Tech is 423-308 (.579) all-time against schools from Virginia ...Tech is 2-1 this season against schools from the Commonwealth and was 1-2 last season against state schools ... The Hokies have played 14 schools from the state ... With the win over Norfolk State on Dec. 11, 2011, the only state Division I school that Tech has not played is Hampton ... Tech holds winning records against 10 of the schools and even records against two others ... Tech will play VMI, Radford, VCU and UVa from the Commonwealth this season.

## Mueller to Sit Out This Season

The NCAA has ruled freshman guard Malik

**Mueller** ineligible for the 2013-14 season due to initial eligibility rules ... Mueller is able to practice with the team this season and will be eligible to play four years beginning next season.



## **NCAA Stats**

As of Dec. 23, 2013, the Hokies lead the nation in three-point field goal percentage, tied for 11th in three-point field goals per game, 21st in both blocked shots per game and field goal percentage defense and 40th in rebound margin.

## **TOP INDIVIDUAL PERFORMANCES**

## **VIRGINIA TECH**

## **Points**

- Jarell Eddie vs. Winthrop 34
- 28 Adam Smith vs. Radford
- Adam Smith vs. Michigan State 27
- 24 Jarell Eddie at Miami
- 23 Jarell Eddie vs. Michigan State
- 22 Ben Emelogu vs. West Virginia
- 21 Jarell Eddie vs. VMI

#### Rebounds

- 11 Trevor Thompson vs. WCU
- 11 Jarell Eddie vs. Seton Hall
- 10 Jarell Eddie vs. Furman
- Jarell Eddie vs. Radford
- 10 C.J. Barksdale vs. Radford
- Joey van Zegeren at Miami 10

#### Assists

- Devin Wilson vs. Furman 11
- 8 Devin Wilson vs. Seton Hall
- 8 Devin Wilson vs. Winthrop
- four times 5

#### Steals

- 3 Cadarian Raines vs. WCU
- 2 Devin Wilson vs. Michigan State
- 2 Jarell Eddie at Miami

## **Blocks**

- Joey van Zegeren vs. USC Upstate
- 5 Cadarian Raines vs. West Virginia
- Trevor Thompson vs. VMI 5
- Jarell Eddie vs. Michigan State 4
- 3 Ben Emelogu vs. West Virginia
- 3 Joey van Zegeren vs. Seton Hall
- 3 Joey van Zegeren vs. Radford
- Joey van Zegeren vs. VCU 3
- six times

## **OPPONENTS**

## **Points**

- 29 Adreian Payne, Michigan State
- 27 Stephen Croone, Furman
- 27 Melvin Johnson, VCU
- 22 Rodney Glasgow, VMI
- 22 QJ Peterson, VMI
- 20 D.J. Covington, VMI

## Rebounds

- Devin Williams, West Virginia 11
- 11 Donnavan Kirk, Miami (A)
- 11 Juvonte Reddic, VCU
- 10 Jodd Maxey, USC Upstate
- Adreian Payne, Michigan State 10
- 10 Branden Dawson, Michigan State
- 10 Eugene Teague, Seton Hall

## Assists

- Juwan Staten, West Virginia
- Keith Appling, Michigan State
- 6 JeQuan Lewis, VCU
  - three times

## Steals

- JeOuan Lewis, VCU
- QJ Peterson, VMI
- Briante Weber, VCU
- Keith Appling, Michigan State 3
- Branden Dawson, Michigan State
- Juvonte Reddic, VCU
- Fuquan Edwin, Seton Hall
- 2 12 times

#### **Blocks**

- Kenneth Hall, WCU
- Torrey Craig, USC Upstate
- D.J. Covington, VMI
- Adreian Payne, Michgan State
- Eugene Teague, Seton Hall
- five times

## Hasn't Happened Often

When Ben Emelogu scored 22 points in the win over West Virginia, he became the first Tech freshman to score 20-or-more points in a game since Malcolm Delaney scored 20 points as a freshman in a loss at No. 5 North Carolina on Feb. 16, 2008 ... The last time a Virginia Tech freshman scored more than 22 points in a game was on Jan. 28, 2006, when A.D. Vassallo scored 29 points at Wake Forest ... This is just the 16th time since 1999 that a Hokie freshman has scored 20-or-more points in a game ... It took a great effort to even play in the Western Carolina game, as Emelogu was suffering from flu-like symptoms and recieved an IV prior to the game ... He scored 16 points in 27 minutes in that victory.

## Comfortable at the Line

Jarell Eddie is shooting 81.3 percent from the line in his career and is fifth in career free throw percentage on the all-time list at Virginia Tech ... Eddie's 86.8 percent from the line as a sophomore was the fifth-best season in Tech history.

## Big Lead in the Locker Room

Virginia Tech took a 38-18 lead into the locker room at halftime in the win over Western Carolina ... The 20-point lead was the Hokies' largest halftime lead since a 44-24 lead against Wake Forest in Cassell Coliseum on Jan. 15, 2011 ... The last time the Hokies led by more than 20 points at the half was a 50-11 lead over Mount St. Mary's in Cassell Coliseum on Jan. 2, 2011.

## The W is What Counts

In the win over VMI on Nov. 18, the Hokies allowed the Keydets 92 points ... That is the most points allowed by the Hokies in a win since Jan. 2, 2010, when the Hokies defeated Seton Hall, 103-94, in overtime in Cancun, Mexico ... It is the most points allowed by the Hokies in an non-overtime win since a 107-92 win over Southern Mississippi Feb. 4, 1989 in Cassell Coliseum.

## **Second Half Scoring**

Cadarian Raines started the season with a new career-high, as he scored 17 points against USC Upstate ... The senior surpassed his old high mark of 16 points set last year against Bradley and Duke ... He was 7-10 from the field ... Most amazingly, all 17 points came in the second half ... Adam Smith improved upon that in the loss to No. 1 Michigan State, as he scored 24 of his 27 points after intermission.

## **Hokies' All-Time Record**

Virginia Tech is now 1364-1131 all-time in collegiate basketball, good for a .547 winning percentage ... This is the Hokies' 105th season of men's basketball.

#### Hokies vs. No. 1

With the loss to Michigan State, Virginia Tech is 4-8 all-time against teams ranked No. 1 in the AP poll ... Tech is 3-4 against No. 1 since joining the ACC ... The Hokies are 0-4 against top-ranked teams in neutral site games ... Tech is 0-2 against top-ranked Big Ten teams, a 101-74 loss to Indiana in Bloomington in 1975 ... These numbers are only for teams ranked in the AP poll.

## **Hokies vs. Ranked Teams**

With the loss at No. 1 Michigan State, the Hokies are 13-44 against nationally ranked teams since joining the ACC for the 2004-05 season ... Tech is 30-152 all-time against teams ranked in the AP poll ... Tech is 0-1 this season and was 1-4 against ranked teams last season ... The last time the Hokies defeated a nationally-ranked team was Dec. 1, 2012, when Tech defeated No. 15 Oklahoma State, 81-71, in Cassell Coliseum ... These numbers are only for teams ranked in the AP poll.

## Excuse Them, They're New

In the win over West Virginia, the three leading scorers for the Hokies were all playing in just their second games in a Tech uniform ... **Ben Emelogu** (22 pts.), **Adam Smith** (19 pts.) and **Devin Wilson** (16 pts.) all made their Virginia Tech debuts just three days earlier ... Smith played two seasons ago as a freshman at UNC Wilmington and Emelogu and Wilson are both freshmen.

## The Multi-Lingual Big Man

Communicating with forward **Joey van Zegeren** is easy for most students at Virginia Tech, regardless of nationality ... The redshirt sophomore from The Netherlands is fluent in five languages and has understanding of several others ... If you see him around campus, make sure to say "Hello", or "Hola", or "Hallo", or "Bonjour", or, well, you get the idea.

## **Captain Ben**

Although he is only a freshman, **Ben Emelogu** has been named a team captian this season for the Hokies ... The guard from Grand Prairie, Texas came to Tech during the summer and established himself with his teammates immediately, earning the honor ... Emelogu made his collegiate debut in the loss to USC Upstate, coming off the bench to score six points and had two assists and led all scorers with 22 points in the win over West Virginia and added 19 points in the win over VMI.

## 500-Plus in the Cassell

The Hokies have a 536-165 overall record in Cassell, good for a .765 winning percentage ... Tech is 6-1 in Cassell Coliseum this season and was 10-7 in Cassell last season ... Tech was 11-7 in the 2011-12 season and was 12-4 in Cassell the season before, the 50th year for the arena ... The win over Florida State on Jan. 8, 2011, was the 500th victory in the building ... The win over FSU in 2008 marked the Hokies' 600th game played in Cassell Coliseum ... Tech defeated Rhode Island, 86-63, on Nov. 20, 2002, in its 500th game in the arena ... Tech has had just one break-even home season and one losing season in Cassell Coliseum ... The 17 victories for the Hokies at home in the 2009-10 season set a new Cassell Coliseum and school record ... Including all home games, the Hokies are 836-319 (.724).

## That's A Lot in A Little

The win over VMI was the final game in a stretch that saw the Hokies open the season with four games in the first nine days of the regular season.

## Staying Close to Home Early

The Hokies played their first four games, and seven of their first nine games, in the friendly confines of Cassell Coliseum ... Last weekend's games in the Coaches Vs. Cancer Classic in the Barclays Center in Brooklyn were the first road game of the season ... Tech did not play a true road game until Dec. 8, when it defeated defending champion Miami, 61-60, in overtime in the BankUnited Center ... The Hokies will not play a true non-conference "road" game this season.

#### 300 and Counting

The Hokies have hit at least one three-pointer in every game since joining the ACC in the 2004-05 season ... Tech has now hit a three in 345 consecutive games, the most in school history ... Since the three-point arc was added to college basketball for the 1986-87 season, the Hokies have hit at least one three in all but three games ... The last time that the Hokies did not record a three-point field goal in a game was at Providence on Feb. 1, 2003.

## **Points for Pondering**

Led VT in Scoring: Eddie (8), Smith (2), Emelogu (2)

Double Figure Scoring Games: Eddie (11),

Smith (6), Emelogu (6), Wilson (3), Barksdale
(3), Wood (2), Raines (1), Thompson (1),

Johnston (1), van Zegeren (1)

40-point Games: none

30-39-point Games: Eddie (1)

**20-29-point Games:** Eddie (3), Smith (2), Emeleogu (1)

**Led VT in Rebounding:** Eddie (4), Wood (3), van Zegeren (3), Barksdale (2), Thompson (2), Emeloqu (1), Beyer (1)

**Double Figure Rebounding Games:** Eddie (3), Thompson (1), Barksdale (1), van Zegeren (1) **Led VT in Assists:** Wilson (10), Smith (3), Eddie (1)

Double Figure Assist Games: Wilson (1)
Double-Doubles: Eddie (3), Thompson (1),
Barksdale (1)

Most Points in a Half: 61 (2nd vs. VMI)

Fewest Points in a Half: 22 (1st vs. VCU)

Most Points Allowed in a Half: 59 (2nd vs. VMI)

Fewest Points Allowed in a Half: 17 (1st vs.

Largest Lead: 25 pts. (81-56 vs. Radford)
Largest Deficit: 34 pts. (47-81, vs. VCU)
Largest Margin of Victory: 25 pts. (81-56 vs.

**Largest Margin of Defeat:** 30 pts. (52-82 vs. VCU)

**Largest Deficit Overcome in a Victory:** 17 pts. (12-29, vs. WVU)

**Largest Lead Lost in a Loss:** 10 pts. (26-16 vs. Seton Hall)

Largest Halftime Lead: 20 pts. (38-18 vs. WCU & 48-28 vs. Radford)

Largest Halftime Deficit: 20 pts. (22-42 vs. VCU) Average Margin of Victory: 14.4 ppv Average Margin of Defeat: 12.8 ppd Average Margin: +4.5 ppg

\* - Includes ties

## The Floor General

The Hokies are starting **Devin Wilson** at point guard this season and the freshman has made a solid debut ... Wilson played 34 minutes and scored four points, had four rebounds and three assists, while committing just three turnovers in the loss to USC Upstate... It marked the first time the Hokies had started a freshman at the point in a season-opener since Nov. 9, 2007, when Hank Thorns got the start against Elon in the first game of the 2007-08 season (That's correct, Malcolm Delaney came off the bench in that, his first collegiate game) ... In the win over West Virginia, Wilson scored 16 points and handed out four assists ... He also made all eight of his free throw attempts ... He scored 13 points, had five rebounds and four assists in the win over VMI and had 11 points and eight assists in the win over Winthrop, playing a career-high 37 minutes ... Wilson leads the team in assists, steals and minutes played so far this season.

## Where to Find It

Many Virginia Tech men's basketball facts are available on hokiesports.com ... Below is a listing of URLs that may be helpful to the media.

#### The Last Time:

http://www.hokiesports.com/lasttime.html

## Tech's all-time games against ranked opponents:

http://www.hokiesports.com/mbasketball/rankedopp.html

## **Opponent History:**

http://www.hokiesports.com/mbasketball/opponents.html

#### **Past Schedules:**

http://www.hokiesports.com/mbasketball/pastschedules.html

#### All-time overtime games:

http://www.hokiesports.com/lasttime.html go to men's basketball and toggle the "Show Only OT Games" button

The Last Time page is customizable to search a wide range of topics.

Player bio pages have career highs, multiple splits and career game-by-game stats.

## **Virginia Tech Media Policies**

Virginia Tech will adhere to the following media practices on the road this season ... Immediately following each Virginia Tech men's basketball road game, head coach James Johnson will address the team in the locker room ... After a 5-10 minute period, he will leave the locker room to do his radio interviews ... At this time, 3-4 Virginia Tech players will be available in the hall outside the team locker room, or in an area designated by the host SID ... This area will NOT be the post-game interview room ... This will be the only availability for Virgina Tech players post-game ... Following Coach Johnson's radio obligations, he will proceed directly to the postgame interview room and make his post-game remarks to the media there ... Players will not be available in the locker room area following Coach Johnson's post-game interviews.

## **Our Name, Please**

When referring to Virginia Tech, we ask that you please leave it at that - Virginia Tech ... Virginia Tech University is not now and never has been a name for the school ... The official name of the university is Virginia Polytechnic Institute and State University ... "Vah Tech", VPI, VPI&SU, VPI and SU and Va. Tech are also not recognized names and should not be used ... VT is acceptable as a shortended, agate form ... When referring to the school by its nickname, please use "Hokies" ... Your help in these matters is appreciated.

## **Virginia Tech Athletics Communications**

## ON THE INTERNET

## www.hokiesports.com

The official Web site of Virginia Tech athletics provides media and fans with schedules, results, rosters, bios, statistics, general releases and game notes on the Hokies.

The Gameday section has live stats, radio and television coverage information and other pertinent information. This section is for home games only.

## hokiesports.com/media

A media-only Web site is designed to make the media's job easier. Here you will find highresolution, color mug shots of every Hokie basketball player and coach available to download. Please contact the Athletics Communications Office for access to this media-only site.

#### Twitter

Follow the Hokies on Twitter @VT\_MBBall.

#### Instagram

Follow the Hokies on Instagram @vthokiembb.

#### www.theacc.com

Updated standings, results, schedules, statistics and notes are posted each week during the season.

## What is a Hokie?

That's the most frequently asked question regarding Virginia Tech athletics ... The answer leads all the way back to 1896 when Virginia Agricultural and Mechanical College changed its name to Virginia Polytechnic Institute ... With the change came the necessity for writing a new cheer and a contest for such a purpose was held by the student body ... Senior O.M. Stull won first prize for his "Old Hokie" yell which still is used today ... Later, when asked if "Hokie" had any special meaning, Stull explained the words he used had no hidden or symbolic meaning, but had been thought up in an effort to get attention ... Hokie soon became a nickname for all Tech teams and for those people loyal to Tech athletics.

## **How To Say It**

Cassell Coliseum	Castle
Cadarian Raines	suh-DARE-ee-un
Christian Beyer	BYE-ur
Jarell Eddie	ju-RELL
Joey van Zegeren	van ZEG-rin
Kurt Kanaskie	kuh-NAS-key
Marquis Rankin	mar-KEES
Ramon Williams	RAY-mon
Ben Emelogu	eeh-MEL-o-goo
Malik Mueller	mah-LEEK MEW-lur

## **WHO TO CONTACT**

#### **Request for Interviews**

#### Men's Basketball ACO

Bill Dyer (540) 231-8852 - office (540) 998-5906 - cell wdyer@vt.edu

## **Secondary Contact**

Rachel Perreault (540) 231-2228 - office (603) 767-6492 - cell rachelp5@vt.edu

## Requests for Photos <u>Director of Photography</u>

Dave Knachel (540) 231-1838 dknachel@vt.edu



**Bill Dyer**Associate Director of
Athletics Communications

## Rachel Perreault

Assistant Director of Athletics Communications



## **Attendance Figures**

Virginia Tech, like other ACC schools, announces total tickets distributed at home games ... That includes season tickets, individual game tickets and student tickets.

## ESPN3

Several Virginia Tech basketball games will be available via internet streaming, free of charge ... Here is a list of the games that were shown on ESPN3 and WatchESPN app.

## ESPN3 EXCLUSIVE

ESPN3 EXCLUSIVE	
Nov. 8	vs. USC Upstate
Nov. 15	vs. Western Carolina
Nov. 18	vs. VMI
Nov. 26	vs. Furman
Nov. 29	vs. Radford
Dec. 3	vs. Winthrop
Dec. 28	vs. UNC Greensboro
Dec 31	vs. MdFastern Shore

## **Law-Abiding Citizens**

Tech's win over West Virginia featured one very interesting stat line ... The Hokies did not record a steal in the game, the first time since Jan. 9, 2013 in a home loss to Boston College that Tech did not record a steal.

## **Welcoming Back Old Foes**

The Hokies welcomed back two traditional rivals to the schedule last season and will add another this season ... Tech defeated VMI, 95-80, on Nov. 15 in a rivalry that dates back to 1909 and defeated West Virginia, 87-82,in Blacksburg on Nov. 12 ... Tech and WVU first met in basketball in 1921 and have played 78 times since then ... The teams had last met in the 2003-04 season, the Hokies' last season as a member of the BIG EAST Conference ... This season, the Hokies have added Radford back to the schedule, defeating the Highlanders, 81-56, on Nov. 29 ... Although the two schools have now met only six times since first playing in 1987, the Highlanders are, geographically, the closest Division I school to Virginia Tech, sharing the New River Valley ... Last week's game with VCU was the first meeting between the two schools since the 1994-95 season.

## **Big Green Things**

Erick Green was the 2013 ACC Player of the Year, in a vote of the Atlantic Coast Sports Media Association ... Green received 38 of the 76 votes cast ... Green became the first Virginia Tech player ever to win the award and the first Hokie since Bimbo Coles in 1988 in the Metro Conference to win a conference Player of the Year Award ... Green joins Coles and Dell Curry (Metro, 1986) to earn a conference player of the Year Award ... He was second ACC Player of the Year from a bottom half of the league team (the late Len Bias from Maryland in 1986) ... He was named First Team All-ACC by the Atlantic Coast Sports Media Association ... Green joined Mason Plumlee of Duke, Shane Larkin of Miami, Joe Harris of Virginia and Richard Howell of NC State on the first team ... He is the third Hokie to earn first team honors in the ACC, joining Zabian Dowdell in 2007 and Malcolm Delaney in 2010 and 2011 ... Green was the first Hokie ever to lead the nation in scoring ... He became just the second ACC player to earn that honor, following South Carolina's Grady Wallace, who led the nation in scoring (31.2 ppg) in the 1956-57 season ... Green is just the second Hokie to lead the ACC in scoring ... Malcolm Delaney averaged 20.2 ppg in the 2010 season.

Hokies in ACC Stats					
INDIVIDUALS TEAM					
	All	ACC		All	ACC
Scoring			Scoring Offense	7th	
Jarell Eddie	5th		Scoring Defense	12th	
Adam Smith	18th		Scoring Margin	12th	
Rebounding			Free Throw Percentage	8th	
Jarell Eddie	T 13th		Field Goal Percentages	11th	
Assists			Field Goal % Defense	4th	
Devin Wilson	3rd		3-pt. FG Percentage	1st	
3-pt. FG Percentage	2.1		3-pt. FG% Defense	5th	
Jarell Eddie Adam Smith	2nd 7th		Rebounding Offense	2nd	
71001110111111	/tn		Rebounding Defense	14th	
<b>3-pt. FG Made</b> Jarell Eddie	1st		Rebounding Margin	7th	
Adam Smith	T 7th		Blocked Shots	2nd	
Blocked Shots	1701		Assists	11th	
Joey van Zegeren	3rd		Steals	15th	
Defensive Rebounds	5.0		Turnover Margin	15th	
Jarell Eddie	4th		Assist/TO Ratio	12th	
			Offensive Rebounds	12th	
			Defensive Rebounds	1st	
			Defensive Rebound Percentage	7th	
			Offensive Rebound Percentage	12th	
			Three-Pointers Made	12tii	
thru games of Dec. 18, 2013					

## **Tech Talk Live**

**Tech Talk LIVE!**, Presented by Geico is broadcast every Monday night at Bull & Bones Brewhaus and Grill at the First and Main complex in Blacksburg.

The radio program airs from 7-8 p.m. in front of a live audience, and can be heard on Virginia Tech IMG Sports Network radio affiliates throughout the region and on-line through Hokies All-Access.

Coach **James Johnson** appears on the program. Fans are encouraged to attend and can submit a question or comment via hokiesports. com



Jarell Eddie's streak of 14 consecutive games scoring in double-figures is tops among ACC players.

## **Radio Network**

Abingdon	WFHG-FM	92.7 FM
Blacksburg	WBRW-FM	105.3 FM
Blackstone	WBBC-FM	93.5 FM
Bluefield, WV	WKOY-FM	100.9 FM
Bristol	WFHG-AM	980 AM
Charlottesville	WKAV-AM	1400 AM
Clifton Forge	WJVR-FM	101.9 FM
Clincho	WDIC-AM	1430 AM
Clintwood	WDIC-FM	92.1 FM
Danville/Chatham/Gretna		106.3 FM
Galax	WWWJ-AM	1360 AM
Gate City	WGAT-AM	1050 AM
Harrisonburg	WSIG-FM	96.9 FM
Jacksonville, N.C	WAVQ-AM	1400 AM
Lebanon	WLRV-AM	1380 AM
Luray	WMXH-FM	105.7 FM
Lynchburg	WLNI-FM	105.9 FM
Marion	WOLD-FM	102.5 FM
Martinsville	WMVA-AM	1450 AM
Morningside, Md		1580 AM
New Bern, N.C	WWNB-AM	1490 AM
New Bern, NC	WWNB-FM	103.9 FM
Norfolk	WNIS-AM	790 AM
Richmond	WRNL-AM	910 AM
Richmond		*1140 AM
Roanoke	WSNV-FM	93.5 FM
Staunton	WTON-AM	1240 AM
Tazewell	WKOY-FM	100.9 FM
Warsaw	WNNT-FM	107.5 FM
Warsaw		690 AM
Washington, DC	WJFK-FM	106.7 FM
White Stone		104.9 FM
Winchester		1400 AM
Wytheville	WXBX-FM	95.3 FM
* Station will carry pight age	mes only	

\* Station will carry night games only

## **On This Date**

Virginia Tech is 15-6 all-time in games played on Dec. 28 ... Tech won its last game on this date, an 84-59 win vs. Hofstra in the Aeropostale Holiday Festival in Madison Square Garden in 2007 ... Tech is1-1 in home games on this date ... The Hokies have never played UNC Greensboro on this date and are 1-0 against schools from North Carolina on this date ... Tech is 443-408 all-time on Saturdays and are 0-3 in Saturday games this season.

## **VT vs. The Conferences**

ACC REGULAR SEASON	. 1-0
Atlantic 10 (VCU)	0-1
Atlantic Sun (USC Upstate)	0-1
Big 12 (West Virginia)	1-0
Big East (Seton Hall)	0-1
Big South (VMI, Radford, Winthrop)	3-0
Big Ten (Michigan State)	0-1
MEAC (UMES)	0-0
Southern (WCU, UNCG, Furman)	2-0
Total	. 7-4

## **Coming Next Year**

Virginia Tech has announced the signing of three players to national letters of intent ... Justin Bibbs, a 6-5, 205 lbs., guard from Dayton, Ohio, Jalen Hudson, a 6-5, 190 lbs. guard from Akron, Ohio and T.J. Lang, a 6-7, 190 lbs., wing from Mobile, Ala., all signed with the Hokies on Nov. 13 and will join the program in the fall of 2014.

Devin Wilson's 11 asssists vs. Furman is tied for the most by an ACC player this season

Jarell Eddie has scored in double figures in all 11 games thus far this season.

## **Compare & Contrast**

V I		UNCG
75.3	Points	73.5
70.7	Points Allowed	75.4
44.7%	FG%	46.0%
38.3%	FG% Defense	44.9%
44.0%	3FG%	37.1%
31.9%	3FG% Defense	33.7%
69.6%	FT%	67.2%
42.0	Rebounds	37.2
+6.5	Rebound Margin	+3.8
12.9	Assists	13.8
14.8	Turnovers	14.8
3.1	Steals	5.5
6.3	Blocks	1.8

## **Career Free Throw Percentage**

Here is where **Jarell Eddie** stands on the list of career free throw percentage at Virginia Tech.

## **Career Free Throw Percentage**

٥.	Juleil Ludie (2010-present)	.015
5	Jarell Eddie (2010-present)	813
4.	Eddie Lucas (1997-99)	.817
	Howard Pardue (1961-64)	
	Phil Thieneman (1974-77)	
	Malcom Delaney (2007-11)	
1	Malcom Delaney (2007-11)	2/15

## **Career Scoring**

Here is where **Jarell Eddie** stands as he nears the list of 1,000-point scorers at Virginia Tech.

## **Career Scoring**

Jarell Eddie (2010-present)976
43. Shawn Good (1996-98)1,008
42. Craig Lieder (1971-74)1,034
41. Chris Ellis (1966-69) 1,050
40. Russell Davis (1974-76) 1,052

Virginia Tech leads the ACC and the nation in three-point field goal percentage.

## 2013-14 Starters

Wilson, Smith, Eddie, Wood, Raines	.3-2
Wilson, Smith, Eddie, Barksdale, Raines	1-1
Wilson, Smith, Eddie, Barksdale, van Zegeren	1-0
Wilson, Johnston, Eddie, Barksdale, van Zegeren	1-0
Wilson, Johnston, Eddie, Wood, van Zegeren	
Wilson, Emelogu, Eddie, Wood, van Zegeren	.0-1

#### Lots of New Faces

The Hokies welcome a wealth of new players to this year's team ... Freshmen **Devin Wilson**, **Ben Emelogu**, **Malik Mueller**, **Trevor Thompson** and **Maurice Kirby** have begun their Tech careers, as has redshirt sophomore **Adam Smith**, who sat out last season after transfering from UNC Wilmington ... On the bench, Tech welcomes new Director of Men's Basketball Operations **Rob Harris** and video coordinator **Kenny Brown**.

## Win 10

With Virginia Tech's win over Clemson last season, it marked the 10th straight season that the Hokies had won at least 10 home games ... Tech's longest streak of 10-or-more home victories is 11 consecutive seasons, from 1975-76 through the 1985-86 season ... Tech was 10-7 in Cassell Coliseum last year ... Tech is 6-1 in Cassell Coliseum this season.

## They Were the Champions, My Friend

On the weekend on Oct. 26, 2013, Virginia Tech welcomed the 1973 NIT Champion basketball team back to campus for their 40th reunion ... That team, coached by Don DeVoe, defeated New Mexico, Fairfield, Alabama and Notre Dame in Madison Square Garden to capture the school's first-ever NIT title ... Tech downed the Irish, 92-91 in overtime in the championship game ... Bobby Stevens hits a jumper at the buzzer to claim the win.

## **November Wins**

The Hokies were 6-0 in games played in the month of November last year, marking the most wins by a Tech team in November ... The previous high was five wins in both the 2011-12 season and the 2005-06 season ... A disclaimer should be added, noting that the allowable start of the basketball season was moved up beginning with the 2004-05 season ... Prior to that, schedules could not begin before Thanksgiving weekend ... The Hokies had eight games scheduled in November this season and were 5-3 in November games in 2013.

## **Five Doubles is Rare**

When Marshall Wood recorded his first career double-double in the overtime loss at NC State last season, he became the fifth Hokie to record a double-double during that season (and the fourth to record his first career double-double last season) ... That was the first season since at least the 1989-90 season that five Hokies have recorded double-doubles in the same season ... Nine games into this season, three Hokies, Trevor Thompson, Jarell Eddie and C.J. Barksdale, have recorded double-doubles for the Hokies.

## The Last Time That...

Tech scored 100 points and won: 105-92, vs. VMI, 11-18-13

Tech scored 100 points and lost: 100-104 2OT vs. Maryland, 2-27-10

Tech played in overtime: 61-60, OT, at Miami, 12-8-13

Tech played in consecutive overtime games: 75-74 at Clemson, 2-8-06 & 77-81 at Virginia, 2-11-06

Tech played 2 OT: 100-104, 2OT vs. Maryland, 2-27-10

Tech played 3 OT: 86-90 at WVU, 2-2-83

Tech scored 100+ points: 105-92, vs. VMI, 11-18-13 Tech scored 90-99 points: 95-79, vs. lowa, 11-27-12 Tech scored 80-89 points: 81-63, vs. Winthrop, 12-3-13 Tech scored 70-79 points: 75-54, vs. Furman, 11-26-13 Tech scored 60-69 points: 61-60, OT, at Miami, 12-8-13 Tech scored 50-59 points: 52-82, vs. VCU, 12-21-13 Tech scored 40-49 points: 47-48 at Florida State, 2-16-12

Tech scored 30-39 points: 33-43 at East Carolina, 1966-67 season Tech scored 20-29 points: 27-40 at McGuire Gen., 1945-46 season Tech scored 10-19 points: 16-45 at Virginia, 1938-1939 season Tech scored less than 10 points: 7-31 at W&L, 1922-1923 season Tech allowed 100+ points: 100-104, 20T vs. Maryland, 2-27-10 Tech allowed 90-99 points: 77-96, vs. Michigan State, 11-22-13

Tech allowed 80-89 points: 52-82, vs. VCU, 12-21-13 Tech allowed 70-79 points: 58-76, at Miami, 2-27-13 Tech allowed 60-69 points: 61-60, OT, at Miami, 12-8-13 Tech allowed 50-59 points: 81-56, vs. Radford, 11-29-13

Tech allowed 40-49 points: 70-49, vs. Mississippi Valley State, 12-10-12

Tech allowed 30-39 points: 99-34, vs. Mount St. Mary's, 1-2-11

Tech allowed 20-29 points: 31-25 vs. Richmond, 2-1-46

Tech allowed 10-19 points: 60-19 vs. Lynchburg College, 1-9-46 Tech allowed less than 10 points: 28-9 vs. Hampden-Sydney, 1-17-23

Largest margin of victory: 83 points vs. Randolph Macon Academy, 87-4, 1-10-11 Largest margin of victory in an ACC game: 29 points vs. Wake Forest, 94-65, 1-15-11

Two Tech players recorded double-doubles in a game: C.J. Barksdale (14 pts./10 rebs.) & Jarell Eddie (13 pts./10 rebs.) vs. Radford, 11-29-13

Two Tech players recorded double-doubles in consecutive games: vs. UNC, ACC Tournament, 3-13-09 and vs. Duquesne, NIT, 3-18-09

Tech player had five or more steals: Manny Atkins (5) vs. Mount St. Mary's, 1-2-11

Tech player had 10 or more assists in a game: Devin Wilson (11) vs. Furman, 11-26-13

Tech player had 20 or more rebounds in a game: Jeff Allen (21) vs. Longwood, 12-14-08


Two Tech players had double figures in rebounds: C.J. Barksdale 10 rebs.) & Jarell Eddie (10 rebs.) vs. Radford, 11-29-13

Two Tech players had five or more assists: Devin Wislon (5) & Adam Smith (5) vs. Michigan State, 11-22-13

Two Tech players scored 20 or more points: Adam Smith (27 points) & Jarell Eddie (23 points) vs. Michigan State, 11-22-13

Two Tech players scored 20 or more points in consecutive games: Erick Green & Jarell Eddie 11-19-12 & 11-23-12

Tech freshman scored 20 or more points in a game: 22, Ben Emelogu, 87-82, vs. West Virginia, 11-12-13



	virgini	a Tech Strea	aks	
	Total	Home	Road	Neutral
Overall	Lost 1	Won 6	Won 1	Lost 6
ACC*	Won 1	Won 2	Won 1	
Non-Conference	Lost 1	Won 6	Lost 1	Lost 6

Jarell Eddie leads the ACC in three-point field goal percentage this season.

Longest winning streak this season 4, 11-26/12-8 2, 11/22-11/23 Longest losing streak this season

## The Last Time That...

Two Tech freshmen scored in double figures in a game: Ben Emelogu (19 pts.) & Devin Wilson (13 pts.) vs. VMI, 11-18-13

Tech player scored 30-39 points in a game: 34, Jarell Eddie vs. Winthrop, 12-3-13

Tech player scored 40-49 points in a game: 41, Dorenzo Hudson vs. Seton Hall, 1-2-10

Tech player scored 50+ points in a game: 51, Bimbo Coles vs. Southern Miss., 2-6-88

Tech defeated a ranked opponent on the road: 80-77 at No. 12/13 Clemson, 2-25-09

Tech defeated a ranked opponent at home: 81-71, vs. No. 15/17 Oklahoma State, 12-1-12

Tech defeated a ranked opponent on a neutral court: 72-64, vs. No. 21 Virginia, 12-28-95, Roanoke Civic Center

Tech player had consecutive double-doubles: Jarell Eddie, 11-26-13 & 11-29-13

Tech player had seven consecutive double-doubles: Jeff Allen, 1-25-11, 1-30-11, 2-2-11, 2-5-11, 2-13-11, 2-15-11 & 2-19-11

Tech held opponent without a double-figure scorer: 65-47 vs. Miami, ACC Tournament, 3-12-09

Tech had five players score in double figures: 75-54, vs. Furman, 11-26-13

Tech had six players score in double figures: vs. Wake Forest, 1-15-11

Tech did not make a three-point field goal: at Providence, 2-1-03

Tech's opponent did not make a three-point field goal: at NC State, 2-10-10

Tech did not shoot a free throw in the first half: at Miami, 12-8-13

Tech did not shoot a free throw in the second half: vs. Virginia, 12-5-10

Tech allowed a triple-double: Iman Shumpert (22 pts., 12 rebs., 11 assists), at Georgia Tech, 1-25-11

Tech held an opponent under 10 points in a half: 9 points, vs. Eastern Michigan, 12-22-11

Tech held an opponent under 20 points in a half: 17 pts., vs. Furman, 11-26-13

Tech had double-figures in blocked shots: 13, 87-82, vs. West Virginia, 11-12-13

Tech came back from a double-figure deficit to win: 13 pts. (37-24), at Miami, 12-8-13

Tech led by 20-or-more points at half time of a game: 20 pts., 38-18, vs. WCU, 11-15-13



## **Beecher Joins the Hall**

Former Virginia Tech men's basketball player Bobby Beecher was inducted into the Virginia Tech Sports Hall of Fame on Nov. 5 ... As a senior, Beecher averaged 14.3 points and 7.9 rebounds to finish his Tech career eighth in scoring (1,548 pts.) and sixth in rebounds (797) ... He played in 128 of 129 games as a Hokie, starting 126. Currently, he still ranks third all-time at Tech in blocked shots (170) and stands in the top 10 in career rebounds, field goals made (640) and free-throw percentage (.807). He is 16th all-time in scoring ... Beecher, who was selected in the fourth round of the 1986 NBA Draft by the Sacramento Kings, earned his Tech degree in human services with an emphasis in family and child development ... Beecher was joined in the 2013 Class by MLB pitcher Joe Saunders, softball's Clarisa Crowell, PGA Tour member Johnson Wagner, VT tennis great Jimmy Milley and former NFL player John Engelberger.

## **What's Next**

The Hokies continue this homestand on New Year's Eve in Cassell Coliseum against Maryland-Eastern Shore ... The game will tip-off at 4 p.m. and will be shown on ESPN3.

## **Freshman Points**

Since 1999, Virginia Tech freshmen have scored 20-or-more points in a game 16 times ... Here is a list of the top five performances on that list.

- 29 A.D. Vassallo at Wake Forest, 1-28-06
- 24 Brian Chase vs. La Salle, 3-1-00
- 23 Brian Chase at Rhode Island, 2-12-00
- Brian Chase vs. Auburn, 12-21-99 (San Juan)Ben Emelogu vs. West Virginia, 11-12-13

## In the Cassell in the ACC

Virginia Tech is 116-42 in Cassell Coliseum as a member of the ACC ... Here is a year-by-year breakdown.

	Regular	Post	Overall
2004-05	12-3	1-0	13-3
2005-06	10-7	0-0	10-7
2006-07	13-2	0-0	13-2
2007-08	12-2	2-1	14-3
2008-09	9-5	1-1	10-6
2009-10	15-1	2-1	17-2
2010-11	11-3	1-1	12-4
2011-12	11-7		11-7
2012-13	10-7		10-7
2013-14	6-1		6-1
Totals	109-38	7-4	116-42

## **VT App**

Virginia Tech basketball game broadcasts can be heard throughout the mid-Atlantic region on a network of radio stations and on SiriusXM Satellite radio ... Fans can also follow the action of the Virginia Tech IMG Sports Network on their iPhone, Android and BlackBerry devices ... The official mobile application of Virginia Tech athletics, HokiesXtra, offers easy and instant access to up-to-the-minute news, scores, live game playby-play, stats, schedules and rosters, streaming audio and more.

The free mobile application will include access to the following features:

HEADLINES
LIVE GAME SCORING
SCHEDULES AND SCORES
LIVE SCORING UPDATES
PLAY-BY-PLAY COVERAGE
PLAYER AND TEAM STATS
BOX SCORE
ON-DEMAND VIDEO
(SUBJECT TO VIDEO AVAILABILITY)

ROSTERS IN-APP ALERT SYSTEM SHARING VIA EMAIL AND FACEBOOK

## **Head Coach James Johnson**



James Johnson is in his second season as Virginia Tech's head men's basketball coach. Johnson's up-tempo style of offense energized the Hokie fan base in his first season and, with a fresh infusion of talent for the 2013-14 season, Tech will see a more pressure-oriented defense.

During Johnson's first season, senior guard Erick Green became the first Hokie ever to be named the Atlantic Coast Conference Player of the Year and to lead the nation in scoring. Johnson and the Hokies defeated No. 15 Oklahoma State in December in Cassell Coliseum, earning the new coach a victory in his first-ever game against a nationally-ranked team.

Just as important, two Hokies, Jarell Eddie and Christian Beyer were named to the All-ACC Academic team. Johnson has renewed a pledge to better involve the program into the daily life of the Virginia Tech campus and the New River Valley community. In the past year, the program became a part of the Christmas Store, Special Olympics and other activities and charities in the area.

No stranger to the Hokie Nation, Johnson spent the previous five seasons on the men's basketball staff at Virginia Tech. He was an assistant coach from 2007-2011 before being promoted to associate head coach prior to last season. He had accepted an assistant coaches' position at Clemson on April 13 of this year, but returns to Blacksburg to take over the reins of the men's basketball program. Director of Athletics Jim Weaver named Johnson to the position on May 1, 2012.

"I am pleased with Coach Johnson's first year as head coach," Weaver said. "He has surrounded himself with an excellent staff who cares about the players and their development in both the classroom and the basketball court."


Johnson joined the Hokies following two seasons as an assistant at George Mason. While at Mason, he focused on organizing the team's defensive efforts in practice and games. The Patriots were a combined 45-23 in his two seasons and advanced to the 2006 NCAA Final Four. Before GMU, Johnson spent two seasons as an assistant coach at Penn State. He was the recruitment coordinator for the Nittany Lions. Prior to Penn State, Johnson had a one-year stint as an assistant at the College of Charleston and he spent two years as an assistant at Elon.

"Virginia Tech and the Hokie Nation have a special place in my heart and I am blessed and excited for the opportunity to become the head basketball coach," Johnson said at the time of his hiring. "I look forward to working with a great group of young men and moving forward with this program."

Johnson, a native of Powhatan, Va.,



James Johnson is in his second season as the head coach of the Hokies.



was a four-year player and three-year starter at Ferrum College. A three-time Defensive Player of the Year, he helped guide his team to two conference championships and a berth in the NCAA Division III Tournament. He was also voted his team's Most Valuable Player in 1993. In 2001, Johnson was selected as one of the Top 10 players in Ferrum basketball history. In September of 2009, Johnson was elected into the Ferrum College Athletic Hall of Fame.

After graduating from Ferrum with a bachelor of science in psychology in 1993, he immediately stepped into the coaching ranks at his alma mater and served as an assistant for two seasons. Johnson helped guide the Panthers to a regular-season conference title. In 1995, Johnson moved on to Longwood College as an assistant and then spent one year at Hargrave Military Academy, where he worked with the post-graduate team. In 1997, he began a three-year run as an assistant at Old Dominion. Johnson is a member of the Black Coaches Association (BCA) and the National Association of Basketball Coaches (NABC). In March 2001, Rivals. com named Johnson one of the Top 20 Assistant Coaches at Mid-Major Division I Schools. He was a squad leader in the Army National Guard from 1989-91.

## CADARIAN RAINES

R-SENIOR • FORWARD • 6-9 • 238 PETERSBURG, VA. • PETERSBURG



## **SEASON STATISTICS**

Opponent	Min	FG-A-%	3FG-A-%	FT-A-%	O-D-T	Α	TO	Blk	Stl	Pts
- USC UPSTATE #	26	7-10700	0-0000	3-4750	0-4-4	1	1	0	1	17
- WEST VIRGINIA	16	1-2500	0-0000	2-2-1.000	1-3-4	0	3	5	0	4
- WESTERN CAROLINA #	21	1-3333	0-0000	3-5600	3-4-7	2	0	0	3	5
- VMI	21	3-3-1.000	0-0000	3-4750	4-1-5	2	3	2	0	9
- No. 1 Michigan State #	12	0-5000	0-0000	0-0000	1-1-2	0	1	0	0	0
- Seton Hall #	18	2-3667	0-0000	0-0000	1-3-4	0	2	0	0	4
- FURMAN	3	0-0000	0-0000	0-0000	0-1-1	0	0	0	0	0
RADFORD		DNP								
WINTHROP	15	3-4750	0-0000	2-2-1.000	2-2-4	1	0	2	0	8
Miami *	11	0-1000	0-0000	0-0000	0-1-1	0	0	0	0	0
Virginia Commonwealth	٨	DNP								
UNCG										

MAYLAND-EASTERN SHORE

SYRACUSE \*

BOSTON COLLEGE \* CLEMSON \*

Notre Dame 3 WAKE FOREST \*

Virginia \*

Boston College \* MARYLAND \*

Florida State \*

Pittsburg \* MIAMI \*

VIRGINIA \*

NC STATE \*

Duke NORTH CAROLINA \*

Marvland <sup>1</sup>

Georgia Tech \*

## 2013-2014 NOTES

Has played in nine games, making seven starts ... Scored a career-high 17 points in the season opener against USC Upstate ... Matched a career high with five blocks in the win over West Virginia ... Had three steals and seven rebounds against Western Carolina ... Scored nine points and grabbed nine rebounds against VMI ... Scored four points and grabbed four rebounds against Seton Hall ... Put up eight points in 15 minutes of action against Winthrop.

## SEASON/CAREER GAME HIGHS

POINTS

17 vs USC Upstate (11/9/13) Season 17 vs USC Upstate (11/9/13) Career 16 at Duke (2/25/12) **ACC** 

**MINUTES PLAYED** 

Season 26 vs. USC Upstate (11/9/13) Career 41 at North Carolina (2/2/13) ACC 41 at North Carolina (2/2/13)

**FIELD GOALS MADE** 

7 vs USC Upstate (11/9/13) Season Career 7, 3x, last vs USC Upstate (11/9/13) 7 at Duke (2/25/12), vs MD (2/7/13)

**FIELD GOAL ATTEMPTS** 

Season 10 vs USC Upstate (11/9/13) Career 13 vs Maryland (2/7/13) 13 vs Maryland (2/7/13)

**3-PT FIELD GOALS MADE** 

N/A Season Career N/A ACC N/A

**3-PT FIELD GOAL ATTEMPTS** 

N/A Season N/A Career ACC N/A

**FREE THROWS MADE** 

3, 3x, last vs VMI (11/18/13) Season 5 vs GT (2/18/12), vs Iowa (11/27/12) Career 5 vs Georgia Tech (2/18/12)

FREE THROW ATTEMPTS

5 vs. Western Carolina (11/15/13) Season Career 8 vs Georgia Tech (2/18/12) ACC 8 vs Georgia Tech (2/18/12)

**REBOUNDS** 

Season 7 vs. Western Carolina (11/15/13) 13 at MD (1/5/13), vs WF (1/19/13) 13 at MD (1/5/13), vs WF (1/19/13) Career ACC

**ASSISTS** 

Season 2 vs. WCU (11/15/13), vs VMI (11/18/13) 3 vs Wake Forest (1/19/13) Career 3 vs Wake Forest (1/19/13)

**BLOCKS** 

Season 5 vs USC Upstate (11/9/13) Career 5, 3x, vs USC Upstate (11/9/13) ACC 5 vs Maryland (2/7/13)

**STEALS** 

3 vs. Western Carolina (11/15/13) Season Career 3 at URI (12/7/11), vs. WCU (11/15/13) ACC 2, 3x, last vs Miami (1/30/13)



	CAREER STATISTICS													
Year GP-GS Min-Avg. FGM-FGA-Pct. 3FG-FGA-Pct. FTM-FTA-Pct. OffDef. Reb-Avg. A-TO Blk Stl														
09-10	21-0	165-7.9	12-34353	0-0000	7-14500	20-17	37-1.8	3-6	16	4	31-1.5			
10-11	4-0	21-5.3	1-4250	0-0000	0-0000	1-1	2-0.5	0-0	1	0	2-0.5			
11-12	33-9	620-18.8	83-161516	0-0000	29-56518	63-67	130-3.9	13-25	25	23	195-5.9			
12-13	32-30	790-24.7	94-195482	0-0000	23-53434	88-116	204-6.4	18-36	34	13	211-6.6			
13-14	9-7	143-15.9	17-31548	0-0000	13-17765	12-20	32-3.6	6-10	9	4	47-5.2			
Career	99-46	1739-17.6	207-425487	0-0000	72-140514	184-221	405-4.1	40-77	85	44	486-4.9			

<sup>\*-</sup> ACC games; # - Coaches vs. Cancer Classic; ^-Governor's Holiday Hoops Classic.

## **JARELL EDDIE**

SENIOR • FORWARD • 6-7 • 209 CHARLOTTE, N.C. • THE CANNON SCHOOL



## **SEASON STATISTICS**

Opponent	Min	FG-A-%	3FG-A-%	FT-A-%	O-D-T	Α	TO	Blk	Stl	Pts
-USC UPSTATE #	35	6-21286	2-9222	4-5800	0-7-7	1	2	0	1	18
-WEST VIRGINIA	23	3-8375	0-1000	4-5800	1-2-3	1	3	0	0	10
-WESTERN CAROLINA #	29	6-10600	3-5600	2-3667	1-5-6	0	0	1	0	17
-VMI	33	7-12583	5-5-1.000	2-2-1.000	2-5-7	1	2	0	0	21
-No. 1 Michigan State #	24	7-12583	6-9667	3-3-1.000	0-1-1	0	0	0	0	23
-Seton Hall #	37	6-19314	3-8375	4-58000	1-10-11	4	2	4	1	19
-FURMAN	33	6-15400	2-9222	0-0000	3-7-10	2	0	1	0	14
-RADFORD	34	5-14357	2-4500	1-1-1.000	1-9-10	2	2	1	0	13
-WINTHROP	37	13-18722	6-8750	2-2-1.000	1-6-7	2	2	0	1	34
-Miami *	43	9-23391	6-14267	0-0000	1-7-8	0	2	0	2	24
-Virginia Commonwealth	∧ 32	4-10400	4-7571	0-4000	1-0-1	4	5	0	0	12
UNCG										

MAYLAND-EASTERN SHORE

SYRACUSE \*

BOSTON COLLEGE \*

CLEMSON \*

Notre Dame

WAKE FOREST \*

Virginia \* Boston College \*

MARYLAND \*

Florida State \* Pittsburg \*

MIAMI\*

VIRGINIA \*

NC STATE \*

Duke NORTH CAROLINA \*

Marvland <sup>1</sup>

Georgia Tech \*

## 2013-2014 NOTES

Has started all 11 games ... Led the team with 18 points, also grabbing seven boards against USC Upstate ... Scored 10 points in the win over West Virginia ... Scored 17 points and brought down six rebounds against Western Carolina ... Was a perfect 5-for-5 from thre-point range, finishing the game against VMI with 21 points and seven rebounds ... Made six threes enroute to a 23-point night against Michigan State ... Posted his first double-double of the season grabbing 11 rebounds and scoring 19 points, while also adding four assists and four blocks against Seton Hall ... Made it backto-back double-doubles with 14 points and 10 boards against Furman ... Recorded 13 points and 10 rebounds in the win over Radford ... Scored 17 straight points in the first half, en-route to a 34-point performance against Winthrop ... Scored Tech's final 11 points of regulation to force overtime in Miami, finishing the game with 24 points and eight rebounds ... Earned ACC Player of the Week honors for his play at Miami ... Scored 12 points and added four assists against VCU.

## SEASON/CAREER GAME HIGHS

**POINTS** 

Season 34 vs Winthrop (12/3/13) Career 34 vs Winthrop (12/3/13) ACC 24 at Miami (12/8/13)

**MINUTES PLAYED** 

43 at Miami (12/8/13) Season Career 43 at Miami (12/8/13) ACC 43 at Miami (12/8/13)

**FIELD GOALS MADE** 

13 vs Winthrop (12/3/13) Season 13 vs Winthrop (12/3/13) Career ACC 9 vs NC State (3/14/13), at Miami (12/8/13)

**FIELD GOAL ATTEMPTS** 

23 at Miami (12/8/13) Season Career 23 at Miami (12/8/13) ACC 23 at Miami (12/8/13)

**3-PT FIELD GOALS MADE** 

6, 3x, last at Miami (12/8/13) Season 6, 3x, last at Miami (12/8/13) Career 6 at Miami (12/8/13) ACC

**3-PT FIELD GOAL ATTEMPTS** 

14 at Miami (12/8/13) Season 14 at Miami (12/8/13) Career 14 at Miami (12/8/13) ACC

**FREE THROWS MADE** 

4, 3x, last vs Seton Hall (11/23/13) Season Career 9 at UNCG (11/19/12) 7 at Clemson (1/27/13) ACC

**FREE THROW ATTEMPTS** 

5, 3x, last vs Seton Hall (11/23/13) Season Career 10 at UNCG (11/19/12 8 at Clemson (1/27/13)

**REBOUNDS** 

11 vs Seton Hall (11/23/13) Season 14 vs BYU (1/25/12) Career ACC 10 at Virginia (1/22/12)

Season 4 vs SHU (11/23/13), vs VCU (12/21/13) Career 5 vs Syracuse (11/23/11), vs BYU (1/25/12) 4 vs Georgia Tech (2/18/12)

**BLOCKS** 

4 vs Seton Hall (11/23/13) Season Career ACC 4 vs Seton Hall (11/23/13) 3 vs Georgia Tech (2/9/13)

**STEALS** 

Season Career ACC

2 at Miami (12/8/13) 3 vs Iowa (11/27/12) 2,3x, last at Miami (12/8/13)



CARLER STATISTICS													
GP-GS	Min-Avg.	FGM-FGA-Pct.	3FG-FGA-Pct.	FTM-FTA-Pct.	OffDef.	Reb-Avg.	A-TO	Blk	Stl	TP-Avg.			
27-0	295-10.9	25-68368	7-32819	22-32688	18-41	59-2.2	13-17	9	4	79-2.9			
31-30	853-27.5	91-209435	52-116448	55-64859	17-140	157-5.1	44-45	14	16	289-9.3			
32-28	970-30.3	131-331396	51-159321	80-95842	34-144	178-5.6	42-66	24	11	393-12.3			
11-11	360-32.7	72-162444	39-79494	22-30733	12-59	71-6.5	17-20	7	5	205-18.6			
103-71	2525-24.5	321-780412	151-392385	183-225813	81-386	467-4.5	118-150	54	37	976-9.5			
	27-0 31-30 32-28 11-11	27-0 295-10.9 31-30 853-27.5 32-28 970-30.3	27-0     295-10.9     25-68368       31-30     853-27.5     91-209435       32-28     970-30.3     131-331396       11-11     360-32.7     72-162444	GP-GS         Min-Avg.         FGM-FGA-Pct.         3FG-FGA-Pct.           27-0         295-10.9         25-68368         7-32819           31-30         853-27.5         91-209435         52-116448           32-28         970-30.3         131-331396         51-159321           11-11         360-32.7         72-162444         39-79494	GP-GS         Min-Avg.         FGM-FGA-Pct.         3FG-FGA-Pct.         FTM-FTA-Pct.           27-0         295-10.9         25-68368         7-32819         22-32688           31-30         853-27.5         91-209435         52-116448         55-64859           32-28         970-30.3         131-331396         51-159321         80-95842           11-11         360-32.7         72-162444         39-79494         22-30733	27-0     295-10.9     25-68368     7-32819     22-32688     18-41       31-30     853-27.5     91-209435     52-116448     55-64859     17-140       32-28     970-30.3     131-331396     51-159321     80-95842     34-144       11-11     360-32.7     72-162444     39-79494     22-30733     12-59	GP-GS         Min-Avg.         FGM-FGA-Pct.         3FG-FGA-Pct.         FTM-FTA-Pct.         OffDef.         Reb-Avg.           27-0         295-10.9         25-68368         7-32819         22-32688         18-41         59-2.2           31-30         853-27.5         91-209435         52-116448         55-64859         17-140         157-5.1           32-28         970-30.3         131-331396         51-159321         80-95842         34-144         178-5.6           11-11         360-32.7         72-162444         39-79494         22-30733         12-59         71-6.5	GP-GS         Min-Avg.         FGM-FGA-Pct.         3FG-FGA-Pct.         FTM-FTA-Pct.         OffDef.         Reb-Avg.         A-TO           27-0         295-10.9         25-68368         7-32819         22-32688         18-41         59-2.2         13-17           31-30         853-27.5         91-209435         52-116448         55-64859         17-140         157-5.1         44-45           32-28         970-30.3         131-331396         51-159321         80-95842         34-144         178-5.6         42-66           11-11         360-32.7         72-162444         39-79494         22-30733         12-59         71-6.5         17-20	GP-GS         Min-Avg.         FGM-FGA-Pct.         3FG-FGA-Pct.         FTM-FTA-Pct.         OffDef.         Reb-Avg.         A-TO         Blk           27-0         295-10.9         25-68368         7-32819         22-32688         18-41         59-2.2         13-17         9           31-30         853-27.5         91-209435         52-116448         55-64859         17-140         157-5.1         44-45         14           32-28         970-30.3         131-331396         51-159321         80-95842         34-144         178-5.6         42-66         24           11-11         360-32.7         72-162444         39-79494         22-30733         12-59         71-6.5         17-20         7	GP-GS         Min-Avg.         FGM-FGA-Pct.         3FG-FGA-Pct.         FTM-FTA-Pct.         OffDef.         Reb-Avg.         A-TO         Blk         Stl           27-0         295-10.9         25-68368         7-32819         22-32688         18-41         59-2.2         13-17         9         4           31-30         853-27.5         91-209435         52-116448         55-64859         17-140         157-5.1         44-45         14         16           32-28         970-30.3         131-331396         51-159321         80-95842         34-144         178-5.6         42-66         24         11           11-11         360-32.7         72-162444         39-79494         22-30733         12-59         71-6.5         17-20         7         5			

<sup>\*-</sup> ACC games; # - Coaches vs. Cancer Classic; ^ -Governor's Holiday Hoops Classic.

## **C.J. BARKSDALE**

Junior • Forward • 6-8 • 232 DANVILLE, VA. • HARGRAVE MIL. ACAD.



## **SEASON STATISTICS**

Opponent USC UPSTATE # WEST VIRGINIA WESTERN CAROLINA #	Min	FG-A-% DNP DNP DNP	3FG-A-%	FT-A-%	O-D-T	Α	то	Blk	Stl	Pts
VMI	26	7-12583	0-1000	2-2-1.000	1-5-6	3	2	1	0	16
No. 1 Michigan State #	21	2-5200	0-0000	4-4-1.000	3-4-7	0	0	1	0	8
-Seton Hall #	30	3-6500	0-1000	3-4750	1-4-5	0	2	1	1	9
-FURMAN	24	4-11364	0-1000	1-1-1.000	3-3-6	1	2	1	0	9
-RADFORD	26	5-10500	0-1000	4-4-1.000	5-5-10	1	0	2	1	14
-WINTHROP Miami *	30	4-7571 DNP	1-3333	4-5800	0-6-6	1	2	2	0	13
Virginia Commonwealth		1-1-1.000	0-0000	0-0000	1-0-1	0	0	0	1	2

MAYLAND-EASTERN SHORE

SYRACUSE \*

**BOSTON COLLEGE \*** 

CLEMSON \* Notre Dame \*

WAKE FOREST \*

Virginia \*

Boston College \*

MARYLAND \*

Florida State \* Pittsburg \*

MIAMI \*

VIRGINIA \*

NC STATE \*

Duke

NORTH CAROLINA \* Marvland <sup>1</sup>

Georgia Tech \*

## 2013-2014 NOTES

Has played in seven games, making four starts ... Missed the first three games of the season due to suspension ... Scored 16 points and grabbed six rebounds in his season debut against VMI ... Brought down seven rebounds and scored eight points against Michigan State ... Scored nine points and grabbed five rebounds against Seton Hall ... Grabbed six rebounds and scored nine points against Furman ... Earned first double-double of the season scoring 14 points and adding 10 rebounds in the win over Radford ... Totaled six rebounds and 13 points against Winthrop ... Missed the game at Miami due to a sprained knee ... Saw action early against VCU but suffered a sprained left ankle in the first half and did not return.

## SEASON/CAREER GAME HIGHS

POINTS

Season 16 vs VMI (11/18/13) 17 vs Florida State (2/24/13) Career ACC 17 vs Florida State (2/24/13)

**MINUTES PLAYED** 

Season 30 vs SHU(11/23), vs Winthrop (12/3/13) Career 34 vs GSU (12/15/12) ACC 33 at Georgia Tech (1/12/13)

FIELD GOALS MADE

7 vs VMI (11/18/13) Season Career 7 vs VMI (11/18/13) 6 vs Duke (2/21/13), at Miami (2/27/13)

**FIELD GOAL ATTEMPTS** 

12 vs VMI (11/18/13) Season Career 12 vs VMI (11/18/13) ACC 9 at Miami (2/27/13)

**3-PT FIELD GOALS MADE** 

1 vs Winthrop (12/3/13) Season 1 vs Winthrop (12/3/13) Career ACC

**3-PT FIELD GOAL ATTEMPTS** 

3 vs Winthrop (12/3/13) Season 3 vs Winthrop (12/3/13) Career ACC

**FREE THROWS MADE** 

4, 3x, last vs Winthrop (12/3/13) Season Career 9 vs Florida State (2/24/13) 9 vs Florida State (2/24/13) ACC

FREE THROW ATTEMPTS

5 vs Winthrop (12/3/13) Season Career 11 vs Florida State (2/24/13) ACC 11 vs Florida State (2/24/13)

**REBOUNDS** 

Season 10 vs Radford (11/29/13) Career 10, 3x, last vs Radford (11/29/13) ACC 10 at Georgia Tech (1/12/13)

**ASSISTS** 

Season 3 vs VMI (11/18/13) 3 vs VMI (11/18/13) Career 2, 3x, last vs NC State (3/14/13) ACC

**BLOCKS** 

Season 2 vs RU (11/29), vs Winthrop (12/3/13) 3 at WVU (12/8/12) Career ACC 1, 6x, last vs NC State (3/14/13)

**STEALS** 

1, 3x, last vs VCU (12/21/13) Season Career 2, 4x, last vs Clemson (3/2/13) 2 vs FSU (1/10/12), vs CU (3/2/13) ACC



		CAREER STATISTICS													
I	Year	GP-GS	Min-Avg.	FGM-FGA-Pct.	3FG-FGA-Pct.	FTM-FTA-Pct.	OffDef.	Reb-Avg.	A-TO	Blk	Stl	TP-Avg.			
I	11-12	30-1	356-11.9	30-68441	0-0000	27-36750	37-44	81-2.7	9-12	8	8	87-2.9			
l	12-13	31-30	667-21.5	69-132523	0-0000	37-48771	45-101	146-4.7	19-27	16	12	175-5.6			
l	13-14	7-4	164-23.4	26-52500	1-7143	18-20900	14-27	41-5.9	6-8	8	3	71-10.1			
I	Career	70-35	1210-17.3	125-256488	1-7143	82-104788	98-175	273-3.9	34-49	32	23	333-4.8			

<sup>\*-</sup> ACC games; # - Coaches vs. Cancer Classic; ^-Governor's Holiday Hoops Classic.

## **CHRISTIAN BEYER**



JUNIOR • FORWARD • 6-7 • 200 **NEW BERN, N.C. • NEW BERN** 

## **SEASON STATISTICS**

Opponent	Min	FG-A-%	3FG-A-%	FT-A-%	O-D-T	Α	TO	Blk	Stl	Pts
USC UPSTATE #	11	0-0000	0-0000	0-2000	2-2-4	1	1	0	0	0
WEST VIRGINIA	13	1-1-1.000	0-0000	1-2500	1-4-5	0	0	0	0	3
WESTERN CAROLINA # VMI	2	0-0000 DNP	0-0000	0-0000	0-0-0	0	0	0	0	0
No. 1 Michigan State # Seton Hall #	11	1-2500 DNP	1-2500	0-0000	1-1-2	0	0	0	0	3
FURMAN	2	0-0000	0-0000	0-0000	0-0-0	0	0	0	0	0
RADFORD	2	0-0000	0-0000	0-0000	0-0-0	0	0	0	0	0
WINTHROP	8	0-0000	0-0000	0-0000	0-1-1	1	3	0	1	0
Miami *	4	0-1000	0-0000	0-0000	0-1-1	0	0	1	0	0
Virginia Commonwealth UNCG	∧ 16	1-3333	0-1000	0-0000	3-5-8	0	2	0	0	2

MAYLAND-EASTERN SHORE

SYRACUSE \*

BOSTON COLLEGE \*

CLEMSON \*

Notre Dame 3

WAKE FOREST \* Virginia \*

Boston College \*

MARYLAND \*

Florida State \*

Pittsburg \* MIAMI\*

VIRGINIA \*

NC STATE \*

Duke NORTH CAROLINA \*

Marvland <sup>1</sup>

Georgia Tech \*

## 2013-2014 NOTES

Has played in nine games ... Saw 11 minutes of action, grabbing four rebounds in the opener against USC Upstate ... Scored three points and brought down five rebounds in the win over West Virginia ... Grabbed two rebounds and scored three points against Michigan State ... Had an assist, rebound and a steal against Winthrop ... Grabbed eight rebounds in 16 minutes against VCU.

## SEASON/CAREER GAME HIGHS

POINTS

Season 3 vs WVU (11/12/13), vs MSU (11/22/13) Career 9 vs BYU (12/19/12) ACC 6 at Maryland (1/7/13), vs BC (1/9/13)

**MINUTES PLAYED** 

16 vs VCU (12/21/13) Season 27 vs Bradley (12/22/12) Career 22 vs Boston College (1/9/13)

FIELD GOALS MADE

1, 3x, last vs VCU (12/21/13) Season 4 vs BYU (12/19/12) Career 3 at Maryland (1/7/13) ACC

**FIELD GOAL ATTEMPTS** 

3 vs VCU (12/21/13) Season 6 vs BYU (12/19/13) Career ACC 5 at Maryland (1/7/13)

**3-PT FIELD GOALS MADE** 

1 vs Michigan State (11/22/13) Season Career 1 at Clemson (1/27/13), vs MSU (11/22/13) ACC 1 at Clemson (1/27/13)

**3-PT FIELD GOAL ATTEMPTS** 

Season 2 vs Michigan State (11/22/13) 3 vs MVSU (12/10/12) Career ACC 1, 5x, last at Miami (2/27/13)

FREE THROWS MADE

1 vs West Virginia (11/12/13) Season Career 3 vs Bradley (12/22/12) ACC 2 vs Boston College (1/9/13)

**FREE THROW ATTEMPTS** 

Season 2 vs USC Upstate (11/9), vs WVU (11/12) 4 vs Bradley (12/22/12) Career ACC 2, 4x, last at Wake Forest (3/10/13)

**REBOUNDS** 

8 vs VCU (12/21/13) Season 11 vs BYU (12/19/12) Career 8 vs Boston College (1/9/13)

**ASSISTS** 

Season 1 vs USC Upstate (11/9), vs WU (12/3/13) 2 vs BYU (12/19/12), vs BC (1/9/13) Career ACC 2 vs Boston College (1/9/13)

**BLOCKS** 

Season 1 at Miami (12/8/13) 1, 4x, last at Miami (12/8/13) Career 1 vs WF (1/19/13), at Miami (12/8/13) ACC

**STEALS** 

1 vs Winthrop (12/3/13) Season 2 vs Bradley (12/22/12) Career 2 at Maryland (1/7/13) ACC



		CAREER STATISTICS													
I	Year	GP-GS	Min-Avg.	FGM-FGA-Pct.	3FG-FGA-Pct.	FTM-FTA-Pct.	OffDef.	Reb-Avg.	A-TO	Blk	Stl	TP-Avg.			
I	12-13	25-0	410-16.4	27-89303	13-55236	23-36639	24-71	95-3.8	13-22	10	3	90-3.6			
I	13-14	9-0	69-7.7	3-7429	1-3333	1-4250	7-14	21-2.3	2-6	1	1	8-0.9			
I	Career	32-0	287-9.0	18-44409	2-12167	12-20600	30-56	86-2.7	7-16	4	5	50-1.6			

<sup>\*-</sup> ACC games; # - Coaches vs. Cancer Classic; ^-Governor's Holiday Hoops Classic.

## WILL JOHNSTON

JUNIOR • GUARD • 6-3 • 185 MIDLOTHIAN, VA. • MIDLOTHIAN



## **SEASON STATISTICS**

Opponent	Min	FG-A-%	3FG-A-%	FT-A-%	O-D-T	Α	TO	Blk	Stl	Pts
USC UPSTATE #	11	2-2-1.000	2-2-1.000	0-0000	0-0-0	0	0	0	0	6
WEST VIRGINIA	3	0-0000	0-0000	0-0000	0-0-0	0	0	0	0	0
WESTERN CAROLINA #	3	0-0000	0-0000	0-0000	0-0-0	0	0	0	0	0
VMI	4	0-0000	0-0000	2-2-1.000	0-1-1	0	1	0	0	2
No. 1 Michigan State #	12	1-3333	1-3000	1-2500	1-2-3	1	0	0	0	4
Seton Hall #		DNP								
FURMAN	26	4-6667	4-6667	0-0-0	1-4-5	1	0	0	1	12
RADFORD	22	1-2500	1-1-1.000	1-2500	0-1-1	0	0	0	0	4
-WINTHROP	30	1-7143	1-7143	0-0000	0-0-0	1	0	0	0	3
-Miami *	3	0-1000	0-1000	0-0000	0-2-2	0	0	0	0	0
Virginia Commonwealth UNCG	∧ 15	1-2500	1-2500	0-0000	0-1-1	0	0	0	0	3

MAYLAND-EASTERN SHORE

SYRACUSE \*

BOSTON COLLEGE \*

CLEMSON \*

Notre Dame 3

WAKE FOREST \*

Virginia \* Boston College \*

MARYLAND \*

Florida State \* Pittsburg \*

MIAMI \*

VIRGINIA \*

NC STATE \*

Duke NORTH CAROLINA \*

Marvland <sup>1</sup>

Georgia Tech \*

## 2013-2014 NOTES

Has played in ten games, making two starts ... Scored six points against USC Upstate ... Put in two free throws and grabbed a rebound against VMI ... Scored four points and brought down three rebounds against Michigan State ... Had a career day against Furman, scoring 12 points and bringing down five rebounds ... Scored four points and grabbed a rebound against Radford ... Made the start in the win over Winthrop.

## SEASON/CAREER GAME HIGHS

12 vs Furman (11/26/13) Season Career 12 vs Furman (11/26/13) ACC 5 vs Boston College (1/9/13)

**MINUTES PLAYED** 

30 vs Winthrop (12/3/13) Season 30 vs Winthrop (12/3/13) Career 28 at Virginia (2/12/13) ACC

**FIELD GOALS MADE** 

4 vs Furman (11/26/13) Season Career 4 vs Furman (11/26/13) 2 vs BC (1/9/13), at NC State (2/16/13) ACC

**FIELD GOAL ATTEMPTS** 

7 vs Winthrop (12/3/13) Season Career 7 vs Winthrop (12/3/13) ACC 4 at NC State (2/16/13)

**3-PT FIELD GOALS MADE** 

4 vs Furman (11/26/13) Season Career 4 vs Furman (11/26/13) 2 vs GT (2/9/13), at NC State (2/16/13) ACC

**3-PT FIELD GOAL ATTEMPTS** 

Season 7 vs Winthrop (12/3/13) 7 vs Winthrop (12/3/13) ACC 5 vs Georgia Tech (2/9/13)

**FREE THROWS MADE** 

2 vs VMI (11/18/13) Season 3 at BYU (12/29/12) Career 1 vs Maryland (2/7/13)

**FREE THROW ATTEMPTS** 

2, 3x, last vs Radford (11/29/13) Season Career 4 at BYU (12/29/12) ACC 2 vs Maryland (2/7/13)

**REBOUNDS** 

5 vs Furman (11/26/13) 5 vs Furman (11/26/13) Season Career ACC 2, 3x, last at Miami (12/8/13)

**ASSISTS** 

1, 3x, last vs Winthrop (12/3/13) Season 2 vs ETSU (11/10/12) Career ACC 1, 4x, last at Virginia (2/12/13)

**BLOCKS** 

Season N/A Career N/A ACC

**STEALS** 

Season 1 vs Furman (11/26/13) Career 3 vs Florida State (2/24/13) ACC 3 vs Florida State (2/24/13)



	CAREER STATISTICS											
Year	GP-GS	Min-Avg.	FGM-FGA-Pct.	3FG-FGA-Pct.	FTM-FTA-Pct.	OffDef.	Reb-Avg.	A-TO	Blk	Stl	TP-Avg.	
11-12	4-0	8-2.0	1-3333	1-3333	0-0000	0-0	0-0.0	0-0	0	0	3-0.8	
12-13	29-4	322-11.1	18-52346	17-48354	5-11455	3-9	12-0.4	8-5	0	7	58-2.0	
13-14	10-2	129-12.9	10-23435	10-22455	4-6667	2-11	13-1.3	3-1	0	1	34-3.4	
Career	43-6	459-10.7	29-78372	28-73384	9-17529	5-20	25-0.6	11-6	0	8	95-2.2	

<sup>\*-</sup> ACC games; # - Coaches vs. Cancer Classic; ^-Governor's Holiday Hoops Classic.

## **ADAM SMITH**

#3

R-SOPHOMORE • GUARD • 6-1 • 170 JONESBORO, GA • UNC WILMINGTON



## **SEASON STATISTICS**

Opponent	Min	FG-A-%	3FG-A-%	FT-A-%	O-D-T	A	ΤO	Blk	Stl	Pts
-USC UPSTATE #	28	3-10300	1-2500	0-0000	0-3-3	3	1	0	0	/
-WEST VIRGINIA	33	7-12583	2-5200	3-3-1.000	1-3-4	1	4	0	0	19
-WESTERN CAROLINA #	29	3-12250	0-1000	0-0000	1-2-3	3	2	0	1	6
-VMI	30	4-10400	1-2500	2-4500	0-3-3	3	0	0	0	11
-No. 1 Michigan State #	28	9-19474	4-9444	5-5-1.000	0-6-6	5	3	0	1	27
-Seton Hall #	26	4-9444	3-5600	0-0000	0-3-3	1	2	0	0	11
-FURMAN	29	4-10400	3-7429	0-0000	0-1-1	3	2	0	0	11
-RADFORD	36	9-18500	2-5400	8-10800	0-4-4	5	0	0	0	28
WINTHROP		DNP								
Miami *	21	3-9333	2-6333	0-0000	0-1-1	3	0	0	0	8
Virginia Commonwealth UNCG	∧ 15	1-5200	1-3333	0-0000	1-0-1	0	2	0	0	3

MAYLAND-EASTERN SHORE

SYRACUSE \*

BOSTON COLLEGE \*

CLEMSON \*

Notre Dame \*

Notre Dame "

WAKE FOREST \* Virginia \*

Boston College \*

MARYLAND \*

Florida State \*

Pittsburg \*

MIAMI\*

VIRGINIA \* NC STATE \*

Duke

NORTH CAROLINA \*

Maryland \* Georgia Tech \*

## 2013-2014 NOTES

Has played in ten games, making eight starts ... Scored seven pounts and added three assists against USC Upstate ... Put up 19 points in the win over West Virginia ... Had six points and three assists against Western Carolina ... Had three assists and 11 points against VMI ... Led the team with 27 points, adding six boards and five assists against Michigan State ... Put up 11 points and grabbed three rebounds against Seton Hall ... Had 11 points and three assists against Furman ... Scored 28 points and added five assists in the win over Radford ... Missed the Winthrop game due to a left calf strain ... Had eight points and three assists at Miami ... Saw early action against VCU but did not return in the second half, still dealing with a calf strain.

## SEASON/CAREER GAME HIGHS

POINT

 Season
 28 vs Radford (11/29/13)

 Career
 28 vs Radford (11/29/13)

 ACC
 8 at Miami (12/8/13)

**MINUTES PLAYED** 

 Season
 36 vs Radford (11/29/13)

 Career
 36 vs Radford (11/29/13)

 ACC
 21 at Miami (12/8/13)

FIELD GOALS MADE

Season 9 vs MSU (11/22), vs Radford (11/29/13) Career 9 vs MSU (11/22), vs Radford (11/29/13) ACC 3 at Miami (12/8/13)

FIELD GOAL ATTEMPTS

 Season
 19 vs Michigan State (11/22/13)

 Career
 19 vs Michigan State (11/22/13)

 ACC
 9 at Miami (12/8/13)

**3-PT FIELD GOALS MADE** 

Season 4 vs Michigan State (11/22/13) Career 4 vs Michigan State (11/22/13) ACC 2 at Miami (12/8/13)

**3-PT FIELD GOAL ATTEMPTS** 

 Season
 9 vs Michigan State (11/22/13)

 Career
 9 vs Michigan State (11/22/13)

 ACC
 6 at Miami (12/8/13)

FREE THROWS MADE

 Season
 8 vs Radford (11/29/13)

 Career
 8 vs Radford (11/29/13)

 ACC
 N/A

FREE THROW ATTEMPTS

Season 10 vs Radford (11/29/13) Career 10 vs Radford (11/29/13) ACC N/A

**REBOUNDS** 

 Season
 6 vs Michigan State (11/22/13)

 Career
 6 vs Michigan State (11/22/13)

 ACC
 1 at Miami (12/8/13)

ASSISTS

Season 5 vs MSU (11/22), vs Radford (11/29/13) Career 5 vs MSU (11/22), vs Radford (11/29/13) ACC 3 at Miami (12/8/13)

**BLOCKS** 

Season N/A Career N/A ACC N/A

**STEALS** 

Season 1 vs WCU (11/15/13), vs MSU (11/22/13) Career 1 vs WCU (11/15/13), vs MSU (11/22/13) ACC N/A



	CARLERSTATISTICS											
Year	GP-GS	Min-Avg.	FGM-FGA-Pct.	3FG-FGA-Pct.	FTM-FTA-Pct.	OffDef.	Reb-Avg.	A-TO	Blk	Stl	TP-Avg.	
(11-12*	31-29	939-30.3	150-396379	58-175331	67-82817	12-88	100-3.2	49-47	1	15	425-13.7)	
13-14	10-8	275-27.5	47-114412	19-45422	18-22818	3-26	29-2.9	27-16	0	2	131-13.1	

<sup>\*-</sup> ACC games; # - Coaches vs. Cancer Classic; ^ -Governor's Holiday Hoops Classic.

## **JOEY van ZEGEREN**

R-SOPHOMORE • FORWARD • 6-10 • 220 HOOGEVEEN, THE NETHERLANDS • CANARIAS



## **SEASON STATISTICS**

Opponent	Min	FG-A-%	3FG-A-%	FT-A-%	O-D-T	Α	TO	Blk	Stl	Pts
USC UPSTATE #	22	1-5200	0-1000	0-3000	4-3-7	0	0	5	0	2
WEST VIRGINIA	9	0-2000	0-0000	2-2-1.000	2-1-3	0	2	2	0	2
WESTERN CAROLINA #	20	3-4750	0-0000	3-8375	1-3-4	1	0	1	0	9
VMI	4	1-1-1.000	0-0000	1-2500	2-3-5	0	0	1	0	3
No. 1 Michigan State #	11	0-1000	0-0000	0-0000	0-0-0	0	1	0	0	0
Seton Hall #	13	0-2000	0-0000	1-2500	3-1-4	0	1	3	0	1
FURMAN	22	4-5800	0-0000	2-4500	2-3-5	0	3	1	1	10
-RADFORD	16	0-0000	0-0000	1-2500	1-5-6	2	2	3	1	1
-WINTHROP	21	4-6667	0-0000	1-5200	2-5-7	0	3	2	1	9
-Miami *	35	4-9444	0-0000	0-0000	6-4-10	0	2	2	1	8
-Virginia Commonwealth / UNCG	20	2-3667	0-0000	0-0000	2-3-5	0	1	3	0	4

MAYLAND-EASTERN SHORE

SYRACUSE \*

BOSTON COLLEGE \*

CLEMSON \* Notre Dame 3

WAKE FOREST \*

Virginia \*

Boston College \*

MARYLAND \*

Florida State \*

Pittsburg \*

MIAMI\*

VIRGINIA \*

NC STATE \*

Duke

NORTH CAROLINA \* Marvland <sup>1</sup>

Georgia Tech \*

## 2013-2014 NOTES

Has played in all 11 games, making four starts ... Blocked a career-high five blocks in the season opener against USC Upstate ... Blocked two shots and grabbed three rebounds in the win over West Virginia ... Scored nine points and brought down four rebounds ... Grabbed five rebounds against VMI ... Blocked three shots and brought down four rebounds against Seton Hall ... Matched a career high with 10 points, while adding five rebounds against Furman ... Made his first start of the season against Radford, grabbing six rebounds and blocking three shots ... Neared a double-double with nine points and seven rebounds against Winthrop ... Grabbed 10 rebounds and scored eight points in the overtime win at Miami ... Blocked three shots and brought down five rebounds against VCU.

## SEASON/CAREER GAME HIGHS

**POINTS** 

10 vs Furman (11/26/13) Season 10, 3x, last vs Furman (11/26/13) Career ACC 10 at Maryland (1/5/13)

**MINUTES PLAYED** 

35 at Miami (12/8/13) Season 35 at Miami (12/8/13) Career 35 at Miami (12/8/13) ACC

**FIELD GOALS MADE** 

4, 3x, last at Miami (12/8/13) Season Career 4, 3x, last at Miami (12/8/13) ACC 4 at Miami (12/8/13)

**FIELD GOAL ATTEMPTS** 

9 at Miami (12/8/13) Season Career 9 at Miami (12/8/13) ACC 9 at Miami (12/8/13)

**3-PT FIELD GOALS MADE** 

N/A Career N/A ACC N/A

**3-PT FIELD GOAL ATTEMPTS** 

Season 1 vs USC Upstate (11/9), vs WU (12/3/13) Career 1 vs USC Upstate (11/9), vs WU (12/3/13)

**FREE THROWS MADE** 

Season 3 vs Western Carolina (11/15/13) Career 4 vs Iowa (11/27/12) 4 at Maryland (1/5/13)

**FREE THROW ATTEMPTS** 

8 vs Western Carolina (11/15/13) Season 8 vs Western Carolina (11/15/13) Career ACC 5 at Maryland (1/5/13)

**REBOUNDS** 

10 at Miami (12/8/13) 10 at Miami (12/8/13) Season Career 10 at Miami (12/8/13) ACC

**ASSISTS** 

2 vs Radford (11/29/13) Season Career 2 vs Radford (11/29/13) ACC 1 at UNC (2/2/13), at Miami (2/27/13)

**BLOCKS** 

Season 5 vs USC Upstate (11/9/13) Career 5 vs USC Upstate (11/9/13) ACC 2 at Miami (12/8/13)

**STEALS** 

Season Career

1, 4x, last at Miami (12/8/13) 2 at BYU (12/29/12) 1, 4x, last at Miami (12/8/13)



	CAREER STATISTICS											
Year	GP-GS	Min-Avg.	FGM-FGA-Pct.	3FG-FGA-Pct.	FTM-FTA-Pct.	OffDef.	Reb-Avg.	A-TO	Blk	Stl	TP-Avg.	
11-12	3-0	10-3.3	0-0000	0-0000	0-0000	0-0	0-0.0	0-0	1	0	0-0.0	
12-13	32-4	467-14.6	41-78526	0-0000	25-55455	46-54	100-3.1	4-35	21	9	107-3.3	
13-14	11-4	192-17.5	19-38500	0-1000	11-28393	25-31	56-5.1	3-15	23	4	49-4.5	
Career	46-8	669-14.5	60-116517	0-1000	36-83434	71-85	156-3.4	7-50	45	13	156-3.4	

<sup>\*-</sup> ACC games; # - Coaches vs. Cancer Classic; ^-Governor's Holiday Hoops Classic.

## **MARSHALL WOOD**

SOPHOMORE • FORWARD • 6-8 • 210 RUSTBURG, VA. • RUSTBURG



## **SEASON STATISTICS**

Opponent	Min	FG-A-%	3FG-A-%	FT-A-%	O-D-T	Α	то	Blk	Stl	Pts
-USC UPSTATE #	21	1-4250	1-4250	0-0000	0-3-3	0	0	1	0	3
-WEST VIRGINIA	22	1-5200	0-2200	2-2-1.000	1-5-6	0	1	0	0	4
-WESTERN CAROLINA #	13	1-3333	1-2500	0-0000	1-1-2	1	2	1	0	3
-VMI	14	2-4500	1-1-1.000	2-2-1.000	1-7-8	0	0	0	0	7
-No. 1 Michigan State #	19	2-2-1.000	0-0000	1-11000	2-3-5	1	1	0	0	5
Seton Hall #	14	1-2500	0-0000	1-2500	1-2-3	1	2	0	0	3
FURMAN	19	4-8500	3-5600	2-2-1.000	1-3-4	1	1	1	0	13
RADFORD	24	3-4750	1-2500	3-3-1.000	0-6-6	0	1	1	0	10
WINTHROP	20	1-3333	1-2500	0-0000	2-5-7	2	3	1	0	3
-Miami *	30	3-9333	3-6500	0-0000	1-5-6	1	2	0	1	9
-Virginia Commonwealth UNCG	∧ 17	2-5400	2-3667	0-0000	1-3-4	0	2	0	0	6

MAYLAND-EASTERN SHORE

SYRACUSE <sup>1</sup>

BOSTON COLLEGE \*

CLEMSON \*

Notre Dame 3

WAKE FOREST \*

Virginia \*

Boston College \* MARYLAND \*

Florida State \*

Pittsburg \*

MIAMI\*

VIRGINIA \*

NC STATE \* Duke

NORTH CAROLINA \*

Marvland <sup>1</sup>

Georgia Tech \*

## 2013-2014 NOTES

Has played in all 11 games, making seven starts ... Grabbed six rebounds and scored four points in the win over West Virginia ... Scored seven points and brought down eight rebounds in just 14 minutes of action against VMI ... Scored five points and grabbed five rebounds against Michigan State ... Put up 13 points and added four rebounds against Furman ... Scored 10 points and grabbed six rebounds in the win over Radford ... Brought down seven rebounds and added two assists against Winthrop ... Scored nine points, all coming on three, and brought down six rebounds at Miami ... Had six points and four rebounds against VCU.

## SEASON/CAREER GAME HIGHS

**POINTS** 

13 vs Furman (11/26/13) Season 14 at NC State (2/16/13) 14 at NC State (2/16/13) Career ACC

**MINUTES PLAYED** 

24 vs Radford (11/29/13) Season Career 31 at NC State (2/16/13) 31 at NC State (2/16/13) ACC

**FIELD GOALS MADE** 

4 vs Furman (11/26/13)) Season 5 at NC State (2/16/13) 5 at NC State (2/16/13) Career ACC

**FIELD GOAL ATTEMPTS** 

Season 9 at Miami (12/8/13) Career 10 at NC State (2/16/13) ACC 10 at NC State (2/16/13)

**3-PT FIELD GOALS MADE** 

Season 3 vs Furman (11/26/13), at UM (12/8/13) 4 at NC State (2/16/13) Career ACC 4 at NC State (2/16/13)

**3-PT FIELD GOAL ATTEMPTS** 

Season 6 at Miami (12/8/13) 9 at NC State (2/16/13) Career ACC 9 at NC State (2/16/13)

**FREE THROWS MADE** 

3 vs Radford (11/29/13) Season Career 6 vs Oklahoma State (12/1/12) ACC

**FREE THROW ATTEMPTS** 

3 vs Radford (11/29/13) Season 7 vs ASU (11/23/12), vs Ok St (12/1/12) Career ACC 3 vs Miami (1/30/13)

**REBOUNDS** 

8 vs VMI (11/18/13) Season 16 at NC State (2/16/13) 16 at NC State (2/16/13) Career ACC

**ASSISTS** 

2 vs Winthrop (12/3/13) Season 2, 4x, last vs Winthrop (12/3/13) Career ACC 2 at Clemson (1/27/13)

**BLOCKS** 

Season 1, 5x, last vs Winthrop (12/3/13) Career 4 vs URI (11/12/12) 1 at NC State (2/16/13), vs CU (3/2/13) ACC

**STEALS** 


1 at Miami (12/8/13) Season 1, 4x, last at Miami (12/8/13) Career ACC 1 at Clemson (1/27/13), at Miami (12/8/13)



#### **CAREER STATISTICS** FGM-FGA-Pct. 3FG-FGA-Pct. Off.-Def. Year GP-GS Min-Avg. FTM-FTA-Pct. Reb-Avg. A-TO Blk Stl TP-Avg. 12-13 25-0 13-55-.236 24-71 95-3.8 13-22 10 3 90-3.6 410-16.4 27-89-.303 23-36-.639 13-14 11-7 213-19.4 21-49-.429 13-27-.481 11-12-.917 11-43 54-4.9 7-15 5 1 66-6.0 Career 36-7 623-17.3 48-138-.348 26-82-.317 34-48-.708 35-114 149-4.1 20-37 15 156-4.3

<sup>\*-</sup> ACC games; # - Coaches vs. Cancer Classic; ^-Governor's Holiday Hoops Classic.

## **BEN EMELOGU**



FRESHMAN • GUARD • 6-5 • 205 GRAND PRAIRIE, TEXAS • SOUTH GRAND PRAIRIE

## **SEASON STATISTICS**

Opponent	Min	FG-A-%	3FG-A-%	FT-A-%	O-D-T	A	TO	Blk	Stl	Pts
USC UPSTATE #	12	2-4500	2-3667	0-0000	0-1-1	2	1	0	1	6
WEST VIRGINIA	30	7-16438	3-6500	5-6833	2-4-6	1	1	3	0	22
WESTERN CAROLINA #	27	5-9556	2-5200	4-6667	1-2-3	1	1	0	0	16
VMI	22	6-13462	4-7571	3-3-1.000	2-2-4	3	2	0	0	19
No. 1 Michigan State #	19	2-6333	1-4250	0-0000	0-2-2	1	3	0	0	5
Seton Hall #	24	7-11636	4-5800	0-0000	0-0-0	0	1	0	0	18
FURMAN		DNP								
RADFORD		DNP								
WINTHROP		DNP								
Miami *	34	5-14357	1-7143	0-0000	1-4-5	2	2	0	1	11
-Virginia Commonwealth ^	28	3-10300	1-4250	5-6833	1-5-6	1	7	0	1	12

MAYLAND-EASTERN SHORE

SYRACUSE \*

BOSTON COLLEGE \*

CLEMSON \*

Notre Dame 3

WAKE FOREST \*

Virginia \*

Boston College \*

MARYLAND \*

Florida State \*

Pittsburg \*

MIAMI \*

VIRGINIA \* NC STATE \*

Duke

NORTH CAROLINA \*

Marvland <sup>1</sup>

Georgia Tech \*

## 2013-2014 NOTES

Has played in eight games, making one start ... Was named team captain before the season ... Scored six points and added two assists in limited action against USC Upstate ... Put up 22 points, grabbed six rebounds and blocked three shots in the win over West Virginia ... Scored 16 points against Western Carolina ... Had three assists and 19 points against VMI ... Made four three as part of an 18-point night against Seton Hall ... Missed the Furman, Radford and Winthrop games due to concussion syptoms ... Had 11 points and five rebounds in the overtime win at Miami ... Made his first career start against VCU, scoring 12 points and grabbing six rebounds.

## SEASON/CAREER GAME HIGHS

POINTS

Season 22 vs West Virginia (11/12/13) 22 vs West Virginia (11/12/13) 11 at Miami (12/8/13) Career ACC

**MINUTES PLAYED** 

Season 34 at Miami (12/8/13) Career 34 at Miami (12/8/13) ACC 34 at Miami (12/8/13)

FIELD GOALS MADE

Season 7 vs WVU (11/12/13), vs SHU (11/23/13) Career 7 vs WVU (11/12/13), vs SHU (11/23/13) 5 at Miami (12/8/13)

FIELD GOAL ATTEMPTS

16 vs West Virginia (11/12/13) Season Career 16 vs West Virginia (11/12/13) 14 at Miami (12/8/13)

**3-PT FIELD GOALS MADE** 

4 vs VMI (11/18/13), vs SHU (11/23/13) Season 4 vs VMI (11/18/13), vs SHU (11/23/13) Career ACC 1 at Miami (12/8/13)

**3-PT FIELD GOAL ATTEMPTS** 

7 vs VMI (11/18/13), at Miami (12/8/13) Season 7 vs VMI (11/18/13), at Miami (12/8/13) Career ACC 7 at Miami (12/8/13)

FREE THROWS MADE

Season 5 vs WVU (11/12/13), vs VCU (12/21/13) Career 5 vs WVU (11/12/13), vs VCU (12/21/13)

**FREE THROW ATTEMPTS** 

6, 3x, last vs VCU (12/21/13) Season Career 6, 3x, last vs VCU (12/21/13) ACC

**REBOUNDS** 

Season 6 vs WVU (11/12/13), vs VCU (12/21/13) 6 vs WVU (11/12/13), vs VCU (12/21/13) Career 5 at Miami (12/8/13)

**ASSISTS** 

Season 3 vs VMI (11/18/13) 3 vs VMI (11/18/13) Career 2 at Miami (12/8/13)

**BLOCKS** 

Season 3 vs West Virginia (11/12/13) 3 vs West Virginia (11/12/13) Career ACC

**STEALS** 

Season Career ACC

1.3x. last vs VCU (12/21/13) 1, 3x, last vs VCU (12/21/13) 1 at Miami (12/8/13)



		CAREER STATISTICS											
1	Year	GP-GS	Min-Avg.	FGM-FGA-Pct.	3FG-FGA-Pct.	FTM-FTA-Pct.	OffDef.	Reb-Avg.	A-TO	Blk	Stl	TP-Avg.	
	13-14	8-1	196-24.5	37-83446	18-41439	17-21810	7-20	27-3.4	11-18	3	3	109-13.6	

<sup>\*-</sup> ACC games; # - Coaches vs. Cancer Classic; ^-Governor's Holiday Hoops Classic.

## TREVOR THOMPSON



FRESHMAN • FORWARD • 6-11 • 210 INDIANAPOLIS, IND. • St. John's Northwestern Military Academy

## **SEASON STATISTICS**

Opponent USC UPSTATE #	Min	FG-A-% DNP	3FG-A-%	FT-A-%	O-D-T	Α	то	Blk	Stl	Pts	
WEST VIRGINIA	17	2-4500	0-0000	3-8375	1-4-5	0	0	3	0	5	
WESTERN CAROLINA #	21	4-7571	0-0000	7-11363	2-9-11	1	3	1	1	15	
VMI	15	2-7286	0-0000	0-0000	2-4-6	0	1	5	0	4	
No. 1 Michigan State #	16	1-3333	0-0000	0-0000	1-1-2	0	4	0	1	2	
Seton Hall #	8	0-2000	0-0000	0-0000	1-0-1	0	0	0	0	0	
FURMAN	10	0-0000	0-0000	0-0000	0-1-1	0	2	1	0	0	
RADFORD	13	0-0000	0-0000	1-2500	0-1-1	0	1	1	1	1	
WINTHROP	2	0-0000	0-0000	0-0000	0-0-0	0	0	0	0	0	
Miami *	4	0-0000	0-0000	0-0000	0-0-0	0	0	0	0	0	
Virginia Commonwealth UNCG		1-5200	0-0000	2-4500	2-6-8	0	2	1	0	4	

MAYLAND-EASTERN SHORE

SYRACUSE \*

BOSTON COLLEGE \*

CLEMSON \* Notre Dame \*

WAKE FOREST \*

Virginia \*

Boston College \*

MARYLAND \*

Florida State \*

Pittsburg \* MIAMI \*

VIRGINIA \* NC STATE \*

Duke

NORTH CAROLINA \*

Maryland 3

Georgia Tech \*

## 2013-2014 NOTES

Has played in ten games ... Made college debut in the win over West Virginia, scoring five points, grebbing five rebounds and blocking three shots ... Recorded a double-double with 15 points and 11 rebounds against Western Carolina ... Grebbed six rebounds and blocked five shots against VMI ... Grabbed eight rebounds and added four points of the bench against VCU.

## SEASON/CAREER GAME HIGHS

15 vs Western Carolina (11/15/13) Season 15 vs Western Carolina (11/15/13) Career ACC

**MINUTES PLAYED** 

21 vs Western Carolina (11/15/13) Season 21 vs Western Carolina (11/15/13) Career 4 at Miami (12/8/13) ACC

FIELD GOALS MADE

4 vs Western Carolina (11/15/13) Season 4 vs Western Carolina (11/15/13) Career ACC

**FIELD GOAL ATTEMPTS** 

7 vs WCU (11/15/13), vs VMI (11/18/13) Season Career 7 vs WCU (11/15/13), vs VMI (11/18/13) ACC

**3-PT FIELD GOALS MADE** 

N/A Season Career N/A ACC N/A

**3-PT FIELD GOAL ATTEMPTS** 

Season N/A Career N/A ACC N/A

FREE THROWS MADE

7 vs Western Carolina (11/15/13) Season 7 vs Western Carolina (11/15/13) Career

**FREE THROW ATTEMPTS** 

11 vs Western Carolina (11/15/13) Season Career 11 vs Western Carolina (11/15/13) ACC

REBOUNDS

11 vs Western Carolina (11/15/13) Season 11 vs Western Carolina (11/15/13) Career ACC

**ASSISTS** 

1 vs Western Carolina (11/15/13) Season Career 1 vs Western Carolina (11/15/13) ACC

**BLOCKS** 

5 vs VMI (11/18/13) Season Career 5 vs VMI (11/18/13) ACC

**STEALS** 

Season 1 vs WCU (11/15), vs Radford (11/29/13) Career 1 vs Western Carolina (11/15/13) ACC



	CAREER STATISTICS											
Year	GP-GS	Min-Avg.	FGM-FGA-Pct.	3FG-FGA-Pct.	FTM-FTA-Pct.	OffDef.	Reb-Avg.	A-TO	Blk	Stl	TP-Avg.	
13-14	10-0	124-12.4	10-28357	0-0000	13-25520	9-26	35-3.5	1-13	12	3	33-3.3	

<sup>\*-</sup> ACC games; # - Coaches vs. Cancer Classic; ^-Governor's Holiday Hoops Classic.

## **DEVIN WILSON**



FRESHMAN • GUARD • 6-4 • 185 McKees Rocks, Pa • montour

## **SEASON STATISTICS**

Opponent	Min	FG-A-%	3FG-A-%	FT-A-%	O-D-T	Α	TO	Blk	Stl	Pts
- USC UPSTATE #	34	1-3333	0-1000	2-4500	1-3-4	3	3	0	0	4
- WEST VIRGINIA	34	4-7571	0-1000	8-8-1.000	0-5-5	4	2	0	0	16
<ul> <li>WESTERN CAROLINA #</li> </ul>	35	2-4500	0-0000	4-8500	1-4-5	4	4	0	0	5
- VMI	31	4-7571	0-1000	5-5-1.000	1-4-5	4	5	0	1	13
- No. 1 Michigan State #	26	0-2000	0-0000	0-0000	0-2-2	5	4	0	2	0
- Seton Hall #	30	0-3000	0-0000	2-2-1.000	0-5-5	8	2	0	1	2
- FURMAN	31	2-4500	0-2000	2-3667	0-4-4	11	1	0	0	6
- RADFORD	26	3-5600	1-2500	1-2500	0-2-2	3	4	0	1	8
- WINTHROP	37	3-3-1.000	0-0000	5-6833	0-3-3	8	5	1	0	11
- Miami *	40	0-2000	0-0000	1-3333	0-2-2	5	1	0	1	1
<ul> <li>Virginia Commonwealth UNCG</li> </ul>	∧ 32	1-4250	0-0000	2-4500	1-3-4	4	6	0	1	4

MAYLAND-EASTERN SHORE

SYRACUSE \*

BOSTON COLLEGE \*

CLEMSON \*

Notre Dame 3

WAKE FOREST \*

Virginia \*

Boston College \*

MARYLAND \*

Florida State \*

Pittsburg \* MIAMI 3

VIRGINIA \*

NC STATE \*

Duke NORTH CAROLINA \*

Marvland 5

Georgia Tech \*

## 2013-2014 NOTES

Has started all 11 games ... Had four points and three assists in his collegiate debut against USC Upstate ... Went a perfect 8-for-8 from the free throw line en route to a 16-point five rebound-outing in the win over West Virginia ... Had four assists and five points against Western Carolina ... Had four assists and scored 13 points against VMI ... Made two steals and added five assists against Michigan State ... Tallied eight assists and grabbed five rebounds against Seton Hall ... Matched a freshman record with 11 assists, also adding six points against Furman ... Scored eight points in the win over Radford ... Neared a perfect shooting night, going 3-for3 from the field and 5-for-6 from the line enroute to an 11-point, eight-assist outing against Winthrop ... Had five assists in the overtime win at Miami ... Scored four points and added four assists against VCU.

## SEASON/CAREER GAME HIGHS

POINTS

Season 16 vs West Virginia (11/12/13) 16 vs West Virginia (11/12/13) 1 at Miami (12/8/13) Career ACC

MINUTES PLAYED

Season 40 at Miami (12/8/13) Career 40 at Miami (12/8/13) ACC 40 at Miami (12/8/13)

FIELD GOALS MADE

4 vs WVU (11/12/13), vs VMI (11/18/13) 4 vs WVU (11/12/13), vs VMI (11/18/13) Career

FIELD GOAL ATTEMPTS

7 vs WVU (11/12/13), vs VMI (11/18/13) Season Career 7 vs WVU (11/12/13), vs VMI (11/18/13) 2 at Miami (12/8/13)

**3-PT FIELD GOALS MADE** 

1 vs Radford (11/29/13) Season 1 vs Radford (11/29/13) Career ACC

**3-PT FIELD GOAL ATTEMPTS** 

Season 2 vs Furman (11/26), vs Radford (11/29/13) Career 2 vs Furman (11/26), vs Radford (11/29/13) ACC

FREE THROWS MADE

8 vs West Virginia (11/12/13) Season 8 vs West Virginia (11/12/13) Career 1 at Miami (12/8/13) ACC

**FREE THROW ATTEMPTS** 

8 vs WVU (11/12), vs WCU (11/15) Season Career 8 vs WVU (11/12), vs WCU (11/15) ACC 3 at Miami (12/8/13)

**REBOUNDS** 

Season 5, 3x, last vs VMI (11/18/13) Career 5, 3x, last vs VMI (11/18/13) ACC 2 at Miami (12/8/13)

**ASSISTS** 

Season 11 vs Furman (11/26/13) Career 11 vs Furman (11/26/13) 5 at Miami (12/8/13)

**BLOCKS** 

Season 1 vs Winthrop (12/3/13) 1 vs Winthrop (12/3/13) Career ACC

**STEALS** 

1 vs VMI (11/18/13), at Miami (12/8/13) Season Career 1 vs VMI (11/18/13), at Miami (12/8/13) 1 at Miami (12/8/13) ACC



CAREER STATISTICS											
Year	GP-GS	Min-Avg.	FGM-FGA-Pct.	3FG-FGA-Pct.	FTM-FTA-Pct.	OffDef.	Reb-Avg.	A-TO	Blk	Stl	TP-Avg.
13-14	11-11	356-32.4	20-44455	1-7143	32-45711	4-37	41-3.7	59-37	1	7	73-6.6

<sup>\*-</sup> ACC games; # - Coaches vs. Cancer Classic; ^-Governor's Holiday Hoops Classic.

## USC UPSTATE64, VIRGINIA TECH 63

NOV. 9, 2013 • 12 P.M. • BLACKSBURG, VA.

Virginia Tech lost 64-63 to USC Upstate in men's basketball action Saturday afternoon at Cassell Coliseum. This was the season-opener for both teams.

The game was close throughout, with neither team leading by more than six points. Tech took a 15-9 lead on a 3-pointer by freshman **Ben Emelogu** with 13:33 remaining in the first half. The game was tied at 23 with 5:45 remaining before intermission, and the lead flipped back and forth for the rest of the half. The Spartans took a 33-31 lead into the locker room

Upstate opened the second half on a 10-7 run and took a 43-38 lead with 16:40 remaining on a jumper by Ty Greene, but the Hokies were able to reclaim the lead and took a 58-53 lead with 8:51 remaining on a 3-pointer by Will Johnston. Upstate then went ahead 60-58 with 7:04 remaining on a lay-up by Torrey Craig. Following a lay-up by Tech senior Cadarian Raines to tie the game at 62 with 4:09 to play, the Hokies could manage only one free throw by senior Jarell Eddie in the final four minutes.

With USC Upstate leading 64-63 in the final minute, the Hokies were able to get a few chances to take the lead, but all fell short and the Spartans claimed the victory.

Eddie led all scorers with 18 points and led Tech with seven rebounds. Raines, who was held scoreless in the first half, tallied a career-high 17 points and grabbed four rebounds. Redshirt sophomore **Joey van Zegeren** also grabbed seven rebounds in the loss and recorded a career-high five blocked shots. Green led the Spartans with 17 points and Craig added 13 points. Ricardo Glenn had 10 points, and Jodd Maxey grabbed a game-high 10 rebounds.

The Hokies held the Spartans to just 37.5 percent from the floor and just five of 16 from beyond the 3-point arc (31.3 percent). Tech shot 39 percent from the field, including 36.4 percent from beyond the 3-point arc. The rebounds were even at 39. The Hokies made just nine of 18 free-throw attempts, including 5 of 13 in the second half.

## USC Upstate (1-0, 0-0 A-Sun)

Player	MP	FG	FT	TD	DE	Δ	TΩ	Blk	C+I	TD	
					• •			DIK	Ju		
Ricardo Glenn, f	21	3-6	4-4	3	5	1	2	0	0	10	
Torrey Craig, f	32	5-20	3-4	8	1	3	2	3	0	13	
Jodd Maxey, g	33	2-8	0-2	10	3	1	0	2	1	4	
Ty Greene, g	34	6-9	2-3	5	3	3	1	1	0	17	
Mario Blessing, g	32	3-6	0-0	1	1	2	1	1	0	8	
ShunQuez Stephens	3	0-0	0-0	0	1	0	0	0	0	0	
Fred Miller	22	1-6	1-2	1	2	3	1	0	2	3	
Babatund Olumuyiw	a 23	4-9	1-1	5	0	1	2	2	1	9	
TEAM				6							
Totals	200	24-64	11-16	39	16	14	9	9	4	64	

## VIRGINIA TECH (0-1, 0-0 ACC)

Player	MP	FG	<u> </u>	<u>IK</u>	PF	<u>A</u>	10	RIK	Sti	<u> 11</u>
Cadarian Raines, f	26	7-10	3-4	4	1	1	1	0	1	17
Jarell Eddie, f	35	6-21	4-5	7	1	1	2	0	1	18
Marshall Wood, g	21	1-4	0-0	3	0	0	0	1	0	3
Adam Smith, g	28	3-10	0-0	3	1	3	1	0	0	7
Devin Wilson, g	34	1-3	2-4	4	2	3	3	0	0	4
Joey van Zegeren	22	1-5	0-3	7	1	0	0	5	0	2
Ben Emelogu	12	2-4	0-0	1	4	2	1	0	1	6
Christian Beyer	11	0-0	0-2	4	2	1	1	0	0	0
Will Johnston	11	2-2	0-0	0	0	0	0	0	0	6
TEAM				6			1			
Totals	200	23-59	9-18	39	12	11	10	6	3	63

3-Pointers V	8 (Eddie 2, Emelogu 2, Johnston 2, Smith, Wood)
	USC Upstate 5 (Greene 3, Blessing 2)
Blocks	VT 6 (van Zegeren 5, Wood)
	USC Upstate 9 (Craig 3, Maxey 2, Olumuyiwa 2,
	Greene, Blessing)
Steals	VT 3 (Eddie, Emelogu, Raines)
	USC Upstate 4 (Miller 2, Maxey, Olumuyiwa)

Officials Technicals Attendance				None
Percentages: USC Upstate Virginia Tech	FG%37.5 FG%39.0			FT%68.8 FT%50.0
USC Upstate Virginia Tech	33 31	31 32	_	64 63

## **GAME 2**

## VIRGINIA TECH 87, WEST VIRGINIA 82

NOV. 12, 2013 • 1 P.M. • BLACKSBURG, VA.

Virginia Tech freshman **Ben Emelogu** scored a gamehigh 22 points, and **Adam Smith** made some key plays down the stretch to help the Hokies rally past West Virginia 87-82.

Smith scored 19 points for the Hokies who rallied from a 17-point deficit in the first half. He scored seven of Tech's last nine points in the game – all in the final 1:46.

His basket with 1:46 left in the game gave Tech an 80-77 lead. West Virginia cut the lead to 80-79 on a bucket by Juwan Staten with 44 seconds left.

Smith then made one of the biggest plays of the game. He drove to the basket, put up a shot and made it, getting fouled in the process. He made the free throw, and the three-point play gave the Hokies an 83-79 lead with 33.2 seconds remaining.

West Virginia's Remi Dibo then hit a 3-pointer with 23.7 seconds left to cut the lead to 83-82, but Smith answered again, hitting two free throws to push the lead to 85-82 with 16.2 seconds remaining.

West Virginia (1-1) had a chance to tie the game, but Nathan Adrian's 3-pointer was short, and Tech freshman **Devin Wilson** got the rebound. Wilson made two free throws with 5 seconds left to seal the game for Virginia Tech.

Emelogu scored 13 of his 22 in the first half, rallying the Hokies from that 17-point deficit. Tech went on a 12-1 run that ended with Emelogu's 3-pointer at the buzzer to cut the lead to 41-36 at halftime. The Hokies then scored the first eight points of the second half, using that 20-1 run spanning both halves to get back into the game.

Wilson finished with 16 points for the Hokies, making 4 of 7 from the floor and all eight of his free-throw attempts. **Jarell Eddie** had 10 points – all in the second half.

Dibo led West Virginia with 17 points, while Eron Harris added 16 for the cold-shooting Mountaineers. West Virginia shot just 35.7 percent from the floor (25 of 70).

## WEST VIRGINIA (1-1, 0-0 Big 12)

Player	MP	FG	FT	TR	PF	Α	TO	Blk	Stl	TP
Devin Williams, f	23	1-8	4-8	11	5	1	2	0	0	6
Nathan Adrian, f	20	3-8	0-0	4	4	0	0	1	1	8
Kevin Noreen, f	13	2-2	2-4	2	1	0	4	0	1	6
Juwan Staten, g	39	3-12	4-7	9	3	7	1	0	1	10
Eron Harris, g	38	4-17	7-9	6	2	3	0	0	2	16
Remi Dibo	28	5-10	2-2	2	5	1	1	0	1	17
Gary Browne	28	5-8	2-3	4	4	2	2	0	1	15
Terry Henderson	8	1-3	0-0	2	0	0	1	0	0	2
Brandon Watkins	3	1-2	0-0	0	4	0	0	0	0	2
TEAM				3						
Totals	200	25-70	21-33	43	28	14	11	1	7	82

## VIRGINIA TECH (1-1, 0-0 ACC)

Player	MP	FG	FT	TR	PF	Α	TO	Blk	Stl	<u>TP</u>
Cadarian Raines, f	16	1-2	2-2	4	4	0	3	5	0	4
Jarell Eddie, f	23	3-8	4-5	3	1	1	3	0	0	10
Marshall Wood, f	22	1-5	2-2	6	1	0	1	0	0	4
Adam Smith, g	33	7-12	3-3	4	3	1	4	0	0	19
Devin Wilson, g	34	4-7	8-8	5	1	4	2	0	0	16
Joey van Zegeren	9	0-2	2-2	3	5	0	2	2	0	2
Ben Emelogu	30	7-16	5-6	6	4	1	1	3	0	22
Christian Beyer	13	1-1	1-2	5	1	0	0	0	0	3
Will Johnston	3	0-0	0-0	0	0	0	0	0	0	0
Trevor Thompson	17	2-4	3-8	5	2	0	0	3	0	7
TEAM				2						
Totals	200	26-57	30-3	8 43	25	7	16	13	0	87

3-Pointers.	VT 5 (Emelogu 3, Smith 2)
Blocks	VT 13 (Raines 5, Emelogu 3, Thompson 3
	van Zegeren 2)
	WVU 1 (Adrian)
Steals	VT 0
	. WVU 7 (Harris 2, Adrian, Browne, Dibo, Noreern, Staten)

..Hess, Ayers, Styon

Officials..

Attendance				
Percentages: West Virginia	FG%35.7			FT%63.6
Virginia Tech	FG%45.6	3FG <sup>o</sup>	%33.3	FT%78.9
West Virginia	41	41	_	82
Virginia Tech	36	51	_	87

## GAME 3

## VIRGINIA TECH 79, WESTERN CAROLINA 61

NOV. 15, 2013 • 7 P.M. • BLACKSBURG, VA.

**Trevor Thompson** recorded his first double-double and **Jarell Eddie** had 17 points, as the Hokies led from start to finish in downing Western Carolina 79-61.

The Hokies (2-1) jumped out to 22-point, first-half lead and had a 20-point halftime lead. Eddie scored 10 of his 17 points in the first half for Tech, which shot 51.6 percent on 16-of-31 shooting in the first 20 minutes.

Western Carolina (2-2) scored just three points in the first eight minutes – all on free throws. The Catamounts missed their first 11 shots and didn't hit a field goal until Justin Browning's basket with 10:31 left in the first half.

The Catamounts shot just 22.2 percent on 6-of-27 shooting in the first half. They only made 32.8 percent (20 of 61) for the game, including 3-of-25 shooting from beyond the 3-point arc.

Thompson's three first-half dunks got the crowd in the game, and in the second half, he scored nine points. He finished with 15 points on 4-of-7 shooting from the floor and 7-of-11 shooting from the free-throw line and he added 11 rebounds.

It marked the second straight solid performance for the 6-foot-11 freshman, who did not play in the season opener against USC Upstate. He had seven points and five rebounds in 17 minutes in the Hokies' win over West Virginia.

The Catamounts cut the lead to 53-43 on two free throws by Browning with 7:43 left, but got no closer. But Thompson then hit two free throws, and after a turnover by Western Carolina's Brandon Boggs, the Hokies' **Devin Wilson** added two more free throws with 7:27 remaining to push the lead to 57-43. The Catamounts got no closer than 12 the rest of the game.

James Sinclair led the Catamounts with 16 points. Trey Sumler, who scored 29 points in the Catamounts' loss at Oregon, finished with 11 on just 5-of-14 shooting.

## WESTERN CAROLINA (2-2, 0-0)

Player	MP	FG	FT	TR	PF	Α	10	BIK	Sti	TP
Kenneth Hall, f	16	0-2	1-2	5	4	1	0	4	0	1
Tawaski King, f	25	2-5	2-5	4	4	0	2	0	0	6
Tom Tankelewicz, g	17	0-6	0-0	1	1	1	1	0	1	0
Trey Sumler, g	29	5-14	0-0	3	5	1	0	0	1	11
James Sinclair, g	27	6-15	3-3	7	3	1	4	0	1	16
Mike Brown	20	2-6	4-6	0	3	1	0	0	1	8
Rhett Harrelson	13	0-1	3-4	1	1	0	1	0	0	3
Torrian Brummitt	14	1-1	1-1	3	5	1	1	0	0	3
Justin Browning	18	2-3	2-2	4	4	0	0	0	1	6
Brandon Boggs	21	2-8	2-8	3	2	3	1	0	1	7
TEAM				1						
Totals	200	20-61	18-31	32	32	9	10	4	6	61

## VIRGINIA TECH (2-1, 0-0 ACC)

Player	IVIP	FG	<u>FI</u>	<u>IK</u>	PF	A	10	BIK	Sti	<u> </u>
Cadarian Raines, f	21	1-3	3-5	7	3	2	0	0	3	5
Jarell Eddie, f	29	6-10	2-3	6	1	0	0	1	0	17
Marshall Wood, f	13	1-3	0-0	2	3	1	2	1	0	3
Adam Smith, g	29	3-12	0-0	3	4	3	2	0	1	6
Devin Wilson, g	35	2-4	4-8	5	2	4	4	0	0	8
Joey van Zegeren	20	3-4	3-8	4	2	1	0	1	0	9
Ben Emelogu	27	5-9	4-6	3	2	1	1	0	0	16
Christian Beyer	2	0-0	0-0	0	0	0	0	0	0	0
Will Johnston	3	0-0	0-0	0	1	0	0	0	0	0
Trevor Thompson	21	4-7	7-11	11	4	1	3	1	1	15
TEAM				5			1			
Totals	200	25-52	23-41	46	22	13	13	4	5	79

Officials	Eppley, Bruno, Gladden
Technicals	None
	5,617

Percentages:			
Western Carolina	FG%32.8	3FG%12.0	FT%58.1
Virginia Tech	FG%48.1	3FG%46.2	FT%56.1

Western Carolina	18	43	_	61
Virginia Tech	38	41	_	79

## VIRGINIA TECH 105, VMI 92

NOV. 18,2013 • 7 P.M. • BLACKSBURG, VA.

**Jarell Eddie** tied a career high with five 3-pointers and scored 21 points to pace a balanced attack, as Virginia Tech held on late to down Virginia Military Institute 105-92.

held on late to down Virginia Military Institute 105-92. Led by Eddie, the Hokies hit a season-high 11 3-pointers. Eddie shot 7 of 12 from the floor overall – including 5 of 5 from beyond the 3-point arc. He also made both of his free-throw attempts and grabbed six rebounds.

Eddie's shooting certainly opened things up for the Hokies, who topped the 100-point mark for the first time since the 2011 season. Five players scored in double figures for Tech, and every Hokie player who played in the game scored.

Freshman guard **Ben Emelogu** added 19 points off the bench for the Hokies and hit four 3-pointers. **C.J. Barksdale**, who was suspended for the first three games of this season by Johnson for a violation of team rules, scored 16 points and graphed six rehounds in his season debut

and grabbed six rebounds in his season debut.

Tech led by as many as 20 in the second half after Adam Smith's 3-pointer with 13:50 remaining and appeared to be coasting toward an easy victory. But VMI started pressing, and the Hokies got sloppy with the ball. Eight of Virginia Tech's 16 turnovers came in the final 13 minutes of the game.

VMI cut the lead to 98-92 on two free throws by QJ

VMI cut the lead to 98-92 on two free throws by QJ Peterson with 1:18 left, but the Hokies scored the game's final seven points.

Barksdale scored on a lay-up with 1:10 left, and after a missed 3-pointer by Peterson, Smith hit a free throw to give the Hokies a 101-92 lead with 56 seconds to go. Trey Chapman then missed a 3-pointer, and Eddie got the rebound. He tossed it ahead to Barksdale, who broke free for a dunk to give the Hokies a 103-92 lead with 39 seconds left and all but seal the game.

Peterson missed a jumper with 33 seconds left and then fouled the Hokies' Will Johnston, who made two free throws with 31 seconds left to account for the final margin.

Rodney Glasgow and Peterson led VMI (3-2) with 22 points each. D.J. Covington added 20 points and five rebounds for the Keydets, who were out-rebounded 52-31 by the Hokies.

## VMI (3-2, 0-0 Big South)

Player	MP	FG	FT	TR	PF	Α	TO	Blk	Stl	TP
D.J. Covington, f	25	8-14	4-6	5	5	0	1	3	1	20
Craig Hinton, f	26	4-5	2-2	2	2	0	1	1	0	13
Rodney Glasgow, g	34	8-17	2-2	3	3	4	0	0	1	22
Brian Brown, g	14	1-4	0-0	1	1	1	0	0	0	2
QJ Peterson, g	32	8-22	4-7	5	3	2	2	0	4	22
Trey Chapman	18	1-5	2-2	2	0	0	0	1	0	4
Tim Marshall	1	0-0	0-0	0	0	0	0	0	0	0
Phillip Anglade	4	0-0	0-0	0	0	0	0	1	0	0
Jarid Watson	9	1-2	0-0	3	4	0	0	0	0	2
Julian Eleby	13	2-4	1-3	1	1	1	0	0	1	6
Jordan Weethee	24	0-6	0-5	3	1	0	0	0	0	1
TEAM				6						
Totals	200	33-79	16-23	3 31	20	8	4	6	7	92

## VIRGINIA TECH (3-1, 0-0 ACC)

Player	MP	FG	FT	TK	PF	Α	TO	BIK	Sti	TP
Cadarian Raines, f	21	3-3	3-4	5	3	2	3	2	0	9
Jarell Eddie, f	33	7-12	2-2	7	3	1	2	0	0	21
Marshall Wood, f	14	2-4	2-2	8	0	0	0	0	0	7
Adam Smith, g	30	4-10	2-4	3	0	3	0	0	0	11
Devin Wilson, g	31	4-7	5-5	5	5	4	5	0	1	13
Joey van Zegeren	4	1-1	1-2	5	2	0	0	1	0	3
Ben Emelogu	22	6-13	3-3	4	5	3	2	0	0	19
Will Johnston	4	0-0	2-2	1	0	0	1	0	0	2
Trevor Thompson	15	2-7	0-0	6	2	0	1	5	0	4
C.J. Barksdale	26	7-12	2-2	6	1	3	2	1	0	16
TEAM				2						
Totals	200	36-69	22-26	52	21	16	16	9	1	105

3-Pointers	VT 11 (Eddie 5, Emelogu 4, Smith, Wood)
	VMI 10 (Glasgow 4, Hinton 3, Peterson 2, Eleby)
Blocks VT 9	(Thompson 5, Raines 2, Barksdale, van Zegeren)
\	/MI 6 (Covington 3, Anglade, Chapman, Hinton)
Steals	VT 1 (Wilson)
	VMI 7 (Peterson 4, Covington, Eleby, Glasgow)

Officials	Nestor, Nichols, Shev
Technicals	
Attendance	4,162

erce	nta	ges:	
/ B / A I			

VMI Virginia Tech		3FG%27. 3FG%64.	
VMI	33	59 –	- 92
Virginia Tech	44	61 –	- 105

## **GAME 5**

## MICHIGAN ST. 96, VIRGINIA TECH 77

NOV. 22, 2013 • 9:30 P.M. • BROOKLYN, N.Y

The Hokies fell 96-77 in their opening game of the Coaches vs. Cancer Classic at the Barclays Center in Brooklyn. **Jarell Eddle** finished the game with a career-high six threes as part of a 23-point effort, while **Adam Smith** led the team with 27 points.

The Hokies (3-2) got out to a slow start as Michigan State (5-0) took an early 10-5 lead, but Tech controlled the boards early on and it would eventually pay off. The Spartans struggled from beyond the arc early, unable to connect on their first six attempts. Tech took advantage and eventually tied the game at 10 on a Ben Emelogu three. C.J. Barksdale followed it up with a bucket of his own to give the Hokies their first lead of the game nearing the midway point in the half.

Following the under-12 media timeout, the Hokies went on an 8-0 run for their largest lead of the night at 20-14. The game saw six lead changes over the next three minutes of play, but Michigan State began to pull away in the closing minutes of the half. The final five minutes of the first period were dominated by Michigan State's Adreian Payne, who scored 11 of the team's 15 points in that time frame.

Eddie neared yet another 20-point half as he had 17 at the break, including 4 threes, while Payne put up 20 by halftime, as neither team saw another player score more than six points in the first half.

Michigan State continued to roll in the second half as it opened with a 13-3 run. The Hokies scored just nine points in the first ten minutes of the second half, but midway through the period Smith came alive for Tech. He scored nine straight points for the Hokies and was the only consistent source of production for the squad in the later part of the game.

Barksdale neared a double-double for the Hokies, finishing with eight points and seven boards, while Smith also grabbed six rebounds and had five assists. Payne, as well as Branden Dawson finished with double-doubles for the Spartans. Payne went for 29 and 10, while Dawson scored 12 points and brought down 10 rebounds.

#### VIRGINIA TECH (3-2, 0-0 ACC)

Player	MP	FG	FT	TR	PF	Α	TO	Blk	Stl	TP
Marshall Wood, f	19	2-2	1-1	5	1	1	1	0	0	5
Jarell Eddie, f	24	7-12	3-3	1	1	0	0	0	0	23
Devin Wilson, g	26	0-2	0-0	2	1	5	4	0	2	0
Cadarian Raines, f	12	0-5	0-0	2	3	0	1	0	0	0
Adam Smith, g	28	9-19	5-5	6	1	5	3	0	1	27
Chirstian Beyer	11	1-2	0-0	2	0	0	0	0	0	3
Joey van Zegeren	11	0-1	0-0	0	0	0	1	0	0	0
C.J. Barksdale	21	2-5	4-4	7	2	0	0	1	0	8
Will Johnston	12	1-3	1-2	3	1	1	0	0	0	4
Greg Donlon	1	0-1	0-0	0	0	0	0	0	0	0
Trevor Thompson	16	1-3	0-0	2	3	0	4	0	1	2
Ben Emelogu	19	2-6	0-0	2	3	1	3	0	0	5
TEAM				7						
Totals	200	25-61	14-1	5 39	16	13	17	1	4	77

## MICHIGAN STATE (5-0, 0-0 Big 10)

Player	MP	FG	FT	TR	PF	Α	TO	Blk	Stl	TP
Matt Costello, f	17	0-0	0-0	2	3	1	1	2	2	0
Branden Dawson, f	26	6-9	0-2	10	1	2	0	0	3	12
Keith Appling, g	31	5-9	0-1	1	2	7	0	0	3	13
Gary Harris, g	25	6-19	5-5	3	0	5	2	0	0	19
Adreian Payne, f	30	10-15	5-5	10	2	3	0	3	1	29
Alex Gauna	8	0-0	0-0	1	2	0	0	0	0	0
Gavin Schilling	4	1-1	0-0	1	1	0	0	0	0	2
Colby Wollenman	1	0-0	0-0	0	0	0	0	0	0	0
Alvin Ellis III	8	0-0	0-0	0	2	0	1	0	0	0
Kenny Kaminski	3	1-3	0-0	0	1	0	0	0	0	3
Russell Byrd	3	1-2	0-0	1	0	0	0	0	0	3
Dan Chapman	1	0-0	0-0	0	0	0	0	0	0	0
Keenan Wetzel	1	0-0	0-0	0	0	1	0	0	0	0
Denzel Valentine	19	3-6	0-0	1	2	4	2	1	2	7
Travis Trice	23	3-7	0-0	3	0	3	0	0	2	8
TEAM				1_						
Totals	200	36-71	10-13	34	16	26	6	6	13	96

3-Pointers VT	13 (Eddie 6, Smith 4, Beyer, Emelogu, Johnston)
	MSU 14 (Payne 4, Appling 3, Harris 2, Trice 2,
	Byrd, Kaminski, Valentine)
Blocks	VT 1 (Barksdales)
	MSU 6 (Payne 3, Costello 2, Valentine)
Steals	VT 4 (Wilson 2, Smith, Thompson)
	MSU 13 (Appling 3, Dawson 3, Costello 2,
	Trice 2 Valentine 2 Payne )

Trice 2, Valentine 2, Payne )										
Officials										
Attendance				6.115						
Percentages:										
Virginia Tech	FG%41.0	3FG%	48.1	FT%93.3						
Michigan State	FG%50.7	3FG%	40.0	FT%76.9						
Virginia Tech	33	44	_	77						
Michigan State	46	50	_	96						

## **GAME 6**

## SETON HALL 68, VIRGINIA TECH 67

NOV. 23, 2013 •7 P.M. • BROOKLYN, N.Y.

Senior **Jarell Eddie** earned his first double-double of the season, but the Virginia Tech men's basketball team came up just short against the Seton Hall Pirates, dropping its final game of the Coaches vs. Cancer Classic, 68-67 in the Barclays Center in Brooklyn. Eddie finished the game with 19 points and 10 rebounds, to go along with four assists and a career-high four blocks. The Pirates were led by Fuquan Edwin, who hit a late three to take the lead and made four free throws down the stretch to seal win for his team.

Tech got out to an impressive start, going up 8-0 on the Pirates to begin the game. Adam Smith hit a pair of jumpers from beyond the arc and Eddie added another three to open play. A 7-0 run for Seton Hall made it a two-possession game, but Tech held on to the advantage until a 12-3 Seton Hall run tied things up at 29 with just under six minutes remaining in the first half.

The two teams would trade the lead five times in the closing minutes of the first half, but Seton Hall took the 38-36 lead into the break.

Despite evening the game back up 16 seconds into the new half, it didn't take long for Seton Hall to regain and maintain its first-half lead. Tech kept things close and never let the Pirates make the difference more than five points during the second half.

With under five minutes to play, the Hokies took their first lead since a C.J. Barksdale bucket to start off the second half. Ben Emelogu hit a three to tie it and finished off a fast break started by Eddie with a dunk to put the Hokies up 57-55. Seton Hall tied it up at 57, but Tech wouldn't trail again until a three from Edwin made it 62-61 with 27 seconds on the clock. Tech was forced to foul in the closing seconds of the game and a costly turnover with 12 seconds remaining went on to make it a two-possession game.

Emelogu got it back within two when he hit a three with four seconds left, but Edwin made both free throws on the ensuing foul to make it a four-point difference. The freshman struck again from beyond the arc in the final second but the Hokies remained just short as time ran out.

## VIRGINIA TECH (3-3, 0-0 ACC)

Player	MP	FG	FT	TR	PF	Α	TO	Blk	Stl	TP
C.J. Barksdale, f	30	3-6	3-4	5	2	0	2	1	1	9
Jarell Eddie, f	37	6-19	4-5	11	3	4	2	4	1	19
Devin Wilson, g	30	0-3	2-2	5	4	8	2	0	1	2
Cadarian Raines, f	18	2-3	0-0	4	4	0	2	0	0	4
Adam Smith, g	26	4-9	0-0	3	1	1	2	0	0	11
Trevor Thompson	8	0-2	0-0	1	0	0	0	0	0	0
Joey van Zegeren	13	0-2	1-2	4	4	0	1	3	0	1
Ben Emelogu	24	7-11	0-0	0	2	0	1	0	0	18
Marshall Wood	14	1-2	1-2	3	2	1	2	0	0	3
TEAM				5						
Totals	200	23-57	11-15	41	22	14	14	8	3	67

## **SETON HALL (4-2, 0-0 BIG EAST)**

Player	MP	FG	FT	TR	PF	Α	TO	Blk	Stl	TP
Fuquan Edwin, g	34	5-15	6-6	6	3	1	2	1	3	18
Haralds Karlis, g	10	1-3	0-0	1	0	0	0	0	0	3
Eugene Teague, f	32	4-8	2-7	10	2	3	1	3	0	10
Sterling Gibbs, g	21	0-8	4-4	0	2	4	1	0	0	4
Brandon Mobley, f	32	0-4	1-2	8	3	0	1	0	0	1
Aaron Geramipoor	8	0-0	0-0	1	2	0	0	1	0	0
Jaren Sina	16	4-5	1-2	1	0	1	0	0	0	13
Tom Maayan	19	3-5	2-2	0	1	5	1	0	0	8
Stephanie Manga	7	0-5	0-0	4	1	0	1	0	0	0
Brian Oliver	21	3-9	2-2	6	1	0	0	0	0	11
TEAM				5						
Totals	200	20-62	18-2	5 42	15	14	7	5	3	68
<b>3-Pointers.</b> VT 10 (Emelogu 4, Eddie 3, Smith 3)										

3-Pointers	VT 10 (Emelogu 4, Eddie 3, Smith 3)
	SHU 10 (Sina 4, Oliver 3, Edwin 2, Karlis)
Blocks	VT 8 (Eddie 4, van Zegeren 3, Barksdale)
	SHU 5 (Teague 3, Edwin, Geramipoor)
Steals	VT 3 (Barksdale, Eddie, Wilson)
	SHU 3 (Edwin 3)

Officials	Riley, Regan, Ostwalt
Technicals	None
Technicals Attendance	N/A

Percentages:			
Virginia Tech	FG%40.4	3FG%52.6	FT%73.3
Seton Hall	FG%32.3	3FG%38.5	FT%72.0
Virginia Tech	36	31 —	67
Seton Hall	38	30 —	68

## VIRGINIA TECH 75, FURMAN 54

NOV. 26, 2013 • 7 P.M. • BLACKSBURG, VA.

Virginia Tech's **Jarell Eddie** scored 14 points to lead the hot-shooting Hokies to a 75-54 nonconference win over Furman. Eddie's 14 points – his seventh straight game in double figures – paced five Tech players in double figures. The Hokies also got 13 points from **Marshall Wood**, a career-high 12 points from **Will Johnston** and 11 points from **Adam Smith**. Johnston hit four 3-pointers, while Wood and Smith hit three 3's each, as the Hokies hit 12 3-pointers.

The performance marked the fourth straight game in which the Hokies have made at least 10 3-pointers. Eddie made 6 of 15 from the floor, including two threes, and he also grabbed 10 rebounds for his second straight double-double. It marked the fifth double-double of his career. Furman scored the first basket of the game on a jumper

by Stephen Croone. But the Hokies answered with an 18-1 run to take control of the game and never trailed again. In the second half, Tech built the lead to 22 points following a Wood 3-pointer with 14:30 left that gave the Hokies a 43-21 lead. Furman cut the lead to nine points on two occasions, the final coming on a Croone 3-pointer that sliced the lead to 51-42 with 7:40 remaining.

But the Hokies' Johnston answered with a 3-pointer with 7:11 remaining to start a 15-2 run that pushed the lead back to 66-44, and the Hokies weren't threatened again. Eddie scored seven of the 15 in that run.

Johnston, who played 26 minutes mainly because Ben

Johnston, who played 26 minutes mainly because Ben Emelogu was out (concussion-like symptoms), knocked down 4 of 6 from beyond the arc. Wood, who reached double figures for the first time this season, made 4 of 8 from the floor, including 3 of 5 from beyond the arc.

Virginia Tech also got a career-high 11 assists from freshman point guard Devin Wilson, who became the first Tech freshman to record 11 assists in a game since Dell Curry dished out 11 against Maryland-Eastern Shore on Dec. 4. 1982.

Croone led the Paladins with 27 points. He hit 8 of 14 from the floor and 10 of 11 from the free-throw line. Larry Wideman added 13 points for the Paladins, who only had four players score in the game.

## FURMAN (2-3, 0-0 Big South)

Player	МP	FG	FΤ	TR	PF	Á	то	Blk	Stl	TP
Kris Acox, f	25	0-2	0-0	4	4	0	1	0	1	0
Kendrec Ferrara, f	30	0-8	0-0	4	2	0	4	0	1	0
Aaron O'Neill, g	10	0-0	0-0	2	0	0	0	0	0	0
Stephen Croone, g	38	8-14	10-11	7	2	4	4	2	1	27
Larry Wideman, g	30	6-15	0-0	2	1	0	1	0	0	13
William Gates, Jr.	30	5-10	0-1	4	1	0	1	0	1	12
Keith Belfield	23	1-7	0-0	2	0	0	0	0	1	2
Dominic Early	4	0-0	0-0	1	1	0	0	0	0	0
Kevin Chusseu	10	0-0	0-0	1	2	0	0	0	0	0
TEAM				4						
Totals	200	20-56	10-12	31	13	4	11	2	5	54

## VIRGINIA TECH (4-3, 0-0 ACC)

Player	MP	FG	FT	TR	PF	Α	TO	Blk	Stl	TP
Cadarian Raines, f	3	0-0	0-0	1	0	0	0	0	0	0
Jarell Eddie, f	33	6-15	0-0	10	1	2	0	1	0	14
C.J. Barksdale, f	24	4-11	1-1	6	1	1	2	1	0	9
Adam Smight, g	29	4-10	0-0	1	2	3	2	0	0	11
Devin Wilson, g	31	2-4	2-3	4	3	11	1	0	0	6
Joey van Zegeren	22	4-5	2-4	5	1	0	3	1	1	10
Greg Donlon	1	0-0	0-0	0	0	0	0	0	0	0
Christian Beyer	2	0-0	0-0	0	0	0	0	0	0	0
Will Johnston	26	4-6	0-0	5	2	1	0	0	1	12
Trevor Thompson	10	0-0	0-0	1	1	0	2	1	0	0
Marshall Wood	19	4-8	2-2	4	2	1	1	1	0	13
TEAM										
Totals	200	28-59	7-10	37	13	19	11	5	2	75

3-Pointers	v i 12 (Johnston 4, Smith 3, Wood 3, Eddie 2)
	Furman 4 (Gates, Jr. 2, Croone, Wideman)
Blocks VT 5	(Barksdale, Eddie, Thompson, van Zegeren, Wood)
	Furman 2 (Croone)
Steals	VT 2 (Johnston, van Zegeren)
F	urman 5 (Acox, Belfield, Croone, Ferrara, Gates, Jr.)

Officials	Maxwell, Marotta, Perone
Technicals	None
Attendance	3,470
Percentages:	

Percentages:						
Furman	FG%.	35.7	3FG% 23.5	FT%83.3		
Virginia Tech	FG%.	47.5	3FG% 40.0	FT%70.0		
Furman	17	37	_	54		
Virginia Tech	31	44	_	75		

## **GAME 8**

## VIRGINIA TECH 81, RADFORD 56

NOV. 29, 2013 • 2 P.M. • BLACKSBURG, VA.

Virginia Tech guard **Adam Smith** scored 28 points to carry the Hokies past New River Valley rival Radford 81-56 in a nonconference game played Friday afternoon. Smith's 28 points were his career high as a Tech player, topping the 27-point outburst against Michigan State. He scored 32 in a game while at UNC Wilmington as a freshman before transferring to Tech before last season. Smith scored 17 of his 28 points in the first half for the Hokies, who used an 18-0 first-half run to break open the game against Radford, whose campus is only 15 miles from Tech's campus. Six different players scored in the run, and **Jarell Eddie**'s three-point play with 13:09 left in the half gave the Hokies a 23-5 lead.

The Hokies led by as many as 22 points in the half. Smith hit 7 of 12 from the floor and both of his free-throw attempts in the first 20 minutes. **C.J. Barksdale** added 10 points for the Hokies.

Radford (4-2), which made just four shots in the first 12:30 of the game, hit just 33.3 percent in the first half (10 of 30), including 1 of 10 from beyond the 3-point arc.

The Highlanders cut the lead to 62-48 on a 3-pointer by R.J. Price with 10:17 left in the game. But the Hokies scored six straight points, the last two coming on a basket by Barksdale with 7:57 remaining that pushed the Hokies' lead to 20. Virginia Tech wasn't threatened again.

Barksdale had 14 points and 10 rebounds for his second career double-double. Eddie added 13 points and 10 rebounds for his third double-double of the season and the sixth of his career.

The Hokies played without freshman guard **Ben Emelogu**, who sat out a second straight game with concussion-like symptoms. Emelogu, whom Johnson said would be re-evaluated on Sunday, is averaging 14 points per game.

## RADFORD (4-2, 0-0 Big South)

Player	MP	FG	- FI	IK	PF	Α_	10	BIK	Sti	IP
Javonte Green, f	19	6-11	3-3	6	3	0	1	0	2	15
Kyle Noreen, f	8	1-1	0-0	1	1	1	0	0	0	2
Brandon Holcomb, c	19	0-2	1-2	4	2	0	1	0	0	1
R.J. Price, g	29	4-16	0-0	1	2	2	3	1	0	11
Ya Ya Anderson, g	27	2-8	1-1	2	2	2	3	0	0	6
Kion Brown	20	2-3	3-5	2	3	0	2	0	0	7
Tai Owens	2	0-1	0-0	0	0	0	1	0	0	0
Rashun Davis	20	3-6	2-4	3	4	3	0	0	2	8
Allen Dickerson	19	2-5	0-0	0	1	1	0	0	0	4
Justin Cousin	14	0-1	2-2	1	1	0	0	0	0	2
Lucas Dyer	14	0-2	0-2	6	3	1	0	0	0	0
Kyle Gonzalez	1	0-0	0-0	0	0	0	0	0	0	0
Jalen Carethers	7	0-2	0-0	0	1	0	0	0	0	0
Juwan Wells	1	0-0	0-0	0	0	0	0	0	0	0
TEAM				3						
Totals	200	20-58	12-19	29	23	10	11	1	4	56

## VIRGINIA TECH (5-3, 0-0 ACC)

Player	MP	FG	FT	TR	PF	Α	TO	Blk	Stl	TP
Joey van Zegeren, f	16	0-0	1-2	6	5	2	2	3	1	1
Jarell Eddie, f	34	5-14	1-1	10	2	2	2	1	0	13
C.J. Barksdale, f	26	5-10	4-4	10	2	1	0	2	1	14
Adam Smith, g	36	9-18	8-10	4	1	5	0	0	0	28
Devin Wilson, g	26	3-5	1-2	2	4	3	4	0	1	8
Greg Donlon	1	1-1	0-0	1	0	0	0	0	0	2
Christian Beyer	2	0-0	0-0	0	0	0	0	0	0	0
Will Johnston	22	1-2	1-2	1	1	0	0	0	0	4
Trevor Thompson	13	0-0	1-2	1	1	0	1	1	1	1
Marshall Wood	24	3-4	3-3	6	3	0	1	1	0	10
TEAM							1_			
Totals 2	200	27-54	20-26	5 41	19	13	11	8	4	81

Officials Technicals Attendance				None
Percentages:				
Radford	FG%34.5	3FG%	18.2	FT%63.2
Virginia Tech	FG%50.0	3FG%	46.7	FT%76.9
Radford	28	28	_	56
Virginia Tech	48	33	_	81

## GAME 9

## VIRGINIA TECH 81, WINTHROP 63

DEC. 3, 2013 • 7 P.M. • BLACKSBURG, VA.

Despite playing without **Adam Smith** and **Ben Emelogu** because of injuries, the Virginia Tech Hokies got a career night from **Jarell Eddie** and pulled away from pesky Winthrop to record an 81-63 victory over the Eagles.

Smith missed the game with a calf strain, while Emelogu sat out a third straight game with concussion-like symptoms. With those two out, the Hokies relied on Eddie, and the senior delivered in a big way.

Eddie scored a career-high 34 points, surpassing his previous career high of 28 points, which came at UNC Greensboro last season. He hit 13 of 18 from the floor, including 6 of 8 from beyond the 3-point arc.

Eddie's six 3-pointers were one shy of the school record set by Malcolm Delaney at North Carolina in 2011. His 13 baskets were a career high and his six 3-pointers tied a career high.

Eddle started going off midway through the first half, scoring 17 straight points for the Hokies at one stretch en route to a 20-point first half. He hit 7 of 11 from the floor in the first 20 minutes, including 5 of 7 from beyond the 3-point arc. Tech hit seven 3-pointers and shot 53.6 percent from the floor in bolting to a 42-33 halftime lead.

Winthrop managed to hang around, though, and cut the Tech lead to 55-53 on a basket by Keon Johnson with 7:40 left in the game. But Eddie answered with a basket to push the lead to 57-53 and start a 17-4 run that helped the Hokies pull away.

**C.J. Barksdale** added 13 points for the Hokies, and Devin Wilson pitched in 11 points and eight assists. The Hokies also got solid minutes from **Joey van Zegeren**, who made his second straight start, and **Cadarian Raines**, with van Zegeren scoring nine points and Raines added eight off the bench. The trio of Barksdale, van Zegeren and Raines combined to hit 11 of 17 from the floor.

## WINTHROP (5-2, 0-0 Big South)

Player	MP	FG	- FI	IK	PF	Α	10	RIK	Sti	<u> 12</u>
Joab Jerome, f	33	4-11	3-4	2	2	1	2	0	1	13
James Bourne, f	29	2-2	3-4	2	2	0	0	0	0	7
Larry Brown, f	15	2-7	0-0	1	4	1	2	1	1	4
Keon Johnson, g	26	5-11	4-6	1	3	1	0	0	0	15
Andre Smith, g	28	4-14	0-0	4	2	0	0	0	2	9
Brandon Vega	14	1-3	0-0	1	3	5	1	0	1	2
Keon Moore	12	2-5	0-0	2	1	1	3	0	0	6
Donovan Carter	10	0-0	0-0	0	1	0	1	0	0	0
Josh Davenport	9	1-2	0-0	1	0	0	1	0	0	3
Jarad Scott	24	2-3	0-1	4	2	0	0	0	1	4
TEAM				4						
Totals	200	23-58	10-15	5 22	20	9	10	1	6	63

## VIRGINIA TECH (6-3, 0-0 ACC)

Player	MP	FG	FT	TR	PF	Α	TO	Blk	Stl	TP
Joey van Zegeren, f	21	4-6	1-5	7	4	0	3	2	1	9
Jarell Eddie, f	37	13-18	2-2	7	2	2	2	0	1	34
C.J. Barksdale, f	30	4-7	4-5	6	1	1	2	2	0	13
Devin Wilson, g	37	3-3	5-6	3	2	2	5	1	0	11
Will Johnston, g	30	1-7	0-0	0	2	2	0	0	0	3
Cadarian Raines	15	3-4	2-2	4	4	4	0	2	0	8
Christian Beyer	8	0-0	0-0	1	0	0	3	0	1	0
Trevor Thompson	2	0-0	0-0	0	0	0	0	0	0	0
Marshall Wood	20	1-3	0-0	7	0	0	3	1	0	3
TEAM				2						
Totals	200	29-48	14-20	37	15	16	18	8	3	81

Officials Styons, Anderson, Heater Technicals None Attendance 3,888

Winthrop Virginia Tech	FG%39.7 FG%60.4	3FG% 3FG%		FT%66.7 FT%70.0
Winthrop Virginia Tech	33 42	30 39	_	63 81

## VIRGINIA TECH 61, MIAMI 60 [OT]

DEC. 8, 2013 • 12:30 P.M. • CORAL GABLES, FLA.

A late run at the end of regulation helped lift the Virginia Tech men's basketball team past the Miami Hurricanes 61-60 in overtime on Sunday afternoon at the BankUnited Center. Senior **Jarell Eddie** led the Hokies with 24 points and eight rebounds, while Garrius Adams paced the Hurricanes with 14 points in each team's conference opener.

Eddie scored Tech's final 11 points as part of a 13-3 run in the last seven and a half minutes of the second half. Tech (7-3, 1-0 ACC) had numerous opportunities in the second half to regain a lead it hadn't seen since midway through the first half, but Miami (5-5, 0-1 ACC) had an answer and would not allow the Hokies to get within a possession.

Late in regulation, Tech freshman **Devin Wilson** was fouled and had the chance to tie it from the free-throw line, but he missed the front end of a 1-and-1. Miami's Adams was fouled on the rebound and made it a three-point game, going 1-for-2 from the line.

On the ensuing possession, Eddie was guarded tightly in the corner but pulled up anyway and nailed the 3-pointer to tie it up at 56 with 45 seconds on the clock. On Miami's next time down the court, Davon Reed airballed a 3 that sailed out of bounds with 14 seconds to play. Eddie's attempt at a final shot was blocked and things headed to overtime

Adams was the first to strike in extra time for Miami, but Tech sophomore **Marshall Wood** quickly answered with a 3 for the Hokies. With Tech trailing by two and less than 30 seconds to play, Eddie hit a jumper to put the Hokies up 61-59. Adams was fouled on Miami's next possession, but he only made one of his two free throws with seven seconds left. Miami got the rebound, but an errant shot hit the back of the backboard, and the Hokies escaped.

Redshirt sophomore **Joey van Zegeren** had a career-high 10 rebounds by the half and neared a double-double by game's end, adding eight points. Freshman **Ben Emelogu** was the only other Tech player to score in double figures, finishing with 11 points, while Wilson finished the game with five assists.

James Kelly had 12 points and nine rebounds for the Hurricanes, while Reed added 10 points. Neither team shot particularly well in the game, both under 35 percent.

## VIRGINIA TECH (7-3, 1-0 ACC)

Player	MP	FG	FT	TR	PF	Α	TO	Blk	Stl	TP
Joey va Zegeren, f	35	4-9	0-0	10	3	0	2	2	1	8
Devin Wilson, g	40	0-2	1-3	2	4	5	1	0	1	1
Will Johnston, g	3	0-1	0-0	2	0	0	0	0	0	0
Jarell Eddie, f	43	9-23	0-0	8	1	0	2	0	2	24
Marshall Wood, f	30	3-9	0-0	6	0	1	2	0	1	9
Adam Smith	21	3-9	0-0	1	0	3	0	0	0	8
Cadarian Raines	11	0-1	0-0	1	2	0	0	0	0	0
Ben Emelogu	34	5-14	0-0	5	0	2	2	0	1	11
Christian Beyer	4	0-1	0-0	1	2	0	0	1	0	0
Trevor Thompson	4	0-0	0-0	0	1	0	0	0	0	0
TEAM				7			1			
Totals	225	24-69	1-3	43	13	11	10	3	6	61

## MIAMI (5-5, 0-1 ACC)

Player	MP	FG	FT	TK	PF	Α	TO	BIK	Sti	TP
Davon Reed, g	32	4-10	1-2	5	0	0	3	0	0	10
Rion Brown, g	38	4-15	0-0	4	2	2	0	0	1	9
Donnavan Kirk, f	29	2-7	2-4	11	1	0	3	2	0	6
Garrius Adams, f	34	5-9	2-4	3	2	2	0	1	1	14
James Kelly, f	31	5-14	2-2	9	4	0	2	0	1	12
Raphael Akpejiori	9	0-1	0-0	2	2	0	1	0	0	0
Manu Lecomte	27	3-8	1-2	4	2	2	3	0	1	7
Erik Swoope	4	0-0	0-0	2	0	1	0	0	0	0
Tonye Jekiri	21	1-5	0-0	7	0	0	0	1	0	2
TEAM				3						
Totals	225	24-69	8-14	50	13	7	12	4	4	60

Officials	Ayers, Driscol, Luckie
Technicals	None
Attendance	6,270

Percentages:				
Virginia Tech Miami			3FG%35.3 3FG%26.7	
Virginia Toch	22	33	5	61

25

31

Miami

## GAME 11

## VCU 82, VIRGINIA TECH 52

DEC. 21, 2013 • 5:30 P.M. • RICHMOND, VA.

VCU guard Melvin Johnson scored 19 of his career-high 27 points in the first half and sparked a big first-half run, as the Rams downed the Hokies 82-52 in a Governor's Holiday Hoops Classic game played at the Richmond Coliseum.

Jarell Eddie and Ben Emelogu paced the Hokies with 12 points, but Tech shot just 35.4 percent from the floor and turned the ball over a season-high 27 times. VCU scored 42 points off the Hokies' turnovers.

Tech actually led early in this one, scoring the game's first six points. But after **C.J. Barksdale**'s basket with 15:47 remaining that gave the Hokies an 8-6 lead, things fell apart.

The Rams scored 31 straight points to take a 37-8 lead. Johnson hit five of his six first-half 3-pointers in the run, and he capped the run with a 3-pointer that gave the Rams a 19-point bulge with 6:03 left in the half.

VCU's fullcourt pressure defense was just too much for the Hokies, who turned the ball over 15 times in the first 20 minutes and made just 8 of 24 from the floor (33 percent).

The Hokies, who are one of the best 3-point shooting teams in the nation, hit nine against the Rams, with Eddie hitting 4 of 7 from beyond the arc. **Marshall Wood** hit two, and Tech hit 9 of 20 for the game.

Making matters worse for the Hokies, they lost two players to injuries – Barksdale and guard **Adam Smith**. Barksdale sprained an ankle, while Smith re-aggravated a calf injury. Barksdale scored two points in seven minutes before leaving, while Smith scored three points in 15 minutes before his departure.

## VCU (10-3, 0-0 A-10)

Player	MP	FG	FT	TR	PF	Α	то	Blk	Stl	TP
Briante Weber, g	23	4-7	0-0	4	2	4	2	0	4	8
Rob Brandenber, g	26	1-6	3-4	2	0	1	0	0	2	5
Juvonte Reddic, f	25	5-10	0-2	11	2	1	1	1	3	10
Jordan Burgess, g	15	1-4	1-2	2	2	0	1	0	2	4
Treveon Graham, g	23	3-9	0-0	7	1	4	0	1	1	7
Jairus Lyles	2	0-1	0-0	0	0	0	0	0	0	0
JeQuan Lewis	17	2-7	1-1	0	2	6	1	0	5	5
Terrance Shannon	13	2-3	1-4	0	1	0	1	0	0	5
Doug Brooks	8	2-5	0-0	2	1	0	0	1	1	6
Mo Alie-Cox	13	2-3	1-3	7	0	1	1	1	0	5
Torey Burston	1	0-1	0-0	0	0	0	0	0	0	0
Jarred Guest	12	0-1	0-0	0	1	0	0	1	2	0
Melvin Johnson	19	8-13	3-4	1	3	0	0	0	2	27
Emerson Burk	1	0-0	0-0	0	0	0	0	0	0	0
TEAM				2						
Totals	220	30-70	10-20	38	15	17	7	5	22	82

## VIRGINIA TECH (7-4, 1-0 ACC) Player MP FG FT TR PF A TO BIK StI TP

Player	IVIP	ru	гі	ın	РГ	м_	10	DIK	วน	IP
Joey van Zegeren, f	20	2-3	0-0	5	4	0	1	3	0	4
Devin Wilson, g	32	1-4	2-4	4	2	4	6	0	1	4
Ben Emelogu, g	28	3-10	5-6	6	4	1	7	0	1	12
Jarell Eddie, f	32	4-10	0-4	1	3	4	5	0	0	12
Marshall Wood, f	17	2-5	0-0	4	1	0	2	0	0	6
Adam Smith	15	1-5	0-0	1	0	0	2	0	0	3
Greg Donlon	1	0-0	0-0	0	1	0	0	0	0	0
Christian Beyer	16	1-3	0-0	8	3	0	2	0	0	2
Will Johnston	15	1-2	0-0	1	0	0	0	0	0	3
Trevor Thompson	18	1-5	2-4	8	2	0	2	1	0	4
C.J. Barksdale	7	1-1	0-0	1	0	0	0	0	0	2
TEAM				5						
Totals	220	17-48	9-18	44	20	9	27	4	3	52

 Officials
 Hees, Ayers, Comer

 Technicals
 None

 Attendance
 10,605

## Percentages:

60

VCU Virginia Tech	FG%42 FG%35			
VCU	42	40	_	82
Virginia Tech	22	30		52

## **GAME 12**

## VIRGINIA TECH VS. UNC GREENSBORO

DEC. 28, 2013 • 12 P.M. • BLACKSBURG, VA.

# THE STAT CREW SYSTEM Virginia Tech Combined Team Statistics (as of Dec 21, 2013) All games

RECORD:	OVERALL	HOME	AWAY	NEUTRAL
ALL GAMES	7-4	6-1	1-0	0-3
CONFERENCE	1-0	0-0	1-0	0-0
NON-CONFERENCE	6-4	6-1	0-0	0-3

					Total		3-Poir	nt	F-Throw		Rebounds											
##	Player	gp-gs	min	avg	fg-fga	fg%	3fg-fga	3fg%	ft-fta	ft%	off	def	tot	avg	pf	dq	а	to	blk	stl	pts	avg
31	Jarell Eddie	11-11	360	32.7	72-162	.444	39-79	.494	22-30	.733	12	59	71	6.5	19	0	17	20	7	5	205	18.6
15	Ben Emelogu	8-1	196	24.5	37-83	.446	18-41	.439	17-21	.810	7	20	27	3.4	24	1	11	18	3	3	109	13.6
03	Adam Smith	10-8	275	27.5	47-114	.412	19-45	.422	18-22	.818	3	26	29	2.9	13	0	27	16	0	2	131	13.1
42	C.J. Barksdale	7-4	164	23.4	26-52	.500	1-7	.143	18-20	.900	14	27	41	5.9	9	0	6	8	8	3	71	10.1
11	Devin Wilson	11-11	356	32.4	20-44	.455	1-7	.143	32-45	.711	4	37	41	3.7	33	1	59	37	1	7	73	6.6
33	Marshall Wood	11-7	213	19.4	21-49	.429	13-27	.481	11-12	.917	11	43	54	4.9	13	0	7	15	5	1	66	6.0
04	Cadarian Raines	9-7	143	15.9	17-31	.548	0-0	.000	13-17	.765	12	20	32	3.6	24	0	6	10	9	4	47	5.2
02	Joey van Zegeren	11-4	192	17.5	19-38	.500	0-1	.000	11-28	.393	25	31	56	5.1	31	2	3	15	23	4	49	4.5
25	Will Johnston	10-2	129	12.9	10-23	.435	10-22	.455	4-6	.667	2	11	13	1.3	7	0	3	1	0	1	34	3.4
32	Trevor Thompson	10-0	124	12.4	10-28	.357	0-0	.000	13-25	.520	9	26	35	3.5	16	0	1	13	12	3	33	3.3
22	Christian Beyer	9-0	69	7.7	3-7	.429	1-3	.333	1-4	.250	7	14	21	2.3	8	0	2	6	1	1	8	0.9
14	Greg Donlon	4-0	4	1.0	1-2	.500	0-0	.000	0-0	.000	0	1	1	0.3	1	0	0	0	0	0	2	0.5
	Team										20	21	41					4				
	Total	11	2225		283-633	.447	102-232	.440	160-230	.696	126	336	462	42.0	198	4	142	163	69	34	828	75.3
	Opponents	11	2225		275-718	.383	84-263	.319	144-221	.652	140	251	391	35.5	211	-	132	98	44	81	778	70.7

TEAM STATISTICS	VT	OPP
SCORING	828	778
Points per game	75.3	70.7
Scoring margin	+4.5	-
FIELD GOALS-ATT	283-633	275-718
Field goal pct	.447	.383
3 POINT FG-ATT	102-232	84-263
3-point FG pct	.440	.319
3-pt FG made per game	9.3	7.6
FREE THROWS-ATT	160-230	144-221
Free throw pct	.696	.652
F-Throws made per game	14.5	13.1
REBOUNDS	462	391
Rebounds per game	42.0	35.5
Rebounding margin	+6.5	-
ASSISTS	142	132
Assists per game	12.9	12.0
TURNOVERS	163	98
Turnovers per game	14.8	8.9
Turnover margin	-5.9	-
Assist/turnover ratio	0.9	1.3
STEALS	34	81
Steals per game	3.1	7.4
BLOCKS	69	44
Blocks per game	6.3	4.0
ATTENDANCE	32724	16875
Home games-Avg/Game	7-4675	1-6270
Neutral site-Avg/Game	-	3-3535

Score by Periods	1st	2nd	OT	Totals
Virginia Tech	384	439	5	828
Opponents	360	414	4	778

Date	9	Opponent		Score	Att.
11/0	9/13	USC UPSTATE	L	63-64	5321
11/1	2/13	WEST VIRGINIA	W	87-82	5049
11/1	5/13	WESTERN CAROLINA	W	79-61	5617
11/1	8/13	VMI	W	105-92	4162
11/2	2/13	vs Michigan State	L	77-96	0
11/2	3/13	vs Seton Hall	L	67-68	0
11/2	6/13	FURMAN	W	75-54	3470
11/2	9/13	RADFORD	W	81-56	5217
12/0	3/13	WINTHROP	W	81-63	3888
* 12-0	8-13	at Miami	Wot	61-60	6270
12/2	1/13	vs VCU	L	52-82	10605

<sup>\* -</sup> Conference game

THE STAT CREW SYSTEM
Virginia Tech Team Game-by-Game Comparison (as of Dec 22, 2013)
All games

Opponent	1st	2nd	Score	Mar	Total FG	FG Pct	3-Pointers	3FG Pct	Free Throws	FT Pct	Rebo	unds	Assist	T/Over	Block	Steal	Fouls
USC UPSTATE	31/33	32/31	63-64	(1)	23-59/24-64	.390/.375	8-22/5-16	.364/.313	9-18/11-16	.500/.688	39/39	-	11/14	10/9	6/9	3/4	12/16
WEST VIRGINIA	36/41	51/41	87-82	+5	26-57/25-70	.456/.357	5-15/11-24	.333/.458	30-38/21-33	.789/.636	43/43	-	7/14	16/11	13/1	0/7	25/28
WESTERN CAROLINA	38/18	41/43	79-61	+18	25-52/20-61	.481/.328	6-13/3-25	.462/.120	23-41/18-31	.561/.581	46/32	+14	13/9	13/10	4/4	5/6	22/32
VMI	44/33	61/59	105-92	+13	36-69/33-79	.522/.418	11-17/10-36	.647/.278	22-26/16-23	.846/.696	52/31	+21	16/8	16/4	9/6	1/7	21/20
Michigan State	33/46	44/50	77-96	(19)	25-61/36-71	.410/.507	13-27/14-35	.481/.400	14-15/10-13	.933/.769	39/34	+5	13/26	17/6	1/6	4/13	16/16
Seton Hall	36/38	31/30	67-68	(1)	23-57/20-62	.404/.323	10-19/10-26	.526/.385	11-15/18-25	.733/.720	41/42	(1)	14/14	14/7	8/5	3/3	22/15
FURMAN	31/17	44/37	75-54	+21	28-59/20-56	.475/.357	12-30/4-17	.400/.235	7-10/10-12	.700/.833	37/31	+6	19/4	11/11	5/2	2/5	13/13
RADFORD	48/28	33/28	81-56	+25	27-54/20-58	.500/.345	7-15/4-22	.467/.182	20-26/12-19	.769/.632	41/29	+12	13/10	11/11	8/1	4/4	19/23
WINTHROP	42/33	39/30	81-63	+18	29-48/23-58	.604/.397	9-20/7-22	.450/.318	14-20/10-15	.700/.667	37/22	+15	16/9	18/10	8/1	3/6	15/20
Miami	23/31	33/25	61-60	+1	24-69/24-69	.348/.348	12-34/4-15	.353/.267	1-3/8-14	.333/.571	43/50	(7)	11/7	10/12	3/4	6/4	13/13
VCU	22/42	30/40	52-82	(30)	17-48/30-70	.354/.429	9-20/12-25	.450/.480	9-18/10-20	.500/.500	44/38	+6	9/17	27/7	4/5	3/22	20/15

Note: Game totals are displayed in the format TEAM/OPPONENT for each category

# THE STAT CREW SYSTEM Virginia Tech Points-Rebounds-Assists (as of Dec 22, 2013) All games

				02	03	04	11	14	15	22
Opponent	Date	Score		ZEGEREN,JO	SMITH,ADAM	RAINES,CAD	WILSON, DEV	DONLON,GRE	EMELOGU,BE	BEYER,CHRI
USC UPSTATE	11/09/13	63-64	L	2-7-0	7-3-3	17-4-1	4-4-3	DNP	6-1-2	0-4-1
WEST VIRGINIA	11/12/13	87-82	W	2-3-0	19-4-1	4-4-0	16-5-4	DNP	22-6-1	3-5-0
WESTERN CAROLINA	11/15/13	79-61	W	9-4-1	6-3-3	5-7-2	8-5-4	DNP	16-3-1	0-0-0
VMI	11/18/13	105-92	W	3-5-0	11-3-3	9-5-2	13-5-4	DNP	19-4-3	DNP
vs Michigan State	11/22/13	77-96	L	0-0-0	27-6-5	0-2-0	0-2-5	0-0-0	5-2-1	3-2-0
vs Seton Hall	11/23/13	67-68	L	1-4-0	11-3-1	4-4-0	2-5-8	DNP	18-0-0	DNP
FURMAN	11/26/13	75-54	W	10-5-0	11-1-3	0-1-0	6-4-11	0-0-0	DNP	0-0-0
RADFORD	11/29/13	81-56	W	1-6-2	28-4-5	DNP	8-2-3	2-1-0	DNP	0-0-0
WINTHROP	12/03/13	81-63	W	9-7-0	DNP	8-4-1	11-3-8	DNP	DNP	0-1-1
at Miami	12-08-13	61-60	W	8-10-0	8-1-3	0-1-0	1-2-5	DNP	11-5-2	0-1-0
vs VCU	12/21/13	52-82	L	4-5-0	3-1-0	DNP	4-4-4	0-0-0	12-6-1	2-8-0
				25	31	32	33	42		
Opponent	Date	Score		JOHNSTON,W	EDDIE,JARE	THOMPSON,T	WOOD,MARSH	BARKSDALE,		
USC UPSTATE	11/09/13	63-64	L	6-0-0	18-7-1	DNP	3-3-0	DNP		
WEST VIRGINIA	11/12/13	87-82	W	0-0-0	10-3-1	7-5-0	4-6-0	DNP		
WESTERN CAROLINA	11/15/13	79-61	W	0-0-0	17-6-0	15-11-1	3-2-1	DNP		
VMI	11/18/13	105-92	W	2-1-0	21-7-1	4-6-0	7-8-0	16-6-3		
vs Michigan State	11/22/13	77-96	L	4-3-1	23-1-0	2-2-0	5-5-1	8-7-0		
vs Seton Hall	11/23/13	67-68	L	DNP	19-11-4	0-1-0	3-3-1	9-5-0		

14-10-2

13-10-2

34-7-2

24-8-0

12-1-4

0-1-0

1-1-0

0-0-0

0-0-0

4-8-0

13-4-1

10-6-0

3-7-2

9-6-1

6-4-0

9-6-1

13-6-1

DNP

2-1-0

14-10-1

**FURMAN** 

**RADFORD** 

WINTHROP

at Miami

vs VCU

11/26/13

11/29/13

12/03/13

12-08-13

12/21/13

75-54 w

81-56 w

81-63 w

61-60 w

52-82 L

12-5-1

4-1-0

3-0-1

0-2-0

3-1-0