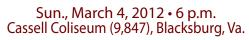


### Game 31

NC State



# Hokies celebrate Senior Night in Cassell Coliseum against the Wolfpack





Series vs. NCSU: NCSU, 34-14 Series Streak: VT, four Last Meeting vs. the Wolfpack: VT, 77-69, 2-2-11, RBC Center Live Stats: hokiesports.com

Radio: Virginia Tech IMG Sports Network TV: ESPNU

# NOTING THE HOKIES

#### **About This Evening's Game**

Virginia Tech is 15-15 on the season and 4-11 in ACC play. NC State is 19-11 overall and 8-7 in ACC action. This is the Hokies' final game of the regular season.

#### The Loss at Clemson

The Hokies dropped yet another heartbreaker, 58-56, at Clemson on Thursday night. Tech had a final possession in regulation, but missed two free throws that would have tied the game. Jarell Eddie had 15 points in the loss. Cadarian Raines scored 12 points and Dorenzo Hudson had 11 points.

#### **Eddie Honored**

Jarell Eddie has been named to the 2012 All-ACC Academic Men's Basketball team.

#### Streak Snapped

Erick Green's streak of 30 straight games with double-figures scoring was snapped in the loss at Clemson, as Green finished with eight points.

#### Close in the ACC

Twelve of the Hokies' 15 ACC games this season have been decided by five points or fewer, including the last six games.

#### **Davila Injury Update**

Victor Davila (left groin) has missed the last five Virginia Tech games. He is questionable for tonight's contest.

#### **Greenberg Facts**

Seth Greenberg is 169-121 (.583) at Virginia Tech and 382-291 (.568) in his 22nd season as a collegiate head coach. Greenberg is 111-37 (.750) as a head coach in Cassell Coliseum.

#### **Senior Night**

Tonight, the Hokies will honor four senior players for their dedication to Virginia Tech Basketball. Dorenzo Hudson, Victor Davila, JT Thompson and Joey Racer all will be making their final regular season appearances in Cassell Coliseum. The Hokies will also recognize senior manager **Jeff Diepenbrock** for his work with the program.

We would like to thank all the seniors for their efforts and wish them all success in the future.

2011-12 Schedule & Results (15-15, 4-11 ACC)

<b>Date O</b> 11/12	pponent ETSU (ESPN3)	W	64-53
NIT Sea 11/14 11/15	ason Tip-Off – Blacksburg, Va MONMOUTH# (ESPN3) FIU# (ESPNU)	W W	91-46 78-63
NIT Sea 11/23 11/25	ason Tip-Off – New York, N.Y. #5/5 Syracuse^ (ESPN2) Oklahoma State^ (ESPN)	L W	58-69 59-57
11/27	ST. BONAVENTURE (ESPN3)	W	73-64
<b>Big Ten</b> 11/30	A/ACC Challenge at Minnesota% (ESPN2)	L	55-58
12/ 4 12/ 7 12/11 12/17 12/19 12/22 12/31 1/ 7 1/10 1/14 1/19 1/22 1/25 1/28 2/ 2 2/ 4 2/ 9 2/ 12 2/ 16 2/ 18 2/ 21 2/ 18 2/ 21 2/ 18	KANSAS STATE (ESPNU) at Rhode Island (Cox HD) NORFOLK STATE (ESPN3) CAMPBELL (ESPN3) NORTH FLORIDA (ACC.com) EASTERN MICHIGAN (ESPN3) at Oklahoma State (ESPN2) at Wake Forest* (ACCN\$) FLORIDA STATE* (ESPNU) at Boston College* (RSN\$) #8/8 UNC* (ESPN\$) at #15/17 Virginia* (ESPNU) BYU (ESPN3) at Maryland* (ACCN\$) #7/5 DUKE* (ESPN\$) at Miami* (ESPN2\$) BOSTON COLLEGE* (ESPNU) at #20/21 Florida St.* (ESPN2\$) GEORGIA TECH* (RSN\$) #25/arv VIRGINIA* (ESPNU) at #5/4 Duke* (ACCN\$) at Clemson* (ACCN\$)	L W W W W W L L L W L W L W L W (OT) L (OT)	61-69 78-67 73-60 85-60 84-55 71-50 67-61 55-58 59-63 59-61 68-82 47-45 68-70 69-73 60-75 67-65 49-65 66-65 47-48 74-73 59-61 65-70 56-58
3/ 4 3/ 8- 3/11	NC STATE*	6 p.m. ACCN/ESP	ESPNU N/2/ESPNU

- \* Atlantic Coast Conference Games
- # NIT Season Tip-Off, Blacksburg, Va.
- ^ NIT Season Tip-Off, New York, N.Y.
- % Big Ten/ACC Challenge, Minneapolis, Minn.
- \$ Also shown on ESPN3

All times are EST and are subject to change

# Hokies' Active Roster

No.	Name	POS	HT	WT	CL	HOMETOWN
1	Robert Brown	G	6-5	190	Fr.	Clermont, Fla.
2	Joey van Zegeren	F	6-10	206	Fr.	Hoogeveen, The Netherlands
4	Cadarian Raines	F	6-9	238	r-So.	Petersburg, Va.
5	Dorenzo Hudson	G	6-5	220	r-Sr.	Charlotte, N.C.
10	Marquis Rankin	G	6-1	165	Fr.	Charlotte, N.C.
11	Erick Green	G	6-3	185	Jr.	Winchester, Va.
14	Victor Davila	F	6-8	242	Sr.	Canovanas, P.R.
15	Dorian Finney-Smith	F	6-8	192	Fr.	Portsmouth, Va.
24	Joey Racer	G	6-1	165	Sr.	Berryville, Va.
25	Will Johnston	G	6-3	185	Fr.	Midlothian, Va.
31	Jarell Eddie	G/F	6-7	218	So.	Charlotte, N.C.
42	C.J. Barksdale	F	6-8	232	Fr.	Danville, Va.

#### **Television**

FSPNII

Justin Kutcher, Hubert Davis & Jeannine Edwards



#### Radio

Virginia Tech IMG Sports Network Bill Roth & Mike Burnop

# Follow us on twitter @VT\_MBBall

#### **Virginia Tech Athletics Communications**

**Primary Contact** 

Bill Dyer - Associate Director wdyer@vt.edu

(o) - 540-231-8853 (c) - 540-998-5906

Secondary Contact

Rachel Perreault - Communications Assistant rachelp5@vt.edu

(o) - 540-231-2228



#### Last Time Out: Clemson 58, VT 56

The Hokies dropped yet another heartbreaker, as they lost at Clemson, 58-56, on Thursday night ... The game was close throughout and Tech had the final possession, but missed free throws at the end and Clemson held on for the win ... Jarell Eddie led the Hokies with 15 points. Cadarian Raines had 12 points and Dorenzo Hudson added 11 points in the loss.

#### The Series vs. NC State

The Wolfpack hold a 34-14 advantage against Virginia Tech in the all-time series ... Tech has won the last four meetings in the series, most recently a 77-69 win in Raleigh last season ... Tech is 7-10 in home games in the series and 3-3 in Cassell Coliseum ... The Hokies are 5-6 against NCSU since joining the ACC and 5-5 in ACC regular season games ... Tech is 6-27 against NC State in all conference games, including Southern Conference games ... Along with Blacksburg and Raleigh, the two teams have met in Lynchburg, Richmond, Charlotte, Durham and Tampa, Fla.

#### **Congratulations, Seniors**

Tonight's game marks the final home regular season game for four Virginia Tech players ... **Dorenzo Hudson**, **JT Thompson**, **Victor Davila** and **Joey Racer** will take their final bows in front of the home crowd ... This group of seniors have a four-year record of 81-51 ... Factor in the fifth year for Thompson and Hudson and that record is a five-year mark of 102-65... We would also like to recognize senior team manager **Jeff Diepenbrock** for his contributions to the program ... Thank you for your dedication to Virginia Tech Basketball.

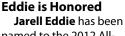
#### **Hokies and Tigers Keep It Close**

The series between the Hokies and Tigers has had a habit of producing close games and this season was no exception ... Since Tech joined the ACC in the 2004-05 season, 10 of the 12 games have been decided by five-orfewer-points ... Almost all of the games have been decided in the last minute of the game. ... The average point differential in a Clemson-Virginia Tech game since Tech joined the ACC is 3.6 points per game ... The average score in the series is 70.2 - 69.8, Clemson ... Tech defeated Clemson, 67-65, in Cassell Coliseum on Feb. 4 and lost, 58-56, at Clemson on March 1.

Victor Davila

#### **Injury Report**

**Victor Davila** has missed the last five games with a hip/groin injury ... Davila is questionable for the NC State game.



Jarell Eddie has been named to the 2012 All-Atlantic Coast Conference Academic Men's Basketball team ... The sophomore from Charlotte, N.C., was one of 12 players from seven ACC schools named to the team.



Jarell Eddie

#### Green Sees Streak Ends

With his eight points in the loss at Clemson, **Erick Green** snapped a streak that had seen him score in double-figures in all 27 games that he had played this season and in 30

consecutive games over the last two seasons ... That was the longest active streak of double-figure games among ACC players ... Green missed the season-opening win over ETSU this year with a strained achilles tendon and did not play at Boston College due to a knee injury ... The last Hokie to



Erick Green

record at least 30 consecutive double figure scoring games was Malcolm Delaney, who recorded 32 consecutive games in double figures, beginning with 15 points in the win over Miami in the 2008 ACC Tournament in Charlotte and ending the next year on with eight points at Duke on Feb. 8, 2009.

#### More Points on Green

In the loss at Miami, **Erick Green** scored his 800th career point ... Green only scored 88 points as a freshman, but is quickly approaching the 1,000 career-point mark ... He currently has 889 career points.

#### **More Better**

The loss at #5 Duke on Feb. 25 was the Hokies' seventh game of the season against a nationally-ranked team ... Tech played just four ranked teams last season ... The last time Tech played more than seven ranked teams in a season was the 2008-09 season, when the Hokies played a school record eight ranked teams.

#### **Hokies vs. Ranked Teams**

With the loss at #5 Duke, the Hokies are 12-37 against nationally ranked teams since joining the ACC for the 2004-05 season and 13-41 against nationally ranked teams under **Seth Greenberg** ... Tech is 29-145 all-time against teams ranked in the AP poll and is 1-5 this season against ranked teams ... These numbers are only for teams ranked in the AP poll.



forced into extra long service in the loss at #20/21 Florida State with the injuries to **Victor Davila** and **C.J. Barksdale** ... Raines played 23 minutes in



Cadarian Raines

Raines played 23 minutes in the game, despite missing a large chunk of the second half suffering from gramps

half suffering from cramps ... The cramping was so bad, Raines recieved an IV in the locker room after the game ... The 23 minutes played was the most by Raines in an ACC game ... Raines made two of his three field goal attempts and also pulled down six rebounds in the game ... In the win over Georgia Tech, Raines set new then-career-highs wth 13 points and 37 minutes played.

#### **More On Raines**

In the Hokies' overtime loss at #5 Duke, **Cadarian Raines** posted his best career game ... Raines made seven-of-10 field goal attempts and two-of-three free throw attempts for a career-high 16 points ... He also recorded two blocked shots in a career-high 39 minutes of action ... He scored 12 points and grabbed eight rebounds in the loss at Clemson ... In his last four games, Raines is averaging 11.8 points per game.

#### Davila Was Stepping It Up

Victor Davila was playing his best basketball at Virginia Tech prior to his injury ... Davila has missed the last five games with a hip/groin injury ... Prior to his injury, he was 26-of-38 from the field, shooting 68.4 percent from the floor in the previous seven games ... He was averaging 9.4 points and 5.4 rebounds per game (both higher than his season average) ... He had made 14-of-19 free throw attempts, shooting 73.7 percent from the line ... Davila missed the Florida State, Georgia Tech and Virginia games ... The FSU game snapped Davila's streak of 64 consecutive starts, dating back to his sophomore year.

#### **Back-to-Back Ranked Teams**

Virginia Tech played #8/8 UNC on Jan. 19 and #15/17 UVa on Jan. 22 ... That was the first time since the 2009-10 season that Tech had played consecutive games against ranked teams ... On Jan. 10, 13 and 16 of 2010, Tech played three straight games against #9 UNC (78-64 road loss), #23 Miami (81-66 home win) and #25 Florida State (63-58 road loss) ... The Hokies also played back-to-back games against ranked teams last week, as Tech lost to #25 Virginia on Tuesday night and lost at #5 Duke on Saturday.



#### More Than Ever Before

Cadarian Raines has made six starts and has appeared in all 30 games this season ... Those numbers surpass his combined total of 25 games and no career starts in his first two seasons at Virginia Tech ... Raines was bothered by foot problems his first two years at Tech and was forced to redshirt last season after only four games ... He has scored 165 points this season and has 116 rebounds ... He had 33 points and 39 rebounds total in his first two seasons at Tech ... Jarell Eddie has also surpassed his totals from all of last season.

#### A New Way to Choose

**Seth Greenberg** told the media following

the win over Boston College that he had chosen that game's starting line-up by selecting the five players that had practiced the hardest in the team's final practice before the BC game ... He also stated that that would continue to be the way that he selects future startling line-ups ... He



Seth Greenberg

said this is a way to reward players for their efforts in practice.

#### Stingy with the Ball

In the win over Georgia Tech, the Hokies committed just five turnovers in the 45 minutes of action, including just two in the second half and no turnovers in overtime ... The five turnovers are the fewest for the Hokies this season and the fewest since committing five turnovers in the win at lowa on Dec. 1, 2009 ... The last time the Hokies committed fewer than five turnovers in a game was on March 9, 2007, when the Hokies committed a school-record fewest two turnovers in the win over Wake Forest in the quarterfinals of the 2007 ACC Tournament in Tampa, Fla. ... The five turnovers in the Georiga Tech game ties the school record for fewest turnovers in a regular season ACC game, originally set on Jan. 31, 2007, vs. N.C. State in Cassell Coliseum.

#### **Thursdays**

Feb. 16 marked the third consecutive week that the Hokies had played on a Thursday night, the first time that has happened since joining the ACC in the 2004-05 season ... The loss at Clemson was the fifth of five Thursday ACC games this season, the most Thursday games since joining the league ... The Hokies will have at least one more Thursday game, as Tech will play in the first round of the 2012 ACC Tournament on Thursday, March 8 in Phillips Arena in Atlanta.

#### 5-in-12

Earlier this season, the Hokies had a stretch of five-games-in-12-days ... Tech is one of five ACC schools that have such a streak of games ... Florida State ended a similar stretch on Feb. 19 and Miami, who the Hokies began the stretch with, also concluded its stretch on Feb. 21.

#### Hudson Reaches 1,100 Points

In the Hokies' win at Oklahoma State on New Year's Eve, redshirt senior guard Dorenzo Hudson became the 42nd player in Virginia Tech history to score 1,000 points in his career

... Hudson hit a threepointer with 8:34 remaining in the game to give Tech a three-point lead, for his 1,000th point ... Hudson joins former teammates Malcolm Delaney, Jeff Allen, A.D. Vassallo and Deron Washington on the list ... In the win over Clemson, Hudson surpassed 1,100



Dorenzo Hudson

career points ... Hudson currently has 1,170 career points, 32nd on the Virginia Tech alltime scoring list ... He passed Rolan Roberts and Dick Sayre into 32nd place in the loss at Clemson.

#### Close Games

The Hokies are 52-54 under **Seth Greenberg** in games that have been decided in overtime or by five-or-fewer points ... Tech is 5-10 in such games this season.

#### **Hokies in NCAA Stats**

In the current NCAA statistics, Virginia Tech is fourth in the nation in three-point field goal percentage defense. (As of 3-1-12).

#### C.J. Was O.K.

In the win over Boston College, **C.J. Barksdale** earned his first collegiate start, due to his work in practice the day prior to the game ... Unfortunately, Barksdale was limited to just 12 minutes of action



C.J. Barksdale

after spraining his left ankle grabbing an offensive rebound ... He returned to the lineup in the overtime win against Georgia Tech, after missing the Florida State game ... In the Georgia Tech game, Barksdale came off the bench to play 20 minutes, tied for his careerhigh ... Barksdale also tied a career-high with eight points and he led the Hokies with four rebounds.

#### **Win 10**

With Virginia Tech's win over Boston College, it marked the ninth straight season that the Hokies have won at least 10 home games ... Tech's longest streak of 10-or-more home victories is 11 consecutive seasons, from 1975-76 through the 1985-86 season.

#### Lots of Youth

Among Virginia Tech's 11 active scholarship players, the Hokies have three seniors, one junior, two sophomores and five freshmen ... The two sophomores had seen a combined 481 minutes of playing time up until this season ... Neither had ever started a game or played many minutes of meaningful ACC action ... Add to the fact that **Dorenzo Hudson** had missed the majority of last season and this team becomes an extremely inexperienced total group ... One senior, Joey Racer, was a walk-on that earned a scholarship for the second semester and did not play last season.

#### **Building Makes it Better?**

A case can be made that the Hokies have shown marked improvement in many areas of their game since moving into the Hahn Hurst Basketball practice facility in August 2009 ... One such improvement comes to the forefront ... In the six years before the opening of the practice facilty, the Hokies shot a combined 66.2 percent from the free throw line ... Since the opening of the facility, the Hokies are shooting 71.6 percent from the free throw line.

#### **Owning the Glass**

In the win over Boston College, the Hokies out rebounded BC, 33-19 ... The 14-rebound difference was the most for the Hokies since the win at Oklahoma State on New Year's Eve and the most against an ACC opponent since the home win over Georgia Tech on Feb. 13, 2011 ... The 19 total rebounds for BC was the fewest by a Hokie opponent since joining the ACC.

#### **Hokies in Overtime**

With the loss at #5 Duke, the Hokies are now 57-43 all-time in overtime games ... Virginia Tech is 1-1 this season in overtime games and was 1-2 last season ... Tech is 25-21 in road overtime games, 26-9 in home overtime games and 6-13 on neutral courts ... Tech is 15-8 in all overtime games under Seth **Greenberg** and 11-3 in ACC overtime games ... Prior to the loss at #5 Duke, the last time the Hokies had lost a true road overtime game was Feb. 11, 2006, when Tech fell to Virginia, 81-77, in University Hall ... Tech is 3-6 all-time in overtime games against ranked teams ... Tech is 5-8 in double overtime games and 1-2 in triple overtime games.



#### Where to Find It

Many Virginia Tech men's basketball facts are available on hokiesports.com ... Below is a listing of URLs that may be helpful to the media.

#### The Last Time:

http://www.hokiesports.com/lasttime.html

#### Tech's all-time games against ranked opponents:

http://www.hokiesports.com/mbasketball/ rankedopp.html

#### **Opponent History:**

http://www.hokiesports.com/mbasketball/ opponents.html

#### **Past Schedules:**

http://www.hokiesports.com/mbasketball/ pastschedules.html

#### All-time overtime games:

http://www.hokiesports.com/lasttime.html go to men's basketball and toggle the "Show Only OT Games" button

The Last Time page is customizable to search a wide range of topics.

Player bio pages have career highs, multiple splits and career game-by-game stats.

### A New Way To Watch

Several Virginia Tech basketball games will be available via internet streaming, free of charge ... Here is a list of the games that were shown on ESPN3.com and the ACC. com.

#### ESPN3.com

Nov. 12	vs. ETSU
Nov. 14	vs. Monmouth
Nov. 27	vs. St. Bonaventure
Dec. 11	vs. Norfolk State
Dec. 17	vs. Campbell
Dec. 22	vs. Eastern Michigan
Jan. 25	vs. BYU

#### theACC.com/ESPN3.com

vs. North Florida

\*- All games shown over the air on ESPN, ESPN2, RSN and the ACC network will also be shown on ESPN3.com

# **Virginia Tech Athletics Communications**

#### ON THE INTERNET

#### www.hokiesports.com

The official Web site of Virginia Tech athletics provides media and fans with schedules, results, rosters, bios, statistics, general releases and game notes on the Hokies.

The Gameday section has live stats, radio and television coverage information and other pertinent information. This section is for home games

#### hokiesports.com/media

A media-only Web site is designed to make the media's job easier. Here you will find highresolution, color mug shots of every Hokie basketball player and coach available to download. Please contact the Athletics Communications Office for access to this media-only site.

#### **Twitter**

Follow the Hokies on Twitter @VT\_MBBall.

#### www.theacc.com

Updated standings, results, schedules, statistics and notes are posted each week during the season.

## **New VT App**

Virginia Tech basketball game broadcasts can be heard throughout the mid-Atlantic region on a network of radio stations and on SiriusXM Satellite radio ... Fans can also follow the action of the Virginia Tech IMG Sports Network on their iPhone, Android and BlackBerry devices ... The official mobile application of Virginia Tech athletics offers easy and instant access to up-to-the-minute news, scores, live game play-by-play, stats, schedules and rosters, streaming audio and more.

The free mobile application will include access to the following features:

LIVE GAME SCORING FROM GAMETRACKER (SUBJECT TO GAMETRACKER AVAILABILITY) PREVIOUS GAME AND NEXT GAME SCHED-**ULES AND SCORES** LIVE SCORING UPDATES PLAY-BY-PLAY COVERAGE PLAYER AND TEAM STATS **BOX SCORE** ON-DEMAND VIDEO (SUBJECT TO VIDEO AVAILABILITY) **SCHEDULES AND SCORES ROSTERS IN-APP ALERT SYSTEM** 

SHARING VIA EMAIL AND FACEBOOK

#### **Request for Interviews** Men's Basketball ACO

Bill Dyer (540) 231-8852 - office (540) 552-8461 - home (540) 998-5906 - cell

WHO TO CONTACT

#### **Secondary Contact**

wdyer@vt.edu

Rachel Perreault (540) 231-2228 - office (603) 767-6492 - cell rachelp5@vt.edu

#### **Requests for Photos Director of Photography**

Dave Knachel (540) 231-1838 dknachel@vt.edu



Bill Dyer Associate Director of **Athletics Communications** 

### **Attendance Figures**

Virginia Tech, like other ACC schools, announces total tickets distributed at each home game ... That number includes season tickets, individual game tickets and student tickets.

#### **JusT a Name**

When referring to Virginia Tech forward, JT **Thompson**, please do not place periods after the initials ... Please list him as "JT", not "J.T." ... Thank you for your consideration in this matter.

### **How To Say It**

Cassell Coliseum	Castle
Victor Davila	DAH-vuh-luh
Cadarian Raines	suh-DARE-ee-un
Jarell Eddie	ju-RELL
Rob Ehsan	E-san
Marquis Rankin	mar-KEYS
Joey van Zegeren	van ZEG-grin



#### **Seth Loves the Cassell**

**Seth Greenberg** is 111-37 as a head coach in Cassell Coliseum, good for a winning percentage of .750 ... His record in 22 years as a head coach is 382-290 (.568) and is 169-120 (.585) in his ninth season at Virginia Tech ... Greenberg is 67-11 (.859) against nonconference competition in Cassell Coliseum.

#### **Starting Line-Ups**

In the loss at #20/21 Florida State, the Hokies used their eigth different starting line-up of the season ... Tech used just two different starting line-ups last season ... The last time Tech used more than eight different starting line-ups in a season was 11 line-ups during the 2008-09 season.

#### 500-Plus in the Cassell

The Hokies have a 518-156 overall record in the Cassell, good for a .769 winning percentage ... Tech is 11-6 this season and was 12-4 in Cassell last season, the 50th year for the arena ... The win over Florida State on Jan. 8, 2011, was the 500th victory in the building ... The win over FSU in 2008 marked the Hokies' 600th game played in Cassell Coliseum ... Tech defeated Rhode Island, 86-63, on Nov. 20, 2002, in its 500th game in the arena ... Tech has had just one break-even home season and one losing season in Cassell Coliseum ... The 17 victories for the Hokies at home in the 2009-10 season set a new Cassell Coliseum and school record.

#### A First for Jarell

Jarell Eddie had a career-best night in the BYU game on Jan. 25 ... Eddie recorded his first career double-double in the game, scoring 12 points and pulling down a career-high 14 rebounds ... He also added a career-high-tying five assists ... This marked the second consecutive game that Eddie grabbed double-figure rebounds, as he had a career-high 10 boards in the win at #15 Virginia ... Eddie scored 15 points to lead the Hokies in scoring in the loss at Clemson.

#### **End of Game Heroics**

In the Hokies' 47-45 victory at #15/17 Virginia on Jan. 22, Hudson scored the Hokies' final five points of the game and six of Tech's last eight points ... With less than 17 seconds remaining, Hudson hit a big three-pointer from the left corner to give Tech a four point lead ... Then, on the defensive end, Hudson made a diving steal attempt in the final second to disrupt the UVa offense.

### **Family Tradition**

Two Hokie players didn't need any introduction when they arrived on campus five years ago ... **JT Thompson** was joined on the Tech team by his cousin, **Dorenzo Hudson**.

#### What is a Hokie?

That's the most frequently asked question regarding Virginia Tech athletics ... The answer leads all the way back to 1896 when Virginia Agricultural and Mechanical College changed its name to Virginia Polytechnic Institute ... With the change came the necessity for writing a new cheer and a contest for such a purpose was held by the student body ... Senior O.M. Stull won first prize for his "Old Hokie" yell which still is used today ... Later, when asked if "Hokie" had any special meaning, Stull explained the words he used had no hidden or symbolic meaning, but had been thought up in an effort to get attention ... Hokie soon became a nickname for all Tech teams and for those people loyal to Tech athletics.

#### In the Cassell Under Seth

**Seth Greenberg** is 108-33 all-time coaching in Cassell Coliseum ... Here is a year-by-year breakdown.

	Regular	Post	Overall
2003-04	11-4	0-0	11-4
2004-05	12-3	1-0	13-3
2005-06	10-7	0-0	10-7
2006-07	13-2	0-0	13-2
2007-08	12-2	2-1	14-3
2008-09	9-5	1-1	10-6
2009-10	15-1	2-1	17-2
2010-11	11-3	1-1	12-4
2011-12	11-6		11-6
Totals	104-33	7-4	111-37

#### Close Games in the ACC

So far this season, the Hokies have played a number of close games in the ACC, especially of late ... Virginia Tech's last six games were each decided on the final possession or overtime ... On the season, 10 of the Hokies' 15 ACC games have been decided on plays in the final three seconds or OT ... Twelve of the 15 games have been decided by five-or-fewer points ... In the 2005-06 season, the last time Tech had a similar run of close games, nine of the 16 ACC regular season games were decided by five-or-fewer points or in overtime.

# What's Up Next

This is it for the Hokies in the regular season ... Next up is the 2012 ACC Tournament in Phillips Arena in Atlanta, beginning Thursday, March 8.

# The Hokies Under Seth Greenbera

VT outrebounds opponent 106-38
Opponent outrebounds VT58-77
Rebounds are equal5- 6
VT leads at the half122-23
VT trails at the half42-95
Game is tied at the half5- 3
VT shoots 50% or better 50- 8
VT outshoots opponent127-25
Opponent outshoots VT41-95
VT holds opp. under 40%80-11
VT scores 100+ points4- 1
VT scores 90-99 points15- 1
VT scores 80-89 points25- 2
VT scores 70-79 points69-23
VT scores 60-69 points42-51
VT scores less than 60 points14-43
Opponent scores 100+ points1- 2
Opponent scores 90-99 points1- 2
Opponent scores 80-89 points10-27
Opponent scores 70-79 points20-45
Opponent scores 60-69 points57-32
Opp. scores less than 60 points80-13
VT in games 5-or-fewer points or OT52-54
VT at home111-37
VT on the road35-62
VT at a neutral site23-22
Overtime games 15- 8
VT against conference foes74-83
VT on television102-105
VT vs. ranked teams (AP only)13-41
VT as a ranked team (AP only)5- 7

#### **Career Double-Doubles**

#### 2007-08 Season

JT Thompson (1)

at Boston College (14 pts.\*/12 rebs.\*)

#### 2008-09 Season

No active players

#### 2009-10 Season

Victor Davila (1)

vs. VMI (13 pts./10 rebs.)

#### 2010-11 Season

Victor Davila (1)

vs. Duke (11 pts./10 rebs.)

#### 2011-12 Season

#### Dorian Finney-Smith (3)

vs. ETSU (10 pts.\*/16 rebs.\*)

vs. FIU (14 pts.\*/10 rebs.)

vs. Oklahoma State (10 pts./14 rebs.)

#### Jarell Eddie (1)

vs. BYU (12 pts./14 rebs.\*)

\* - career highs at the time



### **Compare & Contrast**

VT	•••••	NCSU
65.5	Points	73.8
62.1	Points Allowed	68.8
42.6%	FG%	46.1%
41.5%	FG% Defense	42.0%
36.9%	3FG%	35.7%
28.1%	3FG% Defense	34.9%
72.4%	FT%	71.7%
33.9	Rebounds	37.3
-0.1	Rebound Margin	+4.3
11.9	Assists	16.4
12.1	Turnovers	12.7
5.8	Steals	6.8
3.4	Blocks	4.3

### **Points for Pondering**

Led VT in Scoring: Green (16), Hudson (6), Eddie (4), Brown (2), Davila (2), Garland (1), Finney-Smith (1), Raines (1)

**Double Figure Scoring Games:** Green (27), Eddie (14), Hudson (14), Davila (9), Finney-Smith (9), Brown (7), Raines (6), Garland (2)

40-point Games: none 30-39-point Games: Hudson (1) 20-29-point Games: Green (3), Eddie (1) Led VT in Rebounding: Finney-Smith (18), Eddie (6), Davila (5), Green (3), Barksdale (3),

Raines (3), Hudson (1) **Double Figure Rebounding Games:** Finney-Smith (5), Eddie (2), Barksdale (1)

Led VT in Assists: Green (16), Finney-Smith (8), Brown (7), Eddie (5), Hudson (4), Raines (2), Rankin (2), Davila (2), Garland (1)

Double Figure Assist Games: none
Double-Doubles: Finney-Smith (3), Eddie (1)
Most Points in a Half: 53 (2nd vs. Campbell)
Fewest Points in a Half: 19 (1st at Maryland)
Most Points Allowed in a Half: 48 (2nd vs. UNC)
Fewest Points Allowed in a Half: 9 (1st vs. EMU)
Largest Lead: 49 pts. (89-40 vs. Monmouth)

Largest Deficit: 22 pts. (40-62 vs. Duke)
Largest Margin of Victory: 45 pts. (91-46 vs. Monmouth)

**Largest Margin of Defeat:** 16 pts. (65-49 at Miami)

**Largest Deficit Overcome in a Victory:** 10 pts. (7-17 vs. Boston College)

Largest Lead Lost in a Loss: 15 pts. (40-25 at Florida State)

**Largest Halftime Lead:** 18 pts. (42-24 vs. Monmouth and 27-9 vs. EMU)

**Largest Halftime Deficit:** 13 pts. (32-19 at Maryland)

Average Margin of Victory: 12.9 ppv Average Margin of Defeat: 6.2 ppd

Average Margin: +3.4 ppg \*-Includes ties

## Van Zegeren Out

The Hokies are planning on seeking a medical redshirt on freshman forward **Joey van Zegeren** ... He suffered a concussion earlier this season and has had other concussion-like issues.

#### **TOP INDIVIDUAL PERFORMANCES**

VIRGIN	NIA TECH	OPPO	NENTS
Points		Points	
31	Dorenzo Hudson vs. FIU	28	Terrell Stoglin, Maryland
25	Erick Green at Minnesota	27	Marshall Barnes, UNC
24	Erick Green at URI	23	Demitrius Conger, St. Bonaventure
24	Jarell Eddie vs. Norfolk State	23	Kinola Malesevic, URI
21	Erick Green vs. Florida State	23	Austin Rivers, Duke (A)
19	Robert Brown vs. Monmouth	22	Noah Hartsock, BYU
19	Erick Green vs. St. Bonaventure	21	Keiton Page, Oklahoma State (A)
19	Erick Green at Wake Forest	20	Kris Joseph, Syracuse
19	Erick Green vs. Virginia	20	Mike Scott, Virginia (H)
18	Tyrone Garland vs. Monmouth	19	Markel Brown, Oklahoma State
18	Dorenzo Hudson vs. Monmouth	19	Seth Curry, Duke (A)
18	Erick Green vs. Oklahoma State	18	Brandon Triche, Syracuse
18	Dorenzo Hudson at Oklahoma State	18	Chris McEachin, Norfolk State
18	Erick Green at Maryland	18	Bernard James, Florida State (H)
18	Erick Green at Florida State	18	Austin Rivers, Duke (H)
17	Jarell Eddie vs. Syracuse	18	Kammeon Holsey, Georgia Tech
17	Erick Green vs. UNC	17	Jamar Samuels, Kansas State
17	Erick Green vs. Duke	17	Brandon Davies, BYU
17	Erick Green at Miami	17	Ryan Anderson, Boston College (H)
17	Dorian Finney-Smith vs. Boston College	16	Trey Freeman, Campbell
16	Dorenzo Hudson vs. North Florida	16	John Henson, UNC
16	Erick Green at Oklahoma State	15	eight times
16	Dorenzo Hudson vs. UNC	Rebound	ds
16	Victor Davila vs. Duke	16	John Henson, UNC
16	Erick Green at Duke	15	Travis McKie, Wake Forest
16	Dorenzo Hudson at Duke	15	Bernard James, Florida State (H)
16	Cadarian Raines at Duke	15	Miles Plumlee, Duke (A)
15	eight times	14	Jamar Samuels, Kansas State
Rebound	ds	12	Milton Jennings, Clemson (A)
16	Dorian Finney-Smith vs. ETSU	11	Ed Waite, Monmouth
14	Dorian Finney-Smith vs. Oklahoma State	11	Tyler Zeller, UNC
14	Jarell Eddie vs. BYU	11	Ashton Pankey, Maryland
12	Dorian Finney-Smith at Duke	11	Devin Booker, Clemson (H)
11	Cadarian Raines vs. North Florida	10	Kris Joseph, Syracuse
10	Dorian Finney-Smith vs. FIU	10	C.J. Fair, Syracuse
10	C.J. Barksdale vs. Eastern Michigan	10	Markel Brown, Oklahoma State
10	Dorian Finney-Smith at Oklahoma State	10	Nikita Mescheriakoc, Wake Forest
10	Dorian Finney-Smith vs. Florida State	Assists	
10	Jarell Eddie at Virginia	8	Kendall Marshall, UNC
Assists		6	Brandon Triche, Syracuse
8	Erick Green vs. North Florida	5	six times
6	Erick Green vs. Campbell	Steals	
6	Erick Green at Wake Forest	4	Matt Humphrey, Boston College (A)
5	15 times	4	Matt Humphrey, Boston College (H)
Steals		3	11 times
4	Erick Green at Florida State	Blocks	
3	Cadarian Raines vs. ETSU		John Honson LINC
3	six times	6 5	John Henson, UNC Fab Melo, Syracuse
Blocks		5	Jordan Heriquez, Kansas State
4	Dorian Finney-Smith vs. ETSU	5	Deividas Dulkys, Florida State (H)
3	Victor Davila vs. FIU	5	K.J. McDaniels, Clemson (H)
3	Cadarian Raines vs. Oklahoma State	4	Carson Desrosiers, Wake Forest
3	Dorian Finney-Smith at URI	3	Philip Jurick, Oklahoma State (A)
3	Cadarian Raines vs. North Florida	3	Noah Hartsock, BYU
2	10 times	3	Kenny Kadji, Miami
2	TO UNIES	3	DeQuan Jones, Miami
		3	Bernard James, Florida State (A)
		2	15 times
		2	13 titles



#### Thompson to Miss 2011-12 Season

Senior forward JT Thompson, who missed the entire 2010-11 season following surgery to repair a torn anterior cruciate ligament in

his left knee, will miss the 2011-12 season with the same injury to his right knee ... The injury occured during practice on Nov. 2.

# JT Makes the Walk

Across the stage, that is ... On Dec. 16, just hours before the Hokies defeated

JT Thompson Campbell, JT Thompson walked across the stage right here in Cassell Coliseum to accept his diploma in sociology ... Congratulations to JT on this achievement.

#### 300 and Counting

The Hokies have hit at least one threepointer in every game since joining the ACC in the 2004-05 season ... Tech has now hit a three in 300 consecutive games, the most in school history ... Since the three-point arc was added to college basketball for the 1986-87 season, the Hokies have hit at least one three in all but three games ... The last time that the Hokies did not record a three-point field goal in a game was at Providence on Feb. 1, 2003 ... Tech has had nine games with only one threepointer under Seth Greenberg.

### **Chaney Out**

Allan Chanev has been denied medical clearance to return to practice and competition by the Virginia Tech Sports Medicine Department due to continued complications from a cardiac condition ... Since



Allan Chaney

his first diagnosis, Chaney underwent a thorough and exhaustive course of evaluation and treatment ... As a result of his medical condition, the Virginia Tech medical staff has determined that in order to minimize his risk for further complications from his condition, Chaney will not be cleared to return to basketball ... He is in school and will graduate from Virginia Tech this summer.

#### **Green on the Rise**

Last season, Erick Green scored 370 points all of last season; he has scored 431 points already this season ... Last year, he averaged 11.6 points per game; this season his average is now at 15.4 ppg ... He also is shooting better from the field, the three-point arc and the free throw line this season, along with averaging 50 percent more rebounds and a half more assists.

#### **High Points With Low Points**

The Hokies defeated #15/17 Virginia, 47-45, on Jan. 22 in Charlottesville ... The 45 points allowed is the fewest points Tech has ever allowed in an ACC regular season game ... The previous low was 48 points scored by Boston College, in a 67-48, Tech win in Cassell Coliseum on Feb. 26, 2008 ... The fewest points Tech has allowed an ACC opponent since joining the league was a 59-43 Virginia Tech win over Georgia Tech in last season's ACC Tournament ... The Hokies' 47 points at Virginia is the lowest point total for the Hokies ever in an ACC victory ... The last time the Hokies won any game while scoring 47-or-fewer points was a 45-43 win over George Washington on Feb. 4, 1997 in Cassell Coliseum ... Tech has only won three games in the last 50 years in which they have scored 47-or-fewer points ... The win at #15/17 Virginia is Tech's first win over a nationallyranked team in which Tech scored fewer than 50 points ... The last time the Hokies defeated Virginia and scored fewer than 47 points was Jan. 23, 1942, when Tech downed UVa, 42-35, in Roanoke.

#### **Raising That Number**

**Dorenzo Hudson** began the season as a 74.6 percent career free throw shooter ... So far this season, Hudson is 83-100 from the line, good for 83.0 percent ... He has raised his career percentage to 77.2 percent from the

#### **Roster News**

Virginia Tech senior Joey **Racer**, who joined the team as a walk-on in the fall, has been awarded a scholarship for the spring semester by head coach Seth Greenberg ... Guard Will Johnston joined the team as a walk-on ... Johnston, a 6-3 freshman guard, had been practicing with the team for a week prior to being added to the active roster ... Johnston saw his first-ever ACC action in the final second of the Hokies' 47-45 victory at #15/17 Virginia on Jan. 22 ... Sophomore guard Tyrone Garland has left the program and has transferred to La Salle.



Joey Racer



Will Johnston

#### Tech, UVa and #15

With the win at #15 Virginia on Jan. 22, Virginia Tech is now 2-5 all-time against teams ranked #15 in the AP poll ... Tech's only other win against a 15th-ranked team was a 59-53 win over Virginia in the Richmond Coliseum on Jan. 30, 1993.

#### Hokies' All-Time Record

Virginia Tech is now 1342-1107 all-time in collegiate basketball, good for a .548 winning percentage ... This is the Hokies' 103rd season of men's basketball.

		Hokies i	n ACC Stats		
INDIVIDUALS			TEAM		
	All	ACC		All	ACC
Scoring			Scoring Offense	8th	9th
Erick Green	7th	6th	Scoring Defense	4th	4th
Dorenzo Hudson	24th		Scoring Margin	8th	8th
Rebounding			Free Throw Percentages	4th	7th
Dorian Finney-Smith	12th	T 18th	Field Goal Percentages	10th	12th
Jarell Eddie	19th	25th	Field Goal % Defense	5th	10th
Free Throw Percentage	5.1		3-pt. FG Percentage	2nd	1st
Dorenzo Hudson Erick Green	5th T 9th	 Oals	3-pt. FG% Defense	1st	5th
Steals	1 901	9th	Rebounding Offense	8th	11th
Frick Green	7th	5th	Rebounding Defense	7th	9th
3-pt. FG Made	7111	301	Rebounding Margin	10th	11th
Jarell Eddie		10th	Blocked Shots	10th	T 11th
Defensive Rebounds		10111	Assists	7th	11th
Jarell Eddie	10th		Steals	8th	T 7th
Minutes Played	1001			6th	2nd
Erick Green	2nd	1st	Turnover Margin Assist/TO Ratio	7th	2110 7th
Erick Green	2110	150			,
			Offensive Rebounds	8th	9th
			Defensive Rebounds	10th	12th
			Offensive Rebound %	12th	12th
			Defensive Rebound %	7th	9th
as of 3	-2-12		3-pt. FG Made	4th	4th



#### A Lot to Lose

Graduation cost the Hokies two of the most prolific players in school history, plus a two-year starter, Malcolm Delaney, Jeff Allen and Terrell Bell ... Tech lost 63.3 percent of its scoring from last season, along with 63.8 percent of its assists, 61.9 percent of its rebounds and 58.4 percent of its minutes played ... That trio of players combined for 4,534 points and 2,106 rebounds in their careers at Virginia Tech.

#### A Big Time Performance

**Dorian Finney-Smith** has shown a return to form recently ... In the win over Boston College, DFS led the Hokies with 17 points and eight rebounds, but no rebound and

basket was bigger than his tip-in of a missed shot with 2.4 seconds remaining to give the Hokies the lead for good and the victory ... In the win against Clemson, DFS scored 12 points and grabbed a team-high eight rebounds ... He hit two, three-point field goals, one more than he had made in



Dorian Finney-Smith

the previous seven league games, combined ... His 12 points equaled his total points in the first seven ACC contests of the year ... DFS grabbed a team-high eight rebounds in the loss at Miami and grabbed 12 boards in the loss at #5 Duke.

#### The First Freshman

Dorian Finney-Smith accomplished something in the win over ETSU that has not happened in Blacksburg for quite some time ... His double-double of 10 points and 16 rebounds is the first time a Hokie freshman has accomplished that feat in their collegiate debut since Nov. 9, 2007, when Jeff Allen scored 19 points and had 10 rebounds against Elon ... Allen was the first since Dale Solomon accomplished that feat with 23 points and 11 rebounds in a win over Buffalo State in 1978 ... The last time a Tech freshman had at least 16 rebounds in any game was Ace Custis, who grabbed 16 rebounds against VMI on Dec. 9, 1993 ... Finney-Smith added his second career double-double with 14 points and 10 rebounds in the win over FIU and recorded No. 3 with 10 points and 14 rebounds in the win over Oklahoma State in Madison Square Garden.

#### **Green on Cousy List**

Virginia Tech guard **Erick Green** was named as a candidate for the 2012 Bob Cousy Award ... The award recognizes the top point guards in college basketball and is presented by The Naismith Memorial Basketball Hall of Fame in Springfield, Massachusetts.

#### **Going Green**

Erick Green was one of the most improved players in the ACC last season ... In the 26 games after he stepped into the starting line-up, Green had a great assist/turnover ratio ... In that span, he had 82 assists and just 35 turnovers ... He had 31 assists as a freshman in the 2009-10 season ... After entering the starting line-up in the win over Penn State last season, Green had eight games in which he did not commit a turnover, including the entire month of December (six games in which he had 15 assists and 0 turnovers) ... He has 74 assists and 44 turnovers this season.

### Lights, Camera, Hokies

Tech is 102-105 on television under **Seth Greenberg** ... The Hokies were 16-11 last season and are 7-14 this season ... All the rest of the Hokies' games this season are televised ... The Hokies made a school-record 30 appearances in the 2008-09 season and made a then-school record 26 television appearances the year before ... Tech is 7-3 in games streamed on the internet.

#### **On This Date**

Virginia Tech is 5-9 all-time in games played on March 4 ... Tech lost its last game on this date, an86-78 loss to #2 North Carolina in Cassell Coliseum in 2009 ... Tech is 5-2 in home games on this date ... Tech is 1-3 in ACC games on this date and 1-4 against schools currently in the ACC on this date ... Tech has never played NC State on this date.

#### **Coming Next Year**

The Hokies have announced the signing of two players to National Letters of Intent ... Montrez! Harrel!, a 6-7 forward from Tarboro, N.C., and Marshall Wood, a 6-7 forward from Rustburg, Va., will join the program in the fall of 2012 ... Harrell is playing this season at Hargrave Military Academy in Chatham, Va., and Wood is playing at Rustburg H.S. near Lynchburg, Va

#### That's an Improvement

Virginia Tech's **Jarell Eddie** is tied for second in the ACC in improved scoring from last year ... As a freshman, Eddie averaged just 2.9 points per game ... This season, he has improved to 9.5 points per game ... That +6.6 ppg trails only Terrell Stoglin of Maryland (+9.8) and is tied with C.J. Williams of NC State.

#### **Tech Talk Live**

**Tech Talk LIVE!**, Presented by Geico is broadcast every Monday night at Bull & Bones Brewhaus and Grill at the First and Main complex in Blacksburg.

The radio program airs from 7-8 p.m. in front of a live audience, and can be heard on Virginia Tech IMG Sports Network radio affiliates throughout the region and on-line through Hokies All-Access.

Coach Greenberg appears on the program. Fans can submit a question or comment via hokiesports.com



#### **Radio Network**

2011-12 Virginia Tech IMG Sports Network

Abingdon Blacksburg Blackstone Bluefield, WV Bluefield, WV Bristol Charlottesville Clifton Forge Clifton Forge Clincho Clintwood Chatham/Gretna Galax **Gate City** Harrisonburg Jacksonville, NC Lebanon Lurav Lynchburg Marion Martinsville Morningside, MD New Bern, NC New Bern, NC Norfolk Onley Onley Richmond Richmond\* Roanoke Staunton Tazewell Warsaw Warsaw Washington, DC White Stone

Winchester

Wytheville

WBRW-FM105.3 FM WBBC-FM 93.5 FM WKOY-FM 100.9 FM WKEZ-AM 1240 AM WFHG-AM 980 AM WKAV-AM 1400 AM WXCF-AM 1230 AM WXCF-FM 103.9 FM WDIC-AM 1430 AM WDIC-FM 92.1 FM WMNA-FM106.3 FM WWWJ-AM1360 AM **WGAT-AM 1050 AM** WSIG-FM 96.9 FM WAVQ-AM1400 AM WLRV-AM 1380 AM WMXH-FM105.7 FM WLNI-FM 105.9 FM WOLD-FM102.5 FM WMVA-AM1450 AM WHFS-AM 1580 AM WWNB-AM1490 AM WWNB-FM103.9 FM WNIS-AM 790 AM WESR-AM 1330 AM WESR-FM 103.3 FM WRNL-AM 910 AM WRVA-AM 1140 AM WSNV-FM 93.5 FM WTON-AM1240 AM WKQY-FM 100.1 FM WNNT-FM107.5 FM WNNT-AM 690 AM WJFK-FM 106.7 FM WIGO-FM 104.9 FM

WINC-AM 1400 AM

WXBX-FM 95.3 FM

WFHG-FM 92.7 FM



#### They're Free, Aren't They

In the win over FIU, **Dorenzo Hudson** hit all 12 of his free throw attempts ... That is a new career high for perfect free throw shooting in a game for Hudson and is the first game that a Hokie made at least 10 free throws in a game and shot 1.000 since Malcolm Delaney hit 14 of 14 from the line against Maryland on Feb. 15, 2011 ... This is the first time that Hudson has ever made all of his free throw attempts in a game and made 10-or-more free throws ... Hudson made 20-of-21 free throws in the win against Seton Hall on Jan. 2, 2010 in Cancun, Mexico, a game in which Hudson scored a career-high 41 points.

#### **Hudson Honored by ACC**

Virginia Tech guard **Dorenzo Hudson** was named the Atlantic Coast Conference Co-Player of the Week for the week ending Nov. 20, 2011 ... Hudson, a redshirt senior from Charlotte, N.C., averaged 24.5 points and 2.5 assists in wins over Monmouth and FIU ... In the 78-63 win over FIU, he was eight-of-13 from the floor and a perfect 12-of-12 from the free throw line en route to scoring an ACC season-high 31 points in a victory that advanced the Hokies to the semifinals of the NIT Season Tip-Off.

#### Rebounds

Since the Hokies joined the ACC in 2004, a Tech player has grabbed 15-or-more rebounds in a game seven times ... Here are those seven instances.

- 21 Jeff Allen vs. Longwood (12-14-08)
- 19 Jeff Allen at BC (2-5-11)
- 18 Coleman Collins vs. Duke (2-17-05)
- 17 Jeff Allen vs. Seton Hall (1-2-10)
- 16 Jamon Gordon at Clemson (3-1-06) Jeff Allen at ODU (12-16-07) *Dorian Finney-Smith (11-12-11)*

#### **All-Time Scoring**

Here is a list of the names **Dorenzo Hudson** is approaching on the list of alltime leading scorers in Virginia Tech history.

#### **Career Points**

27. Jamon Gordon	1,280
28. Sumner Tilson	1,256
29. Loyd King	1,248
30. Damon Watlington	1,224
31. Jeff Schneider	1,178
32. Dorenzo Hudson	1,170

#### **Versus the Best**

**Seth Greenberg** entered this season with four career wins against No. 1-ranked teams and three of those have come since Virginia Tech joined the ACC in 2004 ... The three ACC wins against No. 1-ranked teams (all three opponents were ACC foes) ranks Greenberg tied for sixth among all-time ACC coaches ... The three victories are tied for third (with Florida State's Leonard Hamilton) among current ACC coaches.

#### 13 Threes

Virginia Tech made a season-high 13 three-pointers in the loss to #8/8 North Carolina on Jan. 19 ... It is the second time this season that Tech has reached double-figures in three-point field goals in a game, surpassing the 10 made threes in the season-opening win over ETSU ... It is also the most three-pointers made by the Hokies since joining the ACC and the most since Tech hit a school-record 16 three-pointers in a home loss to Marquette on Jan. 7, 1989 ... Tech made 11 three-pointers in the overtime win over Georgia Tech on Feb. 18.

#### **Hostile Crowds**

The announced crowd of 12,528 at Kansas State last season was the largest crowd to witness a Virginia Tech non-conference away or neutral site game since Dec. 21, 2006, when the Hokies defeated Seton Hall, 80-61, in Madison Square Garden in front of 19,528 ... The last time the Hokies played in front of a larger crowd on a non-conference opponent's home court was Nov. 28, 2005, when the Hokies fell to Ohio State in the Shottenstein Center in front of an announced crowd of 13,218 ... Tech's 67-61 victory at Oklahoma State on Dec. 31, 2011 was in front of a crowd of 12,500.

### **Our Name, Please**

When referring to Virginia Tech, we ask that you please leave it at that - Virginia Tech ... Virginia Tech University is not now and never has been a name for the school ... The official name of the university is Virginia Polytechnic Institute and State University ... "VahTech", VPI, VPI&SU, VPI and SU and Va. Tech are also not recognized names and should not be used ... VT is acceptable as a shortended, agate form ... When referring to the school by its nickname, please use "Hokies" ... Your help in these matters is appreciated.

#### **Hot Shooting**

In the win over Monmouth, the Hokies shot 62.5 percent from the field ... That is the highest single-game percentage for the Hokies since a 69.2 percent performance in the win over Mount St. Mary's last season ... Tech was 66.7 percent from three-point range ... That is the highest single-game percentage since shooting 66.7 percent from three-point range in the win at Wake Forest last season ... The last time the Hokies shot better than 66.7 percent from three-point territory was 68.8 percent against Wisconsin on Dec. 1, 2008 ... Tech followed that with a 51.9 percent shooting night in the win over FIU ... That marks the first time since the wins over Wake Forest and Maryland (on Jan. 15 and 20, 2011) that the Hokies have recorded back-to-back games of better than 50 percent shooting from the field ... Tech has shot better than 50 percent from the field in five of its 16 games this season.

# 2011-12 Starters en. Hudson, Finney-Smith, Eddie, Davila

Green, Hudson, Firmey-Simin, Eddie, Davila9-3	
Garland, Hudson, Finney-Smith, Eddie, Davila1-0	
Green, Rankin, Hudson, Barksdale, Davila1-0	
Rankin, Green, Hudson, Finney-Smith, Eddie, Davila1-1	
Green, Rankin, Finney-Smith, Eddie, Davila	
Green, Brown, Finney-Smith, Eddie, Davila1-2	
Green, Hudson, Finney-Smith, Eddie, Raines1-4	
Green, Brown, Raines, Eddie, Davila0-1	

### **Virginia Tech Streaks**

	Total	Home	Road	Neutral
Overall	Lost 3	Lost 1	Lost 5	Won 1
ACC*	Lost 3	Lost 1	Lost 5	
Non-Conference	Lost 1	Lost 1	Won 2	Won 1

\* - regular season games only

Longest winning streak this season	6, 12-7 thru 1-7
Longest losing streak this season	4, 1-7 thru 1-19



#### **Scheduling Oddity**

The 67-61 win on New Year's Eve was the second meeting of the season between Oklahoma State and Virginia Tech ... The last time Tech played the same non-conference opponent twice in the same season was the 1992-93 season, when Tech split a home-and-home series with East Carolina.

#### The State We're In

Virginia Tech is 420-305 (.579) all-time against schools from Virginia ...Tech is 2-1 against state schools this year ... The Hokies have played 14 schools from the state ... With the win over Norfolk State on Dec. 11, the only state Division I school that Tech has not played is Hampton ... Tech holds winning records against 10 of the schools and even records against two others ... Tech is 25-15 against schools from Virginia under **Seth Greenberg**.

#### Second on the List

With the win at Campbell last season, **Seth Greenberg** recorded his 110th career victory at Virginia Tech and passed Chuck Noe into second place in career coaching wins ... He currently has 169 career victories at Virginia Tech ... Charlie Moir is tops on the list with 213 victories.

#### **Notes From the Win Over EMU**

In the Hokies' win over Eastern Michigan, Tech held the Eagles to just nine points in the first half ... That is the fewest points allowed in a half by the Hokies since at least 2000 ... It also marked the second-fewest points allowed by a team in a Division I game this season ... Wisconsin allowed Kennesaw State just eight points in the first half of their game on Nov. 12 in Madison ... Tech held the Eagles to just 28.1 percent from the field, including 14.3 percent in the first half ... That marks the third time this season that the Hokies have held an opponent under 30 percent from the field this season.

#### **VT vs. The Conferences**

ACC REGULAR SEASON4-11
Atlantic Sun (ETSU, UNF)2-0
Atlantic 10 (St. Bonaventure, URI)2-0
Big 12 (Kansas State, Oklahoma State)2-1
BIG EAST (Syracuse)0-1
Big South (Campbell)1-0
Big Ten (Minnesota)0-1
MAC (Eastern Michigan)1-0
MEAC (Norfolk State)1-0
Northeast (Monmouth)1-0
Sun Belt (FIU)1-0
West Coast (BYU)0-1
Total15-15

#### **Green is Good**

**Erick Green** was named to the 2011 NIT Season Tip-Off All-Tournament team ... Green scored 14 points in the loss to #5/5 Syracuse and led the Hokies with 18 points in the win over Oklahoma State.

#### **Tech Loves the Garden**

Madison Square Garden has always been special to the Hokies ... Since **Seth Greenberg** took over as the Hokies' head coach in 2003, Tech has played nine games in "The World's Most Famous Arena" and has a 7-2 record in those games ... Tech has also won two Holiday Festivals in this building ... All in all, the Hokies are 14-5 in MSG and won two NIT post-season titles, in 1973 and 1995.

Dorenzo Hudson is fifth among active ACC players in career scoring, with 1,170 points and Victor Davila is ninth among active ACC players in career rebounding, with 498 rebounds.

# **Raines Improving Numbers**

Entering the 2011-12 season, **Cadarian Raines** had made a grand total of 13-of-38 field goal attempts, for 34.2 percent from the field ... This season, Raines is 72-of-139 from the field, for 51.8 percent ... He has raised his career field goal percentage to 48.0 percent from the floor ... He has made 22-of-39 field goal attempts in his current string of five starts and is 24-of-44 in his six starts this season.

Dorian Finney-Smith's 16- rebound performance against East Tennessee State and 14-rebound game against Oklahoma State in Madison Square Garden rank No. 1 and tied for No. 2 among all ACC freshman rebounding games this season.



Senior Dorenzo Hudson (left) scored his 1,000th career point in the Hokies' win at Oklahoma State on Dec. 31.

Erick Green is the only player in the ACC in the top 10 in scoring, field goal percentage, minutes played and steals.

### Solomon is a Legend

Former Tech player Dale Solomon has been named Virginia Tech's 2012 ACC Legend ... Solomon will be honored at the 2012 ACC Tournament in Atlanta ... One of the best basketball players in Tech history, he was a 6-9 center-forward who combined power with a soft shooting touch ... He helped the teams of Charlie Moir to a four-year record of 78-41, which included two NCAA Tournament appearances and one NIT berth ... Solomon led Tech in scoring in each of his four seasons and ended his career with 2,136 points, which still ranks 4th on the Hokies' career scoring list ... Solomon's career scoring average (18.4) is Tech's 9th best ... His career field goal percentage of .567 is the second best in Tech history and his 856 career rebounds rank 7th ... He was named to the first-team All-Metro Conference in each of his four seasons. Solomon was named the Metro Conference Tournament MVP and Freshman of the Year in 1979, leading the Hokies to the Metro Conference championship ... Solomon was selected in the third round of the 1982 NBA Draft by the Philadelphia 76ers but did not play in the NBA. He did play professionally in Italy for 12 seasons. He is a native of Annapolis, Md.

# The Last Time That... TOGETH



Tech scored 100 points and won: 103-94, OT vs. Seton Hall, 1-2-10 Tech scored 100 points and lost: 100-104 2OT vs. Maryland, 2-27-10

Tech played in overtime: 65-70, OT, at Duke, 2-25-12

Tech played in consecutive overtime games: 75-74 at Clemson, 2-8-06 & 77-81 at Virginia, 2-11-06

Tech played 2 OT: 100-104, 2OT vs. Maryland, 2-27-10

Tech played 3 OT: 86-90 at WVU, 2-2-83

Tech scored 100+ points: 102-77, vs. Georgia Tech, 2-13-11 Tech scored 90-99 points: 91-46, vs. Monmouth, 11-14-11 Tech scored 80-89 points: 84-55, vs. North Florida, 12-19-11 Tech scored 70-79 points: 74-73, OT, vs. Georgia Tech, 2-18-12 Tech scored 60-69 points: 65-70, OT, at Duke, 2-25-12

Tech scored 50-59 points: 56-58 at Clemson, 3-1-12 Tech scored 40-49 points: 47-48 at Florida State, 2-16-12

Tech scored 30-39 points: 33-43 at East Carolina, 1966-67 season Tech scored 20-29 points: 27-40 at McGuire Gen., 1945-46 season Tech scored 10-19 points: 16-45 at Virginia, 1938-1939 season Tech scored less than 10 points: 7-31 at W&L, 1922-1923 season Tech allowed 100+ points: 100-104, 20T vs. Maryland, 2-27-10 Tech allowed 90-99 points: 103-94, OT vs. Seton Hall, 1-2-10

Tech allowed 80-89 points: 68-82 vs. North Carolina, 1-19-12 Tech allowed 70-79 points: 65-70, OT, at Duke, 2-25-12 Tech allowed 60-69 points: 59-61 vs. Virginia, 2-21-12 Tech allowed 50-59 points: 56-58 at Clemson, 3-1-12 Tech allowed 40-49 points: 47-48 at Florida State, 2-16-12 Tech allowed 30-39 points: 99-34, vs. Mount St. Mary's, 1-2-11

Tech allowed 20-29 points: 31-25 vs. Richmond, 2-1-46

Tech allowed 10-19 points: 60-19 vs. Lynchburg College, 1-9-46

Tech allowed less than 10 points: 28-9 vs. Hampden-Sydney, 1-17-23 Largest margin of victory: 83 points vs. Randolph Macon Academy, 87-4, 1-10-11

Largest margin of victory in an ACC game: 29 points vs. Wake Forest, 94-65, 1-15-11

Two Tech players recorded double-doubles in a game: Jeff Allen (18 pts./15 rebs.) and Victor Davila (12 pts./10 rebs.) vs. Duke, 2-26-11 Two Tech players recorded double-doubles in consecutive games: vs. UNC, ACC Tournament, 3-13-09 and vs. Duquesne, NIT, 3-18-09

Tech player had five or more steals: Manny Atkins (5) vs. Mount St. Mary's, 1-2-11

Tech player had 10 or more assists in a game: Malcolm Delaney (10) vs. Baylor, NIT, 3-21-09

Tech player had 20 or more rebounds in a game: Jeff Allen (21) vs. Longwood, 12-14-08

Two Tech players had double figures in rebounds: Victor Davila (10 rebounds) and Jeff Allen (15 rebounds) vs. Duke, 2-26-11

Two Tech players had five or more assists: Dorian Finney-Smith (5) & Tyrone Garland (5) vs. FIU, 11-15-11

Two Tech players scored 20 or more points: Malcolm Delaney (33 points) & Jeff Allen (25 points) vs. Georgia Tech, 2-13-11

Tech player scored 30-39 points in a game: 31, Dorenzo Hudson vs. FIU, 11-15-11

Tech player scored 40-49 points in a game: 41, Dorenzo Hudson vs. Seton Hall, 1-2-10

Tech player scored 50+ points in a game: 51, Bimbo Coles vs. Southern Miss., 2-6-88

Tech defeated a ranked opponent on the road: 80-77 at #12/13 Clemson, 2-25-09

Tech defeated a ranked opponent at home: 64-60 vs. #1 Duke, 2-26-11

Tech player had consecutive double-doubles: Jeff Allen, 2-15-11 & 2-19-11

Tech player had six consecutive double-doubles: Jeff Allen, 1-30-11, 2-2-11, 2-5-11, 2-13-11, 2-15-11 & 2-19-11

Tech player had seven consecutive double-doubles: Jeff Allen, 1-25-11, 1-30-11, 2-2-11, 2-5-11, 2-13-11, 2-15-11 & 2-19-11

Tech held opponent without a double-figure scorer: 65-47 vs. Miami, ACC Tournament, 3-12-09

Tech had five players score in double figures: vs. Campbell, 12-17-11

Tech had six players score in double figures: vs. Wake Forest, 1-15-11

Tech did not make a three-point field goal: at Providence, 2-1-03

Tech's opponent did not make a three-point field goal: at NC State, 2-10-10

Tech did not shoot a free throw in the first half: vs. Purdue, 12-1-10

Tech did not shoot a free throw in the second half: vs. Virginia, 12-5-10

Tech allowed a triple-double: Iman Shumpert (22 pts., 12 rebs., 11 assists), at Georgia Tech, 1-25-11

Tech allowed fewer than 10 points in a half: 9 points, vs. Eastern Michigan, 12-22-11





# Head Coach Seth Greenberg



Success is not a given. Only through hard-work and dedication, will success come. In his eighth season at Virginia Tech, Seth Greenberg has set the Hokies onto a course

of winning and competing at the highest level.

Since joining the Hokies, Greenberg has established himself as not only a builder of programs, but as a coach who has an eye on the ultimate goal.

Greenberg has a career record of 382-291, now in his 22nd season as a collegiate head coach and a 169-121 record in his ninth season at Virginia Tech. Since coming to Blacksburg, Greenberg's Hokies have three wins over No. 1 ranked teams, including, most recently, a 64-60 vicory over topranked Duke on Feb. 26, 2011 in Cassell Coliseum.

In the 2006-07 season, the Hokies engineered a historic sweep over North Carolina, including a 94-88 win over the Tar Heels in Cassell Coliseum when UNC was the top-ranked team in the country. Couple that victory against North Carolina with a 69-67 overtime win at No. 5 Duke the week before, the Hokies spent time atop the ACC standings for the first time ever. During the 2008-09 season, the win at No. 1 Wake Forest and an 80-77 win at No. 12 Clemson were added to the list. This past season, home wins over a pair of No. 23 teams, Miami and Wake Forest, continued the run of top 25 victories.

With Greenberg's win at Campbell on Nov. 23, 2009, he passed Chuck Noe into second place on the all-time wins list at Virginia Tech with 110 victories. Only Charlie Moir, with 213 victories, has more wins at Tech than Greenberg.

In his time at Virginia Tech, Greenberg is 3-3 against top-ranked teams, with all three losses coming on final possessions. Tech has made five consecutive post-season appearances and six in

Greenberg's eight years in Blacksburg.

The Hokies moved into the new \$21 million practice facility in August 2009. This building brings Virginia Tech basketball the "WOW Factor!" that it needs to compete among the elite in college basketball and is the culmination of a vision that Greenberg has for the university and its basketball program.

In the past few years, Greenberg has received two awards that not only speak to his success on the court, but his works off the court as well. In September 2009, Greenberg was presented with the inaugural Al LoBalbo Award by his alma mater, Fairleigh Dickinson University. And in April, Greenberg was inducted into The National Jewish Sports Hall of Fame and Museum.

On March 11, 2008, Greenberg added another honor, as he was named the Atlantic Coast Conference's 2008 Coach of the Year. This marked the second time in four years that Greenberg earned the honor.

In the 2006-07 season, the Hokies defeated four nationally ranked teams and had a 3-0 record against teams ranked in the top-five. And as the 2010-11 season unfolds, Greenberg has the Hokies poised for even loftier achievements.

On April 3, 2003, the Hokies introduced Greenberg as their 27th head coach. A proven program builder, an admired and innovative tactician and an experienced recruiter, Greenberg took over the reigns of a Tech program that has made tremendous strides in his first six seasons in Blacksburg.

Greenberg earned his first major honor at Virginia Tech in 2005, being named the ACC Coach of the Year by the Atlantic Coast Sports Media Association. He was the fourth Hokie honored by the group for the team's play during the Hokies' inaugural ACC season. The Richmond Times-Dispatch named Greenberg the Coach of the Year in the Commonwealth of Virginia.

The aggressive, up-tempo style that Greenberg installed in his first season with the Hokies has seen dividends and has brought a renewed sense of excitement to Cassell Coliseum, as well as to the "Hokie Nation." Perhaps the

biggest influences seen in the program have been the work ethic and attention to details that Greenberg and his staff have instilled. And when speaking of hard work, the principle begins at the top, with Greenberg himself. Long hours of watching film, instructing players and developing the program, along with tirelessly working to promote the program and university while being involved in the community, have made Greenberg a popular face on the Blacksburg campus and in the "Hokie Nation."

Greenberg came to Virginia Tech from the University of South Florida, where he served as head coach for seven seasons. At USF, Greenberg had a record of 108-100. Prior to USF, Greenberg was the head coach at Long Beach State University, where his overall record was 105-70.

During his time at Long Beach State and USF, Greenberg's teams posted impressive records against major conference opponents. During his Long Beach State tenure there were wins over four nationally-ranked teams, including a 64-49 victory against then-No. 1 Kansas at Allen Fieldhouse in 1992-93. At South Florida, his teams were 2-0 against Ohio State, had two wins over Texas and won at Pittsburgh during the Panthers' run to the Sweet 16 in the 2001-02 season. The Bulls defeated eventual Final Four team Wisconsin in the 1999-2000 season.

A 1978 graduate of Fairleigh Dickinson, Greenberg was a fouryear letter winner under head coach Al LoBalbo. His father, the late Ralph Greenberg, played at Long Island University under coaching legend Clair Bee, one of college basketball's all-time winningest coaches.

Greenberg began his coaching career as an assistant at Columbia in 1978. He moved to Pittsburgh two years later, where he made two trips to the NCAA Tournament in three years with the Panthers. He spent the 1983-84 season at Virginia, helping the Cavs reach the Final Four before moving on to Miami as an assistant under future Virginia Tech head coach Bill Foster. At Miami, he helped

# Head Coach Seth Greenberg



revive a program that had been dormant for a number of years.

Greenberg first went to Long Beach State as associate head coach under Joe Harrington. Greenberg replaced him three years later when Harrington accepted the head coaching position at Colorado. In his six seasons at LBSU, Greenberg led the 49ers to two NCAA Tournament appearances and one NIT appearance. He led LBSU to two Big West Conference championships and one Big West regular-season title. While Greenberg was at LBSU, the 49ers defeated four nationally ranked teams. Greenberg also tutored future NBA players Bryon Russell, Lucious Harris and Juaquin Hawkins.

In the summer of 2004, Greenberg received a lofty honor when he was inducted into the Five Star Basketball Camp's Hall of Fame. The honor, shared by some of the greatest coaches like Rick Pitino and Hubie Brown, was bestowed for the many years that Greenberg has been a part of the nation's top summer basketball camp as an instructor and guest speaker.

Greenberg has always been involved

in charitable organizations and causes. In September of 2009, he was the winning head coach in the inaugural "Chairmen of the Boards" 3-on-3 charity basketball tournament to benefit Tuesday's Children in New York City. This group is the premiere non-profit organization serving the needs of the 9/11 community, providing a wide-range of programming from mentoring, to advocacy for children, to next-step life skills and leadership training for 9/11 families and rescue and recovery workers.

When confronted by the destruction of Hurricane Katrina, Greenberg knew he had to get involved. He served as the chairman of the organizing committee of AllCoachesCare.com, a major on-line sports auction that raised money for Habitat for Humanity and its efforts in helping to rebuild the Gulf Coast area. Working tirelessly, Greenberg helped the group acquire goods and services for the auction and also spent countless hours speaking on television and radio and to media members getting the word out about the auction.

This past season, Greenberg took on a leadership role with "Shots from the

Heart," an event that helped the American Heart Association raise money to fight heart disease. The event featured selected head coaches and assistant coaches in a bracketed free throw shooting contest.

Greenberg and his wife, Karen, are the parents of three daughters: Paige, 22, Ella, 19, and Jacqueline, 16. Paige graduated from Virginia Tech in May 2010 and Ella will be a junior cheerleader for the Hokies in the fall of 2011. Greenberg is active in a number of organizations and causes, including the Great American Teach-in, the American Heart Association, Coaches vs. Cancer and the Boys and Girls Club.

**Infiniti Coaches' Charity Challenge** 

# www.ESPN.com/Infiniti

# The Greenberg File

#### **COACHING EXPERIENCE**

Head Coach,
Virginia Tech, 2003-present
169-121 record (.583)
Head Coach,

University of South Florida, 1996-2003 108-100 record (.519) Head Coach,

Long Beach State University, 1990-96 105-70 record (.600)

382-291 overall head coaching record (.568)
Associate Head Coach,

Long Beach State University, 1987-90 Assistant Coach, University of Miami, 1984-87 Assistant Coach, University of Virginia, 1983-84 Assistant Coach, University of Pittsburgh, 1980-83 Assistant Coach, Columbia University, 1978-80

#### POSTSEASON APPEARANCES

NIT — 1992, 2000, 2002, 2005, 2008, 2009, 2010, 2011 (Head Coach) 1988, 1990 (Assistant Coach) NCAA — 1993, 1995, 2007 (Head Coach) 1981, 1982,


1984 Final Four (Assistant Coach)

#### **PERSONAL**

Born - April 18, 1956, Plainview, N.Y. High School - John F. Kennedy, 1974 College - Fairleigh Dickinson University 1978 Family - Wife: Karen - Daughters: Paige (22), Ella (19) and Jacqueline (16)

#### **EDUCATION**

B.A., Broadcast Journalism, Fairleigh Dickinson University, 1978



Virginia Tech head basketball coach Seth Greenberg, with daughters, Ella, Jacqueline, wife, Karen and daugther, Paige.

# **VICTOR DAVILA**

SENIOR • FORWARD • 6-8 • 245 CANOVANAS, P.R. • STARMOUNT (N.C.) #14



#### **SEASON STATISTICS**

Opponent	Min	FG-A-%	3FG-A-%	FT-A-%	O-D-T	Α	то	Blk	Stl	Pts
EAST TENNENSSEE ST.	23	3-5600	0-0000	1-2500	2-4-6	3	0	2	0	7
MONMOUTH#	18	2-3666	0-0000	2-6333	0-5-5	0	2	2	0	6
FIU#	26	5-6833	0-0000	1-4250	1-6-7	2	1	3	0	7
vs. 5 Syracuse^	22	3-5600	0-0000	0-1000	2-0-2	0	4	0	0	6
vs. Okĺahoma State^	18	1-5200	0-0000	0-0000	3-2-5	1	2	0	1	2
ST. BONAVENTURE	30	5-8625	0-0000	3-3-1.000	0-2-2	0	2	0	1	13
at Minnesota%	33	4-9444	0-0000	2-2-1.000	3-4-7	0	2	0	0	10
KANSAS STATE	17	0-2000	0-0000	1-2500	0-1-1	0	0	1	0	1
at Rhode Island	13	0-2000	0-0000	0-0000	0-1-1	0	2	1	1	0
NORFOLK STATE	13	2-5400	0-0000	2-2-1.000	0-0-0	0	0	0	1	6
CAMPBELL	21	6-9667	0-0000	3-3-1.000	0-3-3	0	1	0	1	15
NORTH FLORIDA	16	4-6667	0-0000	0-1000	0-2-2	1	2	1	1	8
EASTERN MICHIGAN	25	2-5400	0-0000	1-3333	0-4-4	1	2	0	1	5
at Oklahoma State	22	2-4500	0-0000	4-5800	2-1-3	1	1	1	1	8
at Wake Forest*	28	3-4750	0-0000	2-4500	2-5-7	0	1	0	0	8
FLORIDA STATE*	15	0-3000	0-0000	0-0000	1-0-1	0	0	1	0	0
at Boston College*	28	5-7714	0-0000	4-5800	2-2-4	0	0	1	0	14
8/8 NORTH CAROLINA*	25	1-4250	0-0000	0-0000	1-7-8	0	1	0	0	2
at 15/17 Virginia*	22	1-2500	0-0000	0-0000	2-3-5	1	2	0	0	2
BYU	24	4-5800	0-0000	4-6667	1-3-4	0	1	0	0	12
at Maryland*	29	5-8625	0-0000	4-4-1.000	3-5-8	2	0	1	1	14
7/5 DUKE*	29	6-8750	0-0000	4-6667	4-3-7	2	2	1	0	16
CLEMSON*	25	2-5400	0-0000	2-3667	2-2-4	0	2	0	0	6
at Miami*	22	3-4750	0-0000	0-0000	2-4-6	1	4	0	0	6
BOSTON COLLEGE*	28	5-6833	0-0000	0-0000	3-1-4	1	2	0	1	10
at 20/21 Florida State*		Did Not Play								
GEORGIA TECH*		Did Not Play								
25/arv VIRGINIA*	[	Did Not Play								
at 5/4 Duke*	[	Oid Not Play								

\*- ACC games; # - NIT Season Tip-Off (Blacksburg, Va.).; ^- NIT Season Tip-Off (New York, N.Y.); )% - Big 10/ACC Challenge

-- Did Not Play --

at Clemson\*

NC STATF\*

#### 2011-2012 NOTES

Grabbed six rebounds and scored seven points against East Tennessee State in the season opener ... Brought down five boards and put up six points against Monmouth ... Tallied seven points, seven boards and three blocks against FIU ... Scored six points against No. 5 Syracuse ... Grabbed five boards against Oklahoma State ... Scored 13 points, while going 3-for-3 from the line against St. Bonaventure ... Had six points and one steal against Norfolk State ... Neared a career high with 15 points against Campbell ... Scored eight points against North Florida ... Brought down four boards and added five points against Eastern Michigan ... Scored eight points and grabbed three rebounds at Oklahoma State ... Scored eight points and brought down seven boards at Wake Forest ... Dropped 14 points and grabbed four boards at Boston College ... Grabbed eight rebounds against No. 8 North Carolina ... Brought down five rebounds at No. 15 Virginia ... Put up 12 points and grabbed four boards against BYU ... Scored 14 points and grabbed eight rebounds at Maryland ... Matched a career high with 16 points against No. 7 Duke, while also adding seven rebounds ... Scored six points against Clemson ... Went for six points and six rebounds at Miami ... Scored 10 points in the win over Boston College ... Missed the last five games with a groin/ leg injury.

#### SEASON/CAREER GAME HIGHS

POINTS
Season
16 vs Duke (2/2/12)
Career
16 vs Elon (11/26/08), vs Duke (2/2/12)
ACC
16 vs Duke (2/2/12)

**MINUTES PLAYED** 

Season 33 at Minnesota (11/30/11) Career 39, 3x-last vs Duke (2/26/11) ACC 39, 3x-last vs Duke (2/26/11)

FIELD GOALS MADE

Season 6 vs Campbell (12/17/11), vs Duke (2/2/12) Career 7 vs Elon (11/26/08), vs Maryland (2/15/11) ACC 7 vs Maryland (2/15/11)

**FIELD GOAL ATTEMPTS** 

Season 9 at Minn. (11/30), vs Campbell (12/17) Career 13 vs VMI (12/9/09) ACC 10 vs Duke (2/26/11)

**3-PT FIELD GOALS MADE** 

Season N/A Career N/A ACC N/A

**3-PT FIELD GOAL ATTEMPTS** 

Season N/A Career 1 vs Oklahoma State (11/26/10) ACC N/A

FREETHROWS MADE

 Season
 4, 4x, last vs Duke (2/2/12)

 Career
 7 vs Georgia Tech (2/13/11)

 ACC
 7 vs Georgia Tech (2/13/11)

FREE THROW ATTEMPTS

Season 6 vs Monmouth (11/14/11), vs Duke (2/2/12)
Career 11 vs Georgia Tech (2/13/11)
ACC 11 vs Georgia Tech (2/13/11)

REBOUNDS

Season 8 vs UNC( 1/19), at Maryland (1/28/12) Career 13 at NC State (2/2/ 11) ACC 13 at NC State (2/2/11)

ASSISTS

 Season
 3 vs ETSU (11/12/11)

 Career
 3, 3x, last vs ETSU (11/12/11)

 ACC
 3 vs Maryland (2/15/11)

BLOCKS

Season 3 vs FIU (11/15/11) Career 4 at NC State (2/10/10), at UVa (2/19/11) ACC 4 at NC State (2/10/10), at UVa (2/19/11)

**STEALS** 

 Season
 1, 10x, last vs Boston College (2/12/12)

 Career
 3 vs UNCG (11/21/10)

 ACC
 2 vs Miami (3/12/10)



#### **CAREER STATISTICS GP-GS** Min-Avg. FGM-FGA-Pct. 3FG-FGA-Pct. FTM-FTA-Pct. Off.-Def. Reb-Avg. A-TO Blk Stl TP-Avg. Year 08-09 33-10 393-11.9 40-74-.541 0-0-.00021-39-.538 29-38 67-2.0 5-18 8 2 101-3.1 179-5.3 09-10 34-33 790-23.2 72-151-.477 0-0-.000 35-65-.538 77-67 144-4.2 13-30 26 8 10-11 34-34 1072-31.5 100-175-.571 0-1-.000 52-112-.464 57-115 172-5.1 29-46 41 8 252-7.4 0-0-.000 106-4.2 15 10 188-7.5 11-12 25-25 572-229 74-130-569 40-62-.645 36-70 16-36 Career 126-102 2827-22.4 286-530-.540 0-1-.000 148-278-.532 199-290 489-3.9 63-130 90 28 720-5.7

# **DORENZO HUDSON**

R-SENIOR • GUARD • 6-5 • 220 CHARLOTTE, N.C. • HARGRAVE MIL. ACAD. #5



#### **SEASON STATISTICS**

Opponent	Min	FG-A-%	3FG-A-%	FT-A-%	O-D-T	Α	то	Blk	Stl	Pts
EAST TENNENSSEE ST.	37	3-7429	1-3333	2-3667	0-2-2	1	4	0	1	9
MONMOUTH#	24	7-10700	0-2000	4-6666	0-4-4	3	0	0	2	18
FIU#	34	8-13615	3-5600	12-12-1.000	1-4-5	2	3	0	0	31
vs. 5 Syracuse^	38	3-7429	1-3333	6-6-1.000	1-1-2	2	3	0	1	13
vs. Oklahoma State^	35	2-13154	0-4000	3-4750	1-2-3	1	3	0	1	7
ST. BONAVENTURE	35	3-10300	1-3333	1-2500	0-3-3	1	1	0	1	8
at Minnesota%	25	0-4000	0-1000	0-0000	3-0-3	1	1	0	1	0
KANSAS STATE	25	3-9333	1-5200	0-0000	1-3-4	0	1	0	0	7
at Rhode Island	22	2-6333	0-2000	4-4-1.000	1-2-3	4	1	0	0	8
NORFOLK STATE	33	3-10300	0-2000	1-2500	1-1-2	1	1	0	0	7
CAMPBELL	26	5-11455	2-4500	3-4750	0-1-1	3	4	0	1	15
NORTH FLORIDA	27	6-10600	1-4250	3-3-1.000	2-1-3	1	1	0	0	16
EASTERN MICHIGAN	22	3-9333	0-3000	2-2-1.000	0-2-2	3	2	0	2	8
at Oklahoma State	34	5-10500	2-4500	6-6-1.000	2-3-5	0	1	0	0	18
at Wake Forest*	33	4-13308	0-5000	0-0000	1-1-2	3	2	1	1	8
FLORIDA STATE*	29	2-10200	0-2000	4-41.000	1-4-5	1	1	0	1	8
at Boston College*	34	4-9444	0-1000	5-6833	1-2-3	2	7	0	0	13
8/8 NORTH CAROLINA*	24	5-9555	4-6667	2-2-1.000	1-0-1	0	0	0	1	16
at 15/17 Virginia*	27	5-7714	1-1-1.000	1-2500	0-1-1	0	2	0	1	12
BYU	27	4-8500	2-3667	4-4-1.000	0-1-1	1	3	1	1	14
at Maryland*	29	4-12333	2-4500	4-6667	0-3-3	1	2	0	1	14
7/5 DUKE*	27	2-3667	0-1000	2-2-1.000	1-0-1	0	3	0	1	6
CLEMSON*	22	1-5200	0-3000	4-4-1.000	1-2-3	2	1	0	0	6
at Miami*	25	3-8250	1-2500	1-2500	0-1-1	5	3	0	1	8
BOSTON COLLEGE*	21	4-11364	1-3333	2-4500	1-0-1	2	0	0	0	11
at 20/21 Florida State*	30	2-12167	2-6333	1-3333	2-2-4	2	1	0	3	7
GEORGIA TECH*	23	2-3667	1-1-1.000	0-0000	1-0-1	2	1	0	0	5
25/arv VIRGINIA*	31	2-6333	1-2500	4-5800	0-4-4	2	1	0	1	9
at 5/4 Duke*	34	6-13462	2-4500	2-2-1.000	1-4-5	1	3	0	0	16
at Clemson*	35	4-7571	3-4750	0-0000	0-5-5	1	2	0	0	11
NC STATE*										

<sup>\*-</sup> ACC games; # - NIT Season Tip-Off (Blacksburg, Va.).; ^- NIT Season Tip-Off (New York, N.Y.); % - Big 10/ACC Challenge

#### 2011-2012 NOTES

Put up nine points and grabbed two rebounds in the season opener against East Tennessee State ... Put up 18 points and grabbed four rebounds againt Monmouth ... Dropped 31 points, going 12-for-12 from the line against FIU ... Scored 13 points against No. 5 Syracuse ... Scored seven points against Oklahoma State ... Tallied eight points and three rebounds against St. Bonaventure ... Scored seven points and grabbed four rebounds against Kansas State ... Tallied eight points and four assists at Rhode Island ... Scored seven points and added two rebounds against Norfolk State ... Put up 15 points to go along with three assists against Campbell ... Scored 16 points, also adding three rebounds against North Florida ... Scored eight points, adding three assists and two steals against Eastern Michigan ... Buried 18 points and brought down five rebounds at Oklahoma State ... Tallied eight points and three assists at Wake Forest ... Scored eight points and grabbed five rebounds against Florida State ... Tallied 13 points at Boston College ... Rallied for 16 points in the first half after coming off the bench against No. 8 North Carolina ... Scored 12 points, including the game-winning three at No. 15 Virginia ... Led the team with 14 points, scoring in double figures for the fourth straight game ... Scored 14 points and added three rebounds at Maryland ... Scored eight points and dished out five assists at Miami ... Scored 11 points in the win over Boston College ... Tallied seven points and three steals at No. 20 Florida State ... Totaled just five points, but hit the game-winning shot as the clock ran out in overtime to lift the Hokies past Georgia Tech ... Scored nine points and grabbed four rebounds against No. 25 Virginia ... Helped lead the team with 16 points and five rebounds at No. 5 Duke ... Scored 11 points and grabbed five rebounds at Clemson.

#### SEASON/CAREER GAME HIGHS

POINTS	
Season	31 vs FIU (11/15/11)
Career	41 vs Seton Hall (1/2/10)
ACC	23 at NC State (2/10/10)

#### **MINUTES PLAYED**

 Season
 38 vs Syracuse (11/24/11)

 Career
 45 vs Maryland (2/27/10)

 ACC
 45 vs Maryland (2/27/10)

#### **FIELD GOALS MADE**

 Season
 8 vs FIU (11/15/11)

 Career
 12 vs UConn (3/22/10)

 ACC
 9 at NC State (2/10/10)

#### FIELD GOAL ATTEMPTS

Season 13, 4x, last at Duke (2/25/12) Career 22 vs Seton Hall (1/2), at UNC (1/10/10) ACC 22 at North Carolina (1/10/10)

#### 3-PT FIELD GOALS MADE

 Season
 4 vs North Carolina (1/19/12)

 Career
 4 at Miami (1/31/10), vs UNC (1/19/12)

 ACC
 4 at Miami (1/31/10), vs UNC (1/19/12)

#### **3-PT FIELD GOAL ATTEMPTS**

Season 6 vs UNC (1/19), at FSU (2/16/12) Career 8 at Miami (1/31/10) ACC 8 at Miami (1/31/10)

#### FREE THROWS MADE

 Season
 12 vs FIU (11/15/11)

 Career
 20 vs Seton Hall (1/2/10)

 ACC
 9 vs Wake Forest (2/16/10)

#### FREE THROW ATTEMPTS

 Season
 12 vs FIU (11/15/11)

 Career
 21 vs Seton Hall (1/2/10)

 ACC
 12 vs Wake Forest (2/16/10)

#### **REBOUNDS**

 Season
 5, 5x, last at Clemson (3/1/12)

 Career
 7, 3x, last vs UConn (3/22/10)

 ACC
 7 vs Wake Forest (2/16/10)

#### **ASSISTS**

 Season
 5 at Miami (2/9/12)

 Career
 6 vs Brown (11/15/09)

 ACC
 5 at Miami (2/9/12)

#### **BLOCKS**

Season 1 at WF (1/7/12), vs BYU (1/25/12) Career 2 vs UMBC (12/22/09) ACC 1, 4x, last at Wake Forest (1/7/12)

#### **STEALS**

Season 3 at Florida State (2/16/12) Career 3 vs Hofstra (12/28/07), at FSU (2/16/12) ACC 3 at Florida State (2/16/12)



Year	GP-GS	Min-Avg.	FGM-FGA-Pct.	3FG-FGA-Pct.	FTM-FTA-Pct.	OffDef.	Reb-Avg.	A-TO	Blk	Stl	TP-Avg.
07-08	26-2	321-12.3	37-104356	10-47213	6-11545	14-23	37-1.4	12-22	2	9	90-3.5
08-09	34-24	702-20.6	55-152362	23-69333	24-30800	15-48	63-1.9	38-36	4	19	157-4.6
09-10	33-33	1155-35.0	174-398437	35-120292	117-155755	33-81	114-3.5	63-57	8	25	500-15.2
10-11	9-8	289-32.1	35-82427	4-18222	20-28714	10-18	28-3.1	13-24	0	8	94-10.4
11-12	30-23	868-30.0	107-265404	32-93344	83-100830	24-59	83-2.8	50-59	3	22	329-11.0
Career	132-90	3335-25.3	408-1001408	104-347300	250-324772	96-229	325-2.5	176-198	17	83	1170-8.9

# **ERICK GREEN**

JUNIOR • GUARD • 6-4 • 185 WINCHESTER, VA. • PAUL VI #11



#### **SEASON STATISTICS**

Opponent	Min	FG-A-%	3FG-A-%	FT-A-%	O-D-T	Α	то	Blk	Stl	Pts
EAST TENNENSSEE ST.		Did Not Play								
MONMOUTH#	23	3-6500	2-2-1.000	3-3-1.000	0-2-2	5	2	1	1	11
FIU#	25	5-7714	2-3666	0-0000	2-0-2	0	2	0	0	12
vs. 5 Syracuse^	36	5-10500	4-7571	0-0000	0-5-5	2	1	0	3	14
vs. Oklahoma State^	39	6-12500	1-1-1.000	5-7714	0-1-1	1	2	0	1	18
ST. BONAVENTURE	33	5-11455	2-5400	7-8875	0-3-3	4	2	0	2	19
at Minnesota%	38	9-18500	4-8500	3-3-1.000	1-3-4	4	0	1	1	25
KANSAS STATE	36	4-17235	0-3000	6-8167	3-4-7	3	3	0	1	14
at Rhode Island	33	10-14714	2-5400	2-3667	1-1-2	1	1	0	3	24
NORFOLK STATE	36	4-10400	1-1-1.000	3-3-1.000	0-4-4	1	1	0	3	12
CAMPBELL	29	3-4750	0-1000	6-6-1.000	1-1-2	6	1	0	2	12
NORTH FLORIDA	34	5-8625	0-1000	2-2-1.000	0-1-1	8	2	0	2	12
EASTERN MICHIGAN	23	4-6667	0-2000	4-5800	0-3-3	4	3	0	0	12
at Oklahoma State	37	6-17353	1-5200	3-3-1.000	2-5-7	3	4	0	1	16
at Wake Forest*	37	9-18500	1-4250	0-0000	1-6-7	6	3	1	2	19
FLORIDA STATE*	36	5-14357	1-4250	10-10-1.000	0-2-2	0	0	0	0	21
at Boston College*		Did Not Play	-							
8/8 NORTH CAROLINA*	34	7-14500	3-8375	0-0000	1-2-3	5	1	0	3	17
at 15/17 Virginia*	35	5-11455	2-4500	3-5600	0-2-2	2	0	1	2	15
BYU	33	5-11455	0-4000	1-2500	1-3-4	1	2	0	0	11
at Maryland*	38	8-21381	2-4500	0-0000	1-1-2	4	1	0	1	18
7/5 DUKE*	36	6-12500	1-3333	4-4-1.000	0-7-7	1	3	0	1	17
CLEMSON*	33	3-11273	1-3333	3-4750	1-1-2	2	1	0	2	10
at Miami*	39	7-17412	0-4000	3-5600	1-4-5	0	2	0	1	17
BOSTON COLLEGE*	38	4-11364	1-2500	1-2500	0-1-1	2	2	0	2	10
at 20/21 Florida State*	34	7-15467	2-3667	2-4500	1-3-4	3	2	0	4	18
GEORGIA TECH*	43	5-13385	2-4500	2-2-1.000	0-3-3	4	1	0	0	14
25/arv VIRGINIA*	33	6-10600	2-3667	5-8625	0-2-2	0	0	0	0	19
at 5/4 Duke*	40	7-19368	0-3000	2-3667	0-2-2	2	2	0	1	16
at Clemson*	35	3-11273	2-4500	0-0000	1-3-4	3	0	0	1	8
NC STATE*										

 $<sup>\</sup>hbox{\it *-ACC games; \#-NIT Season Tip-Off (Blacksburg, Va.).; $^-$ NIT Season Tip-Off (New York, N.Y.) \% - Big 10/ACC Challenge (New York, N.Y.) \% - Big 10/AC$ 

#### 2011-2012 NOTES

Missed season opener due to an Achilles strain ... Scored 11 points and had five assists in 2011-12 debut ... Scored 12 points and added two rebounds against FIU ... Tallied 14 points and grabbed five rebounds against No. 5 Syracuse ... Tallied 18 points against Oklahoma State ... Went 7-of-8 from the line enroute to a 19-point performance against St. Bonaventure ... Set a new career high with 25 points at Minnesota ... Put up 14 points while grabbing a careerbest seven boards versus Kansas State ... Dropped a near career-high 24 points off the bench at Rhode Island ... Scored 12 points, adding four boards and three steals against Norfolk State ... Went 6-for-6 from the free throw line en route to a 12-point and six assists effort against Campbell ... Matched his career high with eight assists, while also adding 12 points against North Florida ... Scored 12 points for the fourthstraight game, also contributing four assists ... Dropped 16 points and brought down seven rebounds at Oklahoma State ... Led the team with 19 points, seven boards and six assists in the ACC opener at Wake Forest ... Went 10-for-10 from the line en-route to a 21-point performance against Florida State ... Missed game at Boston College due to a knee injury ... Led the team with 17 points, while adding five assists against No. 8 North Carolina ... Paced the squad with 15 points at No. 15 Virginia ... Scored 11 points and added four assists against BYU ... Led the squad with 18 points, also handing out four assists against Clemson ... Led the team with 17 points, adding five boards at Miami ... Scored 10 points in the win over Boston College ... Paced the squad with 18 points and four steals at No. 20 Florida State ... Continued double-figures scoring streak with 14 points, also adding four assists against Georgia Tech ... Led the way with 19 points against No. 25 Virginia ... Helped pace the offense with 16 points at No. 5 Duke ... Broke his 30-game double-digit scoring streak with eight points at Clemson.

#### SEASON/CAREER GAME HIGHS

**POINTS** 

 Season
 25 at Minnesota (11/30/11)

 Career
 25 at Minnesota (11/30/11)

 ACC
 24 at Maryland (1/20/10)

**MINUTES PLAYED** 

 Season
 43 vs Georgia Tech (2/18/12)

 Career
 43 vs Georgia Tech (2/18/12)

 ACC
 43 vs Georgia Tech (2/18/12)

FIELD GOALS MADE

 Season
 10 at Rhode Island (12/7/11)

 Career
 12 at Maryland (1/20/10)

 ACC
 12 at Maryland (1/20/10)

**FIELD GOAL ATTEMPTS** 

 Season
 21 at Maryland (1/28/12)

 Career
 21 at Maryland (1/28/12)

 ACC
 21 at Maryland (1/28/12)

**3-PT FIELD GOALS MADE** 

Season 4 vs #5 Syracuse (11/23), at Minn. (11/30) Career 4 vs #5 Syracuse (11/23), at Minn. (11/30) ACC 3 vs Georgia Tech (2/13/11)

**3-PT FIELD GOAL ATTEMPTS** 

Season 8 at Minn. (11/30/11), vs UNC (1/19/12) Career 8 at Minn. (11/30/11), vs UNC (1/19/12) ACC 6, 3x last vs Duke (3/12/11)

**FREE THROWS MADE** 

Season 10 vs Florida State (1/10/12) Career 10 vs Florida State (1/10/12) ACC 10 vs Florida State (1/10/12)

**FREE THROW ATTEMPTS** 

 Season
 10 vs Florida State (1/10/12)

 Career
 10 vs Florida State (1/10/12)

 ACC
 10 vs Florida State (1/10/12)

**REBOUNDS** 

 Season
 7, 4x, last vs Duke (2/2/12)

 Career
 7, 4x, last vs Duke (2/2/12)

 ACC
 7 at WF(1/7), vs Duke (2/2/12)

**ASSISTS** 

Season 8 vs North Florida (12/19/11) Career 8, Twice, last vs North Florida (12/19/11) ACC 6, 3x, last at Wake Forest (1/7/12)

**BLOCKS** 

Season 1, 4x, last at Virginia (1/22/12) Career 2 vs VMI (12/9/09), at NC State (2/2/11) ACC 2 at NC State (2/2/11)

**STEALS** 

Season 4 at Florida State (2/16/12) Career 5 vs UNCG (11/21/10), vs SBU (12/23/10) ACC 4, 4x-last at Florida State (2/16/12)



CA	RE	EF	3 S	TAT	IST	ICS
· ·		_	. ~			. • •

Year	GP-GS	Min-Avg.	FGM-FGA-Pct.	3FG-FGA-Pct.	FTM-FTA-Pct.	OffDef.	Reb-Avg.	A-TO	Blk	Stl	TP-Avg.
09-10	34-1	427-12.6	29-99293	11-40275	19-28679	7-24	31-0.9	31-25	7	17	88-2.6
10-11	32-26	988-30.9	132-319414	26-105248	80-103777	19-54	73-2.3	86-38	9	56	370-11.6
11-12	28-27	966-34.5	156-348448	39-101386	80-100800	18-75	93-3.3	77-44	4	40	431-15.4
Career	94-54	2381-25.3	317-766414	76-246309	179-231775	44-153	197-2.1	194-107	20	113	889-9.5

# **CADARIAN RAINES**

R-Sophomore • Forward • 6-9 • 238 Petersburg, Va. • Petersburg

#4



#### **SEASON STATISTICS**

Opponent	Min	FG-A-%	3FG-A-%	FT-A-%	O-D-T	Α	то	Blk	Stl	Pts
EAST TENNENSSEE ST.	14	0-2000	0-0000	0-0000	0-2-2	0	0	1	0	0
MONMOUTH#	14	2-4500	0-0000	1-5200	3-3-6	2	0	2	2	6
FIU#	13	1-3333	0-0000	0-0000	0-1-1	1	1	0	0	2
vs. 5 Syracuse^	16	1-2500	0-0000	1-1-1.000	1-0-1	0	0	0	1	3
vs. Oklahoma State ^	12	1-3333	0-0000	1-2500	4-5-9	1	0	3	1	3
ST. BONAVENTURE	8	2-2-1.000	0-0000	2-2-1.000	0-4-4	0	1	1	0	6
at Minnesota%	7	0-1000	0-0000	0-0000	1-0-1	0	1	0	1	0
KANSAS STATE	15	3-6500	0-0000	0-0000	3-2-5	0	2	2	1	6
at Rhode Island	25	6-8750	0-0000	0-0000	1-3-4	1	1	0	3	12
NORFOLK STATE	23	5-7714	0-0000	0-1000	6-1-7	2	1	1	0	10
CAMPBELL	17	2-4500	0-0000	1-2500	1-2-3	1	1	0	1	5
NORTH FLORIDA	18	2-6333	0-0000	0-2000	4-7-11	0	1	3	0	4
EASTERN MICHIGAN	16	3-4750	0-0000	4-4-1.000	2-2-4	1	1	0	0	10
at Oklahoma State	18	2-4500	0-0000	0-0000	2-2-4	0	4	1	0	4
at Wake Forest*	12	0-2000	0-0000	0-0000	1-1-2	0	0	1	1	0
FLORIDA STATE*	18	2-4500	0-0000	0-0000	4-0-4	0	1	1	0	4
at Boston College*	12	3-5600	0-0000	1-3333	2-0-2	0	0	0	1	7
8/8 NORTH CAROLINA*	15	1-2500	0-0000	0-0000	1-1-2	0	0	2	0	2
at 15/17 Virginia*	9	1-4250	0-0000	0-0000	1-1-2	0	0	0	0	2
BYU	16	3-3-1.000	0-0000	1-1-1.000	1-3-4	0	1	1	0	7
at Maryland*	16	2-5400	0-0000	0-0000	2-3-5	0	1	0	0	4
7/5 DUKE*	11	2-3667	0-0000	0-0000	1-0-1	0	0	0	0	4
CLEMSON*	15	4-6667	0-0000	0-0000	2-2-4	0	0	1	0	8
at Miami*	18	0-5000	0-0000	2-2-1.000	1-0-1	1	0	0	1	2
BOSTON COLLEGE*	11	2-5400	0-0000	0-0000	2-2-4	0	1	0	0	4
at 20/21 Florida State*	23	2-3667	0-0000	0-2000	2-4-6	1	0	1	1	4
GEORGIA TECH*	37	4-8500	0-0000	5-8625	2-0-2	2	1	1	2	13
25/arv VIRGINIA*	28	3-6500	0-0000	0-0000	0-2-2	0	2	0	1	6
at 5/4 Duke*	39	7-10700	0-0000	2-3667	2-3-5	0	2	2	0	16
at Clemson* NC STATE*	32	6-12500	0-0000	0-3000	3-5-8	0	1	0	0	12

<sup>\*-</sup> ACC games; # - NIT Season Tip-Off (Blacksburg, Va.).; ^- NIT Season Tip-Off (New York, N.Y.); % - Big 10/ACC Challenge

#### 2011-2012 NOTES

Saw 14 minutes of action in the season opener against East Tennessee State ... Tallied six points and six rebounds against Monmouth ... Scored three points against No. 5 Syracuse ... Brought down a career-high nine rebounds and added a season-best three blocks against Oklahoma State ... Didn't miss a shot as he scored six points and grabbed four rebounds in eight minutes of play against St. Bonaventure ... Matched his then-season best for the third time with six points against Kansas State, also adding five boards ... Scored 12 points, while adding a career-best three steals on defense at Rhode Island ... Scored 10 points and grabbed seven rebounds against Norfolk State ... Tallied five points and three rebounds against Campbell ... Brought down a career-best 11 rebounds while adding three blocks and four points against North Florida ... Was a perfect 4-for-4 from the free throw line enroute to a 10-point, four-rebound performance against Eastern Michigan ... Grabbed four boards and scored four points at Oklahoma State ... Scored four points and brought down four rebounds against Florida State ... Scored seven points at Boston College ... Scored seven points and grabbed seven rebounds against BYU ... Brought down five rebounds and scored four points in first career start at Maryland ... Scored four points against No. 7 Duke ... Scored eight points and grabbed four rebounds against Clemson ... Scored four points and grabbed four rebounds against Boston College ... Brought down six rebounds and added four points at No. 20 Florida State ... Scored a career-high 13 points in the win over Georgia Tech ... Scored six points against No. 25 Virginia ... Helped lead the team with a career-best 16 points at No. 5 Duke ... Scored 12 points and added eight rebounds at Clemson.

#### SEASON/CAREER GAME HIGHS

POINTS	
Season	16 at Duke (2/25/12)
Career	16 at Duke (2/25/12)
ACC	16 at Duke (2/25/12)

#### MINUTES PLAYED

 Season
 39 at Duke (2/25/12)

 Career
 39 at Duke (2/25/12)

 ACC
 39 at Duke (2/25/12)

#### **FIELD GOALS MADE**

 Season
 7 at Duke (2/25/12)

 Career
 7 at Duke (2/25/12)

 ACC
 7 at Duke (2/25/12)

#### **FIELD GOAL ATTEMPTS**

 Season
 12 at Clemson (3/1/12)

 Career
 12 at Clemson (3/1/12)

 ACC
 12 at Clemson (3/1/12)

#### **3-PT FIELD GOALS MADE**

Season N/A Career N/A ACC N/A

#### **3-PT FIELD GOAL ATTEMPTS**

Season N/A Career N/A ACC N/A

#### **FREE THROWS MADE**

 Season
 5 vs Georgia Tech (2/18/12)

 Career
 5 vs Georgia Tech (2/18/12)

 ACC
 5 vs Georgia Tech (2/18/12)

#### FREE THROW ATTEMPTS

 Season
 8 vs Georgia Tech (2/18/12)

 Career
 8 vs Georgia Tech (2/18/12)

 ACC
 8 vs Georgia Tech (2/18/12)

#### **REBOUNDS**

 Season
 11 vs North Florida (12/19/11)

 Career
 11 vs North Florida (12.19/11)

 ACC
 8 at Clemson (3/1/12)

#### ASSISTS

Season 2, 3x last vs Georgia Tech (2/18/12)
Career 2, 3x last vs Georgia Tech (2/18/12)
ACC 2 vs Georgia Tech (2/18/12)

#### **BLOCKS**

Season 3 vs OSU (11/25), vs N. Florida (12/19) Career 5 vs UMBC (12/22/09) ACC 2 at Duke (2/25/12)

#### **STEALS**

 Season
 3 at Rhode Island (12/7/11)

 Career
 3 at Rhode Island (12/7/11)

 ACC
 2 vs Georgia Tech (2/18/12)



	CARE	ER	STA	TIST	ICS

Year	GP-GS	Min-Avg.	FGM-FGA-Pct.	3FG-FGA-Pct.	FTM-FTA-Pct.	OffDef.	Reb-Avg.	A-TO	Blk	Stl	TP-Avg.
09-10	21-0	165-7.9	12-34353	0-0000	7-14500	20-17	37-1.8	3-6	16	4	31-1.5
10-11	4-0	21-5.3	1-4250	0-0000	0-0000	1-1	2-0.5	0-0	1	0	2-0.5
11-12	30-6	528-17.6	72-139518	0-0000	21-41512	55-61	116-3.9	13-24	24	20	165-5.5
Career	55-6	714-13.0	85-177480	0-0000	28-55509	76-79	155-2.8	16-30	41	24	198-3.6

# **JARELL EDDIE**

SOPHOMORE • FORWARD • 6-7 • 209 CHARLOTTE, N.C. • THE CANNON SCHOOL #31



#### **SEASON STATISTICS**

Opponent	Min	FG-A-%	3FG-A-%	FT-A-%	O-D-T	Α	то	Blk	Stl	Pts
EAST TENNENSSEE ST.	20	3-7429	1-3333	1-1-1.000	0-2-2	1	1	1	0	8
MONMOUTH#	18	4-4-1.000	3-3-1.000	2-2-1.000	0-3-3	2	1	0	1	13
FIU#	20	0-3000	0-1000	0-0000	0-5-5	2	2	0	1	0
vs. 5 Syracuse^	35	6-14429	2-6333	3-4750	0-4-4	5	0	2	0	17
vs. Oklahoma State^	17	0-4000	0-3000	4-4-1.000	1-6-7	1	1	0	0	4
ST. BONAVENTURE	30	3-5600	2-3666	3-4750	0-4-4	1	1	1	2	11
at Minnesota%	34	1-5200	0-2000	2-2-1.000	2-1-3	0	3	0	0	4
KANSAS STATE	27	1-5200	0-0000	2-2-1.00	0-5-5	0	2	0	0	4
at Rhode Island	23	5-6833	3-3-1.000	2-2-1.000	1-5-6	2	0	1	1	15
NORFOLK STATE	33	6-9667	5-6833	7-7-1.000	0-7-7	1	2	0	1	24
CAMPBELL	26	5-7714	1-2500	0-0000	0-8-8	1	0	0	1	11
NORTH FLORIDA	19	3-6500	2-4500	0-0000	0-4-4	0	1	1	0	8
EASTERN MICHIGAN	24	2-3667	1-2500	1-2500	1-6-7	1	1	0	1	6
at Oklahoma State	25	4-9444	1-2500	0-0000	1-6-7	0	0	0	0	9
at Wake Forest*	18	4-7571	4-6667	0-0000	1-2-3	0	4	1	0	12
FLORIDA STATE*	29	2-7286	0-2000	4-5800	0-3-3	1	1	1	0	8
at Boston College*	34	2-8200	2-6333	2-2-1.000	2-2-4	0	4	0	2	8
8/8 NORTH CAROLINA*	36	5-12417	4-7571	1-2500	1-5-6	2	1	0	0	15
at 15/17 Virginia*	37	3-8375	2-5400	0-0000	1-9-10	2	3	0	0	8
BYU	37	4-9444	3-7429	1-3333	1-13-14	5	3	0	1	12
at Maryland*	25	2-4500	1-2500	6-7857	0-3-3	1	2	0	0	11
7/5 DUKE*	32	3-10300	0-5000	0-0000	0-3-3	1	2	1	0	6
CLEMSON*	35	5-12417	2-6333	3-3-1.000	1-5-6	3	1	2	0	15
at Miami*	24	2-6333	2-4500	0-0000	0-7-7	1	2	1	2	6
BOSTON COLLEGE*	16	1-5200	1-4250	0-0000	0-1-1	0	0	0	0	3
at 20/21 Florida State*	35	3-7429	2-5400	3-4750	1-6-7	0	0	1	0	11
GEORGIA TECH*	33	2-6333	2-4500	6-6-1.000	0-1-1	4	0	0	2	12
25/arv VIRGINIA*	27	1-2500	1-2500	0-0000	1-3-4	0	2	1	0	3
at 5/4 Duke*	41	2-5400	1-2500	0-0000	1-8-9	5	0	0	1	5
at Clemson* NC STATE*	31	5-10500	3-6500	2-2-1.000	1-3-4	2	5	0	0	15

<sup>\*-</sup> ACC games; # - NIT Season Tip-Off (Blacksburg, Va.).; ^- NIT Season Tip-Off (New York, N.Y.); % - Big 10/ACC Challenge

#### 2011-2012 NOTES

Scored eight points in first career start against East Tennessee State ... Didn't miss a shot as he dropped 13 points and went 3-for-3 from three-point range against Monmouth ... Grabbed five rebounds and also had two assists against FIU ... Tallied 17 points and dished out a career-best five assists against No. 5 Syracuse ... Brought down seven boards against Oklahoma State ... Scored 11 points and grabbed four boards against St. Bonaventure ... Brought down five rebounds against Kansas State ... Missed just one shot and went 3-for-3 from 3-point range, while adding six boards at Rhode Island ... Scored a career-high 24 points, while also adding seven rebounds against Norfolk State ... Put up 11 points and eight rebounds against Campbell ... Tallied eight points and four rebounds against North Florida ... Brought down seven boards and scored six points against Eastern Michigan ... Scored nine points and grabbed seven boards at Oklahoma State ... Scored 12 points in the ACC opener at Wake Forest ... Scored eight points against Florida State ... Went for eight points and four rebounds at Boston College ... Went for 15 points and six rebounds against No. 8 North Carolina ... Grabbed10 boards, while adding eight points at No. 15 Virginia ... Earned first career double-souble as he set a new career high for the second straight game with 14 rebounds, while also adding 12 points and five assists against BYU ... Scored 11 points, six of which came from the free throw line, at Maryland ... Scored six points and grabbed three rebounds against No. 7 Duke ... Went for 15 points and six boards against Clemson ... Grabbed seven rebounds and added six points at Miami ... Scored 11 points and grabbed seven rebounds at No. 20 Florida State ... Went 6-for-6 from the free throw line en route to a 12-point, four-assist performance in the win over Georgia Tech ... Grabbed nine rebounds at No. 5 Duke ... Led the team with 15 points at Clemson.

#### SEASON/CAREER GAME HIGHS

POINTS
Season 24 vs Norfolk State (12/11/11)

Career 24 vs Norfolk State (12/11/11) ACC 17 at Wake Forest (2/22/11)

MINUTES PLAYED

Season 37 at UVa (1/22), va BYU (1/25/12) Career 37 at UVa (1/22), vs BYU (1/25/12) ACC 37 at Virginia (1/22/12)

**FIELD GOALS MADE** 

Season 6 vs Syracuse (11/23), NSU (12/11) Career 6, 3x, last vs Norfolk State (12/11/11) ACC 6 at Wake Forest (2/22/11)

**FIELD GOAL ATTEMPTS** 

Season 14 vs Syracuse (11/23/11) Career 14 vs Syracuse (11/23/11) ACC 12 vs UNC (1/19), vs Clemson (2/4/12)

**3-PT FIELD GOALS MADE** 

 Season
 5 vs Norfolk State (12/11/11)

 Career
 5 vs Norfolk State (12/11/11)

 ACC
 4 at WF (1/7/12), vs UNC (1/19/12)

**3-PT FIELD GOAL ATTEMPTS** 

Season 7 vs UNC (1/19), vs BYU (1/25/12) Career 7 vs UNC (1/19), vs BYU (1/25/12) ACC 7 vs North Carolina (1/19/12)

**FREE THROWS MADE** 

 Season
 7 vs Norfolk State (12/11/11)

 Career
 7 vs Norfolk State (12/11/11)

 ACC
 6 vs Georgia Tech (2/18/12)

**FREE THROW ATTEMPTS** 

Season 7 vs NSU (12/11/11), at Md (1/28/12) 7 vs NSU (12/11/11), at Md (1/28/12) ACC 7 at Maryland (1/28/12)

**REBOUNDS** 

 Season
 14 vs BYU (1/25/12)

 Career
 14 vs BYU (1/25/12)

 ACC
 10 at Virginia (1/22/12)

ASSISTS

Season 5 vs Syracuse (11/23/11), vs BYU (1/25/12) Career 5 vs Syracuse (11/23/11), vs BYU (1/25/12) ACC 4 vs Georgia Tech (2/18/12)

BLOCKS

Season 2 vs SU (11/23/11), vs Clemson (2/4/12) Career 3 at Kansas State (11/16/10) ACC 2 vs Clemson (2/4/12)

STEALS

Season Career ACC 2, 3x last vs Georgia Tech (2/18/12) 2, 3x last vs Geogia Tech (2/18/12) 2 at BC (1/14), vs GT (2/18/12)



Year	GP-GS	Min-Avg.	FGM-FGA-Pct.	3FG-FGA-Pct.	FTM-FTA-Pct.	OffDef.	Reb-Avg.	A-TO	Blk	Stl	TP-Avg.
10-11	27-0	295-10.9	25-68368	7-32819	22-32688	18-41	59-2.2	13-17	9	4	79-2.9
11-12	30-29	841-28.0	89-205434	51-113451	55-64859	17-140	157-5.2	44-45	14	16	284-9.5
Career	57-29	1136-19.9	114-273418	58-145400	77-96802	35-181	216-3.8	57-62	23	20	363-6.4

# **ROBERT BROWN**

FRESHMAN • GUARD • 6-5 • 190 CLERMONT, FLA. • HARGRAVE MIL. ACAD. #1



#### SEASON STATISTICS

Opponent	Min	FG-A-%	3FG-A-%	FT-A-%	O-D-T	Α	то	Blk	Stl	Pts
EAST TENNENSSEE ST.	26	3-7429	3-7429	3-4750	0-3-3	0	0	1	1	12
MONMOUTH#	30	5-11454	3-6500	6-6-1.000	0-1-1	3	3	0	1	19
FIU#	21	1-6167	0-4000	0-0000	0-2-2	3	3	1	0	2
vs. 5 Syracuse^	17	1-4250	1-2500	0-0000	0-1-1	3	2	0	0	3
vs. Okĺahoma State^	24	3-7429	1-3333	1-4250	0-1-1	1	1	0	2	8
ST. BONAVENTURE	14	1-2500	1-1-1.000	2-2-1.000	1-1-2	4	1	1	0	5
at Minnesota%	25	5-10500	3-3-1.000	0-0000	0-1-1	3	2	0	2	13
KANSAS STATE	31	6-17353	2-10200	1-2500	1-2-3	1	1	1	2	15
at Rhode Island	19	1-5200	0-3000	0-0000	0-1-1	3	1	0	1	2
NORFOLK STATE	14	1-5200	1-4250	2-2-1.000	1-4-5	1	0	1	0	5
CAMPBELL	16	1-3333	0-1000	3-4750	0-1-1	3	0	1	0	5
NORTH FLORIDA	22	6-10600	2-4500	0-0000	1-2-3	1	1	0	2	14
EASTERN MICHIGAN	17	3-6500	3-6500	0-0000	0-0-0	0	0	0	0	9
at Oklahoma State	19	4-9444	0-3000	0-1000	1-3-4	1	1	0	0	8
at Wake Forest*	23	2-6333	1-5200	1-2500	0-0-0	1	0	0	1	6
FLORIDA STATE*	14	0-3000	0-2000	0-0000	1-0-1	0	4	0	1	0
at Boston College*	19	2-5400	2-3667	1-2500	0-0-0	0	2	0	1	7
8/8 NORTH CAROLINA*	32	5-15333	2-7286	0-0000	1-0-1	3	2	0	1	12
at 15/17 Virginia*	33	2-7286	0-3000	0-0000	0-1-1	5	3	1	2	4
BYU	35	3-9333	0-3000	2-5500	1-3-4	5	3	0	0	8
at Maryland*	24	2-6667	1-4250	0-0000	0-3-3	3	3	1	0	5
7/5 DUKE*	22	1-6167	1-1-1.000	0-0000	0-0-0	1	0	0	1	3
CLEMSON*	10	1-3333	0-2000	0-0000	0-1-1	3	0	0	0	2
at Miami*	13	1-5200	1-25000	0-0000	0-3-3	1	1	1	1	3
BOSTON COLLEGE*	30	3-6500	2-3667	0-0000	1-5-6	2	1	1	1	8
at 20/21 Florida State*	30	1-6167	0-2000	0-2000	2-1-3	1	0	0	0	2
GEORGIA TECH*	28	4-8500	2-5400	0-0000	0-2-2	1	1	0	0	10
25/arv VIRGINIA*	19	1-5200	0-2000	2-4500	0-0-0	2	2	0	1	4
at 5/4 Duke*	14	1-5200	0-0000	0-0000	0-2-2	0	1	0	0	2
at Clemson* NC STATE*	19	1-2500	0-0000	2-2-1.000	0-1-1	3	3	0	2	4

<sup>\*-</sup> ACC games; # - NIT Season Tip-Off (Blacksburg, Va.).; ^- NIT Season Tip-Off (New York, N.Y.); % - Big 10/ACC Challenge

#### 2011-2012 NOTES

Scored 12 points off the bench in debut against East Tennessee State ... Went 6-for-6 from the free throw line and led the team with 19 points off the bench ... Dished out three assists against FIU ... Contributed eight points and two steals against Oklahoma State ... Tallied five points, and four assists against St. Bonaventure ... Went 3-for-3 from 3-point range to score 13 points, while adding three assists at Minnesota ... Scored 15 points and grabbed three rebounds against Kansas State ... Tallied five points and five rebounds against Norfolk State ... Posted five points and three assists against Campbell ... Droped 14 points and added three rebounds against North Florida ... Scored nine points against Eastern Mlchigan ... Scored eight points and grabbed four rebounds at Oklahoma State ... Scored six points at Wake Forest ... Scored seven points at Boston College ... Put up 12 points in first career start against No. 8 North Carolina ... Dished out five assists and added four points at No. 15 Virginia ... Put up right points, five assists and grabbed four rebounds against BYU ... Scored five points and dished out three assists at Maryland ... Scored eight points and grabbed six rebounds against Boston College ... Scored 10 points against Georgia Tech.

### SEASON/CAREER GAME HIGHS

 POINTS

 Season
 19 vs Monmouth (11/14/11)

 Career
 19 vs Monmouth (11/14/11)

 ACC
 12 vs North Carolina (1/19/12)

**MINUTES PLAYED** 

 Season
 35 vs BYU (1/25/12)

 Career
 35 vs BYU (1/25/12)

 ACC
 33 at Virginia (1/22/12)

FIELD GOALS MADE

Season 6 vs K-State (12/4), vs N. Florida (12/19) Career 6 vs K-State (12/4), vs N. Florida (12/19) ACC 5 vs North Carolina (1/19/12)

FIELD GOAL ATTEMPTS

 Season
 17 vs Kansas State (12/4/11)

 Career
 17 vs Kansas State (12/4/11)

 ACC
 15 vs North Carolina (1/19/12)

**3-PT FIELD GOALS MADE** 

Season 3, 4x, last vs Eastern Michigan (12/22/11) Career 3, 4x, last vs Eastern Michigan (12/22/11) ACC 2, 4x, last vs Georgia Tech (2/18/12)

**3-PT FIELD GOAL ATTEMPTS** 

 Season
 10 vs Kansas State (12/4/11)

 Career
 10 vs Kansas State (12/4/11)

 ACC
 7 vs North Carolina (1/19/12)

**FREE THROWS MADE** 

 Season
 6 vs Monmouth (11/14/11)

 Career
 6 vs Monmouth (11/14/11)

 ACC
 2 vs Virginia (2/21/12)

FREE THROW ATTEMPTS

 Season
 6 vs Monmouth (11/14/11)

 Career
 6 vs Monmouth (11/14/11)

 ACC
 4 vs Virginia (2/21/12)

REBOUNDS

 Season
 6 vs Boston College (2/12/12)

 Career
 6 vs Boston College (2/12/12)

 ACC
 6 vs Boston College (2/12/12)

ASSISTS

Season 5 at UVa (1/22), vs BYU (1/25/12) Career 5 at UVa (1/22), vs BYU (1/25/12) ACC 5 at Virginia (1/22/12)

BLOCKS

Season 1, 9x, last vs Boston College (2/12/12) Career 1, 9x, last vs Boston College (2/12/12) ACC 1, 3x, last vs Boston College (2/12/12)

STEALS

 Season
 2, 6x, last at Clemson (3/1/12)

 Career
 2, 6x, last at Clemson (3/1/12)

 ACC
 2 at UVa (1/22), at Clemson (3/1/12)



Year	GP-GS	Min-Avg.	FGM-FGA-Pct.	3FG-FGA-Pct.	FTM-FTA-Pct.	OffDef.	Reb-Avg.	A-TO	Blk	Stl	TP-Avg.
			71-199357								

# **DORIAN FINNEY-SMITH**

FRESHMAN • FORWARD • 6-8 • 192 PORTSMOUTH, VA. • I.C. NORCOM #15



#### **SEASON STATISTICS**

Opponent	Min	FG-A-%	3FG-A-%	FT-A-%	O-D-T	Α	то	Blk	Stl	Pts
EAST TENNENSSEE ST.	36	2-7286	0-2000	6-8750	4-12-16	5	2	4	0	10
MONMOUTH#	22	0-2000	0-0000	1-4250	2-5-7	3	3	0	0	1
FIU#	34	5-10500	2-4500	2-2-1.000	3-7-10	5	1	0	2	14
vs. 5 Syracuse^	28	1-3333	0-1000	0-0000	2-5-7	3	4	1	0	2
vs. Okĺahoma State^	38	2-8250	2-4500	4-8500	8-6-14	1	2	0	0	10
ST. BONAVENTURE	35	4-7571	1-2500	2-4500	5-3-8	3	1	2	0	11
at Minnesota%	32	1-5200	1-3333	0-0000	1-5-6	1	1	1	1	3
KANSAS STATE	25	3-7429	0-0000	0-1000	2-5-7	1	1	0	1	6
at Rhode Island	35	4-11364	2-3667	1-2500	2-4-6	3	4	3	0	11
NORFOLK STATE	33	3-9333	0-2000	0-1000	3-2-5	2	3	1	0	6
CAMPBELL	30	2-6333	2-3667	4-6667	1-3-4	2	1	1	0	10
NORTH FLORIDA	28	3-5600	2-2-1.000	6-6-1.000	4-3-7	4	2	0	2	14
EASTERN MICHIGAN	31	1-6167	0-2000	4-6667	4-4-8	4	2	1	2	6
at Oklahoma State	28	1-5200	0-2000	0-0000	5-5-10	1	4	0	1	2
at Wake Forest*	33	0-1000	0-0000	0-0000	1-6-7	0	0	0	2	0
FLORIDA STATE*	36	4-9.444	1-2500	0-0000	2-8-10	3	3	0	1	9
at Boston College*	30	0-4000	0-2000	0-0000	0-8-8	1	1	1	1	0
8/8 NORTH CAROLINA*	12	0-5000	0-3000	2-2-1.000	1-0-1	0	2	0	1	2
at 15/17 Virginia*	17	0-1000	0-0000	0-0000	0-1-1	0	2	0	0	0
BYU	18	0-8000	0-1000	0-0000	2-2-4	1	1	0	1	0
at Maryland*	17	0-3000	0-2000	1-2500	1-4-5	1	1	0	0	1
7/5 DUKE*	17	0-4000	0-1000	0-0000	1-1-2	0	2	2	0	0
CLEMSON*	35	5-8625	2-3667	0-0000	3-5-8	1	1	1	1	12
at Miami*	32	2-6667	0-1000	0-0000	2-6-8	1	2	1	0	4
BOSTON COLLEGE*	32	7-10700	1-2500	2-3667	7-1-8	2	2	1	1	17
at 20/21 Florida State*	30	2-6333	0-2000	1-1-1.000	1-3-4	1	4	1	1	5
GEORGIA TECH*	20	2-5400	2-3333	0-0000	1-1-2	0	0	1	0	6
25/arv VIRGINIA*	28	2-6333	2-4500	2-2-1.000	1-3-4	3	2	0	1	8
at 5/4 Duke*	39	2-11182	1-4250	1-8125	8-4-12	3	0	1	2	6
at Clemson* NC STATE*	24	1-4250	0-2000	2-4500	1-4-5	1	1	0	0	4

<sup>\*-</sup> ACC games; # - NIT Season Tip-Off (Blacksburg, Va.).; ^- NIT Season Tip-Off (New Yrok, N.Y.); % - Big 10/ACC Challenge

#### 2011-2012 NOTES

Grabbed 16 boards and scored 10 points to become the first freshman to tally a double-double in his debut since Jeff Allen did so in 2007 ... Brought down seven boards against Monmouth ... Posted second career double-double with 14 points and 10 rebounds against FIU ... Earned third career double-double, scroing 10 points and grabbing 14 rebounds against Oklahoma State ... Put up 11 points and added eight boards and three assists against St. Bonaventure ... Grabbed six boards at Minnesota ... Tallied six points and seven rebounds against Kansas State ... Scored 11 points and added six boards at Rhode Island ... Added six points and five rebounds for the Hokies against Norfolk State ... Scored ten points and added four rebounds against Campbell ... Went 6-for-6 from the free throw line en route to a 14-point, seven-rebound performance against North Florida ... Brought down eight boards and added six points against Eastern Michigan ... Grabbed 10 rebounds at Oklahoma State ... Brought down seven rebounds in the ACC opener at Wake Forest ... Neared a double-double with 10 rebounds and nine points against Florida State ... Grabbed eight rebounds at Boston College ... Brought down five rebounds at Maryland ... Bounced back with a 12-point, eight-rebound game against Clemson ... Grabbed eight rebounds at Miami ... Tipped in the gamewinning basket as part of a 17-point, eight-rebound performance againt Boston College ... Scored six points in the win over Georgia Tech ... Scored eight points and brought down four rebounds against Virginia ... Grabbed 12 rebounds at No. 5 Duke.

#### SEASON/CAREER GAME HIGHS

POINTS
Season 17 vs Boston College (2/12/12)
Career 17 vs Boston College (2/12/12)
ACC 17 vs Boston College (2/12/12)

MINUTES PLAYED

Season 39 at Duke (2/25/12) Career 39 at Duke (2/25/12) ACC 39 at Duke (2/25/12)

FIELD GOALS MADE

 Season
 7 vs Boston College (2/12/12)

 Career
 7 vs Boston College (2/12/12)

 ACC
 7 vs Boston College (2/12/12)

**FIELD GOAL ATTEMPTS** 

Season 11 at URI (12/7/11), at Duke (2/25/12) Career 11 at URI (12/7/11), at Duke (2/25/12) ACC 11 at Duke (2/25/12)

**3-PT FIELD GOALS MADE** 

 Season
 2, 8x, last vs Virginia (2/21/12)

 Career
 2, 8x, last vs Virginia (2/21/12)

 ACC
 2, 3x, last vs Virginia (2/21/12)

**3-PT FIELD GOAL ATTEMPTS** 

Season 4, 4x, last at Duke (2/25/12) Career 4, 4x, last at Duke (2/25/12) ACC 4 vs UVa (2/21), at Duke (2/25/12)

FREE THROWS MADE

Season 6 vs ETSU (11/12), vs N. Florida (12/19) Career 6 vs ETSU (11/12), vs N. Florida (12/19) ACC 2, 3x, last vs Virginia (2/21/12)

FREE THROW ATTEMPTS

Season 8, 3x, last at Duke (2/25/12) Career 8, 3x, last at Duke (2/25/12) ACC 8 at Duke (2/25/12)

**REBOUNDS** 

 Season
 16 vs ETSU (11/12/11)

 Career
 16 vs ETSU (11/12/11)

 ACC
 12 at Duke (2/25/12)

ASSISTS

Season 5 vs ETSU (11/12), vs FIU (11/15) Career 5 vs ETSU (11/12), vs FIU (11/15) ACC 3, 3x, last at Duke (2/25/12)

**BLOCKS** 

 Season
 4 vs ETSU (11/12/11)

 Career
 4 vs ETSU (11/12/11)

 ACC
 2 vs Duke (2/2/12)

STEALS

 Season
 2, 5x, last at Duke (2/25/12)

 Career
 2, 5x, at Duke (2/25/12)

 ACC
 2 at WF (1/7), at Duke (2/25/12)



Year	GP-GS	Min-Avg.	FGM-FGA-Pct.	3FG-FGA-Pct.	FTM-FTA-Pct.	OffDef.	Reb-Avg.	A-TO	Blk	Stl	TP-Avg.
			59-182324								

# **C.J. BARKSDALE**

Freshman • Forward • 6-8 • 232 Danville, Va. • Hargrave Mil. Acad. #42



#### **SEASON STATISTICS**

Opponent	Min	FG-A-%	3FG-A-%	FT-A-%	O-D-T	Α	то	Blk	Stl	Pts
EAST TENNENSSEE ST.	18	2-6333	0-0000	1-4250	3-4-7	0	0	0	0	5
MONMOUTH#	20	0-1000	0-0000	0-0000	2-4-6	0	0	0	0	0
FIU#	8	1-1-1.000	0-0000	0-0000	0-0-0	0	1	1	0	2
vs. 5 Syracuse^	1	0-0000	0-0000	0-0000	1-0-1	0	1	0	0	0
vs. Oklahoma State^	9	1-1-1.000	0-0000	1-1-1.000	1-0-1	0	0	1	0	3
ST. BONAVENTURE	8	0-1000	0-0000	0-0000	0-2-2	0	0	1	0	0
at Minnesota%	3	0-0000	0-0000	0-0000	0-0-0	0	0	0	0	0
KANSAS STATE	17	1-1-1.000	0-0000	4-4-1.000	2-2-4	0	2	1	1	6
at Rhode Island	17	2-3667	0-0000	2-2-1.000	3-4-7	2	2	0	0	6
NORFOLK STATE	8	1-2500	0-0000	1-2500	2-1-3	0	0	0	0	3
CAMPBELL	15	3-3-1.000	0-0000	2-2-1.000	1-1-2	0	0	1	0	8
NORTH FLORIDA	16	3-3-1.000	0-0000	2-2-1.000	0-2-2	0	2	0	2	8
EASTERN MICHIGAN	18	3-7429	0-0000	0-0000	6-4-10	2	1	0	1	6
at Oklahoma State	12	0-1000	0-0000	2-2-1.000	1-2-3	0	0	0	0	2
at Wake Forest*	7	0-1000	0-0000	0-0000	0-1-1	0	0	0	0	0
FLORIDA STATE*	18	2-8250	0-0000	3-4750	3-0-3	1	0	0	2	7
at Boston College*	20	1-1-1.000	0-0000	4-6667	1-3-4	0	0	0	1	6
8/8 NORTH CAROLINA*	10	0-3000	0-0000	0-0000	1-0-1	1	0	0	0	0
at 15/17 Virginia*	12	1-1-1.000	0-0000	0-0000	0-2-2	0	0	0	0	2
BYU	10	1-3333	0-0000	2-2-1.000	2-1-3	1	1	0	0	4
at Maryland*	11	0-1000	0-0000	0-0000	1-0-1	0	0	0	0	0
7/5 DUKE*	6	0-0000	0-0000	0-0000	1-2-3	0	0	0	0	0
CLEMSON*	7	0-2000	0-0000	0-0000	0-1-1	0	0	0	0	0
at Miami*	6	0-0000	0-0000	0-0000	2-0-2	0	0	0	0	0
BOSTON COLLEGE*	12	1-4250	0-0000	1-1-1.000	2-1-3	1	0	0	0	3
at 20/21 Florida State*		Did Not Play -								
GEORGIA TECH*	20	3-5600	0-0000	2-3667	0-4-4	0	1	0	1	8
25/ arv VIRGINIA*	12	1-2500	0-0000	0-0000	1-0-1	0	0	0	0	2
at No. 5 Duke*	9	2-3667	0-0000	0-0000	1-1-2	0	1	0	0	4
at Clemson*	10	1-2500	0-0000	0-0000	0-0-0	0	0	1	0	2
NC STATE*										

<sup>\*-</sup> ACC games; # - NIT Season Tip-Off (Blacksburg, Va.).; ^- NIT Season Tip-Off (New York, N.Y.); % - Big 10/ACC Challenge

#### 2011-2012 NOTES

Scored five points and grabbed seven boards in the season opener versus East Tennessee State ... Brought down six boards against Monmouth ... Scored three points in nine minutes of action against Oklahoma State ... Didn't miss a shot, going 4-for-4 from the free throw line to score six points, while also adding four rebounds ... Tallied three points and three rebounds against Norfolk State ... Scored eight points, never missing a shot, against Campbell ... Did not miss a shot for the second straight game, matching his season-best with eight points against North Florida ... Grabbed a career-high 10 boards and added six points against Eastern Michigan ... Grabbed three rebounds and scored two points at Oklahoma State ... Scored seven points and brought down three rebounds against Florida State ... Scored six points and grabbed four boards at Boston College ... Grabbed three rebounds and scored four points against BYU ... Brought down three rebounds against No. 7 Duke ... Missed the game at No. 20 Florida State after suffering an injury against Boston College ... Returned to play against Georgia Tech and scored eight points, also grabbing four rebounds in 20 minutes of play.

#### **SEASON/CAREER GAME HIGHS**

**POINTS** 

Season 8, 3x last vs Georgia Tech (2/18/12)
Career 8, 3x last vs Georgia Tech (2/18/12)
ACC 8 vs Georgia Tech (2/18/12)

**MINUTES PLAYED** 

Season 20, 3x last vs Georgia Tech (2/18/12) Career 20, 3x last vs Georgia Tech (2/18/12) ACC 20 at BC (1/14), vs GT (2/18/12)

**FIELD GOALS MADE** 

Season 3, 4x, last vs Georgia Tech (2/18/12)
Career 3, 4x, lastvs Georgia Tech (2/18/12)
ACC 3 vs Georgia Tech (2/18/12)

**FIELD GOAL ATTEMPTS** 

 Season
 8 vs Florida State (1/10/12)

 Career
 8 vs Florida State (1/10/12)

 ACC
 8 vs Florida State (1/10/12)

**3-PT FIELD GOALS MADE** 

Season N/A Career N/A ACC N/A

3-PT FIELD GOAL ATTEMPTS

Season N/A Career N/A ACC N/A

**FREE THROWS MADE** 

Season 4 vs KSU (12/4/11), at BC (1/14/12) Career 4 vs KSU (12/4/11), at BC (1/14/12) ACC 4 at Boston College (1/14/12)

**FREE THROW ATTEMPTS** 

Season 6 at Boston College (1/14/12) Career 6 at Boston College (1/14/12) ACC 6 at Boston College (1/14/12)

**REBOUNDS** 

Season 10 vs Eastern Michigan (12/22/11) Career 10 vs Eastern Michigan (12/22/11) ACC 4 at BC (1/14), vs GT (2/18/12)

ASSISTS

Season 2 at URI (12/7), vs EMU (12/22) Career 2 at URI (12/7), vs EMU (12/22) ACC 1, 3x, last vs Boston Colege (2/12/12)

**BLOCKS** 

Season 1, 5x, last vs Campbell (12/17/11)
Career 1, 5x, last vs Campbell (12/17/11)
ACC N/A

**STEALS** 

Season 2 vs N. Florida (12/19/11), FSU (1/10/12) Career 2 vs N. Florida (12/19/11), FSU (1/10/12) ACC 2 vs Florida State (1/10/12)



Year	GP-GS	Min-Avg.	FGM-FGA-Pct.	3FG-FGA-Pct.	FTM-FTA-Pct.	OffDef.	Reb-Avg.	A-TO	Blk	Stl	TP-Avg.
11-12	29-1	340-11.7	30-66455	0-0000	27-35771	37-42	79-2.7	9-12	6	8	87-3.0

# **MARQUIS RANKIN**

Freshman • Guard • 6-1 • 165 Charlotte, N.C. • Hargrave Mil. Acad. #10



#### **SEASON STATISTICS**

Opponent	Min	FG-A-%	3FG-A-%	FT-A-%	O-D-T	Α	то	Blk	Stl	Pts
EAST TENNENSSEE ST.	[	Did Not Play								
MONMOUTH#	[	Did Not Play								
FIU#	[	Did Not Play								
vs. 5 Syracuse^		Did Not Play								
vs. Oklahoma State^		Did Not Play								
ST. BONAVENTURE		Did Not Play								
at Minnesota%		Did Not Play								
KANSAS STATE	7	1-1-1.000	0-0000	0-2000	1-0-1	1	1	0	0	2
at Rhode Island	12	0-0000	0-0000	0-0000	0-0-0	1	1	0	0	0
NORFOLK STATE	7	0-2000	0-0000	0-0000	1-0-1	2	1	0	0	0
CAMPBELL	14	2-4500	0-1000	0-0000	0-0-0	1	0	0	1	4
NORTH FLORIDA	16	0-3000	0-1000	0-0000	0-2-2	4	0	0	2	0
EASTERN MICHIGAN	18	2-3667	2-3667	0-0000	0-0-0	1	2	1	0	6
at Oklahoma State	5	0-0000	0-0000	0-0000	0-0-0	0	0	0	0	0
at Wake Forest*	9	1-6167	0-2000	0-0000	1-0-1	0	0	0	0	2
FLORIDA STATE*	5	1-1-1.000	0-0000	0-1000	0-0-0	0	2	1	0	2
at Boston College*	23	0-8000	0-2000	4-4-1.000	0-4-4	3	3	0	1	4
8/8 NORTH CAROLINA*	12	1-4250	0-0000	0-0000	0-2-2	3	0	1	0	2
at 15/17 Virginia*	8	1-1-1.000	0-0000	0-0000	0-1-1	0	1	0	0	2
BYU		Did Not Play								
at Maryland*	11	1-1-1.000	0-0000	0-1000	1-0-1	2	0	0	1	2
7/5 DUKE*	20	3-6500	1-2500	1-2500	0-2-2	0	1	0	0	8
CLEMSON*	18	3-6500	1-3333	1-1-1.000	1-0-1	1	2	0	1	8
at Miami*	21	1-3333	1-2.500	0-0000	1-3-4	0	1	0	0	3
BOSTON COLLEGE*	12	0-2000	0-1000	0-0000	0-2-2	1	2	0	0	0
at 20/21 Florida State*	18	0-3000	0-0000	0-0000	0-1-1	1	0	0	0	0
GEORGIA TECH*	21	2-4500	2-3667	0-0000	0-0-0	1	0	0	2	6
25/arv VIRGINIA*	22	2-3667	2-3667	2-2-1.000	0-1-1	1	2	0	0	8
at 5/4 Duke*	9	0-0000	0-0000	0-0000	0-0-0	0	1	0	0	0
at Clemson*	14	0-1000	0-0000	0-0000	0-0-0	1	2	0	2	0
NC STATE*										

<sup>\*-</sup> ACC games; # - NIT Season Tip-Off (Blacksburg, Va.).; ^- NIT Season Tip-Off (New York, N.Y.); % - Big 10/ACC Challenge

#### 2011-2012 NOTES

Made collegiate debut against Kansas State after missing the first seven games recovering from knee surgery ... Scored two points and added an assist and a rebound against Kansas State ... Grabbed one rebound and added two assists against Norfolk State ... Scored four points, adding an assist and a steal against Campbell ... Dished out four assists and added two steals against North Florida ... Scored six points against Eastern Michigan ... Scored two points in his first ACC action at Wake Forest ... Scored two points against Florida State ... Grabbed four boards and scored four points at Boston College ... Scored eight points against No. 7 Duke ... Contributed eight points in the win over Clemson ... Scored six points in the win over Georgia Tech ... Scored eight points against No. 25 Virginia.

#### **SEASON/CAREER GAME HIGHS**

**POINTS** 

 Season
 8, 3x, last vs Virginia (2/21/12)

 Career
 8, 3x, last vs Virginia (2/21/12)

 ACC
 8, 3x, last vs Virginia (2/21/12)

**MINUTES PLAYED** 

Season 23 at Boston College (1/14/12) Career 23 at Boston College (1/14/12) ACC 23 at Boston College (1/14/12)

**FIELD GOALS MADE** 

Season 3 vs Duke (2/2), vs Clemson (2/4/12) Career 3 vs Duke (2/2), vs Clemson (2/4/12) ACC 3 vs Duke (2/2), vs Clemson (2/4/12)

**FIELD GOAL ATTEMPTS** 

Season 8 at Boston College (1/14/12) Career 8 at Boston College (1/14/12) ACC 8 at Boston College (1/14/12)

**3-PT FIELD GOALS MADE** 

 Season
 2, 3x, last vs Virginia (2/21/12)

 Career
 2, 3x, last vs Virginia (2/21/12)

 ACC
 2 vs GT (2/18), vs Virginia (2/21/12)

**3-PT FIELD GOAL ATTEMPTS** 

 Season
 3, 4x, last vs Virginia (2/21/12)

 Career
 3, 4x, last vs Virginia (2/21/12)

 ACC
 3, 3x, last vs Virginia (2/21/12)

**FREE THROWS MADE** 

Season 4 at Boston College (1/14/12)
Career 4 at Boston College (1/14/12)
ACC 4 at Boston College (1/14/12)

**FREE THROW ATTEMPTS** 

Season 4 at Boston College (1/14/12) Career 4 at Boston College (1/14/12) ACC 4 at Boston College (1/14/12)

**REBOUNDS** 

Season 4 at BC(1/14), at Miami (2/9/12) Career 4 at BC (1/14), at Miami (2/9/12) ACC 4 at BC (1/14), at Miami (2/9/12)

**ASSISTS** 

Season 4 vs North Florida (12/19/11) Career 4 vs North Florida (12/19/11) ACC 3 at BC (1/14/12), vs UNC (1/19/12)

**BLOCKS** 

 Season
 1 vs EMU (12/22/11), FSU (1/10/12)

 Career
 1 vs EMU (12/22/11), FSU (1/10/12)

 ACC
 1 vs Florida State (1/10/12)

**STEALS** 

Season 2 vs N. Florida (12/19/11), vs GT (2/18/12) Career 2 vs N. Florida (12/19/11), vs GT (2/18/12) ACC 2 vs Georgia Tech (2/18/12)



Year	GP-GS	Min-Avg.	FGM-FGA-Pct.	3FG-FGA-Pct.	FTM-FTA-Pct.	OffDef.	Reb-Avg.	A-TO	Blk	Stl	TP-Avg.
			21-62339								

# **JOEY RACER**

SENIOR • GUARD • 6-1 • 165 BERRYVILLE, VA. • CLARKE COUNTY #24



#### **SEASON STATISTICS**

Opponent	Min	FG-A-%	3FG-A-%	FT-A-%	O-D-T	Α	TO	Blk	Stl	Pts
MONMOUTH#	5	0-0000	0-0000	0-0000	0-0-0	0	2	0	0	0
FIU#	1	1-1-1.000	0-0000	0-0000	0-1-1	0	0	0	0	2
CAMPBELL	3	0-2000	0-0000	0-0000	0-1-1	0	1	0	0	0
NORTH FLORIDA	2	0-1000	0-0000	0-0000	0-0-0	0	0	0	0	0
EASTERN MICHIGAN	3	0-2000	0-2000	0-0000	2-0-2	0	1	0	0	0

<sup>\*-</sup> ACC games; # - NIT Season Tip-Off (Blacksburg, Va.)

#### 2010-2011 NOTES

Saw five minutes on the court against Monmouth ... Made only shot and added a rebound against FIU ... Brought down one rebound in three minutes of action against Campbell ... Saw two minutes of action against North Florida ... Grabbed two rebounds against Eastern Michigan.

# WILL JOHNSTON

FRESHMAN • GUARD • 6-3 • 185 MIDLOTHIAN, VA. • MIDLOTHIAN #25



#### **SEASON STATISTICS**

Opponent	Min	FG-A-%	3FG-A-%	FT-A-%	O-D-T	Α	TO	Blk	Stl	Pts
CAMPBELL	3	0-0000	0-0000	0-0000	0-0-0	0	0	0	0	0
NORTH FLORIDA	2	0-1000	0-1000	0-0000	0-0-0	0	0	0	0	0
EASTERN MICHIGAN	3	1-2500	1-2500	0-0000	0-0-0	0	0	0	0	3
at 15/17 Virginia*	0+	0-0000	0-0000	0-0000	0-0-0	0	0	0	0	0

\*- ACC games

#### 2010-2011 NOTES

Made collegiate debut against Campbell ... Saw two minutes of action against North Florida ... Scored first collegiate points sinking one three against Eastern Michigan.

# **JOEY van ZEGEREN**

FRESHMAN • FORWARD • 6-10 • 220 HOOGEVEEN, THE NETHERLANDS • CANARIAS

#2



#### **SEASON STATISTICS**

Opponent	Min	FG-A-%	3FG-A-%	FT-A-%	O-D-T	Α	то	Blk	Stl	Pts
EAST TENNENSSEE ST.	2	0-0-0.00	0-0000	0-0000	0-0-0	0	0	0	0	0
MONMOUTH#	5	0-0000	0-0000	0-0000	0-0-0	0	0	1	0	0
FIU#	1	0-0000	0-0000	0-0000	0-0-0	0	0	0	0	0

#### 2010-2011 NOTES

Saw two minutes of action in season opener against East Tennessee State ... Blocked one shot in five minutes of action against Monmouth ... Will apply for a medical redshirt this season due to a concussion suffered early in the season and continued syptoms.

#### VIRGINIA TECH 64, EAST TENN. STATE 53

#### NOV. 12, 2011 • 2 P.M. • BLACKSBURG, VA.

In a day of impressive debuts, Tech began the 2011-12 season with a 64-53 win over East Tennessee State, moving to 9-0 in home openers under head coach Seth Greenberg. **Dorian Finney-Smith** highlighted the season-opening victory as he became the first freshman since Jeff Allen in 2007 to notch a double-double in his first game. Finney-Smith began his collegiate career with 10 points and 16 rebounds against the Bucs, while his classmate **Robert Brown** came off the bench for Tech and dropped 12 points in the outling.

Without point guard **Erick Green** (strained Achilles) the Hokies did see the return of **Dorenzo Hudson**, who missed most of the 2010-11 season with a foot injury. Green's replacement in the starting line-up, sophomore **Tyrone Garland**, did not diappoint in his first career start. Garland scored 13 points, while going 7-of-8 from the line.

ETSU took command of the game early on, but a 9-0 run by the Hokies just before halftime put them up 24-21 at the break. Tech carried that momentum into the second half, as it teatered with a 10-point lead for much of the second period.

Finney-Smith added an impressive five assists for the Hokies in his debut, while **Victor Davila** began his senior season with seven points and six boards. Adam Sollazzo led ETSU with 13 points.

#### ETSU (0-1, 0-0 A-Sun)

Player	MP	FG	FT	TR	PF	Α_	TO	Blk	Stl	TP
Sheldon Cooley, g	37	5-16	0-1	1	2	1	3	0	3	10
Tommy Hubbard, g	35	0-5	2-2	3	5	0	1	0	1	2
Adam Sollazzo, g	28	5-14	2-5	7	1	2	4	0	0	13
Isiah Brown, f	27	2-8	6-9	6	5	1	0	1	0	10
J.C. Ward, c	16	0-1	2-2	2	1	0	0	0	0	2
Jarvis Jones	9	0-1	0-0	0	1	0	1	0	0	0
Rashawn Rembert	4	0-1	1-2	1	0	0	0	0	0	1
Marcus Dubose	24	4-12	0-0	4	2	0	4	0	1	9
Lukas Poderis	20	3-6	0-1	7	2	0	0	0	0	6
TEAM				8						
Totals	200	19-64	13-22	39	19	4	13	1	5	53

#### VIRGINIA TECH (1-0, 0-0 ACC)

Player	MP	FG	FT	TR	PF	Α	TO	Blk	Stl	TP
Dorenzo Hudson, g	37	3-7	2-3	2	1	1	4	0	1	9
Tyrone Garland, g	24	3-7	7-8	0	3	3	7	0	2	13
Victor Davila, f	23	3-5	1-2	6	3	3	0	2	0	7
Dorian Finney-Smith	,f36	2-7	6-8	16	4	5	2	4	0	10
Jarell Eddie, f	20	3-7	1-1	2	4	1	1	1	0	8
Robert Brown	26	3-7	3-4	3	2	0	0	1	1	12
Joey van Zegeren	2	0-0	0-0	0	1	0	0	0	0	0
Cadarian Raines	14	0-2	0-0	2	1	0	0	1	3	0
C.J. Barksdale	18	2-6	1-4	7	0	0	0	0	0	5
TEAM				4			1			
Totals	200	19-48	21-30	42	19	13	15	9	7	64

3-Pointer	'sVT 5 (Brown 3, Eddie, Hudson)
	ETSU 2 (Dubose, Sollazzo)
Blocks	VT 9 (Finney-Smith 4, Davila 2, Brown, Eddie, Raines)
	ETSU 1 (Brown)
	VT 7 (Raines 3, Garland 2, Brown, Hudson) ETSU 5 (Cooley 3, Dubose, Hubbard)

Officials	Luckie, Ayers, O'Connell
Technicals	None
Attendance	
,,,,,,,,,,,,,,,,,,,,,,,,,,,,,,,,,,,,,,,	,,,,,,,,,,,,,,,,,,,,,,,,,,,,,,,,,,

Percentages:	
--------------	--

ETSU Virginia Tech	FG%29.70 FG%39.6			FT%59.1 FT%70.0
ETSU	21	32	_	53
Virginia Tech	24	40		64

## **GAME 2**

#### **VIRGINIA TECH 91, MONMOUTH 46**

#### NOV. 14, 2011 • 7 P.M. • BLACKSBURG, VA.

Virginia Tech cruised to victory with a 91-46 romping of Monmouth in the first round of the NIT Season Tip-Off. Freshman **Robert Brown** led all scorers with 19 points in the game, after dropping 12 in his collegiate debut just days prior. Brown was one of five Hokies who scored in double figures, including junior **Erick Green**, who dropped 11 points in his season debut.

Tech took control of the game early, shooting 64-percent in the first half and holding Monmouth to an eight-minute field goal drought. In the second half, the Hokies blew things open by using a 19-2 run to start the half and taking a 25-point lead, 61-26, on a basket by Brown with 12:17 remaining. The Hawks missed 10 of their first 11 shots in the second half.

Coming off the bench for Tech, sophomore **Tyrone Garland** tallied a career-high 18 points in the victory, as did senior **Dorenzo Hudson**. Sophomore **Jarell Eddie** did not miss a shot, going 4-for-4 from the field, and finished the day with 13 points.

Ed Waite was the only player in double figures for Monmouth as he put together a double-double with 12 points and 11 boards off the bench.

#### MONMOUTH (0-2, 0-0 NEC)

Player	MP	FG	FT	TR	PF	Α	TO	Blk	Stl	TP
Dion Nesmith, g	25	2-8	4-4	2	5	0	2	0	1	8
Jesse Steele, g	29	2-8	0-0	1	1	1	3	0	1	5
Andrew Nicholas, g	14	1-6	0-2	0	3	1	1	0	0	2
Mike Myers Keitt, f	25	2-9	2-3	5	0	0	2	0	1	6
Phill Wait, c	28	2-4	1-6	3	2	0	3	0	0	5
Max Dileo	7	0-1	0-0	1	0	0	1	0	0	0
Will Campbell	22	1-7	1-3	5	4	0	2	0	0	3
Mykel Harris	17	0-3	5-6	1	4	0	0	0	0	5
Daniel James	7	0-1	0-0	1	1	1	0	0	0	0
Ed Waite	26	5-9	2-5	11	3	1	1	0	0	12
TEAM				5						
Totals	200	15-56	15-29	35	23	4	15	0	3	46

# VIRGINIA TECH (2-0, 0-0 ACC) Player MP FG FT TR PF A TO BIK Stl TP

riayei	IVIE	Fu	<u> </u>	<u>IN</u>	ГГ		10	DIK	<u> </u>	IIF.
Dorenzo Hudson, g	24	7-10	4-6	4	1	3	0	0	2	18
Erick Green, g	23	3-6	3-3	2	1	5	2	1	1	11
Jarell Eddie, g	18	4-4	2-2	3	3	2	1	0	1	13
Victor Davila, f	18	2-3	2-6	5	3	0	2	2	0	6
Dorian Finney-Smith	, f 22	0-2	1-4	7	4	3	3	0	0	1
Robert Brown	30	5-11	6-6	1	3	3	3	0	1	19
Joey van Zegeren	7	0-0	0-0	0	1	0	0	1	0	0
Cadarian Raines	14	2-4	1-5	6	3	2	0	2	2	5
Tyrone Garland	19	7-7	2-3	2	1	1	1	0	1	18
Joey Racer	5	0-0	0-0	0	1	0	2	0	0	0
C.J. Barksdale	20	0-1	0-0	6	3	1	0	0	0	0
TEAM				4						
Totals	200	30-48	21-35	40	24	20	14	6	8	91

<b>3-Pointers</b> V1 10 (Brown 3, Eddie 3, Garland 2, Green 2)
MU1 (Steele)
Blocks VT 6 (Davila 2, Raines 2, Green, van Zegeren)
MU 0
StealsVT 8
(Hudson 2, Raines 2, Brown, Eddie, Garland, Green)
MU 3 (Myers Keitt, Nesmith, Steele)

Officials	Steratore, Donato, Walton
Technicals	None
Attendance	XXX

#### rcentages

Monmouth Virginia Tech	FG%26.8 FG%62.5			FT%51.7 FT%60.0
Monmouth	24	22	_	46
Virginia Tech	42	49		91

## **GAME 3**

#### **VIRGINIA TECH 78, FIU 63**

#### NOV. 15, 2011 • 6 P.M. • BLACKSBURG, VA.

Punching its ticket to New York City, Virginia Tech earned a spot in the NIT Season Tip-Off Semifinals with a 78-63 win over Florida International in the second round of the touranament at Cassell Coliseum. Senior **Dorenzo Hudson** speadheaded the Tech offense with 31 points, marking the most by him since his 41-point outburst against Seton Hall on Jan. 2, 2010, in Mexico.

The Hokies led by as many as 13 in the first half against the Panthers, but saw FIU cut the lead to 39-34 on a basket by Dominique Ferguson with 14:28 remaining. Tech answered by going on a 16-7 run, scoring on seven straight possessions. Freshman **Dorian Finney-Smith**'s three-point play with 10:21 remaining ended the run, giving the Hokies a 55-41 cushion. Tech went on to lead by as many as 19, cruising to the victory.

Hudson hit 8-of-13 from the floor, including 3-of-5 from beyond the 3-point arc. He connected on all 12 of his free-throw attempts, and he added five rebounds and two assists.

Finney-Smith recorded the second double-double of his young career as he added 14 points and 10 boards for the Hokies, also dishing out five assists. FIU's Jeremy Allen led four Panthers in double figures with 15 points in the loss.

# FIU (1-1, 0-0 Sun Belt)

Player	MP	FG	<u>FT</u>	TR	<u>PF</u>	<u>A</u>	TO	Blk	Stl	<u>TP</u>
Phil Taylor, g	33	4-12	4-4	3	2	4	2	0	0	13
DeJuan Wright, g	31	2-8	2-2	4	4	1	2	0	3	7
Jeremy Allen, g	29	3-9	7-8	0	2	1	2	0	2	15
Tola Akomolafe, g	35	4-7	3-3	7	2	0	1	1	1	11
Dominique Fergusor	ո,f 35	4-13	3-6	5	5	1	2	2	1	11
Manuel Nunez	2	0-0	0-0	0	0	0	0	0	0	0
Deric Hill	2	0-1	0-0	0	0	0	0	0	0	0
Steven Miro	1	0-0	0-0	0	0	0	0	0	0	0
Cameron Bell	7	1-3	0-0	1	2	0	0	0	0	2
Gilles Dierickx	8	0-0	0-0	0	2	0	1	0	0	0
Richaud Pack	12	1-2	0-0	3	0	2	1	0	0	2
Tanner Wozniack	5	1-2	0-0	0	2	0	0	0	0	2
TEAM				6						
Totals	200	20-57	19-23	29	21	9	11	3	7	63

# VIRGINIA TECH (3-0, 0-0 ACC)

riayei	1411		<u></u>	111			<u></u>	DIK	<u> </u>	
Dorenzo Hudson, g	34	8-13	12-12	5	0	2	3	0	0	31
Erick Green, g	25	5-7	0-0	2	2	0	2	0	0	12
Jarell Eddie, g	20	0-3	0-0	5	3	2	2	0	1	0
Victor Davila, f	26	5-6	1-4	7	4	2	1	3	0	11
Dorian Finney-Smith,	f 34	5-10	2-2	10	3	5	1	0	2	14
Robert Brown	21	1-6	0-0	2	1	3	3	1	0	2
Joey van Zegeren	1	0-0	0-0	0	0	0	0	0	0	0
Cadarian Raines	13	1-3	0-0	1	4	1	1	0	0	2
Tyrone Garland	17	1-4	0-1	0	3	5	2	0	0	2
Joey Racer	1	1-1	0-0	1	0	0	0	0	0	2
C.J. Barksdale	8	1-1	0-0	0	2	0	1	1	0	2
TEAM				2						
Totals	200	28-54	15-19	35	22	20	16	5	3	78

3-Pointers	V T / (Hudson 3, Green 2, Finney-Smith 2)
	FIU 4 (Allen 2, Taylor, Wright)
Blocks	VT 5 (Davila 3, Barksdale, Brown)
	FIU 3 (Ferguson 2, Akomolafe)
Steals	VT 3 (Finney-Smith 2, Eddie)
FILE	7 (Wright 3, Allen 2, Akomolafe, Ferguson)

Officials	Cahill, Luckie, Corbin
Technicals	None
Attendance	XXX

#### Percentages:

FIU Virginia Tech		3FG%25.0 3FG%36.8	
FIU	26	37 —	63
Virginia Tech	33	45 —	78

#### **SYRACUSE 69, VIRGINIA TECH 58**

#### NOV. 23, 2011 • 9:30 P.M. • NEW YORK, N.Y.

Virginia Tech lost to No. 5 Syracuse, 69-58, in the semifinal of the 2011 NIT Season-Tip-Off in Madison Square Garden. The Hokies suffer their first loss of the season and fall to 3-1, while Syracuse improves to 5-0.

The Hokies took a 29-27 lead into intermission, shooting 47.8 percent from the field. Tech jumped out to a 20-13 lead with 8:08 remaining in the first half on a jumper by sophomore **Jarell Eddie**.

Following the break, the Hokies were able to keep the game close and held took a 42-39 lead with 13:28 remaining on a dunk by senior **Victor Davila**. Syracuse would then go on a 17-3 run over the next five plus minutes to secure the lead for contest.

Eddie tied a career-high with 17 points and set a new career-high with five assists. He made six of 14 field goal attempts, including two of six three-pointer. **Erick Green** added 14 points and three steals and Dorenzo Hudson scored 13 points for the Hokies. Kris Joseph led the Orange with 20 points and 10 rebounds and C.J. Fair had 12 points and 10 rebounds off the bench for SU.

Tech shot 42.6 percent from the floor for the game, including 42.1 percent from three-point range. SU outrebounded Tech, 32-27, but the Orange forced Tech into 16 turnovers.

#### VIRGINIA TECH (3-1, 0-0 ACC)

Player	MP	FG	_FT_	TR	PF	Α_	TO	Blk	Stl	<u>TP</u>
Dorenzo Hudson, g	38	3-7	6-6	2	1	2	3	0	1	13
Erick Green, g	36	5-10	0-0	5	1	2	1	0	3	14
Victor Davila, f	22	3-5	0-1	2	5	0	4	0	0	6
Dorian Finney-Smith	, f 28	1-3	0-0	7	4	3	4	1	0	2
Jarell Eddie, g	35	6-14	3-4	4	3	5	0	2	0	17
Robert Brown	17	1-4	0-0	1	0	3	2	0	0	3
Cadarian Raines	16	1-2	1-1	1	1	0	0	0	1	3
Tyrone Garland	7	0-2	0-0	0	0	0	0	0	0	0
C.J. Barksdale	1	0-0	0-0	1	0	0	1	0	0	0
TEAM				4			1			
Totals	200	20-47	10-12	2 27	15	15	16	3	5	58

# No. 5 SYRACUSE (5-0, 0-0 BIG EAST) Player MP FG FT TR PF A TO BIK Stl TP

Scoop Jardine, g

Brandon Triche, g Rakeem Christmas, f

Syracuse
Virginia Tech

Syracuse

20 1-4 0-0 0 0 4 0 0 0 2 34 7-12 0-0 2 1 6 2 1 1 18

3 0-0 0-0 0 0 0 0 0 0 0

nancem emistrias, i		0 0	0 0	0	•	•	•	0	0	0
Kris Joseph, f	39	7-15	5-5	10	3	2	1	0	3	20
Fab Melo, c	25	3-6	0-0	2	1	1	2	5	0	6
M. Carter-Williams	2	0-1	0-0	1	0	0	0	0	0	0
Dion Waiters	25	5-11	0-1	1	3	4	2	0	3	11
C.J. Fair	31	5-8	1-2	10	3	0	1	0	0	12
Baye Keita	15	0-0	0-0	1	3	0	1	0	1	0
James Southerland	6	0-1	0-0	1	0	0	0	0	0	0
TEAM				4						
Totals	200	28-58	6-8	32	14	17	9	6	8	69
3-Pointers         VT 8 (Green 4, Eddie 2, Brown, Hudson)           SU 7 (Triche 4, Fair, Joseph, Waiters)           Blocks         VT 3 (Eddie 2, Finney-Smith)           SU 6 (Melo 5, Triche)           Steals         VT 5 (Green 3, Hudson, Raines)           SU 8 (Jopseh 3, Waiters 3, Keita, Triche)										
Officials			E	Burr, S	tep	her	ns, C	lou	ghe	erty
Technicals										
Attendance										
Percentages: Virginia Tech		G%4						FT%		

FG%...48.3 3FG%...46.7

42

27

FT%...75.0

58

Virginia Tech

# **GAME 5**

#### VIRGINIA TECH 59, OKLAHOMA STATE 57

#### NOV. 25, 2011 • 2:35 P.M. • NEW YORK, N.Y.

Virginia Tech held off a strong Oklahoma State rally and defeated the Cowboys, 59-57, to claim third place in the NIT Season Tip-Off at Madison Square Garden. With the victory, the Hokies improve to 4-1 on the season, while OSU falls to 3-2.

Tech fell behind 8-0 before the first media timeout, but ran out to a 30-19 lead with 2:31 remaining in the first half on a lay-up and free throw by **C.J. Barksdale**. The Hokies took a 32-23 lead into intermission.

In the second half, Tech held a 53-44 lead with 5:27 remaining, but OSU made a run in the final minutes to close the lead to a single possession. **Jarell Eddie** and **Dorenzo Hudson** each made two free throws in the final 17 seconds to help secure the win for Tech.

**Erick Green** led the Hokies with 18 points and **Dorian Finney-Smith** recorded his third double-double of the season with 10 points and 14 rebounds. Cadarian Raines grabbed a career-high nine rebounds in just 12 minutes of action. Markel Brown led all scorers with 19 points for the Cowboys.

Tech shot just 25 percent from the floor in the second half, but out rebounded OSU, 45-37, including a 21-14 advantage on the offensive boards. Tech's bench outscored OSU's reserves, 18-7.

#### OKLAHOMA STATE (3-2, 0-0 Big 12)

<u>Player</u>	MP	FG	FT	TR	PF	Α	TO	Blk	Stl	TP
Cezar Guerrero, g	23	1-5	1-3	2	3	0	3	0	1	3
Keiton Page, g	35	3-8	3-4	1	3	2	0	0	0	11
Markel Brown, g	38	6-12	6-7	10	4	2	3	0	2	19
Jean-Paul Olukemi, f	32	6-11	1-3	6	5	1	1	0	0	13
Philip Jurick, f	21	2-3	0-0	6	4	2	1	2	0	4
Le'Bryan Nash	11	0-3	0-0	0	3	0	1	1	0	0
Brian Williams	7	0-1	1-2	2	0	0	0	0	0	1
Reger Dowell	22	0-2	2-2	0	2	2	1	0	0	2
Michael Cobbins	11	2-4	0-0	3	1	0	1	2	0	4
TEAM				5						
Totals	200	20-49	14-21	35	25	9	11	5	3	57

# VIRGINIA TECH (4-1, 0-0 ACC) Player MP FG FT TR PF A TO BIK StI TP

Dorenzo Hudson, g	35	2-13	3-4	3	1	1	3	0	1	7	
Erick Green, g	39	6-12	5-7	1	0	1	2	0	1	18	
Victor Davila, f	18	1-5	0-0	5	5	1	2	0	1	2	
Dorian Finney-Smith,	f 38	2-8	4-8	14	2	1	2	0	0	10	
Jarell Eddie, f	17	0-4	4-4	7	4	1	1	0	0	4	
Robert Brown	24	3-7	1-4	1	4	1	1	0	2	8	
Cadarian Raines	12	1-3	1-2	9	4	1	0	3	1	3	
Tyrone Garland	8	2-4	0-0	2	0	0	0	0	0	4	
C.J. Barksdale	9	1-1	1-1	1	0	0	0	1	0	3	
TEAM				3							
Totals 2	.00	18-57	19-30	46	20	7	11	4	6	59	
Officials Technicals Attendance									No	one	
Percentages: Oklahoma State Virginia Tech	-	G%4 G%3		3FG <sup>o</sup>				T%			
Oklahoma State		23		34					57	7	

### **GAME 6**

#### VIRGINIA TECH 73, ST. BONAVENTURE 64

#### NOV. 27, 2011 • 6 P.M. • BLACKSBURG, VA.

**Erick Green** scored 19 points and **Victor Davila** contributed mightily on both ends of the floor, as Virginia Tech downed St. Bonaventure in a non-conference game played Sunday night at Cassell Coliseum.

With the victory, Tech moved to 5-1 overall on the season. St. Bonaventure fell to 2-2.

The Hokies overcame a sluggish first half in which they had as many turnovers (10) as baskets (10). But in the second half, Green scored 12 points and Davila added nine, as the Hokies gradually pulled away.

Tech opened a 40-30 lead in the second half on a dunk by **Cadarian Raines**, but the Bonnies (2-2) cut that lead to three on a 3-pointer by Michael Davenport with 7:31 left.

The Hokies then responded with two free throws from Green, and after a St. Bonaventure turnover, Tech's **Jarell Eddie** hit a 3-pointer to make it 53-45 with 6:48 left. St. Bonaventure got no closer than five points the rest of the way.

St. Bonaventure's Demitrius Conger led all players with 23 points in the game while Davenport added 13 in the loss.

#### ST. BONAVENTURE (2-2, 0-0 A-10)

Player	MP	FG	FT	TR	PF	Α_	10	BIK	Sti	TP	
Eric Mosely, g	12	0-5	0-0	3	1	2	2	0	1	0	
Michael Davenport,	g34	5-15	2-2	5	4	2	1	0	1	13	
Demitrius Conger, f	33	8-10	6-6	6	4	2	5	0	1	23	
Da'Quan Cook, f	20	3-6	2-3	6	1	0	0	0	0	8	
Andrew Nicholson, f	36	4-14	1-2	7	4	1	4	1	0	9	
Charlon Kloof	28	1-2	0-0	1	3	3	0	0	0	3	
Jordan Gathers	1	0-0	0-0	0	0	0	0	0	0	0	
Youssou Ndoye	2	0-1	0-0	0	0	0	0	0	0	0	
Chris Johnson	2	0-1	0-0	1	0	0	0	0	0	0	
Matthew Wright	28	3-8	0-0	3	3	4	0	0	0	8	
Jake Houseknecht	4	0-1	0-0	2	0	0	0	0	0	0	
TEAM				2			1_				
Totals	200	24-63	11-13	36	20	14	13	1	3	64	

### VIRGINIA TECH (5-1, 0-0 ACC)

Player	IVIP	ru	<u> </u>	ın	<u>rr</u>	м_	10	DIK	<u>su</u>	IP
Dorenzo Hudson, g	35	3-10	1-2	3	2	1	1	0	1	8
Erick Green, g	33	5-11	7-8	3	0	4	2	0	2	19
Victor Davila, f	30	3-5	3-4	4	4	1	1	1	2	11
Dorian Finney-Smith	f 30	5-8	3-3	2	3	0	2	0	1	13
Jarell Eddie, g	35	4-7	2-4	8	3	3	1	2	0	11
Robert Brown	14	1-2	2-2	2	1	4	1	1	0	5
Cadarian Raines	8	2-2	2-2	4	2	0	1	1	0	6
Tyrone Garland	7	0-1	0-0	0	0	0	0	0	0	0
C.J. Barksdale	8	0-1	0-0	2	2	0	0	1	0	0
TEAM				0			1			
Totals	200	23-47	20-25	28	17	13	10	6	6	73

3-Pointers	VT 7
	(Eddie 2, Green 2, Brown, Finney-Smith, Hudson)
	SBU 5 (Wright 2, Conger, Davenport, Kloof)
Blocks. VT 6 (	Finney-Smith 2, Barksdale, Brown, Eddie, Raines)
	SBU 1 (Nicholson)
Steals	VT 6 (Eddie 2, Green 2, Davila, Hudson)

Officials	Dorsey, Clinton, CLark
Technicals	None
Attendance	8,710

.....SBU 3 (Conger, Davenport, Mosley)

# Attendance.....

Percentages:			
St. Bonaventure	FG%38.1	3FG%31.3	FT%84.6
Virginia Tech	FG%48.9	3FG%46.7	FT%80.0
St. Bonaventure	21	43 —	64

48

73

Virginia Tech

#### MINNESOTA 58, VIRGINIA TECH 55

#### NOV. 30, 2011 • 8:15 P.M. • MINNEAPOLIS, MINN.

Virginia Tech fell to Minnesota, 58-55, in the Big Ten/ ACC Challenge in Williams Arena on Wednesday night. Tech is now 5-2 on the season, while Minnesota improves to 7-1 overall.

Tech fell behind early, but fought back and took a 28-25 lead into intermission. The Hokies and Golden Gophers battled back and forth throughout the second half, before Minnesota took a 56-55 lead with 18 seconds remaining on a pair of free throws by Julian Welch. Welch made two more free throws with 6.4 seconds remaining to give the Golden Gophers the lead, 58-56. **Erick Green**, who had been knocked off the elevated court in William Arena in the final half minute of action, attempted to hit a game tying three-pointer at the buzzer, but the ball spun off the rim and Minnesota claimed the victory.

Green scored a career-high 25 points to lead all scorers. Robert Brown added 13 points and **Victor Davila** scored 10 points and grabbed seven rebounds. Welch led the Golden Gophers with 15 points. Green made four of eight from three-point range and handed-out a team-high four assists without committing a turnover. He suffered a bruised shoulder on the fall, but was able to return in the final seconds of play.

Tech out rebounded Minnesota, 32-30, but shot just 37.7 percent from the floor. The Hokies made all seven free throw attempts, but just two came in the second half.

#### VIRGINIA TECH (5-2, 0-0 ACC)

Player	MP	FG	FT	TR	PF	Α	TO	Blk	Stl	TP
Dorenzo Hudson, g	25	0-4	0-0	3	2	3	2	1	1	0
Erick Green, g	38	9-18	3-3	4	2	4	0	1	1	25
Victor Davila, f	33	4-9	2-2	7	1	0	2	0	0	10
Dorian Finney-Smith,	f 32	1-5	0-0	6	3	1	1	1	1	3
Jarell Eddie, f	34	1-5	2-2	3	3	0	3	0	0	4
Robert Brown	25	5-10	0-0	1	4	3	2	0	2	13
Cadarian Raines	7	0-1	0-0	1	0	0	1	0	1	0
Tyrone Garland	3	0-1	0-0	0	1	1	0	0	0	0
C.J. Barksdale	3	0-0	0-0	0	1	0	0	0	0	0
TEAM				7						
Totals 2	200	20-53	7-7	32	17	12	12	3	6	55

MINNESOTA (7-1, 0-0 Big Ten)

Player	MP	FG	FT	TR	PF	Α	TO	Blk	Stl	TP
Julian Welch, g	32	5-6	4-4	2	2	4	4	0	2	15
Andre Hollins, g	28	2-8	2-2	2	3	3	1	0	1	6
Austin Hollins, g	24	2-8	0-1	2	1	2	0	1	2	4
Rodney Williams, f	38	6-7	2-4	8	2	1	1	2	2	14
Elliot Eliason, c	32	4-6	0-0	7	2	2	0	2	0	8
Oto Osenieks	2	0-2	0-0	0	0	0	0	0	0	0
Joe Coleman	7	0-2	0-0	2	0	0	0	0	1	0
Maverick Ahanmisi	12	0-2	0-0	3	1	3	1	0	0	0
Chip Armelin	17	4-6	0-4	2	1	2	2	0	0	9
Andre Ingram	8	1-1	0-0	0	0	0	0	0	1	2
TEAM				1_						
Totals	225	24-48	8-15	30	12	17	9	5	9	58

2 Pointors	VT 8 (Green 4, Brown 3, Finney-Smith)
	VT 3 (Finney-Smith, Green Hudson)
	Minnesota 5 (Eliason 2, Williams 2, Au. Hollins)
Steals	. VT 6 (Brown 2, Finney-Smith, Green, Hudson, Raines)
	Minnesota 9 (Au. Hollins 2, Welch 2, Williams 2,
	Coleman, An. Hollins, Ingram)

Officials Technicals Attendance		None		
Percentages: Virginia Tech Minnesota		36.2	3FG% 23.8 3FG% 14.3	FT%57.9 FT%71.4
Virginia Tech Minnesota	28 25	27 33	_	55 58

# **GAME 8**

#### KANSAS STATE 69, VIRGINIA TECH 61

#### DEC. 4, 2011 •5:30 P.M. • BLACKSBURG, VA.

Kansas State's Jamar Samuels scored 15 of his 17 points and grabbed 13 of his 14 rebounds in the second half to lead the Wildcats past Virginia Tech 69-61 in a non-conference game played Sunday night at Cassell Coliseum.

With the loss, Tech fell to 5-3 overall on the season. Kansas State moved to 5-0 overall.

The Hokies, behind solid play from **Cadarian Raines**, **C.J. Barksdale** and **Robert Brown** – they scored six points each – led 28-22 at halftime, but the Wildcats opened the second half with a 12-2 run to take a lead they never would relinquish.

The Hokies struggled from the floor in the second half, connecting on 10 of 32 from the floor (31.3 percent). They shot just 33.8 percent for the game.

In contrast, Kansas State shot 57.7 percent in the second half and 41.8 percent for the game.

Brown paced the Hokies with 15 points, hitting just 6-of-17 from the floor. **Erick Green** had 14 points and seven rebounds, but made just 4-of-17 from the floor.

Southwell had 11 points for the Wildcats. Thomas Gipson, Will Spradling and Jordan Henriquez finished with nine points each.

#### KANSAS STATE (5-0, 0-0 BIG 12)

Player	MP	FG	FT	TR	PF	Α	TO	BIK	Sti	TP
Martavious Irving, g	14	1-3	4-4	1	4	2	3	0	3	6
Rodney McGruder, g	28	2-8	3-5	5	1	0	3	0	0	7
Will Spradling, g	38	2-8	3-4	3	4	3	0	0	2	9
Jamar Samueals, f	28	7-8	3-6	14	2	0	0	0	0	17
Thomas Gipson, f	22	4-9	1-3	6	2	0	1	0	0	9
Shane Southwell	20	3-6	4-6	3	0	1	0	1	0	11
Victor Ojeleye	1	0-0	0-0	1	0	0	0	0	0	0
Nino Williams	2	0-2	0-0	1	1	0	0	0	0	0
Angel Rodriguez	19	0-4	1-2	2	2	4	2	0	3	1
Jordan Henriquez	26	4-6	1-3	4	2	0	3	5	0	9
Jeremy Jones	2	0-1	0-0	0	0	0	0	0	0	0
TEAM				2						
Totals	200	23-55	20-33	42	18	10	12	6	8	69

### VIRGINIA TECH (5-3, 0-0 ACC)

Player	MP	FG	FT	TR	PF	Α	TO	Blk	Stl	TP
Dorenzo Hudson, g	25	3-9	1-5	4	4	0	1	0	0	7
Erick Green, g	36	4-17	0-3	7	2	3	3	0	1	14
Victor Davila, f	17	0-2	0-0	1	3	0	0	1	0	1
Dorian Finney-Smith,	f 25	3-7	0-0	7	5	1	1	0	1	6
Jarell Eddie, f	27	1-5	0-0	5	3	0	2	0	0	4
Robert Brown	31	6-17	2-10	3	4	1	1	1	2	15
Cadarian Raines	15	3-6	0-0	5	5	0	2	2	1	6
Marquis Rankin	7	1-1	0-0	1	0	1	1	0	0	2
C.J. Barksdale	17	1-1	0-0	4	1	0	2	1	1	6
TEAM				8						
Totals 2	200	22-65	14-21	45	27	6	13	5	6	61

3-Pointers	VT 3 (Brown 2, Hudson)
	K-State 3 (Spradling 2, Southwell)
Blocks	VT 5 (Raines 2, Barksdale, Brown, Davila)
	K-State 6 (Henriquez 5, Southwell)
Steals	VT 6 (Brown 2, Barksdale, Finney-Smith, Green, Raines)
	K-State 8 (Irving 3, Rodriguez 3, Spradling 2)

Officials	Cahill, Corbin, Caldwell
Technicals	None
Attendance	

Percentages:					
Kansas State	FG%41.8	3FG%.	23.1	FT%60.6	
Virginia Tech	FG%33.8	3FG%.	16.7	FT%66.7	
Kansas State	22	47	_	69	
Virginia Tech	28	33	_	61	

# **GAME 9**

#### **VIRGINIA TECH 78, RHODE ISLAND 67**

#### DEC. 7, 2011 • 7 P.M. • KINGSTON, R.I.

Virginia Tech defeated the University of Rhode Island, 78-67, in basketball action Wednesday night in the Ryan Center on the URI campus. The Hokies improve to 6-3 on the season, while URI falls to 1-8 overall.

Tech shot 54.5 percent from the field for the game, including 65.4 percent in the second half. The Hokies made 11 of their 13 free throw attempts and were good on seven of 16 three-point attempts.

The Hokies fell behind early, 7-0, but took a 28-27 lead into the intermission. Tech fell behind once again the open the second half, but went on a 33-20 run in the middle of the second period, taking a 61-51 lead with 5:33 remaining on a three-pointer by **Jarell Eddie**. Tech stretched the lead to as many 12 points before claiming the 78-67 victory.

Erick Green, who did not start due to a coach's decision, came off the bench to score 24 points to lead all scores. Tech had four players in double figures, including 15 points by Eddie and a career-high 12 points by Cadarian Raines. Dorian Finney-Smith added 11 points for the Hokies. Nikola Malesevic scored 23 points to lead the Rams.

With Green and Raines' big nights, the Hokie bench outscored URI's substitutes, 44-8. Tech out rebounded the Rams, 33-29.

#### VIRGINIA TECH (6-3, 0-0 ACC)

Player	MP	FG	FT	TR	PF	Α	TO	Blk	Stl	TP
Dorenzo Hudson, g	22	2-6	4-4	3	4	4	1	0	0	8
Marquis Rankin, g	12	0-0	0-0	0	2	1	1	0	0	0
Victor Davila, f	13	0-2	0-0	1	1	0	2	1	1	0
Dorian Finney-Smith, f	35	4-11	1-2	6	3	3	4	3	0	11
Jarell Eddie, f	23	5-6	2-2	6	4	2	0	1	1	15
Robert Brown	19	1-5	0-0	1	2	3	1	0	1	2
Cadarian Raines	25	6-8	0-0	4	2	1	1	0	3	12
Erick Green	33	10-14	2-3	2	2	1	1	0	3	24
Tyrone Garland	1	0-0	0-0	0	0	0	0	0	0	0
C.J. Barksdale	17	2-3	2-2	7	0	2	2	0	0	6
TEAM				3			1_			
Totals 2	00	30-55	11-13	3 33	20	17	14	5	9	78

# RHODE ISLAND (1-8, 0-0 A-10) Player MP FG FT TR PF A TO BIK StI TP

Jamal Wilson, g	36	4-16	3-4	3	2	1	1	0	0	11
Mike Powell, g	35	1-6	7-8	5	2	5	0	0	2	9
Orion Outerbridge, f	32	3-7	0-0	2	1	0	0	2	0	6
Nikola Malesevic, f	36	7-14	8-8	4	1	1	0	2	2	23
Jonathan Holton, f	27	4-6	2-2	7	5	1	5	0	0	10
Dominique McKoy	12	1-2	0-0	0	0	1	2	0	0	2
Rayvon Harris	3	0-1	0-0	1	0	0	1	0	0	0
Levan Shengelia	8	1-1	1-2	0	1	1	2	0	0	3
Ryan Brooks	8	0-0	0-0	2	0	0	0	0	1	0
Anthony Malhoit	3	1-2	0-0	0	0	0	0	0	0	3
TEAM				5						
Totals	200	22-55	21-24	29	12	10	11	4	5	67

3-Pointers	VT 7 (Eddie 3, Finney-Smith 2, Green 2)
	URI 2 (Malesevic, Malhoit)
Blocks	VT 5 (Finney-Smith 3, Davila, Eddie)
	PSU 2 (Malesevic, Outerbridge)
Steals	VT 9 (Green 3, Raines 3, Brown, Davila, Eddie)
	LIRLS (Malesevic 2 Powell 2 Brooks)

Officials	Styons, Gladden, Dawkins
Technicals	None
Attendance	3,982

#### Percentages

Virginia Tech Rhode Island	FG%54.5 FG%40.0			FT%84.6 FT%87.5
Virginia Tech	28	50	_	78
Rhode Island	27	40		67

#### **VIRGINIA TECH 73, NORFOLK STATE 60**

DEC. 11, 2011 • 2 P.M. • BLACKSBURG, VA.

Jarell Eddie scored a career-high 24 points and grabbed seven rebounds to lift Virginia Tech past Norfolk State, 73-60. Eddie made 6-of-9 from the floor and hit a career-high five 3-pointers. He also connected on all seven of his free-throw attempts. His previous career high came last season against Wake Forest when he scored 17 in a win in Winston-Salem, N.C.

The Hokies trailed for much of the first half, but Eddie scored six points in a 10-0 Tech run late in the first half that gave the Hokies the lead for good.

The Spartans, who have quality victories over Drexel and TCU and lost to nationally ranked Marquette by just two points, kept the game close throughout and cut the lead to 65-59 on Chris McEachin's 3-pointer with 2:58 left in the game. But Tech's **Dorenzo Hudson** hit a free throw with 2:05 left to make it 66-59. After McEachin missed a 3-pointer for NSU with 1:40 to go, Eddie put the game away, draining his final 3-pointer with 1:07 remaining to push the Hokies' lead back to 10.

**Erick Green** finished with 12, while **Cadarian Raines** came off the bench to score 10 points and grab seven rebounds for Tech.

Norfolk State shot 48.9 percent from the floor (22-of-45). But the Spartans hurt themselves with nine second-half turnovers.

McEachin led NSU with 18 points, hitting 6-of-12 from the floor, including two 3-pointers. Kyle O'Quinn and Pendarvis Williams scored 14 each. O'Quinn, NSU's leading scorer, scored 12 of his 14 in the first half, but spent most of the second half on the bench in foul trouble before fouling out with 4:11 left.

#### **NORFOLK STATE (6-4, 0-0 MEAC)**

Player	MP	FG	FT	TR	PF	<u>A</u>	10	BIK	Sti	TP
Pendarvis Williams, o	g 33	4-7	3-3	4	2	1	3	1	0	14
Rodney McCauley, g	14	0-3	0-0	0	3	2	1	0	0	0
Marcos Tamares, f	33	2-6	2-2	2	4	1	3	2	1	6
Chris Mceachin, f	36	6-12	4-5	8	2	2	2	0	1	18
Kyle O'Quinn, c	29	7-10	0-2	8	5	2	0	2	0	14
Kievyn Lila-St. Rose	1	0-0	0-0	0	0	0	0	0	0	0
Jamel Fuentes	17	2-4	2-5	2	1	1	1	0	1	6
Reggie Revels	2	0-0	0-0	0	0	0	0	0	0	0
Jordan Weathers	4	0-0	0-0	0	0	0	0	0	0	0
Brandon Goode	2	0-0	0-0	0	0	0	2	0	0	0
Brandon Wheeless	15	1-2	0-0	0	1	0	1	0	0	2
Riley Maye	3	0-0	0-0	0	0	1	0	0	0	0
A.J. Rogers	11	0-1	0-0	2	0	0	0	2	0	0
TEAM				2						
Totals	200	22-45	11-17	28	18	10	13	7	3	60

MP FG FT TR PF A TO BIk Stl TP

60

Virginia Tech

#### VIRGINIA TECH (7-3, 0-0 ACC)

Dorenzo Hudson, g	33	3-10	1-2	2	2	1	1	0	0	7
Erick Green, g	36	4-10	3-3	4	4	1	1	0	3	12
Jarell Eddie, g	33	6-9	7-7	7	1	1	2	0	1	24
Victor Davila, f	13	2-5	2-2	0	2	0	0	0	1	6
Dorian Finney-Smith	f 33	3-9	0-1	5	2	2	3	1	0	6
Robert Brown	14	1-5	2-2	5	1	1	0	1	0	5
Cadarian Raines	23	5-7	0-1	7	3	2	1	1	0	10
Marquis Rankin	7	0-2	0-0	1	0	2	1	0	0	0
C.J. Barksdale	8	1-2	1-2	3	1	0	0	0	0	3
TEAM				2						
Totals	200	25-59	16-20	36	16	10	9	3	5	73
3-Pointers										
OfficialsNestor, Clinton, Humes TechnicalsNone Attendance8,869										
Percentages: Norfolk State Virginia Tech		G%4 G%4		3FG <sup>o</sup>				FT%		

Norfolk State

Virginia Tech

# **GAME 11**

#### **VIRGINIA TECH 85, CAMPBELL 60**

DEC. 17, 2011 • 4 P.M. • BLACKSBURG, VA.

Virginia Tech opened the second half with a 15-0 run to break open a close game and roll past Campbell 85-60 in a non-conference game at Cassell Coliseum.

The Hokies led just 32-29 at halftime after shooting only 37 percent from the floor. But Tech opened the second half by hitting six of its first seven shots, as **Jarell Eddie** heated up following a scoreless first half. Eddie scored seven of Tech's 15 points in that run, and his basket with 15:19 left in the game capped the run, giving the Hokies a 47-29 lead.

Tech continued its hot shooting throughout the second half. The Hokies shot 73.1 percent in the final 20 minutes and 54.7 percent for the game – its second-best shooting performance of the season.

In contrast, Campbell struggled from the floor in the first five minutes of the second half. The Fighting Camels missed three shots and turned the ball over four times on their first seven possessions of the second half. Their first basket in the final 20 minutes came at the 14:46 mark, and Campbell shot just 41.9 percent in the second half (44.1 for the game).

**Dorenzo Hudson** and **Victor Davila** both snapped shooting slumps for Tech, leading the Hokies in scoring with 15 points each. Hudson hit 5-of-11 from the floor, including 2-of-4 from beyond the 3-point arc.

#### CAMPBELL (8-3, 2-0 Big South)

Player	MP	FG	FT	TR	PF	Α	TO	BIK	Sti	TP
Trey Freeman, g	30	8-12	0-1	2	3	0	2	0	0	16
Rico Ferguson, g	21	1-4	1-3	1	4	0	2	0	0	3
Darren White, g	29	6-9	1-3	4	1	1	2	1	1	14
Anthony Horton, f	18	0-6	0-0	3	3	0	2	1	1	0
Eric Griffin, f	36	6-11	3-3	6	2	1	3	1	2	15
Amir Celestin	11	1-4	0-0	1	1	1	2	0	1	2
Marvelle Harris	19	2-4	0-0	5	1	2	2	0	0	4
Andrew Ryan	15	1-5	0-0	1	2	4	0	0	0	2
Jihad Wright	5	1-1	1-2	0	0	0	0	0	0	3
Lorne Merthie	9	0-2	0-0	1	2	1	0	0	0	0
Antonio Kalpic	7	0-1	1-2	2	0	0	0	0	0	1
TEAM				7						
Totals	200	26-59	7-14	33	19	10	15	3	5	60

#### VIRGINIA TECH (8-3, 0-0 ACC)

Player	MP	` FG	FT	TR	PF	Á	то	Blk	C+I	TP
riayer	IVIP	ru	гі	ın	РГ	А	10	DIK	Эu	IP
Dorenzo Hudson, g	26	5-11	3-4	1	1	3	4	0	1	15
Erick Green, g	29	3-4	6-6	2	3	6	1	0	2	12
Jarell Eddie, g	26	5-7	0-0	8	1	1	0	0	1	11
Victor Davila, f	21	6-9	3-3	3	3	0	1	0	1	15
Dorian Finney-Smith, f	30	2-6	4-6	4	2	2	1	1	0	10
Robert Brown	16	1-3	3-4	1	0	3	0	1	0	5
Cadarian Raines	17	2-4	1-2	3	5	1	1	0	1	5
Marquis Rankin	14	2-4	0-0	0	1	1	0	0	1	4
Joey Racer	3	0-2	0-0	1	0	0	1	0	0	0
Will Johnston	3	0-0	0-0	0	0	0	0	0	0	0
C.J. Barksdale	15	3-3	2-2	2	0	0	0	1	0	8
TEAM				2						
Totals 2	00	29-53	22-27	7 27	16	17	9	3	7	85

	VT 5 (Finney-Smith 2, Hudson 2, Eddie) Campbell 1 (White)
Blocks	VT 3 (Barksdale, Brown, Finney-Smith)
	Campbell 5 (Griffin 2, Celestin, Horton, White)

Officials	Corbin, Heater, Come
Technicals	None
Attendance	8,854
	,

Percentages:					
Campbell	FG%	44.1	3FG%8	.3	FT%50.0
Virginia Tech	FG%	54.7	3FG%4	1.7	FT%81.5
Campbell	29	31	_	60	0

# **GAME 12**

#### **VIRGINIA TECH 84, NORTH FLORIDA 55**

DEC. 19, 2011 • 7 P.M. • BLACKSBURG, VA.

**Dorenzo Hudson** scored 16 points to help Virginia Tech win its fourth straight game in an 84-55 decision over North Florida in non-conference action.

The Hokies broke open a close contest with an 8-0 run to close the first half. **Jarell Eddie**'s 3-pointer with 3 seconds left – his only points of the half – gave Tech a 40-31 halftime lead.

Tech used a 19-5 run over a 7-minute stretch in the second half to put the game away. **Erick Green** and **Robert Brown** combined to score 13 of the 19 points in that run for the Hokies. Tech went on to lead by as many as 29 points in the game and shot 61.3 percent in the final 20 minutes (19 of 31).

North Florida, which has played a brutal schedule that includes Alabama, Florida, Miami, Ohio State and Kansas State, struggled to take care of the ball against Tech's manto-man defense. The Ospreys committed 16 turnovers, and they shot just 37.5 percent from the floor in the second half.

Hudson, who snapped out of a shooting slump in the Hokies' previous game against Campbell, connected on 6 of 10 from the floor to pace a Tech team that shot 55.2 percent for the game (32 of 58). It marked the fifth time this season that the Hokies have shot better than 50 percent.

Brown added 14 points for the Hokies, hitting 6 of 10 from the floor, including 2 of 4 from beyond the 3-point arc. **Dorian Finney-Smith** also had 14 and hit two 3-pointers, as the Hokies made seven treys for the game. Green finished with 12.

#### NORTH FLORIDA (5-7, 1-0 A-Sun)

Player	MP	FG	FT	TR	PF	Α	TO	Blk	Stl	TP
Will Wilson, g	18	0-1	0-0	2	0	3	1	0	0	0
Jerron Granberry, g	24	2-4	0-0	1	1	0	3	0	2	6
Charles McCoy, f	19	1-7	0-0	2	0	1	1	0	2	2
Andy Diaz, f	14	2-4	0-0	0	2	0	4	0	0	4
David Jeune, f	17	0-3	1-2	1	3	1	0	0	0	1
Travis Wallace	21	6-10	1-2	6	1	0	1	1	0	13
Parker Smith	21	3-7	0-0	2	2	0	1	0	0	9
Jimmy Williams	22	1-5	2-4	1	2	3	5	0	0	4
Matt Sauey	28	4-7	3-6	6	0	1	0	1	0	11
Fred Landers	16	2-3	1-1	2	2	0	0	0	0	5
TEAM				2						
Totals	200	21-51	8-15	25	13	9	16	2	4	55

#### VIRGINIA TECH (9-3, 0-0 ACC)

Player	MP	FG	FT	TR	PF	Α	TO	Blk	Stl	<u>TP</u>
Dorenzo Hudson, g	27	6-10	3-3	3	1	1	1	0	0	16
Erick Green, g	34	5-8	2-2	1	0	8	2	0	2	12
Jarell Eddie, g	19	3-6	0-0	4	4	0	1	1	0	8
Victor Davila, f	16	4-6	0-1	2	3	1	2	1	1	8
Dorian Finney-Smith,	f 28	3-5	6-6	7	2	4	2	0	2	14
Robert Brown	22	6-10	0-0	3	1	1	1	0	2	14
Cadarian Raines	18	2-6	0-2	11	1	0	1	3	0	4
Marquis Rankin	16	0-3	0-0	2	2	4	0	0	2	0
Joey Racer	2	0-1	0-0	0	0	0	0	0	0	0
Will Johnston	2	0-1	0-0	0	0	0	0	0	0	0
C.J. Barksdale	16	3-3	2-2	2	1	0	2	0	2	8
TEAM				2						
Totals 2	200	32-59	13-1	5 37	15	19	12	5	11	84

3-Pointers	VT 7 (Brown 2, Eddie 2, Finney-Smith 2, Hudson)
	North Florida 5 (Smith 3, Granberry 2)
Blocks	VT 5 (Raines 3, Davila, Eddie)
	North Florida 2 (Sauey, Wallace)
Steals	VT 11 (Barksdale 2, Brown 2, Finney-Smith 2,
	Green 2, Rankin 2, Davila)
	North Florida 4 (Granberry 2, McRoy 2)

recnnicals				none			
Attendance				8.818			
Percentages:							
	FG% 412	3FG%	313	FT% 533			
Virginia Tech	FG%54.2	3FG%	41.2	FT%81.3			
North Florida	31	24	_	55			
		-:					
Virginia Tech	40	44	_	84			
North Florida Virginia Tech North Florida Virginia Tech	FG%41.2 FG%54.2 31 40	3FG%	41.2	FT%53.3 FT%81.3 55 84			

Officials

#### **VIRGINIA TECH 71, EASTERN MICHIGAN 50**

#### DEC. 22, 2011 • 7 P.M. • BLACKSBURG, VA.

Erick Green scored 12 points to lead Virginia Tech to Cassell Coliseum.

The Hokies head into the Christmas holiday having won five straight games and now take eight days off before a New Year's Eve date at Oklahoma State.

Tech put things away in this one by finishing the first half with a 16-0 run and then scoring the first six points of the second half for a 22-0 burst spanning both halves. Eastern Michigan's Kamil Janton scored with 11:22 left in the first half to cut the Virginia Tech lead to 11-9, but Green started the Hokies' run with a free throw at the 7:06 mark. The Hokies' point guard scored half of Virginia Tech's final 16 first-half points, as the Hokies took a 27-9 lead at the break.

Eastern Michigan, playing its sixth straight road

game – which has included trips to Syracuse and Purdue – made just three shots in the first half and missed its - mide Just thee shots in the list hall and missed is final 10 shots. Spanning both halves, the Eagles went scoreless for 13:38 and ended the drought on Darrell Lampley's two free throws with 17:44 left in the game.

Cadarian Raines added 10 points for the Hokies, while Robert Brown finished with nine. C.J. Barksdale

had a game-high 10 rebounds.

Lampley and Antonio Green scored 13 point each to lead the Eagles, who shot a season-low 28.1 percent from the floor (16 of 57). That also marked the lowest shooting percentage by a Virginia Tech opponent this season.

#### **EASTERN MICHIGAN (5-7, 0-0 MAC)**

Player	MP	FG	FT	TR	PF	Α	TO	Blk	Stl	TP
Antonio Green, g	31	5-13	0-0	3	3	1	0	1	1	13
Quintin Dailey, g	19	1-4	0-0	1	1	0	1	0	1	2
Darrell Lampley, g	32	4-17	3-3	2	2	3	3	0	2	13
Jamell Harris, f	15	0-1	4-4	6	4	0	2	1	1	4
Da'Shonte Riley, c	22	0-4	2-2	3	3	0	2	2	2	2
Austin Harper	21	3-7	2-2	0	1	1	1	0	0	9
Derek Thompson	13	0-3	0-0	2	2	0	1	0	0	0
Antoine Chamdler	5	0-1	0-0	0	0	1	0	0	0	0
Anthony Strickland	19	0-1	0-0	2	1	1	1	0	0	0
Matt Balkema	11	1-2	1-2	2	2	0	1	0	0	3
Kamil Janton	12	2-4	0-0	4	0	0	0	0	0	4
TEAM				6			1_			
Totals	200	16-57	12-13	31	19	7	13	4	7	50

#### VIRGINIA TECH (10-3, 0-0 ACC)

Player	MP	FG	FT	TR	PF	Α	TO	Blk	Stl	TP
Dorenzo Hudson, g	22	3-9	2-2	2	0	3	2	0	2	8
Erick Green, g	23	4-6	4-5	3	0	4	3	0	0	12
Jarell Eddie, g	24	2-3	1-2	7	4	1	1	0	1	6
Victor Davila, f	25	2-5	1-3	4	1	1	2	0	1	5
Dorian Finney-Smith,	f 31	1-6	4-6	8	2	4	2	1	2	6
Robert Brown	17	3-6	0-0	0	1	0	0	0	0	9
Cadarian Raines	16	3-4	4-4	4	3	1	1	0	0	10
Marquis Rankin	18	2-3	0-0	0	0	1	2	1	0	6
Joey Racer	3	0-2	0-0	2	0	0	1	0	0	0
Will Johnston	3	1-2	0-0	0	0	0	0	0	0	3
C.J. Barksdale	18	3-7	0-0	10	0	2	1	0	1	6
TEAM				3						
Totals	200	24-53	16-22	2 43	11	17	15	2	7	71

	VT 7 (Brown 3, Rankin 2, Eddie, Johnston) EMU 6 (Green 3, Lampley 2, Harper)
Blocks	VT 2 (Finney-Smith, Rankin)
Steals VT	EMU 4 (Riley 2, Green, Harris) 7 (Finney-Smith 2, Hudson 2, Barksdale, Eddie, Davila) EMU 7 (Lampley 2, Riley 2, Dailey, Green, Harris)

Officials	
Attendance	

Per	cen	ta	ıg	es	5:	

Percentages:			
Eastern Michigan	FG%28.1	3FG% 24.0	0 FT%92.3
Virginia Tech	FG%45.3	3FG% 31.	8 FT%72.7
Eastern Michigan	9	41 –	- 50
Virginia Tech	27	44 –	- 71

## **GAME 14**

#### VIRGINIA TECH 67, OKLAHOMA ST. 61

#### DEC. 31, 2011 • NOON • STILLWATER, OKLA.

Virginia Tech defeated Oklahoma State, 67-61, in Gallagher-Iba Arena, on the Cowboy's campus as the Hokies are now 11-3 overall, while OSU falls to 7-6 on the season.

The Hokies jumped out to an eight-point lead early in the first half and took a 28-23 lead into the intermission. The Cowboys opened in the second half on a 19-9 run and led 44-37 with 13:03 remaining. Tech then went on a 19-3 run over the next seven minutes and took a 56-47 lead on a layup by Robert Brown with 6:18 remaining to play.

OSU fought back and tied the game, 61-61 with 2:02 to play. Virginia Tech did not allow the Pokes to score for the remainder of the contest. Tech scored its final field goal of the game with 5:43 remaining, a jumper by Brown. but made all seven of their free throw attempts down the stretch to secure the win.

Dorenzo Hudson led the Hokies with 18 points and Erick Green added 16 points in the win. With his 18 points, Hudson reached the 1,000-career points mark at Virginia Tech. He now has 1,006 points as a Hokie. Dorian Finney-Smith grabbed 10 rebounds and Jarell Eddie added nine points and seven rebounds. Keiton Page led all scorers with 21 points and Brian Williams added 14 points in the loss for

## VIRGINIA TECH (11-3, 0-0 ACC)

Player	MP	FG	FT	TK	PF	Α_	10	BIK	Sti	TP
Dorenzo Hudson, g	34	5-10	6-6	5	1	0	1	0	0	18
Erick Green, g	37	6-17	3-3	7	2	3	4	0	1	16
Dorian Finney-Smith	, f 28	1-5	0-0	10	3	1	4	0	1	2
Jarell Eddie, f	25	4-9	0-0	7	2	0	0	0	0	9
Victor Davila, c	22	2-4	4-5	3	2	1	1	1	1	8
Robert Brown	19	4-9	0-1	4	2	1	1	0	0	8
Cadarian Raines	18	2-4	0-0	4	1	0	4	1	0	4
Marquis Rankin	5	0-0	0-0	0	0	0	0	0	0	0
C.J. Barksdale	12	0-1	2-2	3	1	0	0	0	0	2
TEAM				4			1			
Totals	200	24-59	15-17	7 47	14	6	16	2	3	67

#### **OKLAHOMA STATE (7-6, 0-0 BIG 12)** MP FG FT TR PF A TO BIK Stl TP

0-0

FT%...63.6

67

36 8-21

Player Keiton Page, g

Oklahoma State

Oklahoma State

Virginia Tech

Keitori Fage, g	30	0-21	0-0	- 1	4	2		U	_	21	
Markel Brown, g	8	1-4	0-0	0	0	0	1	0	0	2	
Jean-Paul Olukemi, f	18	3-7	1-1	4	0	0	2	0	0	8	
Le'Bryan Nash, f	33	1-6	2-4	4	2	1	4	0	1	4	
Phillip Jurick, c	25	2-2	1-2	5	3	3	1	3	1	5	
Cezar Guerrero	24	1-5	2-2	3	5	2	1	0	1	5	
Brian Williams	33	6-9	1-2	4	2	0	0	0	1	14	
Marek Soucek	2	0-0	0-0	0	0	0	0	0	0	0	
Michael Cobbins	21	1-1	0-0	3	1	0	1	0	0	2	
TEAM											
Totals	200	23-55	7-11	24	17	9	12	3	6	61	
3-Pointers.         VT 4 (Hudson 2, Eddie, Green)											
Officials Technicals Attendance									N	one	
Percentages: Virginia Tech		FG%	40.7	3FC	3%	.25	.0	FT9	68	8.2	

FG%...41.6 3FG%...36.4

39

28

# **GAME 15**

#### **WAKE FOREST 58, VIRGINIA TECH 55**

#### JAN. 7, 2012 • NOON • WINSTON-SALEM, N.C.

Virginia Tech rallied from an eight-point second-half deficit to take the lead with a little more than a minute to play, but Wake Forest's C.J. Harris buried a 3-pointer with 18 seconds left to lift the Demon Deacons past the Hokies 58-55 in the ACC opener for both teams.

With the loss, Tech fell to 11-4 overall, 0-1 in the league. Wake Forest moved to 10-5, 1-0, and snapped a five-game losing skid to the Hokies.

Tech started slowly, trailing by as many as 13 in the first half and by seven with 7:13 remaining in the game. But the Hokies rallied, taking their first lead, 53-52, on a 3-pointer by Jarell Eddie with 1:20 left.

On Wake's next possession, Harris canned a 3-pointer with 1:05 remaining to give the Demon Deacons a 55-53 lead. That lead, though, lasted only 19 seconds, as Tech's Erick Green hit a jumper with 46 seconds to go that tied the game at 55.

But Harris answered again for the Demon Deacons. Using a screen, he nailed a 3-pointer with 18 seconds left to give Wake a 58-55 lead.

Green paced the Hokies with 19 points, hitting 9 of 18 from the floor. He also tied a career high with seven rebounds. Eddie added 12 points for Tech, which shot 39.7 percent from the floor.

Harris had 13 points to lead the Demon Deacons, while McKie finished with 12 points and 15 rebounds.

#### VIRGINIA TECH (11-4, 0-1 ACC)

Player	MP	FG	FT	TR	PF	Α	TO	Blk	Stl	TP
Victor Davila, f	28	3-4	2-4	7	2	0	1	0	0	8
Dorian Finney-Smith,	f 33	0-1	0-0	7	1	0	0	0	2	0
Jarell Eddie, f	18	4-7	0-0	3	4	0	4	1	0	12
Dorenzo Hudson, g	33	4-13	0-0	2	1	3	2	1	1	8
Erick Green, g	37	9-18	0-0	7	3	6	3	1	2	19
Robert Brown	23	2-6	1-2	0	1	1	0	0	1	6
Cdarian Raines	12	0-2	0-0	2	1	0	0	1	1	0
Marquis Rankin	9	1-6	0-0	1	1	0	0	0	0	2
C.J. Barksdale	7	0-1	0-0	1	0	0	0	0	0	0
TEAM				1						
Totals	200	23-58	3-6	31	14	10	10	4	7	55

#### WAKE FOREST (10-5, 1-0 ACC)

MP	FG	FT	TR	PF	Α	TO	Blk	Stl	TP
28	2-6	4-6	10	2	1	4	1	1	9
35	6-14	0-1	15	3	1	3	0	0	12
24	1-4	2-2	2	0	2	2	1	1	4
28	3-8	0-0	4	1	1	2	0	1	7
39	3-8	4-4	5	1	4	2	0	0	13
5	0-0	0-0	0	1	0	0	0	0	0
25	3-7	0-0	0	1	1	1	0	0	8
16	2-5	0-0	1	3	3	1	4	0	5
			5			1			
200	20-52	10-13	342	12	13	16	6	3	58
	28 35 24 28 39 5 25 16	28 2-6 35 6-14 24 1-4 28 3-8 39 3-8 5 0-0 25 3-7 16 2-5	28 2-6 4-6 35 6-14 0-1 24 1-4 2-2 28 3-8 0-0 39 3-8 4-4 5 0-0 0-0 25 3-7 0-0 16 2-5 0-0	28 2-6 4-6 10 35 6-14 0-1 15 24 1-4 2-2 2 28 3-8 0-0 4 39 3-8 4-4 5 5 0-0 0-0 0 25 3-7 0-0 0 16 2-5 0-0 5	28	28	28	28	28     2-6     4-6 10     2     1     4     1     1       35     6-14     0-1 15     3     1     3     0     0       24     1-4     2-2 2     0     2     1     1     2     0     0       28     3-8     0-0     4     1     1     2     0     0     0       5     0-0     0-0     0     1     0     0     0     0       25     3-7     0-0     0     1     1     1     0     0       16     2-5     0-0     1     3     3     1     4     0

... VT 6 (Eddie 4, Brown, Green) .. WF 8 (Harris 3, Fischer 2, Chennault, Desrosiers, Mescheriakov) ..WF 6 (Desrosiers 4, Mescheriakov, Walker) Steals.....VT 7 (Finney-Smith 2, Green 2, Brown, Hudson, Raines)

... WF 3 (Chennault, Mescheriakov, Walker)

Officials	Luckie, Eades, Kelly
Technicals	None
Attendance	10,037

#### **Percentages:**

Virginia Tech Wake Forest	FG%39.7 FG%38.5			FT%50.0 FT%76.9
Virginia Tech	24	31	_	55
Wake Forest	32	26		58

#### FLORIDA STATE 63, VIRGINIA TECH 59

#### JAN. 10, 2012 • 7 P.M. • BLACKSBURG, VA.

Florida State's Okaro White sank two free throws with 5.5 seconds left, and that propelled the Seminoles past Erick Green and the Virginia Tech Hokies 63-59 in an ACC game played Tuesday night at Cassell Coliseum.

With the loss, the Hokies fell to 11-5 overall on the season, 0-2 in ACC play. Tech also lost to Florida State for the fourth time in the past six meetings between the two schools. The Seminoles moved to 10-6, 1-1 in league action.

Tech never led in this one, but managed to cut the lead to two, 61-59, on two free throws by Green with 1:05 remaining. FSU's Ian Miller then missed a 3-pointer with 33 seconds left, and the Hokies' called a timeout with 17 seconds to go.

Coming out of the timeout, Tech got the ball into Green's hands, and the junior from Winchester, Va., drove down the lane. He faked a shot and then took a short jumper that just rolled off the rim. James got the rebound, and Green fouled him with 5.5 seconds remaining.

Bernard James enjoyed a great night to lead FSU. The 6-foot-10 senior scored 18 points, grabbed 15 rebounds and blocked three shots. Miller added 15 points for the Seminoles.

FSU finished with a season-high 15 blocked shots. tying for the most blocked shots ever by a Tech opponent against the Hokies - the Georgetown Hoyas, featuring then sophomore Dikembe Mutombo and freshman Alonzo Mourning, blocked 15 in a win over the Hokies in 1988. The Seminoles also held the Hokies to a season-low 30.5 percent from the floor

Green scored 21 of the Hokies' 59 points, hitting 5 of 14 from the floor and all 10 of his free-throw attempts. Dorian Finney-Smith had nine points and 10 rebounds.

#### FLORIDA STATE (10-6, 1-1 ACC)

Player	MP	FG	FT	TR	PF	Α	TO	Blk	Stl	TP
Luke Loucks, g	32	2-5	1-2	3	2	5	2	0	0	7
Deividas Dulkys, g	22	1-4	2-2	6	1	1	2	5	0	4
Michael Snaer, g	19	3-7	2-3	0	5	1	2	0	2	9
Bernard James, f	36	6-12	6-8	15	3	1	3	3	1	18
Xavier Gibson, c	15	1-6	0-0	2	3	0	1	3	1	2
Okaro White	19	1-3	2-2	6	4	0	2	2	0	4
Jeff Peterson	12	2-2	0-1	2	2	0	1	0	0	4
lan Miller	31	5-10	4-4	0	2	0	4	1	1	15
Terry Whisnant	4	0-0	0-0	0	0	0	1	0	0	0
Jon Kreft	10	0-2	0-0	2	3	0	1	1	0	0
TEAM				2						
Totals	200	21-51	17-22	38	25	8	19	15	5	63

### VIRGINIA TECH (11-5, 0-2 ACC)

IMP	FG	FI.	<u>IK</u>	PF	A	10	DIK	Sti	112
29	2-10	4-4	5	2	1	1	0	1	8
36	5-14	10-10	2	3	0	0	0	0	21
29	2-7	4-5	3	3	1	1	1	0	8
15	0-3	4-5	1	2	0	0	1	0	0
f 36	4-9	0-0	10	1	3	3	0	1	9
14	0-3	0-0	1	2	0	4	0	1	0
18	2-4	0-0	4	5	0	1	1	0	4
5	1-1	0-1	0	1	0	2	1	0	2
18	2-8	3-4	3	1	1	0	0	2	7
			5						
200	18-59	21-24	34	20	6	12	4	5	59
	29 36 29 15 f 36 14 18 5	29 2-10 36 5-14 29 2-7 15 0-3 f 36 4-9 14 0-3 18 2-4 5 1-1 18 2-8	29 2-10 4-4 36 5-14 10-10 29 2-7 4-5 15 0-3 4-5 f 36 4-9 0-0 14 0-3 0-0 18 2-4 0-0 5 1-1 0-1 18 2-8 3-4	29 2-10 4-4 5 36 5-14 10-10 2 29 2-7 4-5 3 15 0-3 4-5 1 f 36 4-9 0-0 10 14 0-3 0-0 1 18 2-4 0-0 4 5 1-1 0-1 0 18 2-8 3-4 3 5	29 2-10 4-4 5 2 36 5-14 10-10 2 3 29 2-7 4-5 3 3 15 0-3 4-5 1 2 f 36 4-9 0-0 10 1 14 0-3 0-0 1 2 18 2-4 0-0 4 5 5 1-1 0-1 0 1 18 2-8 3-4 3 1	29 2-10 4-4 5 2 1 36 5-14 10-10 2 3 0 29 2-7 4-5 3 3 1 15 0-3 4-5 1 2 0 f 36 4-9 0-0 10 1 3 14 0-3 0-0 1 2 0 18 2-4 0-0 4 5 0 5 1-1 0-1 0 1 0 18 2-8 3-4 3 1	29 2-10 4-4 5 2 1 1 36 5-14 10-10 2 3 0 0 29 2-7 4-5 3 3 1 1 15 0-3 4-5 1 2 0 3 14 0-3 0-0 10 1 3 3 14 0-3 0-0 1 2 0 4 18 2-4 0-0 4 5 0 1 5 1-1 0-1 0 1 0 2 18 2-8 3-4 3 1 1 0	29 2-10 4-4 5 2 1 1 0 36 5-14 10-10 2 3 0 0 0 0 29 2-7 4-5 3 3 1 1 1 1 1 1 5 0-3 4-5 1 2 0 0 1 1 3 3 0 1 1 1 1 1 1 1 1 1 1 1 1 1	29 2-10 4-4 5 2 1 1 0 1 36 5-14 10-10 2 3 0 0 0 0 0 0 29 2-7 4-5 3 3 1 1 1 0 0 1 1 1 0 1 1 0 1 1 1 0 1 1 1 0 1 1 1 0 1 1 1 0 1 1 1 0 1 1 1 1 0 1 1 1 1 1 0 1

3-Pointers.	VT 2 (Finney-Smith, Green)
	FSU 4 (Loucks 2, Miller, Snaer)
Blocks	VT 4 (Davila, Eddie, Raines, Rankin)
FSU 15	(Dulkys 5, Gibson 3, James 3, White 2, Kreft, Miller)
Steals	VT 5 (Barksdale 2, Brown, Hudson, Finney-Smith)
	FSU 5 (Snaer 2, Gibson, James, Miller)

Officials	Hess, Stephens, O'Connell
Technicals	None
Attendance	7,256
	·

Florida State	FG%41.2	3FG%30.8	FT%77.3
Virginia Tech	FG%30.5	3FG%16.7	FT%87.5
Florida State	30	33 —	63
Virginia Tech	21	38 —	59

# **GAME 17**

#### BOSTON COLLEGE61, VIRGINIA TECH 59

#### JAN. 14, 2012 • 3 P.M. • CHESTNUT HILL, MASS.

Virginia Tech's late rally fell short and the Hokies lost to Boston College, 61-59, in the Conte Forum on Saturday afternoon. The loss drops Tech to 11-6 overall and 0-3 in the ACC, while Boston College improves to 7-10 overall and 2-1 in league play.

The Hokies played the game without leading scorer Erick Green, who sprained the lateral collateral ligament in his left knee in practice on Thursday afternoon and was not able to play. Green leads the Hokies in scoring, assists, steals and minutes played this season. Freshman Marquis Rankin got the start in place of Green.

The game was close throughout the first half, and BC took a 29-27 lead into intermission. The Eagles were able to extend the lead to as many as 11 points with 4:34 remaining in the game, but the Hokies hit four, three-point baskets in the closing minutes and cut the BC lead to 61-59 on a three-pointer by Jarell Eddie with less than one second remaining. Tech stole the inbounds pass, but was not able to get off a shot before the buzzer sounded and BC took the victory.

Virginia Tech's two seniors led the way for Tech, as Victor Davila scored 14 points and Dorenzo Hudson added 13 points in the loss. Dennis Clifford led BC with 15 points. Tech won the battle on the boards, out rebounding BC, 30-28, but shot 36.2 percent from the field.

#### VIRGINIA TECH (11-6, 0-3 ACC)

Player	IVIP	<u>ru</u>		<u> </u>	<u>rr</u>	<u> </u>	10	DIK	<u>su</u>	IP
Dorenzo Hudson, g	34	4-9	5-6	3	1	2	7	0	0	13
Marquis Rankin, g	23	0-8	4-4	4	5	3	3	0	1	4
Jarell Eddie, g	34	2-8	2-2	4	3	0	4	0	2	8
Victor Davila, f	28	5-7	4-5	4	4	0	0	1	0	14
Dorian Finney-Smith	, f 30	0-4	0-0	8	4	1	1	1	1	0
Robert Brown	19	2-5	1-2	0	4	0	2	0	1	7
Cadarian Raines	12	3-5	1-3	2	2	0	0	0	1	7
C.J. Barksdale	20	1-1	4-6	4	0	0	0	0	1	6
TEAM				1						
Totals	200	17-47	21-28	30	23	6	17	2	7	59

#### **BOSTON COLLEGE (7-10, 2-1 ACC)**

Player	IVIP	FG	<u>FI</u>	<u>IK</u>	PF.	Α_	10	DIK	Sti	IP
Jordam Daniels, g	25	3-6	0-0	0	2	2	1	0	0	8
Matt Humphrey, g	32	5-12	4-6	8	3	1	5	1	4	14
Lonnie Jackson, g	33	1-5	3-4	1	3	4	4	0	2	6
Ryan Anderson, f	30	4-6	4-4	8	3	0	1	1	0	12
Dennis Clifford, c	32	5-11	5-6	4	2	0	3	0	0	15
Gabe Moton	20	1-2	1-2	1	2	0	1	0	0	4
John Cahill	2	0-0	0-0	0	0	0	0	0	0	0
Eddie Odio	7	0-0	0-2	2	1	0	0	0	0	0
KC Caudill	8	0-0	1-2	2	2	0	0	0	0	1
Patrick Heckmann	11	0-0	1-2	1	1	0	2	0	1	1
TEAM				1			2			
Totals	200	19-42	19-28	28	19	7	19	2	7	61

3-Pointers	VT 4 (Brown 2, Eddie 2)
	BC 4 (Daniels 2, Jackson, Moton)
Blocks	VT 2 (Davila, Finney-Smith)
	BC 2 (Anderson, Humphrey)
StealsV	T 7 (Eddie 2, Barksdale, Brown, Finney-Smith,
	Raines, Rankin)
	BC 7 (Humphrey 4, Jackson 2, Heckmann)

Officials Technicals Attendance		None		
<b>Percentages:</b> Virginia Tech Boston College	FG%36.2 FG%45.2			FT%75.0 FT%67.9
Virginia Tech Boston College	27 29	32 32	_	59 61

# **GAME 18**

#### **NORTH CAROLINA 82, VIRGINIA TECH 68**

#### JAN. 19, 2012 • 9 P.M. • BLACKSBURG, VA.

Virginia Tech made eight 3-pointers in the first half and led at halftime, but the Hokies couldn't continue the hot shooting, and North Carolina ran away to an 82-68 ACC victory over Tech at Cassell Coliseum on Thursday night.

The loss marked Tech's fourth straight, as the Hokies fell to 11-7, 0-4 in the league. North Carolina, ranked No. 8 in both major polls, moved to 16-3, 3-1 in the ACC.

Behind Dorenzo Hudson, Tech drilled eight 3-pointers in the first half, with the senior guard canning four of them. As a result, the Hokies were able to take a 39-34 lead at

But the Tar Heels took control early in the second half. Trailing 44-36, North Carolina went on a 19-0 run and never looked back. Dorian Finney-Smith ended the run with two free throws at the 13:08 mark, but the Hokies didn't score again until Robert Brown drained a 3-pointer with 9:25 remaining. By then, Tech trailed by 13, 62-49.

North Carolina went on to lead by as many as 21, thanks largely to the play of Harrison Barnes. The sophomore scored a game-high 27 points, with 21 of those coming in the second half. John Henson and Tyler Zeller finished with double-doubles, as Henson scored 16 points and grabbed 16 rebounds and Zeller added 14 points and grabbed 11 boards.

The Tar Heels shot 51.7 percent in the second half and finished at 45.5. In contrast, the Hokies shot 33.3 percent in the second half and finished at 36.8 percent for the game.

Erick Green led the Hokies with 17 points, while Hudson - who did not start for the first time this season came off the bench to score 16. Jarell Eddie added 15 and Brown, who started in Hudson's place, had 12.

#### NORTH CAROLINA (16-3, 3-1 ACC)

Player	MP	FG	FT	TR	PF	Α	то	Blk	Stl	TP
Dexter Strickland, g	10	0-1	0-0	1	3	1	1	0	0	0
Kendall Marshall, g	37	4-7	1-1	4	3	8	5	0	0	9
John Henson, f	34	8-17	0-1	16	1	0	1	6	0	16
Harrison Barnes, f	32	8-14	10-12	6	1	0	2	1	3	27
Tyler Zeller, f	31	5-11	4-4	11	2	1	2	2	1	14
Stilman White	1	0-1	0-0	0	0	0	1	0	0	0
P.J. Hairston	15	1-2	3-3	3	0	1	0	0	0	6
Jackson Simmons	1	0-0	0-0	0	0	0	0	0	0	0
Justin Watts	3	1-1	0-0	2	0	0	0	0	0	2
Reggie Bullock	26	2-10	0-0	3	1	1	1	0	0	6
James Michael McAdo	o 10	1-2	0-0	1	0	0	1	0	0	2
TEAM				4						
Totals	200	30-66	18-21	51	11	12	14	9	4	82

#### VIRGINIA TECH (11-7, 0-4 ACC)

Player	MP	FG	FT	TR	PF	Α	TO	Blk	Stl	<u>TP</u>
Robert Brown, g	32	5-15	0-0	1	1	3	2	0	1	12
Erick Green, g	34	7-14	0-0	3	0	5	1	0	3	17
Jarell Eddie, g	36	5-12	1-2	6	1	2	1	0	0	15
Victor Davila, f	25	1-4	0-0	8	4	0	1	0	0	2
Dorian Finney-Smith,	f 12	0-5	2-2	1	5	0	2	0	1	2
Cadarian Raines	15	1-2	0-0	2	1	0	0	2	0	2
Dorenzo Hudson	24	5-9	2-2	1	1	0	0	0	1	16
Marquis Rankin	12	1-4	0-0	2	1	3	0	1	0	2
C.J. Barksdale	10	0-3	0-0	1	3	1	0	0	0	0
TEAM				3			1			
Totals	200	25-68	5-6	28	17	14	8	3	6	68

3-Pointers......VT13 (Eddie 4, Hudson 4, Green 3, Brown 2) .....UNC 4 (Bullock 2, Barnes, Hairston) ..... VT 3 (Raines 2, Rankin) ...UNC 9 (Henson 6, Zeller 2, Barnes) Steals.....VT 6 (Green 3, Brown, Finney-Smith, Hudson) .... UNC 4 (Barnes 3, Zeller 1)

Officials	Kersey, Ayers, Cahill
Technicals	None
Attendance	9.847

#### Percentages:

North Carolina Virginia Tech				FT%85.7 FT%83.3		
North Carolina Virginia Tech	34 39	48 29	_	82 68		

#### **VIRGINIA TECH 47, VIRGINIA 45**

#### JAN. 22, 2012 • 6 P.M. • CHARLOTTESVILLE, VA.

Virginia Tech guard **Dorenzo Hudson** drained a 3-pointer with 16.5 seconds left, and that turned out to be the game winner as the Hokies knocked off in-state rival Virginia 47-45.

The win marked Tech's first over a ranked team on the road since beating No. 12 Clemson on Feb. 25, 2009.

**Erick Green** gave the Hokies a 42-41 lead on two free throws with 1:52 remaining. UVa's Mike Scott then turned the ball over, and Tech capitalized, as Hudson hit a short shot with 1:11 left to give the Hokies a 44-41 lead.

Jontel Evans cut the lead to 44-43 with a basket with 50.4 seconds remaining. Tech got the ball, and then called a timeout with 26.4 ticks to go – 11 on the shot clock. Coming out of the timeout, the Hokies worked the ball to Hudson in the corner, and he buried it with 16.5 seconds left in the game to give Tech a 47-43 lead.

UVa cut the lead to 47-45 with a second remaining after a Joe Harris basket. The Cavaliers fouled Tech's **Robert Brown** before any time ran off the clock, but Brown missed the front end of a one-and-one, giving UVa one last chance.

Coming out of a timeout, Harris tried to throw a length-of-the-court pass to Scott, but he threw it too far and the pass went off Scott's hand out of bands. Tech then ran out the clock to seal things.

Green paced the Hokies with 15 points, while Hudson came off the bench for the second straight game and scored 12. He scored 16 in Tech's previous game against North Carolina.

Three Virginia players scored 10 points each – Scott, Harris and Evans – but the Cavaliers were victimized by poor shooting, both from the field and from the free-throw line. UVa shot 32.6 percent from the floor and 63.6 percent from the free-throw line.

## VIRGINIA TECH (12-7, 1-4 ACC)

Player	IVIP	FG	<u> </u>	IK	PF	A	10	BIK	Sti	112
Victor Davila, f	22	1-2	0-0	5	3	1	2	0	0	2
Dorian Finney-Smith	, f 17	0-1	0-0	1	1	0	2	0	0	0
Jarell Eddie, f	37	3-8	0-0	10	0	2	3	0	0	8
Robert Brown, g	33	2-7	0-0	1	1	5	3	1	2	4
Erick Green, g	35	5-11	3-5	2	4	2	0	1	2	15
Cadarian Raines	9	1-4	0-0	2	3	0	0	0	0	2
Dorenzo Hudson	27	5-7	1-2	1	4	0	2	0	1	12
Marquis Rankin	8	1-1	0-0	1	2	0	1	0	0	2
C.J. Barksdale	12	1-1	0-0	2	1	0	0	0	0	2
TEAM				2						
Totals	200	19-42	4-7	27	19	10	13	2	5	47

#### **VIRGINIA (15-3, 2-2 ACC)**

Player	MP	FG	FT	TR	PF	Α	TO	Blk	Stl	TP
Mike Scott, f	36	4-9	2-2	6	0	0	3	0	0	10
Akil Mitchell, f	25	1-3	0-0	1	3	1	0	0	1	2
Jontel Evans, g	30	4-12	1-5	2	4	0	3	0	3	10
Joe Harris, g	37	4-8	2-4	7	2	1	3	1	1	10
Sammy Zeglinski, g	37	0-7	5-6	7	2	1	1	0	0	5
Paul Jasperson	4	0-1	0-0	0	0	0	0	0	0	0
Malcolm Brogdon	25	2-5	4-5	2	2	1	2	0	0	8
Darion Atkins	6	0-1	0-0	4	0	0	0	0	0	0
TEAM				5						
Totals	200	15-46	14-22	34	13	4	12	1	5	45

	VT 5 (Eddie 2, Green 2, Hudson)
	UVa 1 (Evans)
	UVa 1 (Harris)
	VT 5 (Brown 2, Green 2, Hudson)
	UVa 5 (Evans 3, Harris, MItchell)
Officials	Luckie, Kitts, Corbin
Technicals	None

Percentages:			
Virginia Tech	FG%45.2	3FG%38.5	FT%57.1
Virginia	FG%32.6	3FG%7.1	FT%63.6

Attendance

Virginia Tech	23	24	_	47
Virginia	19	26	_	45

# **GAME 20**

#### **BYU 70, VIRGINIA TECH 68**

#### JAN. 25, 2012 • 7 P.M. • BLACKSBURG, VA.

**Robert Brown**'s game-winning 3-point attempt at the buzzer glanced off the iron, and the Virginia Tech Hokies dropped a 70-68 heartbreaker to Brigham Young in a nonconference game at Cassell Coliseum.

The Hokies trailed 70-66 after BYU's Brock Zylstra buried a 3-pointer with 26 seconds left – his only basket of the game and Noah Hartsock hit one of two free throws with 15.9 seconds remaining. But **Erick Green** answered for Tech on a layup with 10 seconds remaining, and on the ensuing inbounds play, the Hokies forced a BYU turnover with 9.8 seconds to go, giving them a final attempt at a tie or win.

Following a timeout underneath its basket, Tech got the ball into the backcourt to Green, who drove down the lane to the basket and took a shot. Hartsock came over and tipped the ball, but Green retrieved it and threw it to **Jarell Eddie**, who tossed it to Brown. The sophomore from Florida rushed a deep 3-pointer at the buzzer that bounced off the rim.

Green scored all 11 of his points in the second half, extending his streak of scoring in double figures to 21 straight games. **Dorenzo Hudson** paced the Hokies with 14 points off the bench, and both **Victor Davila** and Eddie added 12 each. Eddie finished with a career-high 14 rebounds for his first career double-double.

Tech shot better than BYU despite missing its first 15 shots from the floor. Tech went the first 6:55 of the game without scoring, getting its first point when Eddie made the second of three free-throw attempts. Tech's first basket came on a C.J. Barksdale stick-back with 10:17 left in the first half, but the Hokies ended up shooting 42.9 percent for the game compared to 33.3 for BYU.

But the Hokies committed 15 turnovers against BYU's zone, and Tech made just 15 of 23 from the line.

Hartsock led the Cougars with 22 points, while Brandon Davies added 17.

#### BYU (18-5, 6-2 WCC)

Player	MP	FG	FT	TR	PF	Α_	TO	Blk	Stl	TP
Brandon Davies, f	24	3-9	11-12	5	4	4	3	1	1	17
Charles Abouo, f	31	3-13	2-2	8	2	2	1	0	1	9
Noah Hartsock, f	38	7-12	7-8	7	1	1	1	3	2	22
Matt Carlino, g	35	3-15	0-0	6	2	5	1	0	0	7
Brock Zylstra,g	27	1-5	0-0	0	4	2	0	0	0	3
Craig Cusick	5	0-0	0-0	0	1	0	0	0	0	0
Anson Winder	14	1-3	1-2	1	0	0	0	0	3	3
Damarcus Harrison	9	1-2	0-0	1	3	0	0	0	0	3
Nate Austin	17	3-7	0-0	4	2	0	1	0	0	6
TEAM				5						
Totals	200	22-66	21-24	37	19	14	7	4	7	70

### VIRGINIA TECH (12-8, 1-4 ACC)

Player	MP	FG	FT	TK	PF	<u>A</u>	TO	BIK	Sti	TP
Victor Davila, f	24	4-5	4-6	4	2	0	1	0	0	12
Dorian Finney-Smith	, f 18	0-8	0-0	4	4	1	1	0	1	0
Jarell Eddie, f	37	4-9	1-3	14	3	5	3	0	1	12
Robert Brown, g	35	3-9	2-5	4	3	5	3	0	0	8
Erick Green, g	33	5-11	1-2	4	3	1	2	0	0	11
Cadarian Raines	16	3-3	1-1	4	3	0	1	1	0	7
Dorenzo Hudson	27	4-8	4-4	1	0	1	3	1	1	14
C.J. Barksdale	10	1-3	2-2	3	1	1	1	0	0	4
TEAM				5						
Totals	200	24-56	15-23	3 43	19	14	15	2	3	68

3-Pointers	VT 5 (Eddie 3, Hudson 2)
B	YU 5 (Abouo, Carlino, Harrison, Hartsock, Zylstra)
Blocks	VT 2 (Hudson, Raines)
	BYU 4 (Hartsock 3, Davies)
Steals	VT 3 (Eddie, Finney-Smith, Hudson)
	BYU 7 (Winder 3, Hartsock 2, Abouo, Davies)

Officials	Eades, Clinton, Styons
Technicals	None
Attendance	9,231
	·

#### Percentages:

14.021

Virginia Tech		3FG%27.8	
BYU	29	41 —	70
Virginia Tech	25	43 —	68

# **GAME 21**

#### **MARYLAND 73, VIRGINIA TECH 69**

#### JAN. 28, 2012 • 2:30 P.M. • COLLEGE PARK, MD.

Virginia Tech staged a dramatic comeback, but could not take the lead and lost to Maryland, 73-69, at Comcast Center on Saturday afternoon. With the loss, the Hokies fall to 12-9 overall and 1-5 in ACC action, while the Terps improve to 13-7 overall and 3-3 in league play.

Maryland jumped out to an early lead and led 32-19 at the half. The lead stayed around 10 points for most of the second half, until Tech went on a 21-13 run to end the game.

The Hokies were able to cut the lead to two points on a three-pointer by **Robert Brown** with 4.3 seconds remaining, but was unable to steal the inbounds pass and was forced to foul. Terrell Stoglin made both free throws and Maryland claimed the 73-69 victory.

**Erick Green** led four Hokies in double figures with 18 points. **Dorenzo Hudson** and **Victor Davila** scored 14 points each and **Jarell Eddie** added 11 points. Stoglin led all scorers with 28 points.

Tech shot just 24.0 percent from the floor in the first half, but came out in the second half and made 18 of 36 shots, including four of eight three-point baskets. The Hokies committed just 10 turnovers in the contest and forced the Terps into 18 turnovers.

#### VIRGINIA TECH (12-9, 1-5 ACC)

Player	MP	FG	_FT_	TR	PF	Α	TO	BIK	Sti	<u>TP</u>
Rober Brown, g	24	2-6	0-0	3	3	3	3	1	0	5
Erick Green, g	38	8-21	0-0	2	3	4	1	0	1	18
Cadarian Raines, f	16	2-5	0-0	5	2	0	1	0	0	4
Victor Davila, f	29	5-8	4-4	8	2	2	0	1	1	14
Jarell Eddie, f	25	2-4	6-7	3	5	1	2	0	0	11
Dorenzo Hudson	29	4-12	4-6	3	1	1	2	0	1	14
Marquis Rankin	11	1-1	0-1	1	2	2	0	0	1	2
Dorian Finney-Smith	17	0-3	1-2	5	3	1	1	0	0	1
C.J. Barksdale	11	0-1	0-0	1	1	0	0	0	0	0
TEAM				1_						
Totals	200	24-61	15-20	32	22	14	10	2	4	69

### MARYLAND (13-7, 3-3 ACC)

Player	MP	FG	FT	TK	PF	Α	TO	BIK	Sti	TP
Terrell Stoglin, g	33	9-21	6-11	5	3	0	5	0	0	28
Pe'Shon Howard, g	34	1-4	2-2	2	1	3	0	0	1	5
Sean Mosley, f	32	4-7	5-5	2	4	1	2	1	3	15
Ashton Pankey, f	30	3-5	2-2	11	3	0	0	0	0	8
James Padgett, f	19	3-5	2-4	4	2	0	2	0	0	8
Nick Faust	22	1-3	4-6	6	3	3	3	0	0	6
Berend Weijs	5	0-0	0-0	0	2	0	0	0	0	0
Mychal Parker	12	0-0	0-0	0	0	0	2	0	0	0
Alex Len	13	1-2	1-2	2	1	0	2	1	0	3
TEAM				4						
Totals	200	22-47	22-32	37	19	7	16	2	4	73

Officials	Kersey, Natili, Stephen:
Technicals	MD 1 (Mosley
Attendance	16,976

#### Percentages

Virginia Tech Maryland	FG%39.3 FG%46.8		
Virginia Tech	19	30	- 69
Maryland	32		- 73

#### **DUKE 75, VIRGINIA TECH 60**

#### FEB. 2, 2012 • 7 P.M. • BLACKSBURG, VA.

The Virginia Tech basketball team got a terrific night from center Victor Davila, but it wasn't enough to propel Tech past Duke, as the Blue Devils knocked off the Hokies 75-60 in an ACC game played Thursday night at Cassell Coliseum.

With the loss, Tech fell to 12-10 on the season, 1-6 in the ACC. Duke, ranked No. 7 in The Associated Press poll and No. 5 in the coaches' poll, moved to 19-3, 6-1 in league play.

The game was tied at 21 in the first half, but Duke went on a 13-2 run, scoring on six straight possessions and never looked back. Ryan Kelly scored seven of those points, as the Blue Devils never trailed again.

In the second half, Austin Rivers opened the final 20 minutes with a basket at the 19:34 mark to give Duke a 40-28 lead. The Hokies never got closer than that margin the rest of the game, as the Blue Devils eventually opened up a 22-point lead.

Duke got a big game from Rivers, who scored a gamehigh 18 points. The freshman hit 7 of 11 from the floor, including four 3-pointers. As a team, Duke canned eight 3-pointers and shot 44.4 percent from beyond the arc.

The Blue Devils' 75 points were the second-most points allowed by the Hokies this season (82 vs. North Carolina).

Kelly finished with 15 points, while Seth Curry added 11 for the Blue Devils.

Davila, a senior from Puerto Rico, tied a career-high 16 points for Tech, hitting six of his seven shots from the floor and four of his six free-throw attempts. He also grabbed seven rehounds

Erick Green paced Tech with 17 points, hitting 6 of 12 from the floor, and he also grabbed seven boards. He and Davila were the only two Tech players in double figures.

#### **DUKE (19-3, 6-1 ACC)**

MP	FG	FT	TR	PF	Α	TO	Blk	Stl	<u>TP</u>
29	4-10	2-2	6	2	1	0	2	1	10
15	3-6	0-1	3	2	0	0	0	1	6
35	7-11	0-0	5	0	5	2	0	1	18
28	0-1	2-2	3	2	1	1	0	1	2
23	2-3	0-0	1	3	1	0	0	1	5
12	2-4	0-1	1	0	3	0	0	0	4
9	2-5	0-0	5	2	0	1	0	0	4
23	2-7	6-6	3	2	1	1	0	0	11
26	5-10	3-4	4	4	0	2	0	0	15
			2						
200	27-57	13-16	33	17	12	7	2	5	75
	29 15 35 28 23 12 9 23 26	29 4-10 15 3-6 35 7-11 28 0-1 23 2-3 12 2-4 9 2-5 23 2-7 26 5-10	29 4-10 2-2 15 3-6 0-1 35 7-11 0-0 28 0-1 2-2 23 2-3 0-0 12 2-4 0-1 9 2-5 0-0 23 2-7 6-6 26 5-10 3-4	29     4-10     2-2     6       15     3-6     0-1     3       35     7-11     0-0     5       28     0-1     2-2     3       23     2-3     0-0     1       12     2-4     0-1     1       9     2-5     0-0     5       23     2-7     6-6     3	29     4-10     2-2     6     2       15     3-6     0-1     3     2       35     7-11     0-0     5     0       28     0-1     2-2     3     2       23     2-3     0-0     1     3       12     2-4     0-1     1     0       9     2-5     0-0     5     2       23     2-7     6-6     3     2       26     5-10     3-4     4     4	29     4-10     2-2     6     2     1       15     3-6     0-1     3     2     0       35     7-11     0-0     5     0     5       28     0-1     2-2     3     2     1       23     2-3     0-0     1     3     1       12     2-4     0-1     1     0     3       9     2-5     0-0     5     2     0       23     2-7     6-6     3     2     1       26     5-10     3-4     4     4     4	29     4-10     2-2     6     2     1     0       15     3-6     0-1     3     2     0     0       35     7-11     0-0     5     0     5     2     1     1       28     0-1     2-2     3     2     1     1     1     3     1     0       12     2-3     0-0     1     1     0     3     0     0       12     2-4     0-1     1     0     3     0     1       2     2-5     0-0     5     2     0     1       23     2-7     6-6     3     2     1     1       26     5-10     3-4     4     4     0     2	29     4-10     2-2     6     2     1     0     2       15     3-6     0-1     3     2     0     0     0       35     7-11     0-0     5     0     5     2     0       28     0-1     2-2     3     2     1     1     0     0       23     2-3     0-0     1     3     1     0     0       12     2-4     0-1     1     0     3     0     0       9     2-5     0-0     5     2     0     1     0       23     2-7     6-6     3     2     1     1     0       26     5-10     3-4     4     4     0     2     0	29     4-10     2-2     6     2     1     0     2     1       15     3-6     0-1     3     2     0     0     0     1       35     7-11     0-0     5     0     5     2     0     0     1       28     0-1     2-2     3     2     1     1     0     0     1       23     2-3     0-0     1     3     1     0     0     0     1       12     2-4     0-1     1     0     3     0     0     0     0     0       9     2-5     0-0     5     2     0     1     0     0     0       23     2-7     6-6     3     2     1     1     0     0       26     5-10     3-4     4     4     0     2     0     0

#### **VIRGINIA TECH (12-10, 1-6 ACC)**

Player	MP	FG	FT	TR	PF	Α	TO	Blk	Stl	TP
Victor Davila, f	29	6-8	4-6	7	2	2	2	1	0	16
Dorian Finney-Smith, 1	f 17	0-4	0-0	2	3	0	2	2	0	0
Marquis Rankin, g	20	3-6	1-2	2	1	0	1	0	0	8
Erick Green, g	36	6-12	4-4	7	1	1	3	0	1	17
Jarell Eddie, g	32	3-10	0-0	3	0	1	2	1	0	6
Robert Brown	22	1-6	0-0	0	4	1	0	0	1	3
Cadarian Raines	11	2-3	0-0	1	3	0	0	0	0	4
Dorenzo Hudson	27	2-3	2-2	1	2	0	3	0	1	6
C.J. Barksdale	6	0-0	0-0	3	0	0	0	0	0	0
TEAM				3						
Totals 2	200	23-52	11-14	29	16	5	13	4	3	60

3-Pointers	VT 3 (Brown, Green, Rankin)
	Duke 8 (Rivers 4, Kelly 2, Curry, Dawkins)
Blocks	VT 4 (Finney-Smith 2, Davila, Eddie)
	Duke 2 (Ma. Plumlee 2)
Steals	VT 3 (Brown, Green, Hudson)
Duke 5 (Daw	kins, Hairston, Ma. Plumlee, Rivers, Thornton)

Officials	Hess, Corbett, Lindsay
Technicals	
Attendance	9.847

#### Percentages:

Duke Virginia Tech		3FG%44.4 3FG%23.1	FT%81.3 FT%78.6
Duke	38	37 —	75
Virginia Tech	28	32 —	60

# **GAME 23**

#### **VIRGINIA TECH 67, CLEMSON 65**

#### FEB. 4, 2012 • 4 P.M. • BLACKSBURG, VA.

Virginia Tech's Jarell Eddie scored 15 points, and the Hokies withstood a furious Clemson rally down the stretch, holding off the Tigers 67-65 in an ACC game played Saturday afternoon at Cassell Coliseum.

With the win, Tech moved to 13-10 overall. 2-6 in the ACC. Clemson fell to 11-11, 3-5 in the league.

Tech seemed to have the game in control, leading 64-50 following a Dorian Finney-Smith 3-pointer from the corner with 5:57 remaining. But the Tigers used pressure defense to get back in the game, going on a 15-3 run and cutting the Tech lead to 67-65 on a jumper by Tanner Smith with 27 seconds left in the game.

Clemson then fouled Victor Davila with 24 seconds left, but Davila missed the front end of a one-and-one, giving the Tigers the ball with a chance to tie or win it. The Tigers called a timeout with 11 seconds left and got the ball into the hands of K.J. McDaniels, who was fouled by Eddie while driving to the basket with 3.3 seconds to go.

McDaniels, who was shooting less than 60 percent from the free-throw line going into this game, missed the first free throw. He intentionally missed the second one, and a tipped ball found its way into the hands of Tigers forward Tanner Smith. Smith launched a short baseline jumper as time expired that bounced off the rim, enabling the Hokies to escape with the win.

Tech did not score from the floor in the final 5:57, but Eddie's 15 points and a slump-busting game from Finney-Smith were enough to lift the Hokies. Finney-Smith scored in double figures for the first time since the Hokies' victory over North Florida on Dec. 19. He finished with 12 points on 6 of 8 shooting from the floor and he also grabbed eight rebounds.

McDaniels and Andre Young scored 14 points each to lead the Tigers, who were plagued by poor shooting throughout and hit just 37.9 percent for the game. Devin Booker had a double-double, with 11 points and 11 rebounds, and Smith added 10 points.

#### **CLEMSON (11-11, 3-5 ACC)**

Player	MP	FG	FT	TR	PF	Α	TO	Blk	Stl	TP
Bryan Narcisse, f	23	0-3	0-1	0	3	1	0	0	0	0
K.J. McDaniels, f	28	7-11	0-3	5	2	2	1	5	0	14
Devin Booker, c	26	3-9	5-5	11	3	0	2	1	0	11
Tanner Smith, g	34	4-14	2-2	6	2	2	3	0	1	10
Andre Young, g	33	4-13	4-4	3	1	3	0	0	0	14
T.J. Sapp	12	0-3	0-0	1	1	0	1	0	0	0
Rod Hall	9	1-2	0-0	1	2	1	1	0	0	2
Catalin Baciu	23	3-6	1-1	9	0	0	2	0	0	7
Devin Coleman	3	0-1	0-2	0	0	0	0	0	1	0
Bernard Sullivan	9	3-4	1-1	4	1	0	0	0	0	7
TEAM				3						
Totals	200	25-66	13-19	43	15	9	10	6	2	65

#### **VIRGINIA TECH (13-10, 2-6 ACC)**

Player	MP	FG	FT	TR	PF	Α	TO	Blk	Stl	TP
Victor Davila, f	25	2-5	2-3	4	3	0	2	0	0	6
Dorian Finney-Smith,	f 35	5-8	0-0	8	2	1	1	1	1	12
Marquis Rankin, g	18	3-6	1-1	1	2	1	2	0	1	8
Erick Green, g	33	3-11	3-4	2	3	2	1	0	2	10
Jarell Eddie, g	35	5-12	3-3	6	5	3	1	2	0	15
Robert Brown	10	1-3	0-0	1	0	3	0	0	0	2
Cadarian Raines	15	4-6	0-0	4	2	0	0	1	0	8
Dorenzo Hudson	22	1-5	4-4	3	1	2	1	0	0	6
C.J. Barksdale	7	0-2	0-0	1	1	0	0	0	0	0
TEAM				4			1			
Totals 2	200	24-58	13-15	34	19	12	9	4	4	67

3-1 OIIICEI 3 V	10 (Ladic 2, 1 iiiicy Siiiitii 2, Giccii, Naiikiii)
	CU 2 (Young 2)
Blocks	VT 4 (Eddie 2, Finney-Smith, Raines)
	CU 6 (McDaniels 5, Booker)
Steals	VT 4 (Green 2, Finney-Smith, Rankin)
	CU 2 (Coleman, Smith)

VT6 (Eddie 2 Finney-Smith 2 Green Rankin)

Officials	Luckie, Ayers, Dorsey
Technicals	None
Attendance	9,426
	,
Dougontagos	

2 Dointors

Clemson Virginia Tech	FG%37.9 FG%41.4			FT%68.4 FT%86.7		
Clemson	28	37	_	65		
Virginia Tech	42	25		67		

# **GAME 24**

#### **MIAMI 65, VIRGINIA TECH 49**

#### FEB. 9, 2012 • 9 P.M. • CORAL GABLES, FLA.

Virginia Tech dropped an ACC road contest to Miami, 65-49, at the BankUnited Center on Thursday night. With the loss, the Hokies fall to 13-11 overall and 2-7 in league play, while Miami improves to 15-7 overall and 6-3 in ACC action.

Miami took a 30-22 lead into the half and eventually stretched the lead to 14 points before the Hokies went on a run and cut the lead to 47-42 on a lay-up by Dorian Finney-Smith with 7:58 remaining. But Tech could get no closer and the Hurricanes claimed the victory.

Erick Green led all scorers with 17 points, with 13 points coming after intermission. He was the only Hokies in double-figures. Reggie Johnson led UM with 15 points and seven rebounds. The Hokies out rebounded the Canes, 40-32, but committed 17 turnovers in the contest.

#### **VIRGINIA TECH (13-11, 2-7 ACC)**

Player	MP	FG	FT	TR	PF	Α	TO	Blk	Stl	TP
Marquis Rankin, g	21	1-3	0-0	4	0	0	1	0	0	3
Erick Green, g	39	7-17	3-5	5	1	0	2	0	1	17
Jarell Eddie, g	24	2-6	0-0	7	3	1	2	1	2	6
Victor Davila, f	22	3-4	0-0	6	3	1	4	0	0	6
Dorian Finney-Smith, f	32	2-6	0-0	8	1	1	2	1	0	4
Robert Brown	13	1-5	0-0	3	4	1	1	1	1	3
Cadarian Raines	18	0-5	2-2	1	1	1	0	0	1	2
Dorenzo Hudson	25	3-8	1-2	1	0	5	3	0	1	8
C.J. Barksdale	6	0-0	0-0	2	0	0	0	0	0	0
TEAM				3			2			
Totals 2	00	19-54	6-9	40	13	10	17	3	6	49

#### MIAMI (15-7, 6-3 ACC) MP FG FT TR PF A TO BIK Stl TP

Sh	ane Larkin, g	31	5-9	3-5	2	2	4	1	0	1	14
Dι	ırand Scott, g	28	1-7	0-1	6	1	1	3	0	1	2
Ma	alcolm Grant, g	28	1-9	0-5	2	0	4	2	0	2	4
Ke	nny Kadji, f	29	3-8	1-3	4	0	0	0	3	0	11
Re	ggie Johnson, c	31	6-11	1-2	7	3	4	2	1	0	15
Tre	ey McKinney Jones	19	3-6	1-3	3	0	0	0	0	0	7
De	Quan Jones	16	2-5	0-0	2	1	0	0	3	1	4
Ra	phael Akpejiori	0+	0-0	0-0	0	0	0	0	0	0	0
Ry	an Quigtar	0+	0-0	0-0	0	0	0	0	0	0	0
Ju	stin Heller	0+	0-0	0-0	0	0	0	0	0	0	0
Ric	on Brown	18	3-3	1-1	3	0	0	1	0	1	8
Eri	k Swoope	0+	0-0	0-0	0	0	0	0	0	0	0
TE	AM				3						
To	tals	200	24-58	10-15	32	7	13	9	7	6	65

...VT 5 (Eddie 2, Brown, Hudson, Rankin) 3-Pointers... .....UM 7 (Larkin 3, Brown, Kadji, Johnson, McKinney Jones) .... VT 3 (Brown, Eddie, Finney-Smith) ..UM 7 (Jadji 3, Jones, 3, Johnson) ... VT 6 (Eddie 2, Brown, Green, Hudson, Raines) .. UM 6 (Grant 2, Brown, Larkin, McKinney Jones, Scott)

Officials	Corbin, Sirmons, Clinton
Technicals	None
Attendance	4.292

#### Percentages:

Virginia Tech Miami	FG%35.2 FG%41.4			FT%66.7 FT%66.7
Virginia Tech	22	27	_	49
Minmi	20	2.5		6.5

#### **VIRGINIA TECH 66, BOSTON COLLEGE 65**

FEB. 12, 2012 • 6 P.M. • BLACKSBURG, VA.

Virginia Tech's Dorian Finney-Smith tipped in a Robert Brown missed 3-pointer with 1.8 seconds left to lift the Hokies past Boston College 66-65 in an ACC game played Sunday night at Cassell Coliseum.

Finney-Smith scored 17 points and grabbed eight rebounds, but none more important than his last one and the last of Tech's 18 offensive boards for the evening.

After BC's Jordan Daniels missed the front end of a 1-and-1 with 26.2 seconds remaining, Tech called a timeout with 10.1 seconds left, and the Hokies got the ball to Erick Green, who drove down the lane and threw it to Brown. The sophomore launched a 3-pointer at the top of the key with four seconds left that bounced off the rim, but Finney-Smith tipped it in to give the Hokies a one-point lead.

BC called a timeout after Finney-Smith's tip-in for a final attempt. Lonnie Jackson took a long 3-pointer just inside of the halfcourt line that was off the mark, and Tech prevailed.

Greenberg started freshman C.J. Barksdale for the first time this season and inserted guard Dorenzo Hudson back into the starting lineup. Hudson had come off the bench the previous seven games - with the Hokies going 2-5 in that stretch – but he carried the Hokies down the stretch against BC, scoring all 11 of his points in the final 10 minutes.

The Eagles lost despite shooting a season-high 55.8 percent from the floor (24 of 43) – and easily the best by a Tech opponent this season. The Hokies had allowed just one team to shoot better than 50 percent all season.

Ryan Anderson led BC with 17 points, and Jackson finished with 14.

Green extended his streak of scoring in double figures to 26 games with 10 points. Victor Davila also scored 10 for Tech.

#### **BOSTON COLLEGE (8-17, 3-8 ACC)**

MP	FG	<u>FT</u>	TR	<u>PF</u>	Α_	TO	Blk	Stl	TP
35	6-7	4-4	7	2	1	3	1	0	17
30	5-6	0-0	2	1	1	0	1	0	10
25	2-5	0-1	0	2	3	4	0	1	6
40	5-14	2-2	3	2	5	1	1	4	13
32	4-8	2-2	2	2	2	1	1	0	14
15	1-2	0-0	1	0	0	0	0	0	2
8	0-0	0-0	1	0	0	0	0	0	0
0+	0-0	0-0	0	0	0	1	0	0	0
15	1-1	0-0	3	1	1	0	0	1	3
200	24-43	8-9	19	10	13	10	4	6	65
	35 30 25 40 32 15 8 0+ 15	35 6-7 30 5-6 25 2-5 40 5-14 32 4-8 15 1-2 8 0-0 0+ 0-0 15 1-1	35 6-7 4-4 30 5-6 0-0 25 2-5 0-1 40 5-14 2-2 32 4-8 2-2 15 1-2 0-0 8 0-0 0-0 0+ 0-0 0-0 15 1-1 0-0	35 6-7 4-4 7 30 5-6 0-0 2 25 2-5 0-1 0 40 5-14 2-2 3 32 4-8 2-2 2 15 1-2 0-0 1 8 0-0 0-0 1 0+ 0-0 0-0 0 15 1-1 0-0 3	35 6-7 4-4 7 2 30 5-6 0-0 2 1 25 2-5 0-1 0 2 40 5-14 2-2 3 2 32 4-8 2-2 2 2 15 1-2 0-0 1 0 8 0-0 0-0 1 0 0+ 0-0 0-0 0 0 15 1-1 0-0 3 1	35 6-7 4-4 7 2 1 30 5-6 0-0 2 1 1 25 2-5 0-1 0 2 3 40 5-14 2-2 3 2 5 32 4-8 2-2 2 2 2 15 1-2 0-0 1 0 0 8 0-0 0-0 1 0 0 0+ 0-0 0-0 0 0 0 15 1-1 0-0 3 1 1	35         6-7         4-4         7         2         1         3         3         5-6         0-0         2         1         1         0         25         5-6         0-0         2         1         0         2         3         4         4         5-14         2-2         3         2         5         1         1         3         4         4         5-14         2-2         2         2         2         2         1         1         0         0         0         0         0         0         0         0         0         0         0         0         0         0         0         0         0         0         1         1         0 <td>35 6-7 4-4 7 2 1 3 1 30 5-6 0-0 2 1 1 0 1 25 2-5 0-1 0 2 3 4 0 40 5-14 2-2 3 2 5 1 1 32 4-8 2-2 2 2 2 1 1 15 1-2 0-0 1 0 0 0 0 0 8 0-0 0-0 1 0 0 0 0 0 0+ 0-0 0-0 0 0 0 1 0 15 1-1 0-0 3 1 1 0 0</td> <td>35         6-7         4-4         7         2         1         3         1         0           30         5-6         0-0         2         1         1         0         1         0           25         2-5         0-1         0         2         3         4         0         1           40         5-14         2-2         2         2         5         1         1         4           32         4-8         2-2         2         2         2         1         1         0         0           15         1-2         0-0         1         0         0         0         0         0         0         0           8         0-0         0-0         1         0         0         0         0         0         0         0           0+         0-0         0-0         0         0         0         1         0         0         0         1         0         0         0         1         0         0         0         1         0         0         0         0         0         0         0         0         0         0         0</td>	35 6-7 4-4 7 2 1 3 1 30 5-6 0-0 2 1 1 0 1 25 2-5 0-1 0 2 3 4 0 40 5-14 2-2 3 2 5 1 1 32 4-8 2-2 2 2 2 1 1 15 1-2 0-0 1 0 0 0 0 0 8 0-0 0-0 1 0 0 0 0 0 0+ 0-0 0-0 0 0 0 1 0 15 1-1 0-0 3 1 1 0 0	35         6-7         4-4         7         2         1         3         1         0           30         5-6         0-0         2         1         1         0         1         0           25         2-5         0-1         0         2         3         4         0         1           40         5-14         2-2         2         2         5         1         1         4           32         4-8         2-2         2         2         2         1         1         0         0           15         1-2         0-0         1         0         0         0         0         0         0         0           8         0-0         0-0         1         0         0         0         0         0         0         0           0+         0-0         0-0         0         0         0         1         0         0         0         1         0         0         0         1         0         0         0         1         0         0         0         0         0         0         0         0         0         0         0

#### VIRGINIA TECH (14-11, 3-7 ACC)

riayer	IVIP	ru		<u> 1 N</u>	<u> </u>	<u> </u>	10	DIK	<u> Su</u>	11
Victor Davila, f	28	5-6	0-0	4	0	1	2	0	1	10
C.J. Barksdale, f	12	1-4	1-1	3	0	1	0	0	0	3
Dorenzo Hudson, g	21	4-11	2-4	1	1	2	0	0	0	11
Marquis Rankin, g	12	0-2	0-0	2	1	1	2	0	0	0
Erick Green, g	38	4-11	1-2	1	2	2	2	0	2	10
Robert Brown	30	3-6	0-0	6	0	0	1	1	1	8
Cadarian Raines	11	2-5	0-0	4	3	3	1	0	0	4
Dorian Finney-Smith	n 32	7-10	2-3	8	3	3	2	1	1	17
Jarell Eddie	16	1-5	0-0	1	2	2	0	0	0	3
TEAM				3						
Totals	200	27-60	6-10	33	12	11	10	2	5	66

3-PointersVT 6 (Brown 2, Eddie, Finney-Smith, Green, Hudson) ...BC 9 (Jackson 4, Daniels 2, Anderson, Cahill, Humphrey) ... VT 2 (Brown, Finney-Smith) ..BC 4 (Anderson, Clifford, Humphrey, Jackson) ...... VT 5 (Green 2, Brown, Davila, Finney-Smith) ..BC 6 (Humphrey 4, Cahill, Daniels)

Officials	Nestor, Lindsay, Valentine
Technicals	None
Attendance	13,769

Percentages:						
Boston College	FG%55.8	3FG%	40 9	FT%88.9		
Virginia Tech	FG%45.0			FT%60.0		
Boston College	29	36	_	65		
Virginia Tech	27	39	_	66		

# **GAME 26**

#### FLORIDA STATE 48, VIRGINIA TECH 47

#### FEB. 16, 2012 • 7 P.M. • TALLAHASSEE, FLA.

Michael Snaer made a three-point field goal with 2.6 seconds remaining to give #20 Florida State a 48-47 victory over Virginia Tech in the Donald Tucker Center on Thursday night. With the loss, the Hokies fall to 14-12 overall and 3-8 in league play, while the Seminoles improve to 18-7 overall and 9-2 in ACC action.

The Hokies played without senior forward Victor Davila, who missed the game due to a groin injury and freshman forward C.J. Barksdale, who was out with a sprained ankle. Starting post player, sophomore Cadarian Raines, missed most of the second half with cramps, the same ailment that cost sophomore forward Jarell Eddie the final 10 seconds of the game.

Tech kept the game close throughout the first half and trailed 25-23 at the intermission. The Hokies then went on a 17-0 run to open the second half and took a 40-25 lead on a jumper by Robert Brown with 14:09 remaining.

The Seminoles were able to cut into the lead the remainder of the game. Eddie hit one of two free throws with 51 seconds remaining, giving the Hokies a 47-45 lead. Tech missed five of their final six free throws, including two with 10.1 seconds remaining. Eddie was fouled on the play, but was unable to shoot the two free throws and Florida State coach Leonard Hamilton chose Brown to shoot the shots. He missed both attempts and Snaer hit the three-pointer with 2.6 seconds remaining to give FSU the 48-47 lead. The Hokies pushed the ball up court, but an Erick Green attempt at the buzzer was off the mark.

Green led all scorers with 18 points. He also had three assists and four steals in the contest. Eddie finished with 11 points and seven rebounds. Ian Miller was the only Seminole in double figures, with 11 points. With his 18 points, Green extended his ACC-best streak of consecutive double figure scoring games to 27 contests.

The Hokies committed just seven turnovers in the game, including only two turnovers in the second half. Neither team shot well from the line in the game, as Tech was seven of 16 from the line in the game and FSU made just one of its eight free throw attempts.

#### **VIRGINIA TECH (14-12, 3-8 ACC)**

Player	MP	FG	FT	TR	PF	Α	TO	Blk	Stl	TP
Dorenzo Hudson, g	30	2-12	1-3	4	0	2	1	0	3	7
Erick Green, g	34	7-15	2-4	4	2	3	2	0	4	18
Jarell Eddie, g	35	3-7	3-4	7	4	0	0	1	0	11
Cadarian Raines, f	23	2-3	0-2	6	1	1	0	1	1	4
Dorian Finney-Smith,	f 30	2-6	1-1	4	3	1	4	1	1	5
Robert Brown	30	1-6	0-2	3	2	1	0	0	0	2
Marquis Rankin	18	0-3	0-0	1	1	1	0	0	0	0
TEAM				2						
Totals 2	200	17-52	7-16	31	13	9	7	3	9	47

### FLORIDA STATE (18-7, 9-2 ACC)

Player	MP	FG	FT	TR	PF	Α	TO	Blk	Stl	<u>TP</u>
Luke Loucks, g	22	2-4	0-0	4	3	4	6	2	0	4
Deividas Dulkys, g	26	1-5	0-0	6	0	1	3	0	0	3
Michael Snaer, g	28	4-11	0-0	4	3	1	2	1	0	9
Xavier Gibson, f	14	1-3	1-2	4	1	0	1	0	0	3
Bernard James, f	25	2-2	0-4	6	2	0	0	3	0	4
Okaro White	23	2-6	0-0	6	5	0	1	0	0	5
Jeff Peterson	18	2-4	0-2	4	2	2	1	0	0	5
lan Miller	31	4-13	0-0	3	3	2	0	0	1	11
Terry Whisnant	5	0-0	0-0	0	0	0	0	0	0	0
Jon Kreft	8	2-2	0-0	1	0	0	1	0	1	4
TEAM				3						
Totals	200	20-50	1-8	41	19	10	15	6	2	48

3-Pointers	VT 6 (Eddie, 2, Green 2, Hudson 2)
	FSU 7 (Miller 3, Dulkys, Peterson, Snaer, White)
Blocks	VT 3 (Eddie, Finney-Smith, Raines)
	FSU 6 (James 3, Loucks 2, Snaer)
Steals	VT 9 (Green 4, Hudson 3, Finney-Smith, Raines)
	FSÚ 2 (Kreft, Miller)

Officials	Kersey, Corbett, Driscoll
Technicals	Florida State (Snaer)
Attendance	10,123

Virginia Tech Florida State	FG%32.7 FG%40.0			FT%43.8 FT%12.5
Virginia Tech	23	24	_	47
Florida State	25	23	_	48

# **GAME 27**

#### **VIRGINIA TECH 74, GEORGIA TECH 73**

#### FEB. 18, 2012 • 3 P.M. • BLACKSBURG, VA.

Virginia Tech quard Dorenzo Hudson's desperation 3-pointer as time expired in overtime lifted Virginia Tech to a 74-73 victory over Georgia Tech in an ACC played Saturday afternoon at Cassell Coliseum.

With the win, Virginia Tech moved to 15-12 overall, 4-8 in the ACC, and beat the Yellow Jackets for the third straight time. Georgia Tech fell to 9-17 overall, 2-10 in the league.

Hudson's shot came after the Yellow Jackets took a 73-71 lead on a jumper by Mfon Udofia with 5 seconds remaining. Virginia Tech then called a timeout with 3.5 seconds to ao.

After the timeout, Jarell Eddie got the ball in the corner and nearly lost control. But he passed the ball out of a double team and found Hudson, who launched the game winner for the Hokies. The 3-pointer was Hudson's only one of the game, and he finished with just five points.

Erick Green finished with 14 points and could've won the game in regulation for Virginia Tech, but his jumper missed as the horn sounded. **Cadarian Raines** added a career-high 13 points for the Hokies, making 4 of 8 from the floor and 5 of 8 from the free-throw line.

Robert Brown, C.J. Barksdale and Marguis Rankin all made valuable contributions, combining to score 24 points off the bench. Brown led the way with 10 points, with Rankin scoring six on two 3-pointers and Barksdale adding eight.

The win eased the burn a loss at Florida State on Thursday – a game in which an undermanned Hokie squad (without injured players Barksdale and Victor Davila) lost nine-point lead with 1:29 left.

Georgia Tech played without leading scorer and rebounder Glen Rice, Jr., who was suspended indefinitely by Gregory on Friday for undisclosed reason. Rice, who was suspended for three games earlier in the season by head coach Brian Gregory for violating team rules, was averaging

13 points and 6.7 rebounds per game. Kammeon Holsey paced the Yellow Jackets with 18 points – one of five Georgia Tech players in double figures.

#### **GEORGIA TECH (9-17, 2-10 ACC)**

Player	MP	FG	FT	TR	PF	Α	TO	Blk	Stl	TP
Kammeon Holsey, f	38	6-10	6-6	5	1	2	4	0	0	18
Daniel Miller, c	37	5-7	1-1	9	1	2	2	1	0	11
Mfon Udofia, g	42	6-8	0-0	2	2	2	3	0	0	15
Jason Morris, g	33	4-10	2-2	5	2	4	3	0	0	10
Brandon Reed, g	39	4-9	0-0	4	2	2	2	0	2	10
Julian Royal	15	2-3	0-0	2	2	1	0	0	0	5
Pierre Jordan	9	1-1	1-2	0	1	0	0	0	0	4
Nick Foreman	12	0-0	0-0	3	3	1	0	0	0	0
TEAM				2						
Totals	225	28-48	10-11	32	14	14	14	1	2	73

### **VIRGINIA TECH (15-12, 4-8 ACC)**

ı	Player	MP	FG	FT	TR	PF	· A	TO	BIK	Sti	TP
ı	Cadarian Raines, f	37	4-8	5-8	2	1	2	1	1	2	13
ı	Dorian Finney-Smith,	f 20	2-5	0-0	2	2	0	0	1	0	6
ı	Dorenzo Hudson, g	23	2-3	0-0	1	1	2	1	0	0	5
ı	Erick Green, g	43	5-13	2-2	3	0	4	1	0	0	14
ı	Jarell Eddie, g	33	2-6	6-6	1	4	4	0	0	2	12
ı	Robert Brown	28	4-8	0-0	2	1	1	1	0	0	10
ı	Marquis Rankin	21	2-4	0-0	0	1	1	0	0	2	6
ı	C.J. Barksdale	20	3-5	2-3	4	2	0	1	0	1	8
ı	TEAM				3						
ı	Totals	225	24-52	15-19	18	12	14	5	2	7	74
ı											

3-Pointers	v i i i (brown 2, Eddie 2, Finney-Smith 2,
	Green 2, Rankin 2, Hudson)
	GT 7 (Udofia 3,, Reed 2, Jordan)
Blocks	VT 2 (Finney-Smith, Raines)
	GT 1 (Miller)
Steals	VT 7 (Eddie 2, Raines 2, Rankin 2, Barksdale)
	GT 2 (Reed 2)

Officials	Ayers, Nestor, Humes
Technicals	None
Attendance	9,847
	-,-
Dougouto mos.	

Percentages: Georgia Tech Virginia Tech		FG%58.3 FG%46.2			FT%90.9
Georgia Tech Virginia Tech	31 28	34 37	8	_	73 74

#### **VIRGINIA 61, VIRGINIA TECH 59**

#### FEB. 21, 2012 • 9 P.M. • BLACKSBURG, VA.

Virginia Tech's **Erick Green** scored 19 points, but the Hokies turned the ball over on their final possession with a chance to tie or take the lead and ended up falling to in-state rival Virginia 61-59 in an ACC game played Tuesday night at Cassell Coliseum.

Tech grabbed its biggest lead of the game, 47-39, on backto-back 3-pointers by Green, the last one coming with 14:50 left in the game. But Sammy Zeglinski spearheaded a UVa comeback.

Zeglinski's 3-pointer with 14:28 left started a 17-2 run for the Cavaliers. The fifth-year senior from Philadelphia scored 10 of those 17 points, and the run ended when Mike Scott converted a three-point play with 4:49 remaining to give the Cavaliers a 56-49 lead

Tech, though, did climb back in it, cutting the lead to 61-59 when Green made the second of two free-attempts with 26.3 seconds left. The Hokies then fouled UVa's Akil Mitchell, who missed the front end of a 1-and-1 with 22.5 seconds left.

Tech called its final timeout with 17 seconds to go to set up a final play. But UVa defended Green's drive to the basket, forcing him to pass, and after a couple of passes, **Dorian Finney-Smith** ended up turning the ball over with less than 3 seconds remaining.

Tech fouled Brogdon with 1.9 seconds remaining. Brogdon missed the front end of a 1-and-1, but **Dorenzo Hudson**'s fullcourt shot came up well short as time expired.

It was a disappointing ending for the Hokies, who hit just one field goal from the floor in the final 13 minutes. Tech also missed three free throws in the final two minutes, including two by Green, who, despite that, scored 17 points in the second half and extended his streak of scoring in double figures to 29 straight games.

Tech still shot a respectable 71.4 percent from the freethrow line and shot 45 percent from the floor. However, the Hokies only shot 35 percent in the second half.

UVa shot 59.5 percent from the floor – the best by a Tech opponent this season. Mike Scott paced the Cavaliers with 20 points and nine rebounds, while both Jontel Evans and Zeglinski added 13 apiece.

#### **VIRGINIA (21-6, 8-5 ACC)**

Player	MP	FG	FT	TR	PF	Α	TO	Blk	Stl	TP
Mike Scott, f	35	9-16	1-1	9	0	0	3	0	0	20
Akil Mitchell, f	25	2-2	0-2	3	3	0	0	0	2	4
Jontel Evans, g	29	4-4	4-6	1	5	5	4	0	1	13
Joe Harris, g	32	1-4	0-0	1	2	3	3	0	2	2
Sammy Zeglinski, g	27	5-9	0-0	6	5	3	1	0	2	13
Paul Jasperson	28	3-5	0-0	3	2	3	1	0	0	7
Malcolm Brogdon	13	1-2	0-1	0	2	0	0	0	1	2
Darion Atkins	11	0-0	0-0	1	0	0	0	2	0	0
TEAM										
Totals	200	25-42	5-10	24	19	14	12	2	8	61

#### **VIRGINIA TECH (15-13, 4-9 ACC)**

Player	IVIP	<u>ru</u>				м.	10	DIK	<u> Su</u>	11
Cadarian Raines, f	28	3-6	0-0	2	4	0	2	0	1	6
Dorian Finney-Smith	, f 28	2-6	2-2	4	2	3	2	0	1	8
Dorenzo Hudson, g	31	2-6	4-5	4	0	2	1	0	1	9
Erick Green, g	33	6-10	5-8	2	2	0	0	0	0	19
Jarell Eddie, g	27	1-2	0-0	4	4	0	2	1	0	3
Robert Brown	19	1-5	2-4	0	0	2	2	0	1	4
Marquis Rankin	22	2-3	2-2	1	2	1	2	0	0	8
C.J. Barksdale	12	1-2	0-0	1	1	0	0	0	0	2
TEAM				3						
Totals	200	18-40	15-21	21	15	8	11	1	4	59

3-Politiers	V 1 0 (FIIII) ey-31111(11 2, Green 2, Nankin 2,
	Eddie, Hudson)
	UVa 6 (Zeglinski 3, Evans, Jasperson, Scott)
Blocks	VT 1 (Eddie)
	UVa 2 (Atkins)
Steals	VT 4 (Brown, Finney-Smith, Hudson, Raines)
UVa 8	(Harris 2, Mitchell 2, Zeglinski 2, Brogdon, Evans)

VT 9 (Finney Smith 2 Croon 2 Pankin 2

2 Dointore

Officials	Burr, Dorsey, Hull
	None
Attendance	9.656

				•
Percentages: Virginia Virginia Tech	FG%59.5 FG%45.0			FT%50.0 FT%71.4
Virginia Virginia Tech	32 35	29 24	_	61 59

# **GAME 29**

#### **DUKE 70, VIRGINIA TECH 65**

#### FEB. 25, 2012 • NOON • DURHAM, N.C.

Virginia Tech got a career game from **Cadarian Raines** and 16 second-half points from **Erick Green**, but the Hokies couldn't overcome No. 5 Duke, falling 70-65 in overtime in an ACC game played Saturday afternoon at Cameron Indoor Stadium.

In a game that featured eight second-half ties and eight second-half lead changes alone (13 ties and 12 lead changes for the game), Tech had a chance to upset the nation's fifth-ranked team in regulation. Duke's Austin Rivers tied the game at 58 after making the second of two free throws with 32 seconds left. The Hokies held the ball, and Green took the ball to the basket in the waning moments.

He shot a tough jumper over Duke's Tyler Thornton with less than 5 seconds left that glanced off the rim, and then Raines missed a put-back attempt with a second to go. Mason Plumlee grabbed the rebound for Duke as time expired, sending the game into overtime.

In overtime, Miles Plumlee scored the first basket, and Duke never trailed again. The Hokies cut Duke's lead to one, 64-63, on a jumper by **Dorenzo Hudson** with 1:19 left – a shot that Tech's contingent felt was a 3-pointer. But Mason Plumlee hit one of two free throws with 51.1 seconds remaining to give Duke a 65-63 lead. After a Hudson miss, Rivers made one of two free throws with 19.4 seconds to build the Duke lead to 66-63.

Following Rivers' free throw, Green drove the lane and missed an open lay-up with 9 seconds remaining. Miles Plumlee grabbed the rebound and his two free throws gave the Blue Devils a 68-63 bulge, essentially sealing the game.

Green scored all 16 of his points in the second half, extending his streak of scoring in double figures to 30 games. Raines scored a career-high 16 points and grabbed five rebounds, and Hudson also finished with 16 points and five boards. **Dorian Finney-Smith** grabbed 12 rebounds, but hit just 2 of 11 from the floor and 1 of 8 from the free-throw line

Rivers paced Duke with 23 points, hitting 5 of 12 from the floor and 11 of 17 from the free-throw line. Seth Curry added 19 points for the Blue Devils, who shot just 38.5 percent from the floor, but out-rebounded the Hokies 44-38 and made up for the scoring differential at the free-throw line.

#### VIRGINIA TECH (15-14, 4-10 ACC)

Player	MP	FG	FT	TR	PF	: A	TO	Blk	Stl	TP
Dorenzo Hudson, g	34	6-13	2-2	5	4	1	3	0	0	16
Erick Green, g	40	7-19	2-3	2	3	2	2	0	1	16
Jarell Eddie, g	41	2-5	0-0	9	5	5	0	0	1	5
Cadarian Raines, f	39	7-10	2-3	5	4	0	2	2	0	16
Dorian Finney-Smith,	f 39	2-11	1-8	12	1	3	0	1	2	6
Robert Brown	14	1-5	0-0	2	3	0	1	0	0	2
Marquis Rankin	9	0-0	0-0	0	3	0	1	0	0	0
C.J. Barksdale	9	2-3	0-0	2	2	0	1	0	0	4
TEAM				1						
Totals	225	27-66	7-16	38	25	11	10	3	4	65

#### **DUKE (25-4, 12-2 ACC)**

Player	MP	FG	FT	TR	PF	Α	TO	Blk	Stl	TP
Austin Rivers, g	41	5-12	11-17	4	0	1	2	0	0	23
Tyler Thornton, g	38	2-6	0-0	5	2	3	2	0	1	6
Seth Curry, g	40	7-15	4-5	2	1	1	1	1	1	19
Miles Plumlee, f	33	1-3	3-4	15	3	0	1	0	0	5
Ryan Kelly, f	31	2-6	3-4	5	5	2	1	0	0	8
Quinn Cook	6	0-2	2-2	1	0	0	0	0	0	2
Mason Plumlee	25	3-5	1-2	9	1	0	2	2	0	7
Josh Hairston	1	0-0	0-0	0	0	0	0	0	0	0
Andre Dawkins	10	0-3	0-0	1	1	0	3	0	0	0
TEAM				2						
Totals	225	20-52	24-34	44	13	7	12	3	2	70

3-Pointers	VT 4 (Hudson 2, Eddie, Finney-Smith)
	DU 6 (Rivers 2, Thronton 2, Curry, Kelly)
Blocks	VT 3 (Raines 2, Finney- Smith)
	DU 3 (Ma. Plumlee 2, Curry)
Steals	VT 4 (Finney-Smith 2, Eddie, Green)
	DU 2 (Curry, Thornton)

Officials	Natili, Ayers, O'Connell
Technicals	
Attendance	9.314

#### Percentages:

Virginia Tech Duke	nia Tech FG%40.9 3				FT%43.8 FT%70.6		
Virginia Tech	24	34	7	_	65		
Duke	26	32	12		70		

# **GAME 30**

#### **CLEMSON 58, VIRGINIA TECH 56**

#### MARCH 1, 2012 • 9 P.M. • CLEMSON, S.C.

Virginia Tech rallied from an eight-point second-half deficit to tie the game on two occasions with under four minutes to play, but the Hokies couldn't get over the hump, falling 58-56 to Clemson in an ACC game played Thursday night at Littlejohn Coliseum.

With the loss, the Hokies fell to 15-15 overall on the season, 4-11 in the ACC. Eight of Tech's 11 ACC losses have been by five points or less.

Clemson, which has won five of its past six ACC games, moved to 16-13 overall, 8-7 in league play. The Tigers avenged a 67-65 loss to the Hokies in Blacksburg on Feb. 4.

Clemson took a 58-56 lead on two free throws by Tanner Smith with 2:45 left in the game. Tech had four chances to tie the game or take the lead, but couldn't convert, coming up empty on its final four possessions of the game.

Clemson's Andre Young was whistled for a push off with 11.7 seconds remaining, giving the Hokies a final opportunity. Following a timeout with 7.5 seconds to go, Tech's **Erick Green** drove the lane and delivered a nice pass to **Cadarian Raines**, who was fouled with 2.2 seconds left.

Raines missed the first attempt, and after a Clemson timeout, he intentionally missed the second one. But Smith got the rebound and held on to the ball as time expired.

Jarell Eddie paced the Hokies with 15 points, hitting 5 of 10 from the floor, including 3 of 6 from beyond the 3-point arc. Raines added 12 points and eight rebounds, and Dorenzo Hudson finished with 11 points.

Green scored just eight points, which snapped his string of double-figure scoring performances at 30 games.

Smith scored 14 points for the Tigers, while Young added 10. Devin Booker scored 11.

#### **VIRGINIA TECH (15-15, 4-11 ACC)**

Player	MP	FG	FT	TR	PF	Α	TO	Blk	Stl	TP	
Dorenzo Hudson, g	35	4-7	0-0	5	1	1	2	0	0	11	
Erick Green, g	35	3-11	0-0	4	0	3	0	0	1	8	
Jarell Eddie, g	31	5-10	2-2	4	4	2	5	0	0	15	
Cadarian Raines, f	32	6-12	0-3	8	2	0	1	0	0	12	
Dorian Finney-Smith,	f 24	1-4	2-4	5	4	1	1	0	0	4	
Robert Brown	19	1-2	2-2	1	2	3	3	0	2	4	
Marquis Rankin	14	0-1	0-0	0	2	1	2	0	2	0	
C.J. Barksdale	10	1-2	0-0	0	2	0	0	1	0	2	
TEAM				3							
Totals	200	21-49	6-11	30	17	11	14	1	5	56	

# CLEMSON (16-13, 8-7 ACC) Player MP FG FT TR PF A TO BIk Sti TP

Tanner Smith, g	33	5-10	4-5	6	1	4	2	0	2	14	
Andre Young, g	33	4-9	2-4	1	1	2	2	0	2	10	
Bryan Narcisse, f	12	0-2	0-0	1	1	2	1	0	2	0	
Milton Jennings, f	35	2-9	2-5	12	3	2	2	0	1	6	
Catalin Baciu, c	13	3-5	2-5	3	3	0	0	2	1	8	
T.J. Sapp	6	0-0	0-0	0	0	0	0	0	0	0	
Rod Hall	13	1-2	0-0	1	1	0	1	0	1	2	
Devin Coleman	18	3-6	0-0	4	1	0	1	0	3	6	
Bernard Sullivan	3	0-0	0-0	0	0	0	0	0	0	0	
Devin Booker	27	4-5	3-4	4	2	3	3	0	1	11	
K.J. McDaniels	7	0-2	1-2	3	0	0	0	0	0	1	
TEAM				1							
Totals	200	22-50	14-25	36	13	13	12	2	13	58	
3-Pointers	3-PointersVT 8 (Eddie 3, Hudson 3, Green 2)										
Blocks											
StealsVT 5 (Brown 2, Rankin 2, Green)											

Officials	Luckie, Burr, Kelly
	CU - 1 (Śmith)
Attendance	8,735

..CU 13 (Coleman 3, Narcisse 2, Smith 2, Young 2,

.Baciu, Booker, Hall, Jennings)

# Percentages: Virginia Tech FG%....42.9 3FG%....50.0 FT%....54.5 Clemson FG%....44.0 3FG%....00.0 FT%....56.0 Virginia Tech 31 25 — 56 Clemson 33 25 — 58

# THE STAT CREW SYSTEM Virginia Tech Combined Team Statistics (as of Mar 01, 2012) All games

RECORD:	OVERALL	HOME	AWAY	NEUTRAL
ALL GAMES	15-15	11-6	3-8	1-1
CONFERENCE	4-11	3-4	1-7	0-0
NON-CONFERENCE	11-4	8-2	2-1	1-1

					Total		3-Poir	nt	F-Thro	w		Rebou	ınds									
##	Player	gp-gs	min	avg	fg-fga	fg%	3fg-fga	3fg%	ft-fta	ft%	off	def	tot	avg	pf	dq	а	to	blk	stl	pts	avg
11	Erick Green	28-27	966	34.5	156-348	.448	39-101	.386	80-100	.800	18	75	93	3.3	49	0	77	44	4	40	431	15.4
05	Dorenzo Hudson	30-23	868	28.9	107-265	.404	32-93	.344	83-100	.830	24	59	83	2.8	41	0	50	59	3	22	329	11.0
31	Jarell Eddie	30-29	841	28.0	89-205	.434	51-113	.451	55-64	.859	17	140	157	5.2	93	3	44	45	14	16	284	9.5
14	Victor Davila	25-25	572	22.9	74-130	.569	0-0	.000	40-62	.645	36	70	106	4.2	66	2	16	36	15	10	188	7.5
01	Robert Brown	30-4	660	22.0	71-199	.357	32-101	.317	26-42	.619	11	45	56	1.9	57	0	58	42	10	23	200	6.7
15	Dorian Finney-Smith	30-28	855	28.5	59-182	.324	21-62	.339	41-70	.586	78	126	204	6.8	82	2	56	55	23	21	180	6.0
04	Cadarian Raines	30-6	528	17.6	72-139	.518	0-0	.000	21-41	.512	55	61	116	3.9	73	3	13	24	24	20	165	5.5
21	Tyrone Garland	8-1	86	10.8	13-26	.500	2-9	.222	9-12	.750	3	1	4	0.5	8	0	10	10	0	3	37	4.6
42	C.J. Barksdale	29-1	340	11.7	30-66	.455	0-0	.000	27-35	.771	37	42	79	2.7	27	0	9	12	6	8	87	3.0
10	Marquis Rankin	22-6	302	13.7	21-62	.339	9-23	.391	8-13	.615	6	18	24	1.1	30	1	24	22	3	10	59	2.7
25	Will Johnston	4-0	8	2.0	1-3	.333	1-3	.333	0-0	.000	0	0	0	0.0	0	0	0	0	0	0	3	0.8
24	Joey Racer	5-0	14	2.8	1-6	.167	0-2	.000	0-0	.000	2	2	4	8.0	1	0	0	4	0	0	2	0.4
02	Joey van Zegeren	3-0	10	3.3	0-0	.000	0-0	.000	0-0	.000	0	0	0	0.0	2	0	0	0	1	0	0	0.0
	Team										45	46	91					10				
	Total	30	6050		694-1631	.426	187-507	.369	390-539	.724	332	685	1017	33.9	529	11	357	363	103	173	1965	65.5
	Opponents	30	6050		667-1608	.415	139-495	.281	391-567	.690	349	670	1019	34.0	495	-	309	377	122	157	1864	62.1

SCORING 1965 1864 11/12/11 EAST TENNESSEE STATE W 64-53	7189
Points per game 65.5 62.1 11/14/11 MONMOUTH w 91-46	3052
Scoring margin +3.4 - 11/15/11 FLORIDA INTERNATIONAL W 78-63	3148
FIELD GOALS-ATT 694-1631 667-1608 11/23/11 vs Syracuse L 58-69	8293
Field goal pct .426 .415 .11-25-11 vs Oklahoma State w 59-57	8477
3 POINT FG-ATT 187-507 139-495 11/27/11 ST. BONAVENTURE w 73-64	8710
3-point FG pct .369 .281 11/30/11 at Minnesota L 55-58	10487
3-pt FG made per game 6.2 4.6 12/04/11 KANSAS STATE L 61-69	8782
FREE THROWS-ATT 390-539 391-567 12/07/11 at Rhode Island w 78-67	3982
Free throw pct .724 .690 12/11/11 NORFOLK STATE w 73-60	8869
F-Throws made per game 13.0 13.0 12/17/11 CAMPBELL w 85-60	8854
REBOUNDS 1017 1019 12/19/11 NORTH FLORIDA W 84-55	8818
Rebounds per game 33.9 34.0 12/22/11 EASTERN MICHIGAN w 71-50	9563
Rebounding margin -0.1 - 12-31-11 at Oklahoma State w 67-61	12500
ASSISTS 357 309 * 01/07/12 at Wake Forest L 55-58	10037
Assists per game 11.9 10.3 + 01/10/12 FLORIDA STATE L 59-63	7256
TURNOVERS 363 377 * 1-14-12 at Boston College L 59-61	5038
Turnovers per game 12.1 12.6 * 01/19/12 NORTH CAROLINA L 68-82	9847
Turnover margin +0.5 - * 01/22/12 at Virginia w 47-45	14021
Assist/turnover ratio 1.0 0.8 01/25/12 BYU L 68-70	9231
STEALS 173 157 * 01/28/12 at Maryland L 69-73	16976
Steals per game 5.8 5.2 * 02/02/12 DUKE L 60-75	9847
BLOCKS 103 122 * 02/04/12 CLEMSON W 67-65	9426
Blocks per game 3.4 4.1 * 02-09-12 at Miami L 49-65	4292
ATTENDANCE 141266 122275 * 02/12/12 BOSTON COLLEGE W 66-65	9171
Home games-Avg/Game 17-8310 11-9591 * 02/16/12 at Florida State L 47-48	10123
Neutral site-Avg/Game - 2-8385 + 02/18/12 GEORGIA TECH Wot 74-73	9847
* 02/21/12 VIRGINIA L 59-61	9656
Score by Periods 1st 2nd OT Totals * 02-25-12 at Duke Lot 65-70	9314
Virginia Tech 873 1076 16 1965 * 3/1/12 at Clemson L 56-58	8735

Score by Periods	1st	2nd	ОТ	Totals
Virginia Tech	873	1076	16	1965
Opponents	819	1025	20	1864

<sup>\* -</sup> Conference game

# THE STAT CREW SYSTEM Virginia Tech Combined Team Statistics (as of Mar 01, 2012) Conference games

RECORD:	OVERALL	HOME	AWAY	NEUTRAL
ALL GAMES	4-11	3-4	1-7	0-0
CONFERENCE	4-11	3-4	1-7	0-0
NON-CONFERENCE	0-0	0-0	0-0	0-0

					Total		3-Poi	nt	F-Thro	w		Rebou	nds									
##	Player	gp-gs	min	avg	fg-fga	fg%	3fg-fga	3fg%	ft-fta	ft%	off	def	tot	avg	pf	dq	а	to	blk	stl	pts	avg
11	Erick Green	14-14	511	36.5	82-197	.416	20-53	.377	35-47	.745	7	39	46	3.3	27	0	34	18	2	20	219	15.6
05	Dorenzo Hudson	15-9	424	28.3	50-128	.391	18-45	.400	32-42	.762	11	29	40	2.7	20	0	24	29	1	11	150	10.0
31	Jarell Eddie	15-14	453	30.2	42-109	.385	27-66	.409	27-31	.871	10	61	71	4.7	47	3	22	27	8	7	138	9.2
14	Victor Davila	10-10	251	25.1	31-51	.608	0-0	.000	16-22	.727	22	32	54	5.4	25	0	7	14	4	2	78	7.8
04	Cadarian Raines	15-6	296	19.7	39-80	.488	0-0	.000	10-21	.476	26	24	50	3.3	35	1	4	9	9	7	88	5.9
15	Dorian Finney-Smith	15-13	402	26.8	27-83	.325	9-31	.290	11-22	.500	30	55	85	5.7	36	1	17	23	9	11	74	4.9
01	Robert Brown	15-3	330	22.0	27-88	.307	12-41	.293	6-12	.500	5	19	24	1.6	28	0	26	23	4	12	72	4.8
10	Marquis Rankin	15-5	223	14.9	16-49	.327	7-18	.389	8-11	.727	4	16	20	1.3	25	1	14	17	2	7	47	3.1
42	C.J. Barksdale	14-1	160	11.4	12-33	.364	0-0	.000	10-14	.714	13	15	28	2.0	14	0	3	2	1	4	34	2.4
25	Will Johnston	1-0	0	0.0	0-0	.000	0-0	.000	0-0	.000	0	0	0	0.0	0	0	0	0	0	0	0	0.0
	Team										21	17	38					4				
	Total	15	3050		326-818	.399	93-254	.366	155-222	.698	149	307	456	30.4	257	6	151	166	40	81	900	60.0
	Opponents	15	3050		342-770	.444	80-247	.324	198-285	.695	167	367	534	35.6	226	-	156	197	68	74	962	64.1

TEAM STATISTICS	VT	OPP
SCORING	900	962
Points per game	60.0	64.1
Scoring margin	-4.1	-
FIELD GOALS-ATT	326-818	342-770
Field goal pct	.399	.444
3 POINT FG-ATT	93-254	80-247
3-point FG pct	.366	.324
3-pt FG made per game	6.2	5.3
FREE THROWS-ATT	155-222	198-285
Free throw pct	.698	.695
F-Throws made per game	10.3	13.2
REBOUNDS	456	534
Rebounds per game	30.4	35.6
Rebounding margin	-5.2	-
ASSISTS	151	156
Assists per game	10.1	10.4
TURNOVERS	166	197
Turnovers per game	11.1	13.1
Turnover margin	+2.1	-
Assist/turnover ratio	0.9	0.8
STEALS	81	74
Steals per game	5.4	4.9
BLOCKS	40	68
Blocks per game	2.7	4.5
ATTENDANCE	65050	78536
Home games-Avg/Game	7-9293	8-9817
Neutral site-Avg/Game	-	0-0

Score by Periods	1st	2nd	OT	Totals
Virginia Tech	413	471	16	900
Opponents	448	494	20	962

	Date	Opponent		Score	Att.
*	01/07/12	at Wake Forest	L	55-58	10037
*	01/10/12	FLORIDA STATE	L	59-63	7256
*	1-14-12	at Boston College	L	59-61	5038
*	01/19/12	NORTH CAROLINA	L	68-82	9847
*	01/22/12	at Virginia	W	47-45	14021
*	01/28/12	at Maryland	L	69-73	16976
*	02/02/12	DUKE	L	60-75	9847
*	02/04/12	CLEMSON	W	67-65	9426
*	02-09-12	at Miami	L	49-65	4292
*	02/12/12	BOSTON COLLEGE	W	66-65	9171
*	02/16/12	at Florida State	L	47-48	10123
*	02/18/12	GEORGIA TECH	Wot	74-73	9847
*	02/21/12	VIRGINIA	L	59-61	9656
*	02-25-12	at Duke	Lot	65-70	9314
*	3/1/12	at Clemson	L	56-58	8735

<sup>\* -</sup> Conference game

THE STAT CREW SYSTEM
Virginia Tech Team Game-by-Game Comparison (as of Mar 01, 2012)
All games

Opponent	1st	2nd	Score	Mar	Total FG	FG Pct	3-Pointers	3FG Pct	Free Throws	FT Pct	Rebo	unds	Assist	T/Over	Block	Steal	Fouls
EAST TENNESSEE STATE	24/21	40/32	64-53	+11	19-48/19-64	.396/.297	5-18/2-17	.278/.118	21-30/13-22	.700/.591	42/39	+3	13/4	15/13	9/1	7/5	19/19
MONMOUTH	42/24	49/22	91-46	+45	30-48/15-56	.625/.268	10-15/1-17	.667/.059	21-35/15-29	.600/.517	40/35	+5	20/4	14/15	6/0	8/3	24/23
FLORIDA INTERNATIONAL	33/26	45/37	78-63	+15	28-54/20-57	.519/.351	7-19/4-16	.368/.250	15-19/19-23	.789/.826	35/29	+6	20/9	16/11	5/3	3/7	22/21
Syracuse	29/27	29/42	58-69	(11)	20-47/28-58	.426/.483	8-19/7-15	.421/.467	10-12/6-8	.833/.750	27/32	(5)	15/17	16/9	3/6	5/8	15/14
Oklahoma State	32/23	27/34	59-57	+2	18-57/20-49	.316/.408	4-16/3-17	.250/.176	19-30/14-21	.633/.667	46/35	+11	7/9	11/11	4/5	6/3	20/25
ST. BONAVENTURE	25/21	48/43	73-64	+9	23-47/24-63	.489/.381	7-15/5-16	.467/.313	20-25/11-13	.800/.846	28/36	(8)	13/14	10/13	6/1	6/3	17/20
Minnesota	28/25	27/33	55-58	(3)	20-53/24-48	.377/.500	8-17/2-13	.471/.154	7-7/8-15	1000/.533	32/30	+2	12/17	12/9	3/5	6/9	17/12
KANSAS STATE	28/22	33/47	61-69	(8)	22-65/23-55	.338/.418	3-18/3-13	.167/.231	14-21/20-33	.667/.606	45/42	+3	6/10	13/12	5/6	6/8	27/18
Rhode Island	28/27	50/40	78-67	+11	30-55/22-55	.545/.400	7-16/2-11	.438/.182	11-13/21-24	.846/.875	33/29	+4	17/10	14/11	5/4	9/5	20/12
NORFOLK STATE	39/34	34/26	73-60	+13	25-59/22-45	.424/.489	7-15/5-14	.467/.357	16-20/11-17	.800/.647	36/28	+8	10/10	9/13	3/7	5/3	16/18
CAMPBELL	32/29	53/31	85-60	+25	29-53/26-59	.547/.441	5-12/1-12	.417/.083	22-27/7-14	.815/.500	27/33	(6)	17/10	9/15	3/3	7/5	16/19
NORTH FLORIDA	40/31	44/24	84-55	+29	32-59/21-51	.542/.412	7-17/5-16	.412/.313	13-16/8-15	.813/.533	37/25	+12	19/9	12/16	5/2	11/4	15/13
EASTERN MICHIGAN	27/9	44/41	71-50	+21	24-53/16-57	.453/.281	7-22/6-25	.318/.240	16-22/12-13	.727/.923	43/31	+12	17/7	15/13	2/4	7/7	11/19
Oklahoma State	28/23	39/38	67-61	+6	24-59/23-55	.407/.418	4-16/8-22	.250/.364	15-17/7-11	.882/.636	47/24	+23	6/9	16/12	2/3	3/6	14/17
Wake Forest	24/32	31/26	55-58	(3)	23-58/20-52	.397/.385	6-22/8-18	.273/.444	3-6/10-13	.500/.769	31/42	(11)	10/13	10/16	4/6	7/3	14/12
FLORIDA STATE	21/30	38/33	59-63	(4)	18-59/21-51	.305/.412	2-12/4-13	.167/.308	21-24/17-22	.875/.773	34/38	(4)	6/8	12/19	4/15	5/5	20/25
Boston College	27/29	32/32	59-61	(2)	17-47/19-42	.362/.452	4-14/4-12	.286/.333	21-28/19-28	.750/.679	30/28	+2	6/7	17/19	2/2	7/7	23/19
NORTH CAROLINA	39/34	29/48	68-82	(14)	25-68/30-66	.368/.455	13-31/4-14	.419/.286	5-6/18-21	.833/.857	28/51	(23)	14/12	8/14	3/9	6/4	17/11
Virginia	23/19	24/26	47-45	+2	19-42/15-46	.452/.326	5-13/1-14	.385/.071	4-7/14-22	.571/.636	27/34	(7)	10/4	13/12	2/1	5/5	19/13
BYU	25/29	43/41	68-70	(2)	24-56/22-66	.429/.333	5-18/5-24	.278/.208	15-23/21-24	.652/.875	43/37	+6	14/14	15/7	2/4	3/7	19/19
Maryland	19/32	50/41	69-73	(4)	24-61/22-47	.393/.468	6-16/7-17	.375/.412	15-20/22-32	.750/.688	32/37	(5)	14/7	10/16	2/2	4/4	22/19
DUKE	28/38	32/37	60-75	(15)	23-52/27-57	.442/.474	3-13/8-18	.231/.444	11-14/13-16	.786/.813	29/33	(4)	5/12	13/7	4/2	3/5	16/17
CLEMSON	42/28	25/37	67-65	+2	24-58/25-66	.414/.379	6-20/2-17	.300/.118	13-15/13-19	.867/.684	34/43	(9)	12/9	9/10	4/6	4/2	19/15
Miami	22/30	27/35	49-65	(16)	19-54/24-58	.352/.414	5-15/7-20	.333/.350	6-9/10-15	.667/.667	40/32	+8	10/13	17/9	3/7	6/6	13/7
BOSTON COLLEGE	27/29	39/36	66-65	+1	27-60/24-43	.450/.558	6-15/9-22	.400/.409	6-10/8-9	.600/.889	33/19	+14	11/13	10/10	2/4	5/6	12/10
Florida State	23/25	24/23	47-48	(1)	17-52/20-50	.327/.400	6-18/7-20	.333/.350	7-16/1-8	.438/.125	31/41	(10)	9/10	7/15	3/6	9/2	13/19
GEORGIA TECH	28/31	37/34	74-73	+1	24-52/28-48	.462/.583	11-20/7-13	.550/.538	15-19/10-11	.789/.909	18/32	(14)	14/14	5/14	2/1	7/2	12/14
VIRGINIA	35/32	24/29	59-61	(2)	18-40/25-42	.450/.595	8-16/6-15	.500/.400	15-21/5-10	.714/.500	21/24	(3)	8/14	11/12	1/2	4/8	15/19
Duke	24/26	34/32	65-70	(5)	27-66/20-52	.409/.385	4-13/6-24	.308/.250	7-16/24-34	.438/.706	38/44	(6)	11/7	10/12	3/3	4/2	25/13
Clemson	31/33	25/25	56-58	(2)	21-49/22-50	.429/.440	8-16/0-10	.500/.000	6-11/14-25	.545/.560	30/36	(6)	11/13	14/12	1/2	5/13	17/13

Note: Game totals are displayed in the format TEAM/OPPONENT for each category

### THE STAT CREW SYSTEM Virginia Tech Points-Rebounds-Assists (as of Mar 01, 2012) All games

				01	02	04	05	10	11	14
Opponent	Date	Score		BROWN,ROBE	ZEGEREN,JO	RAINES,CAD	HUDSON,DOR	RANKIN,MAR	GREEN,ERIC	DAVILA,VIC
EAST TENNESSEE STATE	11/12/11	64-53	W	12-3-0	0-0-0	0-2-0	9-2-1	DNP	DNP	7-6-3
MONMOUTH	11/14/11	91-46	W	19-1-3	0-0-0	5-6-2	18-4-3	DNP	11-2-5	6-5-0
FLORIDA INTERNATIONAL	11/15/11	78-63	W	2-2-3	0-0-0	2-1-1	31-5-2	DNP	12-2-0	11-7-2
vs Syracuse	11/23/11	58-69	L	3-1-3	DNP	3-1-0	13-2-2	DNP	14-5-2	6-2-0
vs Oklahoma State	11-25-11	59-57	W	8-1-1	DNP	3-9-1	7-3-1	DNP	18-1-1	2-5-1
ST. BONAVENTURE	11/27/11	73-64	W	5-2-4	DNP	6-4-0	8-3-1	DNP	19-3-4	13-2-0
at Minnesota	11/30/11	55-58	L	13-1-3	DNP	0-1-0	0-3-3	DNP	25-4-4	10-7-0
KANSAS STATE	12/04/11	61-69	L	15-3-1	DNP	6-5-0	7-4-0	2-1-1	14-7-3	1-1-0
at Rhode Island	12/07/11	78-67	W	2-1-3	DNP	12-4-1	8-3-4	0-0-1	24-2-1	0-1-0
NORFOLK STATE	12/11/11	73-60	W	5-5-1	DNP	10-7-2	7-2-1	0-1-2	12-4-1	6-0-0
CAMPBELL	12/17/11	85-60	W	5-1-3	DNP	5-3-1	15-1-3	4-0-1	12-2-6	15-3-0
NORTH FLORIDA	12/19/11	84-55	W	14-3-1	DNP	4-11-0	16-3-1	0-2-4	12-1-8	8-2-1
EASTERN MICHIGAN	12/22/11	71-50	W	9-0-0	DNP	10-4-1	8-2-3	6-0-1	12-3-4	5-4-1
at Oklahoma State	12-31-11	67-61	W	8-4-1	DNP	4-4-0	18-5-0	0-0-0	16-7-3	8-3-1
at Wake Forest	01/07/12	55-58	L	6-0-1	DNP	0-2-0	8-2-3	2-1-0	19-7-6	8-7-0
FLORIDA STATE	01/10/12	59-63	L	0-1-0	DNP	4-4-0	8-5-1	2-0-0	21-2-0	0-1-0
at Boston College	1-14-12	59-61	L	7-0-0	DNP	7-2-0	13-3-2	4-4-3	DNP	14-4-0
NORTH CAROLINA	01/19/12	68-82	L	12-1-3	DNP	2-2-0	16-1-0	2-2-3	17-3-5	2-8-0
at Virginia	01/22/12	47-45	W	4-1-5	DNP	2-2-0	12-1-0	2-1-0	15-2-2	2-5-1
BYU	01/25/12	68-70	L	8-4-5	DNP	7-4-0	14-1-1	DNP	11-4-1	12-4-0
at Maryland	01/28/12	69-73	L	5-3-3	DNP	4-5-0	14-3-1	2-1-2	18-2-4	14-8-2
DUKE	02/02/12	60-75	L	3-0-1	DNP	4-1-0	6-1-0	8-2-0	17-7-1	16-7-2
CLEMSON	02/04/12	67-65	W	2-1-3	DNP	8-4-0	6-3-2	8-1-1	10-2-2	6-4-0
at Miami	02-09-12	49-65	L	3-3-1	DNP	2-1-1	8-1-5	3-4-0	17-5-0	6-6-1
BOSTON COLLEGE	02/12/12	66-65	W	8-6-2 2-3-1	DNP DNP	4-4-0 4-6-1	11-1-2	0-2-1 0-1-1	10-1-2 18-4-3	10-4-1 DNP
at Florida State	02/16/12 02/18/12	47-48 74-73	L	10-2-1	DNP	13-2-2	7-4-2 5-1-2	6-0-1	14-3-4	DNP
GEORGIA TECH VIRGINIA	02/10/12	59-61	W	4-0-2	DNP	6-2-0	9-4-2	8-1-1	19-2-0	DNP
at Duke	02-25-12	65-70	L	2-2-0	DNP	16-5-0	16-5-1	0-0-0	16-2-2	DNP
at Clemson	3/1/12	56-58	L	4-1-3	DNP	12-8-0	11-5-1	0-0-0	8-4-3	DNP
at oldfillion	0/1/12	00 00	_							DIVI
0	D-4-	0		15	21	24	25	31	42 DADKODALE	
Opponent	Date	Score		FINNEY-SMI	GARLAND,TY	RACER, JOEY	JOHNSTON,W	EDDIE,JARE	BARKSDALE,	
EAST TENNESSEE STATE		64-53	W	10-16-5	13-0-3	DNP	DNP	8-2-1	5-7-0	
MONMOUTH	11/14/11	91-46	W	1-7-3	18-2-1	0-0-0	DNP	13-3-2	0-6-1	
FLORIDA INTERNATIONAL		78-63	W	14-10-5	2-0-5 0-0-0	2-1-0 DNP	DNP DNP	0-5-2 17-4-5	2-0-0 0-1-0	
vs Syracuse	11/23/11	58-69	L	2-7-3 10-14-1	0-0-0 4-2-0	DNP	DNP	4-7-1	0-1-0 3-1-0	
vs Oklahoma State ST. BONAVENTURE	11-25-11 11/27/11	59-57 73-64	W	11-8-3	0-0-0	DNP	DNP	11-4-1	0-2-0	
at Minnesota	11/27/11	55-58	VV L	3-6-1	0-0-0	DNP	DNP	4-3-0	0-2-0	
KANSAS STATE	12/04/11	61-69	L	6-7-1	DNP	DNP	DNP	4-5-0 4-5-0	6-4-0	
at Rhode Island	12/04/11	78-67	W	11-6-3	0-0-0	DNP	DNP	4-5-0 15-6-2	6-7-2	
NORFOLK STATE	12/11/11	73-60	W	6-5-2	DNP	DNP	DNP	24-7-1	3-3-0	
CAMPBELL	12/17/11	85-60	W	10-4-2	DNP	0-1-0	0-0-0	11-8-1	8-2-0	
NORTH FLORIDA	12/17/11	84-55	W	14-7-4	DNP	0-0-0	0-0-0	8-4-0	8-2-0	
EASTERN MICHIGAN	12/22/11	71-50	W	6-8-4	DNP	0-2-0	3-0-0	6-7-1	6-10-2	
at Oklahoma State	12-31-11	67-61	W	2-10-1	DNP	DNP	DNP	9-7-0	2-3-0	
at Wake Forest	01/07/12	55-58	L	0-7-0	DNP	DNP	DNP	12-3-0	0-1-0	
FLORIDA STATE	01/10/12	59-63	L	9-10-3	DNP	DNP	DNP	8-3-1	7-3-1	
at Boston College	1-14-12	59-61	L	0-8-1	DNP	DNP	DNP	8-4-0	6-4-0	
NORTH CAROLINA	01/19/12	68-82	L	2-1-0	DNP	DNP	DNP	15-6-2	0-1-1	
at Virginia	01/22/12	47-45	W	0-1-0	DNP	DNP	0-0-0	8-10-2	2-2-0	
BYU	01/25/12	68-70	L	0-4-1	DNP	DNP	DNP	12-14-5	4-3-1	
at Maryland	01/28/12	69-73	L	1-5-1	DNP	DNP	DNP	11-3-1	0-1-0	
DUKE	02/02/12	60-75	L	0-2-0	DNP	DNP	DNP	6-3-1	0-3-0	
CLEMSON	02/04/12	67-65	W	12-8-1	DNP	DNP	DNP	15-6-3	0-1-0	
at Miami	02-09-12	49-65	L	4-8-1	DNP	DNP	DNP	6-7-1	0-2-0	
BOSTON COLLEGE	02/12/12	66-65	W	17-8-2	DNP	DNP	DNP	3-1-0	3-3-1	

DNP DNP DNP

DNP

DNP

DNP

DNP

DNP

DNP

DNP

DNP

DNP

DNP

DNP

DNP

11-7-0 12-1-4

3-4-0 5-9-5

15-4-2

DNP

8-4-0

2-1-0 4-2-0

2-0-0

W

L

W

L

L

5-4-1 6-2-0

8-4-3

6-12-3

4-5-1

66-65 47-48 74-73

59-61 65-70

56-58

02/16/12

02/18/12

02/21/12 02-25-12

3/1/12

at Florida State

**GEORGIA TECH** 

**VIRGINIA** 

at Clemson

at Duke