



## Hokies travel to Durham to face *No. 5/4 Duke in Cameron Indoor Stadium*



#### Sat., Feb. 25, 2012 • Noon Cameron Indoor Stadium (9,314), Durham, N.C.

Series vs. DU: DU, 38-8 Series Streak: Duke, two Last Meeting vs. the Blue Devils: DU, 75-60, 2-2-12, Cassell Coliseum Live Stats: goduke.com Radio: Virginia Tech IMG Sports Network TV: The ACC Network

## NOTING THE HOKIES

#### About Today's Game

Virginia Tech is 15-13 on the season and 4-9 in ACC play. Duke is 24-4 overall and 11-2 in ACC action. The Blue Devils are ranked fifth in the AP poll and fourth in the coaches poll.

#### The Loss to #25 Virginia

The Hokies lost close one, this time to #25 Virginia, 61-59, in Cassell Coliseum on Tuesday night. Tech had a final possession, but UVa forced a turnover in the final seconds to pull out the win. Erick Green was the only Tech player in double figures, with 19 points.

#### Greenberg Part of Infiniti Coaches' Charity Challenge

Seth Greenberg is one of 48 coaches participating in the Infiniti Coaches' Charity Challenge. Greenberg's selected charity is the American Heart Association. www.ESPN.com/Infiniti.

#### **Green Notes**

Erick Green's streak of 29 straight games with double-figures scoring is currently the longest among ACC players.

Green's 24 points off the bench in the win at Rhode Island is the second-most points by an ACC substitute this season. Robert Brown's 19 points off the bench against Monmouth is tops among ACC freshmen.

#### **Injury Notes**

Victor Davila (left groin) has missed the last three Virginia Tech games. He is a game-time decision for today's contest.

#### **Greenberg Facts**

Seth Greenberg is 169-119 (.587) at Virginia Tech and 382-289 (.569) in his 22nd season as a collegiate head coach. Greenberg is 111-37 (.750) as a head coach in Cassell Coliseum.

#### **Interesting Side Notes**

Of Virginia Tech's 11 active scholarship players, only three had seen meaningful action in previous seasons and five players are true freshmen.

Today is the Hokies' seven game of the season against a nationally-ranked team. That is one short of the school record of eight games set in the 2008-09 season.

Ten of the Hokies' 13 ACC games this season have been decided by five points or fewer.

#### Hokies' Active Roster

No.	Name	POS	нт	wт	CL	HOMETOWN
1	Robert Brown	G	6-5	190	Fr.	Clermont, Fla.
2	Joey van Zegeren	F	6-10	206	Fr.	Hoogeveen, The Netherlands
4	Cadarian Raines	F	6-9	238	r-So.	Petersburg, Va.
5	Dorenzo Hudson	G	6-5	220	r-Sr.	Charlotte, N.C.
10	Marquis Rankin	G	6-1	165	Fr.	Charlotte, N.C.
11	Erick Green	G	6-3	185	Jr.	Winchester, Va.
14	Victor Davila	F	6-8	242	Sr.	Canovanas, P.R.
15	Dorian Finney-Smith	F	6-8	192	Fr.	Portsmouth, Va.
24	Joey Racer	G	6-1	165	Sr.	Berryville, Va.
25	Will Johnston	G	6-3	185	Fr.	Midlothian, Va.
31	Jarell Eddie	G/F	6-7	218	So.	Charlotte, N.C.
42	C.J. Barksdale	F	6-8	232	Fr.	Danville, Va.

## Game 29 **Virginia Tech** VS.

## **#5/4 Duke**

### 2011-12 Schedule & Results

(15-13, 4-9 ACC)

Date O	pponent		
11/12	ETSU (ESPN3)	W	64-53
NIT Sea	ason Tip-Off – Blacksburg, Va		
11/14	MONMOUTH# (ESPN3)	W	91-46
11/15	FIU# (ESPNU)	W	78-63
	THOM NOW ANY		
	ason Tip-Off – New York, N.Y.		50.00
11/23	#5/5 Syracuse^ (ESPN2) Oklahoma State^ (ESPN)	L W	58-69
11/25	Oklanoma Stater (ESPN)	VV	59-57
11/27	ST. BONAVENTURE (ESPN3)	W	73-64
Big Ter	ACC Challenge		
11/30	at Minnesota% (ESPN2)	L	55-58
12/4	KANSAS STATE (ESPNU)	L	61-69
12/7	at Rhode Island (Cox HD)	W	78-67
12/11	NORFOLK STATE (ESPN3)	W	73-60
12/17	CAMPBELL (ESPN3)	W	85-60
12/19	NORTH FLORIDA (ACC.com)	W	84-55
12/22	EASTERN MICHIGAN (ESPN3)	W	71-50
12/31	at Oklahoma State (ESPN2)	W	67-61
1/7	at Wake Forest* (ACCN\$)	L	55-58
1/10	FLORIDA STATE* (ESPNU)	L	59-63
1/14	at Boston College* (RSN\$)	L	59-61
1/19	#8/8 UNC* (ESPN\$)	L	68-82
1/22	at #15/17 Virginia* (ESPNU)	W	47-45
1/25	BYU (ESPN3)	L	68-70
1/28	at Maryland* (ACCN\$)	L	69-73
2/2	#7/5 DUKE* (ESPN\$)	L	60-75
2/4	CLEMSON* (RSN\$)	W	67-65
2/9	at Miami* (ESPN2\$)	L	49-65
2/12	BOSTON COLLEGE* (ESPNU)	W	66-65
2/16	at #20/21 Florida St.* (ESPN2\$)	L	47-48
2/18	GEORGIA TECH* (RSN\$)	W (OT)	74-73
2/21	#25/arv VIRGINIA* (ESPNU)	L	59-61
2/25	at #5/4 Duke*	12 p.m.	ACCN/\$
3/ 1	at Clemson*	9 p.m.	ACCN/\$
3/4	NC STATE*	6 p.m.	ESPNU
3/ 8-	ACC Tournament	ACCN/ESP	N/2/ESPNU

- 3/ 8- ACC Tournament
- 3/11 (Philips Arena, Atlanta, Ga.)
- \* Atlantic Coast Conference Games
- # NIT Season Tip-Off, Blacksburg, Va.
- ^ NIT Season Tip-Off, New York, N.Y.
- % Big Ten/ACC Challenge, Minneapolis, Minn.
- \$ Also shown on ESPN3

All times are EST and are subject to change

#### Television The ACC Network Tim Brant & Cory Alexander



Radio

Virginia Tech IMG Sports Network Bill Roth & Mike Burnop

#### Follow us on twitter

@VT\_MBBall Virginia Tech Athletics Communications Primary Contact Bill Dyer - Associate Director wdyer@vt.edu (o) - 540-231-8853 (c) - 540-998-5906 Secondary Contact Rachel Perreault - Communications Assistant rachelp5@vt.edu (o) - 540-231-2228



#### Last Time Out: #25 UVa 61, VT 59

The Hokies lost another close one on Tuesday night ... Tech lost to #25 Virginia, 61-59, in Cassell Coliseum .... Tech cut an eight-point UVA lead to two points in the last three minutes of the game, but could not get off a shot in the final seconds and fell to the Cavaliers ... Erick Green was the only Hokie in double-figures, with 19 points.

#### The Series vs. Duke

The Blue Devils hold a 38-8 advantage against Virginia Tech in the all-time series ... Duke won the last two meetings, most recently a 75-60 win in Cassell Coliseum on Feb. 2 ... Tech is 1-17 in road games against Duke ... Tech is 3-8 against Duke in ACC regular season games and 3-9 against Duke since joining the ACC ... Tech is 5-21 against Duke in all conference games, including games played when both teams were members of the Southern Conference.

#### Green Extends His Streak

With his 19 points in the loss to #25 Virginia, Erick Green currently has scored in double-figures in all 26 games that he has played this season and in 29 consecutive games over the last two seasons ... That is

the longest active streak of double-figure games among ACC players ... Green missed the season-opening win over ETSU this year with a strained achilles tendon and did not play at Boston College due to a knee injury ... The last Hokie to record at least 29 consecutive double figure



Erick Green

scoring games was Malcolm Delaney, who recorded 32 consecutive games in double figures, beginning with 15 points in the win over Miami in the 2008 ACC Tournament in Charlotte and ending the next year on with eight points at Duke on Feb. 8, 2009.

#### **More Points on Green**

In the loss at Miami, Erick Green scored his 800th career point ... Green only scored 88 points as a freshman, but is quickly approaching the 1,000 career-point mark ... He currently has 865 career points.

#### **More Better**

Today marks the Hokies' seventh game of the season against a nationally-ranked team ... Tech played just four ranked teams last season ... The last time Tech played more than seven ranked teams in a season was the 2008-09 season, when the Hokies played a school record eight ranked teams.

#### Hokies vs. Ranked Teams

With the loss to #25 Virginia, the Hokies are 12-36 against nationally ranked teams since joining the ACC for the 2004-05 season and 13-40 against nationally ranked teams under Seth Greenberg ... Tech is 29-144 all-time against teams ranked in the AP poll and is 1-4 this season against ranked teams ... Tech is 2-10 all-time against teams ranked fifth in AP poll ... Tech is 1-4 against Duke when the Blue Devils have been ranked fifth ... This is the Hokies' second game of the season against a #5 ranked team ... Tech lost to then #5 Syracuse, 69-58, in Madison Square Garden on Nov. 23, 2011 in the semifinals of the NIT Season Tip-Off ... These numbers are only for teams ranked in the AP poll.

#### **Injury Report**

Victor Davila missed the Florida State, Georgia Tech and Virginia games with a strained left groin ... Davila will likely be game-time decisions for the Duke game.

#### Davila Stepping Up

Victor Davila was playing his best basketball at Virginia Tech prior to his injury

... Davila has missed the last three games with a strained left groin ... Prior to his injury, he was 26-of-38 from the field, shooting 68.4 percent from the floor in the previous seven games ... He was averaging 9.4 points and 5.4 rebounds per game (both higher than his season average) ... He had

made 14-of-19 free throw attempts, shooting 73.7 percent from the line ... Davila missed the Florida State, Georgia Tech and Virginia games ... The FSU game snapped Davila's streak of 64 consecutive starts, dating back to his sophomore year.

#### Back-to-Back Ranked Teams

Virginia Tech played #8/8 UNC on Jan. 19 and #15/17 UVa on Jan. 22 ... That was the first time since the 2009-10 season that Tech had played consecutive games against ranked teams ... On Jan. 10, 13 and 16 of 2010, Tech played three straight games against #9 UNC (78-64 road loss), #23 Miami (81-66 home win) and #25 Florida State (63-58 road loss) ... The Hokies will once again play back-to-back games against ranked teams this week, as Tech lost to #25 Virginia on Tuesday night and will play #5 Duke today.

#### **Hokies' All-Time Record**

Virginia Tech is now 1342-1105 all-time in collegiate basketball, good for a .548 winning percentage ... This is the Hokies' 103rd season of men's basketball.

#### **Raines Gives His All**

Cadarian Raines was forced into extra long service in the loss at #20/21 Florida State with the injuries to Victor Davila and C.J. Barksdale ... Raines played 23 minutes in the game, despite missing a large chunk of the second half suffering from cramps ... The cramping was so bad, Raines recieved an IV in the locker room after the game ... The 23 minutes played was the most by Raines in an ACC game ... Raines made two of his three field goal attempts and also pulled down six rebounds in the game ... In the win over Georgia Tech, Raines set new career-highs wth 13 points and 37 minutes played.

#### More Than Ever Before

Cadarian Raines has made four starts and has appeared in 28 games this season

... Those numbers surpass his combined total of 25 games and no career starts in his first two seasons at Virginia Tech ... Raines was bothered by foot problems his first two years at Tech and was forced to redshirt last season after only four games ... He has scored 131 points this season and



**Cadarian Raines** 

has 101 rebounds ... He had 33 points and 39 rebounds total in his first two seasons at Tech ... Jarell Eddie has also surpassed his totals from all of last season.

#### A New Way to Choose

Seth Greenberg told the media following the win over Boston College that he had chosen that game's starting line-up by selecting the five players that had practiced the hardest in the team's final practice before the BC game ... He also stated that that would continue to be the way that he selects future startling line-ups ... He said this is a way to reward players for their efforts in practice.

#### **Hokies in Overtime**

With the win over Georgia Tech, the Hokies are now 57-42 all-time in overtime games ... Virginia Tech is 1-0 this season in overtime games and was 1-2 last season ... Tech is 25-20 in road overtime games, 26-9 in home overtime games and 6-13 on neutral courts ... Tech is 15-7 in all overtime games under Seth **Greenberg** and 11-2 in ACC overtime games ... The last time the Hokies lost a true road overtime game was Feb. 11, 2006, when Tech fell to Virginia, 81-77, in University Hall ... Tech is 5-8 in double overtime games and 1-2 in triple overtime games.



Victor Davila





#### Stingy with the Ball

In the win over Georgia Tech, the Hokies committed just five turnovers in the 45 minutes of action, including just two in the second half and no turnovers in overtime ... The five turnovers are the fewest for the Hokies this season and the fewest since committing five turnovers in the win at lowa on Dec. 1, 2009 ... The last time the Hokies committed fewer than five turnovers in a game was on March 9, 2007, when the Hokies committed a school-record fewest two turnovers in the win over Wake Forest in the guarterfinals of the 2007 ACC Tournament in Tampa, Fla. ... The five turnovers in the Georiga Tech game ties the school record for fewest turnovers in a regular season ACC game, originally set on Jan. 31, 2007, vs. N.C. State in Cassell Coliseum.

#### Thursdays

Feb. 16 marked the third consecutive week that the Hokies have played on a Thursday night, the first time that has happened since joining the ACC in the 2004-05 season ... It is the fourth of five Thursday ACC games this season, the most Thursday games since joining the league.

#### 5-in-12

The Hokies just ended a stretch of fivegames-in-12-days ... Tech is one of five ACC schools that have such a streak of games ... Florida State ended a similar stretch on Saturday and Miami, who the Hokies began the stretch with, also concluded its stretch on Thursday night.

#### Hudson Reaches 1,100 Points

In the Hokies' win at Oklahoma State on New Year's Eve, redshirt senior guard Dorenzo Hudson became the 42nd player in Virginia

Tech history to score 1,000 points in his career ... Hudson hit a three-pointer with 8:34 remaining in the game to give Tech a three-point lead, for his 1,000th point ... Hudson joins former teammates Malcolm Delaney, Jeff Allen, A.D. Vassallo and Deron



Dorenzo Hudson

Washington on the list ... In the win over Clemson, Hudson surpassed 1,100 career points ... Hudson currently has 1,143 career points, 35th on the Virginia Tech all-time scoring list ... He passed Brian Chase into 35th place in the win over Boston College.

#### **Close Games**

The Hokies are 52-52 under **Seth Greenberg** in games that have been decided in overtime or by five-or-fewer points ... Tech is 5-8 in such games this season.

#### **Hokies in NCAA Stats**

In the current NCAA statistics, Virginia Tech is ninth in the nation in three-point field goal percentage defense and is 43rd in free throw percentage. (*As of 2-19-12*).

#### **Brown in a Giving Mood**

In the first 17 games of the season, **Robert Brown** had recorded 28 assists, for an average of 1.6 assists per game ... Since the North Carolina game, Brown has dished out 27 assists in 11 games, for an average of 2.5 assists per game.

#### C.J. Was O.K.

In the win over Boston College, **C.J. Barksdale** earned his first collegiate start, due to his work in practice

the day prior to the game ... Unfortunately, Barksdale was limited to just 12 minutes of action after spraining his left ankle grabbing an offensive rebound ... He returned to the line-up in the overtime win against Georgia Tech, after missing the Florida

State game ... In the Georgia Tech game, Barksdale came off the bench to play 20 minutes, tied for his career-high ... Barksdale also tied a career-high with eight points and he led the Hokies with four rebounds.

#### Win 10

With Virginia Tech's win over Boston College, it marked the ninth straight season that the Hokies have won at least 10 home games ... Tech's longest streak of 10-or-more home victories is 11 consecutive seasons, from 1975-76 through the 1985-86 season.

#### Lots of Youth

Among Virginia Tech's 11 active scholarship players, the Hokies have three seniors, one junior, two sophomores and five freshmen ... The two sophomores had seen a combined 481 minutes of playing time up until this season ... Neither had ever started a game or played many minutes of meaningful ACC action ... Add to the fact that **Dorenzo Hudson** had missed the majority of last season and this team becomes an extremely inexperienced total group ... One senior, **Joey Racer**, was a walk-on that earned a scholarship for the second semester and did not play last season.

#### **Building Makes it Better?**

A case can be made that the Hokies have shown marked improvement in many areas of their game since moving into the Hahn Hurst Basketball practice facility in August 2009 ... One such improvement comes to the forefront ... In the six years before the opening of the practice facility, the Hokies shot a combined 66.2 percent from the free throw line ... Since the opening of the facility, the Hokies are shooting 71.9 percent from the free throw line.

#### **Owning the Glass**

In the win over Boston College, the Hokies out rebounded BC, 33-19 ... The 14-rebound difference was the most for the Hokies since the win at Oklahoma State on New Year's Eve and the most against an ACC opponent since the home win over Georgia Tech on Feb. 13, 2011 ... The 19 total rebounds for BC was the fewest by a Hokie opponent since joining the ACC.

#### Seth Loves the Cassell

Seth Greenberg is 111-37 as a head coach

in Cassell Coliseum, good for a winning percentage of .750 ... His record in 22 years as a head coach is 382-289 (.569) and is 169-119 (.587) in his ninth season at Virginia Tech ... Greenberg is 67-11 (.859) against nonconference competition in Cassell Coliseum.



Seth Greenberg

#### 500-Plus in the Cassell

The Hokies have a 518-156 overall record in the Cassell, good for a .769 winning percentage ... Tech is 11-6 this season and was 12-4 in Cassell last season, the 50th year for the arena ... The win over Florida State on Jan. 8, 2011, was the 500th victory in the building ... The win over FSU in 2008 marked the Hokies' 600th game played in Cassell Coliseum ... Tech defeated Rhode Island, 86-63, on Nov. 20, 2002, in its 500th game in the arena ... Tech has had just one break-even home season and one losing season in Cassell Coliseum ... The 17 victories for the Hokies at home in the 2009-10 season set a new Cassell Coliseum and school record.

#### **Starting Line-Ups**

In the loss at #20/21 Florida State, the Hokies used their eigth different starting line-up of the season ... Tech used just two different starting line-ups last season ... The last time Tech used more than eight different starting line-ups in a season was 11 line-ups during the 2008-09 season.



Robert Brown

I. Barksdale



#### Where to Find It

Many Virginia Tech men's basketball facts are available on hokiesports.com ... Below is a listing of URLs that may be helpful to the media.

#### The Last Time:

http://www.hokiesports.com/lasttime.html

#### Tech's all-time games against ranked opponents:

http://www.hokiesports.com/mbasketball/ rankedopp.html

#### **Opponent History:**

http://www.hokiesports.com/mbasketball/ opponents.html

#### **Past Schedules:**

http://www.hokiesports.com/mbasketball/ pastschedules.html

#### All-time overtime games:

http://www.hokiesports.com/lasttime.html go to men's basketball and toggle the "Show Only OT Games" button

The Last Time page is customizable to search a wide range of topics.

Player bio pages have career highs, multiple splits and career game-by-game stats.

#### A New Way To Watch

Several Virginia Tech basketball games will be available via internet streaming, free of charge ... Here is a list of the games that were shown on ESPN3.com and theACC. com.

#### ESPN3.com

Nov. 12	vs. ETSU
Nov. 14	vs. Monmouth
Nov. 27	vs. St. Bonaventure
Dec. 11	vs. Norfolk State
Dec. 17	vs. Campbell
Dec. 22	vs. Eastern Michigan
Jan. 25	vs. BYU

#### theACC.com/ESPN3.com

Dec. 19

vs. North Florida

\*- All games shown over the air on ESPN, ESPN2, RSN and the ACC network will also be shown on ESPN3.com

Vote for Seth Greenberg on the Infiniti Coaches' Charity Challenge

### www.ESPN.com/Infiniti

#### **Virginia Tech Athletics Communications** WHO TO CONTACT **ON THE INTERNET**

#### www.hokiesports.com

The official Web site of Virginia Tech athletics provides media and fans with schedules, results, rosters, bios, statistics, general releases and game notes on the Hokies.

The Gameday section has live stats, radio and television coverage information and other pertinent information. This section is for home games only.



#### hokiesports.com/media

A media-only Web site is designed to make the media's job easier. Here you will find highresolution, color mug shots of every Hokie basketball player and coach available to download. Please contact the Athletics Communications Office for access to this media-only site.

#### Twitter

Follow the Hokies on Twitter @VT\_MBBall.

#### www.theacc.com

Updated standings, results, schedules, statistics and notes are posted each week during the season.

#### **New VT App**

Virginia Tech basketball game broadcasts can be heard throughout the mid-Atlantic region on a network of radio stations and on SiriusXM Satellite radio ... Fans can also follow the action of the Virginia Tech IMG Sports Network on their iPhone, Android and BlackBerry devices ... The official mobile application of Virginia Tech athletics offers easy and instant access to up-to-the-minute news, scores, live game play-by-play, stats, schedules and rosters, streaming audio and more.

The free mobile application will include access to the following features:

#### HEADLINES

LIVE GAME SCORING FROM GAMETRACKER (SUBJECT TO GAMETRACKER AVAILABILITY) PREVIOUS GAME AND NEXT GAME SCHED-**ULES AND SCORES** LIVE SCORING UPDATES PLAY-BY-PLAY COVERAGE PLAYER AND TEAM STATS **BOX SCORE ON-DEMAND VIDEO (SUBJECT TO VIDEO** AVAILABILITY) SCHEDULES AND SCORES ROSTERS IN-APP ALERT SYSTEM SHARING VIA EMAIL AND FACEBOOK

#### **Request for Interviews**

Men's Basketball ACO Bill Dyer (540) 231-8852 - office (540) 552-8461 - home

(540) 998-5906 - cell wdyer@vt.edu

#### Secondary Contact

**Rachel Perreault** (540) 231-2228 - office (603) 767-6492 - cell rachelp5@vt.edu

#### **Requests for Photos**

Director of Photography Dave Knachel (540) 231-1838 dknachel@vt.edu



#### Bill Dyer Associate Director of Athletics Communications

#### **Attendance Figures**

Virginia Tech, like other ACC schools, announces total tickets distributed at each home game ... That number includes season tickets, individual game tickets and student tickets.

#### JusT a Name

When referring to Virginia Tech forward, JT Thompson, please do not place periods after the initials ... Please list him as "JT", not "J.T." ... Thank you for your consideration in this matter.

#### How To Say It

Cassell Coliseum	Castle
Victor Davila	DAH-vuh-luh
Cadarian Raines	suh-DARE-ee-un
Jarell Eddie	ju-RELL
Rob Ehsan	E-san
Marquis Rankin	mar-KEYESE
Joey van Zegeren	van ZEG-grin



#### **Greenberg Charity Effort**

Virginia Tech fans can join together with head coach **Seth Greenberg** to raise funds for the American Heart Association as part of the Infiniti Coaches' Charity Challenge ... 48 top coaches are part of the challenge and the winning coach will earn a \$100,000 donation for his charity ... In all, more than \$300,000 will be distributed during the Challenge ... For more information, log onto: www.ESPN.com/Infiniti.

### A First for Jarell

Jarell Eddie had a career-best night in the BYU game on Jan. 25 ... Eddie recorded his first career double-double in the game, scoring 12 points and pulling down a career-high 14 rebounds ... He also added a career-



Jarell Eddie

high-tying five assists ... This marked the second consecutive game that Eddie grabbed double-figure rebounds, as he had a careerhigh 10 boards in the win at #15 Virginia.

#### **Family Tradition**

Two Hokie players didn't need any introduction when they arrived on campus five years ago ... **JT Thompson** was joined on the Tech team by his cousin, **Dorenzo Hudson**.

#### The State We're In

Virginia Tech is 420-305 (.579) all-time against schools from Virginia ...Tech is 2-1 against state schools this year ... The Hokies have played 14 schools from the state ... With the win over Norfolk State on Dec. 11, the only state Division I school that Tech has not played is Hampton ... Tech holds winning records against 10 of the schools and even records against two others ... Tech is 25-15 against schools from Virginia under **Seth Greenberg**.

#### We Like Threes

The Hokies have hit at least one threepointer in every game since joining the ACC in the 2004-05 season ... Tech has now hit a three in 298 consecutive games, the most in school history ... Since the three-point arc was added to college basketball for the 1986-87 season, the Hokies have hit at least one three in all but three games ... The last time that the Hokies did not record a three-point field goal in a game was at Providence on Feb. 1, 2003 ... Tech has had nine games with only one threepointer under **Seth Greenberg**.

#### What is a Hokie?

That's the most frequently asked question regarding Virginia Tech athletics ... The answer leads all the way back to 1896 when Virginia Agricultural and Mechanical College changed its name to Virginia Polytechnic Institute ... With the change came the necessity for writing a new cheer and a contest for such a purpose was held by the student body ... Senior O.M. Stull won first prize for his "Old Hokie" yell which still is used today ... Later, when asked if "Hokie" had any special meaning, Stull explained the words he used had no hidden or symbolic meaning, but had been thought up in an effort to get attention ... Hokie soon became a nickname for all Tech teams and for those people loyal to Tech athletics.

#### In the Cassell Under Seth

**Seth Greenberg** is 108-33 all-time coaching in Cassell Coliseum ... Here is a year-by-year breakdown.

	Regular	Post	Overall
2003-04	11-4	0-0	11-4
2004-05	12-3	1-0	13-3
2005-06	10-7	0-0	10-7
2006-07	13-2	0-0	13-2
2007-08	12-2	2-1	14-3
2008-09	9-5	1-1	10-6
2009-10	15-1	2-1	17-2
2010-11	11-3	1-1	12-4
2011-12	11-6		11-6
Totals	104-33	7-4	111-37

#### VT vs. The Conferences

ACC REGULAR SEASON	4-9
Atlantic Sun (ETSU, UNF)	2-0
Atlantic 10 (St. Bonaventure, URI)	2-0
Big 12 (Kansas State, Oklahoma State)	2-1
BIG EAST (Syracuse)	0-1
Big South (Campbell)	
Big Ten (Minnesota)	0-1
MAC (Eastern Michigan)	1-0
MEAC (Norfolk State)	1-0
Northeast (Monmouth)	1-0
Sun Belt (FIU)	1-0
West Coast (BYU)	0-1
Total	15-13

#### The Hokies Under Seth Greenberg

VT outrebounds opponent	
Opponent outrebounds VT	
Rebounds are equal	5- 6
VT leads at the half	
VT trails at the half	
Game is tied at the half	5- 3
VT shoots 50% or better	50- 8
VT outshoots opponent	127-24
Opponent outshoots VT	41-94
VT holds opp. under 40%	
VT scores 100+ points	4- 1
VT scores 90-99 points	15- 1
VT scores 80-89 points	
VT scores 70-79 points	69-23
VT scores 60-69 points	42-50
VT scores less than 60 points	14-42
Opponent scores 100+ points	1- 2
Opponent scores 90-99 points	1- 2
Opponent scores 80-89 points	10-27
Opponent scores 70-79 points	20-44
Opponent scores 60-69 points	57-32
Opp. scores less than 60 points	
VT in games 5-or-fewer points or OT	
VT at home	111-37
VT on the road	
VT at a neutral site	23-22
Overtime games	15- 7
VT against conference foes	74-81
VT on television	102-103
VT vs. ranked teams (AP only)	13-40
VT as a ranked team (AP only)	5- 7

#### **Career Double-Doubles**

#### 2007-08 Season

JT Thompson (1) at Boston College (14 pts.\*/12 rebs.\*)

#### 2008-09 Season

No active players

#### 2009-10 Season

Victor Davila (1) vs. VMI (13 pts./10 rebs.)

#### 2010-11 Season

Victor Davila (1) vs. Duke (11 pts./10 rebs.)

#### 2011-12 Season

Dorian Finney-Smith (3) vs. ETSU (10 pts.\*/16 rebs.\*) vs. FIU (14 pts.\*/10 rebs.) vs. Oklahoma State (10 pts./14 rebs.)

Jarell Eddie (1)

vs. BYU (12 pts./14 rebs.\*)

\* - career highs at the time

Erick Green is the only player in the ACC in the top 10 in scoring, assists and steals.

He is also in the top 10 in the ACC in field goal %, free throw %, assist/turnover ratio and minutes played.



#### Compare & Contrast

νт		DU
65.9	Points	
62.0	Points Allowed	68.5
42.6%	FG%	46.8%
41.5%	FG% Defense	43.4%
36.6%	3FG%	
28.9%	3FG% Defense	
73.6%	FT%	69.4%
33.9	Rebounds	
+0.4	Rebound Margin	+3.2
12.0	Assists	13.0
12.1	Turnovers	12.4
5.9	Steals	6.4
3.5	Blocks	4.0

#### **Points for Pondering**

- Led VT in Scoring: Green (15), Hudson (5), Eddie (3), Brown (2), Davila (2), Garland (1), Finney-Smith (1)
- Double Figure Scoring Games: Green (26),
- Eddie (13), Hudson (12), Davila (9), Finney-Smith (9), Brown (7), Raines (4), Garland (2)
- 40-point Games: none
- 30-39-point Games: Hudson (1)
- 20-29-point Games: Green (3), Eddie (1)
- Led VT in Rebounding: Finney-Smith (17), Eddie (6), Davila (5), Green (3), Barksdale (3), Raines (2), Hudson (1)
- **Double Figure Rebounding Games:** Finney-Smith (5), Eddie (2), Barksdale (1)
- Led VT in Assists: Green (15), Finney-Smith (8), Brown (6), Eddie (4), Hudson (4), Raines (2), Rankin (2), Davila (2), Garland (1)
- Double Figure Assist Games: none
- **Double-Doubles:** Finney-Smith (3), Eddie (1) **Most Points in a Half:** 53 (2nd vs. Campbell)
- Fewest Points in a Half: 19 (1st at Maryland) Most Points Allowed in a Half: 48 (2nd vs. UNC)
- Fewest Points Allowed in a Half: 9 (1st vs. EMU) Largest Lead: 49 pts. (89-40 vs. Monmouth)
- Largest Deficit: 22 pts. (40-62 vs. Duke)
- Largest Margin of Victory: 45 pts. (91-46 vs. Monmouth)

Largest Margin of Defeat: 16 pts. (65-49 at Miami)

- Largest Deficit Overcome in a Victory: 10 pts. (7-17 vs. Boston College)
- Largest Lead Lost in a Loss: 15 pts. (40-25 at Florida State)
- Largest Halftime Lead: 18 pts. (42-24 vs. Monmouth and 27-9 vs. EMU)
- Largest Halftime Deficit: 13 pts. (32-19 at Maryland)
- Average Margin of Victory: 12.9 ppv
- Average Margin of Defeat: 6.6 ppd
- Average Margin: +3.9 ppg
- \* Includes ties

#### **TOP INDIVIDUAL PERFORMANCES**

#### **VIRGINIA TECH**

#### Points

- 31 Dorenzo Hudson vs. FIU 25 Frick Green at Minnesota
- 23 Erick Green at URI
- 24 Jarell Eddie vs. Norfolk State
- 21 Erick Green vs. Florida State
- 19 Robert Brown vs. Monmouth
- 19 Erick Green vs. St. Bonaventure
- 19 Erick Green at Wake Forest
- 19 Erick Green vs. Virginia
- 18 Tyrone Garland vs. Monmouth
- 18 Dorenzo Hudson vs. Monmouth
- 18 Erick Green vs. Oklahoma State
- 18 Dorenzo Hudson at Oklahoma State
- 18 Erick Green at Maryland
- 18 Erick Green at Florida State
- 17 Jarell Eddie vs. Syracuse
- 17 Erick Green vs. UNC
- 17 Erick Green vs. Duke
- 17 Erick Green at Miami
- 17 Dorian Finney-Smith vs. Boston College
- 16 Dorenzo Hudson vs. North Florida
- 16 Erick Green at Oklahoma State
- 16 Dorenzo Hudson vs. UNC
- 16 Victor Davila vs. Duke
- 15 seven times

#### Rebounds

- 16 Dorian Finney-Smith vs. ETSU
- 14 Dorian Finney-Smith vs. Oklahoma State
- 14 Jarell Eddie vs. BYU
- 11 Cadarian Raines vs. North Florida
- 10 Dorian Finney-Smith vs. FIU
- 10 C.J. Barksdale vs. Eastern Michigan
- 10 Dorian Finney-Smith at Oklahoma State
- 10 Dorian Finney-Smith vs. Florida State
- 10 Jarell Eddie at Virginia

#### Assists

- 8 Erick Green vs. North Florida
- 6 Erick Green vs. Campbell
- 6 Erick Green at Wake Forest
- 5 11 times

#### Steals

- 4 Erick Green at Florida State
- 3 Cadarian Raines vs. ETSU
- 3 Erick Green vs. Syracuse
- 3 Erick Green at URI
- 3 Cadarian Raines at URI
- 3 Erick Green vs. Norfolk State
- 3 Erick Green vs. UNC 2 25 times

#### 2 2 Blocks

- 4 Dorian Finney-Smith vs. ETSU
- 3 Victor Davila vs. FIU
- 3 Cadarian Raines vs. Oklahoma State
- 3 Dorian Finney-Smith at URI
- 3 Cadarian Raines vs. North Florida
- 2 nine times

#### OPPONENTS

#### Points

18

17

17

17

16

16

15

Rebounds

16

15

15

14

11

11

11

11

10

10

10

10

8

6

5

4

3

3

3

3

3

3

3

3

3

3

6

5

5

5

Δ

3 3

3 3

3

2

**Blocks** 

Assists

Steals

- 28 Terrell Stoglin, Maryland
- 27 Marshall Barnes, UNC
- 23 Demitrius Conger, St. Bonaventure
- 23 Kinola Malesevic, URI
- 22 Noah Hartsock, BYU
- 21 Keiton Page, Oklahoma State (A)
- 20 Kris Joseph, Syracuse
- 20 Mike Scott, Virginia (H)
- 19 Markel Brown, Oklahoma State
- 18 Brandon Triche, Syracuse
- Chris McEachin, Norfolk State
   Bernard James, Florida State (H)

Brandon Davies, BYU

John Henson, UNC

John Henson, UNC

eight times

Trey Freeman, Campbell

Travis McKie, Wake Forest

Ed Waite, Monmouth

Kris Joseph, Syracuse

Kendall Marshall, UNC

Sheldon Cooley, ETSU

DeJuan Wright, FIU

Kris Joseph, Syracuse

Harrison Barnes, UNC

Anson Winder, BYU

John Henson, UNC

Fab Melo, Syracuse

Noah Hartsock, BYU Kenny Kadji, Miami

DeQuan Jones, Miami

13 times

Jordan Heriquez, Kansas State

K.J. McDaniels, Clemson (H)

Carson Desrosiers, Wake Forest

Philip Jurick, Oklahoma State (A)

Bernard James, Florida State (A)

Deividas Dulkys, Florida State (H)

Jontel Evans, Virginia (A)

Sean Mosley, Maryland

Dion Waiters, Syracuse

Martaviuos Irving, Kansas State

Angel Rodriguez, Kansas State

six times

Brandon Triche, Syracuse

C.J. Fair, Syracuse

Ashton Pankey, Maryland

Devin Booker, Clemson (H)

Markel Brown, Oklahoma State

Nikita Mescheriakoc, Wake Forest

Matt Humphrey, Boston College (A)

Matt Humphrey, Boston College (H)

Tyler Zeller, UNC

Bernard James, Florida State (H)

Jamar Samuels, Kansas State

Kammeon Holsey, Georgia Tech

Ryan Anderson, Boston College (H)

Jamar Samuels, Kansas State

Bernard James, Florida SAustin Rivers, Duke (H)



#### Thompson to Miss 2011-12 Season

Senior forward **JT Thompson**, who missed the entire 2010-11 season following surgery to repair a torn anterior cruciate ligament in his left knee, will miss the 2011-12 season

with the same injury to his right knee ... The injury occured during practice on Nov. 2.

#### JT Makes the Walk

Across the stage, that is ... On Dec. 16, just hours before the Hokies defeated Campbell, **JT Thompson** walked across the stage



JT Thompson

right here in Cassell Coliseum to accept his diploma in sociology ... Congratulations to JT on this achievement.

#### **End of Game Heroics**

In the Hokies' 47-45 victory at #15/17 Virginia on Jan. 22, Hudson scored the Hokies' final five points of the game and six of Tech's last eight points ... With less than 17 seconds remaining, Hudson hit a big three-pointer from the left corner to give Tech a four point lead ... Then, on the defensive end, Hudson made a diving steal attempt in the final second to disrupt the UVa offense ... Tonight will mark Hudson's final regularly scheduled game against the Cavaliers.

#### **Chaney Out**

Allan Chaney has been denied medical clearance to return to practice and competition by the Virginia Tech Sports Medicine Department due to continued complications from a cardiac condition ...



Allan Chaney

Since his first diagnosis, Chaney underwent a thorough and exhaustive course of evaluation and treatment ... As a result of his medical condition, the Virginia Tech medical staff has determined that in order to minimize his risk for further complications from his condition, Chaney will not be cleared to return to basketball ... He is in school and will graduate from Virginia Tech this summer.

#### **Green on the Rise**

Last season, **Erick Green** scored 370 points all of last season; he has scored 407 points already this season ... Last year, he averaged 11.6 points per game; this season his average is now at 15.7 ppg ... He also is shooting better from the field, the three-point arc and the free throw line this season, along with averaging 50 percent more rebounds and a half more assists ... Green is the only player in the ACC in the top 10 in scoring, assists and steals.

#### **High Points With Low Points**

The Hokies defeated #15/17 Virginia, 47-45, on Jan. 22 in Charlottesville ... The 45 points allowed is the fewest points Tech has ever allowed in an ACC regular season game ... The previous low was 48 points scored by Boston College, in a 67-48, Tech win in Cassell Coliseum on Feb. 26, 2008 ... The fewest points Tech has allowed an ACC opponent since joining the league was a 59-43 Virginia Tech win over Georgia Tech in last season's ACC Tournament ... The Hokies' 47 points at Virginia is the lowest point total for the Hokies ever in an ACC victory ... The last time the Hokies won any game while scoring 47-or-fewer points was a 45-43 win over George Washington on Feb. 4, 1997 in Cassell Coliseum ... Tech has only won three games in the last 50 years in which they have scored 47-or-fewer points ... The win at #15/17 Virginia is Tech's first win over a nationallyranked team in which Tech scored fewer than 50 points ... The last time the Hokies defeated Virginia and scored fewer than 47 points was Jan. 23, 1942, when Tech downed UVa, 42-35, in Roanoke.

#### Tech, UVa and #15

With the win at #15 Virginia on Jan. 22, Virginia Tech is now 2-5 all-time against teams ranked #15 in the AP poll ... Tech's only other win against a 15th-ranked team was a 59-53 win over Virginia in the Richmond Coliseum on Jan. 30, 1993.

### 

INDIVIDUALS		
	All	ACC
Scoring		
Erick Green	6th	5th
Rebounding		
Dorian Finney-Smith	12th	T 23rd
Jarell Eddie	20th	
Victor Davila		20th
Field Goal Percentage		
Erick Green	8th	9th
Assists		
Erick Green	10th	
Free Throw Percentage		
Dorenzo Hudson	7th	
Steals		
Erick Green	7th	4th
3-pt. FG Made		
Jarell Eddie		T 8th
Offensive Rebounds		
Dorian Finney-Smith	10th	
Minutes Played		
Erick Green	4th	1st
Liner Oreen		130
as of 2	-24-12	

#### **Roster News**

Virginia Tech senior Joey Racer, who joined the team as a walk-on in the fall, has been awarded a scholarship for the spring semester by head coach Seth Greenberg ... Guard Will Johnston joined the team as a walk-on ... Johnston, a 6-3 freshman guard, had been practicing with the team for a week prior to being added to the active roster ... Johnston saw his first-ever ACC action in the final second of the Hokies' 47-45 victory at #15/17 Virginia on Jan. 22 ... Sophomore guard Tyrone Garland has left the program and has transferred to La Salle.



Joey Racer



Will Johnston

#### A Lot to Lose

Graduation cost the Hokies two of the most prolific players in school history, plus a two-year starter, Malcolm Delaney, Jeff Allen and Terrell Bell ... Tech lost 63.3 percent of its scoring from last season, along with 63.8 percent of its assists, 61.9 percent of its rebounds and 58.4 percent of its minutes played ... That trio of players combined for 4,534 points and 2,106 rebounds in their careers at Virginia Tech.

#### Hokies in ACC Stats

	TEAM		
CC		All	ACC
	Scoring Offense	7th	8th
5th	Scoring Defense	4th	4th
	Scoring Margin	8th	9th
3rd	Free Throw Percentages	1st	3rd
 Oth	Field Goal Percentages	10th	11th
Jun	Field Goal % Defense	5th	12th
9th	3-pt. FG Percentage	2nd	3rd
2011	3-pt. FG% Defense	2nd	9th
	Rebounding Offense	8th	11th
	Rebounding Defense	бth	7th
	Rebounding Margin	9th	11th
	Blocked Shots	10th	11th
4th	Assists	7th	11th
	Steals	8th	T 7th
Bth	Turnover Margin	бth	2nd
	Assist/TO Ratio	7th	7th
	Offensive Rebounds	7th	9th
	Defensive Rebounds	10th	12th
1st	Offensive Rebound %	11th	12th
	Defensive Rebound %	7th	9th
	3-pt. FG Made	4th	4th



#### **A Big Time Performance**

**Dorian Finney-Smith** has shown a return to form recently ... In the win over Boston College, DFS led the Hokies with 17 points

and eight rebounds, but no rebound and basket was bigger than his tip-in of a missed shot with 2.4 seconds remaining to give the Hokies the lead for good and the victory ... In the win against Clemson, DFS scored 12 points and grabbed a team-high eight rebounds ... He hit



Dorian Finney-Smith

two, three-point field goals, one more than he had made in the previous seven league games, combined ... His 12 points equaled his total points in the first seven ACC contests of the year ... DFS grabbed a team-high eight rebounds in the loss at Miami.

#### **The First Freshman**

Dorian Finney-Smith accomplished something in the win over ETSU that has not happened in Blacksburg for guite some time ... His double-double of 10 points and 16 rebounds is the first time a Hokie freshman has accomplished that feat in their collegiate debut since Nov. 9, 2007, when Jeff Allen scored 19 points and had 10 rebounds against Elon ... Allen was the first since Dale Solomon accomplished that feat with 23 points and 11 rebounds in a win over Buffalo State in 1978 ... The last time a Tech freshman had at least 16 rebounds in any game was Ace Custis, who grabbed 16 rebounds against VMI on Dec. 9, 1993 ... Finney-Smith added his second career double-double with 14 points and 10 rebounds in the win over FIU and recorded No. 3 with 10 points and 14 rebounds in the win over Oklahoma State in Madison Square Garden.

#### Lights, Camera, Hokies

Tech is 102-103 on television under **Seth Greenberg** ... The Hokies were 16-11 last season and are 7-12 this season ... All the rest of the Hokies' games this season are televised ... The Hokies made a school-record 30 appearances in the 2008-09 season and made a then-school record 26 television appearances the year before ... Tech is 7-3 in games streamed on the internet.

#### Van Zegeren Out

The Hokies are planning on seeking a medical redshirt on freshman forward **Joey van Zegeren** ... He suffered a concussion earlier this season and has had other concussion-like issues.

#### **Green on Cousy List**

Virginia Tech guard **Erick Green** was named as a candidate for the 2012 Bob Cousy Award ... The award recognizes the top point guards in college basketball and is presented by The Naismith Memorial Basketball Hall of Fame in Springfield, Massachusetts.

#### **Scheduling Oddity**

The 67-61 win on New Year's Eve was the second meeting of the season between Oklahoma State and Virginia Tech ... The last time Tech played the same non-conference opponent twice in the same season was the 1992-93 season, when Tech split a home-andhome series with East Carolina.

#### **On This Date**

Virginia Tech is 20-15 all-time in games played on Feb. 25 ... Tech has won its last two games on this date, most recently an 80-77 victory at Clemson in 2009 ... Tech is 9-11 in road games on this date ... Tech is 2-0 in ACC games on this date and is 4-9 against schools currently in the ACC on this date ... Tech has never played Duke on this date ... Tech is 437-397 all-time on Saturdays.

#### **Coming Next Year**

On Nov. 9, the Hokies announced the signing of two players to National Letters of Intent ... **Montrezl Harrell**, a 6-7 forward from Tarboro, N.C., and **Marshall Wood**, a 6-7 forward from Rustburg, Va., will join the program in the fall of 2012 ... Harrell is playing this season at Hargrave Military Academy in Chatham, Va., and Wood is playing at Rustburg H.S. near Lynchburg, Va.

#### Rebounds

Since the Hokies joined the ACC in 2004, a Tech player has grabbed 15-or-more rebounds in a game seven times ... Here are those seven instances.

- 21 Jeff Allen vs. Longwood (12-14-08)
- 19 Jeff Allen at BC (2-5-11)
- 18 Coleman Collins vs. Duke (2-17-05)
- 17 Jeff Allen vs. Seton Hall (1-2-10)
- 16 Jamon Gordon at Clemson (3-1-06) Jeff Allen at ODU (12-16-07) Dorian Finney-Smith (11-12-11)

#### **Tech Talk Live**

**Tech Talk LIVE!**, Presented by Geico is broadcast every Monday night at Bull & Bones Brewhaus and Grill at the First and Main complex in Blacksburg.

The radio program airs from 7-8 p.m. in front of a live audience, and can be heard on Virginia Tech IMG Sports Network radio affiliates throughout the region and on-line through Hokies All-Access.

Coach Greenberg appears on the program. Fans can submit a question or comment via hokiesports.com

# I∭G

#### **Radio Network**

#### 2011-12 Virginia Tech IMG Sports Network

Abingdon Blacksburg Blackstone Bluefield, WV Bluefield, WV Bristol Charlottesville **Clifton Forge Clifton Forge** Clincho Clintwood Chatham/Gretna Galax Gate City Harrisonburg Jacksonville, NC Lebanon Lurav Lynchburg Marion Martinsville Morningside, MD New Bern, NC New Bern, NC Norfolk Onley Onley Richmond Richmond\* Roanoke Staunton Tazewell Warsaw Warsaw Washington, DC White Stone Winchester Wytheville

WFHG-FM 92.7 FM WBRW-FM105.3 FM WBBC-FM 93.5 FM WKOY-FM 100.9 FM WKEZ-AM 1240 AM WFHG-AM 980 AM WKAV-AM 1400 AM WXCF-AM 1230 AM WXCF-FM 103.9 FM WDIC-AM 1430 AM WDIC-FM 92.1 FM WMNA-FM106.3 FM WWWJ-AM1360 AM WGAT-AM 1050 AM WSIG-FM 96.9 FM WAVQ-AM1400 AM WLRV-AM 1380 AM WMXH-FM105.7 FM WLNI-FM 105.9 FM WOLD-FM102.5 FM WMVA-AM1450 AM WHFS-AM 1580 AM WWNB-AM1490 AM WWNB-FM103.9 FM WNIS-AM 790 AM WESR-AM 1330 AM WESR-FM 103.3 FM WRNL-AM 910 AM WRVA-AM1140 AM WSNV-FM 93.5 FM WTON-AM1240 AM WKQY-FM 100.1 FM WNNT-FM107.5 FM WNNT-AM 690 AM WJFK-FM 106.7 FM WIGO-FM 104.9 FM WINC-AM 1400 AM WXBX-FM 95.3 FM



#### **Raising That Number**

**Dorenzo Hudson** began the season as a 74.6 percent career free throw shooter ... So far this season, Hudson is 81-98 from the line, good for 82.7 percent ... He has raised his career percentage to 77.0 percent from the line.

#### **Hudson Honored by ACC**

Virginia Tech guard **Dorenzo Hudson** was named the Atlantic Coast Conference Co-Player of the Week for the week ending Nov. 20, 2011 ... Hudson, a redshirt senior from Charlotte, N.C., averaged 24.5 points and 2.5 assists in wins over Monmouth and FIU ... In the 78-63 win over FIU, he was eight-of-13 from the floor and a perfect 12-of-12 from the free throw line en route to scoring an ACC season-high 31 points in a victory that advanced the Hokies to the semifinals of the NIT Season Tip-Off.

In the win over Clemson, Seth Greenberg moved past former Virginia head coach Jeff Jones into 20th place on the all-time ACC wins list. He now has 67 victories. This includes ACC regular season and tournament games.

#### What's Up Next

The Hokies will play their final road game of the season at Clemson on Thursday night ... The game will tip-off at 9 p.m. and will be broadcast by the ACC Network.

#### That's an Improvement

Virginia Tech's **Jarell Eddie** is tied for third in the ACC in improved scoring from last year ... As a freshman, Eddie averaged just 2.9 points per game ... This season, he has improved to 9.4 points per game ... That +6.5 ppg trails only Terrell Stoglin of Maryland (+9.9) and C.J. Williams of NC State (+6.9) and is tied with C.J. Harris of Wake Forest.

#### **All-Time Scoring**

Here is a list of the names **Dorenzo Hudson** is approaching on the list of alltime leading scorers in Virginia Tech history.

#### **Career Points**

30. Damon Watlington	1,224
31. Jeff Schneider	1,178
32. Rolan Roberts	
33. Dick Sayre	
34. Coleman Collins	1,144
35. Dorenzo Hudson	1.143

#### They're Free, Aren't They

In the win over FIU, **Dorenzo Hudson** hit all 12 of his free throw attempts ... That is a new career high for perfect free throw shooting in a game for Hudson and is the first game that a Hokie made at least 10 free throws in a game and shot 1.000 since Malcolm Delaney hit 14 of 14 from the line against Maryland on Feb. 15, 2011 ... This is the first time that Hudson has ever made all of his free throw attempts in a game and made 10-or-more free throws ... Hudson made 20-of-21 free throws in the win against Seton Hall on Jan. 2, 2010 in Cancun, Mexico, a game in which Hudson scored a career-high 41 points.

#### Versus the Best

**Seth Greenberg** entered this season with four career wins against No. 1-ranked teams and three of those have come since Virginia Tech joined the ACC in 2004 ... The three ACC wins against No. 1-ranked teams (all three opponents were ACC foes) ranks Greenberg tied for sixth among all-time ACC coaches ... The three victories are tied for third (with Florida State's Leonard Hamilton) among current ACC coaches.

#### **13 Threes**

Virginia Tech made a season-high 13 threepointers in the loss to #8/8 North Carolina on Jan. 19 ... It is the second time this season that Tech has reached double-figures in threepoint field goals in a game, surpassing the 10 made threes in the season-opening win over ETSU ... It is also the most three-pointers made by the Hokies since joining the ACC and the most since Tech hit a school-record 16 three-pointers in a home loss to Marquette on Jan. 7, 1989 ... Tech made 11 three-pointers in the overtime win over Georgia Tech on Feb. 18.

#### **Our Name, Please**

When referring to Virginia Tech, we ask that you please leave it at that - Virginia Tech ... Virginia Tech University is not now and never has been a name for the school ... The official name of the university is Virginia Polytechnic Institute and State University ... "VahTech", VPI, VPI&SU, VPI and SU and Va. Tech are also not recognized names and should not be used ... VT is acceptable as a shortended, agate form ... When referring to the school by its nickname, please use "Hokies" ... Your help in these matters is appreciated.

#### **Going Green**

**Erick Green** was one of the most improved players in the ACC last season ... In the 26 games after he stepped into the starting lineup, Green had a great assist/turnover ratio ... In that span, he had 82 assists and just 35 turnovers ... He had 31 assists as a freshman in the 2009-10 season ... After entering the starting line-up in the win over Penn State last season, Green had eight games in which he did not commit a turnover, including the entire month of December (six games in which he had 15 assists and 0 turnovers) ... He has 68 assists and 41 turnovers this season.

#### Second on the List

With the win at Campbell last season, **Seth Greenberg** recorded his 110th career victory at Virginia Tech and passed Chuck Noe into second place in career coaching wins ... He currently has 169 career victories at Virginia Tech ... Charlie Moir is tops on the list with 213 victories.

#### 2011-12 Starters

Green, Hudson, Finney-Smith, Eddie, Davila
Garland, Hudson, Finney-Smith, Eddie, Davila1-0
Green, Rankin, Hudson, Barksdale, Davila1-0
Rankin, Green, Hudson, Finney-Smith, Eddie, Davila1-1
Green, Rankin, Finney-Smith, Eddie, Davila1-2
Green, Brown, Finney-Smith, Eddie, Davila1-2
Green, Hudson, Finney-Smith, Eddie, Raines
Green, Brown, Raines, Eddie, Davila

	Virgini	a Tech Strea	aks	
	Total	Home	Road	Neutral
Overall	Lost 1	Lost 1	Lost 3	Won 1
ACC*	Lost 1	Lost 1	Lost 3	
Non-Conference	Lost 1	Lost 1	Won 2	Won 1

\* - regular season games only

Longest winning streak this season	6, 12-7 thru 1-7
Longest losing streak this season	4, 1-7 thru 1-19



#### **Hot Shooting**

In the win over Monmouth, the Hokies shot 62.5 percent from the field ... That is the highest single-game percentage for the Hokies since a 69.2 percent performance in the win over Mount St. Mary's last season ... Tech was 66.7 percent from three-point range ... That is the highest single-game percentage since shooting 66.7 percent from three-point range in the win at Wake Forest last season ... The last time the Hokies shot better than 66.7 percent from three-point territory was 68.8 percent against Wisconsin on Dec. 1, 2008 ... Tech followed that with a 51.9 percent shooting night in the win over FIU ... That marks the first time since the wins over Wake Forest and Maryland (on Jan. 15 and 20, 2011) that the Hokies have recorded back-to-back games of better than 50 percent shooting from the field ... Tech has shot better than 50 percent from the field in five of its 16 games this season.

#### **Green is Good**

**Erick Green** was named to the 2011 NIT Season Tip-Off All-Tournament team ... Green scored 14 points in the loss to #5/5 Syracuse and led the Hokies with 18 points in the win over Oklahoma State.

#### **Hostile Crowds**

The announced crowd of 12,528 at Kansas State last season was the largest crowd to witness a Virginia Tech non-conference away or neutral site game since Dec. 21, 2006, when the Hokies defeated Seton Hall, 80-61, in Madison Square Garden in front of 19,528 ... The last time the Hokies played in front of a larger crowd on a non-conference opponent's home court was Nov. 28, 2005, when the Hokies fell to Ohio State in the Shottenstein Center in front of an announced crowd of 13,218 ... Tech's 67-61 victory at Oklahoma State on Dec. 31, 2011 was in front of a crowd of 12,500.

#### **Notes From the Win Over EMU**

In the Hokies' win over Eastern Michigan, Tech held the Eagles to just nine points in the first half ... That is the fewest points allowed in a half by the Hokies since at least 2000 ... It also marked the second-fewest points allowed by a team in a Division I game this season ... Wisconsin allowed Kennesaw State just eight points in the first half of their game on Nov. 12 in Madison ... Tech held the Eagles to just 28.1 percent from the field, including 14.3 percent in the first half ... That marks the third time this season that the Hokies have held an opponent under 30 percent from the field this season.

#### **Tech Loves the Garden**

Madison Square Garden has always been special to the Hokies ... Since **Seth Greenberg** took over as the Hokies' head coach in 2003, Tech has played nine games in "The World's Most Famous Arena" and has a 7-2 record in those games ... Tech has also won two Holiday Festivals in this building ... All in all, the Hokies are 14-5 in MSG and won two NIT post-season titles, in 1973 and 1995.

#### Solomon is a Legend

Former Tech player Dale Solomon has been named Virginia Tech's 2012 ACC Legend ... Solomon will be honored at the 2012 ACC Tournament in Atlanta ... One of the best basketball players in Tech history, he was a 6-9 center-forward who combined power with a soft shooting touch ... He helped the teams of Charlie Moir to a four-year record of 78-41, which included two NCAA Tournament appearances and one NIT berth ... Solomon led Tech in scoring in each of his four seasons and ended his career with 2,136 points, which still ranks 4th on the Hokies' career scoring list ... Solomon's career scoring average (18.4) is Tech's 9th best ... His career field goal percentage of .567 is the second best in Tech history and his 856 career rebounds rank 7th ... He was named to the first-team All-Metro Conference in each of his four seasons. Solomon was named the Metro Conference Tournament MVP and Freshman of the Year in 1979, leading the Hokies to the Metro Conference championship ... Solomon was selected in the third round of the 1982 NBA Draft by the Philadelphia 76ers but did not play in the NBA. He did play professionally in Italy for 12 seasons. He is a native of Annapolis, Md.

#### **Raines Improving Numbers**

Entering the 2011-12 season, **Cadarian Raines** had made a grand total of 13-of-38 field goal attempts, for 34.2 percent from the field ... This season, Raines is 59-of-117 from the field, for 50.4 percent ... He has raised his career field goal percentage to 46.5 percent from the floor ... He has made nine-of-17 field goal attempts in his current string of three starts and is 11-of-22 in his four starts this season ... Raines has also made eight-of-his-last 13 free throw attempts, good for 61.5 percent, higher than his season, ACC and career average.



Senior Dorenzo Hudson (left) scored his 1,000th career point in the Hokies' win at Oklahoma State on Dec. 31.

Erick Green (right) has scored in double figures in an ACC-best 29 consecutive games.





#### **Close Games in the ACC**

So far this season, the Hokies have played a number of close games in the ACC, especially of late ... Virginia Tech's last four games, played over a 10-day span, were each decided on the final possession ... On the season, eight of the Hokies' 13 ACC games have been decided on plays in the final three seconds ... Ten of the 13 games have been decided by five-or-fewer points.



Tech scored 100 points and won: 103-94, OT vs. Seton Hall, 1-2-10 Tech scored 100 points and lost: 100-104 2OT vs. Maryland, 2-27-10 Tech played in overtime: 74-73, OT, vs. Georgia Tech, 2-18-12 Tech played in consecutive overtime games: 75-74 at Clemson, 2-8-06 & 77-81 at Virginia, 2-11-06 Tech played 2 OT: 100-104, 2OT vs. Maryland, 2-27-10 Tech played 3 OT: 86-90 at WVU, 2-2-83 Tech scored 100+ points: 102-77, vs. Georgia Tech, 2-13-11 Tech scored 90-99 points: 91-46, vs. Monmouth, 11-14-11 Tech scored 80-89 points: 84-55, vs. North Florida, 12-19-11 Tech scored 70-79 points: 74-73, OT, vs. Georgia Tech, 2-18-12 Tech scored 60-69 points: 66-65 vs. Boston College, 2-12-12 Tech scored 50-59 points: 59-61 vs. Virginia, 2-21-12 Tech scored 40-49 points: 47-48 at Florida State, 2-16-12 Tech scored 30-39 points: 33-43 at East Carolina, 1966-67 season Tech scored 20-29 points: 27-40 at McGuire Gen., 1945-46 season Tech scored 10-19 points: 16-45 at Virginia, 1938-1939 season Tech scored less than 10 points: 7-31 at W&L, 1922-1923 season Tech allowed 100+ points: 100-104, 2OT vs. Maryland, 2-27-10 Tech allowed 90-99 points: 103-94, OT vs. Seton Hall, 1-2-10 Tech allowed 80-89 points: 68-82 vs. North Carolina, 1-19-12 Tech allowed 70-79 points: 74-73, OT, vs. Georgia Tech, 2-18-12 Tech allowed 60-69 points: 59-61 vs. Virginia, 2-21-12 Tech allowed 50-59 points: 55-58 at Wake Forest, 1-7-12 Tech allowed 40-49 points: 47-48 at Florida State, 2-16-12 Tech allowed 30-39 points: 99-34, vs. Mount St. Mary's, 1-2-11 Tech allowed 20-29 points: 31-25 vs. Richmond, 2-1-46 Tech allowed 10-19 points: 60-19 vs. Lynchburg College, 1-9-46 Tech allowed less than 10 points: 28-9 vs. Hampden-Sydney, 1-17-23 Largest margin of victory: 83 points vs. Randolph Macon Academy, 87-4, 1-10-11 Largest margin of victory in an ACC game: 29 points vs. Wake Forest, 94-65, 1-15-11 Two Tech players recorded double-doubles in a game: Jeff Allen (18 pts./15 rebs.) and Victor Davila (12 pts./10 rebs.) vs. Duke, 2-26-11 Two Tech players recorded double-doubles in consecutive games: vs. UNC, ACC Tournament, 3-13-09 and vs. Duquesne, NIT, 3-18-09 Tech player had five or more steals: Manny Atkins (5) vs. Mount St. Mary's, 1-2-11 Tech player had 10 or more assists in a game: Malcolm Delaney (10) vs. Baylor, NIT, 3-21-09 Tech player had 20 or more rebounds in a game: Jeff Allen (21) vs. Longwood, 12-14-08 Two Tech players had double figures in rebounds: Victor Davila (10 rebounds) and Jeff Allen (15 rebounds) vs. Duke, 2-26-11 Two Tech players had five or more assists: Dorian Finney-Smith (5) & Tyrone Garland (5) vs. FIU, 11-15-11 Two Tech players scored 20 or more points: Malcolm Delaney (33 points) & Jeff Allen (25 points) vs. Georgia Tech, 2-13-11 Tech player scored 30-39 points in a game: 31, Dorenzo Hudson vs. FIU, 11-15-11 Tech player scored 40-49 points in a game: 41, Dorenzo Hudson vs. Seton Hall, 1-2-10 Tech player scored 50+ points in a game: 51, Bimbo Coles vs. Southern Miss., 2-6-88 Tech defeated a ranked opponent on the road: 80-77 at #12/13 Clemson, 2-25-09 Tech defeated a ranked opponent at home: 64-60 vs. #1 Duke, 2-26-11 Tech player had consecutive double-doubles: Jeff Allen, 2-15-11 & 2-19-11 Tech player had six consecutive double-doubles: Jeff Allen, 1-30-11, 2-2-11, 2-5-11, 2-13-11, 2-15-11 & 2-19-11 Tech player had seven consecutive double-doubles: Jeff Allen, 1-25-11, 1-30-11, 2-2-11, 2-5-11, 2-13-11, 2-15-11 & 2-19-11 Tech held opponent without a double-figure scorer: 65-47 vs. Miami, ACC Tournament, 3-12-09 Tech had five players score in double figures: vs. Campbell, 12-17-11 Tech had six players score in double figures: vs. Wake Forest, 1-15-11 Tech did not make a three-point field goal: at Providence, 2-1-03 Tech's opponent did not make a three-point field goal: at NC State, 2-10-10 Tech did not shoot a free throw in the first half: vs. Purdue, 12-1-10 Tech did not shoot a free throw in the second half: vs. Virginia, 12-5-10 Tech allowed a triple-double: Iman Shumpert (22 pts., 12 rebs., 11 assists), at Georgia Tech, 1-25-11 Tech allowed fewer than 10 points in a half: 9 points, vs. Eastern Michigan, 12-22-11



## Head Coach Seth Greenberg



Success is not a given. Only through hard-work and dedication, will success come. In his eighth season at Virginia Tech, Seth Greenberg has set the Hokies onto a course

of winning and competing at the highest level.

Since joining the Hokies, Greenberg has established himself as not only a builder of programs, but as a coach who has an eye on the ultimate goal.

Greenberg has a career record of 382-289, now in his 22nd season as a collegiate head coach and a 169-119 record in his ninth season at Virginia Tech. Since coming to Blacksburg, Greenberg's Hokies have three wins over No. 1 ranked teams, including, most recently, a 64-60 vicory over topranked Duke on Feb. 26, 2011 in Cassell Coliseum.

In the 2006-07 season, the Hokies engineered a historic sweep over North Carolina, including a 94-88 win over the Tar Heels in Cassell Coliseum when UNC was the top-ranked team in the country. Couple that victory against North Carolina with a 69-67 overtime win at No. 5 Duke the week before, the Hokies spent time atop the ACC standings for the first time ever. During the 2008-09 season, the win at No. 1 Wake Forest and an 80-77 win at No. 12 Clemson were added to the list. This past season, home wins over a pair of No. 23 teams, Miami and Wake Forest, continued the run of top 25 victories.

With Greenberg's win at Campbell on Nov. 23, 2009, he passed Chuck Noe into second place on the all-time wins list at Virginia Tech with 110 victories. Only Charlie Moir, with 213 victories, has more wins at Tech than Greenberg.

In his time at Virginia Tech, Greenberg is 3-3 against top-ranked teams, with all three losses coming on final possessions. Tech has made five consecutive post-season appearances and six in Greenberg's eight years in Blacksburg.

The Hokies moved into the new \$21 million practice facility in August 2009. This building brings Virginia Tech basketball the "WOW Factor!" that it needs to compete among the elite in college basketball and is the culmination of a vision that Greenberg has for the university and its basketball program.

In the past few years, Greenberg has received two awards that not only speak to his success on the court, but his works off the court as well. In September 2009, Greenberg was presented with the inaugural Al LoBalbo Award by his alma mater, Fairleigh Dickinson University. And in April, Greenberg was inducted into The National Jewish Sports Hall of Fame and Museum.

On March 11, 2008, Greenberg added another honor, as he was named the Atlantic Coast Conference's 2008 Coach of the Year. This marked the second time in four years that Greenberg earned the honor.

In the 2006-07 season, the Hokies defeated four nationally ranked teams and had a 3-0 record against teams ranked in the top-five. And as the 2010-11 season unfolds, Greenberg has the Hokies poised for even loftier achievements.

On April 3, 2003, the Hokies introduced Greenberg as their 27th head coach. A proven program builder, an admired and innovative tactician and an experienced recruiter, Greenberg took over the reigns of a Tech program that has made tremendous strides in his first six seasons in Blacksburg.

Greenberg earned his first major honor at Virginia Tech in 2005, being named the ACC Coach of the Year by the Atlantic Coast Sports Media Association. He was the fourth Hokie honored by the group for the team's play during the Hokies' inaugural ACC season. The Richmond Times-Dispatch named Greenberg the Coach of the Year in the Commonwealth of Virginia.

The aggressive, up-tempo style that Greenberg installed in his first season with the Hokies has seen dividends and has brought a renewed sense of excitement to Cassell Coliseum, as well as to the "Hokie Nation." Perhaps the biggest influences seen in the program have been the work ethic and attention to details that Greenberg and his staff have instilled. And when speaking of hard work, the principle begins at the top, with Greenberg himself. Long hours of watching film, instructing players and developing the program, along with tirelessly working to promote the program and university while being involved in the community, have made Greenberg a popular face on the Blacksburg campus and in the "Hokie Nation."

Greenberg came to Virginia Tech from the University of South Florida, where he served as head coach for seven seasons. At USF, Greenberg had a record of 108-100. Prior to USF, Greenberg was the head coach at Long Beach State University, where his overall record was 105-70.

During his time at Long Beach State and USF, Greenberg's teams posted impressive records against major conference opponents. During his Long Beach State tenure there were wins over four nationally-ranked teams, including a 64-49 victory against then-No. 1 Kansas at Allen Fieldhouse in 1992-93. At South Florida, his teams were 2-0 against Ohio State, had two wins over Texas and won at Pittsburgh during the Panthers' run to the Sweet 16 in the 2001-02 season. The Bulls defeated eventual Final Four team Wisconsin in the 1999-2000 season.

A 1978 graduate of Fairleigh Dickinson, Greenberg was a fouryear letter winner under head coach Al LoBalbo. His father, the late Ralph Greenberg, played at Long Island University under coaching legend Clair Bee, one of college basketball's all-time winningest coaches.

Greenberg began his coaching career as an assistant at Columbia in 1978. He moved to Pittsburgh two years later, where he made two trips to the NCAA Tournament in three years with the Panthers. He spent the 1983-84 season at Virginia, helping the Cavs reach the Final Four before moving on to Miami as an assistant under future Virginia Tech head coach Bill Foster. At Miami, he helped

Virginia Tech vs. Duke Game Notes • Page 13





revive a program that had been dormant for a number of years.

Greenberg first went to Long Beach State as associate head coach under Joe Harrington. Greenberg replaced him three years later when Harrington accepted the head coaching position at Colorado. In his six seasons at LBSU, Greenberg led the 49ers to two NCAA Tournament appearances and one NIT appearance. He led LBSU to two Big West Conference championships and one Big West regular-season title. While Greenberg was at LBSU, the 49ers defeated four nationally ranked teams. Greenberg also tutored future NBA players Bryon Russell, Lucious Harris and Juaquin Hawkins.


In the summer of 2004, Greenberg received a lofty honor when he was inducted into the Five Star Basketball Camp's Hall of Fame. The honor, shared by some of the greatest coaches like Rick Pitino and Hubie Brown, was bestowed for the many years that Greenberg has been a part of the nation's top summer basketball camp as an instructor and guest speaker.

Greenberg has always been involved

in charitable organizations and causes. In September of 2009, he was the winning head coach in the inaugural "Chairmen of the Boards" 3-on-3 charity basketball tournament to benefit Tuesday's Children in New York City. This group is the premiere non-profit organization serving the needs of the 9/11 community, providing a wide-range of programming from mentoring, to advocacy for children, to next-step life skills and leadership training for 9/11 families and rescue and recovery workers.

When confronted by the destruction of Hurricane Katrina, Greenberg knew he had to get involved. He served as the chairman of the organizing committee of AllCoachesCare.com, a major on-line sports auction that raised money for Habitat for Humanity and its efforts in helping to rebuild the Gulf Coast area. Working tirelessly, Greenberg helped the group acquire goods and services for the auction and also spent countless hours speaking on television and radio and to media members getting the word out about the auction.

This past season, Greenberg took on a leadership role with "Shots from the



Virginia Tech head basketball coach Seth Greenberg, with daughters, Ella, Jacqueline, wife, Karen and daugther, Paige.

Heart," an event that helped the American Heart Association raise money to fight heart disease. The event featured selected head coaches and assistant coaches in a bracketed free throw shooting contest.

Greenberg and his wife, Karen, are the parents of three daughters: Paige, 22, Ella, 19, and Jacqueline, 16. Paige graduated from Virginia Tech in May 2010 and Ella will be a junior cheerleader for the Hokies in the fall of 2011. Greenberg is active in a number of organizations and causes, including the Great American Teach-in, the American Heart Association, Coaches vs. Cancer and the Boys and Girls Club.

#### Infiniti Coaches' Charity Challenge

### www.ESPN.com/Infiniti

## The Greenberg File

COACHING EXPERIENCE

Head Coach, Virginia Tech, 2003-present 169-119 record (.587) Head Coach, University of South Florida, 1996-2003 108-100 record (.519) Head Coach, Long Beach State University, 1990-96 105-70 record (.600) **382-289 overall head coaching record (.569)** Associate Head Coach, Long Beach State University, 1987-90

Assistant Coach, University of Miami, 1984-87 Assistant Coach, University of Virginia, 1983-84 Assistant Coach, University of Pittsburgh, 1980-83 Assistant Coach, Columbia University, 1978-80

#### **POSTSEASON APPEARANCES**

NIT — 1992, 2000, 2002, 2005, 2008, 2009, 2010, 2011 (Head Coach) 1988, 1990 (Assistant Coach) NCAA — 1993, 1995, 2007 (Head Coach) 1981, 1982, 1984 Final Four (Assistant Coach)

#### PERSONAL

Born - April 18, 1956, Plainview, N.Y. High School - John F. Kennedy, 1974 College - Fairleigh Dickinson University 1978 Family - Wife: Karen - Daughters: Paige (22), Ella (19) and Jacqueline (16)

> EDUCATION B.A., Broadcast Journalism, Fairleigh Dickinson University, 1978

## **VICTOR DAVILA**

SENIOR • FORWARD • 6-8 • 245 CANOVANAS, P.R. • STARMOUNT (N.C.)

		S	EASON	STATIST	ICS						
Opponent	Min	FG-A-%	3FG-A-%	FT-A-%	O-D-T	Α	то	Blk	Stl	Pts	
EAST TENNENSSEE ST.	23	3-5600	0-0000	1-2500	2-4-6	3	0	2	0	7	
MONMOUTH#	18	2-3666	0-0000	2-6333	0-5-5	0	2	2	0	6	
FIU#	26	5-6833	0-0000	1-4250	1-6-7	2	1	3	0	7	
vs. 5 Syracuse^	22	3-5600	0-0000	0-1000	2-0-2	0	4	0	0	6	
vs. Oklahoma State^	18	1-5200	0-0000	0-0000	3-2-5	1	2	0	1	2	
ST. BONAVENTURE	30	5-8625	0-0000	3-3-1.000	0-2-2	0	2	0	1	13	
at Minnesota%	33	4-9444	0-0000	2-2-1.000	3-4-7	0	2	0	0	10	
KANSAS STATE	17	0-2000	0-0000	1-2500	0-1-1	0	0	1	0	1	
at Rhode Island	13	0-2000	0-0000	0-0000	0-1-1	0	2	1	1	0	
NORFOLK STATE	13	2-5400	0-0000	2-2-1.000	0-0-0	0	0	0	1	6	
CAMPBELL	21	6-9667	0-0000	3-3-1.000	0-3-3	0	1	0	1	15	
NORTH FLORIDA	16	4-6667	0-0000	0-1000	0-2-2	1	2	1	1	8	
EASTERN MICHIGAN	25	2-5400	0-0000	1-3333	0-4-4	1	2	0	1	5	
at Oklahoma State	22	2-4500	0-0000	4-5800	2-1-3	1	1	1	1	8	
at Wake Forest*	28	3-4750	0-0000	2-4500	2-5-7	0	1	0	0	8	
FLORIDA STATE*	15	0-3000	0-0000	0-0000	1-0-1	0	0	1	0	0	
at Boston College*	28	5-7714	0-0000	4-5800	2-2-4	0	0	1	0	14	
8/8 NORTH CAROLINA*	25	1-4250	0-0000	0-0000	1-7-8	0	1	0	0	2	
at 15/17 Virginia*	22	1-2500	0-0000	0-0000	2-3-5	1	2	0	0	2	
BYU	24	4-5800	0-0000	4-6667	1-3-4	0	1	0	0	12	
at Maryland*	29	5-8625	0-0000	4-4-1.000	3-5-8	2	0	1	1	14	
7/5 DUKE*	29	6-8750	0-0000	4-6667	4-3-7	2	2	1	0	16	
CLEMSON*	25	2-5400	0-0000	2-3667	2-2-4	0	2	0	0	6	
at Miami*	22	3-4750	0-0000	0-0000	2-4-6	1	4	0	0	6	
BOSTON COLLEGE*	28	5-6833	0-0000	0-0000	3-1-4	1	2	0	1	10	
at 20/21 Florida State*		Did Not Play									
GEORGIA TECH*		Did Not Play									
VIRGINIA*	[	Did Not Play									
at Duke*											
at Clemson*											

\*- ACC games; # - NIT Season Tip-Off (Blacksburg, Va.).; ^- NIT Season Tip-Off (New York, N.Y.); )% - Big 10/ACC Challenge

NC STATE\*

#### 2011-2012 NOTES

Grabbed six rebounds and scored seven points against East Tennessee State in the season opener .. Brought down five boards and put up six points against Monmouth ... Tallied seven points, seven boards and three blocks against FIU ... Scored six points against No. 5 Syracuse ... Grabbed five boards against Oklahoma State ... Scored 13 points, while going 3-for-3 from the line against St. Bonaventure ... Had six points and one steal against Norfolk State ... Neared a career high with 15 points against Campbell ... Scored eight points against North Florida ... Brought down four boards and added five points against Eastern Michigan ... Scored eight points and grabbed three rebounds at Oklahoma State ... Scored eight points and brought down seven boards at Wake Forest ... Dropped 14 points and grabbed four boards at Boston College ... Grabbed eight rebounds against No. 8 North Carolina ... Brought down five rebounds at No. 15 Virginia ... Put up 12 points and grabbed four boards against BYU ... Scored 14 points and grabbed eight rebounds at Maryland ... Matched a career high with 16 points against No. 7 Duke, while also adding seven rebounds ... Scored six points against Clemson ... Went for six points and six rebounds at Miami ... Scored 10 points in the win over Boston College ... Missed the Florida State, Georgia Tech and Virginia games due to injury.



				CAR	EER STATIST	ICS	ACC				imi (3/12/10)
Year	GP-GS	Min-Avg.	FGM-FGA-Pct.	3FG-FGA-Pct.	FTM-FTA-Pct.	OffDef.	Reb-Avg.	A-TO	Blk	Stl	TP-Avg.
08-09	33-10	393-11.9	40-74541	0-0000	21-39538	29-38	67-2.0	5-18	8	2	101-3.1
09-10	34-33	790-23.2	72-151477	0-0000	35-65538	77-67	144-4.2	13-30	26	8	179-5.3
10-11	34-34	1072-31.5	100-175571	0-1000	52-112464	57-115	172-5.1	29-46	41	8	252-7.4
11-12	25-25	572-22.9	74-130569	0-0000	40-62645	36-70	106-4.2	16-36	15	10	188-7.5
Career	126-102	2827-22.4	286-530540	0-1000	148-278532	199-290	489-3.9	63-130	90	28	720-5.7





## **DORENZO HUDSON**

R-SENIOR • GUARD • 6-5 • 220 CHARLOTTE, N.C. • HARGRAVE MIL. ACAD.

SEASON STATISTICS										
Opponent	Min	FG-A-%	3FG-A-%	FT-A-%	O-D-T	Α	то	Blk	Stl	Pts
EAST TENNENSSEE ST.	37	3-7429	1-3333	2-3667	0-2-2	1	4	0	1	9
MONMOUTH#	24	7-10700	0-2000	4-6666	0-4-4	3	0	0	2	18
FIU#	34	8-13615	3-5600	12-12-1.000	1-4-5	2	3	0	0	31
vs. 5 Syracuse^	38	3-7429	1-3333	6-6-1.000	1-1-2	2	3	0	1	13
vs. Oklahoma State^	35	2-13154	0-4000	3-4750	1-2-3	1	3	0	1	7
ST. BONAVENTURE	35	3-10300	1-3333	1-2500	0-3-3	1	1	0	1	8
at Minnesota%	25	0-4000	0-1000	0-0000	3-0-3	1	1	0	1	C
KANSAS STATE	25	3-9333	1-5200	0-0000	1-3-4	0	1	0	0	7
at Rhode Island	22	2-6333	0-2000	4-4-1.000	1-2-3	4	1	0	0	8
NORFOLK STATE	33	3-10300	0-2000	1-2500	1-1-2	1	1	0	0	7
CAMPBELL	26	5-11455	2-4500	3-4750	0-1-1	3	4	0	1	15
NORTH FLORIDA	27	6-10600	1-4250	3-3-1.000	2-1-3	1	1	0	0	16
EASTERN MICHIGAN	22	3-9333	0-3000	2-2-1.000	0-2-2	3	2	0	2	8
at Oklahoma State	34	5-10500	2-4500	6-6-1.000	2-3-5	0	1	0	0	18
at Wake Forest*	33	4-13308	0-5000	0-0000	1-1-2	3	2	1	1	8
FLORIDA STATE*	29	2-10200	0-2000	4-41.000	1-4-5	1	1	0	1	8
at Boston College*	34	4-9444	0-1000	5-6833	1-2-3	2	7	0	0	13
8/8 NORTH CAROLINA*	24	5-9555	4-6667	2-2-1.000	1-0-1	0	0	0	1	16
at 15/17 Virginia*	27	5-7714	1-1-1.000	1-2500	0-1-1	0	2	0	1	12
BYU	27	4-8500	2-3667	4-4-1.000	0-1-1	1	3	1	1	14
at Maryland*	29	4-12333	2-4500	4-6667	0-3-3	1	2	0	1	14
7/5 DUKE*	27	2-3667	0-1000	2-2-1.000	1-0-1	0	3	0	1	6
CLEMSON*	22	1-5200	0-3000	4-4-1.000	1-2-3	2	1	0	0	6
at Miami*	25	3-8250	1-2500	1-2500	0-1-1	5	3	0	1	8
<b>BOSTON COLLEGE*</b>	21	4-11364	1-3333	2-4500	1-0-1	2	0	0	0	11
at 20/21 Florida State*	30	2-12167	2-6333	1-3333	2-2-4	2	1	0	3	7
GEORGIA TECH*	23	2-3667	1-1-1.000	0-0000	1-0-1	2	1	0	0	5
25/arv VIRGINIA*	31	2-6333	1-2500	4-5800	0-4-4	2	1	Ō	1	g

\*- ACC games; # - NIT Season Tip-Off (Blacksburg, Va.).; ^- NIT Season Tip-Off (New York, N.Y.); % - Big 10/ACC Challenge

#### 2011-2012 NOTES

Put up nine points and grabbed two rebounds in the season opener against East Tennessee State ... Put up 18 points and grabbed four rebounds againt Monmouth ... Dropped 31 points, going 12-for-12 from the line against FIU ... Scored 13 points against No. 5 Syracuse ... Scored seven points against Oklahoma State ... Tallied eight points and three rebounds against St. Bonaventure ... Scored seven points and grabbed four rebounds against Kansas State ... Tallied eight points and four assists at Rhode Island ... Scored seven points and added two rebounds against Norfolk State ... Put up 15 points to go along with three assists against Campbell ... Scored 16 points, also adding three rebounds against North Florida ... Scored eight points, adding three assists and two steals against Eastern Michigan ... Buried 18 points and brought down five rebounds at Oklahoma State ... Tallied eight points and three assists at Wake Forest ... Scored eight points and grabbed five rebounds against Florida State ... Tallied 13 points at Boston College ... Rallied for 16 points in the first half after coming off the bench against No. 8 North Carolina ... Scored 12 points, including the game-winning three at No. 15 Virginia ... Led the team with 14 points, scoring in double figures for the fourth straight game ... Scored 14 points and added three rebounds at Maryland ... Scored eight points and dished out five assists at Miami ... Scored 11 points in the win over Boston College ... Tallied seven points and three steals at No. 20 Florida State ... Totaled just five points, but hit the game-winning shot as the clock ran out in overtime to lift the Hokies past Georgia Tech ... Scored nine points and grabbed four rebounds against No. 25 Virginia.

SEASON/CAREER GAME HIGHS POINTS 31 vs FIU (11/15/11) Season Career 41 vs Seton Hall (1/2/10) ACC 23 at NC State (2/10/10) MINUTES PLAYED 38 vs Syracuse (11/24/11) Season 45 vs Maryland (2/27/10) Career 45 vs Maryland (2/27/10) ACC FIELD GOALS MADE Season 8 vs FIU (11/15/11) Career 12 vs UConn (3/22/10) ACC 9 at NC State (2/10/10) **FIELD GOAL ATTEMPTS** 13, 3x, last at Wake Forest (1/7/12) Season 22 vs Seton Hall (1/2), at UNC (1/10/10) Career 22 at North Carolina (1/10/10) ACC **3-PT FIELD GOALS MADE** 4 vs North Carolina (1/19/12) 4 at Miami (1/31/10), vs UNC (1/19/12) 4 at Miami (1/31/10), vs UNC (1/19/12) Season Career ACC **3-PT FIELD GOAL ATTEMPTS** 6 vs UNC (1/19), at FSU (2/16/12) Season Career 8 at Miami (1/31/10) ACC 8 at Miami (1/31/10) FREE THROWS MADE 12 vs FIU (11/15/11) Season Career 20 vs Seton Hall (1/2/10) 9 vs Wake Forest (2/16/10) ACC **FREE THROW ATTEMPTS** 12 vs FIU (11/15/11) Season 21 vs Seton Hall (1/2/10) Career 12 vs Wake Forest (2/16/10) ACC REBOUNDS 5, 3x, last vs Florida State (1/10/12) Season 7, 3x, last vs UConn (3/22/10) Career ACC 7 vs Wake Forest (2/16/10) ASSISTS Season 5 at Miami (2/9/12) Career 6 vs Brown (11/15/09) ACC 5 at Miami (2/9/12) BLOCKS Season 1 at WF (1/7/12), vs BYU (1/25/12) 2 vs UMBC (12/22/09) Career 1, 4x, last at Wake Forest (1/7/12) ACC STEALS 3 at Florida State (2/16/12) Season Career 3 vs Hofstra (12/28/07), at FSU (2/16/12) ACC 3 at Florida State (2/16/12)

Year	GP-GS	Min-Avg.	FGM-FGA-Pct.	3FG-FGA-Pct.	FTM-FTA-Pct.	OffDef.	Reb-Avg.	A-TO	Blk	Stl	TP-Avg.
07-08	26-2	321-12.3	37-104356	10-47213	6-11545	14-23	37-1.4	12-22	2	9	90-3.5
08-09	34-24	702-20.6	55-152362	23-69333	24-30800	15-48	63-1.9	38-36	4	19	157-4.6
09-10	33-33	1155-35.0	174-398437	35-120292	117-155755	33-81	114-3.5	63-57	8	25	500-15.2
10-11	9-8	289-32.1	35-82427	4-18222	20-28714	10-18	28-3.1	13-24	0	8	94-10.4
11-12	28-21	799-28.5	97-245396	27-85318	81-98827	23-50	73-2.6	48-54	3	22	302-10.8
Career	130-88	3266-25.1	398-981406	99-339292	248-322770	95-220	315-2.4	174-193	17	83	1143-8.8







## **ERICK GREEN**

JUNIOR • GUARD • 6-4 • 185 WINCHESTER, VA. • PAUL VI

		SI	EASON	STATIST	rics						
Opponent	Min	FG-A-%	3FG-A-%	FT-A-%	O-D-T	Α	то	Blk	Stl	Pts	
EAST TENNENSSEE ST.		Did Not Play									
MONMOUTH#	23	3-6500	2-2-1.000	3-3-1.000	0-2-2	5	2	1	1	11	
FIU#	25	5-7714	2-3666	0-0000	2-0-2	0	2	0	0	12	
vs. 5 Syracuse^	36	5-10500	4-7571	0-0000	0-5-5	2	1	0	3	14	
vs. Oklahoma State^	39	6-12500	1-1-1.000	5-7714	0-1-1	1	2	0	1	18	
ST. BONAVENTURE	33	5-11455	2-5400	7-8875	0-3-3	4	2	0	2	19	
at Minnesota%	38	9-18500	4-8500	3-3-1.000	1-3-4	4	0	1	1	25	
KANSAS STATE	36	4-17235	0-3000	6-8167	3-4-7	3	3	0	1	14	
at Rhode Island	33	10-14714	2-5400	2-3667	1-1-2	1	1	0	3	24	
NORFOLK STATE	36	4-10400	1-1-1.000	3-3-1.000	0-4-4	1	1	0	3	12	
CAMPBELL	29	3-4750	0-1000	6-6-1.000	1-1-2	6	1	0	2	12	
NORTH FLORIDA	34	5-8625	0-1000	2-2-1.000	0-1-1	8	2	0	2	12	
EASTERN MICHIGAN	23	4-6667	0-2000	4-5800	0-3-3	4	3	0	0	12	
at Oklahoma State	37	6-17353	1-5200	3-3-1.000	2-5-7	3	4	0	1	16	
at Wake Forest*	37	9-18500	1-4250	0-0000	1-6-7	6	3	1	2	19	
FLORIDA STATE*	36	5-14357	1-4250	10-10-1.000	0-2-2	0	0	0	0	21	
at Boston College*		Did Not Play	-								
8/8 NORTH CAROLINA*	34	7-14500	3-8375	0-0000	1-2-3	5	1	0	3	17	
at 15/17 Virginia*	35	5-11455	2-4500	3-5600	0-2-2	2	0	1	2	15	
BYU	33	5-11455	0-4000	1-2500	1-3-4	1	2	0	0	11	
at Maryland*	38	8-21381	2-4500	0-0000	1-1-2	4	1	0	1	18	
7/5 DUKE*	36	6-12500	1-3333	4-4-1.000	0-7-7	1	3	0	1	17	
CLEMSON*	33	3-11273	1-3333	3-4750	1-1-2	2	1	0	2	10	
at Miami*	39	7-17412	0-4000	3-5600	1-4-5	0	2	0	1	17	
BOSTON COLLEGE*	38	4-11364	1-2500	1-2500	0-1-1	2	2	0	2	10	
at 20/21 Florida State*	34	7-15467	2-3667	2-4500	1-3-4	3	2	0	4	18	
GEORGIA TECH*	43	5-13385	2-4500	2-2-1.000	0-3-3	4	1	0	0	14	
#25/arv VIRGINIA*	33	6-10600	2-3667	5-8625	0-2-2	0	0	0	0	19	
at Duke*											

at Clemson\*

NC STATE\*

\*- ACC games; # - NIT Season Tip-Off (Blacksburg, Va.).; ^- NIT Season Tip-Off (New York, N.Y.) % - Big 10/ACC Challenge

#### 2011-2012 NOTES

Missed season opener due to an Achilles strain ... Has scored 10-plus points in every games this season ... Scored 11 points and had five assists in 2011-12 debut ... Scored 12 points and added two rebounds against FIU ... Tallied 14 points and grabbed five rebounds against No. 5 Syracuse ... Tallied 18 points against Oklahoma State ... Went 7-of-8 from the line enroute to a 19-point performance against St. Bonaventure ... Set a new career high with 25 points at Minnesota ... Put up 14 points while grabbing a career-best seven boards versus Kansas State ... Dropped a near career-high 24 points off the bench at Rhode Island ... Scored 12 points and grabed five rebounds against Campbell ... Matched his career high with eight assists, while also adding 12 points against North Florida ... Scored 12 points for the fourthstraight game, also contributing four assists ... Dropped 16 points and brought down seven rebounds at Oklahoma State ... Led the team with 19 points, seven boards and six assists in the ACC opener at Wake Forest ... Went 10-for-10 from the line en-route to a 21-point performance against Florida State ... Missed game at Boston College due to a knee injury ... Led the team with 17 points, while adding five assists against NO. 8 North Carolina ... Paced the squad with 18 points, also handing out four assists at Maryland ... Dropped 17 points and atched a career high with seven rebounds against NO. 7 Duke ... Scored 10 points against Clemson ... Led the team with 17 points, against Clemson ... Led the squad with 18 points, also handing out four assists at Maryland ... Dropped 17 points and added four assists against BVU ... Led the squad with 18 points, also handing out four assists at Maryland ... Dropped 17 points, also handing out four assists at Maryland ... Dropped 17 points, adding five boards at Miami ... Scored 10 points in the win over Boston College ... Paced the squad with 18 points and four sists at Miami ... Scored 10 points in the win over Boston College ... Paced the squad with 18 points,

				VT	
SEAS	ON/CA	REER	GAM	E HIGH	s
POINTS Season Career ACC		25 at M	Ainnesot	a (11/30/11 a (11/30/11 nd (1/20/10	)
<b>MINUT</b> Season Career ACC	ES PLAYED	43 vs G 43 vs G	eorgia Te	ch (2/18/12 ch (2/18/12 ch (2/18/12	) I
FIELD C Season Career ACC	GOALS MA	10 at Rh 12 a	it Maryla	nd (12/7/11 nd (1/20/10 nd (1/20/10	)
FIELD G Season Career ACC	GOAL ATTE	21 a 21 a	ıt Marylaı	nd (1/28/12 nd (1/28/12 nd (1/28/12	)
Season	ELD GOAL 4 vs #5 Syra 4 vs #5 Syra	acuse (11 acuse (11	/23), at N	1inn. (11/30 1inn. (11/30 ch (2/13/11	)
<b>3-PT FII</b> Season Career ACC		n. (11/30/ n. (11/30/	11), vs Ul 11). vs Ul	NC (1/19/12 NC (1/19/12 ke (3/12/11	)
FREETH Season Career ACC	HROWS M/	10 vs F 10 vs F	lorida Sta	nte (1/10/12 nte (1/10/12 nte (1/10/12	)
<b>FREE TH</b> Season Career ACC	HROW ATT	10 vs F 10 vs F	lorida Sta	nte (1/10/12 nte (1/10/12 nte (1/10/12	)
<b>REBOU</b> Season Career ACC	NDS	7, 4x,	last vs D	uke (2/2/12 uke (2/2/12 uke (2/2/12	)
<b>ASSIST</b> Season Career ACC	8, Twice, la	ast vs Nor	th Florid	a (12/19/11 a (12/19/11 rest (1/7/12	)
BLOCKS Season Career ACC		(12/9/09)	, at NC St	nia (1/22/12 tate (2/2/11 tate (2/2/11	)
<b>STEALS</b> Season Career ACC	5 vs UNCO	i (11/21/1	0), vs SBI	ate (2/16/12 U (12/23/10 ate (2/16/12	)
h-Ava	A-TO	Blk	Stl	TP-Avg.	
<b>b-Avg.</b> 31-0.9	31-25	7	17	88-2.6	





	CAR	EER STATIST	ics	
			04 04	Dala Ave

Year	GP-GS	Min-Avg.	FGM-FGA-Pct.	3FG-FGA-Pct.	FTM-FTA-Pct.	OffDef.	Reb-Avg.	A-TO	Blk	Stl	TP-Avg.
09-10	34-1	427-12.6	29-99293	11-40275	19-28679	7-24	31-0.9	31-25	7	17	88-2.6
10-11	32-26	988-30.9	132-319414	26-105248	80-103777	19-54	73-2.3	86-38	9	56	370-11.6
11-12	26-25	891-34.3	146-318459	37-94394	78-97804	17-70	87-3.3	72-42	4	38	407-15.7
Career	92-52	2306-25.1	307-736417	74-239310	177-228776	43-148	191-2.1	189-105	20	111	865-9.4

## **CADARIAN RAINES**

**#4** 



		S	EASON	STATIS	TICS						
Opponent	Min	FG-A-%	3FG-A-%	FT-A-%	O-D-T	Α	то	Blk	Stl	Pts	
EAST TENNENSSEE ST.	14	0-2000	0-0000	0-0000	0-2-2	0	0	1	0	0	
MONMOUTH#	14	2-4500	0-0000	1-5200	3-3-6	2	0	2	2	6	
FIU#	13	1-3333	0-0000	0-0000	0-1-1	1	1	0	0	2	
vs. 5 Syracuse^	16	1-2500	0-0000	1-1-1.000	1-0-1	0	0	0	1	3	
vs. Oklahoma State ^	12	1-3333	0-0000	1-2500	4-5-9	1	0	3	1	3	
ST. BONAVENTURE	8	2-2-1.000	0-0000	2-2-1.000	0-4-4	0	1	1	0	6	
at Minnesota%	7	0-1000	0-0000	0-0000	1-0-1	0	1	0	1	0	
KANSAS STATE	15	3-6500	0-0000	0-0000	3-2-5	0	2	2	1	6	
at Rhode Island	25	6-8750	0-0000	0-0000	1-3-4	1	1	0	3	12	
NORFOLK STATE	23	5-7714	0-0000	0-1000	6-1-7	2	1	1	0	10	
CAMPBELL	17	2-4500	0-0000	1-2500	1-2-3	1	1	0	1	5	
NORTH FLORIDA	18	2-6333	0-0000	0-2000	4-7-11	0	1	3	0	4	
EASTERN MICHIGAN	16	3-4750	0-0000	4-4-1.000	2-2-4	1	1	0	0	10	
at Oklahoma State	18	2-4500	0-0000	0-0000	2-2-4	0	4	1	0	4	
at Wake Forest*	12	0-2000	0-0000	0-0000	1-1-2	0	0	1	1	0	
FLORIDA STATE*	18	2-4500	0-0000	0-0000	4-0-4	0	1	1	0	4	
at Boston College*	12	3-5600	0-0000	1-3333	2-0-2	0	0	0	1	7	
8/8 NORTH CAROLINA*	15	1-2500	0-0000	0-0000	1-1-2	0	0	2	0	2	
at 15/17 Virginia*	9	1-4250	0-0000	0-0000	1-1-2	0	0	0	0	2	
BYU	16	3-3-1.000	0-0000	1-1-1.000	1-3-4	0	1	1	0	7	
at Maryland*	16	2-5400	0-0000	0-0000	2-3-5	0	1	0	0	4	
7/5 DUKE*	11	2-3667	0-0000	0-0000	1-0-1	0	0	0	0	4	
CLEMSON*	15	4-6667	0-0000	0-0000	2-2-4	0	0	1	0	8	
at Miami*	18	0-5000	0-0000	2-2-1.000	1-0-1	1	0	0	1	2	
BOSTON COLLEGE*	11	2-5400	0-0000	0-0000	2-2-4	0	1	0	0	4	
at 20/21 Florida State*	23	2-3667	0-0000	0-2000	2-4-6	1	0	1	1	4	
GEORGIA TECH*	37	4-8500	0-0000	5-8625	2-0-2	2	1	1	2	13	
#25/arv VIRGINIA* at Duke* at Clemson*	28	3-6500	0-0000	0-0000	0-2-2	0	2	0	1	6	

NC STATE\*

\*- ACC games; # - NIT Season Tip-Off (Blacksburg, Va.).; ^- NIT Season Tip-Off (New York, N.Y.); % - Big 10/ACC Challenge

#### 2011-2012 NOTES

Saw 14 minutes of action in the season opener against East Tennessee State ... Tallied six points and six rebounds against Monmouth ... Scored three points against No. 5 Syracuse ... Brought down a career-high nine rebounds and added a season-best three blocks against Oklahoma State ... Didn't miss a shot as he scored six points and grabbed four rebounds in eight minutes of play against St. Bonaventure ... Matched his then-season best for the third time with six points against Kansas State, also adding five boards ... Scored a career-high 12 points, while adding a career-best three steals on defense at Rhode Island ... Scored 10 points and grabbed seven rebounds against Norfolk State ... Tallied five points and three rebounds against Campbell ... Brought down a career-best 11 rebounds while adding three blocks and four points against North Florida ... Was a perfect 4-for-4 from the free throw line en-route to a 10-point, four-rebound performance against Eastern Michigan ... Grabbed four boards and scored four points at Oklahoma State ... Scored four points and brought down four rebounds against Florida State ... Scored seven points at Boston College ... Scored seven points and grabbed seven rebounds against BYU ... Brought down five rebounds and scored four points in first career start at Maryland ... Scored four points against No. 7 Duke ... Scored eight points and grabbed four rebounds against Clemson ... Scored four points and grabbed four rebounds against Boston College ... Brought down six rebounds and added four points at No. 20 Florida State ... Scored a careerhigh 13 points in the win over Georgia Tech ... Scored six points against No. 25 Virginia.

SEASON/0	CAREER GAME HIGHS
<b>POINTS</b> Season Career ACC	13 vs Georgia Tech (2/18/12) 13 vs Georgia Tech (2/18/12) 13 vs Georgia Tech (2/18/12)
MINUTES PLAN Season Career ACC	<b>7ED</b> 37 vs Georgia Tech (2/18/12) 37 vs Georgia Tech (2/18/12) 37 vs Georgia Tech (2/18/12)
FIELD GOALS I Season Career ACC 4	VADE 6 at Rhode Island (12/7/11) 6 at Rhode Island (12/7/11) vs Clemson (2/4), vs GT (2/18/12)
FIELD GOAL A Season S Career ACC	TTEMPTS 8 at URI (12/7/11), vs GT (2/18/12) 9 vs UMBC (12/22/09) 8 vs Georgia Tech (2/18/12)
<b>3-PT FIELD GO</b> Season Career ACC	ALS MADE N/A N/A N/A
<b>3-PT FIELD GO</b> Season Career ACC	AL ATTEMPTS N/A N/A N/A
FREE THROWS Season Career ACC	MADE 5 vs Georgia Tech (2/18/12) 5 vs Georgia Tech (2/18/12) 5 vs Georgia Tech (2/18/12)
FREE THROW A Season Career ACC	ATTEMPTS 8 vs Georgia Tech (2/18/12) 8 vs Georgia Tech (2/18/12) 8 vs Georgia Tech (2/18/12)
<b>REBOUNDS</b> Season Career ACC	11 vs North Florida (12/19/11) 11 vs North Florida (12.19/11) 6 at Florida State (2/16/12)
	2, 3x last vs Georgia Tech (2/18/12) 2, 3x last vs Georgia Tech (2/18/12) 2 vs Georgia Tech (2/18/12)
Career	OSU (11/25), vs N. Florida (12/19) 5 vs UMBC (12/22/09) 1x, last vs Georgia Tech (2/18/12)
<b>STEALS</b> Season Career ACC	3 at Rhode Island (12/7/11) 3 at Rhode Island (12/7/11) 2 vs Georgia Tech (2/18/12)

	CAREER STATISTICS											
Year	GP-GS	Min-Avg.	FGM-FGA-Pct.	3FG-FGA-Pct.	FTM-FTA-Pct.	OffDef.	Reb-Avg.	A-TO	Blk	Stl	TP-Avg.	
09-10	21-0	165-7.9	12-34353	0-0000	7-14500	20-17	37-1.8	3-6	16	4	31-1.5	
10-11	4-0	21-5.3	1-4250	0-0000	0-0000	1-1	2-0.5	0-0	1	0	2-0.5	
11-12	28-4	475-17.0	59-117504	0-0000	19-35543	50-53	103-3.7	13-21	22	20	137-4.9	
Career	53-4	643-12.1	72-155465	0-0000	26-49531	71-71	142-2.7	16-27	39	24	170-3.2	



## **JARELL EDDIE**

SOPHOMORE • FORWARD • 6-7 • 209 CHARLOTTE, N.C. • THE CANNON SCHOOL

		S	EASON	STATIS	TICS						
Opponent	Min	FG-A-%	3FG-A-%	FT-A-%	O-D-T	Α	то	Blk	Stl	Pts	
EAST TENNENSSEE ST.	20	3-7429	1-3333	1-1-1.000	0-2-2	1	1	1	0	8	
MONMOUTH#	18	4-4-1.000	3-3-1.000	2-2-1.000	0-3-3	2	1	0	1	13	
FIU#	20	0-3000	0-1000	0-0000	0-5-5	2	2	0	1	0	
vs. 5 Syracuse^	35	6-14429	2-6333	3-4750	0-4-4	5	0	2	0	17	
vs. Oklahoma State^	17	0-4000	0-3000	4-4-1.000	1-6-7	1	1	0	0	4	
ST. BONAVENTURE	30	3-5600	2-3666	3-4750	0-4-4	1	1	1	2	11	
at Minnesota%	34	1-5200	0-2000	2-2-1.000	2-1-3	0	3	0	0	4	
KANSAS STATE	27	1-5200	0-0000	2-2-1.00	0-5-5	0	2	0	0	4	
at Rhode Island	23	5-6833	3-3-1.000	2-2-1.000	1-5-6	2	0	1	1	15	
NORFOLK STATE	33	6-9667	5-6833	7-7-1.000	0-7-7	1	2	0	1	24	
CAMPBELL	26	5-7714	1-2500	0-0000	0-8-8	1	0	0	1	11	
NORTH FLORIDA	19	3-6500	2-4500	0-0000	0-4-4	0	1	1	0	8	
EASTERN MICHIGAN	24	2-3667	1-2500	1-2500	1-6-7	1	1	0	1	6	
at Oklahoma State	25	4-9444	1-2500	0-0000	1-6-7	0	0	0	0	9	
at Wake Forest*	18	4-7571	4-6667	0-0000	1-2-3	0	4	1	0	12	
FLORIDA STATE*	29	2-7286	0-2000	4-5800	0-3-3	1	1	1	0	8	
at Boston College*	34	2-8200	2-6333	2-2-1.000	2-2-4	0	4	0	2	8	
8/8 NORTH CAROLINA*	36	5-12417	4-7571	1-2500	1-5-6	2	1	0	0	15	
at 15/17 Virginia*	37	3-8375	2-5400	0-0000	1-9-10	2	3	0	0	8	
BYU	37	4-9444	3-7429	1-3333	1-13-14	5	3	0	1	12	
at Maryland*	25	2-4500	1-2500	6-7857	0-3-3	1	2	0	0	11	
7/5 DUKE*	32	3-10300	0-5000	0-0000	0-3-3	1	2	1	0	6	
CLEMSON*	35	5-12417	2-6333	3-3-1.000	1-5-6	3	1	2	0	15	
at Miami*	24	2-6333	2-4500	0-0000	0-7-7	1	2	1	2	6	
BOSTON COLLEGE*	16	1-5200	1-4250	0-0000	0-1-1	0	0	0	0	3	
at 20/21 Florida State*	35	3-7429	2-5400	3-4750	1-6-7	0	0	1	0	11	
GEORGIA TECH*	33	2-6333	2-4500	6-6-1.000	0-1-1	4	0	0	2	12	
#25/arv VIRGINIA* at Duke*	27	1-2500	1-2500	0-0000	1-3-4	0	2	1	0	3	

at Clemson\*

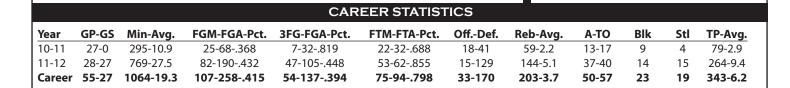
NC STATE\*

\*- ACC games: # - NIT Season Tip-Off (Blacksburg, Vg.).: ^- NIT Season Tip-Off (New York, N.Y.): % - Big 10/ACC Challenge

#### 2011-2012 NOTES

Scored eight points in first career start against East Tennessee State ... Didn't miss a shot as he 13 points and went 3-for-3 from three-point range against Monmouth ... Grabbed five and also had two assists against FIU ... Tallied 17 points and dished out a career-best fiv against No. 5 Syracuse ... Brought down seven boards against Oklahoma State ... Scored and grabbed four boards against St. Bonaventure ... Brought down five rebounds against State ... Missed just one shot and went 3-for-3 from 3-point range, while adding six boards Island ... Scored a career-high 24 points, while also adding seven rebounds against Nor ... Put up 11 points and eight rebounds against Campbell ... Tallied eight points and four against North Florida ... Brought down seven boards and scored six points against Eastern ... Scored nine points and grabbed seven boards at Oklahoma State ... Scored 12 points in opener at Wake Forest ... Scored eight points against Florida State ... Went for eight points rebounds at Boston College ... Went for 15 points and six rebounds against No. 8 North Co Grabbed10 boards, while adding eight points at No. 15 Virginia ... Earned first career doub as he set a new career high for the second straight game with 14 rebounds, while also a points and five assists against BYU ... Scored 11 points, six of which came from the free thro Maryland ... Scored six points and grabbed three rebounds against No. 7 Duke ... Went for and six boards against Clemson ... Grabbed seven rebounds and added six points at Miami 11 points and grabbed seven rebounds at No. 20 Florida State ... Went 6-for-6 from the free the en route to a 12-point, four-assist performance in the win over Georgia Tech.

	VT	
	SEASON/CAREER GAME	HIGHS
Pts 8 13 0 17	POINTSSeason24 vs Norfolk State (Career24 vs Norfolk State (ACC17 at Wake Forest	12/11/11)
4 11 4 4 15	MINUTES PLAYEDSeason37 at UVa (1/22), va BYUCareer37 at UVa (1/22), vs BYUACC37 at Virginia	(1/25/12)
24 11 8 6 9	FIELD GOALS MADE         Season       6 vs Syracuse (11/23), NS         Career       6, 3x, last vs Norfolk State (14/23)         ACC       6 at Wake Forest	12/11/11)
12 8 8 15 8 12	FIELD GOAL ATTEMPTS Season 14 vs Syracuse ( Career 14 vs Syracuse ( ACC 12 vs UNC (1/19), vs Clemson	11/23/11)
11 6 15 6 3	3-PT FIELD GOALS MADE         Season       5 vs Norfolk State (         Career       5 vs Norfolk State (         ACC       4 at WF (1/7/12), vs UNC	12/11/11)
11 12 3	3-PT FIELD GOAL ATTEMPTSSeason7 vs UNC (1/19), vs BYUCareer7 vs UNC (1/19), vs BYUACC7 vs North Carolina	(1/25/12)
	FREE THROWS MADESeason7 vs Norfolk State (Career7 vs Norfolk State (ACC6 vs Georgia Tech	12/11/11)
	FREE THROW ATTEMPTSSeason7 vs NSU (12/11/11), at MdCareer7 vs NSU (12/11/11), at MdACC7 at Maryland	(1/28/12)
e dropped rebounds ive assists 11 points nst Kansas	REBOUNDSSeason14 vs BYUCareer14 vs BYUACC10 at Virginia	(1/25/12)
s at Rhode folk State rebounds Michigan	ASSISTS Season 5 vs Syracuse (11/23/11), vs BYU Career 5 vs Syracuse (11/23/11), vs BYU ACC 4 vs Georgia Tech	(1/25/12)
n the ACC s and four Carolina ble-souble adding 12	BLOCKS Season 2 vs SU (11/23/11), vs Clemson Career 3 at Kansas State ( ACC 2 vs Clemson	11/16/10)
ow line, at 15 points i Scored throw line	STEALSSeason2, 3x last vs Georgia TechCareer2, 3x last vs Geogia TechACC2 at BC (1/14), vs GT	(2/18/12)







## **ROBERT BROWN**

**FRESHM** CLERMONT, F

		S	SEASON	STATIS	TICS						
Opponent	Min	FG-A-%	3FG-A-%	FT-A-%	O-D-T	Α	то	Blk	Stl	Pts	
EAST TENNENSSEE ST.	26	3-7429	3-7429	3-4750	0-3-3	0	0	1	1	12	
MONMOUTH#	30	5-11454	3-6500	6-6-1.000	0-1-1	3	3	0	1	19	
FIU#	21	1-6167	0-4000	0-0000	0-2-2	3	3	1	0	2	
vs. 5 Syracuse^	17	1-4250	1-2500	0-0000	0-1-1	3	2	0	0	3	
vs. Oklahoma State^	24	3-7429	1-3333	1-4250	0-1-1	1	1	0	2	8	
ST. BONAVENTURE	14	1-2500	1-1-1.000	2-2-1.000	1-1-2	4	1	1	0	5	
at Minnesota%	25	5-10500	3-3-1.000	0-0000	0-1-1	3	2	0	2	13	
KANSAS STATE	31	6-17353	2-10200	1-2500	1-2-3	1	1	1	2	15	
at Rhode Island	19	1-5200	0-3000	0-0000	0-1-1	3	1	0	1	2	
NORFOLK STATE	14	1-5200	1-4250	2-2-1.000	1-4-5	1	0	1	0	5	
CAMPBELL	16	1-3333	0-1000	3-4750	0-1-1	3	0	1	0	5	
NORTH FLORIDA	22	6-10600	2-4500	0-0000	1-2-3	1	1	0	2	14	
EASTERN MICHIGAN	17	3-6500	3-6500	0-0000	0-0-0	0	0	0	0	9	
at Oklahoma State	19	4-9444	0-3000	0-1000	1-3-4	1	1	0	0	8	
at Wake Forest*	23	2-6333	1-5200	1-2500	0-0-0	1	0	0	1	6	
FLORIDA STATE*	14	0-3000	0-2000	0-0000	1-0-1	0	4	0	1	0	
at Boston College*	19	2-5400	2-3667	1-2500	0-0-0	0	2	0	1	7	
8/8 NORTH CAROLINA*	32	5-15333	2-7286	0-0000	1-0-1	3	2	0	1	12	
at 15/17 Virginia*	33	2-7286	0-3000	0-0000	0-1-1	5	3	1	2	4	
BYU	35	3-9333	0-3000	2-5500	1-3-4	5	3	0	0	8	
at Maryland*	24	2-6667	1-4250	0-0000	0-3-3	3	3	1	0	5	
7/5 DUKE*	22	1-6167	1-1-1.000	0-0000	0-0-0	1	0	0	1	3	
CLEMSON*	10	1-3333	0-2000	0-0000	0-1-1	3	0	0	0	2	
at Miami*	13	1-5200	1-25000	0-0000	0-3-3	1	1	1	1	3	
BOSTON COLLEGE*	30	3-6500	2-3667	0-0000	1-5-6	2	1	1	1	8	
at 20/21 Florida State*	30	1-6167	0-2000	0-2000	2-1-3	1	0	0	0	2	
GEORGIA TECH*	28	4-8500	2-5400	0-0000	0-2-2	1	1	0	0	10	
#25/arv VIRGINIA*	19	1-5200	0-2000	2-4500	0-0-0	2	2	0	1	4	
at Duke*											

at Clemson\*

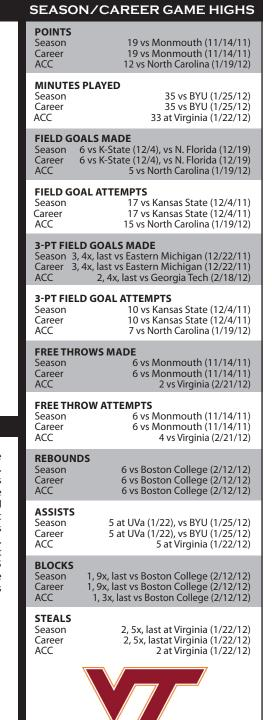
NC STATE\*

\*- ACC games; # - NIT Season Tip-Off (Blacksburg, Va.).; ^- NIT Season Tip-Off (New York, N.Y.); % - Big 10/ACC Challenge

#### 2011-2012 NOTES

Scored 12 points off the bench in debut against East Tennessee State ... Went 6-for-6 from the free throw line and led the team with 19 points off the bench ... Dished out three assists against FIU ... Contributed eight points and two steals against Oklahoma State ... Tallied five points, and four assists against St. Bonaventure ... Went 3-for-3 from 3-point range to score 13 points, while adding three assists at Minnesota ... Scored 15 points and grabbed three rebounds against Kansas State ... Tallied five points and five rebounds against Norfolk State ... Posted five points and three assists against Campbell ... Droped 14 points and added three rebounds against North Florida ... Scored nine points against Eastern Mlchigan ... Scored eight points and grabbed four rebounds at Oklahoma State ... Scored six points at Wake Forest ... Scored seven points at Boston College ... Put up 12 points in first career start against No. 8 North Carolina ... Dished out five assists and added four points at No. 15 Virginia ... Put up right points, five assists and grabbed four rebounds against BYU ... Scored five points and dished out three assists at Maryland ... Scored eight points and grabbed six rebounds against Boston College ... Scored 10 points against Georgia Tech.

	an • Guard • 6-5 • 190 Fla. • Hargrave Mil. Acad.										
S	EASON	STATIS	TICS								
-%	3FG-A-%	FT-A-%	O-D-T	Α	то	Blk	Stl	Pts			
429	3-7429	3-4750	0-3-3	0	0	1	1	12			
454	3-6500	6-6-1.000	0-1-1	3	3	0	1	19			
167	0-4000	0-0000	0-2-2	3	3	1	0	2			
250	1-2500	0-0000	0-1-1	3	2	0	0	3			
120	1 2 222	1 4 250	0 1 1	1	1	0	2	0			





Year	GP-GS	Min-Avg.	<b>FGM-FGA-Pct.</b> 69-192359	3FG-FGA-Pct.	FTM-FTA-Pct.	OffDef.	Reb-Avg.	A-TO	Blk	Stl	TP-Avg.
11-12	28-4	627-21.9	69-192359	32-101317	24-40600	11-42	53-1.9	55-38	10	21	194-6.9



## **DORIAN FINNEY-SMITH**

FRESHMAN • FORWARD • 6-8 • 192 PORTSMOUTH, VA. • I.C. NORCOM

		S	EASON	STATIS	rics						
Opponent	Min	FG-A-%	3FG-A-%	FT-A-%	O-D-T	Α	то	Blk	Stl	Pts	
EAST TENNENSSEE ST.	36	2-7286	0-2000	6-8750	4-12-16	5	2	4	0	10	
MONMOUTH#	22	0-2000	0-0000	1-4250	2-5-7	3	3	0	0	1	
FIU#	34	5-10500	2-4500	2-2-1.000	3-7-10	5	1	0	2	14	
vs. 5 Syracuse^	28	1-3333	0-1000	0-0000	2-5-7	3	4	1	0	2	
vs. Oklahoma State^	38	2-8250	2-4500	4-8500	8-6-14	1	2	0	0	10	
ST. BONAVENTURE	35	4-7571	1-2500	2-4500	5-3-8	3	1	2	0	11	
at Minnesota%	32	1-5200	1-3333	0-0000	1-5-6	1	1	1	1	3	
KANSAS STATE	25	3-7429	0-0000	0-1000	2-5-7	1	1	0	1	6	
at Rhode Island	35	4-11364	2-3667	1-2500	2-4-6	3	4	3	0	11	
NORFOLK STATE	33	3-9333	0-2000	0-1000	3-2-5	2	3	1	0	6	
CAMPBELL	30	2-6333	2-3667	4-6667	1-3-4	2	1	1	0	10	
NORTH FLORIDA	28	3-5600	2-2-1.000	6-6-1.000	4-3-7	4	2	0	2	14	
EASTERN MICHIGAN	31	1-6167	0-2000	4-6667	4-4-8	4	2	1	2	6	
at Oklahoma State	28	1-5200	0-2000	0-0000	5-5-10	1	4	0	1	2	
at Wake Forest*	33	0-1000	0-0000	0-0000	1-6-7	0	0	0	2	0	
FLORIDA STATE*	36	4-9.444	1-2500	0-0000	2-8-10	3	3	0	1	9	
at Boston College*	30	0-4000	0-2000	0-0000	0-8-8	1	1	1	1	0	
8/8 NORTH CAROLINA*	12	0-5000	0-3000	2-2-1.000	1-0-1	0	2	0	1	2	
at 15/17 Virginia*	17	0-1000	0-0000	0-0000	0-1-1	0	2	0	0	0	
BYU	18	0-8000	0-1000	0-0000	2-2-4	1	1	0	1	0	
at Maryland*	17	0-3000	0-2000	1-2500	1-4-5	1	1	0	0	1	
7/5 DUKE*	17	0-4000	0-1000	0-0000	1-1-2	0	2	2	0	0	
CLEMSON*	35	5-8625	2-3667	0-0000	3-5-8	1	1	1	1	12	
at Miami*	32	2-6667	0-1000	0-0000	2-6-8	1	2	1	0	4	
BOSTON COLLEGE*	32	7-10700	1-2500	2-3667	7-1-8	2	2	1	1	17	
at 20/21 Florida State*	30	2-6333	0-2000	1-1-1.000	1-3-4	1	4	1	1	5	
GEORGIA TECH*	20	2-5400	2-3333	0-0000	1-1-2	0	0	1	0	6	
#25/arv VIRGINIA*	28	2-6333	2-4500	2-2-1.000	1-3-4	3	2	0	1	8	
at Duke*											

at Clemson\*

NC STATE\*

\*- ACC games; # - NIT Season Tip-Off (Blacksburg, Va.).; ^- NIT Season Tip-Off (New Yrok, N.Y.); % - Big 10/ACC Challenge

#### 2011-2012 NOTES

Grabbed 16 boards and scored 10 points to become the first freshman to tally a double-double in his debut since Jeff Allen did so in 2007 ... Brought down seven boards against Monmouth ... Posted second career double-double with 14 points and 10 rebounds against FIU ... Earned third career double-double, scroing 10 points and grabbing 14 rebounds against Oklahoma State ... Put up 11 points and added eight boards and three assists against St. Bonaventure ... Grabbed six boards at Minnesota ... Tallied six points and seven rebounds against Kansas State ... Scored 11 points and added six boards at Rhode Island ... Added six points and five rebounds for the Hokies against Norfolk State ... Scored ten points and added four rebounds against Campbell ... Went 6-for-6 from the free throw line en route to a 14-point, seven-rebound performance against North Florida ... Brought down eight boards and added six points against Eastern Michigan ... Grabbed 10 rebounds at Oklahoma State ... Brought down seven rebounds in the ACC opener at Wake Forest ... Neared a double-double with 10 rebounds and nine points against Florida State ... Grabbed eight rebounds at Boston College ... Brought down five rebounds at Maryland ... Bounced back with a 12-point, eight-rebound game against Clemson ... Grabbed eight rebounds at Miami ... Tipped in the gamewinning basket as part of a 17-point, eight-rebound performance againt Boston College ... Scored six points in the win over Georgia Tech ... Scored eight points and brought down four rebounds against Virginia.

SEASO	N/CAREER GAME HIGHS
POINTS Season Career ACC	17 vs Boston College (2/12/12) 17 vs Boston College (2/12/12) 17 vs Boston College (2/12/12)
MINUTES Season Career ACC	PLAYED 38 vs Oklahoma State (11/25/11) 38 vs Oklahoma State (11/25/11) 36 vs Florida State (1/10/12)
FIELD GO Season Career ACC	ALS MADE 7 vs Boston College (2/12/12) 7 vs Boston College (2/12/12) 7 vs Boston College (2/12/12)
FIELD GO Season Career ACC	<b>AL ATTEMPTS</b> 11 at Rhode Island (12/7/11) 11 at Rhode Island (12/7/11) 10 vs Boston College (2/12/12)
<b>3-PT FIEL</b> Season Career ACC	D GOALS MADE 2, 8x, last vs Virginia (2/21/12) 2, 8x, last vs Virginia (2/21/12) 2, 3x, last vs Virginia (2/21/12)
<b>3-PT FIEL</b> Season Career ACC	D GOAL ATTEMPTS 4, 3x, last vs Virginia (2/21/12) 4, 3x, last vs Virginia (2/21/12) 4 vs Virginia (2/21/12)
FREE THR Season Career ACC	6 vs ETSU (11/12), vs N. Florida (12/19) 6 vs ETSU (11/12), vs N. Florida (12/19) 2, 3x, last vs Virginia (2/21/12)
<b>FREE THR</b> Season Career ACC	<b>OW ATTEMPTS</b> 8 vs ETSU (11/12), vs OSU (11/25) 8 vs ETSU (11/12), vs OSU (11/25) 3 vs Boston College (2/12/12)
<b>REBOUNI</b> Season Career ACC	DS 16 vs ETSU (11/12/11) 16 vs ETSU (11/12/11) 10 vs Florida State (1/10/12)
ASSISTS Season Career ACC	5 vs ETSU (11/12), vs FIU (11/15) 5 vs ETSU (11/12), vs FIU (11/15) 3 vs FSU (1/10), vs Virginia (2/21/12)
BLOCKS Season Career ACC	4 vs ETSU (11/12/11) 4 vs ETSU (11/12/11) 2 vs Duke (2/2/12)
<b>STEALS</b> Season Career ACC	2, 4x, last at Wake Forest (1/7/12) 2, 4x, at Wake Forest (1/7/12) 2 at Wake Forest (1/7/12)

Year	GP-GS	Min-Avg.	FGM-FGA-Pct.	3FG-FGA-Pct.	FTM-FTA-Pct.	OffDef.	Reb-Avg.	A-TO	Blk	Stl	TP-Avg.
11-12	28-26	792-28.3	56-167335	20-56357	38-58655	69-118	187-6.7	52-54	22	19	170-6.1

**CAREER STATISTICS** 



## **C.J. BARKSDALE**

**FRESHMAN** • FORWAR DANVILLE, VA. • HARGE

#### SEASON STAT

Opponent	Min	FG-A-%	3FG-A-%	FT-A-%	O-D-T	А	то	Blk	Stl	Pts	_
Opponent EAST TENNENSSEE ST.	18	2-6333	0-0000	1-4250	3-4-7	0	0	<b>DIK</b>	<b>50</b>	5	
MONMOUTH#	20	0-1000	0-0000	0-0000	2-4-6	0	0	0	0	0	
FIU#	20	1-1-1.000	0-0000	0-0000	0-0-0	0	1	1	0	2	
vs. 5 Syracuse^	1	0-0000	0-0000	0-0000	1-0-1	0	1	0	0	0	
vs. Oklahoma State^	9	1-1-1.000	0-0000	1-1-1.000	1-0-1	0	0	1	0	3	
ST. BONAVENTURE	8	0-1000	0-0000	0-0000	0-2-2	0	0	1	0	0	
at Minnesota%	3	0-0000	0-0000	0-0000	0-2-2	0	0	0	0	0	
KANSAS STATE	17	1-1-1.000	0-0000	4-4-1.000	2-2-4	0	2	1	1	6	
at Rhode Island	17	2-3667	0-0000	2-2-1.000	3-4-7	2	2	0	0	6	
NORFOLK STATE	8	1-2500	0-0000	1-2500	2-1-3	0	0	0	0	3	
CAMPBELL	15	3-3-1.000	0-0000	2-2-1.000	1-1-2	0	0	1	0	8	
NORTH FLORIDA	16	3-3-1.000	0-0000	2-2-1.000	0-2-2	0	2	0	2	8	
EASTERN MICHIGAN	18	3-7429	0-0000	0-0000	6-4-10	2	1	ő	1	6	
at Oklahoma State	12	0-1000	0-0000	2-2-1.000	1-2-3	0	Ö	0	Ó	2	
at Wake Forest*	7	0-1000	0-0000	0-0000	0-1-1	0	0	0	0	0	
FLORIDA STATE*	18	2-8250	0-0000	3-4750	3-0-3	1	0	Ő	2	7	
at Boston College*	20	1-1-1.000	0-0000	4-6667	1-3-4	0	0	Ő	1	6	
8/8 NORTH CAROLINA*	10	0-3000	0-0000	0-0000	1-0-1	1	0	Ő	0	0	
at 15/17 Virginia*	12	1-1-1.000	0-0000	0-0000	0-2-2	0	0	Ő	0	2	
BYU	10	1-3333	0-0000	2-2-1.000	2-1-3	1	1	ő	ő	4	
at Maryland*	10	0-1000	0-0000	0-0000	1-0-1	0	0	ő	ő	0	
7/5 DUKE*	6	0-0000	0-0000	0-0000	1-2-3	õ	Ő	ő	ŏ	Ő	
CLEMSON*	7	0-2000	0-0000	0-0000	0-1-1	õ	Ő	ő	ő	0	
at Miami*	6	0-0000	0-0000	0-0000	2-0-2	õ	Ő	ő	ŏ	0	
BOSTON COLLEGE*	12	1-4250	0-0000	1-1-1.000	2-1-3	1	Ő	ő	ő	3	
at 20/21 Florida State*		Did Not Play		1 1 1.000	215		Ŭ	0	0	5	
GEORGIA TECH*	20	3-5600	0-0000	2-3667	0-4-4	0	1	0	1	8	
#25/ arv VIRGINIA*	12	1-2500	0-0000	0-0000	1-0-1	Ő	Ó	Ő	0	2	
at Duke*	12	1 2 .500	0.000	0.000		5	0	0	0	2	
at Clemson*											

at Clemson\* NC STATE\*

\*- ACC games; # - NIT Season Tip-Off (Blacksburg, Va.).; ^- NIT Season Tip-Off (New York, N.Y.); % - Big 10/ACC Challenge

#### 2011-2012 NOTES

Scored five points and grabbed seven boards in the season opener versus East Tennessee State ... Brought down six boards against Monmouth ... Scored three points in nine minutes of action against Oklahoma State ... Didn't miss a shot, going 4-for-4 from the free throw line to score six points, while also adding four rebounds ... Tallied three points and three rebounds against Norfolk State ... Scored eight points, never missing a shot, against Campbell ... Did not miss a shot for the second straight game, matching his season-best with eight points against North Florida ... Grabbed a career-high 10 boards and added six points against Eastern Michigan ... Grabbed thre rebounds and scored two points at Oklahoma State ... Scored seven points and brought down three rebounds against Florida State ... Scored six points and grabbed four boards at Boston College ... Grabbed three rebounds and scored four points against BYU ... Brought down three rebounds against No. 7 Duke ... Missed the game at No. 20 Florida State after suffering an injury against Boston College ... Returned to play against Georgia Tech and scored eight points, also grabbing four rebounds in 20 minutes of play.

RD	• 6-8 /E M	3		. – .			#42
rist	ICS						SEASON/CAREER GAME HIGHS
<b>-A-%</b> 4250 0000 0000	<b>O-D-T</b> 3-4-7 2-4-6 0-0-0	<b>A</b> 0 0 0	<b>TO</b> 0 1	<b>Bik</b> 0 0 1	<b>Sti</b> 0 0 0	<b>Pts</b> 5 0 2	POINTSSeason8, 3x last vs Georgia Tech (2/18/12)Career8, 3x last vs Georgia Tech (2/18/12)ACC8 vs Georgia Tech (2/18/12)
0000	1-0-1	0			0	0	

#### 14), vs GT (2/18/12) **FIELD GOALS MADE** Season 3, 4x, last vs Georgia Tech (2/18/12) Career 3, 4x, lastvs Georgia Tech (2/18/12) ACC 3 vs Georgia Tech (2/18/12) **FIELD GOAL ATTEMPTS** 8 vs Florida State (1/10/12) Season Career 8 vs Florida State (1/10/12) ACC 8 vs Florida State (1/10/12) **3-PT FIELD GOALS MADE**

#### N/A Career ACC N/A **3-PT FIELD GOAL ATTEMPTS** N/A Season C

ACC	N/A N/A
FREE THROW	
Season	4 vs KSU (12/4/11), at BC (1/14/12)
Career	4 vs KSU (12/4/11), at BC (1/14/12)
ACC	4 at Boston College (1/14/12)

KEE I HKG	JWS MADE
eason	4 vs KSU (12/4/11), at BC (1/14/12)
areer	4 vs KSU (12/4/11), at BC (1/14/12)
CC	4 at Boston College (1/14/12)

#### **FREE THROW ATTEMPTS**

Season	6 at Boston College (1/14/12)
Career	6 at Boston College (1/14/12)
ACC	6 at Boston College (1/14/12)

BOUNDS	
ason	10 vs Eastern Michigan (12/22/11)
reer	10 vs Eastern Michigan (12/22/11)
C	4 at BC (1/14), vs GT (2/18/12)

ASSISTS	
Season	2 at URI (12/7), vs EMU (12/22)
Career	2 at URI (12/7), vs EMU (12/22)
ACC	1, 3x, last vs Boston Colege (2/12/12)

#### BLOCKS Season

Career ACC

REI

Sea

Car AC

Season

1, 5x, last vs Campbell (12/17/11) 1, 5x, last vs Campbell (12/17/11) N/Á

### STEALS

2 vs N. Florida (12/19/11), FSU (1/10/12) Season 2 vs N. Florida (12/19/11), FSU (1/10/12) Career 2 vs Florida State (1/10/12) ACC



#### **CAREER STATISTICS**

Year	GP-GS	Min-Avg.	FGM-FGA-Pct.	3FG-FGA-Pct.	FTM-FTA-Pct.	OffDef.	Reb-Avg.	A-TO	Blk	Stl	TP-Avg.
11-12	27-12	321-11.9	7-61443	0-0000	27-35771	36-41	77-2.9	9-11	5	8	81-3.0



N/A

## **MARQUIS RANKIN**

FRESHMAN • GUARD • 6-1 • 165 CHARLOTTE, N.C. • HARGRAVE MIL. ACAD.

#### SEASON STATISTICS

<b>a</b> .			256 4 4				-		6.1	
Opponent	Min	FG-A-%	3FG-A-%	FT-A-%	O-D-T	Α	то	Blk	Stl	Pts
EAST TENNENSSEE ST.		id Not Play								
MONMOUTH#		id Not Play								
FIU#		id Not Play								
vs. 5 Syracuse^		id Not Play								
vs. Oklahoma State^		id Not Play								
ST. BONAVENTURE		id Not Play								
at Minnesota%		id Not Play								
KANSAS STATE	7	1-1-1.000	0-0000	0-2000	1-0-1	1	1	0	0	2
at Rhode Island	12	0-0000	0-0000	0-0000	0-0-0	1	1	0	0	0
NORFOLK STATE	7	0-2000	0-0000	0-0000	1-0-1	2	1	0	0	0
CAMPBELL	14	2-4500	0-1000	0-0000	0-0-0	1	0	0	1	4
NORTH FLORIDA	16	0-3000	0-1000	0-0000	0-2-2	4	0	0	2	0
EASTERN MICHIGAN	18	2-3667	2-3667	0-0000	0-0-0	1	2	1	0	6
at Oklahoma State	5	0-0000	0-0000	0-0000	0-0-0	0	0	0	0	0
at Wake Forest*	9	1-6167	0-2000	0-0000	1-0-1	0	0	0	0	2
FLORIDA STATE*	5	1-1-1.000	0-0000	0-1000	0-0-0	0	2	1	0	2
at Boston College*	23	0-8000	0-2000	4-4-1.000	0-4-4	3	3	0	1	4
8/8 NORTH CAROLINA*	12	1-4250	0-0000	0-0000	0-2-2	3	0	1	0	2
at 15/17 Virginia*	8	1-1-1.000	0-0000	0-0000	0-1-1	0	1	0	0	2
BYU	C	id Not Play								
at Maryland*	11	1-1-1.000	0-0000	0-1000	1-0-1	2	0	0	1	2
7/5 DUKE*	20	3-6500	1-2500	1-2500	0-2-2	0	1	0	0	8
CLEMSON*	18	3-6500	1-3333	1-1-1.000	1-0-1	1	2	0	1	8
at Miami*	21	1-3333	1-2.500	0-0000	1-3-4	0	1	0	0	3
BOSTON COLLEGE*	12	0-2000	0-1000	0-0000	0-2-2	1	2	0	0	0
at 20/21 Florida State*	18	0-3000	0-0000	0-0000	0-1-1	1	0	0	0	0
GEORGIA TECH*	21	2-4500	2-3667	0-0000	0-0-0	1	0	0	2	6
#25/arv VIRGINIA*	22	2-3667	2-3667	2-2-1.000	0-1-1	1	2	0	0	8
at Duke*										
at Clemson*										

NC STATE\*

\*- ACC games; # - NIT Season Tip-Off (Blacksburg, Va.).; ^- NIT Season Tip-Off (New York, N.Y.); % - Big 10/ACC Challenge

#### 2011-2012 NOTES

Made collegiate debut against Kansas State after missing the first seven games recovering from knee surgery ... Scored two points and added an assist and a rebound against Kansas State ... Grabbed one rebound and added two assists against Norfolk State ... Scored four points, adding an assist and a steal against Campbell ... Dished out four assists and added two steals against North Florida ... Scored six points against Eastern Michigan ... Scored two points in his first ACC action at Wake Forest ... Scored two points against Florida State ... Grabbed four boards and scored four points at Boston College ... Scored eight points against No. 7 Duke ... Contributed eight points in the win over Clemson ... Scored six points in the win over Georgia Tech ... Scored eight points against No. 25 Virginia.

	CAREER STATISTICS													
Year	GP-GS	Min-Avg.	FGM-FGA-Pct.	3FG-FGA-Pct.	FTM-FTA-Pct.	OffDef.	Reb-Avg.	A-TO	Blk	Stl	TP-Avg.			
11-12	20-6	279-14.0	21-61344	9-23391	8-13615	6-18	24-1.2	23-19	3	8	59-3.0			



SEASON/CAREER GAME HIGHS
POINTS           Season         8, 3x, last vs Virginia (2/21/12)           Career         8, 3x, last vs Virginia (2/21/12)           ACC         8, 3x, last vs Virginia (2/21/12)
MINUTES PLAYEDSeason23 at Boston College (1/14/12)Career23 at Boston College (1/14/12)ACC23 at Boston College (1/14/12)
FIELD GOALS MADE           Season         3 vs Duke (2/2), vs Clemson (2/4/12)           Career         3 vs Duke (2/2), vs Clemson (2/4/12)           ACC         3 vs Duke (2/2), vs Clemson (2/4/12)
FIELD GOAL ATTEMPTSSeason8 at Boston College (1/14/12)Career8 at Boston College (1/14/12)ACC8 at Boston College (1/14/12)
S-PT FIELD GOALS MADE           Season         2, 3x, last vs Virginia (2/21/12)           Career         2, 3x, last vs Virginia (2/21/12)           ACC         2 vs GT (2/18), vs Virginia (2/21/12)
S-PT FIELD GOAL ATTEMPTSSeason3, 4x, last vs Virginia (2/21/12)Career3, 4x, last vs Virginia (2/21/12)ACC3, 3x, last vs Virginia (2/21/12)
FREE THROWS MADESeason4 at Boston College (1/14/12)Career4 at Boston College (1/14/12)ACC4 at Boston College (1/14/12)
FREE THROW ATTEMPTSSeason4 at Boston College (1/14/12)Career4 at Boston College (1/14/12)ACC4 at Boston College (1/14/12)
REBOUNDS           Season         4 at BC(1/14), at Miami (2/9/12)           Career         4 at BC (1/14), at Miami (2/9/12)           ACC         4 at BC (1/14), at Miami (2/9/12)
ASSISTS         4 vs North Florida (12/19/11)           Career         4 vs North Florida (12/19/11)           ACC         3 at BC (1/14/12), vs UNC (1/19/12)
BLOCKS           Season         1 vs EMU (12/22/11), FSU (1/10/12)           Career         1 vs EMU (12/22/11), FSU (1/10/12)           ACC         1 vs Florida State (1/10/12)
STEALS           Season 2 vs N. Florida (12/19/11), vs GT (2/18/12)           Career 2 vs N. Florida (12/19/11), vs GT (2/18/12)           ACC         2 vs Georgia Tech (2/18/12)



## JOEY RACER SENIOR • GUARD • 6-1 • 165

BERRYVILLE, VA. • CLARKE COUNTY

#### SEASON STATISTICS

Opponent	Min	FG-A-%	3FG-A-%	FT-A-%	O-D-T	Α	то	Blk	Stl	Pts	
MONMOUTH#	5	0-0000	0-0000	0-0000	0-0-0	0	2	0	0	0	
FIU#	1	1-1-1.000	0-0000	0-0000	0-1-1	0	0	0	0	2	
CAMPBELL	3	0-2000	0-0000	0-0000	0-1-1	0	1	0	0	0	
NORTH FLORIDA	2	0-1000	0-0000	0-0000	0-0-0	0	0	0	0	0	
EASTERN MICHIGAN	3	0-2000	0-2000	0-0000	2-0-2	0	1	0	0	0	

\*- ACC games; # - NIT Season Tip-Off (Blacksburg, Va.)

**#24** 



#### 2010-2011 NOTES

Saw five minutes on the court against Monmouth ... Made only shot and added a rebound against FIU ... Brought down one rebound in three minutes of action against Campbell ... Saw two minutes of action against North Florida ... Grabbed two rebounds against Eastern Michigan.

## **WILL JOHNSTON**

Freshman • Guard • 6-3 • 185 Midlothian, Va. • Midlothian #25



SEASON STATISTICS

Opponent	Min	FG-A-%	3FG-A-%	FT-A-%	O-D-T	Α	то	Blk	Stl	Pts
CAMPBELL	3	0-0000	0-0000	0-0000	0-0-0	0	0	0	0	0
NORTH FLORIDA	2	0-1000	0-1000	0-0000	0-0-0	0	0	0	0	0
EASTERN MICHIGAN	3	1-2500	1-2500	0-0000	0-0-0	0	0	0	0	3
at 15/17 Virginia*	0+	0-0000	0-0000	0-0000	0-0-0	0	0	0	0	0

\*- ACC games



Made collegiate debut against Campbell ... Saw two minutes of action against North Florida ... Scored first collegiate points sinking one three against Eastern Michigan.

## **JOEY van ZEGEREN**

FRESHMAN • FORWARD • 6-10 • 220 HOOGEVEEN, THE NETHERLANDS • CANARIAS

### SEASON STATISTICS

Opponent	Min	FG-A-%	3FG-A-%	FT-A-%	O-D-T	Α	то	Blk	Stl	Pts
EAST TENNENSSEE ST.	2	0-0-0.00	0-0000	0-0000	0-0-0	0	0	0	0	0
MONMOUTH#	5	0-0000	0-0000	0-0000	0-0-0	0	0	1	0	0
FIU#	1	0-0000	0-0000	0-0000	0-0-0	0	0	0	0	0

#### 2010-2011 NOTES

Saw two minutes of action in season opener against East Tennessee State ... Blocked one shot in five minutes of action against Monmouth ... Will apply for a medical redshirt this season due to a concussion suffered early in the season and continued syptoms.

#### VIRGINIA TECH 64, EAST TENN. STATE 53

#### NOV. 12, 2011 • 2 P.M. • BLACKSBURG, VA.

In a day of impressive debuts, Tech began the 2011-12 season with a 64-53 win over East Tennessee State, moving to 9-0 in home openers under head coach Seth Greenberg. Dorian Finney-Smith highlighted the season-opening victory as he became the first freshman since Jeff Allen in 2007 to notch a double-double in his first game. Finney-Smith began his collegiate career with 10 points and 16 rebounds against the Bucs, while his classmate Robert Brown came off the bench for Tech and dropped 12 points in the outing.

Without point guard Erick Green (strained Achilles) the Hokies did see the return of Dorenzo Hudson, who missed most of the 2010-11 season with a foot injury. Green's replacement in the starting line-up, sophomore Tyrone Garland, did not diappoint in his first career start. Garland scored 13 points, while going 7-of-8 from the line.

ETSU took command of the game early on, but a 9-0 run by the Hokies just before halftime put them up 24-21 at the break. Tech carried that momentum into the second half, as it teatered with a 10-point lead for much of the second period.

Finney-Smith added an impressive five assists for the Hokies in his debut, while Victor Davila began his senior season with seven points and six boards. Adam Sollazzo led ETSU with 13 points.

#### ETSU (0-1, 0-0 A-Sun)

Player	MP	FG	FT	TR	PF	Α	то	Blk	Stl	TP
Sheldon Cooley, g	37	5-16	0-1	1	2	1	3	0	3	10
Tommy Hubbard, g	35	0-5	2-2	3	5	0	1	0	1	2
Adam Sollazzo, g	28	5-14	2-5	7	1	2	4	0	0	13
Isiah Brown, f	27	2-8	6-9	б	5	1	0	1	0	10
J.C. Ward, c	16	0-1	2-2	2	1	0	0	0	0	2
Jarvis Jones	9	0-1	0-0	0	1	0	1	0	0	0
Rashawn Rembert	4	0-1	1-2	1	0	0	0	0	0	1
Marcus Dubose	24	4-12	0-0	4	2	0	4	0	1	9
Lukas Poderis	20	3-6	0-1	7	2	0	0	0	0	6
TEAM				8						
Totals	200	19-64	13-22	39	19	4	13	1	5	53

#### VIRGINIA TECH (1-0, 0-0 ACC)

		• • •	0,0	-						
<u>Player</u>	MP	FG	FT	TR	PF	Α	TO	Blk	Stl	TP
Dorenzo Hudson, g	37	3-7	2-3	2	1	1	4	0	1	9
Tyrone Garland, g	24	3-7	7-8	0	3	3	7	0	2	13
Victor Davila, f	23	3-5	1-2	б	3	3	0	2	0	7
Dorian Finney-Smith	n,f36	2-7	6-8	16	4	5	2	4	0	10
Jarell Eddie, f	20	3-7	1-1	2	4	1	1	1	0	8
Robert Brown	26	3-7	3-4	3	2	0	0	1	1	12
Joey van Zegeren	2	0-0	0-0	0	1	0	0	0	0	0
Cadarian Raines	14	0-2	0-0	2	1	0	0	1	3	0
C.J. Barksdale	18	2-6	1-4	7	0	0	0	0	0	5
TEAM				4			1			
Totals	200	19-48	21-30	42	19	13	15	9	7	64
3-Pointers Blocks VT 9 (Fin Steals	ney-	Smith	4, Davi	ETS ila 2	U 2 , Bro	(Du own	ibos , Ed ETSI	e, So die, I J 1 (	ollaz Rair Brov	izo) ies) wn)
			0 5 (0)		, .,	<i></i>		.,		
Officials Technicals Attendance							· ·····		No	one
Percentages:										
ETSU		FG%	20.70	250	0/-	11	0	ET0	65	0.1
		FG%							o5 67	
Virginia Tech		FG%	.39.0	350	J%	. 27.	ö.	F19	0/	0.0
ETSU		21		32					53	,
Virginia Tech		21		32 40			_		64	
virginia iech		24		40			_		04	+

## GAME 2

## VIRGINIA TECH 91, MONMOUTH 46

#### NOV. 14, 2011 • 7 P.M. • BLACKSBURG, VA.

Virginia Tech cruised to victory with a 91-46 romping of Monmouth in the first round of the NIT Season Tip-Off. Freshman Robert Brown led all scorers with 19 points in the game, after dropping 12 in his collegiate debut just days prior. Brown was one of five Hokies who scored in double figures, including junior Erick Green, who dropped 11 points in his season debut.

Tech took control of the game early, shooting 64-percent in the first half and holding Monmouth to an eight-minute field goal drought. n the second half, the Hokies blew things open by using a 19-2 run to start the half and taking a 25-point lead, 61-26, on a basket by Brown with 12:17 remaining. The Hawks missed 10 of their first 11 shots in the second half.

Coming off the bench for Tech, sophomore Tyrone Garland tallied a career-high 18 points in the victory, as did senior Dorenzo Hudson. Sophomore Jarell Eddie did not miss a shot, going 4-for-4 from the field, and finished the day with 13 points.

Ed Waite was the only player in double figures for Monmouth as he put together a double-double with 12 points and 11 boards off the bench.

#### **MONMOUTH (0-2, 0-0 NEC)**

Player	MP	FG	FT	TR	PF	Α	то	Blk	Stl	TP
Dion Nesmith, g	25	2-8	4-4	2	5	0	2	0	1	8
Jesse Steele, g	29	2-8	0-0	1	1	1	3	0	1	5
Andrew Nicholas, g	14	1-6	0-2	0	3	1	1	0	0	2
Mike Myers Keitt, f	25	2-9	2-3	5	0	0	2	0	1	6
Phill Wait, c	28	2-4	1-6	3	2	0	3	0	0	5
Max Dileo	7	0-1	0-0	1	0	0	1	0	0	0
Will Campbell	22	1-7	1-3	5	4	0	2	0	0	3
Mykel Harris	17	0-3	5-6	1	4	0	0	0	0	5
Daniel James	7	0-1	0-0	1	1	1	0	0	0	0
Ed Waite	26	5-9	2-5	11	3	1	1	0	0	12
TEAM				5						
Totals	200	15-56	15-29	35	23	4	15	0	3	46

#### VIRGINIA TECH (2-0, 0-0 ACC) <u>P</u> D

Player	MP		FT	TR	PF	Α	то	Blk	Stl	TP
Dorenzo Hudson, g	24	7-10	4-6	4	1	3	0	0	2	18
Erick Green, g	23	3-6	3-3		1	5	2	1	1	11
Jarell Eddie, g	18	4-4	2-2		3	2	1	0	1	13
Victor Davila, f	18	2-3	2-6		3	0	2	2	0	б
Dorian Finney-Smith	n,f 22	0-2	1-4	7	4	3	3	0	0	1
Robert Brown	30	5-11	6-6	1	3	3	3	0	1	19
Joey van Zegeren	7	0-0	0-0	0	1	0	0	1	0	0
Cadarian Raines	14	2-4	1-5		3	2	0	2	2	5
Tyrone Garland	19	7-7	2-3	2	1	1	1	0	1	18
Joey Racer	5	0-0	0-0	0	1	0	2	0	0	0
C.J. Barksdale	20	0-1	0-0	6	3	1	0	0	0	0
TEAM				4						
	200	30-48	21-3	5 40	24	20	14	6	8	91
B-Pointers	/T 6 (D n 2, Ra	avila 2	, Rain , Brov	nes 2 vn, E	, Gr	een e, G	MI , var arla	J1 (9 n Ze nd, 9	Stee ger N V Gre	ele) en) U 0 T 8 en)
Totals 3-Pointers	/T 6 (D n 2, Ra	avila 2 ines 2,	, Rain , Brov /IU 3 (	vn, E Myer	, Gr ddi s Ke	een e, G	, var , var arla Nesn	J1 (S n Ze nd, o nith,	Stee ger N V Gre Ste	ele) en) U 0 T 8 en) ele)
3-Pointers	/T 6 (D n 2, Ra	avila 2 ines 2,	, Rain , Brov /IU 3 (	vn, E Myer Stera	, Gr ddi s Ke	een e, G itt, I e, D	, var arla Nesn	J1 (! n Ze nd, ( nith,	Stee ger V Gre Ste Valt	ele) en) U 0 T 8 en) ele) ton
3-Pointers	/T 6 (D n 2, Ra	avila 2 ines 2,	, Rain , Brov /IU 3 (	vn, E Myer Stera	, Gri ddi s Ke ator %	een e, G itt, I e, D	MI , var arla Nesn	J1 (! n Ze nd, ( nith,	Stee ger M V Gre Ste Vali Nc X	ele) en) U 0 T 8 en) ele) ton xxx (XX
3-Pointers	/T 6 (D n 2, Ra	avila 2 iines 2,	, Rain , Brov //U 3 ( 6.8 2.5	vn, E Myer Stera	, Gri ddi s Ke ator %	een e, G itt, I e, D	MI , var arla Nesn	1 (! 1 Ze nd, ! nith, tto, \ FT%	Stee ger M V Gre Ste Vali Nc X	ele) en) U 0 T 8 en) ele) ton cone (XX 1.7 0.0

## GAME 3

#### **VIRGINIA TECH 78, FIU 63**

#### NOV. 15, 2011 • 6 P.M. • BLACKSBURG, VA.

Punching its ticket to New York City, Virginia Tech earned a spot in the NIT Season Tip-Off Semifinals with a 78-63 win over Florida International in the second round of the touranament at Cassell Coliseum. Senior Dorenzo Hudson speadheaded the Tech offense with 31 points, marking the most by him since his 41-point outburst against Seton Hall on Jan. 2, 2010, in Mexico.

The Hokies led by as many as 13 in the first half against the Panthers, but saw FIU cut the lead to 39-34 on a basket by Dominique Ferguson with 14:28 remaining. Tech answered by going on a 16-7 run, scoring on seven straight possessions. Freshman Dorian Finney-Smith's three-point play with 10:21 remaining ended the run, giving the Hokies a 55-41 cushion. Tech went on to lead by as many as 19, cruising to the victory.

Hudson hit 8-of-13 from the floor, including 3-of-5 from beyond the 3-point arc. He connected on all 12 of his free-throw attempts, and he added five rebounds and two assists.

Finney-Smith recorded the second double-double of his young career as he added 14 points and 10 boards for the Hokies, also dishing out five assists. FIU's Jeremy Allen led four Panthers in double figures with 15 points in the loss.

#### FIU (1-1, 0-0 Sun Belt)

Player	MP	FG	FT	TR	PF	Α	то	Blk	Stl	TP
Phil Taylor, g	33	4-12	4-4	3	2	4	2	0	0	13
DeJuan Wright, g	31	2-8	2-2	4	4	1	2	0	3	7
Jeremy Allen, g	29	3-9	7-8	0	2	1	2	0	2	15
Tola Akomolafe, g	35	4-7	3-3	7	2	0	1	1	1	11
Dominique Fergusor	n,f 35	4-13	3-6	5	5	1	2	2	1	11
Manuel Nunez	2	0-0	0-0	0	0	0	0	0	0	0
Deric Hill	2	0-1	0-0	0	0	0	0	0	0	0
Steven Miro	1	0-0	0-0	0	0	0	0	0	0	0
Cameron Bell	7	1-3	0-0	1	2	0	0	0	0	2
Gilles Dierickx	8	0-0	0-0	0	2	0	1	0	0	0
Richaud Pack	12	1-2	0-0	3	0	2	1	0	0	2
Tanner Wozniack	5	1-2	0-0	0	2	0	0	0	0	2
TEAM				6						
Totals	200	20-57	19-23	29	21	9	11	3	7	63

#### VIRGINIA TECH (3-0, 0-0 ACC)

VIRGINIA LEG	-п	(3-0	י, ט-	0/	4C	C)				
Player	MP	FG	FT	TR	PF	Α	то	Blk	Stl	TP
Dorenzo Hudson, g	34	8-13	12-12	2 5	0	2	3	0	0	31
Erick Green, g	25	5-7	0-0	2	2	0	2	0	0	12
Jarell Eddie, g	20	0-3	0-0	5	3	2	2	0	1	0
Victor Davila, f	26	5-6	1-4	7	4	2	1	3	0	11
Dorian Finney-Smith, f	34	5-10	2-2	10	3	5	1	0	2	14
Robert Brown	21	1-6	0-0	2	1	3	3	1	0	2
Joey van Zegeren	1	0-0	0-0	0	0	0	0	0	0	0
Cadarian Raines	13	1-3	0-0	1	4	1	1	0	0	2
Tyrone Garland	17	1-4	0-1	0	3	5	2	0	0	2
Joey Racer	1	1-1	0-0	1	0	0	0	0	0	2
C.J. Barksdale	8	1-1	0-0	0	2	0	1	1	0	2
TEAM				2						
Totals 2	00	28-54	15-19	<del>9</del> 35	22	20	16	5	3	78
Blocks Steals FIU 7 Officials Technicals Attendance	' (Wı	V right 3,	T 5 (D . FIU 3 V , Allei	0avili 3 (Fe T 3 ( n 2, <i>i</i>	a 3, rgu Finr Ako .Cal	Barl son ney-: mol nill,	ksda 2, A Smit lafe, Luc	ale, E kon th 2, Ferg kie, f	Brov nola Edo gus Cor No	vn) afe) die) on) bin
Percentages:										
FIU		G%3		3FG				FT%		
Virginia Tech	F	G%5	1.9	3FG	%	36.8	3	FT%	7	8.9
FIU Virginia Tech		26 33		37 45		_	-		63 78	

#### SYRACUSE 69, VIRGINIA TECH 58

#### NOV. 23, 2011 • 9:30 P.M. • NEW YORK, N.Y.

Virginia Tech lost to No. 5 Syracuse, 69-58, in the semifinal of the 2011 NIT Season-Tip-Off in Madison Square Garden. The Hokies suffer their first loss of the season and fall to 3-1, while Syracuse improves to 5-0.

The Hokies took a 29-27 lead into intermission, shooting 47.8 percent from the field. Tech jumped out to a 20-13 lead with 8:08 remaining in the first half on a jumper by sophomore **Jarell Eddie**.

Following the break, the Hokies were able to keep the game close and held took a 42-39 lead with 13:28 remaining on a dunk by senior **Victor Davila**. Syracuse would then go on a 17-3 run over the next five plus minutes to secure the lead for contest.

Eddie tied a career-high with 17 points and set a new career-high with five assists. He made six of 14 field goal attempts, including two of six three-pointer. **Erick Green** added 14 points and three steals and Dorenzo Hudson scored 13 points for the Hokies. Kris Joseph led the Orange with 20 points and 10 rebounds and CJ. Fair had 12 points and 10 rebounds off the bench for SU.

Tech shot 42.6 percent from the floor for the game, including 42.1 percent from three-point range. SU outrebounded Tech, 32-27, but the Orange forced Tech into 16 turnovers.

#### VIRGINIA TECH (3-1, 0-0 ACC)

Player	MP	FG	FT	TR	PF	A	то	Blk	Stl	ТР
Dorenzo Hudson, g	38	3-7	6-6	2	1	2	3	0	1	13
Erick Green, g	36	5-10	0-0	5	1	2	1	0	3	14
Victor Davila, f	22	3-5	0-1	2	5	0	4	0	0	6
Dorian Finney-Smith, f	28	1-3	0-0	7	4	3	4	1	0	2
Jarell Eddie, g	35	6-14	3-4	4	3	5	0	2	0	17
Robert Brown	17	1-4	0-0	1	0	3	2	0	0	3
Cadarian Raines	16	1-2	1-1	1	1	0	0	0	1	3
Tyrone Garland	7	0-2	0-0	0	0	0	0	0	0	0
C.J. Barksdale	1	0-0	0-0	1	0	0	1	0	0	0
TEAM				4			1			
Totals 2	00	20-47	10-12	2 27	15	15	16	3	5	58

#### No. 5 SYRACUSE (5-0, 0-0 BIG EAST)

NO. 5 51 KAC		c ()-	υ,							
Player	MP	FG	FT	TR	PF		то	Blk	Stl	TP
Scoop Jardine, g	20	1-4	0-0	0	0	4	0	0	0	2
Brandon Triche, g	34	7-12	0-0	2	1	б	2	1	1	18
Rakeem Christmas, f	3	0-0	0-0	0	0	0	0	0	0	0
Kris Joseph, f	39	7-15	5-5		3	2	1	0	3	20
Fab Melo, c	25	3-6	0-0	2	1	1	2	5	0	б
M. Carter-Williams	2	0-1	0-0	1	0	0	0	0	0	0
Dion Waiters	25	5-11	0-1	1	3	4	2	0	3	11
C.J. Fair	31	5-8	1-2		3	0	1	0	0	12
Baye Keita	15	0-0	0-0	1	3	0	1	0	1	0
James Southerland	б	0-1	0-0		0	0	0	0	0	0
TEAM				4						
Totals	200	28-58	6-8	32	14	17	9	6	8	69
3-Pointers Blocks Steals		SU 7	(Tric V V	he 4, Γ 3 (Εα (Gree	Fair ddie . SU en 3	; Jo 2, 6 (I , Hi	sep Fini Mel udso	h, W ney-! o 5, T on, F	/aite Smi Tric Rain	ers) ith) he) ies)
Officials			F	Surr 9	iten	hei	ns (	lou	ahe	rtv
Technicals										
Attendance										
									,-	
Percentages:										
Virginia Tech	F	G%4	2.6	3FG9	64	12.1	1	FT%	8	3.3
Syracuse		G%4		3FG9				FT%		
-)	-							/ .		
Virginia Tech		29		29		_	-		58	3
Syracuse		27		42			-		69	-
Synacuse										

## GAME 5

### VIRGINIA TECH 59, OKLAHOMA STATE 57

#### NOV. 25, 2011 • 2:35 P.M. • NEW YORK, N.Y.

Virginia Tech held off a strong Oklahoma State rally and defeated the Cowboys, 59-57, to claim third place in the NIT Season Tip-Off at Madison Square Garden. With the victory, the Hokies improve to 4-1 on the season, while OSU falls to 3-2.

Tech fell behind 8-0 before the first media timeout, but ran out to a 30-19 lead with 2:31 remaining in the first half on a lay-up and free throw by **CJ. Barksdale**. The Hokies took a 32-23 lead into intermission.

In the second half, Tech held a 53-44 lead with 5:27 remaining, but OSU made a run in the final minutes to close the lead to a single possession. Jarell Eddie and Dorenzo Hudson each made two free throws in the final 17 seconds to help secure the win for Tech.

Erick Green led the Hokies with 18 points and Dorian Finney-Smith recorded his third double-double of the season with 10 points and 14 rebounds. Cadarian Raines grabbed a career-high nine rebounds in just 12 minutes of action. Markel Brown led all scorers with 19 points for the Cowboys.

Tech shot just 25 percent from the floor in the second half, but out rebounded OSU, 45-37, including a 21-14 advantage on the offensive boards. Tech's bench outscored OSU's reserves, 18-7.

#### OKLAHOMA STATE (3-2, 0-0 Big 12)

Player	MP	FG	FT	TR	PF	Α	ΤŌ	Blk	Stl	TP
Cezar Guerrero, g	23	1-5	1-3	2	3	0	3	0	1	3
Keiton Page, g	35	3-8	3-4	1	3	2	0	0	0	11
Markel Brown, g	38	6-12	6-7	10	4	2	3	0	2	19
Jean-Paul Olukemi, f	32	6-11	1-3	б	5	1	1	0	0	13
Philip Jurick, f	21	2-3	0-0	б	4	2	1	2	0	4
Le'Bryan Nash	11	0-3	0-0	0	3	0	1	1	0	0
Brian Williams	7	0-1	1-2	2	0	0	0	0	0	1
Reger Dowell	22	0-2	2-2	0	2	2	1	0	0	2
Michael Cobbins	11	2-4	0-0	3	1	0	1	2	0	4
TEAM				5						
Totals	200	20-49	14-21	35	25	9	11	5	3	57

#### VIRGINIA TECH (4-1, 0-0 ACC)

Player	MP	FG	FT	TR	PF	A	то	Blk	Stl	TP
Dorenzo Hudson, g	35	2-13	3-4	3	1	1	3	0	1	7
Erick Green, g	39	6-12	5-7	1	0	1	2	0	1	18
Victor Davila, f	18	1-5	0-0	5	5	1	2	0	1	2
Dorian Finney-Smith,	f 38	2-8	4-8	14	2	1	2	0	0	10
Jarell Eddie, f	17	0-4	4-4	7	4	1	1	0	0	4
Robert Brown	24	3-7	1-4	1	4	1	1	0	2	8
Cadarian Raines	12	1-3	1-2	9	4	1	0	3	1	3
Tyrone Garland	8	2-4	0-0	2	0	0	0	0	0	4
C.J. Barksdale	9	1-1	1-1	1	0	0	0	1	0	3
TEAM				3						
Totals 2	200	18-57	19-30	) 46	20	7	11	4	б	59
BlocksVT	6 (Bro	09 own 2,	SU 5 ( Davil 0	Cob a, Gi DSU Dr	bins reen 3 (B risco	s 2, i, H rov	Jurio udso vn 2, Higg	ck 2, on, F , Gue ins,	Na lain erre Nar	sh) es) ro)
Attendance										
Percentages:	-									
Oklahoma State		G%4		3FG				FT%		
Virginia Tech	F	G%3	1.6	3FG	%	25.0	0	FT%	6.	3.3
Oklahoma State		22		34					57	,
		23				_	-			
Virginia Tech		32		27		_	-		59	,

\$

## **GAME 6**

#### VIRGINIA TECH 73, ST. BONAVENTURE 64 NOV. 27, 2011 • 6 P.M. • BLACKSBURG, VA.

**Erick Green** scored 19 points and **Victor Davila** contributed mightily on both ends of the floor, as Virginia Tech downed St. Bonaventure in a non-conference game played Sunday night at Cassell Coliseum.

With the victory, Tech moved to 5-1 overall on the season. St. Bonaventure fell to 2-2.

The Hokies overcame a sluggish first half in which they had as many turnovers (10) as baskets (10). But in the second half, Green scored 12 points and Davila added nine, as the Hokies gradually pulled away.

Tech opened a 40-30 lead in the second half on a dunk by **Cadarian Raines**, but the Bonnies (2-2) cut that lead to three on a 3-pointer by Michael Davenport with 7:31 left.

The Hokies then responded with two free throws from Green, and after a St. Bonaventure turnover, Tech's **Jarell Eddie** hit a 3-pointer to make it 53-45 with 6:48 left. St. Bonaventure got no closer than five points the rest of the way.

St. Bonaventure's Demitrius Conger led all players with 23 points in the game while Davenport added 13 in the loss.

#### ST. BONAVENTURE (2-2, 0-0 A-10)

Player	MP	FG	FT	TR	PF	Α	то	Blk	Stl	TP
Eric Mosely, g	12	0-5	0-0	3	1	2	2	0	1	0
Michael Davenport,	g34	5-15	2-2	5	4	2	1	0	1	13
Demitrius Conger, f	33	8-10	6-6	б	4	2	5	0	1	23
Da'Quan Cook, f	20	3-6	2-3	б	1	0	0	0	0	8
Andrew Nicholson, f	36	4-14	1-2	7	4	1	4	1	0	9
Charlon Kloof	28	1-2	0-0	1	3	3	0	0	0	3
Jordan Gathers	1	0-0	0-0	0	0	0	0	0	0	0
Youssou Ndoye	2	0-1	0-0	0	0	0	0	0	0	0
Chris Johnson	2	0-1	0-0	1	0	0	0	0	0	0
Matthew Wright	28	3-8	0-0	3	3	4	0	0	0	8
Jake Houseknecht	4	0-1	0-0	2	0	0	0	0	0	0
TEAM				2			1			
Totals	200	24-63	11-13	36	20	14	13	1	3	64

#### VIRGINIA TECH (5-1, 0-0 ACC)

Dorenzo Hudson, g         35         3-10         1-2         3         2         1         1         0         1         8           Erick Green, g         33         5-11         7-8         3         0         4         2         0         2         1         1         0         1         8           Victor Davila, f         30         3-5         3-4         4         4         1         1         2         11         1 <th></th> <th></th> <th>()-1</th> <th>, •</th> <th>•</th> <th>1C</th> <th>ς,</th> <th></th> <th></th> <th></th> <th></th>			()-1	, •	•	1C	ς,				
Erick Green, g       33       5-11       7-8       3       0       4       2       0       2       19         Victor Davila, f       30       3-5       3-4       4       4       1       1       1       2       11         Dorian Finney-Smith, f       30       5-8       3-3       2       3       1       2       0       1       13         Jarell Eddie, g       35       4-7       2-4       8       3       3       1       2       0       1       1         Robert Brown       14       1-2       2-2       2       1       4       1       1       0       6         Tyrone Garland       7       0-1       0-0       0 <t< th=""><th>Player</th><th>MP</th><th>FG</th><th>FT</th><th>TR</th><th>PF</th><th>Α</th><th>то</th><th>Blk</th><th>Stl</th><th>TP</th></t<>	Player	MP	FG	FT	TR	PF	Α	то	Blk	Stl	TP
Victor Davila, f       30       3-5       3-4       4       4       1       1       1       2       11         Dorian Finney-Smith, f       30       5-8       3-3       2       3       0       2       0       1       13         Jarell Eddie, g       35       4-7       2-4       8       3       3       1       2       0       1       1       0       5         Cadarian Raines       8       2-2       2-2       4       2       0       1       1       0       6         CJ.B arksdale       8       0-1       0-0       0	Dorenzo Hudson, g	35	3-10	1-2	3	2	1	1	0	1	8
Dorian Finney-Smith, f       30       5-8       3-3       2       3       0       2       0       1       13         Jarell Eddie, g       35       4-7       2-4       8       3       3       1       2       0       1       13         Robert Brown       14       1-2       2-2       2       1       4       1       0       5         Cadarian Raines       8       2-2       2.2       2       0       1       1       0       5         Cadarian Raines       8       2-2       2.2       4       2       0       1       0       6         Tyrone Garland       7       0-1       0-0       0<	Erick Green, g	33	5-11	7-8	3	0	4	2	0	2	19
Jarell Eddie, g Jarell Eddie, g Jarell Eddie, g Norme Steals	Victor Davila, f	30	3-5	3-4	4	4	1	1	1	2	11
Robert Brown         14         1-2         2-2         2         1         4         1         1         0         5           Cadarian Raines         8         2-2         2-2         4         2         0         1         1         0         5           Tyrone Garland         7         0-1         0-0         0	Dorian Finney-Smith,	f 30	5-8	3-3	2	3	0	2	0	1	13
Cadarian Raines         8         2-2         2-2         4         2         0         1         1         0         6           Tyrone Garland         7         0-1         0-0         0	Jarell Eddie, g	35	4-7	2-4	8	3	3	1	2	0	11
Tyrone Garland       7       0-1       0-0       0	Robert Brown	14	1-2	2-2	2	1	4	1	1	0	5
C.J. Barksdale       8       0-1       0-0       2       2       0       1       0       0         Totals       200       23-47       20-25       28       17       13       10       6       6       73 <b>3-Pointers</b>	Cadarian Raines	8	2-2	2-2	4	2	0	1	1	0	6
TEAM         0         1           Totals         200         23-47 20-25 28 17 13 10 6 6 73 <b>3-Pointers</b> VT 7	Tyrone Garland	7	0-1	0-0	0	0	0	0	0	0	0
Totals         200         23-47         20-25         28         17         13         10         6         6         73 <b>3-Pointers</b>	C.J. Barksdale	8	0-1	0-0	2	2	0	0	1	0	0
3-Pointers.       VT 7	TEAM				0			1			
	Totals 2	200	23-47	20-25	28	17	13	10	6	6	73
St. Bonaventure         FG%38.1         3FG%31.3         FT%84.6           Virginia Tech         FG%48.9         3FG%46.7         FT%80.0           St. Bonaventure         21         43         -         64	Cfficials Cfficials	2, Gr BU 5 y-Smi	een 2, (Wrigł th 2, B T 6 (Ed SBU	Brow nt 2, C arksd die 2, 3 (Co	n, Fi iong ale, Gre nge	nne Jer, I Brov en 2 r, Da	ey-S Dav wn, SBL 2, D avei	mith enp Edc J 1 (l avila npo Clin	n, Hu lie, F Nich a, Hu rt, N	uds Klo Rain Iols Uds Nosl	on) of) on) on) ey) ark
Virginia Tech         FG%48.9         3FG%46.7         FT%80.0           St. Bonaventure         21         43         -         64		F	G% 3	81 3	REG	06	313	2	FT%	, a	4.6
St. Bonaventure 21 43 — 64											
	virginia iccii		G /0+	0.2 .	0	/0	-0.7		11/0	0	0.0
Virginia Tech 25 48 — 73											

#### MINNESOTA 58, VIRGINIA TECH 55

#### NOV. 30, 2011 • 8:15 P.M. • MINNEAPOLIS, MINN.

Virginia Tech fell to Minnesota, 58-55, in the Big Ten/ ACC Challenge in Williams Arena on Wednesday night. Tech is now 5-2 on the season, while Minnesota improves to 7-1 overall.

Tech fell behind early, but fought back and took a 28-25 lead into intermission. The Hokies and Golden Gophers battled back and forth throughout the second half, before Minnesota took a 56-55 lead with 18 seconds remaining on a pair of free throws by Julian Welch. Welch made two more free throws with 6.4 seconds remaining to give the Golden Gophers the lead, 58-56. **Erick Green**, who had been knocked off the elevated court in William Arena in the final half minute of action, attempted to hit a game tying three-pointer at the buzzer, but the ball spun off the rim and Minnesota claimed the victory.

Green scored a career-high 25 points to lead all scorers. Robert Brown added 13 points and **Victor Davila** scored 10 points and grabbed seven rebounds. Welch led the Golden Gophers with 15 points. Green made four of eight from three-point range and handed-out a team-high four assists without committing a turnover. He suffered a bruised shoulder on the fall, but was able to return in the final seconds of play.

Tech out rebounded Minnesota, 32-30, but shot just 37.7 percent from the floor. The Hokies made all seven free throw attempts, but just two came in the second half.

#### VIRGINIA TECH (5-2, 0-0 ACC)

Player	MP	FG	FT	TR	PF	Α	то	Blk	Stl	TP
Dorenzo Hudson, g	25	0-4	0-0	3	2	3	2	1	1	0
Erick Green, g	38	9-18	3-3	4	2	4	0	1	1	25
Victor Davila, f	33	4-9	2-2	7	1	0	2	0	0	10
Dorian Finney-Smith,	f 32	1-5	0-0	б	3	1	1	1	1	3
Jarell Eddie, f	34	1-5	2-2	3	3	0	3	0	0	4
Robert Brown	25	5-10	0-0	1	4	3	2	0	2	13
Cadarian Raines	7	0-1	0-0	1	0	0	1	0	1	0
Tyrone Garland	3	0-1	0-0	0	1	1	0	0	0	0
C.J. Barksdale	3	0-0	0-0	0	1	0	0	0	0	0
TEAM				7						
Totals 2	00	20-53	7-7	32	17	12	12	3	б	55

#### MINNESOTA (7-1, 0-0 Big Ten)

WIINNESUTA (7-1, 0-0 big tell)											
Player	MP	FG	FT	TR	PF	Α	то	Blk	Stl	TP	
Julian Welch, g	32	5-6	4-4	2	2	4	4	0	2	15	
Andre Hollins, g	28	2-8	2-2	2	3	3	1	0	1	б	
Austin Hollins, g	24	2-8	0-1	2	1	2	0	1	2	4	
Rodney Williams, f	38	6-7	2-4	8	2	1	1	2	2	14	
Elliot Eliason, c	32	4-6	0-0	7	2	2	0	2	0	8	
Oto Osenieks	2	0-2	0-0	0	0	0	0	0	0	0	
Joe Coleman	7	0-2	0-0	2	0	0	0	0	1	0	
Maverick Ahanmisi	12	0-2	0-0	3	1	3	1	0	0	0	
Chip Armelin	17	4-6	0-4	2	1	2	2	0	0	9	
Andre Ingram	8	1-1	0-0	0	0	0	0	0	1	2	
TEAM				1							
Totals	225	24-48	8-15	30	12	17	9	5	9	58	
StealsVT 6	. Minr	nesota 9	9 (Áu. H C	Holli Olen	ns 2 nan, V	, We An. Vym	lch 2 Hol ner, E	2, Wil lins, I Burr, .	liam Ingra Jans No	sen	
Percentages: Virginia Tech		FG%	36.2	3FG	i%	. 23.	8	FT%	55	7.9	
Minnesota Virginia Tech		FG%	34.5 27	3FG	1%	. 14.	3	F1%	57 5'		
Minnesota		25	33			_	-		58	-	

## GAME 8

#### **KANSAS STATE 69, VIRGINIA TECH 61**

#### DEC. 4, 2011 •5:30 P.M. • BLACKSBURG, VA.

Kansas State's Jamar Samuels scored 15 of his 17 points and grabbed 13 of his 14 rebounds in the second half to lead the Wildcats past Virginia Tech 69-61 in a nonconference game played Sunday night at Cassell Coliseum.

With the loss, Tech fell to 5-3 overall on the season. Kansas State moved to 5-0 overall.

The Hokies, behind solid play from **Cadarian Raines**, **C.J. Barksdale** and **Robert Brown** – they scored six points each – led 28-22 at halftime, but the Wildcats opened the second half with a 12-2 run to take a lead they never would relinquish.

The Hokies struggled from the floor in the second half, connecting on 10 of 32 from the floor (31.3 percent). They shot just 33.8 percent for the game.

In contrast, Kansas State shot 57.7 percent in the second half and 41.8 percent for the game.

Brown paced the Hokies with 15 points, hitting just 6-of-17 from the floor. **Erick Green** had 14 points and seven rebounds, but made just 4-of-17 from the floor.

Southwell had 11 points for the Wildcats. Thomas Gipson, Will Spradling and Jordan Henriquez finished with nine points each.

#### KANSAS STATE (5-0, 0-0 BIG 12)

Player	MP	FG	FT	TR	PF	Α	то	Blk	Stl	TP
Martavious Irving, g	14	1-3	4-4	1	4	2	3	0	3	6
Rodney McGruder, g	28	2-8	3-5	5	1	0	3	0	0	7
Will Spradling, g	38	2-8	3-4	3	4	3	0	0	2	9
Jamar Samueals, f	28	7-8	3-6	14	2	0	0	0	0	17
Thomas Gipson, f	22	4-9	1-3	б	2	0	1	0	0	9
Shane Southwell	20	3-6	4-6	3	0	1	0	1	0	11
Victor Ojeleye	1	0-0	0-0	1	0	0	0	0	0	0
Nino Williams	2	0-2	0-0	1	1	0	0	0	0	0
Angel Rodriguez	19	0-4	1-2	2	2	4	2	0	3	1
Jordan Henriquez	26	4-6	1-3	4	2	0	3	5	0	9
Jeremy Jones	2	0-1	0-0	0	0	0	0	0	0	0
TEAM				2						
Totals	200	23-55	20-33	42	18	10	12	6	8	69

#### VIRGINIA TECH (5-3, 0-0 ACC)

Player	MP	FG	FT	TR	PF	Α	то	Blk	Stl	TP		
Dorenzo Hudson, g	25	3-9	1-5	4	4	0	1	0	0	7		
Erick Green, g	36	4-17	0-3	7	2	3	3	0	1	14		
Victor Davila, f	17	0-2	0-0	1	3	0	0	1	0	1		
Dorian Finney-Smith	,f 25	3-7	0-0	7	5	1	1	0	1	6		
Jarell Eddie, f	27	1-5	0-0	5	3	0	2	0	0	4		
Robert Brown	31	6-17	2-10	3	4	1	1	1	2	15		
Cadarian Raines	15	3-6	0-0	5	5	0	2	2	1	б		
Marquis Rankin	7	1-1	0-0	1	0	1	1	0	0	2		
C.J. Barksdale	17	1-1	0-0	4	1	0	2	1	1	6		
TEAM				8								
Totals	200	22-65	14-21	45	27	б	13	5	б	61		
3-Pointers												
Officials Technicals Attendance									No	one		
Percentages:												
Kansas State		G%4			%			FT%				
Virginia Tech	F	G%3	3.8	3FG	%	16.7	7	FT%	6	6.7		
Kansas State		22		47		_	-		69	)		
Virginia Tech		28		33		-	-		61			

## GAME 9

#### VIRGINIA TECH 78, RHODE ISLAND 67 DEC. 7, 2011 • 7 P.M. • KINGSTON, R.I.

Virginia Tech defeated the University of Rhode Island, 78-67, in basketball action Wednesday night in the Ryan Center on the URI campus. The Hokies improve to 6-3 on the season, while URI falls to 1-8 overall.

Tech shot 54.5 percent from the field for the game, including 65.4 percent in the second half. The Hokies made 11 of their 13 free throw attempts and were good on seven of 16 three-point attempts.

The Hokies fell behind early, 7-0, but took a 28-27 lead into the intermission. Tech fell behind once again the open the second half, but went on a 33-20 run in the middle of the second period, taking a 61-51 lead with 5:33 remaining on a three-pointer by **Jarell Eddie**. Tech stretched the lead to as many 12 points before claiming the 78-67 victory.

Erick Green, who did not start due to a coach's decision, came off the bench to score 24 points to lead all scores. Tech had four players in double figures, including 15 points by Eddie and a career-high 12 points by Cadarian Raines. Dorian Finney-Smith added 11 points for the Hokies. Nikola Malesevic scored 23 points to lead the Rams.

With Green and Raines' big nights, the Hokie bench outscored URI's substitutes, 44-8. Tech out rebounded the Rams, 33-29.

#### VIRGINIA TECH (6-3, 0-0 ACC)

Player	MP	FG	FT	TR	PF	Á	то	Blk	Stl	TP
Dorenzo Hudson, g	22	2-6	4-4	3	4	4	1	0	0	8
Marquis Rankin, g	12	0-0	0-0	0	2	1	1	0	0	0
Victor Davila, f	13	0-2	0-0	1	1	0	2	1	1	0
Dorian Finney-Smith,	f 35	4-11	1-2	6	3	3	4	3	0	11
Jarell Eddie, f	23	5-6	2-2	6	4	2	0	1	1	15
Robert Brown	19	1-5	0-0	1	2	3	1	0	1	2
Cadarian Raines	25	6-8	0-0	4	2	1	1	0	3	12
Erick Green	33	10-14	2-3	2	2	1	1	0	3	24
Tyrone Garland	1	0-0	0-0	0	0	0	0	0	0	0
C.J. Barksdale	17	2-3	2-2	7	0	2	2	0	0	6
TEAM				3			1			
Totals 2	200	30-55	11-13	3 33	20	17	14	5	9	78

#### RHODE ISLAND (1-8, 0-0 A-10)

			-0, 0	-0			"			
Player	MP	FG	FT	TR	PF	Α	то	Blk	Stl	TP
Jamal Wilson, g	36	4-16	3-4	3	2	1	1	0	0	11
Mike Powell, g	35	1-6	7-8	5	2	5	0	0	2	9
Orion Outerbridge, f	32	3-7	0-0	2	1	0	0	2	0	6
Nikola Malesevic, f	36	7-14	8-8	4	1	1	0	2	2	23
Jonathan Holton, f	27	4-6	2-2	7	5	1	5	0	0	10
Dominique McKoy	12	1-2	0-0	0	0	1	2	0	0	2
Rayvon Harris	3	0-1	0-0	1	0	0	1	0	0	0
Levan Shengelia	8	1-1	1-2	0	1	1	2	0	0	3
Ryan Brooks	8	0-0	0-0	2	0	0	0	0	1	0
Anthony Malhoit	3	1-2	0-0	0	0	0	0	0	0	3
TEAM				5						
Totals	200	22-55	21-24	29	12	10	11	4	5	67
Steals Officials Technicals Attendance	V	'T 9 (Gre	een 3, F JRI 5 (N	aine Iale: St	es 3, sevio syon	Brov : 2, F s, Gl	vn, E Powe ladd	Davila ell 2, en, D	a, Ed Broo Dawl	die) oks) kins
<b>Percentages:</b> Virginia Tech Rhode Island		FG% FG%			i% i%		-	FT% FT%		
Virginia Tech		28		50		-	_		78	3
Rhode Island		27		40		-	-		67	7

#### VIRGINIA TECH 73, NORFOLK STATE 60

#### DEC. 11, 2011 • 2 P.M. • BLACKSBURG, VA.

**Jarell Eddie** scored a career-high 24 points and grabbed seven rebounds to lift Virginia Tech past Norfolk State, 73-60. Eddie made 6-of-9 from the floor and hit a career-high five 3-pointers. He also connected on all seven of his free-throw attempts. His previous career high came last season against Wake Forest when he scored 17 in a win in Winston-Salem, N.C.

The Hokies trailed for much of the first half, but Eddie scored six points in a 10-0 Tech run late in the first half that gave the Hokies the lead for good.

The Spartans, who have quality victories over Drexel and TCU and lost to nationally ranked Marquette by just two points, kept the game close throughout and cut the lead to 65-59 on Chris McEachin's 3-pointer with 2:58 left in the game. But Tech's **Dorenzo Hudson** hit a free throw with 2:05 left to make it 66-59. After McEachin missed a 3-pointer for NSU with 1:40 to go, Eddie put the game away, draining his final 3-pointer with 1:07 remaining to push the Hokies' lead back to 10.

**Erick Green** finished with 12, while **Cadarian Raines** came off the bench to score 10 points and grab seven rebounds for Tech.

Norfolk State shot 48.9 percent from the floor (22-of-45). But the Spartans hurt themselves with nine second-half turnovers.

McEachin led NSU with 18 points, hitting 6-of-12 from the floor, including two 3-pointers. Kyle O'Quinn and Pendarvis Williams scored 14 each. O'Quinn, NSU's leading scorer, scored 12 of his 14 in the first half, but spent most of the second half on the bench in foul trouble before fouling out with 4:11 left.

#### NORFOLK STATE (6-4, 0-0 MEAC)

			,	-				-,		
Player	MP	FG	FT	TR	PF	Α	то	Blk	Stl	TP
Pendarvis Williams, g	33	4-7	3-3	4	2	1	3	1	0	14
Rodney McCauley, g	14	0-3	0-0	0	3	2	1	0	0	0
Marcos Tamares, f	33	2-6	2-2	2	4	1	3	2	1	6
Chris Mceachin, f	36	6-12	4-5	8	2	2	2	0	1	18
Kyle O'Quinn, c	29	7-10	0-2	8	5	2	0	2	0	14
Kievyn Lila-St. Rose	1	0-0	0-0	0	0	0	0	0	0	0
Jamel Fuentes	17	2-4	2-5	2	1	1	1	0	1	6
Reggie Revels	2	0-0	0-0	0	0	0	0	0	0	0
Jordan Weathers	4	0-0	0-0	0	0	0	0	0	0	0
Brandon Goode	2	0-0	0-0	0	0	0	2	0	0	0
Brandon Wheeless	15	1-2	0-0	0	1	0	1	0	0	2
Riley Maye	3	0-0	0-0	0	0	1	0	0	0	0
A.J. Rogers	11	0-1	0-0	2	0	0	0	2	0	0
TEAM				2						
Totals	200	22-45	11-17	28	18	10	13	7	3	60

#### VIRGINIA TECH (7-3, 0-0 ACC)

VIRGINIA LECH $(7-3, 0-0 \text{ ACC})$												
<u>Player</u>	MP	FG	FT	TR	PF	Α	то	Blk	Stl	TP		
Dorenzo Hudson, g	33	3-10	1-2	2	2	1	1	0	0	7		
Erick Green, g	36	4-10	3-3	4	4	1	1	0	3	12		
Jarell Eddie, g	33	6-9	7-7	7	1	1	2	0	1	24		
Victor Davila, f	13	2-5	2-2	0	2	0	0	0	1	6		
Dorian Finney-Smith,	f 33	3-9	0-1	5	2	2	3	1	0	6		
Robert Brown	14	1-5	2-2		1	1	0	1	0	5		
Cadarian Raines	23	5-7	0-1	7	3	2	1	1	0	10		
Marquis Rankin	7	0-2	0-0	1	0	2	1	0	0	0		
C.J. Barksdale	8	1-2	1-2	3	1	0	0	0	0	3		
TEAM				2								
Totals	200	25-59	16-2	0 36	16	10	9	3	5	73		
3-Pointers.       .VT 7 (Eddie 5, Brown, Green)												
Percentages: Norfolk State Virginia Tech Norfolk State Virginia Tech	F	G%4 G%4 34 39	2.4	3FG <sup>(</sup> 3FG <sup>(</sup> 6 4				FT% FT%		0.0		

## **GAME 11**

#### VIRGINIA TECH 85, CAMPBELL 60 DEC. 17, 2011 • 4 P.M. • BLACKSBURG, VA.

### Virginia Tech opened the second half with a 15-0 ru

Virginia Tech opened the second half with a 15-0 run to break open a close game and roll past Campbell 85-60 in a non-conference game at Cassell Coliseum.

The Hokies led just 32-29 at halftime after shooting only 37 percent from the floor. But Tech opened the second half by hitting six of its first seven shots, as **Jarell Eddie** heated up following a scoreless first half. Eddie scored seven of Tech's 15 points in that run, and his basket with 15:19 left in the game capped the run, giving the Hokies a 47-29 lead.

Tech continued its hot shooting throughout the second half. The Hokies shot 73.1 percent in the final 20 minutes and 54.7 percent for the game – its second-best shooting performance of the season.

In contrast, Campbell struggled from the floor in the first five minutes of the second half. The Fighting Camels missed three shots and turned the ball over four times on their first seven possessions of the second half. Their first basket in the final 20 minutes came at the 14:46 mark, and Campbell shot just 41.9 percent in the second half (44.1 for the game).

**Dorenzo Hudson** and **Victor Davila** both snapped shooting slumps for Tech, leading the Hokies in scoring with 15 points each. Hudson hit 5-of-11 from the floor, including 2-of-4 from beyond the 3-point arc.

#### CAMPBELL (8-3, 2-0 Big South)

Player	MP	FG	FT	TR	PF	Α	то	Blk	Stl	TP
Trey Freeman, g	30	8-12	0-1	2	3	0	2	0	0	16
Rico Ferguson, g	21	1-4	1-3	1	4	0	2	0	0	3
Darren White, g	29	6-9	1-3	4	1	1	2	1	1	14
Anthony Horton, f	18	0-6	0-0	3	3	0	2	1	1	0
Eric Griffin, f	36	6-11	3-3	6	2	1	3	1	2	15
Amir Celestin	11	1-4	0-0	1	1	1	2	0	1	2
Marvelle Harris	19	2-4	0-0	5	1	2	2	0	0	4
Andrew Ryan	15	1-5	0-0	1	2	4	0	0	0	2
Jihad Wright	5	1-1	1-2	0	0	0	0	0	0	3
Lorne Merthie	9	0-2	0-0	1	2	1	0	0	0	0
Antonio Kalpic	7	0-1	1-2	2	0	0	0	0	0	1
TEAM				7						
Totals	200	26-59	7-14	33	19	10	15	3	5	60

Player	MP	FG	FT	TR	PF	Α	то	Blk	Stl	TP
Dorenzo Hudson, g	26	5-11	3-4	1	1	3	4	0	1	15
Erick Green, g	29	3-4	6-6	2	3	б	1	0	2	12
Jarell Eddie, g	26	5-7	0-0	8	1	1	0	0	1	11
Victor Davila, f	21	6-9	3-3	3	3	0	1	0	1	15
Dorian Finney-Smith, f	30	2-6	4-6	4	2	2	1	1	0	10
Robert Brown	16	1-3	3-4	1	0	3	0	1	0	5
Cadarian Raines	17	2-4	1-2	3	5	1	1	0	1	5
Marquis Rankin	14	2-4	0-0	0	1	1	0	0	1	4
Joey Racer	3	0-2	0-0	1	0	0	1	0	0	0
Will Johnston	3	0-0	0-0	0	0	0	0	0	0	0
C.J. Barksdale	15	3-3	2-2	2	0	0	0	1	0	8
TEAM				2						
Totals 2	00	29-53	22-27	7 27	16	17	9	3	7	85

3-Pointers......VT 5 (Finney-Smith 2, Hudson 2, Eddie) ......Campbell 1 (White)

Blocks......VT 3 (Barksdale, Brown, Finney-Smith) .....Campbell 3 (Griffin, Horton, White) Steals.....VT 7 (Green 2, Eddie, Davila, Hudson, Raines, Rankin)

Campbell 5 (Griffin 2, Celestin, Horton, White)

Technicals	Corbin, Heater, Come Non										
<b>Percentages:</b> Campbell Virginia Tech			G%8.3 G%41.	,							
Campbell Virginia Tech	29 32	31 53	_	60 85							

### **GAME 12** VIRGINIA TECH 84, NORTH FLORIDA 55

### DEC. 19, 2011 • 7 P.M. • BLACKSBURG, VA.

**Dorenzo Hudson** scored 16 points to help Virginia Tech win its fourth straight game in an 84-55 decision over North Florida in non-conference action.

The Hokies broke open a close contest with an 8-0 run to close the first half. **Jarell Eddie**'s 3-pointer with 3 seconds left – his only points of the half – gave Tech a 40-31 halftime lead.

Tech used a 19-5 run over a 7-minute stretch in the second half to put the game away. **Erick Green** and **Robert Brown** combined to score 13 of the 19 points in that run for the Hokies. Tech went on to lead by as many as 29 points in the game and shot 61.3 percent in the final 20 minutes (19 of 31).

North Florida, which has played a brutal schedule that includes Alabama, Florida, Miami, Ohio State and Kansas State, struggled to take care of the ball against Tech's manto-man defense. The Ospreys committed 16 turnovers, and they shot just 37.5 percent from the floor in the second half.

Hudson, who snapped out of a shooting slump in the Hokies' previous game against Campbell, connected on 6 of 10 from the floor to pace a Tech team that shot 55.2 percent for the game (32 of 58). It marked the fifth time this season that the Hokies have shot better than 50 percent.

Brown added 14 points for the Hokies, hitting 6 of 10 from the floor, including 2 of 4 from beyond the 3-point arc. **Dorian Finney-Smith** also had 14 and hit two 3-pointers, as the Hokies made seven treys for the game. Green finished with 12.

#### NORTH FLORIDA (5-7, 1-0 A-Sun)

Player	MP	FG	FT	TR	PF	Α	TO	Blk	Stl	TP
Will Wilson, g	18	0-1	0-0	2	0	3	1	0	0	0
Jerron Granberry, g	24	2-4	0-0	1	1	0	3	0	2	6
Charles McCoy, f	19	1-7	0-0	2	0	1	1	0	2	2
Andy Diaz, f	14	2-4	0-0	0	2	0	4	0	0	4
David Jeune, f	17	0-3	1-2	1	3	1	0	0	0	1
Travis Wallace	21	6-10	1-2	б	1	0	1	1	0	13
Parker Smith	21	3-7	0-0	2	2	0	1	0	0	9
Jimmy Williams	22	1-5	2-4	1	2	3	5	0	0	4
Matt Sauey	28	4-7	3-6	б	0	1	0	1	0	11
Fred Landers	16	2-3	1-1	2	2	0	0	0	0	5
TEAM				2						
Totals	200	21-51	8-15	25	13	9	16	2	4	55

#### VIRGINIA TECH (9-3, 0-0 ACC)

		(9-3	, 0-	· • /	JC.	<b>~</b> ,				
Player	MP	FG	FT	TR	PF	Α	то	Blk	Stl	TP
Dorenzo Hudson, g	27	6-10	3-3	3	1	1	1	0	0	16
Erick Green, g	34	5-8	2-2	1	0	8	2	0	2	12
Jarell Eddie, g	19	3-6	0-0	4	4	0	1	1	0	8
Victor Davila, f	16	4-6	0-1	2	3	1	2	1	1	8
Dorian Finney-Smith,	f 28	3-5	6-6	7	2	4	2	0	2	14
Robert Brown	22	6-10	0-0	3	1	1	1	0	2	14
Cadarian Raines	18	2-6	0-2	11	1	0	1	3	0	4
Marquis Rankin	16	0-3	0-0	2	2	4	0	0	2	0
Joey Racer	2	0-1	0-0	0	0	0	0	0	0	0
Will Johnston	2	0-1	0-0	0	0	0	0	0	0	0
C.J. Barksdale	16	3-3	2-2	2	1	0	2	0	2	8
TEAM				2						
Totals 2	200	32-59	13-10	5 37	15	19	12	5	11	84

	7 (Brown 2, Eddie 2, Finney-Smith 2, Hudson) North Florida 5 (Smith 3, Granberry 2)
	North Florida 2 (Sauey, Wallace)
	VT 11 (Barksdale 2, Brown 2, Finney-Smith 2, Green 2, Rankin 2, Davila)
	North Florida 4 (Granberry 2, McRoy 2)
Officials	

Technicals				
Attendance				8,818
Percentages:				
North Florida	FG%41.2	3FG%	5 31.3	FT%53.3
Virginia Tech	FG%54.2	3FG%	41.2	FT%81.3
North Florida	31	24	_	55
Virginia Tech	40	44	_	84

#### VIRGINIA TECH 71, EASTERN MICHIGAN 50

#### DEC. 22, 2011 • 7 P.M. • BLACKSBURG, VA.

Erick Green scored 12 points to lead Virginia Tech to a 71-50 non-conference victory over Eastern Michigan at Cassell Coliseum.

The Hokies head into the Christmas holiday having won five straight games and now take eight days off before a New Year's Eve date at Oklahoma State. Tech put things away in this one by finishing the first half with a 16-0 run and then scoring the first six points of the second half for a 22-0 burst spanning both halves.

Eastern Michigan's Kamil Janton scored with 11:22 left in the first half to cut the Virginia Tech lead to 11-9, but Green started the Hokies' run with a free throw at the 7:06 mark. The Hokies' point guard scored half of Virginia Tech's final 16 first-half points, as the Hokies took a 27-9 lead at the break. Eastern Michigan, playing its sixth straight road

game – which has included trips to Syracuse and Purdue – made just three shots in the first half and missed its Cadarian Raines added 10 points for the Hokes, while Robert Brown finished with nine. C.J. Barksdale

had a game-high10 rebounds.

Lampley and Antonio Green scored 13 point each to lead the Eagles, who shot a season-low 28.1 percent from the floor (16 of 57). That also marked the lowest shooting percentage by a Virginia Tech opponent this season.

#### EASTERN MICHIGAN (5-7, 0-0 MAC)

Player	MP	FG	FT	TR	PF	Α	то	Blk	Stl	TP
Antonio Green, g	31	5-13	0-0	3	3	1	0	1	1	13
Quintin Dailey, g	19	1-4	0-0	1	1	0	1	0	1	2
Darrell Lampley, g	32	4-17	3-3	2	2	3	3	0	2	13
Jamell Harris, f	15	0-1	4-4	б	4	0	2	1	1	4
Da'Shonte Riley, c	22	0-4	2-2	3	3	0	2	2	2	2
Austin Harper	21	3-7	2-2	0	1	1	1	0	0	9
Derek Thompson	13	0-3	0-0	2	2	0	1	0	0	0
Antoine Chamdler	5	0-1	0-0	0	0	1	0	0	0	0
Anthony Strickland	19	0-1	0-0	2	1	1	1	0	0	0
Matt Balkema	11	1-2	1-2	2	2	0	1	0	0	3
Kamil Janton	12	2-4	0-0	4	0	0	0	0	0	4
TEAM				6			1			
Totals	200	16-57	12-13	31	19	7	13	4	7	50

#### VIRGINIA TECH (10-3 0-0 ACC)

Player		(10-	· J, V			~~	•			
riayer	MP	FG	FT	TR	PF	Α	то	Blk	Stl	TP
Dorenzo Hudson,	g 22	3-9	2-2	2	0	3	2	0	2	8
Erick Green, g	23	4-6	4-5	3	0	4	3	0	0	12
Jarell Eddie, g	24	2-3	1-2	7	4	1	1	0	1	б
Victor Davila, f	25	2-5	1-3	4	1	1	2	0	1	5
Dorian Finney-Sm	ith, f 31	1-6	4-6	8	2	4	2	1	2	б
Robert Brown	17	3-6	0-0	0	1	0	0	0	0	9
Cadarian Raines	16	3-4	4-4	4	3	1	1	0	0	10
Marquis Rankin	18	2-3	0-0	0	0	1	2	1	0	б
Joey Racer	3	0-2	0-0	2	0	0	1	0	0	0
Will Johnston	3	1-2	0-0	0	0	0	0	0	0	3
C.J. Barksdale	18	3-7	0-0	10	0	2	1	0	1	б
TEAM				3						
Totals	200	24-53	16-22	2 43	11	17	15	2	7	71
Blocks	Finney-Sr	nith 2, I	E	VT 2 MU 4	(Fin 1 (Ri	ney ley 2	-Sm 2, Gr	ith, f een,	Ranl Hai	kin) rris)
Officials Technicals				Riley	2, D Do	aile rsey	y, Gr ı, Kel	een, lly, Ty	Haı ybu No	rris) rski one
Officials				Riley	2, D Do	aile rsey	y, Gr ı, Kel	een, lly, Ty	Haı ybu No	rris) rski one
Officials Technicals Attendance Percentages:				Riley	2, D Do	aile rsey	y, Gr ı, Kel	een, lly, T <u>y</u>	Haı /bu No 9,5	rris) rski one 563
Officials Technicals Attendance Percentages: Eastern Michigan	F	G%2	8.1	Riley	2, D Do 	ailey rsey 	y, Gr ı, Kel	een, lly, T <u>y</u> FT%	Hai ybu No 9,5	rris) rski one 563 2.3
Officials Technicals Attendance Percentages:	F		8.1	Riley	2, D Do 	ailey rsey 	y, Gr ı, Kel	een, lly, T <u>y</u>	Hai ybu No 9,5	rris) rski one 563 2.3
Officials Technicals Attendance Percentages: Eastern Michigan	F	G%2	8.1 5.3	Riley	2, D Do 	ailey rsey 	y, Gr ı, Kel	een, lly, T <u>y</u> FT%	Hai ybu No 9,5	rris) rski one 563 2.3 2.7
Officials Technicals Attendance Percentages: Eastern Michigan Virginia Tech Eastern Michigan	F	G%2 G%4 9	8.1 5.3	3FG9 3FG9	2, D Do 	ailey rsey 	y, Gr ı, Kel	een, lly, T <u>y</u> FT%	Hai ybu No 9,5 9	rris) rski one 563 2.3 2.7

## **GAME 14**

#### VIRGINIA TECH 67, OKLAHOMA ST. 61

#### DEC. 31, 2011 • NOON • STILLWATER, OKLA.

Virginia Tech defeated Oklahoma State, 67-61, in Gallagher-Iba Arena, on the Cowboy's campus as the Hokies are now 11-3 overall, while OSU falls to 7-6 on the season.

The Hokies jumped out to an eight-point lead early in the first half and took a 28-23 lead into the intermission. The Cowboys opened in the second half on a 19-9 run and led 44-37 with 13:03 remaining. Tech then went on a 19-3 run over the next seven minutes and took a 56-47 lead on a lavup by Robert Brown with 6:18 remaining to play.

OSU fought back and tied the game, 61-61 with 2:02 to play. Virginia Tech did not allow the Pokes to score for the remainder of the contest. Tech scored its final field goal of the game with 5:43 remaining, a jumper by Brown. but made all seven of their free throw attempts down the stretch to secure the win.

Dorenzo Hudson led the Hokies with 18 points and Erick Green added 16 points in the win. With his 18 points, Hudson reached the 1,000-career points mark at Virginia Tech. He now has 1,006 points as a Hokie. Dorian Finney-Smith grabbed 10 rebounds and Jarell Eddie added nine points and seven rebounds. Keiton Page led all scorers with 21 points and Brian Williams added 14 points in the loss for OSU.

#### VIRGINIA TECH (11-3, 0-0 ACC)

Player	MP	FG	FT	TR	PF	Α	то	Blk	Stl	TP	
Dorenzo Hudson, g	34	5-10	6-6	5	1	0	1	0	0	18	
Erick Green, g	37	6-17	3-3	7	2	3	4	0	1	16	
Dorian Finney-Smith,	f 28	1-5	0-0	10	3	1	4	0	1	2	
Jarell Eddie, f	25	4-9	0-0	7	2	0	0	0	0	9	
Victor Davila, c	22	2-4	4-5	3	2	1	1	1	1	8	
Robert Brown	19	4-9	0-1	4	2	1	1	0	0	8	
Cadarian Raines	18	2-4	0-0	4	1	0	4	1	0	4	
Marquis Rankin	5	0-0	0-0	0	0	0	0	0	0	0	
C.J. Barksdale	12	0-1	2-2	3	1	0	0	0	0	2	
TEAM				4			1				
Totals	200	24-59	15-12	7 47	14	6	16	2	3	67	

#### OKI AHOMA STATE (7-6 0-0 BIG 12)

OKLAHOMA STATE (7-6, 0-0 BIG 12)										
Player	MP	FG	FT	TR	PF	Α	то	Blk	Stl	TP
Keiton Page, g	36	8-21	0-0	1	4	3	2	0	2	21
Markel Brown, g	8	1-4	0-0	0	0	0	1	0	0	2
Jean-Paul Olukemi, f	18	3-7	1-1	4	0	0	2	0	0	8
Le'Bryan Nash, f	33	1-6	2-4	4	2	1	4	0	1	4
Phillip Jurick, c	25	2-2	1-2	5	3	3	1	3	1	5
Cezar Guerrero	24	1-5	2-2	3	5	2	1	0	1	5
Brian Williams	33	6-9	1-2	4	2	0	0	0	1	14
Marek Soucek	2	0-0	0-0	0	0	0	0	0	0	0
Michael Cobbins TEAM	21	1-1	0-0	3	1	0	1	0	0	2
Totals	200	23-55	7-11	24	17	9	12	3	б	61
Blocks StealsOSU	J 6 (F	V1 Page 2,	F 3 (Da Gueri	avila rero,	V , Fin Juri	T 2 ( iney ick,	(Dav OSU y-Sm Nas	/ila, 3 (J nith, h, W	Rair uric Gre ïllia	nes) k 3) en) ms)
Technicals										
Attendance										
<b>Percentages:</b> Virginia Tech Oklahoma State		FG% FG%			5% 5%				%8 %6	
Virginia Tech		28		39		_	_		6	7
Oklahoma State		23		38		-	_		6	1

## **GAME 15**

#### WAKE FOREST 58, VIRGINIA TECH 55

#### JAN. 7, 2012 • NOON • WINSTON-SALEM, N.C.

Virginia Tech rallied from an eight-point second-half deficit to take the lead with a little more than a minute to play, but Wake Forest's C.J. Harris buried a 3-pointer with 18 seconds left to lift the Demon Deacons past the Hokies 58-55 in the ACC opener for both teams.

With the loss, Tech fell to 11-4 overall, 0-1 in the league. Wake Forest moved to 10-5, 1-0, and snapped a five-game losing skid to the Hokies.

Tech started slowly, trailing by as many as 13 in the first half and by seven with 7:13 remaining in the game. But the Hokies rallied, taking their first lead, 53-52, on a 3-pointer by Jarell Eddie with 1:20 left.

On Wake's next possession, Harris canned a 3-pointer with 1:05 remaining to give the Demon Deacons a 55-53 lead. That lead, though, lasted only 19 seconds, as Tech's Erick Green hit a jumper with 46 seconds to go that tied the game at 55.

But Harris answered again for the Demon Deacons. Using a screen, he nailed a 3-pointer with 18 seconds left to give Wake a 58-55 lead.

Green paced the Hokies with 19 points, hitting 9 of 18 from the floor. He also tied a career high with seven rebounds. Eddie added 12 points for Tech, which shot 39.7 percent from the floor.

Harris had 13 points to lead the Demon Deacons, while McKie finished with 12 points and 15 rebounds.

#### VIRGINIA TECH (11-4, 0-1 ACC)

Player	MP	FG	FT	TR	PF	Α	то	Blk	Stl	TP
Victor Davila, f	28	3-4	2-4	7	2	0	1	0	0	8
Dorian Finney-Smith	f 33	0-1	0-0	7	1	0	0	0	2	0
Jarell Eddie, f	18	4-7	0-0	3	4	0	4	1	0	12
Dorenzo Hudson, g	33	4-13	0-0	2	1	3	2	1	1	8
Erick Green, g	37	9-18	0-0	7	3	б	3	1	2	19
Robert Brown	23	2-6	1-2	0	1	1	0	0	1	6
Cdarian Raines	12	0-2	0-0	2	1	0	0	1	1	0
Marquis Rankin	9	1-6	0-0	1	1	0	0	0	0	2
C.J. Barksdale	7	0-1	0-0	1	0	0	0	0	0	0
TEAM				1						
Totals	200	23-58	3-6	31	14	10	10	4	7	55

#### WAKE FOREST (10-5, 1-0 ACC)

				-		,				
Player	MP	FG	FT	TR	PF	Α	то	Blk	Stl	TP
Nikita Mescheriakov, f	28	2-6	4-6	10	2	1	4	1	1	9
Travis McKie, f	35	6-14	0-1	15	3	1	3	0	0	12
Ty Walker, c	24	1-4	2-2	2	0	2	2	1	1	4
Tony Chennault, g	28	3-8	0-0	4	1	1	2	0	1	7
C.J. Harris, g	39	3-8	4-4	5	1	4	2	0	0	13
Daniel Green	5	0-0	0-0	0	1	0	0	0	0	0
Chase Fischer	25	3-7	0-0	0	1	1	1	0	0	8
Carson Desrosiers	16	2-5	0-0	1	3	3	1	4	0	5
TEAM				5			1			
Totals	200	20-52	10-1	342	12	13	16	6	3	58

3-Pointers.. .... VT 6 (Eddie 4, Brown, Green) Blocks..... ... WF 6 (Desrosiers 4, Mescheriakov, Walker) Steals.....VT 7 (Finney-Smith 2, Green 2, Brown, Hudson, Raines) ..... WF 3 (Chennault, Mescheriakov, Walker)

Officials	Luckie, Eades, Kelly
Technicals	None
Attendance	

<b>Percentages:</b> Virginia Tech Wake Forest	FG%39.7 FG%38.5	3FG% 3FG%		FT%50.0 FT%76.9
Virginia Tech	24	31	_	55
Wake Forest	32	26	_	58

#### FLORIDA STATE 63, VIRGINIA TECH 59

#### JAN. 10, 2012 • 7 P.M. • BLACKSBURG, VA.

Florida State's Okaro White sank two free throws with 5.5 seconds left, and that propelled the Seminoles past **Erick Green** and the Virginia Tech Hokies 63-59 in an ACC game played Tuesday night at Cassell Coliseum.

With the loss, the Hokies fell to 11-5 overall on the season, 0-2 in ACC play. Tech also lost to Florida State for the fourth time in the past six meetings between the two schools. The Seminoles moved to 10-6, 1-1 in league action.

Tech never led in this one, but managed to cut the lead to two, 61-59, on two free throws by Green with 1:05 remaining. FSU's lan Miller then missed a 3-pointer with 33 seconds left, and the Hokies' called a timeout with 17 seconds to go.

Coming out of the timeout, Tech got the ball into Green's hands, and the junior from Winchester, Va., drove down the lane. He faked a shot and then took a short jumper that just rolled off the rim. James got the rebound, and Green fouled him with 5.5 seconds remaining.

Bernard James enjoyed a great night to lead FSU. The 6-foot-10 senior scored 18 points, grabbed 15 rebounds and blocked three shots. Miller added 15 points for the Seminoles.

FSU finished with a season-high 15 blocked shots, tying for the most blocked shots ever by a Tech opponent against the Hokies – the Georgetown Hoyas, featuring then sophomore Dikembe Mutombo and freshman Alonzo Mourning, blocked 15 in a win over the Hokies in 1988. The Seminoles also held the Hokies to a season-low 30.5 percent from the floor.

Green scored 21 of the Hokies'59 points, hitting 5 of 14 from the floor and all 10 of his free-throw attempts. **Dorian** Finney-Smith had nine points and 10 rebounds.

#### FLORIDA STATE (10-6, 1-1 ACC)

Player	MP	FG	FT	TR	PF	Α	TO	Blk	Stl	TP
Luke Loucks, g	32	2-5	1-2	3	2	5	2	0	0	7
Deividas Dulkys, g	22	1-4	2-2	6	1	1	2	5	0	4
Michael Snaer, g	19	3-7	2-3	0	5	1	2	0	2	9
Bernard James, f	36	6-12	6-8	15	3	1	3	3	1	18
Xavier Gibson, c	15	1-6	0-0	2	3	0	1	3	1	2
Okaro White	19	1-3	2-2	6	4	0	2	2	0	4
Jeff Peterson	12	2-2	0-1	2	2	0	1	0	0	4
lan Miller	31	5-10	4-4	0	2	0	4	1	1	15
Terry Whisnant	4	0-0	0-0	0	0	0	1	0	0	0
Jon Kreft	10	0-2	0-0	2	3	0	1	1	0	0
TEAM				2						
Totals	200	21-51	17-22	38	25	8	19	15	5	63

#### VIRGINIA TECH (11-5, 0-2 ACC)

Player	MP	FG	FT	TR	PF	Α	τo	Blk	Stl	TP
Dorenzo Hudson, g	29	2-10	4-4	5	2	1	1	0	1	8
Erick Green, g	36	5-14	10-10	2	3	0	0	0	0	21
Jarell Eddie, g	29	2-7	4-5	3	3	1	1	1	0	8
Victor Davila, f	15	0-3	4-5	1	2	0	0	1	0	0
Dorian Finney-Smith,	f 36	4-9	0-0	10	1	3	3	0	1	9
Robert Brown	14	0-3	0-0	1	2	0	4	0	1	0
Cadarian Raines	18	2-4	0-0	4	5	0	1	1	0	4
Marquis Rankin	5	1-1	0-1	0	1	0	2	1	0	2
C.J. Barksdale	18	2-8	3-4	3	1	1	0	0	2	7
TEAM				5						
Totals 2	00	18-59	21-24	34	20	6	12	4	5	59

3-Pointers	
Blocks	VT 4 (Davila, Eddie, Raines, Rankin)
FSU 15 (Dulkys 5, Gib	son 3, James 3, White 2, Kreft, Miller)
	ale 2, Brown, Hudson, Finney-Smith)
	SIL5 (Spage 2 Gibson Jamos Millor)

Officials Technicals Attendance				None
<b>Percentages:</b> Florida State Virginia Tech	FG%41.2 FG%30.5			FT%77.3 FT%87.5
Florida State Virginia Tech	30 21	33 38	_	63 59

## **GAME 17**

#### BOSTON COLLEGE61, VIRGINIA TECH 59 JAN. 14, 2012 • 3 P.M. • CHESTNUT HILL, MASS.

Virginia Tech's late rally fell short and the Hokies lost to Boston College, 61-59, in the Conte Forum on Saturday afternoon. The loss drops Tech to 11-6 overall and 0-3 in the ACC, while Boston College improves to 7-10 overall and 2-1 in league play.

The Hokies played the game without leading scorer **Erick Green**, who sprained the lateral collateral ligament in his left knee in practice on Thursday afternoon and was not able to play. Green leads the Hokies in scoring, assists, steals and minutes played this season. Freshman **Marquis Rankin** got the start in place of Green.

The game was close throughout the first half, and BC took a 29-27 lead into intermission. The Eagles were able to extend the lead to as many as 11 points with 4:34 remaining in the game, but the Hokies hit four, three-point baskets in the closing minutes and cut the BC lead to 61-59 on a three-pointer by **Jarell Eddie** with less than one second remaining. Tech stole the inbounds pass, but was not able to get off a shot before the buzzer sounded and BC took the victory.

Virginia Tech's two seniors led the way for Tech, as **Victor Davila** scored 14 points and **Dorenzo Hudson** added 13 points in the loss. Dennis Clifford led BC with 15 points. Tech won the battle on the boards, out rebounding BC, 30-28, but shot 36.2 percent from the field.

#### VIRGINIA TECH (11-6, 0-3 ACC)

Player	MP	FG	FT	TR	PF	Α	то	Blk	Stl	TP
Dorenzo Hudson, g	34	4-9	5-6	3	1	2	7	0	0	13
Marquis Rankin, g	23	0-8	4-4	4	5	3	3	0	1	4
Jarell Eddie, g	34	2-8	2-2	4	3	0	4	0	2	8
Victor Davila, f	28	5-7	4-5	4	4	0	0	1	0	14
Dorian Finney-Smith,	f 30	0-4	0-0	8	4	1	1	1	1	0
Robert Brown	19	2-5	1-2	0	4	0	2	0	1	7
Cadarian Raines	12	3-5	1-3	2	2	0	0	0	1	7
C.J. Barksdale	20	1-1	4-6	4	0	0	0	0	1	6
TEAM				1						
Totals 2	00	17-47	21-28	3 30	23	6	17	2	7	59

#### **BOSTON COLLEGE (7-10, 2-1 ACC)**

Player	MP	FG	FT	TR	PF	Α	TO	Blk	Stl	TP
Jordam Daniels, g	25	3-6	0-0	0	2	2	1	0	0	8
Matt Humphrey, g	32	5-12	4-6	8	3	1	5	1	4	14
Lonnie Jackson, g	33	1-5	3-4	1	3	4	4	0	2	6
Ryan Anderson, f	30	4-6	4-4	8	3	0	1	1	0	12
Dennis Clifford, c	32	5-11	5-6	4	2	0	3	0	0	15
Gabe Moton	20	1-2	1-2	1	2	0	1	0	0	4
John Cahill	2	0-0	0-0	0	0	0	0	0	0	0
Eddie Odio	7	0-0	0-2	2	1	0	0	0	0	0
KC Caudill	8	0-0	1-2	2	2	0	0	0	0	1
Patrick Heckmann	11	0-0	1-2	1	1	0	2	0	1	1
TEAM				1			2			
Totals	200	19-42	19-28	28	19	7	19	2	7	61

3-Pointers	BC 4 ( BC 4 ) Biddie 2, Barks	Daniels 2, Jac VT 2 (Davila, F C 2 (Andersor dale, Brown, F Ra	kson, Moton) inney-Smith) n, Humphrey) inney-Smith, innes, Rankin)
Officials Technicals Attendance			None
Percentages: Virginia Tech Boston College Virginia Tech Boston College	FG%36.2 FG%45.2 27 29	3FG%28.6 3FG%33.3 32 — 32 —	FT%75.0 FT%67.9 59 61

## **GAME 18**

#### NORTH CAROLINA 82, VIRGINIA TECH 68 JAN. 19, 2012 • 9 P.M. • BLACKSBURG, VA.

Virginia Tech made eight 3-pointers in the first half and led at halftime, but the Hokies couldn't continue the hot shooting, and North Carolina ran away to an 82-68 ACC

victory over Tech at Cassell Coliseum on Thursday night. The loss marked Tech's fourth straight, as the Hokies fall to 11-7 0-4 in the league North Carolina ranked No. 8 in

fell to 11-7, 0-4 in the league. North Carolina, ranked No. 8 in both major polls, moved to 16-3, 3-1 in the ACC. Behind **Dorenzo Hudson**, Tech drilled eight 3-pointers

As a result, the Hokies were able to take a 39-34 lead at halfkime.

But the Tar Heels took control early in the second half. Trailing 44-36, North Carolina went on a 19-0 run and never looked back. **Dorian Finney-Smith** ended the run with two free throws at the 13:08 mark, but the Hokies didn't score again until **Robert Brown** drained a 3-pointer with 9:25 remaining. By then, Tech trailed by 13, 62-49.

North Carolina went on to lead by as many as 21, thanks largely to the play of Harrison Barnes. The sophomore scored a game-high 27 points, with 21 of those coming in the second half. John Henson and Tyler Zeller finished with double-doubles, as Henson scored 16 points and grabbed 16 rebounds and Zeller added 14 points and grabbed 11 boards.

The Tar Heels shot 51.7 percent in the second half and finished at 45.5. In contrast, the Hokies shot 33.3 percent in the second half and finished at 36.8 percent for the game.

**Erick Green** led the Hokies with 17 points, while Hudson – who did not start for the first time this season – came off the bench to score 16. **Jarell Eddie** added 15 and Brown, who started in Hudson's place, had 12.

#### NORTH CAROLINA (16-3, 3-1 ACC)

Player	MP	FG	FT	TR	PF	Α	TO	Blk	Stl	TP	
Dexter Strickland, g	10	0-1	0-0	1	3	1	1	0	0	0	
Kendall Marshall, g	37	4-7	1-1	4	3	8	5	0	0	9	
John Henson, f	34	8-17	0-1	16	1	0	1	6	0	16	
Harrison Barnes, f	32	8-14	10-12	б	1	0	2	1	3	27	
Tyler Zeller, f	31	5-11	4-4	11	2	1	2	2	1	14	
Stilman White	1	0-1	0-0	0	0	0	1	0	0	0	
P.J. Hairston	15	1-2	3-3	3	0	1	0	0	0	6	
Jackson Simmons	1	0-0	0-0	0	0	0	0	0	0	0	
Justin Watts	3	1-1	0-0	2	0	0	0	0	0	2	
Reggie Bullock	26	2-10	0-0	3	1	1	1	0	0	6	
James Michael McAdoo	o 10	1-2	0-0	1	0	0	1	0	0	2	
TEAM				4							
Totals	200	30-66	18-21	51	11	12	14	9	4	82	

#### VIRGINIA TECH (11-7, 0-4 ACC)

			.,.			~ ~	•/			
Player	MP	FG	FT	TR	PF	Α	то	Blk	Stl	TP
Robert Brown, g	32	5-15	0-0	1	1	3	2	0	1	12
Erick Green, g	34	7-14	0-0	3	0	5	1	0	3	17
Jarell Eddie, g	36	5-12	1-2	6	1	2	1	0	0	15
Victor Davila, f	25	1-4	0-0	8	4	0	1	0	0	2
Dorian Finney-Smith,	f 12	0-5	2-2	1	5	0	2	0	1	2
Cadarian Raines	15	1-2	0-0	2	1	0	0	2	0	2
Dorenzo Hudson	24	5-9	2-2	1	1	0	0	0	1	16
Marquis Rankin	12	1-4	0-0	2	1	3	0	1	0	2
C.J. Barksdale	10	0-3	0-0	1	3	1	0	0	0	0
TEAM				3			1			
Totals	200	25-68	5-6	28	17	14	8	3	6	68
Officials					Ke	erse	y, A	yers	i, Ca	hil
Technicals									No	one
Attendance									9,	847
Percentages:										
North Carolina		G%4		3FG				FT%		
Virginia Tech	F	G%3	6.8	3FG	%	41.9	9	FT%	ő8	3.3
North Carolina		34		48		_	-		82	_
Virginia Tech		39		29		_	-		68	3

#### VIRGINIA TECH 47, VIRGINIA 45

#### JAN. 22, 2012 • 6 P.M. • CHARLOTTESVILLE, VA.

Virginia Tech guard **Dorenzo Hudson** drained a 3-pointer with 16.5 seconds left, and that turned out to be the game winner as the Hokies knocked off in-state rival Virginia 47-45.

The win marked Tech's first over a ranked team on the road since beating No. 12 Clemson on Feb. 25, 2009.

**Erick Green** gave the Hokies a 42-41 lead on two free throws with 1:52 remaining. UVa's Mike Scott then turned the ball over, and Tech capitalized, as Hudson hit a short shot with 1:11 left to give the Hokies a 44-41 lead.

Jontel Evans cut the lead to 44-43 with a basket with 50.4 seconds remaining. Tech got the ball, and then called a timeout with 26.4 ticks to go - 11 on the shot clock. Coming out of the timeout, the Hokies worked the ball to Hudson in the corner, and he buried it with 16.5 seconds left in the game to give Tech a 47-43 lead.

UVa cut the lead to 47-45 with a second remaining after a Joe Harris basket. The Cavaliers fouled Tech's **Robert Brown** before any time ran off the clock, but Brown missed the front end of a one-and-one, giving UVa one last chance.

Coming out of a timeout, Harris tried to throw a length-of-the-court pass to Scott, but he threw it too far and the pass went off Scott's hand out of bands. Tech then ran out the clock to seal things.

Green paced the Hokies with 15 points, while Hudson came off the bench for the second straight game and scored 12. He scored 16 in Tech's previous game against North Carolina.

Three Virginia players scored 10 points each – Scott, Harris and Evans – but the Cavaliers were victimized by poor shooting, both from the field and from the free-throw line. UVa shot 32.6 percent from the floor and 63.6 percent from the free-throw line.

#### VIRGINIA TECH (12-7, 1-4 ACC)

Player	MP	FG	FT	TR	PF	Α	то	Blk	Stl	TP
Victor Davila, f	22	1-2	0-0	5	3	1	2	0	0	2
Dorian Finney-Smith,	f 17	0-1	0-0	1	1	0	2	0	0	0
Jarell Eddie, f	37	3-8	0-0	10	0	2	3	0	0	8
Robert Brown, g	33	2-7	0-0	1	1	5	3	1	2	4
Erick Green, g	35	5-11	3-5	2	4	2	0	1	2	15
Cadarian Raines	9	1-4	0-0	2	3	0	0	0	0	2
Dorenzo Hudson	27	5-7	1-2	1	4	0	2	0	1	12
Marquis Rankin	8	1-1	0-0	1	2	0	1	0	0	2
C.J. Barksdale	12	1-1	0-0	2	1	0	0	0	0	2
TEAM				2						
Totals 2	200	19-42	4-7	27	19	10	13	2	5	47

## VIRGINIA (15-3, 2-2 ACC)

V in Ginar (13-3, 2-2 ACC)										
Player	MP	FG	FT	TR	PF	Α	то	Blk	Stl	TP
Mike Scott, f	36	4-9	2-2	6	0	0	3	0	0	10
Akil Mitchell, f	25	1-3	0-0	1	3	1	0	0	1	2
Jontel Evans, g	30	4-12	1-5	2	4	0	3	0	3	10
Joe Harris, g	37	4-8	2-4	7	2	1	3	1	1	10
Sammy Zeglinski, g	37	0-7	5-6	7	2	1	1	0	0	5
Paul Jasperson	4	0-1	0-0	0	0	0	0	0	0	0
Malcolm Brogdon	25	2-5	4-5	2	2	1	2	0	0	8
Darion Atkins	б	0-1	0-0	4	0	0	0	0	0	0
TEAM				5						
Totals	200	15-46	14-22	34	13	4	12	1	5	45
3-Pointers Blocks Steals Officials Technicals Attendance		V	T 5 (B UVa 5	rowr (Eva	. VT n 2, i ns 3 Lu	2 ( Gre 3, F	UV Brov UV een 2 larri: e, Ki	a 1 ( wn, 0 a 1 ( 2, Hu s, MI itts, 0	Eva Gre Har uds ltch Corl Nc	ns) en) ris) on) ell) bin
<b>Percentages:</b> Virginia Tech Virginia		G%4 G%3	2.6	3FG9			-	FT% FT%	o6	3.6
Virginia Tech		23		24		-	-		47	
Virginia		19		26		-	-		45	5

## **GAME 20**

#### BYU 70, VIRGINIA TECH 68

#### JAN. 25, 2012 • 7 P.M. • BLACKSBURG, VA.

**Robert Brown**'s game-winning 3-point attempt at the buzzer glanced off the iron, and the Virginia Tech Hokies dropped a 70-68 heartbreaker to Brigham Young in a nonconference game at Cassell Coliseum.

The Hokies trailed 70-66 after BYU's Brock Zylstra buried a 3-pointer with 26 seconds left – his only basket of the game – and Noah Hartsock hit one of two free throws with 15.9 seconds remaining. But **Erick Green** answered for Tech on a layup with 10 seconds remaining, and on the ensuing inbounds play, the Hokies forced a BYU turnover with 9.8 seconds to go, giving them a final attempt at a tie or win.

Following a timeout underneath its basket, Tech got the ball into the backcourt to Green, who drove down the lane to the basket and took a shot. Hartsock came over and tipped the ball, but Green retrieved it and threw it to **Jarell Eddie**, who tossed it to Brown. The sophomore from Florida rushed a deep 3-pointer at the buzzer that bounced off the rim.

Green scored all 11 of his points in the second half, extending his streak of scoring in double figures to 21 straight games. **Dorenzo Hudson** paced the Hokies with 14 points off the bench, and both **Victor Davila** and Eddie added 12 each. Eddie finished with a career-high 14 rebounds for his first career double-double.

Tech shot better than BYU despite missing its first 15 shots from the floor. Tech went the first 6:55 of the game without scoring, getting its first point when Eddie made the second of three free-throw attempts. Tech's first basket came on a **C.J. Barksdale** stick-back with 10:17 left in the first half, but the Hokies ended up shooting 42.9 percent for the game compared to 33.3 for BYU.

But the Hokies committed 15 turnovers against BYU's zone, and Tech made just 15 of 23 from the line.

Hartsock led the Cougars with 22 points, while Brandon Davies added 17.

#### BYU (18-5, 6-2 WCC)

Player	MP	FG	FT	TR	PF	Α	то	Blk	Stl	TP	
Brandon Davies, f	24	3-9	11-12	5	4	4	3	1	1	17	
Charles Abouo, f	31	3-13	2-2	8	2	2	1	0	1	9	
Noah Hartsock, f	38	7-12	7-8	7	1	1	1	3	2	22	
Matt Carlino, g	35	3-15	0-0	б	2	5	1	0	0	7	
Brock Zylstra,g	27	1-5	0-0	0	4	2	0	0	0	3	
Craig Cusick	5	0-0	0-0	0	1	0	0	0	0	0	
Anson Winder	14	1-3	1-2	1	0	0	0	0	3	3	
Damarcus Harrison	9	1-2	0-0	1	3	0	0	0	0	3	
Nate Austin	17	3-7	0-0	4	2	0	1	0	0	6	
TEAM				5							

Totals 200 22-66 21-24 37 19 14 7	4	7	70
-----------------------------------	---	---	----

#### VIRGINIA TECH (12-8, 1-4 ACC) Plaver MP FG FT TR PF A TO BIK Stl TP

Player	MP	FG	FT	TR	PF	A	10	BIK	Stl	TP
Victor Davila, f	24	4-5	4-6	4	2	0	1	0	0	12
Dorian Finney-Smith,	f 18	0-8	0-0	4	4	1	1	0	1	0
Jarell Eddie, f	37	4-9	1-3	14	3	5	3	0	1	12
Robert Brown, g	35	3-9	2-5	4	3	5	3	0	0	8
Erick Green, g	33	5-11	1-2	4	3	1	2	0	0	11
Cadarian Raines	16	3-3	1-1	4	3	0	1	1	0	7
Dorenzo Hudson	27	4-8	4-4	1	0	1	3	1	1	14
C.J. Barksdale	10	1-3	2-2	3	1	1	1	0	0	4
TEAM				5						
Totals 2	200	24-56	15-23	3 43	19	14	15	2	3	68
BYU 5 ( <i>I</i> Blocks	/U 7 (	VT 3 Winde	(Eddi r 3, H	3YU ie, Fi larts	VT 2 4 (H nne ock Eade	(Hi art: y-S 2, <i>F</i> es, (	udso sock mith Abou Clint	on, F 3, E 1, Hu 10, E 0n, S	ain Davi Javi Davi Styc 9,2	es) (es) (on) (es) (ons (cs) (cs) (cs) (cs) (cs) (cs) (cs) (cs

## **GAME 21**

#### MARYLAND 73, VIRGINIA TECH 69

#### JAN. 28, 2012 • 2:30 P.M. • COLLEGE PARK, MD.

Virginia Tech staged a dramatic comeback, but could not take the lead and lost to Maryland, 73-69, at Comcast Center on Saturday afternoon. With the loss, the Hokies fall to 12-9 overall and 1-5 in ACC action, while the Terps improve to 13-7 overall and 3-3 in league play.

Maryland jumped out to an early lead and led 32-19 at the half. The lead stayed around 10 points for most of the second half, until Tech went on a 21-13 run to end the game.

The Hokies were able to cut the lead to two points on a three-pointer by **Robert Brown** with 4.3 seconds remaining, but was unable to steal the inbounds pass and was forced to foul. Terrell Stoglin made both free throws and Maryland claimed the 73-69 victory.

**Erick Green** led four Hokies in double figures with 18 points. **Dorenzo Hudson** and **Victor Davila** scored 14 points each and **Jarell Eddie** added 11 points. Stoglin led all scorers with 28 points.

Tech shot just 24.0 percent from the floor in the first half, but came out in the second half and made 18 of 36 shots, including four of eight three-point baskets. The Hokies committed just 10 turnovers in the contest and forced the Terps into 18 turnovers.

#### VIRGINIA TECH (12-9, 1-5 ACC)

Player	MP	FG	FT	TR	PF	Α	то	Blk	Stl	TP
Rober Brown, g	24	2-6	0-0	3	3	3	3	1	0	5
Erick Green, g	38	8-21	0-0	2	3	4	1	0	1	18
Cadarian Raines, f	16	2-5	0-0	5	2	0	1	0	0	4
Victor Davila, f	29	5-8	4-4	8	2	2	0	1	1	14
Jarell Eddie, f	25	2-4	6-7	3	5	1	2	0	0	11
Dorenzo Hudson	29	4-12	4-6	3	1	1	2	0	1	14
Marquis Rankin	11	1-1	0-1	1	2	2	0	0	1	2
Dorian Finney-Smith	17	0-3	1-2	5	3	1	1	0	0	1
C.J. Barksdale	11	0-1	0-0	1	1	0	0	0	0	0
TEAM				1						
Totals	200	24-61	15-20	32	22	14	10	2	4	69

#### **MARYLAND (13-7, 3-3 ACC)**

Player	MP	FG	FT	TR	PF	Α	то	Blk	Stl	TP	
Terrell Stoglin, g	33	9-21	6-11	5	3	0	5	0	0	28	
Pe'Shon Howard, g	34	1-4	2-2	2	1	3	0	0	1	5	
Sean Mosley, f	32	4-7	5-5	2	4	1	2	1	3	15	
Ashton Pankey, f	30	3-5	2-2	11	3	0	0	0	0	8	
James Padgett, f	19	3-5	2-4	4	2	0	2	0	0	8	
Nick Faust	22	1-3	4-6	б	3	3	3	0	0	б	
Berend Weijs	5	0-0	0-0	0	2	0	0	0	0	0	
Mychal Parker	12	0-0	0-0	0	0	0	2	0	0	0	
Alex Len	13	1-2	1-2	2	1	0	2	1	0	3	
TEAM				4							
Totals	200	22-47	22-32	37	19	7	16	2	4	73	
Blocks Steals Officials Technicals	Pointers       VT 6 (Green 2, Hudson 2, Brown, Eddie)        MD 7 (Stoglin 4, Mosley 2, Howard)         blocks       VT 2 (Brown, Davila)        MD 2 (Len, Mosley)        MD 2 (Len, Mosley)        MD 4 (Mosley 3, Howard)         Officials       Kersey, Natili, Stephens         Fechnicals       MD 1 (Mosley)        MD 1 (Mosley)      MD 1 (Mosley)										
<b>Percentages:</b> Virginia Tech Maryland		3%3 3%4		FG% FG%				FT% FT%			
Virginia Tech Maryland		19 32	5 4	0 1			-		69 73		

#### **DUKE 75, VIRGINIA TECH 60**

#### FEB. 2, 2012 • 7 P.M. • BLACKSBURG, VA.

The Virginia Tech basketball team got a terrific night from center Victor Davila, but it wasn't enough to propel Tech past Duke, as the Blue Devils knocked off the Hokies 75-60 in an ACC game played Thursday night at Cassell Coliseum.

With the loss, Tech fell to 12-10 on the season, 1-6 in the ACC. Duke, ranked No. 7 in The Associated Press poll and No. 5 in the coaches' poll, moved to 19-3, 6-1 in league play.

The game was tied at 21 in the first half, but Duke went on a 13-2 run, scoring on six straight possessions and never looked back. Ryan Kelly scored seven of those points, as the Blue Devils never trailed again.

In the second half, Austin Rivers opened the final 20 minutes with a basket at the 19:34 mark to give Duke a 40-28 lead. The Hokies never got closer than that margin the rest of the game, as the Blue Devils eventually opened up a 22-point lead.

. Duke got a big game from Rivers, who scored a gamehigh 18 points. The freshman hit 7 of 11 from the floor, including four 3-pointers. As a team, Duke canned eight 3-pointers and shot 44.4 percent from beyond the arc.

The Blue Devils' 75 points were the second-most points allowed by the Hokies this season (82 vs. North Carolina).

Kelly finished with 15 points, while Seth Curry added 11 for the Blue Devils.

Davila, a senior from Puerto Rico, tied a career-high 16 points for Tech, hitting six of his seven shots from the floor and four of his six free-throw attempts. He also grabbed seven rebounds

Erick Green paced Tech with 17 points, hitting 6 of 12 from the floor, and he also grabbed seven boards. He and Davila were the only two Tech players in double figures.

#### DUKE (19-3, 6-1 ACC)

<u>Player</u>	MP	FG	FT	TR	PF	Α	то	Blk	Stl	TP
Mason Plumlee, f	29	4-10	2-2	б	2	1	0	2	1	10
Josh Hairston, f	15	3-6	0-1	3	2	0	0	0	1	6
Austin Rivers, g	35	7-11	0-0	5	0	5	2	0	1	18
Tyler Thornton, g	28	0-1	2-2	3	2	1	1	0	1	2
Andre Dawkins, g	23	2-3	0-0	1	3	1	0	0	1	5
Quinn Cook	12	2-4	0-1	1	0	3	0	0	0	4
Miles Plumlee	9	2-5	0-0	5	2	0	1	0	0	4
Seth Curry	23	2-7	6-6	3	2	1	1	0	0	11
Ryan Kelly	26	5-10	3-4	4	4	0	2	0	0	15
TEAM				2						
Totals	200	27-57	13-16	33	17	12	7	2	5	75

#### **VIRGINIA TECH (12-10, 1-6 ACC)**

Player	MP	FG	FT	TR	PF	Α	то	Blk	Stl	TP
Victor Davila, f	29	6-8	4-6	7	2	2	2	1	0	16
Dorian Finney-Smith,	f 17	0-4	0-0	2	3	0	2	2	0	0
Marquis Rankin, g	20	3-6	1-2	2	1	0	1	0	0	8
Erick Green, g	36	6-12	4-4	7	1	1	3	0	1	17
Jarell Eddie, g	32	3-10	0-0	3	0	1	2	1	0	6
Robert Brown	22	1-6	0-0	0	4	1	0	0	1	3
Cadarian Raines	11	2-3	0-0	1	3	0	0	0	0	4
Dorenzo Hudson	27	2-3	2-2	1	2	0	3	0	1	6
C.J. Barksdale	6	0-0	0-0	3	0	0	0	0	0	0
TEAM				3						
Totals	200	23-52	11-14	29	16	5	13	4	3	60

3-Pointers	
	Duke 8 (Rivers 4, Kelly 2, Curry, Dawkins)
Blocks	VT 4 (Finney-Smith 2, Davila, Eddie)
	Duke 2 (Ma. Plumlee 2)
Steals	VT 3 (Brown, Green, Hudson)
Duke 5 (Dav	vkins, Hairston, Ma. Plumlee, Rivers, Thornton)
Officials	Hess, Corbett, Lindsay
Technicals	Duke (Dawkins)

Attendance				9,847
Percentages:				
Duke	FG%47.4	3FG%	44.4	FT%81.3
Virginia Tech	FG%44.2	3FG%	23.1	FT%78.6
Duke Virginia Tech	38 28	37 32	_	75 60

## **GAME 23**

#### **VIRGINIA TECH 67, CLEMSON 65**

#### FEB. 4, 2012 • 4 P.M. • BLACKSBURG, VA.

Virginia Tech's Jarell Eddie scored 15 points, and the Hokies withstood a furious Clemson rally down the stretch, holding off the Tigers 67-65 in an ACC game played Saturday afternoon at Cassell Coliseum.

With the win, Tech moved to 13-10 overall, 2-6 in the ACC. Clemson fell to 11-11, 3-5 in the league.

Tech seemed to have the game in control, leading 64-50 following a Dorian Finney-Smith 3-pointer from the corner with 5:57 remaining. But the Tigers used pressure defense to get back in the game, going on a 15-3 run and cutting the Tech lead to 67-65 on a jumper by Tanner Smith with 27 seconds left in the game.

Clemson then fouled Victor Davila with 24 seconds left, but Davila missed the front end of a one-and-one, giving the Tigers the ball with a chance to tie or win it. The Tigers called a timeout with 11 seconds left and got the ball into the hands of K.J. McDaniels, who was fouled by Eddie while driving to the basket with 3.3 seconds to go.

McDaniels, who was shooting less than 60 percent from the free-throw line going into this game, missed the first free throw. He intentionally missed the second one, and a tipped ball found its way into the hands of Tigers forward Tanner Smith. Smith launched a short baseline jumper as time expired that bounced off the rim, enabling the Hokies to escape with the win.

Tech did not score from the floor in the final 5:57, but Eddie's 15 points and a slump-busting game from Finney Smith were enough to lift the Hokies. Finney-Smith scored in double figures for the first time since the Hokies' victory over North Florida on Dec. 19. He finished with 12 points on 6 of 8 shooting from the floor and he also grabbed eight rebounds.

McDaniels and Andre Young scored 14 points each to lead the Tigers, who were plagued by poor shooting throughout and hit just 37.9 percent for the game. Devin Booker had a double-double, with 11 points and 11 rebounds, and Smith added 10 points.

#### CLEMSON (11-11, 3-5 ACC)

Player	MP	FG	FT	TR	PF	Α	то	Blk	Stl	TP	
Bryan Narcisse, f	23	0-3	0-1	0	3	1	0	0	0	0	
K.J. McDaniels, f	28	7-11	0-3	5	2	2	1	5	0	14	
Devin Booker, c	26	3-9	5-5	11	3	0	2	1	0	11	
Tanner Smith, g	34	4-14	2-2	б	2	2	3	0	1	10	
Andre Young, g	33	4-13	4-4	3	1	3	0	0	0	14	
T.J. Sapp	12	0-3	0-0	1	1	0	1	0	0	0	
Rod Hall	9	1-2	0-0	1	2	1	1	0	0	2	
Catalin Baciu	23	3-6	1-1	9	0	0	2	0	0	7	
Devin Coleman	3	0-1	0-2	0	0	0	0	0	1	0	
Bernard Sullivan	9	3-4	1-1	4	1	0	0	0	0	7	
TEAM				3							
Totals	200	25-66	13-19	43	15	9	10	б	2	65	

200 25-66 13-19 43 15 9 10 6 2 65

VIDCINIA TECH (12 10 2 6 ACC)

VIRGINIA LEC	.н	(13-	·IU,	<b>Z</b> -	6/	10	.C)			
Player	MP	FG	FT	TR	PF	Α	то	Blk	Stl	TP
Victor Davila, f	25	2-5	2-3	4	3	0	2	0	0	6
Dorian Finney-Smith, f	35	5-8	0-0	8	2	1	1	1	1	12
Marquis Rankin, g	18	3-6	1-1	1	2	1	2	0	1	8
Erick Green, g	33	3-11	3-4	2	3	2	1	0	2	10
Jarell Eddie, g	35	5-12	3-3	б	5	3	1	2	0	15
Robert Brown	10	1-3	0-0	1	0	3	0	0	0	2
Cadarian Raines	15	4-6	0-0	4	2	0	0	1	0	8
Dorenzo Hudson	22	1-5	4-4	3	1	2	1	0	0	б
C.J. Barksdale	7	0-2	0-0	1	1	0	0	0	0	0
TEAM				4			1			
Totals 20	00	24-58	13-15	34	19	12	9	4	4	67
3-PointersVT6										
Blocks										
Steals										
								,		,
Officials					Luc	kie.	Ave	ers, D	Dors	sev
Technicals										

Attenuance			
<b>Percentages:</b> Clemson Virginia Tech		3FG%11.8 3FG%30.0	FT%68.4 FT%86.7
Clemson Virginia Tech	28 42	37 — 25 —	65 67

9426

Attendance

0

0

## **GAME 24**

#### **MIAMI 65, VIRGINIA TECH 49**

#### FEB. 9, 2012 • 9 P.M. • CORAL GABLES, FLA.

Virginia Tech dropped an ACC road contest to Miami, 65-49, at the BankUnited Center on Thursday night. With the loss, the Hokies fall to 13-11 overall and 2-7 in league play, while Miami improves to 15-7 overall and 6-3 in ACC action.

Miami took a 30-22 lead into the half and eventually stretched the lead to 14 points before the Hokies went on a run and cut the lead to 47-42 on a lay-up by Dorian Finney Smith with 7:58 remaining. But Tech could get no closer and the Hurricanes claimed the victory.

Erick Green led all scorers with 17 points, with 13 points coming after intermission. He was the only Hokies in double-figures. Reggie Johnson led UM with 15 points and seven rebounds. The Hokies out rebounded the Canes, 40-32, but committed 17 turnovers in the contest.

#### VIRGINIA TECH (13-11, 2-7 ACC)

Player	MP	FG	FT	TR	PF	÷ A	TO	Blk	Stl	TP	
Marquis Rankin, g	21	1-3	0-0	4	0	0	1	0	0	3	
Erick Green, g	39	7-17	3-5	5	1	0	2	0	1	17	
Jarell Eddie, g	24	2-6	0-0	7	3	1	2	1	2	6	
Victor Davila, f	22	3-4	0-0	6	3	1	4	0	0	6	
Dorian Finney-Smith,	32	2-6	0-0	8	1	1	2	1	0	4	
Robert Brown	13	1-5	0-0	3	4	1	1	1	1	3	
Cadarian Raines	18	0-5	2-2	1	1	1	0	0	1	2	
Dorenzo Hudson	25	3-8	1-2	1	0	5	3	0	1	8	
C.J. Barksdale	6	0-0	0-0	2	0	0	0	0	0	0	
TEAM				3			2				
Totals 2	00	19-54	6-9	40	13	10	17	3	б	49	

#### MIAMI (15-7, 6-3 ACC)

	7,0	-2 H	icc)									
Player	MP	FG	FT	TR	PF	Α	то	Blk	Stl	TP		
Shane Larkin, g	31	5-9	3-5	2	2	4	1	0	1	14		
Durand Scott, g	28	1-7	0-1	б	1	1	3	0	1	2		
Malcolm Grant, g	28	1-9	0-5	2	0	4	2	0	2	4		
Kenny Kadji, f	29	3-8	1-3	4	0	0	0	3	0	11		
Reggie Johnson, c	31	6-11	1-2	7	3	4	2	1	0	15		
Trey McKinney Jone	s 19	3-6	1-3	3	0	0	0	0	0	7		
DeQuan Jones	16	2-5	0-0	2	1	0	0	3	1	4		
Raphael Akpejiori	0+	0-0	0-0	0	0	0	0	0	0	0		
Ryan Quigtar	0+	0-0	0-0	0	0	0	0	0	0	0		
Justin Heller	0+	0-0	0-0	0	0	0	0	0	0	0		
Rion Brown	18	3-3	1-1	3	0	0	1	0	1	8		
Erik Swoope	0+	0-0	0-0	0	0	0	0	0	0	0		
TEAM				3								
Totals	200	24-58	10-15	32	7	13	9	7	б	65		
3-PointersVT 5 (Eddie 2, Brown, Hudson, Rankin) UM 7 (Larkin 3, Brown, Kadji, Johnson, McKinney Jones) BlocksVT 3 (Brown, Eddie, Finney-Smith) UM 7 (Jadji 3, Jones, 3, Johnson) StealsVT 6 (Eddie 2, Brown, Green, Hudson, Raines) UM 6 (Grant 2, Brown, Larkin, McKinney Jones, Scott) OfficialsCorbin, Sirmons, Clinton												
Technicals												
Attendance									4,2	292		
Virginia Tech		FG%	25.2	350	5%	33	3	ET0	66	67		
Miami		FG%			5%				00 66			
IVIIGITII		1 0%0	41.4	SLC	J 70		.0	117	00	0.7		

Virginia lech Miami	FG%35.2 FG%41.4			F1%66.7 FT%66.7
Virginia Tech	22	27	_	49
Miami	30	35		65

#### VIRGINIA TECH 66, BOSTON COLLEGE 65

#### FEB. 12, 2012 • 6 P.M. • BLACKSBURG, VA.

Virginia Tech's Dorian Finney-Smith tipped in a Robert Brown missed 3-pointer with 1.8 seconds left to lift the Hokies past Boston College 66-65 in an ACC game played Sunday night at Cassell Coliseum.

Finney-Smith scored 17 points and grabbed eight rebounds, but none more important than his last one and the last of Tech's 18 offensive boards for the evening.

After BC's Jordan Daniels missed the front end of a 1-and-1 with 26.2 seconds remaining, Tech called a timeout with 10.1 seconds left, and the Hokies got the ball to Erick Green, who drove down the lane and threw it to Brown. The sophomore launched a 3-pointer at the top of the key with four seconds left that bounced off the rim, but Finney-Smith tipped it in to give the Hokies a one-point lead.

BC called a timeout after Finney-Smith's tip-in for a final attempt. Lonnie Jackson took a long 3-pointer just inside of the halfcourt line that was off the mark, and Tech prevailed.

Greenberg started freshman C.J. Barksdale for the first time this season and inserted guard Dorenzo Hudson back into the starting lineup. Hudson had come off the bench the previous seven games - with the Hokies going 2-5 in that stretch - but he carried the Hokies down the stretch against BC, scoring all 11 of his points in the final 10 minutes.

The Eagles lost despite shooting a season-high 55.8 percent from the floor (24 of 43) - and easily the best by a Tech opponent this season. The Hokies had allowed just one team to shoot better than 50 percent all season.

Ryan Anderson led BC with 17 points, and Jackson finished with 14.

Green extended his streak of scoring in double figures to 26 games with 10 points. Victor Davila also scored 10 for Tech.

#### BOSTON COLLEGE (8-17, 3-8 ACC)

<u>Player</u>	MP	FG	FT	TR	PF	Α	то	Blk	Stl	TP
Ryan Andrerson, f	35	6-7	4-4	7	2	1	3	1	0	17
Dennis Clifford, c	30	5-6	0-0	2	1	1	0	1	0	10
Jordan Daniels, g	25	2-5	0-1	0	2	3	4	0	1	6
Matt Humphrey, g	40	5-14	2-2	3	2	5	1	1	4	13
Lonnie Jackson, g	32	4-8	2-2	2	2	2	1	1	0	14
Gabe Moton	15	1-2	0-0	1	0	0	0	0	0	2
Deirunas Visockas	8	0-0	0-0	1	0	0	0	0	0	0
Eddie Odio	0+	0-0	0-0	0	0	0	1	0	0	0
John Cahill	15	1-1	0-0	3	1	1	0	0	1	3
TEAM										
Totals	200	24-43	8-9	19	10	13	10	4	6	65

**VIRGINIA TECH (14-11, 3-7 ACC)** 

Player	MP	FG	FT	TR	PF	Α	то	Blk	Stl	TP
Victor Davila, f	28	5-6	0-0	4	0	1	2	0	1	10
C.J. Barksdale, f	12	1-4	1-1	3	0	1	0	0	0	3
Dorenzo Hudson, g	21	4-11	2-4	1	1	2	0	0	0	11
Marquis Rankin, g	12	0-2	0-0	2	1	1	2	0	0	0
Erick Green, g	38	4-11	1-2	1	2	2	2	0	2	10
Robert Brown	30	3-6	0-0	6	0	0	1	1	1	8
Cadarian Raines	11	2-5	0-0	4	3	3	1	0	0	4
Dorian Finney-Smith	32	7-10	2-3	8	3	3	2	1	1	17
Jarell Eddie	16	1-5	0-0	1	2	2	0	0	0	3
TEAM				3						
Totals	200	27-60	6-10	33	12	11	10	2	5	66

3-PointersVT 6 (Brown 2, Eddie, Finney-Smith, Green, Hudson) ....BC 9 (Jackson 4, Daniels 2, Anderson, Cahill, Humphrey) Blocks... ... VT 2 (Brown, Finney-Smith) .BC 4 (Anderson, Clifford, Humphrey, Jackson) ........ VT 5 (Green 2, Brown, Davila, Finney-Smith) Steals..... ..BC 6 (Humphrey 4, Cahill, Daniels)

Officials Technicals Attendance				None
<b>Percentages:</b> Boston College Virginia Tech	FG%55.8 FG%45.0			FT%88.9 FT%60.0
Boston College Virginia Tech	29 27	36 39	_	65 66

## **GAME 26**

#### FLORIDA STATE 48, VIRGINIA TECH 47 FEB. 16, 2012 • 7 P.M. • TALLAHASSEE, FLA.

Michael Snaer made a three-point field goal with 2.6 seconds remaining to give #20 Florida State a 48-47 victory over Virginia Tech in the Donald Tucker Center on Thursday night. With the loss, the Hokies fall to 14-12 overall and 3-8 in league play, while the Seminoles improve to 18-7 overall and 9-2 in ACC action.

The Hokies played without senior forward Victor Davila, who missed the game due to a groin injury and freshman forward C.J. Barksdale, who was out with a sprained ankle. Starting post player, sophomore Cadarian Raines, missed most of the second half with cramps, the same ailment that cost sophomore forward Jarell Eddie the final 10 seconds of the game.

Tech kept the game close throughout the first half and trailed 25-23 at the intermission. The Hokies then went on a 17-0 run to open the second half and took a 40-25 lead on a jumper by Robert Brown with 14:09 remaining.

The Seminoles were able to cut into the lead the remainder of the game. Eddie hit one of two free throws with 51 seconds remaining, giving the Hokies a 47-45 lead. Tech missed five of their final six free throws, including two with 10.1 seconds remaining. Eddie was fouled on the play, but was unable to shoot the two free throws and Florida State coach Leonard Hamilton chose Brown to shoot the shots. He missed both attempts and Snaer hit the three-pointer with 2.6 seconds remaining to give FSU the 48-47 lead. The Hokies pushed the ball up court, but an Erick Green attempt at the buzzer was off the mark.

Green led all scorers with 18 points. He also had three assists and four steals in the contest. Eddie finished with 11 points and seven rebounds. Ian Miller was the only Seminole in double figures, with 11 points. With his 18 points, Green extended his ACC-best streak of consecutive double figure scoring games to 27 contests.

The Hokies committed just seven turnovers in the game, including only two turnovers in the second half. Neither team shot well from the line in the game, as Tech was seven of 16 from the line in the game and FSU made just one of its eight free throw attempts.

#### VIRGINIA TECH (14-12, 3-8 ACC)

Player	MP	FG	FT	TR	PF	Α	то	Blk	Stl	TP
Dorenzo Hudson, g	30	2-12	1-3	4	0	2	1	0	3	7
Erick Green, g	34	7-15	2-4	4	2	3	2	0	4	18
Jarell Eddie, g	35	3-7	3-4	7	4	0	0	1	0	11
Cadarian Raines, f	23	2-3	0-2	6	1	1	0	1	1	4
Dorian Finney-Smith, f	30	2-6	1-1	4	3	1	4	1	1	5
Robert Brown	30	1-6	0-2	3	2	1	0	0	0	2
Marquis Rankin	18	0-3	0-0	1	1	1	0	0	0	0
TEAM				2						

Totals 200 17-52 7-16 31 13 9 7 3 9 47

#### FLORIDA STATE (18-7, 9-2 ACC)

Player	MP	FG	FT	TR	PF	Α	TO	Blk	Stl	TP
Luke Loucks, g	22	2-4	0-0	4	3	4	б	2	0	4
Deividas Dulkys, g	26	1-5	0-0	6	0	1	3	0	0	3
Michael Snaer, g	28	4-11	0-0	4	3	1	2	1	0	9
Xavier Gibson, f	14	1-3	1-2	4	1	0	1	0	0	3
Bernard James, f	25	2-2	0-4	б	2	0	0	3	0	4
Okaro White	23	2-6	0-0	б	5	0	1	0	0	5
Jeff Peterson	18	2-4	0-2	4	2	2	1	0	0	5
lan Miller	31	4-13	0-0	3	3	2	0	0	1	11
Terry Whisnant	5	0-0	0-0	0	0	0	0	0	0	0
Jon Kreft	8	2-2	0-0	1	0	0	1	0	1	4
TEAM				3						
Totals	200	20-50	1-8	41	19	10	15	б	2	48

3-Pointers..... ... VT 6 (Eddie, 2, Green 2, Hudson 2) ......FSU 7 (Miller 3, Dulkys, Peterson, Snaer, White) Blocks . VT 3 (Eddie, Finney-Smith, Raines) ....FSU 6 (James 3, Loucks 2, Snaer) Steals..... .... VT 9 (Green 4, Hudson 3, Finney-Smith, Raines) .....FSU 2 (Kreft, Miller)

Officials Technicals Attendance		Flo	orida S	tate (Snaer)
<b>Percentages:</b> Virginia Tech Florida State	FG%32.7 FG%40.0			FT%43.8 FT%12.5
Virginia Tech Florida State	23 25	24 23	_	47 48

## **GAME 27**

### **VIRGINIA TECH 74, GEORGIA TECH 73**

#### FEB. 18, 2012 • 3 P.M. • BLACKSBURG, VA.

Virginia Tech guard Dorenzo Hudson's desperation 3-pointer as time expired in overtime lifted Virginia Tech to a 74-73 victory over Georgia Tech in an ACC played Saturday afternoon at Cassell Coliseum.

With the win, Virginia Tech moved to 15-12 overall, 4-8 in the ACC, and beat the Yellow Jackets for the third straight time. Georgia Tech fell to 9-17 overall, 2-10 in the league.

Hudson's shot came after the Yellow Jackets took a 73-71 lead on a jumper by Mfon Udofia with 5 seconds remaining. Virginia Tech then called a timeout with 3.5 seconds to go.

After the timeout, Jarell Eddie got the ball in the corner and nearly lost control. But he passed the ball out of a double team and found Hudson, who launched the game winner for the Hokies. The 3-pointer was Hudson's only one of the game, and he finished with just five points.

Erick Green finished with 14 points and could've won the game in regulation for Virginia Tech, but his jumper missed as the horn sounded. **Cadarian Raines** added a career-high 13 points for the Hokies, making 4 of 8 from the floor and 5 of 8 from the free-throw line.

Robert Brown, C.J. Barksdale and Marguis Rankin all made valuable contributions, combining to score 24 points off the bench. Brown led the way with 10 points, with Rankin scoring six on two 3-pointers and Barksdale adding eight.

The win eased the burn a loss at Florida State on Thursday – a game in which an undermanned Hokie squad (without injured players Barksdale and Victor Davila) lost nine-point lead with 1:29 left.

Georgia Tech played without leading scorer and rebounder Glen Rice, Jr., who was suspended indefinitely by Gregory on Friday for undisclosed reason. Rice, who was suspended for three games earlier in the season by head coach Brian Gregory for violating team rules, was averaging 13 points and 6.7 rebounds per game. Kammeon Holsey paced the Yellow Jackets with 18

points - one of five Georgia Tech players in double figures.

#### **GEORGIA TECH (9-17, 2-10 ACC)**

Player	MP	FG	FT	TR	PF	Α	то	Blk	Stl	TP
Kammeon Holsey, f	38	6-10	б-б	5	1	2	4	0	0	18
Daniel Miller, c	37	5-7	1-1	9	1	2	2	1	0	11
Mfon Udofia, g	42	6-8	0-0	2	2	2	3	0	0	15
Jason Morris, g	33	4-10	2-2	5	2	4	3	0	0	10
Brandon Reed, g	39	4-9	0-0	4	2	2	2	0	2	10
Julian Royal	15	2-3	0-0	2	2	1	0	0	0	5
Pierre Jordan	9	1-1	1-2	0	1	0	0	0	0	4
Nick Foreman	12	0-0	0-0	3	3	1	0	0	0	0
TEAM				2						
Totals	225	28-48	10-11	32	14	14	14	1	2	73

#### VIRGINIA TECH (15-12, 4-8 ACC)

					DE					TE
Player	MP	FG	FT	TR	<u> </u>	· A	10	Blk	Stl	11
Cadarian Raines, f	37	4-8	5-8	2	1	2	1	1	2	13
Dorian Finney-Smith,	f 20	2-5	0-0	2	2	0	0	1	0	6
Dorenzo Hudson, g	23	2-3	0-0	1	1	2	1	0	0	5
Erick Green, g	43	5-13	2-2	3	0	4	1	0	0	14
Jarell Eddie, g	33	2-6	6-6	1	4	4	0	0	2	12
Robert Brown	28	4-8	0-0	2	1	1	1	0	0	10
Marguis Rankin	21	2-4	0-0	0	1	1	0	0	2	6
C.J. Barksdale	20	3-5	2-3	4	2	0	1	0	1	8
TEAM				3						
Totals	225	24-52	15-19	18	12	14	5	2	7	74
			GT 7	' (Uo	lofia		Reed		ord	
Blocks	VT	7 (Eddi	e 2, Ra	VT 2	(Fir 2, F	a 3,, iney tank tank	/-Sm C kin 2 G	d 2, J iith, I GT 1 , Bar F 2 (F itor,	Rair (Mil ksda Reeo Hur No	an ler ale d 2 nes
Blocks	VT	7 (Eddi	e 2, Ra	FG9	(Fir 2, F Ay	a 3,, ine; lank vers 53.8	/-Sm C kin 2 G	d 2, J iith, I GT 1 , Bar F 2 (F itor,	Rair (Mil ksdi Reed Hur 9,i 9	an ler ale d 2 nes one 847
Blocks Steals Officials Technicals Attendance Percentages: Georgia Tech Virginia Tech Georgia Tech	VT	7 (Eddi	e 2, Ra	/T 2 ines FG9 FG9	(Fir 2, F Ay	a 3,, ine; lank vers 53.8	/-Sm C kin 2 G	d 2, J iith, I 5T 1 , Barl T 2 (F stor, I	Rair (Mil ksdi Reed Hur 9,i 9	an nes ler ale d 2 me: 5 ne: 5 0.9 8.9

#### VIRGINIA 61, VIRGINIA TECH 59

#### FEB. 21, 2012 • 9 P.M. • BLACKSBURG, VA.

Virginia Tech's **Erick Green** scored 19 points, but the Hokies turned the ball over on their final possession with a chance to tie or take the lead and ended up falling to in-state rival Virginia 61-59 in an ACC game played Tuesday night at Cassell Coliseum. Tech grabbed its biggest lead of the game, 47-39, on back-

to-back 3-pointers by Green, the last one coming with 14:50 left in the game. But Sammy Zeglinski spearheaded a UVa comeback.

Zeglinski's 3-pointer with 14:28 left started a 17-2 run for the Cavaliers. The fifth-year senior from Philadelphia scored 10 of those 17 points, and the run ended when Mike Scott converted a three-point play with 4:49 remaining to give the Cavaliers a 56-49 lead.

Tech, though, did climb back in it, cutting the lead to 61-59 when Green made the second of two free-attempts with 26.3 seconds left. The Hokies then fouled UVa's Akil Mitchell, who missed the front end of a 1-and-1 with 22.5 seconds left.

Tech called its final timeout with 17 seconds to go to set up a final play. But UVa defended Green's drive to the basket, forcing him to pass, and after a couple of passes, **Dorian Finney-Smith** ended up turning the ball over with less than 3 seconds remaining.

Tech fouled Brogdon with 1.9 seconds remaining. Brogdon missed the front end of a 1-and-1, but **Dorenzo Hudson**'s fullcourt shot came up well short as time expired.

It was a disappointing ending for the Hokies, who hit just one field goal from the floor in the final 13 minutes. Tech also missed three free throws in the final two minutes, including two by Green, who, despite that, scored 17 points in the second half and extended his streak of scoring in double figures to 29 straight games.

Tech still shot a respectable 71.4 percent from the freethrow line and shot 45 percent from the floor. However, the Hokies only shot 35 percent in the second half.

UVa shot 59.5 percent from the floor – the best by a Tech opponent this season. Mike Scott paced the Cavaliers with 20 points and nine rebounds, while both Jontel Evans and Zeglinski added 13 apiece.

#### **VIRGINIA (21-6, 8-5 ACC)**

Player	MP	FG	FT	TR	PF	Α	то	Blk	Stl	TP
Mike Scott, f	35	9-16	1-1	9	0	0	3	0	0	20
Akil Mitchell, f	25	2-2	0-2	3	3	0	0	0	2	4
Jontel Evans, g	29	4-4	4-6	1	5	5	4	0	1	13
Joe Harris, g	32	1-4	0-0	1	2	3	3	0	2	2
Sammy Zeglinski, g	27	5-9	0-0	б	5	3	1	0	2	13
Paul Jasperson	28	3-5	0-0	3	2	3	1	0	0	7
Malcolm Brogdon	13	1-2	0-1	0	2	0	0	0	1	2
Darion Atkins	11	0-0	0-0	1	0	0	0	2	0	0
TEAM										
Totals	200	25-42	5-10	24	19	14	12	2	8	61

#### VIRGINIA TECH (15-13, 4-9 ACC)

<u>Player</u>	MP	FG	FT	TR	PF	Α	TO	Blk	Stl	TP
Cadarian Raines, f	28	3-6	0-0	2	4	0	2	0	1	6
Dorian Finney-Smith,	f 28	2-6	2-2	4	2	3	2	0	1	8
Dorenzo Hudson, g	31	2-6	4-5	4	0	2	1	0	1	9
Erick Green, g	33	6-10	5-8	2	2	0	0	0	0	19
Jarell Eddie, g	27	1-2	0-0	4	4	0	2	1	0	3
Robert Brown	19	1-5	2-4	0	0	2	2	0	1	4
Marquis Rankin	22	2-3	2-2	1	2	1	2	0	0	8
C.J. Barksdale	12	1-2	0-0	1	1	0	0	0	0	2
TEAM				3						
Totals 2	200	18-40	15-21	21	15	8	11	1	4	59
3-Pointers	JVa 6 T 4 (B 2, M	i (Zegli rown, itchell	Finne 2, Ze	3, Ev ey-Sr glins	mith ski 2	Jas Jas , H , Br Bu	iddie sper: .UVa udso rogd	e, Hi son, T 1 ( a 2 ( <i>i</i> on, F lon, orse	uds Sco Edo Atki Rain Eva	on) ott) die) ns) es) ns) dull one
<b>Percentages:</b> Virginia Virginia Tech Virginia Virginia Tech		G%5 G%4 32 35	5.0	3FG <sup>9</sup> 3FG <sup>9</sup> 29 24			-	FT% FT%		1.4

## **GAME 29**

#### VIRGINIA TECH AT DUKE FEB. 25, 2012 • NOON • DURHAM, N.C.

## **GAME 30**

#### VIRGINIA TECH AT CLEMSON

MARCH 1, 2012 • 9 P.M. • CLEMSON, S.C.

## THE STAT CREW SYSTEM Virginia Tech Combined Team Statistics (as of Feb 21, 2012) All games

RECORD:	OVERALL	HOME	AWAY	NEUTRAL
ALL GAMES	15-13	11-6	3-6	1-1
CONFERENCE	4-9	3-4	1-5	0-0
NON-CONFERENCE	11-4	8-2	2-1	1-1

					Total		3-Poir	nt	F-Thro	w		Rebou	inds									
<u>##</u>	Player	gp-gs	min	avg	fg-fga	fg%	3fg-fga	3fg%	ft-fta	ft%	off	def	tot	avg	pf	dq	а	to	blk	stl	pts	avg
11	Erick Green	26-25	891	34.3	146-318	.459	37-94	.394	78-97	.804	17	70	87	3.3	46	0	72	42	4	38	407	15.7
05	Dorenzo Hudson	28-21	799	28.5	97-245	.396	27-85	.318	81-98	.827	23	50	73	2.6	36	0	48	54	3	22	302	10.8
31	Jarell Eddie	28-27	769	27.5	82-190	.432	47-105	.448	53-62	.855	15	129	144	5.1	84	2	37	40	14	15	264	9.4
14	Victor Davila	25-25	572	22.9	74-130	.569	0-0	.000	40-62	.645	36	70	106	4.2	66	2	16	36	15	10	188	7.5
01	Robert Brown	28-4	627	22.4	69-192	.359	32-101	.317	24-40	.600	11	42	53	1.9	52	0	55	38	10	21	194	6.9
15	Dorian Finney-Smith	28-26	792	28.3	56-167	.335	20-56	.357	38-58	.655	69	118	187	6.7	77	2	52	54	22	19	170	6.1
04	Cadarian Raines	28-4	457	16.3	59-117	.504	0-0	.000	19-35	.543	50	53	103	3.7	67	3	13	21	22	20	137	4.9
21	Tyrone Garland	8-1	86	10.8	13-26	.500	2-9	.222	9-12	.750	3	1	4	0.5	8	0	10	10	0	3	37	4.6
42	C.J. Barksdale	27-1	321	11.9	27-61	.443	0-0	.000	27-35	.771	36	41	77	2.9	23	0	9	11	5	8	81	3.0
10	Marquis Rankin	20-6	279	14.0	21-61	.344	9-23	.391	8-13	.615	6	18	24	1.2	25	1	23	19	3	8	59	3.0
25	Will Johnston	4-0	8	2.0	1-3	.333	1-3	.333	0-0	.000	0	0	0	0.0	0	0	0	0	0	0	3	0.8
24	Joey Racer	5-0	14	2.8	1-6	.167	0-2	.000	0-0	.000	2	2	4	0.8	1	0	0	4	0	0	2	0.4
02	Joey van Zegeren	3-0	10	3.3	0-0	.000	0-0	.000	0-0	.000	0	0	0	0.0	2	0	0	0	1	0	0	0.0
	Team										45	42	87					10				
	Total	28	5625		646-1516	.426	175-478	.366	377-512	.736	313	636	949	33.9	487	10	335	339	99	164	1844	65.9
	Opponents	28	5625		625-1506	.415	133-461	.289	353-508	.695	325	614	939	33.5	469	-	289	353	117	142	1736	62.0

TEAM STATISTICS	VT	OPP	Date	Opponent		Score	Att.
SCORING	1844	1736	11/12/11	EAST TENNESSEE STATE	W	64-53	7189
Points per game	65.9	62.0	11/14/11	MONMOUTH	W	91-46	3052
Scoring margin	+3.9	-	11/15/11	FLORIDA INTERNATIONAL	W	78-63	3148
FIELD GOALS-ATT	646-1516	625-1506	11/23/11	vs Syracuse	L	58-69	8293
Field goal pct	.426	.415	11-25-11	vs Oklahoma State	W	59-57	8477
3 POINT FG-ATT	175-478	133-461	11/27/11	ST. BONAVENTURE	W	73-64	8710
3-point FG pct	.366	.289	11/30/11	at Minnesota	L	55-58	10487
3-pt FG made per game	6.3	4.8	12/04/11	KANSAS STATE	L	61-69	8782
FREE THROWS-ATT	377-512	353-508	12/07/11	at Rhode Island	W	78-67	3982
Free throw pct	.736	.695	12/11/11	NORFOLK STATE	W	73-60	8869
F-Throws made per game	13.5	12.6	12/17/11	CAMPBELL	W	85-60	8854
REBOUNDS	949	939	12/19/11	NORTH FLORIDA	W	84-55	8818
Rebounds per game	33.9	33.5	12/22/11	EASTERN MICHIGAN	W	71-50	9563
Rebounding margin	+0.4	-	12-31-11	at Oklahoma State	W	67-61	12500
ASSISTS	335	289	* 01/07/12	at Wake Forest	L	55-58	10037
Assists per game	12.0	10.3	* 01/10/12	FLORIDA STATE	L	59-63	7256
TURNOVERS	339	353	* 1-14-12	at Boston College	L	59-61	5038
Turnovers per game	12.1	12.6	* 01/19/12	NORTH CAROLINA	L	68-82	9847
Turnover margin	+0.5	-	* 01/22/12	at Virginia	W	47-45	14021
Assist/turnover ratio	1.0	0.8	01/25/12	BYU	L	68-70	9231
STEALS	164	142	* 01/28/12	at Maryland	L	69-73	16976
Steals per game	5.9	5.1	* 02/02/12	DUKE	L	60-75	9847
BLOCKS	99	117	* 02/04/12	CLEMSON	W	67-65	9426
Blocks per game	3.5	4.2	* 02-09-12	at Miami	L	49-65	4292
ATTENDANCE	141266	104226	* 02/12/12	BOSTON COLLEGE	W	66-65	9171
Home games-Avg/Game	17-8310	9-9717	* 02/16/12	at Florida State	L	47-48	10123
Neutral site-Avg/Game	-	2-8385	* 02/18/12	GEORGIA TECH	Wot	74-73	9847
			* 02/21/12	VIRGINIA	L	59-61	9656
Score by Periods 1st		otals					
Virginia Tech 818	1017 9 <sup>·</sup>	1844	* - Conference	e game			

Virginia Tech	818	1017	9	1844
Opponents	760	968	8	1736

Conference game

#### THE STAT CREW SYSTEM Virginia Tech Combined Team Statistics (as of Feb 21, 2012) **Conference games**

RECORD:	OVERALL	HOME	AWAY	NEUTRAL
ALL GAMES	4-9	3-4	1-5	0-0
CONFERENCE	4-9	3-4	1-5	0-0
NON-CONFERENCE	0-0	0-0	0-0	0-0

					Total	l	3-Poi	nt	F-Thro	w		Rebou	inds									
<u>##</u>	Player	gp-gs	min	avg	fg-fga	fg%	3fg-fga	3fg%	ft-fta	ft%	off	def	tot	avg	pf	dq	а	to	blk	stl	pts	avg
11	Erick Green	12-12	436	36.3	72-167	.431	18-46	.391	33-44	.750	6	34	40	3.3	24	0	29	16	2	18	195	16.3
05	Dorenzo Hudson	13-7	355	27.3	40-108	.370	13-37	.351	30-40	.750	10	20	30	2.3	15	0	22	24	1	11	123	9.5
31	Jarell Eddie	13-12	381	29.3	35-94	.372	23-58	.397	25-29	.862	8	50	58	4.5	38	2	15	22	8	6	118	9.1
14	Victor Davila	10-10	251	25.1	31-51	.608	0-0	.000	16-22	.727	22	32	54	5.4	25	0	7	14	4	2	78	7.8
01	Robert Brown	13-3	297	22.8	25-81	.309	12-41	.293	4-10	.400	5	16	21	1.6	23	0	23	19	4	10	66	5.1
15	Dorian Finney-Smith	13-11	339	26.1	24-68	.353	8-25	.320	8-10	.800	21	47	68	5.2	31	1	13	22	8	9	64	4.9
04	Cadarian Raines	13-4	225	17.3	26-58	.448	0-0	.000	8-15	.533	21	16	37	2.8	29	1	4	6	7	7	60	4.6
10	Marquis Rankin	13-5	200	15.4	16-48	.333	7-18	.389	8-11	.727	4	16	20	1.5	20	1	13	14	2	5	47	3.6
42	C.J. Barksdale	12-1	141	11.8	9-28	.321	0-0	.000	10-14	.714	12	14	26	2.2	10	0	3	1	0	4	28	2.3
25	Will Johnston	1-0	0	0.0	0-0	.000	0-0	.000	0-0	.000	0	0	0	0.0	0	0	0	0	0	0	0	0.0
	Team										21	13	34					4				
	Total	13	2625		278-703	.395	81-225	.360	142-195	.728	130	258	388	29.8	215	5	129	142	36	72	779	59.9
	Opponents	13	2625		300-668	.449	74-213	.347	160-226	.708	143	311	454	34.9	200	-	136	173	63	59	834	64.2

VT	OPP		Date	Opponent		Score	Att.
779	834	*	01/07/12	at Wake Forest	L	55-58	10037
59.9	64.2	*	01/10/12	FLORIDA STATE	L	59-63	7256
-4.2	-	*	1-14-12	at Boston College	L	59-61	5038
278-703	300-668	*	01/19/12	NORTH CAROLINA	L	68-82	9847
.395	.449	*	01/22/12	at Virginia	W	47-45	14021
81-225	74-213	*	01/28/12	at Maryland	L	69-73	16976
.360	.347	*	02/02/12	DUKE	L	60-75	9847
6.2	5.7	*	02/04/12	CLEMSON	W	67-65	9426
142-195	160-226	*	02-09-12	at Miami	L	49-65	4292
.728	.708	*	02/12/12	BOSTON COLLEGE	W	66-65	9171
10.9	12.3	*	02/16/12	at Florida State	L	47-48	10123
388	454	*	02/18/12	GEORGIA TECH	Wot	74-73	9847
29.8	34.9	*	02/21/12	VIRGINIA	L	59-61	9656
-5.1	-						
129	136	*	- Conference	game			
9.9	10.5			5			
	779 59.9 -4.2 278-703 .395 81-225 .360 6.2 142-195 .728 10.9 388 29.8 -5.1 129	$\begin{array}{c ccccccccccccccccccccccccccccccccccc$	$\begin{array}{c ccccccccccccccccccccccccccccccccccc$	$\begin{array}{c ccccccccccccccccccccccccccccccccccc$	779       834       * 01/07/12       at Wake Forest         59.9       64.2       * 01/10/12       FLORIDA STATE         -4.2       -       * 1-14-12       at Boston College         278-703       300-668       * 01/19/12       NORTH CAROLINA         .395       .449       * 01/22/12       at Virginia         81-225       74-213       * 01/28/12       at Maryland         .360       .347       * 02/02/12       DUKE         6.2       5.7       * 02/04/12       CLEMSON         142-195       160-226       * 02-09-12       at Miami         .728       .708       * 02/12/12       BOSTON COLLEGE         10.9       12.3       * 02/16/12       at Florida State         388       454       * 02/18/12       GEORGIA TECH         29.8       34.9       * 02/21/12       VIRGINIA         -5.1       -       -       -         129       136       * - Conference game	779       834       * 01/07/12       at Wake Forest       L         59.9       64.2       * 01/10/12       FLORIDA STATE       L         -4.2       -       * 1-14-12       at Boston College       L         278-703       300-668       * 01/19/12       NORTH CAROLINA       L         .395       .449       * 01/22/12       at Virginia       W         81-225       74-213       * 01/28/12       at Maryland       L         .360       .347       * 02/02/12       DUKE       L         6.2       5.7       * 02/04/12       CLEMSON       W         142-195       160-226       * 02-09-12       at Miami       L         .728       .708       * 02/12/12       BOSTON COLLEGE       W         10.9       12.3       * 02/16/12       at Florida State       L         .388       454       * 02/18/12       GEORGIA TECH       Wot         29.8       34.9       * 02/21/12       VIRGINIA       L         -5.1       -       -       -       -       -         129       136       * - Conference game       -       -	779       834       * 01/07/12       at Wake Forest       L       55-58         59.9       64.2       * 01/10/12       FLORIDA STATE       L       59-63         -4.2       -       * 1-14-12       at Boston College       L       59-63         278-703       300-668       * 01/19/12       NORTH CAROLINA       L       68-82         .395       .449       * 01/22/12       at Virginia       W       47-45         81-225       74-213       * 01/28/12       at Maryland       L       69-73         .360       .347       * 02/02/12       DUKE       L       60-75         6.2       5.7       * 02/04/12       CLEMSON       W       67-65         142-195       160-226       * 02-09-12       at Miami       L       49-65         .728       .708       * 02/12/12       BOSTON COLLEGE       W       66-65         10.9       12.3       * 02/16/12       at Florida State       L       47-48         388       454       * 02/18/12       GEORGIA TECH       Wot       74-73         29.8       34.9       * 02/21/12       VIRGINIA       L       59-61         -5.1       -       -       <

Neutral site-Avg/Game				-
Score by Periods	1st	2nd	ОТ	Totals
Virginia Tech	358	412	9	779
Opponents	389	437	8	834

142

10.9

+2.4

0.9

72

5.5

36

2.8

65050

7-9293

173

13.3

0.8

59 4.5

63

4.8

0-0

60487

6-10081

\_

TURNOVERŠ

STEALS

BLOCKS

Turnovers per game

Assist/turnover ratio

Turnover margin

Steals per game

Blocks per game

Home games-Avg/Game

ATTENDANCE

#### THE STAT CREW SYSTEM Virginia Tech Team Game-by-Game Comparison (as of Feb 21, 2012) All games

Opponent	1st	2nd	Score	Mar	Total FG	FG Pct	3-Pointers	3FG Pct	Free Throws	FT Pct	Rebo	unds	Assist	T/Over	Block	Steal	Fouls
EAST TENNESSEE STATE	24/21	40/32	64-53	+11	19-48/19-64	.396/.297	5-18/2-17	.278/.118	21-30/13-22	.700/.591	42/39	+3	13/4	15/13	9/1	7/5	19/19
MONMOUTH	42/24	49/22	91-46	+45	30-48/15-56	.625/.268	10-15/1-17	.667/.059	21-35/15-29	.600/.517	40/35	+5	20/4	14/15	6/0	8/3	24/23
FLORIDA INTERNATIONAL	33/26	45/37	78-63	+15	28-54/20-57	.519/.351	7-19/4-16	.368/.250	15-19/19-23	.789/.826	35/29	+6	20/9	16/11	5/3	3/7	22/21
Syracuse	29/27	29/42	58-69	(11)	20-47/28-58	.426/.483	8-19/7-15	.421/.467	10-12/6-8	.833/.750	27/32	(5)	15/17	16/9	3/6	5/8	15/14
Oklahoma State	32/23	27/34	59-57	+2	18-57/20-49	.316/.408	4-16/3-17	.250/.176	19-30/14-21	.633/.667	46/35	+11	7/9	11/11	4/5	6/3	20/25
ST. BONAVENTURE	25/21	48/43	73-64	+9	23-47/24-63	.489/.381	7-15/5-16	.467/.313	20-25/11-13	.800/.846	28/36	(8)	13/14	10/13	6/1	6/3	17/20
Minnesota	28/25	27/33	55-58	(3)	20-53/24-48	.377/.500	8-17/2-13	.471/.154	7-7/8-15	1000/.533	32/30	+2	12/17	12/9	3/5	6/9	17/12
KANSAS STATE	28/22	33/47	61-69	(8)	22-65/23-55	.338/.418	3-18/3-13	.167/.231	14-21/20-33	.667/.606	45/42	+3	6/10	13/12	5/6	6/8	27/18
Rhode Island	28/27	50/40	78-67	+11	30-55/22-55	.545/.400	7-16/2-11	.438/.182	11-13/21-24	.846/.875	33/29	+4	17/10	14/11	5/4	9/5	20/12
NORFOLK STATE	39/34	34/26	73-60	+13	25-59/22-45	.424/.489	7-15/5-14	.467/.357	16-20/11-17	.800/.647	36/28	+8	10/10	9/13	3/7	5/3	16/18
CAMPBELL	32/29	53/31	85-60	+25	29-53/26-59	.547/.441	5-12/1-12	.417/.083	22-27/7-14	.815/.500	27/33	(6)	17/10	9/15	3/3	7/5	16/19
NORTH FLORIDA	40/31	44/24	84-55	+29	32-59/21-51	.542/.412	7-17/5-16	.412/.313	13-16/8-15	.813/.533	37/25	+12	19/9	12/16	5/2	11/4	15/13
EASTERN MICHIGAN	27/9	44/41	71-50	+21	24-53/16-57	.453/.281	7-22/6-25	.318/.240	16-22/12-13	.727/.923	43/31	+12	17/7	15/13	2/4	7/7	11/19
Oklahoma State	28/23	39/38	67-61	+6	24-59/23-55	.407/.418	4-16/8-22	.250/.364	15-17/7-11	.882/.636	47/24	+23	6/9	16/12	2/3	3/6	14/17
Wake Forest	24/32	31/26	55-58	(3)	23-58/20-52	.397/.385	6-22/8-18	.273/.444	3-6/10-13	.500/.769	31/42	(11)	10/13	10/16	4/6	7/3	14/12
FLORIDA STATE	21/30	38/33	59-63	(4)	18-59/21-51	.305/.412	2-12/4-13	.167/.308	21-24/17-22	.875/.773	34/38	(4)	6/8	12/19	4/15	5/5	20/25
Boston College	27/29	32/32	59-61	(2)	17-47/19-42	.362/.452	4-14/4-12	.286/.333	21-28/19-28	.750/.679	30/28	+2	6/7	17/19	2/2	7/7	23/19
NORTH CAROLINA	39/34	29/48	68-82	(14)	25-68/30-66	.368/.455	13-31/4-14	.419/.286	5-6/18-21	.833/.857	28/51	(23)	14/12	8/14	3/9	6/4	17/11
Virginia	23/19	24/26	47-45	+2	19-42/15-46	.452/.326	5-13/1-14	.385/.071	4-7/14-22	.571/.636	27/34	(7)	10/4	13/12	2/1	5/5	19/13
BYU	25/29	43/41	68-70	(2)	24-56/22-66	.429/.333	5-18/5-24	.278/.208	15-23/21-24	.652/.875	43/37	+6	14/14	15/7	2/4	3/7	19/19
Maryland	19/32	50/41	69-73	(4)	24-61/22-47	.393/.468	6-16/7-17	.375/.412	15-20/22-32	.750/.688	32/37	(5)	14/7	10/16	2/2	4/4	22/19
DUKE	28/38	32/37	60-75	(15)	23-52/27-57	.442/.474	3-13/8-18	.231/.444	11-14/13-16	.786/.813	29/33	(4)	5/12	13/7	4/2	3/5	16/17
CLEMSON	42/28	25/37	67-65	+2	24-58/25-66	.414/.379	6-20/2-17	.300/.118	13-15/13-19	.867/.684	34/43	(9)	12/9	9/10	4/6	4/2	19/15
Miami	22/30	27/35	49-65	(16)	19-54/24-58	.352/.414	5-15/7-20	.333/.350	6-9/10-15	.667/.667	40/32	+8	10/13	17/9	3/7	6/6	13/7
BOSTON COLLEGE	27/29	39/36	66-65	+1	27-60/24-43	.450/.558	6-15/9-22	.400/.409	6-10/8-9	.600/.889	33/19	+14	11/13	10/10	2/4	5/6	12/10
Florida State	23/25	24/23	47-48	(1)	17-52/20-50	.327/.400	6-18/7-20	.333/.350	7-16/1-8	.438/.125	31/41	(10)	9/10	7/15	3/6	9/2	13/19
GEORGIA TECH	28/31	37/34	74-73	+1	24-52/28-48	.462/.583	11-20/7-13	.550/.538	15-19/10-11	.789/.909	18/32	(14)	14/14	5/14	2/1	7/2	12/14
VIRGINIA	35/32	24/29	59-61	(2)	18-40/25-42	.450/.595	8-16/6-15	.500/.400	15-21/5-10	.714/.500	21/24	(3)	8/14	11/12	1/2	4/8	15/19

Note: Game totals are displayed in the format TEAM/OPPONENT for each category

#### THE STAT CREW SYSTEM Virginia Tech Points-Rebounds-Assists (as of Feb 21, 2012) All games

				01	02	04	05	10	11	14
Opponent	Date	Score			ZEGEREN, JO	RAINES,CAD	HUDSON,DOR	RANKIN,MAR	GREEN,ERIC	DAVILA,VIC
	11/12/11	64-53	W	12-3-0	0-0-0	0-2-0	9-2-1	DNP	DNP	7-6-3
MONMOUTH	11/14/11	91-46	W	19-1-3	0-0-0	5-6-2	18-4-3	DNP	11-2-5	6-5-0
FLORIDA INTERNATIONAL		78-63	W	2-2-3	0-0-0	2-1-1	31-5-2	DNP	12-2-0	11-7-2
vs Syracuse	11/23/11 11-25-11	58-69	L	3-1-3 8-1-1	DNP DNP	3-1-0	13-2-2 7-3-1	DNP	14-5-2	6-2-0 2-5-1
vs Oklahoma State ST. BONAVENTURE	11/27/11	59-57 73-64	W	5-2-4	DNP	3-9-1 6-4-0	8-3-1	DNP DNP	18-1-1 19-3-4	13-2-0
at Minnesota	11/30/11	55-58	L	13-1-3	DNP	0-4-0	0-3-3	DNP	25-4-4	10-7-0
KANSAS STATE	12/04/11	61-69	L	15-3-1	DNP	6-5-0	7-4-0	2-1-1	14-7-3	1-1-0
at Rhode Island	12/07/11	78-67	W	2-1-3	DNP	12-4-1	8-3-4	0-0-1	24-2-1	0-1-0
NORFOLK STATE	12/11/11	73-60	W	5-5-1	DNP	10-7-2	7-2-1	0-1-2	12-4-1	6-0-0
CAMPBELL	12/17/11	85-60	W	5-1-3	DNP	5-3-1	15-1-3	4-0-1	12-2-6	15-3-0
NORTH FLORIDA	12/19/11	84-55	W	14-3-1	DNP	4-11-0	16-3-1	0-2-4	12-1-8	8-2-1
EASTERN MICHIGAN	12/22/11 12-31-11	71-50 67-61	W	9-0-0 8-4-1	DNP DNP	10-4-1 4-4-0	8-2-3 18-5-0	6-0-1 0-0-0	12-3-4 16-7-3	5-4-1 8-3-1
at Oklahoma State at Wake Forest	01/07/12	55-58	W	6-0-1	DNP	4-4-0 0-2-0	8-2-3	2-1-0	10-7-5	8-7-0
FLORIDA STATE	01/10/12	59-63	L	0-1-0	DNP	4-4-0	8-5-1	2-0-0	21-2-0	0-1-0
at Boston College	1-14-12	59-61	L	7-0-0	DNP	7-2-0	13-3-2	4-4-3	DNP	14-4-0
NORTH CAROLINA	01/19/12	68-82	L	12-1-3	DNP	2-2-0	16-1-0	2-2-3	17-3-5	2-8-0
at Virginia	01/22/12	47-45	W	4-1-5	DNP	2-2-0	12-1-0	2-1-0	15-2-2	2-5-1
BYU	01/25/12	68-70	L	8-4-5	DNP	7-4-0	14-1-1	DNP	11-4-1	12-4-0
at Maryland	01/28/12	69-73	L	5-3-3	DNP	4-5-0	14-3-1	2-1-2	18-2-4	14-8-2
DUKE	02/02/12 02/04/12	60-75 67-65	L	3-0-1 2-1-3	DNP DNP	4-1-0 8-4-0	6-1-0 6-3-2	8-2-0 8-1-1	17-7-1 10-2-2	16-7-2 6-4-0
at Miami	02-09-12	49-65	W	3-3-1	DNP	2-1-1	8-1-5	3-4-0	17-5-0	6-6-1
BOSTON COLLEGE	02/12/12	66-65	W	8-6-2	DNP	4-4-0	11-1-2	0-2-1	10-1-2	10-4-1
at Florida State	02/16/12	47-48	L	2-3-1	DNP	4-6-1	7-4-2	0-1-1	18-4-3	DNP
GEORGIA TECH	02/18/12	74-73	W	10-2-1	DNP	13-2-2	5-1-2	6-0-1	14-3-4	DNP
VIRGINIA	02/21/12	59-61	L	4-0-2	DNP	6-2-0	9-4-2	8-1-1	19-2-0	DNP
				15	21	24	25	31	42	
Opponent	Date	Score		15 FINNEY-SMI	21 GARLAND,TY	24 RACER,JOEY	25 JOHNSTON,W	31 EDDIE,JARE	42 BARKSDALE,	
	11/12/11	64-53	W	FINNEY-SMI 10-16-5	GARLAND,TY 13-0-3		Johnston,w DNP	EDDIE,JARE 8-2-1	BARKSDALE, 5-7-0	
EAST TENNESSEE STATE MONMOUTH	11/12/11 11/14/11	64-53 91-46	WW	FINNEY-SMI 10-16-5 1-7-3	GARLAND,TY 13-0-3 18-2-1	RACER,JOEY DNP 0-0-0	Johnston,W DNP DNP	EDDIE,JARE 8-2-1 13-3-2	BARKSDALE, 5-7-0 0-6-1	
EAST TENNESSEE STATE MONMOUTH FLORIDA INTERNATIONAL	11/12/11 11/14/11 11/15/11	64-53 91-46 78-63	W W	FINNEY-SMI 10-16-5 1-7-3 14-10-5	GARLAND,TY 13-0-3 18-2-1 2-0-5	RACER,JOEY DNP 0-0-0 2-1-0	JOHNSTON,W DNP DNP DNP	EDDIE,JARE 8-2-1 13-3-2 0-5-2	BARKSDALE, 5-7-0 0-6-1 2-0-0	
EAST TENNESSEE STATE MONMOUTH FLORIDA INTERNATIONAL vs Syracuse	11/12/11 11/14/11 11/15/11 11/23/11	64-53 91-46 78-63 58-69	W W L	FINNEY-SMI 10-16-5 1-7-3 14-10-5 2-7-3	GARLAND,TY 13-0-3 18-2-1 2-0-5 0-0-0	RACER,JOEY DNP 0-0-0 2-1-0 DNP	JOHNSTON,W DNP DNP DNP DNP DNP	EDDIE,JARE 8-2-1 13-3-2 0-5-2 17-4-5	BARKSDALE, 5-7-0 0-6-1 2-0-0 0-1-0	
EAST TENNESSEE STATE MONMOUTH FLORIDA INTERNATIONAL vs Syracuse vs Oklahoma State	11/12/11 11/14/11 11/15/11 11/23/11 11-25-11	64-53 91-46 78-63 58-69 59-57	W W L W	FINNEY-SMI 10-16-5 1-7-3 14-10-5 2-7-3 10-14-1	GARLAND,TY 13-0-3 18-2-1 2-0-5 0-0-0 4-2-0	RACER,JOEY DNP 0-0-0 2-1-0 DNP DNP	JOHNSTON,W DNP DNP DNP DNP DNP	EDDIE,JARE 8-2-1 13-3-2 0-5-2 17-4-5 4-7-1	BARKSDALE, 5-7-0 0-6-1 2-0-0 0-1-0 3-1-0	
EAST TENNESSEE STATE MONMOUTH FLORIDA INTERNATIONAL vs Syracuse vs Oklahoma State ST. BONAVENTURE	11/12/11 11/14/11 11/15/11 11/23/11 11-25-11 11/27/11	64-53 91-46 78-63 58-69 59-57 73-64	W W L W W	FINNEY-SMI 10-16-5 1-7-3 14-10-5 2-7-3 10-14-1 11-8-3	GARLAND,TY 13-0-3 18-2-1 2-0-5 0-0-0 4-2-0 0-0-0	RACER,JOEY DNP 0-0-0 2-1-0 DNP DNP DNP DNP	JOHNSTON,W DNP DNP DNP DNP DNP DNP DNP	EDDIE,JARE 8-2-1 13-3-2 0-5-2 17-4-5 4-7-1 11-4-1	BARKSDALE, 5-7-0 0-6-1 2-0-0 0-1-0 3-1-0 0-2-0	
EAST TENNESSEE STATE MONMOUTH FLORIDA INTERNATIONAL vs Syracuse vs Oklahoma State	11/12/11 11/14/11 11/15/11 11/23/11 11-25-11 11/27/11 11/30/11	64-53 91-46 78-63 58-69 59-57 73-64 55-58	W W L W	FINNEY-SMI 10-16-5 1-7-3 14-10-5 2-7-3 10-14-1 11-8-3 3-6-1	GARLAND,TY 13-0-3 18-2-1 2-0-5 0-0-0 4-2-0	RACER,JOEY DNP 0-0-0 2-1-0 DNP DNP DNP DNP DNP	JOHNSTON,W DNP DNP DNP DNP DNP DNP DNP	EDDIE,JARE 8-2-1 13-3-2 0-5-2 17-4-5 4-7-1 11-4-1 4-3-0	BARKSDALE, 5-7-0 0-6-1 2-0-0 0-1-0 3-1-0 0-2-0 0-0-0	
EAST TENNESSEE STATE MONMOUTH FLORIDA INTERNATIONAL vs Syracuse vs Oklahoma State ST. BONAVENTURE at Minnesota	11/12/11 11/14/11 11/15/11 11/23/11 11/25/11 11/27/11 11/27/11 11/30/11 12/04/11 12/07/11	64-53 91-46 78-63 58-69 59-57 73-64	W W W W	FINNEY-SMI 10-16-5 1-7-3 14-10-5 2-7-3 10-14-1 11-8-3 3-6-1 6-7-1 11-6-3	GARLAND,TY 13-0-3 18-2-1 2-0-5 0-0-0 4-2-0 0-0-0 0-0-1 DNP 0-0-0	RACER,JOEY DNP 0-0-0 2-1-0 DNP DNP DNP DNP DNP DNP DNP DNP	JOHNSTON,W DNP DNP DNP DNP DNP DNP DNP DNP DNP DNP	EDDIE, JARE 8-2-1 13-3-2 0-5-2 17-4-5 4-7-1 11-4-1 4-3-0 4-5-0 15-6-2	BARKSDALE, 5-7-0 0-6-1 2-0-0 0-1-0 3-1-0 0-2-0 0-2-0 0-0-0 6-4-0 6-7-2	
EAST TENNESSEE STATE MONMOUTH FLORIDA INTERNATIONAL vs Syracuse vs Oklahoma State ST. BONAVENTURE at Minnesota KANSAS STATE at Rhode Island NORFOLK STATE	11/12/11 11/14/11 11/15/11 11/23/11 11/25-11 11/27/11 11/30/11 12/04/11 12/07/11 12/11/11	64-53 91-46 78-63 58-69 59-57 73-64 55-58 61-69 78-67 73-60	W W W W L L	FINNEY-SMI 10-16-5 1-7-3 14-10-5 2-7-3 10-14-1 11-8-3 3-6-1 6-7-1 11-6-3 6-5-2	GARLAND,TY 13-0-3 18-2-1 2-0-5 0-0-0 4-2-0 0-0-0 0-0-1 DNP 0-0-0 DNP	RACER,JOEY DNP 2-1-0 DNP DNP DNP DNP DNP DNP DNP DNP DNP	JOHNSTON,W DNP DNP DNP DNP DNP DNP DNP DNP DNP DNP	EDDIE,JARE 8-2-1 13-3-2 0-5-2 17-4-5 4-7-1 11-4-1 4-3-0 4-5-0 15-6-2 24-7-1	BARKSDALE, 5-7-0 0-6-1 2-0-0 0-1-0 3-1-0 0-2-0 0-0-0 6-4-0 6-7-2 3-3-0	
EAST TENNESSEE STATE MONMOUTH FLORIDA INTERNATIONAL vs Syracuse vs Oklahoma State ST. BONAVENTURE at Minnesota KANSAS STATE at Rhode Island NORFOLK STATE CAMPBELL	11/12/11 11/14/11 11/15/11 11/23/11 11/25-11 11/27/11 11/20/11 12/07/11 12/17/11	64-53 91-46 78-63 58-69 59-57 73-64 55-58 61-69 78-67 73-60 85-60	W W W W L L L W W W	FINNEY-SMI 10-16-5 1-7-3 14-10-5 2-7-3 10-14-1 11-8-3 3-6-1 6-7-1 11-6-3 6-5-2 10-4-2	GARLAND,TY 13-0-3 18-2-1 2-0-5 0-0-0 4-2-0 0-0-0 0-0-1 DNP DNP DNP DNP	RACER, JOEY DNP 0-0-0 2-1-0 DNP DNP DNP DNP DNP DNP DNP DNP DNP 0-1-0	JOHNSTON,W DNP DNP DNP DNP DNP DNP DNP DNP DNP DNP	EDDIE, JARE 8-2-1 13-3-2 0-5-2 17-4-5 4-7-1 11-4-1 4-3-0 4-5-0 15-6-2 24-7-1 11-8-1	BARKSDALE, 5-7-0 0-6-1 2-0-0 0-1-0 3-1-0 0-2-0 0-0-0 6-4-0 6-7-2 3-3-0 8-2-0	
EAST TENNESSEE STATE MONMOUTH FLORIDA INTERNATIONAL vs Syracuse vs Oklahoma State ST. BONAVENTURE at Minnesota KANSAS STATE at Rhode Island NORFOLK STATE CAMPBELL NORTH FLORIDA	11/12/11 11/14/11 11/15/11 11/25/11 11/25-11 11/27/11 12/07/11 12/07/11 12/17/11 12/17/11 12/19/11	64-53 91-46 78-63 58-69 59-57 73-64 55-58 61-69 78-67 73-60 85-60 84-55	W W W U U U W W W W W	FINNEY-SMI 10-16-5 1-7-3 14-10-5 2-7-3 10-14-1 11-8-3 3-6-1 6-7-1 11-6-3 6-5-2 10-4-2 14-7-4	GARLAND,TY 13-0-3 18-2-1 2-0-5 0-0-0 4-2-0 0-0-0 0-0-1 DNP 0-0-0 DNP DNP DNP DNP	RACER,JOEY DNP 0-0-0 2-1-0 DNP DNP DNP DNP DNP DNP DNP DNP DNP 0-1-0 0-0-0	JOHNSTON,W DNP DNP DNP DNP DNP DNP DNP DNP DNP DNP	EDDIE, JARE 8-2-1 13-3-2 0-5-2 17-4-5 4-7-1 11-4-1 4-3-0 4-5-0 15-6-2 24-7-1 11-8-1 8-4-0	BARKSDALE, 5-7-0 0-6-1 2-0-0 0-1-0 3-1-0 0-2-0 0-0-0 6-4-0 6-7-2 3-3-0 8-2-0 8-2-0	
EAST TENNESSEE STATE MONMOUTH FLORIDA INTERNATIONAL vs Syracuse vs Oklahoma State ST. BONAVENTURE at Minnesota KANSAS STATE at Rhode Island NORFOLK STATE CAMPBELL NORTH FLORIDA EASTERN MICHIGAN	11/12/11 11/14/11 11/15/11 11/25/11 11/25/11 11/27/11 11/27/11 12/07/11 12/17/11 12/17/11 12/19/11 12/19/11	64-53 91-46 78-63 58-69 59-57 73-64 55-58 61-69 78-67 73-60 85-60 84-55 71-50	W W L W L L U W W W W W W	FINNEY-SMI 10-16-5 1-7-3 14-10-5 2-7-3 10-14-1 11-8-3 3-6-1 6-7-1 11-6-3 6-5-2 10-4-2 14-7-4 6-8-4	GARLAND,TY 13-0-3 18-2-1 2-0-5 0-0-0 4-2-0 0-0-0 0-0-1 DNP 0-0-0 DNP DNP DNP DNP DNP DNP	RACER,JOEY DNP 0-0-0 2-1-0 DNP DNP DNP DNP DNP DNP DNP DNP DNP 0-1-0 0-0-0 0-2-0	JOHNSTON,W DNP DNP DNP DNP DNP DNP DNP DNP DNP DNP	EDDIE, JARE 8-2-1 13-3-2 0-5-2 17-4-5 4-7-1 11-4-1 4-3-0 4-5-0 15-6-2 24-7-1 11-8-1 8-4-0 6-7-1	BARKSDALE, 5-7-0 0-6-1 2-0-0 0-1-0 3-1-0 0-2-0 0-0-0 6-4-0 6-7-2 3-3-0 8-2-0 8-2-0 8-2-0 6-10-2	
EAST TENNESSEE STATE MONMOUTH FLORIDA INTERNATIONAL vs Syracuse vs Oklahoma State ST. BONAVENTURE at Minnesota KANSAS STATE at Rhode Island NORFOLK STATE CAMPBELL NORTH FLORIDA EASTERN MICHIGAN at Oklahoma State	11/12/11 11/14/11 11/15/11 11/25/11 11/25/11 11/27/11 11/30/11 12/07/11 12/17/11 12/17/11 12/19/11 12/22/11 12/231-11	64-53 91-46 78-63 59-57 73-64 55-58 61-69 78-67 73-60 85-60 84-55 71-50 67-61	W W W W L L L V W W W W W W	FINNEY-SMI 10-16-5 1-7-3 14-10-5 2-7-3 10-14-1 11-8-3 3-6-1 6-7-1 11-6-3 6-5-2 10-4-2 14-7-4 6-8-4 2-10-1	GARLAND,TY 13-0-3 18-2-1 2-0-5 0-0-0 4-2-0 0-0-0 0-0-1 DNP 0-0-0 DNP DNP DNP DNP DNP DNP DNP	RACER,JOEY DNP 0-0-0 2-1-0 DNP DNP DNP DNP DNP DNP DNP 0 NP 0-1-0 0-1-0 0-2-0 DNP	JOHNSTON,W DNP DNP DNP DNP DNP DNP DNP DNP DNP DNP	EDDIE, JARE 8-2-1 13-3-2 0-5-2 17-4-5 4-7-1 11-4-1 4-3-0 4-5-0 15-6-2 24-7-1 11-8-1 8-4-0 6-7-1 9-7-0	BARKSDALE, 5-7-0 0-6-1 2-0-0 0-1-0 3-1-0 0-2-0 0-0-0 6-4-0 6-7-2 3-3-0 8-2-0 8-2-0 8-2-0 6-10-2 2-3-0	
EAST TENNESSEE STATE MONMOUTH FLORIDA INTERNATIONAL vs Syracuse vs Oklahoma State ST. BONAVENTURE at Minnesota KANSAS STATE at Rhode Island NORFOLK STATE CAMPBELL NORTH FLORIDA EASTERN MICHIGAN at Oklahoma State at Wake Forest	11/12/11 11/14/11 11/15/11 11/25/11 11/25/11 11/27/11 11/30/11 12/04/11 12/07/11 12/17/11 12/17/11 12/22/11 12/22/11 12/31-11 01/07/12	64-53 91-46 78-63 59-57 73-64 55-58 61-69 78-67 73-60 85-60 84-55 71-50 67-61 55-58	W W L L U W W W W W W W W U L	FINNEY-SMI 10-16-5 1-7-3 14-10-5 2-7-3 10-14-1 11-8-3 3-6-1 6-7-1 11-6-3 6-5-2 10-4-2 14-7-4 6-8-4 2-10-1 0-7-0	GARLAND,TY 13-0-3 2-0-5 2-0-5 0-0-0 4-2-0 0-0-0 0-0-1 DNP 0-0-0 DNP DNP DNP DNP DNP DNP DNP DNP	RACER,JOEY DNP 0-0-0 DNP DNP DNP DNP DNP DNP DNP DNP 0-1-0 0-1-0 0-0-0 0,2-0 DNP DNP	JOHNSTON,W DNP DNP DNP DNP DNP DNP DNP DNP DNP DNP	EDDIE, JARE 8-2-1 13-3-2 0-5-2 17-4-5 4-7-1 11-4-1 4-3-0 4-5-0 15-6-2 24-7-1 11-8-1 8-4-0 6-7-1 9-7-0 12-3-0	BARKSDALE, 5-7-0 0-6-1 2-0-0 0-1-0 3-1-0 0-2-0 0-0-0 6-4-0 6-7-2 3-3-0 8-2-0 8-2-0 8-2-0 6-10-2 2-3-0 0-1-0	
EAST TENNESSEE STATE MONMOUTH FLORIDA INTERNATIONAL vs Syracuse vs Oklahoma State ST. BONAVENTURE at Minnesota KANSAS STATE at Rhode Island NORFOLK STATE CAMPBELL NORTH FLORIDA EASTERN MICHIGAN at Oklahoma State at Wake Forest FLORIDA STATE	11/12/11 11/14/11 11/15/11 11/23/11 11/25-11 11/27/11 11/30/11 12/04/11 12/07/11 12/17/11 12/17/11 12/19/11 12/22/11 12-31-11 01/07/12 01/10/12	64-53 91-46 78-63 59-57 73-64 55-58 61-69 78-67 73-60 85-60 84-55 71-50 67-61	W W W W L L L V W W W W W W	FINNEY-SMI 10-16-5 1-7-3 14-10-5 2-7-3 10-14-1 11-8-3 3-6-1 6-7-1 11-6-3 6-5-2 10-4-2 14-7-4 6-8-4 2-10-1 0-7-0 9-10-3	GARLAND,TY 13-0-3 18-2-1 2-0-5 2-0-5 0-0-0 4-2-0 0-0-0 0-0-1 DNP 0-0-0 DNP DNP DNP DNP DNP DNP DNP	RACER,JOEY DNP 0-0-0 2-1-0 DNP DNP DNP DNP DNP DNP DNP 0 NP 0-1-0 0-1-0 0-2-0 DNP	JOHNSTON,W DNP DNP DNP DNP DNP DNP DNP DNP DNP DNP	EDDIE, JARE 8-2-1 13-3-2 0-5-2 17-4-5 4-7-1 11-4-1 4-3-0 4-5-0 15-6-2 24-7-1 11-8-1 8-4-0 6-7-1 9-7-0 12-3-0 8-3-1	BARKSDALE, 5-7-0 0-6-1 2-0-0 0-1-0 3-1-0 0-2-0 0-0-0 6-4-0 6-7-2 3-3-0 8-2-0 8-2-0 8-2-0 6-10-2 2-3-0 0-1-0 7-3-1 6-4-0	
EAST TENNESSEE STATE MONMOUTH FLORIDA INTERNATIONAL vs Syracuse vs Oklahoma State ST. BONAVENTURE at Minnesota KANSAS STATE at Rhode Island NORFOLK STATE CAMPBELL NORTH FLORIDA EASTERN MICHIGAN at Oklahoma State at Wake Forest	11/12/11 11/14/11 11/15/11 11/23/11 11/25-11 11/27/11 11/30/11 12/07/11 12/07/11 12/17/11 12/17/11 12/22/11 12/22/11 12/22/11 12/21/11 01/07/12 01/10/12 1-14-12 01/19/12	64-53 91-46 78-63 58-69 59-57 73-64 55-58 61-69 78-67 73-60 85-60 84-55 71-50 67-61 55-58 59-63	W W L L W W W W W W W L L	FINNEY-SMI 10-16-5 1-7-3 14-10-5 2-7-3 10-14-1 11-8-3 3-6-1 6-7-1 11-6-3 6-5-2 10-4-2 14-7-4 6-8-4 2-10-1 0-7-0 9-10-3 0-8-1 2-1-0	GARLAND,TY 13-0-3 18-2-1 2-0-5 0-0-0 4-2-0 0-0-1 0-0-1 DNP 0-0-0 DNP DNP DNP DNP DNP DNP DNP DNP DNP DNP	RACER, JOEY DNP 0-0-0 2-1-0 DNP DNP DNP DNP DNP DNP DNP 0-1-0 0-0-0 0-2-0 DNP DNP DNP DNP DNP DNP DNP DNP	JOHNSTON,W DNP DNP DNP DNP DNP DNP DNP DNP DNP DNP	EDDIE, JARE 8-2-1 13-3-2 0-5-2 17-4-5 4-7-1 11-4-1 4-3-0 4-5-0 15-6-2 24-7-1 11-8-1 8-4-0 6-7-1 9-7-0 12-3-0 8-3-1 8-4-0 15-6-2	BARKSDALE, 5-7-0 0-6-1 2-0-0 0-1-0 3-1-0 0-2-0 0-0-0 6-4-0 6-7-2 3-3-0 8-2-0 8-2-0 8-2-0 8-2-0 6-10-2 2-3-0 0-1-0 7-3-1 6-4-0 0-1-1	
EAST TENNESSEE STATE MONMOUTH FLORIDA INTERNATIONAL vs Syracuse vs Oklahoma State ST. BONAVENTURE at Minnesota KANSAS STATE at Rhode Island NORFOLK STATE CAMPBELL NORTH FLORIDA EASTERN MICHIGAN at Oklahoma State at Wake Forest FLORIDA STATE at Boston College NORTH CAROLINA at Virginia	11/12/11 11/14/11 11/15/11 11/25/11 11/25/11 11/27/11 12/07/11 12/07/11 12/17/11 12/17/11 12/22/11 12/22/11 12/22/11 12/23/-11 01/10/12 1-14-12 01/19/12 01/22/12	64-53 91-46 78-63 59-57 73-64 55-58 61-69 78-67 73-60 85-60 84-55 71-50 67-61 55-58 59-61 68-82 47-45	W W W W W W W W W W U L L	FINNEY-SMI 10-16-5 1-7-3 14-10-5 2-7-3 10-14-1 11-8-3 3-6-1 6-7-1 11-6-3 6-5-2 10-4-2 14-7-4 6-8-4 2-10-1 0-7-0 9-10-3 0-8-1 2-1-0 0-1-0	GARLAND,TY 13-0-3 18-2-1 2-0-5 0-0-0 4-2-0 0-0-0 0-0-1 DNP 0-0-0 DNP DNP DNP DNP DNP DNP DNP DNP DNP DNP	RACER, JOEY DNP 0-0-0 2-1-0 DNP DNP DNP DNP 0-1-0 0-0-0 0-2-0 DNP DNP DNP DNP DNP DNP DNP DNP	JOHNSTON,W DNP DNP DNP DNP DNP DNP DNP DNP DNP 0-0-0 3-0-0 DNP DNP DNP DNP DNP DNP DNP DNP DNP DNP	EDDIE, JARE 8-2-1 13-3-2 0-5-2 17-4-5 4-7-1 11-4-1 4-3-0 4-5-0 15-6-2 24-7-1 11-8-1 8-4-0 6-7-1 9-7-0 12-3-0 8-3-1 8-4-0 15-6-2 8-10-2	BARKSDALE, 5-7-0 0-6-1 2-0-0 0-1-0 3-1-0 0-2-0 0-0-0 6-4-0 6-7-2 3-3-0 8-2-0 8-2-0 8-2-0 6-10-2 2-3-0 0-1-0 7-3-1 6-4-0 0-1-1 2-2-0	
EAST TENNESSEE STATE MONMOUTH FLORIDA INTERNATIONAL vs Syracuse vs Oklahoma State ST. BONAVENTURE at Minnesota KANSAS STATE at Rhode Island NORFOLK STATE CAMPBELL NORTH FLORIDA EASTERN MICHIGAN at Oklahoma State at Wake Forest FLORIDA STATE at Boston College NORTH CAROLINA at Virginia BYU	11/12/11 11/14/11 11/15/11 11/23/11 11/25-11 11/27/11 12/07/11 12/07/11 12/17/11 12/17/11 12/22/11 12/22/11 12/22/11 12/231-11 01/07/12 01/10/12 01/29/12 01/22/12	64-53 91-46 78-63 58-69 59-57 73-64 55-58 61-69 78-67 73-60 85-60 84-55 71-50 67-61 55-58 59-63 59-57 73-64 84-55 59-57 73-64 85-58 84-55 73-64 85-58 84-55 74-61 85-58 84-55 74-61 85-58 85-69 85-57 73-64 85-58 85-69 73-64 85-58 85-69 73-64 85-58 85-69 73-64 85-58 85-69 73-64 85-58 85-69 73-64 85-58 85-69 85-67 73-60 85-60 85-60 85-60 85-60 85-60 85-60 85-60 85-60 85-60 85-75 71-50 85-60 85-75 85-75 71-50 85-755	W W W U U W W W W W U U U U U U U	FINNEY-SMI 10-16-5 1-7-3 14-10-5 2-7-3 10-14-1 11-8-3 3-6-1 6-7-1 11-6-3 6-5-2 10-4-2 10-4-2 14-7-4 6-8-4 2-10-1 0-7-0 9-10-3 0-8-1 2-1-0 0-1-0 0-4-1	GARLAND,TY 13-0-3 18-2-1 2-0-5 0-0-0 4-2-0 0-0-0 0-0-1 DNP 0-0-0 DNP DNP DNP DNP DNP DNP DNP DNP DNP DNP	RACER, JOEY DNP 0-0-0 2-1-0 DNP DNP DNP DNP 0-1-0 0-0-0 0-0-0 0-2-0 DNP DNP DNP DNP DNP DNP DNP DNP DNP DNP	JOHNSTON,W DNP DNP DNP DNP DNP DNP DNP DNP 0-0-0 0-0-0 0-0-0 3-0-0 DNP DNP DNP DNP DNP DNP DNP DNP DNP 0-0-0 0 DNP	EDDIE, JARE 8-2-1 13-3-2 0-5-2 17-4-5 4-7-1 11-4-1 4-3-0 4-5-0 15-6-2 24-7-1 11-8-1 8-4-0 6-7-1 9-7-0 12-3-0 8-3-1 8-4-0 15-6-2 8-10-2 12-14-5	BARKSDALE, 5-7-0 0-6-1 2-0-0 0-1-0 3-1-0 0-2-0 0-0-0 6-4-0 6-7-2 3-3-0 8-2-0 8-2-0 8-2-0 6-10-2 2-3-0 0-1-0 7-3-1 6-4-0 0-1-1 2-2-0 4-3-1	
EAST TENNESSEE STATE MONMOUTH FLORIDA INTERNATIONAL vs Syracuse vs Oklahoma State ST. BONAVENTURE at Minnesota KANSAS STATE at Rhode Island NORFOLK STATE CAMPBELL NORTH FLORIDA EASTERN MICHIGAN at Oklahoma State at Wake Forest FLORIDA STATE at Boston College NORTH CAROLINA at Virginia BYU at Maryland	11/12/11 11/14/11 11/15/11 11/23/11 11/25-11 11/27/11 12/07/11 12/07/11 12/17/11 12/17/11 12/17/11 12/22/11 12/22/11 12/231-11 01/07/12 01/07/12 01/21/12 01/25/12 01/28/12	64-53 91-46 78-63 58-69 59-57 73-64 55-58 61-69 78-67 73-60 85-60 84-55 71-50 67-61 55-58 59-63 59-63 59-63 59-63 59-63 59-63 59-63 59-63 59-63 59-63 59-63 59-63 59-63 59-63 59-73	W L W V U L W W W W W W U L L L L L	FINNEY-SMI 10-16-5 1-7-3 14-10-5 2-7-3 10-14-1 11-8-3 3-6-1 6-7-1 11-6-3 6-5-2 10-4-2 14-7-4 6-8-4 2-10-1 0-7-0 9-10-3 0-8-1 2-1-0 0-1-0 0-4-1 1-5-1	GARLAND,TY 13-0-3 18-2-1 2-0-5 0-0-0 4-2-0 0-0-0 0-0-1 DNP 0-0-0 DNP DNP DNP DNP DNP DNP DNP DNP DNP DNP	RACER, JOEY DNP 0-0-0 DNP DNP DNP DNP DNP DNP 0-1-0 0-0-0 0-2-0 DNP DNP DNP DNP DNP DNP DNP DNP DNP DNP	JOHNSTON,W DNP DNP DNP DNP DNP DNP DNP DNP DNP 0-0-0 0-0-0 0-0-0 0-0-0 0-0-0 0-0-0 DNP DNP DNP DNP DNP DNP DNP DNP DNP DNP	EDDIE, JARE 8-2-1 13-3-2 0-5-2 17-4-5 4-7-1 11-4-1 4-3-0 4-5-0 15-6-2 24-7-1 11-8-1 8-4-0 6-7-1 9-7-0 12-3-0 8-3-1 8-4-0 15-6-2 8-10-2 12-14-5 11-3-1	BARKSDALE, 5-7-0 0-6-1 2-0-0 0-1-0 3-1-0 0-2-0 0-0-0 6-4-0 6-7-2 3-3-0 8-2-0 8-2-0 8-2-0 8-2-0 6-10-2 2-3-0 0-1-0 7-3-1 6-4-0 0-1-1 2-2-0 4-3-1 0-1-0	
EAST TENNESSEE STATE MONMOUTH FLORIDA INTERNATIONAL vs Syracuse vs Oklahoma State ST. BONAVENTURE at Minnesota KANSAS STATE at Rhode Island NORFOLK STATE CAMPBELL NORTH FLORIDA EASTERN MICHIGAN at Oklahoma State at Wake Forest FLORIDA STATE at Boston College NORTH CAROLINA at Virginia BYU at Maryland DUKE	11/12/11 11/14/11 11/15/11 11/25/11 11/25/11 11/27/11 11/20/11 12/07/11 12/07/11 12/17/11 12/17/11 12/22/11 12/22/11 12/31-11 01/07/12 01/10/12 01/25/12 01/25/12 01/28/12 02/02/12	64-53 91-46 78-63 58-69 59-57 73-64 55-58 61-69 73-60 85-60 85-60 85-60 85-60 85-60 85-63 59-61 55-58 59-63 59-61 68-82 68-70 69-73 60-75	W L W V V U W W W W W W V U L L L L	FINNEY-SMI 10-16-5 1-7-3 14-10-5 2-7-3 10-14-1 11-8-3 3-6-1 6-7-1 11-6-3 6-5-2 10-4-2 14-7-4 6-8-4 2-10-1 0-7-0 9-10-3 0-8-1 2-1-0 0-1-0 0-4-1 1-5-1 0-2-0	GARLAND,TY 13-0-3 18-2-1 2-0-5 0-0-0 4-2-0 0-0-0 0-0-1 DNP 0-0-0 DNP DNP DNP DNP DNP DNP DNP DNP DNP DNP	RACER, JOEY DNP 0-0-0 DNP DNP DNP DNP DNP DNP DNP DNP 0-1-0 0-0-0 0-2-0 DNP	JOHNSTON,W DNP DNP DNP DNP DNP DNP DNP DNP DNP 0-0-0 0-0-0 3-0-0 0-0-0 3-0-0 DNP DNP DNP DNP DNP DNP DNP DNP DNP DNP	EDDIE, JARE 8-2-1 13-3-2 0-5-2 17-4-5 4-7-1 11-4-1 4-3-0 4-5-0 15-6-2 24-7-1 11-8-1 8-4-0 6-7-1 9-7-0 12-3-0 8-3-1 8-4-0 15-6-2 8-10-2 12-14-5 11-3-1 6-3-1	BARKSDALE, 5-7-0 0-6-1 2-0-0 0-1-0 3-1-0 0-2-0 0-0-0 6-4-0 6-7-2 3-3-0 8-2-0 8-2-0 8-2-0 8-2-0 8-2-0 0-1-0 7-3-1 6-4-0 0-1-1 2-2-0 4-3-1 0-1-0 0-3-0	
EAST TENNESSEE STATE MONMOUTH FLORIDA INTERNATIONAL vs Syracuse vs Oklahoma State ST. BONAVENTURE at Minnesota KANSAS STATE at Rhode Island NORFOLK STATE CAMPBELL NORTH FLORIDA EASTERN MICHIGAN at Oklahoma State at Wake Forest FLORIDA STATE at Boston College NORTH CAROLINA at Virginia BYU at Maryland DUKE CLEMSON	11/12/11 11/14/11 11/15/11 11/23/11 11-25-11 11/27/11 12/07/11 12/07/11 12/17/11 12/19/11 12/22/11 12/22/11 12/31-11 01/07/12 01/10/12 1-14-12 01/25/12 01/25/12 01/28/12 02/02/12 02/04/12	$\begin{array}{c} 64-53\\ 91-46\\ 78-63\\ 59-57\\ 73-64\\ 55-58\\ 61-69\\ 78-67\\ 73-60\\ 85-60\\ 84-55\\ 71-50\\ 67-61\\ 55-58\\ 59-63\\ 59-63\\ 59-61\\ 68-82\\ 47-45\\ 68-70\\ 69-73\\ 60-75\\ 67-65\\ \end{array}$	W U L W W U L L U W U L L U W W W W W W	FINNEY-SMI 10-16-5 1-7-3 14-10-5 2-7-3 10-14-1 11-8-3 3-6-1 6-7-1 11-6-3 6-5-2 10-4-2 14-7-4 6-8-4 2-10-1 0-7-0 9-10-3 0-8-1 2-1-0 0-1-0 0-4-1 1-5-1 0-2-0 12-8-1	GARLAND,TY 13-0-3 18-2-1 2-0-5 0-0-0 4-2-0 0-0-0 0-0-1 DNP 0-0-0 DNP DNP DNP DNP DNP DNP DNP DNP DNP DNP	RACER,JOEY DNP 0-0-0 DNP DNP DNP DNP DNP DNP DNP 0-1-0 0-1-0 0-2-0 DNP	JOHNSTON,W DNP DNP DNP DNP DNP DNP DNP DNP DNP 0-0-0 3-0-0 0 3-0-0 0 0-0-0 0 0-0-0 0 0-0-0 0 0-0-0 0 0 0 0 0 0 0 0 0 0 0 0 0 0 0 0 0 0 0	EDDIE, JARE 8-2-1 13-3-2 0-5-2 17-4-5 4-7-1 11-4-1 4-3-0 4-5-0 15-6-2 24-7-1 11-8-1 8-4-0 6-7-1 9-7-0 12-3-0 8-3-1 8-4-0 15-6-2 8-10-2 12-14-5 11-3-1 6-3-1 15-6-3	BARKSDALE, 5-7-0 0-6-1 2-0-0 0-1-0 3-1-0 0-2-0 0-0-0 6-4-0 6-7-2 3-3-0 8-2-0 8-2-0 8-2-0 8-2-0 6-10-2 2-3-0 0-1-0 7-3-1 6-4-0 0-1-1 2-2-0 4-3-1 0-1-0 0-3-0 0-1-0 0-3-0 0-1-0 0-3-0 0-1-0 0-3-0 0-1-0 0-3-0 0-1-0 0-3-0 0-1-0 0-1-0 0-1-0 0-1-0 0-2-0 0-1-0 0-2-0 0-1-0 0-2-0 0-2-0 0-1-0 0-2-0 0-1-0 7-3-1 0-1-0 0-1-1 0-2-0 0-1-0 0-1-1 0-1-0 0-1	
EAST TENNESSEE STATE MONMOUTH FLORIDA INTERNATIONAL vs Syracuse vs Oklahoma State ST. BONAVENTURE at Minnesota KANSAS STATE at Rhode Island NORFOLK STATE CAMPBELL NORTH FLORIDA EASTERN MICHIGAN at Oklahoma State at Wake Forest FLORIDA STATE at Boston College NORTH CAROLINA at Virginia BYU at Maryland DUKE CLEMSON at Miami	11/12/11 11/14/11 11/15/11 11/23/11 11/23/11 11/23/11 11/20/11 12/07/11 12/07/11 12/17/11 12/17/11 12/17/11 12/22/11 12/31-11 01/07/12 01/10/12 1-14-12 01/12/12 01/25/12 01/25/12 02/04/12 02/04/12 02/09-12	$\begin{array}{c} 64-53\\ 91-46\\ 78-63\\ 59-57\\ 73-64\\ 55-58\\ 61-69\\ 78-67\\ 73-60\\ 85-60\\ 84-55\\ 71-50\\ 67-61\\ 55-58\\ 59-63\\ 59-63\\ 59-61\\ 68-82\\ 47-45\\ 68-70\\ 69-75\\ 67-65\\ 49-65\\ \end{array}$	W U U W W U U U U U U U U U U U U U U U	FINNEY-SMI 10-16-5 1-7-3 14-10-5 2-7-3 10-14-1 11-8-3 3-6-1 6-7-1 11-6-3 6-5-2 10-4-2 10-4-2 14-7-4 6-8-4 2-10-1 0-7-0 9-10-3 0-8-1 2-1-0 0-1-0 0-4-1 1-5-1 0-2-0 12-8-1 4-8-1	GARLAND,TY 13-0-3 18-2-1 2-0-5 0-0-0 4-2-0 0-0-0 0-0-1 DNP 0-0-0 DNP DNP DNP DNP DNP DNP DNP DNP DNP DNP	RACER, JOEY           DNP           0-0-0           2-1-0           DNP           DNP	JOHNSTON,W DNP	EDDIE, JARE 8-2-1 13-3-2 0-5-2 17-4-5 4-7-1 11-4-1 4-3-0 4-5-0 15-6-2 24-7-1 11-8-1 8-4-0 6-7-1 9-7-0 12-3-0 8-3-1 8-4-0 15-6-2 8-10-2 12-14-5 11-3-1 6-3-1 15-6-3 6-7-1	BARKSDALE, 5-7-0 0-6-1 2-0-0 0-1-0 3-1-0 0-2-0 0-0-0 6-4-0 6-7-2 3-3-0 8-2-0 8-2-0 8-2-0 6-10-2 2-3-0 0-1-0 7-3-1 6-4-0 0-1-1 2-2-0 4-3-1 0-1-0 0-3-0 0-1-0 0-3-0 0-1-0 0-3-0 0-1-0 0-3-0 0-1-0 0-2-0	
EAST TENNESSEE STATE MONMOUTH FLORIDA INTERNATIONAL vs Syracuse vs Oklahoma State ST. BONAVENTURE at Minnesota KANSAS STATE at Rhode Island NORFOLK STATE CAMPBELL NORTH FLORIDA EASTERN MICHIGAN at Oklahoma State at Wake Forest FLORIDA STATE at Boston College NORTH CAROLINA at Virginia BYU at Maryland DUKE CLEMSON	11/12/11 11/14/11 11/15/11 11/23/11 11-25-11 11/27/11 12/07/11 12/07/11 12/17/11 12/19/11 12/22/11 12/22/11 12/31-11 01/07/12 01/10/12 1-14-12 01/25/12 01/25/12 01/28/12 02/02/12 02/04/12	$\begin{array}{c} 64-53\\ 91-46\\ 78-63\\ 59-57\\ 73-64\\ 55-58\\ 61-69\\ 78-67\\ 73-60\\ 85-60\\ 84-55\\ 71-50\\ 67-61\\ 55-58\\ 59-63\\ 59-63\\ 59-61\\ 68-82\\ 47-45\\ 68-70\\ 69-73\\ 60-75\\ 67-65\\ \end{array}$	W U L W W U L L U W U L L U W W W W W W	FINNEY-SMI 10-16-5 1-7-3 14-10-5 2-7-3 10-14-1 11-8-3 3-6-1 6-7-1 11-6-3 6-5-2 10-4-2 14-7-4 6-8-4 2-10-1 0-7-0 9-10-3 0-8-1 2-1-0 0-1-0 0-4-1 1-5-1 0-2-0 12-8-1	GARLAND,TY 13-0-3 18-2-1 2-0-5 0-0-0 4-2-0 0-0-0 0-0-1 DNP 0-0-0 DNP DNP DNP DNP DNP DNP DNP DNP DNP DNP	RACER,JOEY DNP 0-0-0 DNP DNP DNP DNP DNP DNP DNP 0-1-0 0-1-0 0-2-0 DNP	JOHNSTON,W DNP DNP DNP DNP DNP DNP DNP DNP DNP 0-0-0 3-0-0 0 3-0-0 0 0-0-0 0 0-0-0 0 0-0-0 0 0-0-0 0 0 0 0 0 0 0 0 0 0 0 0 0 0 0 0 0 0 0	EDDIE, JARE 8-2-1 13-3-2 0-5-2 17-4-5 4-7-1 11-4-1 4-3-0 4-5-0 15-6-2 24-7-1 11-8-1 8-4-0 6-7-1 9-7-0 12-3-0 8-3-1 8-4-0 15-6-2 8-10-2 12-14-5 11-3-1 6-3-1 15-6-3	BARKSDALE, 5-7-0 0-6-1 2-0-0 0-1-0 3-1-0 0-2-0 0-0-0 6-4-0 6-7-2 3-3-0 8-2-0 8-2-0 6-10-2 2-3-0 0-1-0 7-3-1 6-4-0 0-1-1 2-2-0 4-3-1 0-1-0 0-3-0 0-1-0 0-2-0 3-3-1 DNP	
EAST TENNESSEE STATE MONMOUTH FLORIDA INTERNATIONAL vs Syracuse vs Oklahoma State ST. BONAVENTURE at Minnesota KANSAS STATE at Rhode Island NORFOLK STATE CAMPBELL NORTH FLORIDA EASTERN MICHIGAN at Oklahoma State at Wake Forest FLORIDA STATE at Boston College NORTH CAROLINA at Virginia BYU at Maryland DUKE CLEMSON at Miami BOSTON COLLEGE at Florida State GEORGIA TECH	11/12/11 11/14/11 11/15/11 11/23/11 11/25-11 11/27/11 12/07/11 12/07/11 12/17/11 12/17/11 12/17/11 12/17/11 12/22/11 12/23/11 01/10/12 01/10/12 01/25/12 01/25/12 01/25/12 02/02/12 02/02/12 02/12/12 02/12/12 02/12/12 02/12/12 02/12/12 02/12/12 02/12/12 02/18/12	$\begin{array}{c} 64-53\\ 91-46\\ 78-63\\ 59-57\\ 73-64\\ 55-58\\ 61-69\\ 78-67\\ 73-60\\ 85-60\\ 84-55\\ 71-50\\ 67-61\\ 55-58\\ 59-61\\ 68-82\\ 47-45\\ 68-70\\ 69-73\\ 60-75\\ 67-65\\ 49-65\\ 66-65\\ 47-48\\ 74-73\\ \end{array}$	W W L L W W W W W W U L L L W W W W W W	FINNEY-SMI 10-16-5 1-7-3 14-10-5 2-7-3 10-14-1 11-8-3 3-6-1 6-7-1 11-6-3 6-5-2 10-4-2 10-4-2 14-7-4 6-8-4 2-10-1 0-7-0 9-10-3 0-8-1 2-1-0 0-1-0 0-4-1 1-5-1 0-2-0 12-8-1 4-8-1 17-8-2 5-4-1 6-2-0	GARLAND,TY 13-0-3 18-2-1 2-0-5 0-0-0 4-2-0 0-0-0 0-0-1 DNP 0-0-0 DNP DNP DNP DNP DNP DNP DNP DNP DNP DNP	RACER, JOEY           DNP           0-0-0           2-1-0           DNP           DNP           DNP           DNP           DNP           ONP           DNP           DNP	JOHNSTON,W DNP DNP DNP DNP DNP DNP DNP DNP DNP 0-0-0 3-0-0 0-0-0 3-0-0 DNP DNP DNP DNP DNP DNP DNP DNP DNP DNP	EDDIE, JARE 8-2-1 13-3-2 0-5-2 17-4-5 4-7-1 11-4-1 4-3-0 4-5-0 15-6-2 24-7-1 11-8-1 8-4-0 6-7-1 9-7-0 12-3-0 8-3-1 8-4-0 15-6-2 8-10-2 12-14-5 11-3-1 6-3-1 15-6-3 6-7-1 3-1-0 11-7-0 12-1-4	BARKSDALE, 5-7-0 0-6-1 2-0-0 0-1-0 3-1-0 0-2-0 0-0-0 6-4-0 6-7-2 3-3-0 8-2-0 8-2-0 8-2-0 6-10-2 2-3-0 0-1-0 7-3-1 6-4-0 0-1-1 2-2-0 4-3-1 0-1-0 0-3-0 0-1-0 0-3-0 0-1-0 0-3-3-1 DNP 8-4-0	
EAST TENNESSEE STATE MONMOUTH FLORIDA INTERNATIONAL vs Syracuse vs Oklahoma State ST. BONAVENTURE at Minnesota KANSAS STATE at Rhode Island NORFOLK STATE CAMPBELL NORTH FLORIDA EASTERN MICHIGAN at Oklahoma State at Wake Forest FLORIDA STATE at Boston College NORTH CAROLINA at Virginia BYU at Maryland DUKE CLEMSON at Miami BOSTON COLLEGE at Florida State	11/12/11 11/14/11 11/15/11 11/23/11 11/25-11 11/27/11 12/07/11 12/07/11 12/17/11 12/17/11 12/17/11 12/17/11 12/22/11 12/22/11 01/07/12 01/10/12 1-14-12 01/19/12 01/25/12 01/25/12 02/02/12 02/02/12 02/02/12 02/12/12 02/12/12 02/12/12 02/12/12	64-53 91-46 78-63 59-57 73-64 55-56 61-69 78-67 73-60 85-60 84-55 71-50 67-61 55-63 59-61 68-82 47-45 68-70 69-73 60-75 67-65 66-65 47-48	W W L L W W W W W W U L L U W W W W U L L U W U U U U	FINNEY-SMI 10-16-5 1-7-3 14-10-5 2-7-3 10-14-1 11-8-3 3-6-1 6-7-1 11-6-3 6-5-2 10-4-2 14-7-4 6-8-4 2-10-1 0-7-0 9-10-3 0-8-1 2-1-0 0-1-0 0-4-1 1-5-1 0-2-0 12-8-1 4-8-1 17-8-2 5-4-1	GARLAND,TY 13-0-3 18-2-1 2-0-5 0-0-0 4-2-0 0-0-0 0-0-1 DNP 0-0-0 DNP DNP DNP DNP DNP DNP DNP DNP DNP DNP	RACER, JOEY DNP 0-0-0 2-1-0 DNP DNP DNP DNP 0-1-0 0-0-0 0-1-0 0-0-0 0-2-0 DNP 0NP 0NP 0NP 0NP 0NP 0NP 0NP 0NP 0NP 0	JOHNSTON,W DNP DNP DNP DNP DNP DNP DNP DNP DNP 0-0-0 3-0-0 3-0-0 DNP DNP DNP DNP DNP DNP DNP DNP DNP DNP	EDDIE, JARE 8-2-1 13-3-2 0-5-2 17-4-5 4-7-1 11-4-1 4-3-0 4-5-0 15-6-2 24-7-1 11-8-1 8-4-0 6-7-1 9-7-0 12-3-0 8-3-1 8-3-1 8-4-0 15-6-2 8-3-1 8-4-0 15-6-2 8-10-2 12-14-5 11-3-1 6-3-1 15-6-3 6-7-1 3-1-0 11-7-0	BARKSDALE, 5-7-0 0-6-1 2-0-0 0-1-0 3-1-0 0-2-0 0-0-0 6-4-0 6-7-2 3-3-0 8-2-0 8-2-0 6-10-2 2-3-0 0-1-0 7-3-1 6-4-0 0-1-1 2-2-0 4-3-1 0-1-0 0-3-0 0-1-0 0-2-0 3-3-1 DNP	