

Virginia Tech

BYU

VS.





Hokies conclude non-conference schedule with tilt with BYU in Cassell Coliseum



Series Streak: BYU, one Last Meeting vs. the Cougars: BYU, 97-64, 12-29-67, Oklahoma City, Okla Live Stats: hokiesports.com

Radio: Virginia Tech IMG Sports Network TV: ESPN3



About Tonight's Game

Virginia Tech is 12-7 on the season and 1-4 in ACC play. BYU is 17-5 overall and 6-2 in West Coast Conference action. BYU won the only other meeting with Virginia Tech, in 1967 in Oklahoma City.

The Win at #15/17 Virginia

The Hokies defeated #15/17 Virginia, 47-45, in John Paul Jones Arena on Sunday night.

Dorenzo Hudson scored 12 points, including the Hokies' final five points of the game. Erick Green led all scorers with 15 points and Jarell Eddie grabbed a career-high 10 rebounds.

Stingy From Three

The Hokies lead the nation in three-point field goal percentage defense, allowing opponents just 25.4 percent from beyond the arc.

Greenberg Part of Infiniti Coaches' Charity Challenge

Seth Greenberg is one of 48 coaches participating in the Infiniti Coaches' Charity Challenge. Greenberg's selected charity is the American Heart Association. www.ESPN.com/Infiniti.

Green Notes

Erick Green's streak of 20 straight games with double-figures scoring is currently the longest among ACC players.

Green's 24 points off the bench in the win at Rhode Island is the second-most points by an ACC substitute this season. Robert Brown's 19 points off the bench against Monmouth is tops among ACC freshmen.

Green leads the ACC in minutes played in conference games.

Greenberg Facts

Seth Greenberg is 166-113 (.595) at Virginia Tech and 379-283 (.573) in his 22nd season as a collegiate head coach. Greenberg is 108-34 (.761) as a head coach in Cassell Coliseum.

Interesting Side Notes

Jarell Eddie's 50.0 percent three-point field goal percentage would break the school's single season

Of Virginia Tech's 10 active scholarship players, only three had seen meaningful action in previous seasons and five players are true freshmen.

Dorenzo Hudson (12-for-12 against FIU) and Erick Green (10-for-10 against FSU) are the only teammates in the ACC this season with perfect free throw precentages in a game, while making at least 10 free throws.

2011-12 Schedule & Results

(12-7, 1-4 ACC)

	(.=.,	,		
	pponent ETSU (ESPN3)	W	64-53	
NIT Sea	ason Tip-Off – Blacksburg, V	a.		
11/14	MONMOUTH# (ESPN3)	W	91-46	
11/15	FIU# (ESPNU)	W	78-63	
11/23	ason Tip-Off – New York, N.Y. #5/5 Syracuse^ (ESPN2) Oklahoma State^ (ESPN)	L W	58-69 59-57	
11/27	ST. BONAVENTURE (ESPN3)	W	73-64	
	n/ACC Challenge	1	55-58	

Big Ten	/ACC Challenge		
11/30	at Minnesota% (ESPN2)	L	55-58
12/ 4	KANSAS STATE (ESPNU)	L	61-69
12/ 7	at Rhode Island (Cox HD)	W	78-67
12/11	NORFOLK STATE (ESPN3)	W	73-60
12/17	CAMPBELL (ESPN3)	W	85-60
12/19	NORTH FLORIDA (ACC.com)	W	84-55
12/22	EASTERN MICHIGAN (ESPN3)	W	71-50
12/31	at Oklahoma State (ESPN2)	W	67-61
1/ 7	at Wake Forest* (ACCN\$)	L	55-58
1/10	FLORIDA STATE* (ESPNU)	L	59-63
1/14	at Boston College* (RSN\$)	L	59-61
1/19	#8/8 UNC* (ESPN\$)	L	68-82
1/22	at #15/17 Virginia* (ESPNU)	W	47-45
	51.01	_	=====
1/25	BYU	7 p.m.	ESPN3
1/28	at Maryland*	2:30 p.m.	ACCN/ ESPN3
2/ 2	DUKE*	7 p.m.	ESPN/2/3
2/ 4	CLEMSON*	4 p.m.	RSN/ ESPN3
2/ 9	at Miami*	9 p.m.	ESPN/2/3
2/12	BOSTON COLLEGE*	6 p.m.	ESPNU
2/16	at Florida State*	7 p.m.	ESPN/2/3
2/18	GEORGIA TECH*	3 p.m.	RSN/ ESPN3
2/21	VIRGINIA*	9 p.m.	ESPNU

ACC Tournament 3/11 (Philips Arena, Atlanta, Ga.)

at Clemson*

NC STATE*

- * Atlantic Coast Conference Games # - NIT Season Tip-Off, Blacksburg, Va.
- ^ NIT Season Tip-Off, New York, N.Y.
- % Big Ten/ACC Challenge, Minneapolis, Minn.
- \$ Also shown on ESPN3.com

All times are EST and are subject to change

Television

2/25 at Duke*

3/ 1

3/ 4

3/ 8-

ESPN3

Walter Storholt & Steve Binder



Radio

Virginia Tech IMG Sports Network Bill Roth & Mike Burnop

12 p.m.

9 p.m.

6 p.m.

ACCN/ ESPN3

ACCN/ ESPN3

ESPNU

ACCN/ESPN/2/ESPNU

Hokie Probables

F	31	Jarell Eddie	So.	6-7	Charlotte, N.C.
F	15	9.7 ppg, 5.2 rpg, .500 3pt FG% Dorian Finney-Smih	Fr.	6-8	Portsmouth, Va.
c	14	6.2 ppg, 7.5 rpg, 2.2 apg Victor Davila	Sr.	6-8	Canovanas, P.R.
G	1	6.5 ppg, 3.8 rpg, .521 FG% Robert Brown	Fr.	6-5	Clermont, Fla.
G	11	7.8 ppg, 1.6 rpg, 1.9 apg Erick Green	Jr.	6-4	Winchester, Va.

16.1 ppg, 3.4 rpg, 3.2 apg

Follow us on twitter @VT_MBBall

Virginia Tech Athletics Communications

Primary Contact

Bill Dyer - Associate Director wdyer@vt.edu

(o) - 540-231-8853

(c) - 540-998-5906 Secondary Contact

Rachel Perreault - Communications Assistant rachelp5@vt.edu

(o) - 540-231-2228



Last Time Out: VT 47, #15/17 UVa 45

The Hokies recorded their first win of the season against a nationally-ranked team, as Tech defeated #15/17 Virginia, 47-445, in John Paul Jones Arena on Sunday night ... **Dorenzo Hudson** scored 12 points, including Tech's last five points of the game ... **Erick Green** led all scorers with 15 points and **Jarell Eddie** grabbed a career-high 10 rebounds ... Tech held Virginia to just 32.6 percent from the field, including 7.1 percent from three-point range.

The Series vs. BYU

The Hokies are 0-1 all-time against BYU ... Tech lost to the Cougars, 97-64, on Dec. 29, 1967, in the All-College Tournament in Oklahoma City, Okla. ... This is the Cougars' first season as a member of the West Coast Conference ... Tech will be just the third meeting between the Hokies and a current member of the WCC and Tech is 1-2 against those teams ... Tech has never played a home game against a team in the WCC.

Leading the Way

Virginia Tech is currently leading the nation in three-point field goal percentage defense, allowing opponents just 25.4 percent from beyond the arc ... In the win at #15/17 Virginia on Sunday night, Tech allowed UVa just one of 14 three-point attempts ... Tech has allowed its opponents just one three-point field goal in three games this season and two three-pointers in three more games this season ... Tech allowed opponents 32.2 percent from three-point range last season.

Zo Big at the End

Beginning with the North Carolina game on Jan. 19, **Dorenzo Hudson** has been coming off the bench to provide the Hokies

a spark ... In the two game since then, he is averaging 14.0 points per game and has hit five of seven three-point field goal attempts ... In the Hokies' 47-445 victory at #15/17 Virginia on Jan. 22, Hudson scored the Hokies' final five points of the game and six of Tech's last eight points ... With less



Dorenzo Hudson

than 17 seconds remaining, Hudson hit a big three-pointer from the left corner to give Tech a four point lead ... Then, on the defensive end, Hudson made a diving steal attempt in the final second to disrupt the UVa offense.

Close Games

The Hokies are 49-48 under **Seth Greenberg** in games that have been decided in overtime or by five-or-fewer points ... Tech is 2-4 in such games this season.

High Points With Low Points

The Hokies defeated #15/17 Virginia, 47-45, on Jan. 22 in Charlottesville ... The 45 points allowed is the fewest points Tech has ever allowed in an ACC regular season game ... The previous low was 48 points scored by Boston College, in a 67-48, Tech win in Cassell Coliseum on Feb. 26, 2008 ... The fewest points Tech has alloed an ACC opponent since joing the league was a 59-43 Virginia Tech win over Georgia Tech in last season's ACC Tournament ... The Hokies' 47 points at Virginia is the lowest point total for the Hokies ever in an ACC victory ... The last time the Hokies won any game while scoring 47-or-fewer points was a 45-43 win over George Washington on Feb. 4, 1997 in Cassell Coliseum ... Tech has only won three games in the last 50 years in which they have scored 47-or-fewer points ... The win at #15/17 Virginia is Tech's first win over a nationally-ranked team in which Tech scored fewer than 50 points.

Building Makes it Better?

A case can be made that the Hokies have shown marked improvement in many areas of their game since moving into the Hahn Hurst Basketball practice facility in August 2009 ... One such improvement comes to the forefront ... In the six years before the opening of the practice facility, the Hokies shot a combined 66.2 percent from the free throw line ... Since the opening of the facility, the Hokies are shooting 72.1 percent from the free throw line.

13 Threes

Virginia Tech made a season-high 13 three-pointers in the loss to #8/8 North Carolina on Jan. 19 ... It is the second time this season that Tech has reached double-figures in three-point field goals in a game, surpassing the 10 made threes in the season-opening win over ETSU ... It is also the most three-pointers made by the Hokies since joining the ACC and the most since Tech hit a school-record 16 three-pointers in a home loss to Marquette on Jan. 7, 1989.

Green Returns

Virginia Tech's leading scorer, **Erick Green**, missed the Hokies' game at Boston College on Jan. 14 after suffering a sprained lateral collateral ligament in his left knee ... Green suffered the injury in practice on



Erick Green

Jan. 12 ... He returned to action in the loss to #8/8 North Carolina and led the Hokies with 17 points and added a team-high 15 points in the win at #15/17 Virginia.

Hokies vs. Ranked Teams

With the win at #15/17 Virginia, the Hokies are 12-33 against nationally ranked teams since joining the ACC for the 2004-05 season and 13-37 against nationally ranked teams under **Seth Greenberg** ... Tech is 29-141 all-time against teams ranked in the AP poll and is 1-2 this season against ranked teams ... These numbers are only for teams ranked in the AP poll.

Tech, UVa and #15

With the win at #15 Virginia on Jan. 22, Virginia Tech is now 2-5 all-time against teams ranked #15 in the AP poll ... Tech's only other win against a 15th-ranked team was a 59-53 win over Virginia in the Richmond Coliseum on Jan. 30, 1993.

Back-to-Back Ranked Teams

Virginia Tech played #8/8 UNC on Jan. 19 and #15/17 UVa on Jan. 22 ... This was the first time since the 2009-10 season that Tech has played consecutive games against ranked teams ... On Jan. 10, 13 and 16 of 2010, Tech played three straight games against #9 UNC (78-64 road loss), #23 Miami (81-66 home win) and #25 Florida State (63-58 road loss).

Hot at the Charity Stripe

The Hokies are shooting 75.1 percent from the free throw line ... The Hokies set the school record for free throw percentage in the 1980-81 season, at 75.0 percent from the line ... Tech has made 147 of its last 186 free throw attempts, good for 79.0 percent.

More on Free Throws

The Hokies have four players that have played 500 or more minutes this season ...
Three of those players, **Erick Green**, **Dorenzo Hudson** and **Jarell Eddie**, are shooting .864 from the line or better.

Seth Loves the Cassell

Seth Greenberg is 108-34 as a head coach in Cassell Coliseum, good for a winning percentage of .761 ... His record in 22 years as a head coach is 378-283 (.572) ... Greenberg is 67-10 (.870) against non-conference competition in Cassell Coliseum.

Green Extends His Streak

With his 15 points in the win at #15/17 Virginia, **Erick Green** currently has scored in double-figures in all 17 games that he has played this season and in 20 consecutive games over the last two seasons ... That is the longest active streak of double-figure games among ACC players ... Green missed the season-opening win over East Tennessee State this year with a strained achilles tendon and did not play at Boston College due to a knee injury.



Green on the Rise

Last season, after **Erick Green** took over the starting point guard duties for the Hokies in the ninth game of the season, he recorded three games of 20-or-more-points ... He has already matched that total in just the first 16 games of this season ... Last year, he averaged 11.6 points per game; this season his average is now at 16.1 ppg ... He also is shooting better from the field, the three-point arc and the free throw line this season, along with averaging 50 percent more rebounds and a half more assists ... Green is the only player in the ACC in the top 10 in scoring and assists.

Hudson Reaches 1,000 Points

In the Hokies' win at Oklahoma State on New Year's Eve, redshirt senior guard **Dorenzo Hudson** became the 42nd player in Virginia Tech history to score 1,000 points in his career ... Hudson hit a three-pointer with 8:34 remaining in the game to give Tech a three-point lead, for his 1,000th point ... Hudson joins former teammates Malcolm Delaney, Jeff Allen, A.D. Vassallo and Deron Washington on the list ... Hudson currently has 1,063 career points, 37th on the Virginia Tech all-time scoring list ... He passed Russell Davis and Marshall Ashford into 37th place in the win at #15/17 Virginia on Sunday night.

The State We're In

Virginia Tech is 420-304 (.580) all-time against schools from Virginia ...Tech is 2-0 against state schools this year and was 1-2 against state schools last season ... The Hokies have played 14 schools from the state ... With the win over Norfolk State on Dec. 11, the only state Division I school that Tech has not played is Hampton ... Tech holds winning records against 10 of the schools and even records against two others ... Tech is 25-14 against schools from Virginia under **Seth Greenberg**.

Eddie at the Line

Jarell Eddie is currently shooting 87.2 percent from the free throw line this season ... That is tied for the third-highest percentage for a single season in Virginia Tech history ... Only Phil Thieneman (91.6 percent in the 1976-77



Jarell Eddie

season) and Bobby Beecher (91.3 percent in the 1982-83 season) have had better seasons at the line for the Hokies ... Malcolm Delaney's 86.9 percent from the line in the 2008-09 season is the Hokies' top free throw percentage season since joining the ACC ... Teammates **Dorenzo Hudson** (86.8 percent) and **Erick Green** (86.4 percent) are not too far behind Eddie.

Lots of Youth

Among Virginia Tech's 10 active scholarship players, the Hokies have two seniors, one junior, two sophomores and five freshmen ... The two sophomores had seen a combined 481 minutes of playing time up until this season ... Neither had ever started a game or played many minutes of meaningful ACC action ... Add to the fact that **Dorenzo Hudson** had missed the majority of last season and this team becomes an extremely inexperienced total group.

Zo From the Line

Dorenzo Hudson began the season as a 74.6 percent career free throw shooter ... So far this season, Hudson is 59-68 from the line, good for 86.8 percent ... He has raised his career percentage to 77.4 percent from the line ... Hudson is currently 31st nationally in free throw percentage ... His teammate, **Erick Green**, is 27th.


We Like Threes

The Hokies have hit at least one three-pointer in every game since joining the ACC in the 2004-05 season ... Tech has now hit a three in 289 consecutive games, the most in school history ... Since the three-point arc was added to college basketball for the 1986-87 season, the Hokies have hit at least one three in all but three games ... The last time that the Hokies did not record a three-point field goal in a game was at Providence on Feb. 1, 2003 ... Tech has had nine games with only one three-pointer under **Seth Greenberg**.

What Brown Can Do For Us

Robert Brown came out of the blocks

fast for the Hokies ... In his first two collegiate games, Brown scored 12 points in the win over ETSU and 19 points to lead the Hokies in scoring in the win over Monmouth ... He is currently fourth on the team in scoring after a 13 point performance at Minnesota and leading



Robert Brown

the team with 15 points against Kansas State ... He had 14 points in the win over North Florida ... Brown earned his first career start in the loss to #8/8 North Carolina and scored 12 points for the Hokies and had a career and team-high five assists in the win at #15/17 Virginia in his second career start.

Win 10

With Virginia Tech's win over Maryland on Feb. 15, 2011, it marked the eighth straight season that the Hokies have won at least 10 home games ... Tech has won eight home games so far this season.

Thompson to Miss 2011-12 Season

Senior forward **JT Thompson**, who missed the entire 2010-11 season following surgery to repair a torn anterior

cruciate ligament in his left knee, will miss the 2011-12 season with the same injury to his right knee ... The injury occured during practice on Nov. 2.



JT Makes the Walk

Across the stage, that is ... JTThompson
On Dec. 16, just hours before
the Hokies defeated Campbell, JT Thompson
walked a across the stage right here in Cassell
Coliseum to accept his diploma in sociology ...
Congratulations to JT on this acheivement.

They're Free, Aren't They

In the win over FIU, **Dorenzo Hudson** hit all 12 of his free throw attempts ... That is a new career high for perfect free throw shooting in a game for Hudson and is the first game that a Hokie made at least 10 free throws in a game and shot 1.000 since Malcolm Delaney hit 14 of 14 from the line against Maryland on Feb. 15, 2011 ... This is the first time that Hudson has ever made all of his free throw attempts in a game and made 10-or-more free throws ... Hudson made 20-of-21 free throws in the win against Seton Hall on Jan. 2, 2010 in Cancun, Mexico, a game in which Hudson scored a career-high 41 points.

A Lot to Lose

Graduation cost the Hokies two of the most prolific players in school history, plus a two-year starter, Malcolm Delaney, Jeff Allen and Terrell Bell ... Tech lost 63.3 percent of its scoring from last season, along with 63.8 percent of its assists, 61.9 percent of its rebounds and 58.4 percent of its minutes played ... That trio of players combined for 4,534 points and 2,106 rebounds in their careers at Virginia Tech.

Hokies Pass 1,300

Virginia Tech is now 1340-1098 all-time in collegiate basketball, good for a .549 winning percentage ... This is the Hokies' 103rd season of men's basketball.

Hokies in NCAA Stats

In the current NCAA statistics, Virginia Tech leads the nation in three-point field goal % defense, is 30th in scoring defense and 41st in field goal percentage defense ... Individually, **Dorenzo Hudson** is 35th and Erick Green is 38th in free throw percentage. (As of 1-22-12).



Where to Find It

Many Virginia Tech men's basketball facts are available on hokiesports.com ... Below is a listing of URLs that may be helpful to the media.

The Last Time:

http://www.hokiesports.com/lasttime.html

Tech's all-time games against ranked opponents:

http://www.hokiesports.com/mbasketball/ rankedopp.html

Opponent History:

http://www.hokiesports.com/mbasketball/ opponents.html

Past Schedules:

http://www.hokiesports.com/mbasketball/ pastschedules.html

All-time overtime games:

http://www.hokiesports.com/lasttime.html go to men's basketball and toggle the "Show Only OT Games" button

The Last Time page is customizable to search a wide range of topics.

Player bio pages have career highs, multiple splits and career game-by-game stats.

A New Way To Watch

Several Virginia Tech basketball games will be available via internet streaming, free of charge ... Here is a list of the games that will be shown on ESPN3.com and theACC.com.

ESPN3.com

Nov. 12	vs. ETSU
Nov. 14	vs. Monmouth
Nov. 27	vs. St. Bonaventure
Dec. 11	vs. Norfolk State
Dec. 17	vs. Campbell
Dec. 22	vs. Eastern Michigan
Jan. 25	vs. BYU

theACC.com/ESPN3.com

vs. North Florida

*- All games shown over the air on ESPN, ESPN2, RSN and the ACC network will also be shown on ESPN3.com

Virginia Tech Athletics Communications

ON THE INTERNET

www.hokiesports.com

The official Web site of Virginia Tech athletics provides media and fans with schedules, results, rosters, bios, statistics, general releases and game notes on the Hokies.

The Gameday section has live stats, radio and television coverage information and other pertinent information. This section is for home games

hokiesports.com/media

A media-only Web site is designed to make the media's job easier. Here you will find highresolution, color mug shots of every Hokie basketball player and coach available to download. Please contact the Athletics Communications Office for access to this media-only site.

Twitter

Follow the Hokies on Twitter @VT_MBBall.

www.theacc.com

Updated standings, results, schedules, statistics and notes are posted each week during the season.

New VT App

Virginia Tech basketball game broadcasts can be heard throughout the mid-Atlantic region on a network of radio stations and on SiriusXM Satellite radio ... Fans can also follow the action of the Virginia Tech IMG Sports Network on their iPhone, Android and BlackBerry devices ... The official mobile application of Virginia Tech athletics offers easy and instant access to up-to-the-minute news, scores, live game play-by-play, stats, schedules and rosters, streaming audio and more.

The free mobile application will include access to the following features:

HEADLINES LIVE GAME SCORING FROM GAMETRACKER (SUBJECT TO GAMETRACKER AVAILABILITY) PREVIOUS GAME AND NEXT GAME SCHED-**ULES AND SCORES** LIVE SCORING UPDATES PLAY-BY-PLAY COVERAGE PLAYER AND TEAM STATS **BOX SCORE** ON-DEMAND VIDEO (SUBJECT TO VIDEO AVAILABILITY) **SCHEDULES AND SCORES ROSTERS IN-APP ALERT SYSTEM** SHARING VIA EMAIL AND FACEBOOK

Request for Interviews Men's Basketball ACO

Bill Dyer (540) 231-8852 - office (540) 552-8461 - home (540) 998-5906 - cell wdyer@vt.edu

WHO TO CONTACT

Secondary Contact

Rachel Perreault (540) 231-2228 - office (603) 767-6492 - cell rachelp5@vt.edu

Requests for Photos Director of Photography

Dave Knachel (540) 231-1838 dknachel@vt.edu



Bill Dyer Associate Director of **Athletics Communications**

Attendance Figures

Virginia Tech, like other ACC schools, announces total tickets distributed at each home game ... That number includes season tickets, individual game tickets and student tickets.

JusT a Name

When referring to Virginia Tech forward, JT **Thompson**, please do not place periods after the initials ... Please list him as "JT", not "J.T." ... Thank you for your consideration in this matter.

How To Say It

Cassell Coliseum	.Castle
Victor Davila	.DAH-vuh-luh
Cadarian Raines	.suh-DARE-ee-un
Jarell Eddie	.ju-RELL
Rob Ehsan	.E-san
Marquis Rankin	.mar-KEYESE
Joey van Zegeren	.van ZEG-grin



Greenberg Charity Effort

Virginia Tech fans can join together with head coach Seth Greenberg to raise funds for the American Heart Association as part of the Infiniti Coaches' Charity Challenge ... 48 top coaches are part of the challenge and the winning coach will earn a \$100,000 donation for his charity ... In all, more than \$300,000 will be distributed during the Challenge ... For more information, log onto: www.ESPN.com/Infiniti.

The First Freshman **Dorian Finney-Smith**

accomplished something in the win over ETSU that has not happened in Blacksburg for quite some time ... His double-double of 10 points and 16 rebounds is the first time a Hokie



freshman has accomplished Dorian Finney-Smith that feat in their collegiate debut since Nov.

9, 2007, when Jeff Allen scored 19 points and had 10 rebounds against Elon ... Allen was the first since Dale Solomon accomplished that feat with 23 points and 11 rebounds in a win over Buffalo State in 1978 ... The last time a Virginia Tech freshman had at least 16 rebounds in any game was Ace Custis, who grabbed 16 rebounds against VMI on Dec. 9, 1993 ... Finney-Smith added his second career double-double with 14 points and 10 rebounds in the win over FIU and recorded No. 3 with 10 points and 14 rebounds in the win over Oklahoma State in Madison Square Garden.

500 and Counting in the Cassell

The Hokies have a 515-153 overall record in the Cassell, good for a .771 winning percentage ... Tech is 8-3 this season and was 12-4 in Cassell last season, the 50th year for the arena ... The win over Florida State on Jan. 8, 2011, was the 500th victory in the building ... The win over FSU in 2008 marked the Hokies' 600th game played in Cassell Coliseum ... Tech defeated Rhode Island. 86-63, on Nov. 20, 2002, in its 500th game in the arena ... Tech has had just one break-even home season and one losing season in Cassell Coliseum ... The 17 victories for the Hokies at home in the 2009-10 season set a new Cassell Coliseum and school record.

Family Tradition

Two Hokie players didn't need any introduction when they arrived on campus five years ago ... JT Thompson was joined on the Tech team by his cousin, Dorenzo Hudson.

What is a Hokie?

That's the most frequently asked question regarding Virginia Tech athletics ... The answer leads all the way back to 1896 when Virginia Agricultural and Mechanical College changed its name to Virginia Polytechnic Institute ... With the change came the necessity for writing a new cheer and a contest for such a purpose was held by the student body ... Senior O.M. Stull won first prize for his "Old Hokie" yell which still is used today ... Later, when asked if "Hokie" had any special meaning, Stull explained the words he used had no hidden or symbolic meaning, but had been thought up in an effort to get attention ... Hokie soon became a nickname for all Tech teams and for those people loyal to Tech athletics.

In the Cassell Under Seth

Seth Greenberg is 108-33 all-time coaching in Cassell Coliseum ... Here is a year-byyear breakdown.

	Regular	Post	Overall
2003-04	11-4	0-0	11-4
2004-05	12-3	1-0	13-3
2005-06	10-7	0-0	10-7
2006-07	13-2	0-0	13-2
2007-08	12-2	2-1	14-3
2008-09	9-5	1-1	10-6
2009-10	15-1	2-1	17-2
2010-11	11-3	1-1	12-4
2011-12	8-3		8-3
Totals	100-30	7-4	108-34

VT vs. The Conferences

ACC REGULAR SEASON1-4
Atlantic Sun (ETSU, UNF)2-0
Atlantic 10 (St. Bonaventure, URI)2-0
Big 12 (Kansas State, Oklahoma State)2-1
BIG EAST (Syracuse)0-1
Big South (Campbell)1-0
Big Ten (Minnesota)0-1
MAC (Eastern Michigan)1-0
MEAC (Norfolk State)1-0
Northeast (Monmouth)1-0
Sun Belt (FIU)1-0
West Coast (BYU)0-0
Total 12-7

The Hokies **Under Seth Greenbera**

VT outrebounds opponent 105-36
Opponent outrebounds VT56-71
Rebounds are equal5- 6
VT leads at the half121-22
VT trails at the half40-88
Game is tied at the half5- 3
VT shoots 50% or better 50- 8
VT outshoots opponent126-23
Opponent outshoots VT39-89
VT holds opp. under 40%79- 9
VT scores 100+ points4- 1
VT scores 90-99 points15- 1
VT scores 80-89 points25- 2
VT scores 70-79 points68-23
VT scores 60-69 points40-47
VT scores less than 60 points14-39
Opponent scores 100+ points1- 2
Opponent scores 90-99 points1- 2
Opponent scores 80-89 points10-27
Opponent scores 70-79 points19-41
Opponent scores 60-69 points55-30
Opp. scores less than 60 points80-11
VT in games 5-or-fewer points or OT49-48
VT at home108-34
VT on the road35-57
VT at a neutral site23-22
Overtime games 14- 7
VT against conference foes71-76
VT on television99-98
VT vs. ranked teams (AP only)13-37
VT as a ranked team (AP only)5- 7
•

Career Double-Doubles

2007-08 Season

JT Thompson (1)

at Boston College (14 pts.*/12 rebs.*)

2008-09 Season

No active players

2009-10 Season

Victor Davila (1)

vs. VMI (13 pts./10 rebs.)

2010-11 Season

No active players

2011-12 Season

Dorian Finney-Smith (3)

vs. ETSU (10 pts.*/16 rebs.*)

vs. FIU (14 pts.*/10 rebs.)

vs. Oklahoma State (10 pts./14 rebs.)

* - career highs at the time

2011-12 Starters

Green, Hudson, Finney-Smith, Eddie, Davila	9-5
Garland, Hudson, Finney-Smith, Eddie, Davila	
Rankin, Hudson, Finney-Smith, Eddie, Davila	
Green, Brown, Finney-Smith, Eddie, Davila	

Tonight is the Hokies' final regular season non-conference game.



Compare & Contrast

VT	•••••	BYU
67.6	Points	800
60.1	Points Allowed	65.1
43.3%	FG%	48.4%
39.7%	FG% Defense	39.7%
36.4%	3FG%	37.4%
25.4%	3FG% Defense	31.3%
75.1%	FT%	70.4%
35.2	Rebounds	39.7
+1.4	Rebound Margin	+6.9
	Assists	
12.7	Turnovers	13.6
6.3	Steals	7.6
4.0	Blocks	4.5

Points for Pondering

Led VT in Scoring: Green (9), Hudson (4), Brown (2), Eddie (2), Davila (2), Garland (1)

Double Figure Scoring Games: Green (17), Hudson (9), Eddie (8), Finney-Smith (7), Brown (6), Davila (5), Raines (3), Garland (2)

40-point Games: none

30-39-point Games: Hudson (1) **20-29-point Games:** Green (3), Eddie (1) Led VT in Rebounding: Finney-Smith (13), Davila (3), Eddie (3), Raines (2), Barksdale (2), Green (2)

Double Figure Rebounding Games: Finney-Smith (5), Barksdale (1), Eddie (1)

Led VT in Assists: Green (11), Finney-Smith (6), Brown (3), Eddie (2), Hudson (2), Raines (2), Rankin (2), Garland (1), Davila (1)

Double Figure Assist Games: none Double-Doubles: Finney-Smith (3)

Most Points in a Half: 53 (2nd vs. Campbell) Fewest Points in a Half: 21 (1st vs. FSU)

Most Points Allowed in a Half: 48 (2nd vs. UNC) Fewest Points Allowed in a Half: 9 (1st vs. EMU)

Largest Lead: 49 pts. (89-40 vs. Monmouth) Largest Deficit: 21 pts. (55-76 vs. Syracuse)

Largest Margin of Victory: 45 pts. (91-46 vs.

Largest Margin of Defeat: 14 pts. (82-68 vs.

Largest Deficit Overcome in a Victory: 8 pts. (0-8 vs. Oklahoma State)

Largest Lead Lost in a Loss: 8 pts. (26-18 vs. KSU & 44-36 vs. UNC)

Largest Halftime Lead: 18 pts. (42-24 vs. Monmouth and 27-9 vs. EMU)

Largest Halftime Deficit: 9 pts. (21-30 vs. FSU)

Average Margin of Victory: 15.8 ppv Average Margin of Defeat: 6.4 ppd

Average Margin: +7.6 ppg

TOP INDIVIDUAL PERFORMANCES

VIRGINIA TECH OPPONENTS Points Points Dorenzo Hudson vs. FIU Marshall Barnes, UNC Erick Green at Minnesota 23 Demitrius Conger, St. Bonaventure Frick Green at LIRI Kinola Malesevic, URI Jarell Eddie vs. Norfolk State 21 Keiton Page, Oklahoma State (A) 21 Erick Green vs. Florida State 20 Kris Joseph, Syracuse Robert Brown vs. Monmouth 19 Markel Brown, Oklahoma State 19 Erick Green vs. St. Bonaventure 18 Brandon Triche, Syracuse Erick Green at Wake Forest Chris McEachin, Norfolk State 19 18 Tyrone Garland vs. Monmouth Bernard James, Florida State (H) 18 Dorenzo Hudson vs. Monmouth Jamar Samuels, Kansas State 17 Erick Green vs. Oklahoma State Trey Freeman, Campbell 18 16 Dorenzo Hudson at Oklahoma State 16 John Henson, UNC 17 Jarell Eddie vs. Syracuse 15 Jeremy Allen, FIU Julian Welch, Minnesota 17 Erick Green vs. UNC 15 16 Dorenzo Hudson vs. North Florida 15 Eric Griffin, Campbell 16 Erick Green at Oklahoma State 15 Ian Miller, Florida State (H) 15 16 Dorenzo Hudson vs. UNC Dennis Clifford, Boston College (A) Robert Brown vs. Kansas State 15 Jarell Eddie at URI Rebounds Dorenzo Hudson vs. Campbell 15 16 John Henson, UNC Victor Davila vs. Campbell 15 Travis McKie, Wake Forest 15 Jarell Eddie vs. UNC Bernard James, Florida State (H) 15 15 Erick Green at Virginia 14 Jamar Samuels, Kansas State 14 six times 11 Ed Waite, Monmouth Rebounds 11 Tyler Zeller, UNC Dorian Finney-Smith vs. ETSU 16 10 Kris Joseph, Syracuse Dorian Finney-Smith vs. Oklahoma State 10 C.J. Fair, Syracuse 11 Cadarian Raines vs. North Florida 10 Markel Brown, Oklahoma State Dorian Finney-Smith vs. FIU Nikita Mescheriakoc, Wake Forest 10 C.J. Barksdale vs. Eastern Michigan Assists 10 Dorian Finney-Smith at Oklahoma State Kendall Marshall, UNC 10 Dorian Finney-Smith vs. Florida State Brandon Triche, Syracuse Jarell Eddie at Virginia 10 Mike Powell, URI Assists Luke Loucks, Florida State Erick Green vs. North Florida Erick Green vs. Campbell Steals Erick Green at Wake Forest Matt Humphrey, Boston College (A) Dorian Finney-Smith vs. ETSU Sheldon Cooley, ETSU Erick Green vs. Monmouth DeJuan Wright, FIU Dorian Finney-Smith vs. FIU Kris Joseph, Syracuse Tyrone Garland vs. FIU Dion Waiters, Syracuse Jarell Eddie vs. Syracuse Martaviuos Irving, Kansas State Erick Green vs. UNC Angel Rodriguez, Kansas State 5 Robert Brown at Virginia Harrison Barnes, UNC seven times Jontel Evans, Virginia (A) **Blocks** Cadarian Raines vs. ETSU John Henson, UNC Erick Green vs. Syracuse Fab Melo, Syracuse Frick Green at URI Jordan Heriquez, Kansas State Cadarian Raines at URI Deividas Dulkys, Florida State

Steals

- Erick Green vs. Norfolk State
- Erick Green vs. UNC

Blocks

- Dorian Finney-Smith vs. ETSU
- Victor Davila vs. FIU
- Cadarian Raines vs. Oklahoma State
- Dorian Finney-Smith at URI
- Cadarian Raines vs. North Florida

- Carson Desrosiers, Wake Forest
- Philip Jurick, Oklahoma State (A)

Erick Green is the only player in the ACC in the top 10 in scoring, assists and steals. He is also in the top 10 in the ACC in field goal %, free throw %, assist/turnover ratio and minutes played.



Green on Cousy List

Virginia Tech guard **Erick Green** was named as a candidate for the 2012 Bob Cousy Award ... The award recognizes the top point guards in college basketball and is presented by The Naismith Memorial Basketball Hall of Fame in Springfield, Massachusetts.

Versus the Best

Seth Greenberg entered this season with four career wins against No. 1-ranked teams and three of those have come since Virginia Tech joined the ACC in 2004 ... The three ACC wins against No. 1-ranked teams (all three opponents were ACC foes) ranks Greenberg tied for sixth among all-time ACC coaches ... The three victories are tied for third (with Florida State's Leonard Hamilton) among current ACC coaches.

Raines Makes the Most of His Time

Cadarian Raines was limited to just 12 minutes of action in the win over Oklahoma State in Madison Square Garden, but the sophomore post made the most of his minutes ... He grabbed a then-career-high nine rebounds in that time and also blocked three Cowboy shots ... In the Hokies' win at Rhode Island, Raines recorded a new career-high, as he scored 12 points in the win ... He

also had a career-high with three steals ... He was six of eight from the field and grabbed four rebounds ... In the win over Norfolk State, Raines scored 10 points and grabbed seven rebounds, six on the offensive glass and he grabbed a career-high 11



Cadarian Raines

rebounds in the win over North Florida, while also adding three blocked shots ... Raines continued his strong play on Dec. 22, as he scored 10 points and had four rebounds in 16 minutes of action in the win over Eastern Michigan ... He also made all four of his free throw attempts.

Hokies in Overtime

The Hokies are now 56-42 all-time in overtime games ... Virginia Tech was 1-2 last season in overtime games ... Tech is 25-20 in road overtime games, 25-9 in home overtime games and 6-13 on neutral courts ... Tech is 14-7 in all overtime games under **Seth Greenberg** and 10-2 in ACC overtime games ... The last time the Hokies lost a true road overtime game was Feb. 11, 2006, when Tech fell to Virginia, 81-77, in University Hall ... Tech is 5-8 in double overtime games and 1-2 in triple overtime games.

C.J. was O.K.

Virginia Tech freshman forward **C.J. Barksdale** suffered a sprained ankle in the win over North Florida and was a game-time decision as to whether or not he would play the next game against Eastern Michigan ... Barksdale did



C.J. Barksdale

indeed play and went on to grab a careerhigh 10 rebounds in the victory ... He also scored six points and dished out a pair of assists in the game.

Green is Good

Erick Green was named to the 2011 NIT Season Tip-Off All-Tournament team ... Green scored 14 points in the loss to #5/5 Syracuse and led the Hokies with 18 points in the win over Oklahoma State.

Racer Earns Scholarship

Erick Green

5th

1st

Virginia Tech senior **Joey Racer**, who joined the team as a walk-on in the fall, has been awarded a scholarship for the spring semester by head coach **Seth Greenberg**.



Joey Racer

Chaney Out

Allan Chaney has been denied medical clearance to return to practice and competition by the Virginia Tech Sports Medicine Department due to continued complications from a cardiac condition ... Since



Allan Chanev

his first diagnosis, Chaney underwent a thorough and exhaustive course of evaluation and treatment ... As a result of his medical condition, the Virginia Tech medical staff has determined that in order to minimize his risk for further complications from his condition, Chaney will not be cleared to return to basketball ... He is in school and will graduate from Virginia Tech this summer.

Scheduling Oddity

The 67-61 win on New Year's Eve was the second meeting of the season between Oklahoma State and Virginia Tech ... The last time Tech played the same non-conference opponent twice in the same season was the 1992-93 season, when Tech split a home-and-home series with East Carolina.

as of 1-23-12

Hokies in ACC Stats INDIVIDUALS TEAM All ACC All ACC Scoring Scoring Offense 8th 11th Erick Green 6th 4th Scoring Defense 2nd 3rd Dorenzo Hudson 24th Scoring Margin 6th 8th Rebounding Free Throw Percentages 3rd 1st **Dorian Finney-Smith** 7th 22nd Field Goal Percentages 12th 11th Jarell Eddie 24th Field Goal % Defense 5th 3rd Victor Davila T 25th 3-pt. FG Percentage 3rd 6th **Field Goal Percentage** 3-pt. FG% Defense 1st 4th Erick Green 8th 9th Rebounding Offense 7th 11th **Assists** Rebounding Defense 7th 11th Erick Green 8th T8th **Rebounding Margin** 9th 12th Free Throw Percentage **Blocked Shots** 10th T8th 2nd 5th Frick Green Dorenzo Hudson 3rd Assists 6th 11th **Steals** Steals 8th 6th Erick Green 8th T9th Turnover Margin 5th 2nd 3-pt. FG Percentage Assist/TO Ratio 6th 8th Jarell Eddie T 3rd Offensive Rebounds 5th 10th 3-pt. FG Made **Defensive Rebounds** 10th 12th Jarell Eddie 6th 9th Offensive Rebound % 12th 12th Erick Green T9th Defensive Rebound % 11th 5th Assist/Turnover Ratio 3-pt. FG Made 4th T 4th Erick Green 4th 2nd **Offensive Rebounds Dorian Finney-Smith** 8th **Defensive Rebounds Dorian Finney-Smith** 9th T 10th Minutes Played



Rankin Returns

Freshman point guard Marquis Rankin returned to action in the loss to Kansas State ... He had missed the team's first seven games following knee surgery on Oct. 6 ... The surgery, to clean up cartilage in the knee, was



Marquis Rankin

performed by team orthopaedic surgeon Dr. Marc Siegel at Lewis Gale Hospital at Montgomery in Blacksburg, Va. ... He scored two points and had an assist in seven minutes of action ... In the win at Rhode Island, Rankin made his first career start, playing 12 minutes.

Going Green

Erick Green was one of the most improved players in the ACC last season ... In the 26 games after he stepped into the starting line-up, Green had a great assist/turnover ratio ... In that span, he had 82 assists and just 35 turnovers ... He had 31 assists as a freshman in the 2009-10 season ... After entering the starting line-up in the win over Penn State last season, Green had eight games in which he did not commit a turnover, including the entire month of December (six games in which he had 15 assists and 0 turnovers) ... He has 55 assists and 28 turnovers this season.

A Good Five Years

In the previous five seasons plus two games this season, Tech is 46-39 in ACC action, fourth best in the ACC ... Only Duke (62-23), UNC (60-24) and Maryland (48-36) have better records. (as of 1-23-12).

Since Expansion (And Beyond)

To take the previous note a step further, since the ACC expanded to include Virginia Tech and Miami in 2004 (and BC in 2005), the Hokies are fourth in most conference regular season victories ... Tech is 58-59 in that stretch ... Only Duke (87-30), North Carolina (86-30) and Maryland (63-53) have more wins in that span (as of 1-23-11).

Rebounds

Since the Hokies joined the ACC in 2004, a Tech player has grabbed 15-or-more rebounds in a game seven times ... Here are those seven instances.

- 21 Jeff Allen vs. Longwood (12-14-08)
- 19 Jeff Allen at BC (2-5-11)
- 18 Coleman Collins vs. Duke (2-17-05)
- 17 Jeff Allen vs. Seton Hall (1-2-10)
- 16 Jamon Gordon at Clemson (3-1-06) Jeff Allen at ODU (12-16-07) *Dorian Finney-Smith (11-12-11)*

Johnston Joins Hokies

Virginia Tech has added walk-on guard **Will Johnston** to the active roster ... Johnston, a 6-3 freshman guard, had been practicing with the team for a week prior to being added to the active roster ... Johnston saw his first-ever



Will Johnston

ACC action in the final second of the Hokies' 47-45 victory at #15/17 Virginia on Jan. 22.

Hudson Honored by ACC

Virginia Tech guard **Dorenzo Hudson** was named the Atlantic Coast Conference Co-Player of the Week for the week ending Nov. 20, 2011 ... Hudson, a redshirt senior from Charlotte, N.C., averaged 24.5 points and 2.5 assists in wins over Monmouth and FIU ... In the 78-63 win over FIU, he was eight-of-13 from the floor and a perfect 12-of-12 from the free throw line en route to scoring an ACC season-high 31 points in a victory that advanced the Hokies to the semifinals of the NIT Season Tip-Off.

Lights, Camera, Hokies

Tech is 99-98 on television under **Seth Greenberg** ... The Hokies were 16-11 last season and are 4-7 this season ... The Hokies made a school-record 30 appearances in the 2008-09 season and made a then-school record 26 television appearances the year before ... With ESPN3.com's broadcast of the Hokies' season-opening wins over ETSU and Monmouth and the win over St. Bonaventure, Tech is 7-2 in internet streamed games.

Notes From the Win Over EMU

In the Hokies' win over Eastern Michigan, Tech held the Eagles to just nine points in the first half ... That is the fewest points allowed in a half by the Hokies since at least 2000 ... It also marked the second-fewest points allowed by a team in a Division I game this season ... Wisconsin allowed Kennesaw State just eight points in the first half of their game on Nov. 12 in Madison ... Tech held the Eagles to just 28.1 percent from the field, including 14.3 percent in the first half ... That marks the third time this season that the Hokies have held an opponent under 30 percent from the field this season.

On This Date

Virginia Tech is 14-13 all-time in games played on Jan. 25 ... Tech lost its last game on this date, 72-57 at Georgia Tech last season ... Tech is 7-4 in home games on this date ... Tech is 237-170 all-time on Wednesdays.

Tech Talk Live

Tech Talk LIVE!, Presented by Geico is broadcast every Monday night at Bull & Bones Brewhaus and Grill at the First and Main complex in Blacksburg.

The radio program airs from 7-8 p.m. in front of a live audience, and can be heard on Virginia Tech IMG Sports Network radio affiliates throughout the region and on-line through Hokies All-Access.

Coach Greenberg appears on the program. Fans can submit a question or comment via hokiesports.com



Radio Network

2011-12 Virginia Tech IMG Sports Network

WFHG-FM 92.7 FM Abingdon WBRW-FM105.3 FM Blacksburg Blackstone WBBC-FM 93.5 FM Bluefield, WV WKOY-FM 100.9 FM Bluefield, WV WKEZ-AM 1240 AM Bristol WFHG-AM 980 AM Charlottesville WKAV-AM 1400 AM Clifton Forge WXCF-AM 1230 AM Clifton Forge WXCF-FM 103.9 FM Clincho WDIC-AM 1430 AM Clintwood WDIC-FM 92.1 FM Chatham/Gretna WMNA-FM106.3 FM Galax WWWJ-AM1360 AM **Gate City** WGAT-AM 1050 AM Harrisonburg WSIG-FM 96.9 FM Jacksonville, NC WAVQ-AM1400 AM Lebanon WLRV-AM 1380 AM WMXH-FM105.7 FM Lurav Lynchburg WLNI-FM 105.9 FM Marion WOLD-FM102.5 FM Martinsville WMVA-AM1450 AM WHFS-AM 1580 AM Morningside, MD New Bern, NC WWNB-AM1490 AM New Bern, NC WWNB-FM103.9 FM Norfolk WNIS-AM 790 AM Onley WESR-AM 1330 AM Onley WESR-FM 103.3 FM Richmond WRNL-AM 910 AM Richmond* WRVA-AM 1140 AM Roanoke WSNV-FM 93.5 FM Staunton WTON-AM1240 AM Tazewell WKQY-FM 100.1 FM Warsaw WNNT-FM107.5 FM WNNT-AM 690 AM Warsaw Washington, DC WJFK-FM 106.7 FM White Stone WIGO-FM 104.9 FM Winchester WINC-AM 1400 AM Wytheville WXBX-FM 95.3 FM



Oh, What a Week!

Jarell Eddie had a very productive week for the Hokies for the week that ended Dec. 11 ... Eddie opened the week with 15 points in the win at Rhode Island ... He made five of six field goal attempts, including all three threepoint attempts ... He also made both free throw attempts and grabbed six rebounds ... In the win over Norfolk State, he scored a career-hgh 24 points ... He was six of nine from the field, including five of six from threepoint territory and was seven of seven from the line ... He also grabbed seven rebounds in the win ... For the week, Eddie missed a grand total of four shots, none from the line and just one from three-point range ... In the win over Campbell, Eddie was five of seven from the field, including one of two from three-point range.

Hostile Crowds

The announced crowd of 12,528 at Kansas State last season was the largest crowd to witness a Virginia Tech non-conference away or neutral site game since Dec. 21, 2006, when the Hokies defeated Seton Hall, 80-61, in Madison Square Garden in front of 19,528 ... The last time the Hokies played in front of a larger crowd on a non-conference opponent's home court was Nov. 28, 2005, when the Hokies fell to Ohio State in the Shottenstein Center in front of an announced crowd of 13,218 ... Tech's 67-61 victory at Oklahoma State on Dec. 31, 2011 was in front of a crowd of 12,500.

Tech Loves the Garden

Madison Square Garden has always been special to the Hokies ... Since **Seth Greenberg** took over as the Hokies' head coach in 2003, Tech has played nine games in "The World's Most Famous Arena" and has a 7-2 record in those games ... Tech has also won two Holiday Festivals in this building ... All in all, the Hokies are 14-5 in MSG and won two NIT post-season titles, in 1973 and 1995.

Infiniti Coaches' Charity Challenge

www.ESPN.com/Infiniti

All-Time Scoring

Here is a list of the names **Dorenzo Hudson** is approaching on the list of alltime leading scorers in Virginia Tech history.

Career Points

37. Dorenzo Hudson	1,063
36. Jay Purcell	1,075
35. Brian Chase	1,115
34. Coleman Collins	1,144
33. Dick Sayre	1.165
32. Rolan Roberts	1,169

What's Up Next

The Hokies return to ACC sction this Saturday, as they travel to College Park to play the Terrapins ... The game will tip-off at 2:30 p.m. and will be broadcast by The ACC Network.

That's an Improvement

Virginia Tech's **Jarell Eddie** is fourth in the ACC in improved scoring from last year ... As a freshman, Eddie averaged just 2.9 points per game ... This season, he has improved to 9.7 points per game ... That +6.8 ppg trailes only Terrell Stoglin of Maryland (+9.3), C.J. Williams of NC State (+7.3) and C.J. Harris of Wake Forest (+7.0).

Hot Shooting

In the win over Monmouth, the Hokies shot 62.5 percent from the field ... That is the highest single-game percentage for the Hokies since a 69.2 percent performance in the win over Mount St. Mary's last season ... Tech was 66.7 percent from three-point range ... That is the highest single-game percentage since shooting 66.7 percent from three-point range in the win at Wake Forest last season ... The last time the Hokies shot better than 66.7 percent from three-point territory was 68.8 percent against Wisconsin on Dec. 1, 2008 ... Tech followed that with a 51.9 percent shooting night in the win over FIU ... That marks the first time since the wins over Wake Forest and Maryland (on Jan. 15 and 20, 2011) that the Hokies have recorded back-to-back games of better than 50 percent shooting from the field ... Tech has shot better than 50 percent from the field in five of its 16 games this season.

Van Zegeren Out

The Hokies are planning on seeking a medical redshirt on freshman forward **Joey van Zegeren** ... He suffered a concussion earlier this season and has had other concussion-like issues.

ACC Preseason Poll

Here was the ACC preseason media poll, as compiled by the Atlantic Coast Sports Media Association (first place votes in parenthesis).

1 2 3	North Carolina (57) Duke (2) Florida State	649
4	Virginia	463
5	Miami	455
6	Virginia Tech	411
7	Clemson	403
8	NC State	316
9	Maryland	264
10	Georgia Tech	176
11	Wake Forest	109
12	Boston College	90

Our Name, Please

When referring to Virginia Tech, we ask that you please leave it at that - Virginia Tech ... Virginia Tech University is not now and never has been a name for the school ... The official name of the university is Virginia Polytechnic Institute and State University ... "VahTech", VPI, VPI&SU, VPI and SU and Va. Tech are also not recognized names and should not be used ... VT is acceptable as a shortended, agate form ... When referring to the school by its nickname, please use "Hokies" ... Your help in these matters is appreciated.

Coming Next Year

On Nov. 9, the Hokies announced the signing of two players to National Letters of Intent ... **Montrezi Harreli**, a 6-7 forward from Tarboro, N.C., and **Marshall Wood**, a 6-7 forward from Rustburg, Va., will join the program in the fall of 2012 ... Harrell is playing this season at Hargrave Military Academy in Chatham, Va., and Wood is playing at Rustburg H.S. near Lynchburg, Va.

Virginia Tech Streaks

	Total	Home	Road	Neutral
Overall	Won 1	Lost 2	Won 1	Won 1
ACC*	Won 1	Lost 3	Won 1	
Non-Conference	Won 6	Won 4	Won 2	Won 1

* - regular season games only

Longest winning streak this season 6, 12-7 thru 1-7
Longest losing streak this season 4, 1-7 thru 1-19



Head Coach Seth Greenberg



Success is not a given. Only through hard-work and dedication, will success come. In his eighth season at Virginia Tech, Seth Greenberg has set the Hokies onto a course of winning and competing at the highest level.

Since joining the Hokies, Greenberg has established himself as not only a builder of programs, but as a coach who has an eye on the ultimate goal.

Greenberg has a career record of 379-283, now in his 22nd season as a collegiate head coach and a 166-113 record in his ninth season at Virginia Tech. Since coming to Blacksburg, Greenberg's Hokies have three wins over No. 1 ranked teams, including, most recently, a 64-60 vicory over topranked Duke on Feb. 26, 2011 in Cassell Coliseum.

In the 2006-07 season, the Hokies engineered a historic sweep over North Carolina, including a 94-88 win over the Tar Heels in Cassell Coliseum when UNC was the top-ranked team in the country. Couple that victory against North Carolina with a 69-67 overtime win at No. 5 Duke the week before, the Hokies spent time atop the ACC standings for the first time ever. During the 2008-09 season, the win at No. 1 Wake Forest and an 80-77 win at No. 12 Clemson were added to the list. This past season, home wins over a pair of No. 23 teams, Miami and Wake Forest, continued the run of top 25 victories.

With Greenberg's win at Campbell on Nov. 23, 2009, he passed Chuck Noe into second place on the all-time wins list at Virginia Tech with 110 victories. Only Charlie Moir, with 213 victories, has more wins at Tech than Greenberg.

In his time at Virginia Tech, Greenberg is 3-3 against top-ranked teams, with all three losses coming on final possessions. Tech has made five consecutive post-season appearances and six in Greenberg's eight years in Blacksburg.

The Hokies moved into the new \$21 million practice facility in August 2009. This building brings Virginia Tech basketball the "WOW Factor!" that it needs to compete among the elite in college basketball and is the culmination of a vision that Greenberg has for the university and its basketball program.

In the past few years, Greenberg has received two awards that not only speak to his success on the court, but his works off the court as well. In September 2009, Greenberg was presented with the inaugural Al LoBalbo Award by his alma mater, Fairleigh Dickinson University. And in April, Greenberg was inducted into The National Jewish Sports Hall of Fame and Museum.

On March 11, 2008, Greenberg added another honor, as he was named the Atlantic Coast Conference's 2008 Coach of the Year. This marked the second time in four years that Greenberg earned the honor.

In the 2006-07 season, the Hokies defeated four nationally ranked teams and had a 3-0 record against teams ranked in the top-five. And as the 2010-11 season unfolds, Greenberg has the Hokies poised for even loftier achievements.

On April 3, 2003, the Hokies introduced Greenberg as their 27th head coach. A proven program builder, an admired and innovative tactician and an experienced recruiter, Greenberg took over the reigns of a Tech program that has made tremendous strides in his first six seasons in Blacksburg.

Greenberg earned his first major honor at Virginia Tech in 2005, being named the ACC Coach of the Year by the Atlantic Coast Sports Media Association. He was the fourth Hokie honored by the group for the team's play during the Hokies' inaugural ACC season. The Richmond Times-Dispatch named Greenberg the Coach of the Year in the Commonwealth of Virginia.

The aggressive, up-tempo style that Greenberg installed in his first season with the Hokies has seen dividends and has brought a renewed sense of excitement to Cassell Coliseum, as well as to the "Hokie Nation." Perhaps the biggest influences seen in the program have been the work ethic and attention to details that Greenberg and his staff have instilled. And when speaking of hard work, the principle begins at the top, with Greenberg himself. Long hours of watching film, instructing players and developing the program, along with tirelessly working to promote the program and university while being involved in the community, have made Greenberg a popular face on the Blacksburg campus and in the "Hokie

Greenberg came to Virginia Tech from the University of South Florida, where he served as head coach for seven seasons. At USF, Greenberg had a record of 108-100. Prior to USF, Greenberg was the head coach at Long Beach State University, where his overall record was 105-70.

During his time at Long Beach State and USF, Greenberg's teams posted impressive records against major conference opponents. During his Long Beach State tenure there were wins over four nationally-ranked teams, including a 64-49 victory against then-No. 1 Kansas at Allen Fieldhouse in 1992-93. At South Florida, his teams were 2-0 against Ohio State, had two wins over Texas and won at Pittsburgh during the Panthers' run to the Sweet 16 in the 2001-02 season. The Bulls defeated eventual Final Four team Wisconsin in the 1999-2000 season.

A 1978 graduate of Fairleigh Dickinson, Greenberg was a fouryear letter winner under head coach Al LoBalbo. His father, the late Ralph Greenberg, played at Long Island University under coaching legend Clair Bee, one of college basketball's all-time winningest coaches.

Greenberg began his coaching career as an assistant at Columbia in 1978. He moved to Pittsburgh two years later,

Head Coach Seth Greenberg



where he made two trips to the NCAA Tournament in three years with the Panthers. He spent the 1983-84 season at Virginia, helping the Cavs reach the Final Four before moving on to Miami as an assistant under future Virginia Tech head coach Bill Foster. At Miami, he helped revive a program that had been dormant for a number of years.

Greenberg first went to Long Beach State as associate head coach under Joe Harrington. Greenberg replaced him three years later when Harrington accepted the head coaching position at Colorado. In his six seasons at LBSU, Greenberg led the 49ers to two NCAA Tournament appearances and one NIT appearance. He led LBSU to two Big West Conference championships and one Big West regular-season title. While Greenberg was at LBSU, the 49ers defeated four nationally ranked teams. Greenberg also tutored future NBA players Bryon Russell, Lucious Harris and Juaquin Hawkins.

In the summer of 2004, Greenberg received a lofty honor when he was inducted into the Five Star Basketball Camp's Hall of Fame. The honor, shared by some of the greatest coaches like Rick Pitino and Hubie Brown, was bestowed

for the many years that Greenberg has been a part of the nation's top summer basketball camp as an instructor and guest speaker.

Greenberg has always been involved in charitable organizations and causes. In September of 2009, he was the winning head coach in the inaugural "Chairmen of the Boards" 3-on-3 charity basketball tournament to benefit Tuesday's Children in New York City. This group is the premiere non-profit organization serving the needs of the 9/11 community, providing a wide-range of programming from mentoring, to advocacy for children, to next-step life skills and leadership training for 9/11 families and rescue and recovery workers.

When confronted by the destruction of Hurricane Katrina, Greenberg knew he had to get involved. He served as the chairman of the organizing committee of AllCoachesCare.com, a major on-line sports auction that raised money for Habitat for Humanity and its efforts in helping to rebuild the Gulf Coast area. Working tirelessly, Greenberg helped the group acquire goods and services for the auction and also spent countless hours speaking on television and radio and to media members getting the word out

about the auction.

This past season, Greenberg took on a leadership role with "Shots from the Heart," an event that helped the American Heart Association raise money to fight heart disease. The event featured selected head coaches and assistant coaches in a bracketed free throw shooting contest.

Greenberg and his wife, Karen, are the parents of three daughters: Paige, 22, Ella, 19, and Jacqueline, 16. Paige graduated from Virginia Tech in May 2010 and Ella will be a junior cheerleader for the Hokies in the fall of 2011. Greenberg is active in a number of organizations and causes, including the Great American Teach-in, the American Heart Association, Coaches vs. Cancer and the Boys and Girls Club.

Infiniti Coaches' Charity Challenge

www.ESPN.com/Infiniti

The Greenberg File

COACHING EXPERIENCE

Head Coach,
Virginia Tech, 2003-present
166-113 record (.595)
Head Coach,

University of South Florida, 1996-2003 108-100 record (.519) Head Coach,

Long Beach State University, 1990-96 105-70 record (.600)

379-283 overall head coaching record (.573)
Associate Head Coach,

Long Beach State University, 1987-90 Assistant Coach, University of Miami, 1984-87 Assistant Coach, University of Virginia, 1983-84 Assistant Coach, University of Pittsburgh, 1980-83 Assistant Coach, Columbia University, 1978-80

POSTSEASON APPEARANCES


NIT — 1992, 2000, 2002, 2005, 2008, 2009, 2010, 2011 (Head Coach) 1988, 1990 (Assistant Coach) NCAA — 1993, 1995, 2007 (Head Coach) 1981, 1982, 1984 Final Four (Assistant Coach)

PERSONAL

Born - April 18, 1956, Plainview, N.Y. High School - John F. Kennedy, 1974 College - Fairleigh Dickinson University 1978 Family - Wife: Karen - Daughters: Paige (22), Ella (19) and Jacqueline (16)

EDUCATION

B.A., Broadcast Journalism, Fairleigh Dickinson University, 1978



Virginia Tech head basketball coach Seth Greenberg, with daughters, Ella, Jacqueline, wife, Karen and daugther, Paige.

TOGETHER The Last Time That...

Tech scored 100 points and won: 103-94, OT vs. Seton Hall, 1-2-10 Tech scored 100 points and lost: 100-104 2OT vs. Maryland, 2-27-10 Tech played in overtime: 76-79, OT vs. Wichita State (NIT), 3-20-11

Tech played in consecutive overtime games: 75-74 at Clemson, 2-8-06 & 77-81 at Virginia, 2-11-06

Tech played 2 OT: 100-104, 2OT vs. Maryland, 2-27-10

Tech played 3 OT: 86-90 at WVU, 2-2-83

Tech scored 100+ points: 102-77, vs. Georgia Tech, 2-13-11
Tech scored 90-99 points: 91-46, vs. Monmouth, 11-14-11
Tech scored 80-89 points: 84-55, vs. North Florida, 12-19-11
Tech scored 70-79 points: 71-50 vs. Eastern Michigan, 12-22-11
Tech scored 60-69 points: 68-82 vs. North Carolina, 1-19-12
Tech scored 50-59 points: 59-61 at Boston College, 1-14-12
Tech scored 40-49 points: 47-45 at Virginia, 1-22-12

Tech scored 30-39 points: 33-43 at East Carolina, 1966-67 season Tech scored 20-29 points: 27-40 at McGuire Gen., 1945-46 season Tech scored 10-19 points: 16-45 at Virginia, 1938-1939 season Tech scored less than 10 points: 7-31 at W&L, 1922-1923 season Tech allowed 100+ points: 100-104, 2OT vs. Maryland, 2-27-10 Tech allowed 90-99 points: 103-94, OT vs. Seton Hall, 1-2-10 Tech allowed 80-89 points: 68-82 vs. North Carolina, 1-19-12 Tech allowed 70-79 points: 76-79, OT vs. Wichita State (NIT), 3-20-11

Tech allowed 60-69 points: 59-61 at Boston College, 1-14-12

Tech allowed 50-59 points: 55-58 at Wake Forest, 1-7-12

Tech allowed 40-49 points: 47-45 at Virginia, 1-22-12

Tech allowed 30-39 points: 99-34, vs. Mount St. Mary's, 1-2-11

Tech allowed 20-29 points: 31-25 vs. Richmond, 2-1-46

Tech allowed 10-19 points: 60-19 vs. Lynchburg College, 1-9-46

Tech allowed less than 10 points: 28-9 vs. Hampden-Sydney, 1-17-23

Largest margin of victory: 83 points vs. Randolph Macon Academy, 87-4, 1-10-11

Largest margin of victory in an ACC game: 29 points vs. Wake Forest, 94-65, 1-15-11

Two Tech players recorded double-doubles in a game: Jeff Allen (18 pts./15 rebs.) and Victor Davila (12 pts./10 rebs.) vs. Duke, 2-26-11

Two Tech players recorded double-doubles in consecutive games: vs. UNC, ACC Tournament, 3-13-09 and vs. Duquesne, NIT, 3-18-09

Tech player had five or more steals: Manny Atkins (5) vs. Mount St. Mary's, 1-2-11

Tech player had 10 or more assists in a game: Malcolm Delaney (10) vs. Baylor, NIT, 3-21-09

Tech player had 20 or more rebounds in a game: Jeff Allen (21) vs. Longwood, 12-14-08

Two Tech players had double figures in rebounds: Victor Davila (10 rebounds) and Jeff Allen (15 rebounds) vs. Duke, 2-26-11

Two Tech players had five or more assists: Dorian Finney-Smith (5) & Tyrone Garland (5) vs. FIU, 11-15-11

Two Tech players scored 20 or more points: Malcolm Delaney (33 points) & Jeff Allen (25 points) vs. Georgia Tech, 2-13-11

Tech player scored 30-39 points in a game: 31, Dorenzo Hudson vs. FIU, 11-15-11

Tech player scored 40-49 points in a game: 41, Dorenzo Hudson vs. Seton Hall, 1-2-10

Tech player scored 50+ points in a game: 51, Bimbo Coles vs. Southern Miss., 2-6-88

Tech defeated a ranked opponent on the road: 80-77 at #12/13 Clemson, 2-25-09

Tech defeated a ranked opponent at home: 64-60 vs. #1 Duke, 2-26-11

Tech player had consecutive double-doubles: Jeff Allen, 2-15-11 & 2-19-11

Tech player had six consecutive double-doubles: Jeff Allen, 1-30-11, 2-2-11, 2-5-11, 2-13-11, 2-15-11 & 2-19-11

Tech player had seven consecutive double-doubles: Jeff Allen, 1-25-11, 1-30-11, 2-2-11, 2-5-11, 2-13-11, 2-15-11 & 2-19-11

Tech held opponent without a double-figure scorer: 65-47 vs. Miami, ACC Tournament, 3-12-09

Tech had five players score in double figures: vs. Campbell, 12-17-11

Tech had six players score in double figures: vs. Wake Forest, 1-15-11

Tech did not make a three-point field goal: at Providence, 2-1-03

Tech's opponent did not make a three-point field goal: at NC State, 2-10-10

Tech did not shoot a free throw in the first half: vs. Purdue, 12-1-10

Tech did not shoot a free throw in the second half: vs. Virginia, 12-5-10

Tech allowed a triple-double: Iman Shumpert (22 pts., 12 rebs., 11 assists), at Georgia Tech, 1-25-11

Tech allowed fewer than 10 points in a half: 9 points, vs. Eastern Michigan, 12-22-11

VICTOR DAVILA

SENIOR • FORWARD • 6-8 • 245 CANOVANAS, P.R. • STARMOUNT (N.C.) #14



SEASON STATISTICS

FC A 0/	3FC A 0/	FT A 0/	0 D T	Δ.	TO	DII.	CAI	Dan
								Pts
				3	-		0	7
2-3666	0-0000	2-6333	0-5-5	0	2	2	0	6
5-6833	0-0000	1-4250	1-6-7	2	1	3	0	7
3-5600	0-0000	0-1000	2-0-2	0	4	0	0	6
1-5200	0-0000	0-0000	3-2-5	1	2	0	1	2
5-8625	0-0000	3-3-1.000	0-2-2	0	2	0	1	13
4-9444	0-0000	2-2-1.000	3-4-7	0	2	0	0	10
0-2000	0-0000	1-2500	0-1-1	0	0	1	0	1
0-2000	0-0000	0-0000	0-1-1	0	2	1	1	0
2-5400	0-0000	2-2-1.000	0-0-0	0	0	0	1	6
6-9667	0-0000	3-3-1.000	0-3-3	0	1	0	1	15
4-6667	0-0000	0-1000	0-2-2	1	2	1	1	8
2-5400	0-0000	1-3333	0-4-4	1	2	0	1	5
2-4500	0-0000	4-5800	2-1-3	1	1	1	1	8
3-4750	0-0000	2-4500	2-5-7	0	1	0	0	8
0-3000	0-0000	0-0000	1-0-1	0	0	1	0	0
5-7714	0-0000	4-5800	2-2-4	0	0	1	0	14
1-4250	0-0000	0-0000	1-7-8	0	1	0	0	2
1-2500	0-0000	0-0000	2-3-5	1	2	0	0	2
	3-5600 1-5200 5-8625 4-9444 0-2000 0-2000 6-9667 4-6667 2-5400 3-4500 3-4500 5-7714	3-5600 0-0000 2-3666 0-0000 5-6833 0-0000 3-5600 0-0000 1-5200 0-0000 5-8625 0-0000 4-9444 0-0000 0-2000 0-0000 0-2000 0-0000 2-5400 0-0000 4-6667 0-0000 2-5400 0-0000 2-4500 0-0000 3-4750 0-0000 5-7714 0-0000 1-4250 0-0000	3-5600 0-0000 1-2500 2-3666 0-0000 2-6333 5-6833 0-0000 1-4250 3-5600 0-0000 0-1000 1-5200 0-0.000 3-3-1.000 4-9444 0-0000 2-2-1.000 0-2000 0-0000 1-2500 0-2000 0-0000 0-0000 2-5400 0-0000 2-2-1.000 4-6667 0-0000 3-3-1.000 4-6667 0-0000 3-3-1.000 4-6667 0-0000 3-3-1.000 4-6667 0-0000 2-5400 3-4750 0-0000 4-5800 3-4750 0-0000 2-4500 0-3000 0-0000 0-0000 5-7714 0-0000 4-5800 1-4250 0-0000 0-0000	3-5600 0-0000 1-2500 2-4-6 2-3666 0-0.000 2-6333 0-5-5 5-6833 0-0000 1-4250 1-6-7 3-5600 0-0.000 0-1000 2-02 1-5200 0-0.000 0-0.000 3-2-5 5-8625 0-0.000 3-3-1.000 0-2-2 4-9444 0-0.000 2-2-1.000 3-4-7 0-2000 0-0.000 0-0.000 0-1-1 0-2000 0-0.000 0-0.000 0-1-1 2-5400 0-0.000 2-2-1.000 0-0.00 6-9667 0-0.000 3-3-1.000 0-3-3 4-6667 0-0.000 3-3-1.000 0-2-2 2-5400 0-0.000 1-3333 0-4-4 2-4500 0-0.000 4-5800 2-1-3 3-4750 0-0.000 2-4500 2-5-7 0-3000 0-0.000 0-0.000 1-0-1 5-7714 0-0.000 4-5800 2-2-4 1-4250 0-0000 0-0000 1-7-8	3-5600 0-0000 1-2500 2-4-6 3 2-3666 0-0000 2-6333 0-5-5 0 5-6833 0-0.000 1-4250 1-6-7 2 3-5600 0-0.000 0-1000 2-0-2 0 1-5200 0-0.000 0-0.000 3-2-5 1 5-8625 0-0.000 3-3-1.000 0-2-2 0 4-9444 0-0.000 2-2-1.000 3-4-7 0 0-2000 0-0.000 1-2500 0-1-1 0 0-2000 0-0.000 1-2500 0-1-1 0 2-5400 0-0.000 2-2-1.000 0-0-0 0 6-9667 0-0.000 3-3-1.000 0-3-3 0 4-6667 0-0.000 1-3-333 0-4-4 1 2-5400 0-0.000 1-3-333 0-4-4 1 2-4500 0-0.000 4-5-800 2-1-3 1 3-4750 0-0.000 2-4500 2-5-7	3-5600 0-0000 1-2500 2-4-6 3 0 2-3666 0-0.000 2-6333 0-5-5 0 2 5-6833 0-0-000 1-4250 1-6-7 2 1 3-5600 0-0-000 0-1000 2-0-2 0 4 1-5200 0-0-000 0-0-000 3-2-5 1 2 5-8625 0-0-000 3-3-1.000 0-2-2 0 2 4-9444 0-0-000 2-2-1.000 3-4-7 0 2 0-2-000 0-0-000 1-2500 0-1-1 0 0 0-2-000 0-0-000 0-0-000 0-1-1 0 0 0-2-000 0-0-000 2-2-1.000 0-0-0 0 0 6-9667 0-0-000 3-3-1.000 0-3-3 0 1 4-6667 0-0-000 3-3-1.000 0-3-3 0 1 2-5400 0-0-000 1-3-333 0-4-4 1 2	3-5-600 0-0-000 1-2-500 2-4-6 3 0 2 2-3-666 0-0-000 2-6-333 0-5-5 0 2 2 5-6-833 0-0-000 1-4-250 1-6-7 2 1 3 3-5-600 0-0-000 0-1-000 2-0-2 0 4 0 5-8-625 0-0-000 3-3-1.000 0-2-2 0 2 0 4-9-444 0-0-000 2-2-1.000 3-4-7 0 2 0 4-9-2.000 0-0-000 1-2-500 0-1-1 0 0 1 0-2-000 0-0-000 0-0-000 0-1-1 0 1 0 1 0-2-000 0-0-000 0-0-000 0-1-1 0 0 0 0 2-5-400 0-0-000 2-2-1.000 0-0-0 0 0 0 0 0 0 0 0 0 0 0 0 0 0 0 0 0	3-5600 0-0000 1-2500 2-4-6 3 0 2 0 2-3666 0-0.000 2-6333 0-5-5 0 2 2 0 5-6.833 0-0000 1-4250 1-6-7 2 1 3 0 3-5600 0-0.000 0-1000 2-0-2 0 4 0 0 1-5200 0-0000 0-0.000 3-2-5 1 2 0 1 5-8625 0-0.000 3-3-1.000 0-2-2 0 2 0 1 4-9444 0-0.000 2-2-1.000 3-4-7 0 2 0 0 0-2000 0-0.000 1-2500 0-1-1 0 0 1 0 0-2000 0-0.000 1-2500 0-1-1 0 2 1 1 2-5400 0-0.000 2-2-1.000 0-0-0 0 0 0 1 4-6.667 0-0.000 3-3-1.000

at 15/17 Virginia*
BYU
at Maryland*
DUKE*
CLEMSON*
at Miami*
BOSTON COLLEGE*
at Florida State*
GEORGIA TECH*
VIRGINIA*
at Clemson*

NC STATE*

2011-2012 NOTES

Grabbed six rebounds and scored seven points against East Tennessee State in the season opener ... Brought down five boards and put up six points against Monmouth ... Tallied seven points, seven boards and three blocks against FIU ... Scored six points against No. 5 Syracuse ... Grabbed five boards against Oklahoma State ... Scored 13 points, while going 3-for-3 from the line against St. Bonaventure ... Had six points and one steal against Norfolk State ... Neared a career high with 15 points against Campbell ... Scored eight points against North Florida ... Brought down four boards and added five points against Eastern Michigan ... Scored eight points and grabbed three rebounds at Oklahoma State ... Scored eight points and brought down seven boards at Wake Forest ... Dropped 14 points and grabbed four boards at Boston College ... Grabbed eight rebounds against No. 8 North Carolina ... Brought down five rebounds at No. 15 Virginia.

SEASON/CAREER GAME HIGHS

POINTS

Season 15 vs Campbell (12/17/11) Career 16 vs Elon (11/26/08) ACC 14, 3x, last at Boston College (1/14/12)

MINUTES PLAYED

 Season
 33 at Minnesota (11/30/11)

 Career
 39, 3x-last vs Duke (2/26/11)

 ACC
 39, 3x-last vs Duke (2/26/11)

FIELD GOALS MADE

Season 6 vs Campbell (12/17/11) Career 7 vs Elon (11/26/08), vs Maryland (2/15/11) ACC 7 vs Maryland (2/15/11)

FIELD GOAL ATTEMPTS

Season 9 at Minn. (11/30), vs Campbell (12/17) Career 13 vs VMI (12/9/09) ACC 10 vs Duke (2/26/11)

3-PT FIELD GOALS MADE

Season N/A Career N/A ACC N/A

3-PT FIELD GOAL ATTEMPTS

Season N/A Career 1 vs Oklahoma State (11/26/10) ACC N/A

FREE THROWS MADE

 Season
 4 at Oklahoma State (12/31/11)

 Career
 7 vs Georgia Tech (2/13/11)

 ACC
 7 vs Georgia Tech (2/13/11)

FREE THROW ATTEMPTS

 Season
 6 vs Monmouth (11/14/11)

 Career
 11 vs Georgia Tech (2/13/11)

 ACC
 11 vs Georgia Tech (2/13/11)

REBOUNDS

 Season
 8 vs North Carolina(1/19/12)

 Career
 13 at NC State (2/2/11)

 ACC
 13 at NC State (2/2/11)

ASSISTS

 Season
 3 vs ETSU (11/12/11)

 Career
 3, 3x, last vs ETSU (11/12/11)

 ACC
 3 vs Maryland (2/15/11)

BLOCKS

Season 3 vs FIU (11/15/11) Career 4 at NC State (2/10/10), at UVa (2/19/11) ACC 4 at NC State (2/10/10), at UVa (2/19/11)

STEALS

 Season
 1, 8x, last vs Oklahoma State (12/31/11)

 Career
 3 vs UNCG (11/21/10)

 ACC
 2 vs Miami (3/12/10)



CAREER STATISTICS GP-GS Min-Avg. FGM-FGA-Pct. 3FG-FGA-Pct. FTM-FTA-Pct. Off.-Def. Reb-Avg. A-TO Blk Stl TP-Avg. Year 08-09 33-10 393-11.9 40-74-.541 0-0-.00021-39-.538 29-38 67-2.0 5-18 8 2 101-3.1 35-65-.538 144-4.2 09-10 34-33 790-23.2 72-151-.477 0-0-.000 77-67 13-30 26 8 179-5.3 10-11 34-34 1072-31.5 100-175-.571 0-1-.000 52-112-.464 57-115 172-5.1 29-46 41 8 252-7.4 19-19 0-0-.000 10-25 13 8 124-6.5 11-12 415-218 49-94-521 26-43-605 21-52 73-38 Career 120-96 2670-22.3 261-494-.528 0-1-.000 134-259-.517 184-272 456-3.8 57-119 88 26 656-5.5

^{*-} ACC games; # - NIT Season Tip-Off (Blacksburg, Va.).; ^- NIT Season Tip-Off (New York, N.Y.);)% - Big 10/ACC Challenge

DORENZO HUDSON

#5



R-SENIOR • GUARD • 6-5 • 220 CHARLOTTE, N.C. • HARGRAVE MIL. ACAD.

		S	EASON	STATIS	ncs						
Opponent	Min	FG-A-%	3FG-A-%	FT-A-%	O-D-T	Α	ТО	Blk	Stl	Pts	
EAST TENNENSSEE ST.	37	3-7429	1-3333	2-3667	0-2-2	1	4	0	1	9	
MONMOUTH#	24	7-10700	0-2000	4-6666	0-4-4	3	0	0	2	18	
FIU#	34	8-13615	3-5600	12-12-1.000	1-4-5	2	3	0	0	31	
vs. 5 Syracuse^	38	3-7429	1-3333	6-6-1.000	1-1-2	2	3	0	1	13	
vs. Oklahoma State^	35	2-13154	0-4000	3-4750	1-2-3	1	3	0	1	7	
ST. BONAVENTURE	35	3-10300	1-3333	1-2500	0-3-3	1	1	0	1	8	
at Minnesota%	25	0-4000	0-1000	0-0000	3-0-3	1	1	0	1	0	
KANSAS STATE	25	3-9333	1-5200	0-0000	1-3-4	0	1	0	0	7	
at Rhode Island	22	2-6333	0-2000	4-4-1.000	1-2-3	4	1	0	0	8	
NORFOLK STATE	33	3-10300	0-2000	1-2500	1-1-2	1	1	0	0	7	
CAMPBELL	26	5-11455	2-4500	3-4750	0-1-1	3	4	0	1	15	
NORTH FLORIDA	27	6-10600	1-4250	3-3-1.000	2-1-3	1	1	0	0	16	
EASTERN MICHIGAN	22	3-9333	0-3000	2-2-1.000	0-2-2	3	2	0	2	8	
at Oklahoma State	34	5-10500	2-4500	6-6-1.000	2-3-5	0	1	0	0	18	
at Wake Forest*	33	4-13308	0-5000	0-0000	1-1-2	3	2	1	1	8	
FLORIDA STATE*	29	2-10200	0-2000	4-41.000	1-4-5	1	1	0	1	8	
at Boston College*	34	4-9444	0-1000	5-6833	1-2-3	2	7	0	0	13	
8/8 NORTH CAROLINA*	24	5-9555	4-6667	2-2-1.000	1-0-1	0	0	0	1	16	
at 15/17 Virginia*	27	5-7714	1-1-1.000	1-2500	0-1-1	0	2	0	1	12	
RYLI											

at 15/17 Virginia*
BYU
at Maryland*
DUKE*
CLEMSON*
at Miami*
BOSTON COLLEGE*
at Florida State*
GEORGIA TECH*
VIRGINIA*
at Duke*
at Clemson*

NC STATE*

2011-2012 NOTES

Put up nine points and grabbed two rebounds in the season opener against East Tennessee State ... Put up 18 points and grabbed four rebounds againt Monmouth ... Dropped 31 points, going 12-for-12 from the line against FIU ... Scored 13 points against No. 5 Syracuse ... Scored seven points against Oklahoma State ... Tallied eight points and three rebounds against St. Bonaventure ... Scored seven points and grabbed four rebounds against Kansas State ... Tallied eight points and four assists at Rhode Island ... Scored seven points and added two rebounds against Norfolk State ... Put up 15 points to go along with three assists against Campbell ... Scored 16 points, also adding three rebounds against North Florida ... Scored eight points, adding three assists and two steals against Eastern Michigan ... Buried 18 points and brought down five rebounds at Oklahoma State ... Tallied eight points and three assists at Wake Forest ... Scored eight points and grabbed five rebounds against Florida State ... Tallied 13 points at Boston College ... Rallied for 16 points in the first half after coming off the bench against No. 8 North Carolina ... Scored 12 points, including the game-winning three at No. 15 Virginia.

SEASON/CAREER GAME HIGHS

POINTS	
Season	31 vs FIU (11/15/11)
Career	41 vs Seton Hall (1/2/10)
ACC	23 at NC State (2/10/10)

MINUTES PLAYED

 Season
 38 vs. Syracuse (11/24/11)

 Career
 45 vs Maryland (2/27/10)

 ACC
 45 vs Maryland (2/27/10)

FIELD GOALS MADE

 Season
 8 vs FIU (11/15/11)

 Career
 12 vs UConn (3/22/10)

 ACC
 9 at NC State (2/10/10)

FIELD GOAL ATTEMPTS

Season 13, 3x, last at Wake Forest (1/7/12) Career 22 vs Seton Hall (1/2), at UNC (1/10/10) ACC 22 at North Carolina (1/10/10)

3-PT FIELD GOALS MADE

 Season
 4 vs North Carolina (1/19/12)

 Career
 4 at Miami (1/31/10), vs UNC (1/19/12)

 ACC
 4 at Miami (1/31/10), vs UNC (1/19/12)

3-PT FIELD GOAL ATTEMPTS

 Season
 6 vs North Carolina (1/19/12)

 Career
 8 at Miami (1/31/10)

 ACC
 8 at Miami (1/31/10)

FREE THROWS MADE

 Season
 12 vs FIU (11/15/11)

 Career
 20 vs Seton Hall (1/2/10)

 ACC
 9 vs Wake Forest (2/16/10)

FREE THROW ATTEMPTS

 Season
 12 vs FIU (11/15/11)

 Career
 21 vs Seton Hall (1/2/10)

 ACC
 12 vs Wake Forest (2/16/10)

REBOUNDS

 Season
 5, 3x, last vs Florida State (1/10/12)

 Career
 7, 3x, last vs UConn (3/22/10)

 ACC
 7 vs Wake Forest (2/16/10)

ASSISTS

 Season
 4 at Rhode Island (12/7/11)

 Career
 6 vs Brown (11/15/09)

 ACC
 4 vs NC State (3/3/10)

BLOCKS

 Season
 1 at Wake Forest (1/7/12)

 Career
 2 vs UMBC (12/22/09)

 ACC
 1, 4x, last at Wake Forest (1/7/12)

STEALS

Season 2 vs Monmouth (11/14), vs EMU (12/22/11) Career 3 vs Hofstra (12/28/07) ACC 2, 3x, last at BC (2/24/10)



Year	GP-GS	Min-Avg.	FGM-FGA-Pct.	3FG-FGA-Pct.	FTM-FTA-Pct.	OffDef.	Reb-Avg.	A-TO	Blk	Stl	TP-Avg.
07-08	26-2	321-12.3	37-104356	10-47213	6-11545	14-23	37-1.4	12-22	2	9	90-3.5
08-09	34-24	702-20.6	55-152362	23-69333	24-30800	15-48	63-1.9	38-36	4	19	157-4.6
09-10	33-33	1155-35.0	174-398437	35-120292	117-155755	33-81	114-3.5	63-57	8	25	500-15.2
10-11	9-8	289-32.1	35-82427	4-18222	20-28714	10-18	28-3.1	13-24	0	8	94-10.4
11-12	19-17	564-26.7	73-177412	17-60283	59-68868	17-37	54-2.8	31-39	2	14	222-11.7
Career	121-84	3031-25.0	374-913410	89-314283	226-292774	89-207	296-2.4	157-178	16	75	1063-8.8

^{*-} ACC games; # - NIT Season Tip-Off (Blacksburg, Va.).; ^- NIT Season Tip-Off (New York, N.Y.); % - Big 10/ACC Challenge

ERICK GREEN

JUNIOR • GUARD • 6-4 • 185 WINCHESTER, VA. • PAUL VI #11



SEASON STATISTICS

Opponent	Min	FG-A-%	3FG-A-%	FT-A-%	O-D-T	Α	то	Blk	Stl	Pts
EAST TENNENSSEE ST.		Did Not Play								
MONMOUTH#	23	3-6500	2-2-1.000	3-3-1.000	0-2-2	5	2	1	1	11
FIU#	25	5-7714	2-3666	0-0000	2-0-2	0	2	0	0	12
vs. 5 Syracuse^	36	5-10500	4-7571	0-0000	0-5-5	2	1	0	3	14
vs. Oklahoma State^	39	6-12500	1-1-1.000	5-7714	0-1-1	1	2	0	1	18
ST. BONAVENTURE	33	5-11455	2-5400	7-8875	0-3-3	4	2	0	2	19
at Minnesota%	38	9-18500	4-8500	3-3-1.000	1-3-4	4	0	1	1	25
KANSAS STATE	36	4-17235	0-3000	6-8167	3-4-7	3	3	0	1	14
at Rhode Island	33	10-14714	2-5400	2-3667	1-1-2	1	1	0	3	24
NORFOLK STATE	36	4-10400	1-1-1.000	3-3-1.000	0-4-4	1	1	0	3	12
CAMPBELL	29	3-4750	0-1000	6-6-1.000	1-1-2	6	1	0	2	12
NORTH FLORIDA	34	5-8625	0-1000	2-2-1.000	0-1-1	8	2	0	2	12
EASTERN MICHIGAN	23	4-6667	0-2000	4-5800	0-3-3	4	3	0	0	12
at Oklahoma State	37	6-17353	1-5200	3-3-1.000	2-5-7	3	4	0	1	16
at Wake Forest*	37	9-18500	1-4250	0-0000	1-6-7	6	3	1	2	19
FLORIDA STATE*	36	5-14357	1-4250	10-10-1.000	0-2-2	0	0	0	0	21
at Boston College*		Did Not Play	-							
8/8 NORTH CAROLINA*	34	7-14500	3-8375	0-0000	1-2-3	5	1	0	3	17
at 15/17 Virginia*	35	5-11455	2-4500	3-5600	0-2-2	2	0	1	2	15
BYU										

*- ACC games; # - NIT Season Tip-Off (Blacksburg, Va.).; ^- NIT Season Tip-Off (New York, N.Y.) % - Big 10/ACC Challenge

at Maryland*

BOSTON COLLEGE* at Florida State*

GEORGIA TECH*

CLEMSON* at Miami*

at Duke*

at Clemson³

NC STATE*

DUKE*

2011-2012 NOTES

Missed season opener due to an Achilles strain ... Has scored 11-plus points in every games this season ... Scored 11 points and had five assists in 2011-12 debut ... Scored 12 points and added two rebounds against FIU ... Tallied 14 points and grabbed five rebounds against No. 5 Syracuse ... Tallied 18 points against Oklahoma State ... Went 7-of-8 from the line enroute to a 19-point performance against St. Bonaventure ... Set a new career high with 25 points at Minnesota ... Put up 14 points while grabbing a career-best seven boards versus Kansas State ... Dropped a near career-high 24 points off the bench at Rhode Island ... Scored 12 points, adding four boards and three steals against Norfolk State ... Went 6-for-6 from the free throw line en route to a 12-point and six assists effort against Campbell ... Matched his career high with eight assists, while also adding 12 points against North Florida ... Scored 12 points for the fourthstraight game, also contributing four assists ... Dropped 16 points and brought down seven rebounds at Oklahoma State ... Led the team with 19 points, seven boards and six assists in the ACC opener at Wake Forest ... Went 10-for-10 from the line en-route to a 21-point performance against Florida State ... Missed game at Boston College due to a knee injury ... Led the team with 17 points, while adding five assists against No. 8 North Carolina ... Paced the squad with 15 points at No. 15 Virginia.

SEASON/CAREER GAME HIGHS

POINTS

 Season
 25 at Minnesota (11/30/11)

 Career
 25 at Minnesota (11/30/11)

 ACC
 24 at Maryland (1/20/10)

MINUTES PLAYED

Season 39 vs Oklahoma State (11/25/11) Career 42 vs SBU (12/23/10), vs WSU (3/20/11) ACC 40 vs Boston College (3/1/11)

FIELD GOALS MADE

Season 10 at Rhode Island (12/7/11) Career 12 at Maryland (1/20/10) ACC 12 at Maryland (1/20/10)

FIELD GOAL ATTEMPTS

Season 18 at Minn. (11/30/11), at WF (1/7/12) Career 18 at Minn. (11/30/11), at WF (1/7/12) ACC 18 at Wake Forest (1/7/12)

3-PT FIELD GOALS MADE

Season 4 vs #5 Syracuse (11/23), at Minn. (11/30) Career 4 vs #5 Syracuse (11/23), at Minn. (11/30) ACC 3 vs Georgia Tech (2/13/11)

3-PT FIELD GOAL ATTEMPTS

Season 8 at Minn. (11/30/11), vs UNC (1/19/12) Career 8 at Minn. (11/30/11). vs UNC (1/19/12) ACC 6, 3x last vs Duke (3/12/11)

FREE THROWS MADE

Season 10 vs Florida State (1/10/12) Career 10 vs Florida State (1/10/12) ACC 10 vs Florida State (1/10/12)

FREE THROW ATTEMPTS

 Season
 10 vs Florida State (1/10/12)

 Career
 10 vs Florida State (1/10/12)

 ACC
 10 vs Florida State (1/10/12)

REBOUNDS

Season 7, 3x, last at Wake Forest (1/7/12)
Career 7, 3x, last at Wake Forest (1/7/12)
ACC 7 at Wake Forest (1/7/12)

ASSISTS

Season 8 vs North Florida (12/19/11) Career 8, Twice, last vs North Florida (12/19/11) ACC 6, 3x, last at Wake Forest (1/7/12)

BLOCKS

Season 1, 4x, last at Virginia (1/22/12) Career 2 vs VMI (12/9/09), at NC State (2/2/11) ACC 2 at NC State (2/2/11)

STEALS

Season 3, 4x last vs UNC (1/19/12) Career 5 vs UNCG (11/21/10), vs SBU (12/23/10) ACC 4, 3x-last at Clemson (3/5/11)



CAREER STATISTICS Year **GP-GS** Min-Avg. FGM-FGA-Pct. 3FG-FGA-Pct. FTM-FTA-Pct. Off.-Def. Reb-Avg. A-TO Stl TP-Avg. 09 - 1034-1 427-12.6 29-99-.293 11-40-.275 19-28-.679 7-24 31-0.9 31-25 7 17 88-2.6 9 10-11 32-26 988-30.9 132-319-.414 26-105-.248 80-103-.777 19-54 73-2.3 86-38 56 370-11.6 17-16 564-33.2 95-197-.482 26-64-.406 57-66-.864 12-45 57-3.4 55-28 4 27 273-16.1 11-12 172-91 **Career 83-43** 1979-23.8 256-615-.416 63-209-.301 156-197-.792 38-123 161-1.9 20 100 731-8.8

CADARIAN RAINES

R-Sophomore • Forward • 6-9 • 238 Petersburg, Va. • Petersburg #4



SEASON STATISTICS

Opponent	Min	FG-A-%	3FG-A-%	FT-A-%	O-D-T	Α	то	Blk	Stl	Pts
EAST TENNENSSEE ST.	14	0-2000	0-0000	0-0000	0-2-2	0	0	1	0	0
MONMOUTH#	14	2-4500	0-0000	1-5200	3-3-6	2	0	2	2	6
FIU#	13	1-3333	0-0000	0-0000	0-1-1	1	1	0	0	2
vs. 5 Syracuse^	16	1-2500	0-0000	1-1-1.000	1-0-1	0	0	0	1	3
vs. Oklahoma State ^	12	1-3333	0-0000	1-2500	4-5-9	1	0	3	1	3
ST. BONAVENTURE	8	2-2-1.000	0-0000	2-2-1.000	0-4-4	0	1	1	0	6
at Minnesota%	7	0-1000	0-0000	0-0000	1-0-1	0	1	0	1	0
KANSAS STATE	15	3-6500	0-0000	0-0000	3-2-5	0	2	2	1	6
at Rhode Island	25	6-8750	0-0000	0-0000	1-3-4	1	1	0	3	12
NORFOLK STATE	23	5-7714	0-0000	0-1000	6-1-7	2	1	1	0	10
CAMPBELL	17	2-4500	0-0000	1-2500	1-2-3	1	1	0	1	5
NORTH FLORIDA	18	2-6333	0-0000	0-2000	4-7-11	0	1	3	0	4
EASTERN MICHIGAN	16	3-4750	0-0000	4-4-1.000	2-2-4	1	1	0	0	10
at Oklahoma State	18	2-4500	0-0000	0-0000	2-2-4	0	4	1	0	4
at Wake Forest*	12	0-2000	0-0000	0-0000	1-1-2	0	0	1	1	0
FLORIDA STATE*	18	2-4500	0-0000	0-0000	4-0-4	0	1	1	0	4
at Boston College*	12	3-5600	0-0000	1-3333	2-0-2	0	0	0	1	7
8/8 NORTH CAROLINA*	15	1-2500	0-0000	0-0000	1-1-2	0	0	2	0	2
at 15/17 Virginia*	9	1-4250	0-0000	0-0000	1-1-2	0	0	0	0	2
BYU										

at 15/17 Virginia*
BYU
at Maryland*
DUKE*
CLEMSON*
at Miami*
BOSTON COLLEGE*
at Florida State*
GEORGIA TECH*
VIRGINIA*
at Duke*
at Clemson*

NC STATE*

2011-2012 NOTES

Saw 14 minutes of action in the season opener against East Tennessee State ... Tallied six points and six rebounds against Monmouth ... Scored three points against No. 5 Syracuse ... Brought down a career-high nine rebounds and added a season-best three blocks against Oklahoma State ... Didn't miss a shot as he scored six points and grabbed four rebounds in eight minutes of play against St. Bonaventure ... Matched his then-season best for the third time with six points against Kansas State, also adding five boards ... Scored a career-high 12 points, while adding a career-best three steals on defense at Rhode Island ... Scored 10 points and grabbed seven rebounds against Norfolk State ... Tallied five points and three rebounds against Campbell ... Brought down a career-best 11 rebounds while adding three blocks and four points against North Florida ... Was a perfect 4-for-4 from the free throw line en-route to a 10-point, four-rebound performance against Eastern Michigan ... Grabbed four boards and scored four points at Oklahoma State ... Scored four points and brought down four rebounds against Florida State ... Scored seven points at Boston College.

SEASON/CAREER GAME HIGHS

POINTS

 Season
 12 at Rhode Island (12/7/11)

 Career
 12 at Rhode Island (12/7/11)

 ACC
 7 at Boston College (1/14/12)

MINUTES PLAYED

 Season
 25 at Rhode Island (12/7/11)

 Career
 25 at Rhode Island (12/7/11)

 ACC
 20 vs Wake Forest (2/16/10)

FIELD GOALS MADE

Season 6 at Rhode Island (12/7/11)
Career 6 at Rhode Island (12/7/11)
ACC 3 at Boston College (1/14/12)

FIELD GOAL ATTEMPTS

 Season
 8 at Rhode Island (12/7/11)

 Career
 9 vs UMBC (12/22/09)

 ACC
 5 at Boston College (1/14/12)

3-PT FIELD GOALS MADE

Season N/A Career N/A ACC N/A

3-PT FIELD GOAL ATTEMPTS

Season N/A Career N/A ACC N/A

FREE THROWS MADE

 Season
 4 vs Eastern Michigan (12/22/11)

 Career
 4 vs Eastern Michigan (12/22/11)

 ACC
 2 vs Wake Forest (2/16/10)

FREE THROW ATTEMPTS

 Season
 5 vs Monmouth (11/14/11)

 Career
 5, Twice, last vs. Monmouth (11/14/11)

 ACC
 4 vs Wake Forest (2/16/10)

REBOUNDS

 Season
 11 vs North Florida (12/19/11)

 Career
 11 vs North Florida (12.19/11)

 ACC
 4 vs WF (2/16/10), vs FSU (1/10/12)

ASSISTS

Season 2 vs Monmouth (11/14), Norfolk St. (12/11) Career 2 vs Monmouth (11/14), Norfolk St. (12/11) ACC 1 at NC State (2/10/10)

BLOCKS

Season 3 vs OSU (11/25), vs N. Florida (12/19) Career 5 vs UMBC (12/22/09) ACC 1, 8x, last vs Florida State (1/10/12)

STEALS

 Season
 3 at Rhode Island (12/7/11)

 Career
 3 at Rhode Island (12/7/11)

 ACC
 1, 5x, last at Boston College (1/14/12)



	CAREER STATISTICS												
Year	GP-GS	Min-Avg.	FGM-FGA-Pct.	3FG-FGA-Pct.	FTM-FTA-Pct.	OffDef.	Reb-Avg.	A-TO	Blk	Stl	TP-Avg.		
09-10	21-0	165-7.9	12-34353	0-0000	7-14500	20-17	37-1.8	3-6	16	4	31-1.5		
10-11	4-0	21-5.3	1-4250	0-0000	0-0000	1-1	2-0.5	0-0	1	0	2-0.5		
11-12	19-0	282-14.8	37-73507	0-0000	11-22500	37-37	74-3.9	9-15	18	15	85-4.5		
Career	44-0	468-10.6	50-111450	0-0000	18-36500	58-55	113-2.6	12-21	35	19	118-2.7		

^{*-} ACC games; # - NIT Season Tip-Off (Blacksburg, Va.).; ^- NIT Season Tip-Off (New York, N.Y.); % - Big 10/ACC Challenge

JARELL EDDIE

SOPHOMORE • FORWARD • 6-7 • 209 CHARLOTTE, N.C. • THE CANNON SCHOOL #31



SEASON STATISTICS

Opponent	Min	FG-A-%	3FG-A-%	FT-A-%	O-D-T	Α	то	Blk	Stl	Pts
EAST TENNENSSEE ST.	20	3-7429	1-3333	1-1-1.000	0-2-2	1	1	1	0	8
MONMOUTH#	18	4-4-1.000	3-3-1.000	2-2-1.000	0-3-3	2	1	0	1	13
FIU#	20	0-3000	0-1000	0-0000	0-5-5	2	2	0	1	0
vs. 5 Syracuse^	35	6-14429	2-6333	3-4750	0-4-4	5	0	2	0	17
vs. Okĺahoma State^	17	0-4000	0-3000	4-4-1.000	1-6-7	1	1	0	0	4
ST. BONAVENTURE	30	3-5600	2-3666	3-4750	0-4-4	1	1	1	2	11
at Minnesota%	34	1-5200	0-2000	2-2-1.000	2-1-3	0	3	0	0	4
KANSAS STATE	27	1-5200	0-0000	2-2-1.00	0-5-5	0	2	0	0	4
at Rhode Island	23	5-6833	3-3-1.000	2-2-1.000	1-5-6	2	0	1	1	15
NORFOLK STATE	33	6-9667	5-6833	7-7-1.000	0-7-7	1	2	0	1	24
CAMPBELL	26	5-7714	1-2500	0-0000	0-8-8	1	0	0	1	11
NORTH FLORIDA	19	3-6500	2-4500	0-0000	0-4-4	0	1	1	0	8
EASTERN MICHIGAN	24	2-3667	1-2500	1-2500	1-6-7	1	1	0	1	6
at Oklahoma State	25	4-9444	1-2500	0-0000	1-6-7	0	0	0	0	9
at Wake Forest*	18	4-7571	4-6667	0-0000	1-2-3	0	4	1	0	12
FLORIDA STATE*	29	2-7286	0-2000	4-5800	0-3-3	1	1	1	0	8
at Boston College*	34	2-8200	2-6333	2-2-1.000	2-2-4	0	4	0	2	8
8/8 NORTH CAROLINA*	36	5-12417	4-7571	1-2500	1-5-6	2	1	0	0	15
at 15/17 Virginia*	37	3-8375	2-5400	0-0000	1-9-10	2	3	0	0	8
BYU										

at 15/17 Virginia* BYU at Maryland* DUKE* CLEMSON* at Miami* BOSTON COLLEGE* at Florida State* GEORGIA TECH* VIRGINIA* at Duke* at Clemson*

NC STATE

2011-2012 NOTES

Scored eight points in first career start against East Tennessee State ... Didn't miss a shot as he dropped 13 points and went 3-for-3 from three-point range against Monmouth ... Grabbed five rebounds and also had two assists against FIU ... Tallied 17 points and dished out a career-best five assists against No. 5 Syracuse ... Brought down seven boards against Oklahoma State ... Scored 11 points and grabbed four boards against St. Bonaventure ... Brought down five rebounds against Kansas State ... Missed just one shot and went 3-for-3 from 3-point range, while adding six boards at Rhode Island ... Scored a career-high 24 points, while also adding seven rebounds against Norfolk State ... Put up 11 points and eight rebounds against Campbell ... Tallied eight points and four rebounds against North Florida ... Brought down seven boards and scored six points against Eastern Michigan ... Scored nine points and grabbed seven boards at Oklahoma State ... Scored 12 points in the ACC opener at Wake Forest ... Scored eight points against Florida State ... Went for eight points and four rebounds at Boston College ... Went for 15 points and six rebounds against No. 8 North Carolina ... Grabbed a career-high 10 boards, while adding eight points at No. 15 Virginia.

SEASON/CAREER GAME HIGHS

POINTS

 Season
 24 vs Norfolk State (12/11/11)

 Career
 24 vs Norfolk State (12/11/11)

 ACC
 17 at Wake Forest (2/22/11)

MINUTES PLAYED

 Season
 37 at Virginia (1/22/12)

 Career
 37 at Virginia (1/22/12)

 ACC
 37 at Virginia (1/22/12)

FIELD GOALS MADE

Season 6 vs Syracuse (11/23), NSU (12/11) Career 6, 3x, last vs Norfolk State (12/11/11) ACC 6 at Wake Forest (2/22/11)

FIELD GOAL ATTEMPTS

 Season
 14 vs Syracuse (11/23/11)

 Career
 14 vs Syracuse (11/23/11)

 ACC
 12 vs North Carolina (1/19/12)

3-PT FIELD GOALS MADE

 Season
 5 vs Norfolk State (12/11/11)

 Career
 5 vs Norfolk State (12/11/11)

 ACC
 4 at WF (1/7/12), vs UNC (1/19/12)

3-PT FIELD GOAL ATTEMPTS

Season 7 vs North Carolina (1/19/12) Career 7 vs North Carolina (1/19/12) ACC 7 vs North Carolina (1/19/12)

FREE THROWS MADE

 Season
 7 vs Norfolk State (12/11/11)

 Career
 7 vs Norfolk State (12/11/11)

 ACC
 4 vs Wake Forest (1/15/11)

FREE THROW ATTEMPTS

 Season
 7 vs Norfolk State (12/11/11)

 Career
 7 vs Norfolk State (12/11/11)

 ACC
 6 vs Wake Forest (1/15/11)

REBOUNDS

 Season
 10 at Virginia (1/22/12)

 Career
 10 at Virginia (1/22/12)

 ACC
 10 at Virginia (1/22/12)

ASSISTS

 Season
 5 vs Syracuse (11/23/11)

 Career
 5 vs Syracuse (11/23/11)

 ACC
 2, 3x, last at Virginia (1/22/12)

BLOCKS

 Season
 2 vs Syracuse (11/23/11)

 Career
 3 at Kansas State (11/16/10)

 ACC
 1, 4x, last at Wake Forest (1/7/12)

STEALS

Season 2 vs SBU (11/27/11), at BC (1/14/12) Career 2 vs SBU (11/27/11), at BC (1/14/12) ACC 2 at Boston College (1/14/12)




Year	GP-GS	Min-Avg.	FGM-FGA-Pct.	3FG-FGA-Pct.	FTM-FTA-Pct.	OffDef.	Reb-Avg.	A-TO	Blk	Stl	TP-Avg.
10-11	27-0	295-10.9	25-68368	7-32819	22-32688	18-41	59-2.2	13-17	9	4	79-2.9
11-12	19-19	505-26.6	59-129457	33-66500	34-39872	11-87	98-5.2	22-28	8	10	185-9.7
Career	46-19	800-17.4	84-197426	40-98408	56-71789	29-128	157-3.4	35-45	17	14	264-5.7

^{*-} ACC games; # - NIT Season Tip-Off (Blacksburg, Va.).; ^- NIT Season Tip-Off (New York, N.Y.); % - Big 10/ACC Challenge

ROBERT BROWN

Freshman • Guard • 6-5 • 190 Clermont, Fla. • Hargrave Mil. Acad. #1



SEASON STATISTICS

Opponent	Min	FG-A-%	3FG-A-%	FT-A-%	O-D-T	Α	TO	Blk	Stl	Pts	
EAST TENNENSSEE ST.	26	3-7429	3-7429	3-4750	0-3-3	0	0	1	1	12	
MONMOUTH#	30	5-11454	3-6500	6-6-1.000	0-1-1	3	3	0	1	19	
FIU#	21	1-6167	0-4000	0-0000	0-2-2	3	3	1	0	2	
vs. 5 Syracuse^	17	1-4250	1-2500	0-0000	0-1-1	3	2	0	0	3	
vs. Oklahoma State^	24	3-7429	1-3333	1-4250	0-1-1	1	1	0	2	8	
ST. BONAVENTURE	14	1-2500	1-1-1.000	2-2-1.000	1-1-2	4	1	1	0	5	
at Minnesota%	25	5-10500	3-3-1.000	0-0000	0-1-1	3	2	0	2	13	
KANSAS STATE	31	6-17353	2-10200	1-2500	1-2-3	1	1	1	2	15	
at Rhode Island	19	1-5200	0-3000	0-0000	0-1-1	3	1	0	1	2	
NORFOLK STATE	14	1-5200	1-4250	2-2-1.000	1-4-5	1	0	1	0	5	
CAMPBELL	16	1-3333	0-1000	3-4750	0-1-1	3	0	1	0	5	
NORTH FLORIDA	22	6-10600	2-4500	0-0000	1-2-3	1	1	0	2	14	
EASTERN MICHIGAN	17	3-6500	3-6500	0-0000	0-0-0	0	0	0	0	9	
at Oklahoma State	19	4-9444	0-3000	0-1000	1-3-4	1	1	0	0	8	
at Wake Forest*	23	2-6333	1-5200	1-2500	0-0-0	1	0	0	1	6	
FLORIDA STATE*	14	0-3000	0-2000	0-0000	1-0-1	0	4	0	1	0	
at Boston College*	19	2-5400	2-3667	1-2500	0-0-0	0	2	0	1	7	
8/8 NORTH CAROLINA*	32	5-15333	2-7286	0-0000	1-0-1	3	2	0	1	12	
at 15/17 Virginia*	33	2-7286	0-3000	0-0000	0-1-1	5	3	1	2	4	
BYU											

at Maryland* DUKE* CLEMSON* at Miami* BOSTON COLLEGE* at Florida State* GEORGIA TECH* VIRGINIA* at Duke* at Clemson*

NC STATE*

2011-2012 NOTES

Scored 12 points off the bench in debut against East Tennessee State ... Went 6-for-6 from the free throw line and led the team with 19 points off the bench ... Dished out three assists against FIU ... Contributed eight points and two steals against Oklahoma State ... Tallied five points, and four assists against St. Bonaventure ... Went 3-for-3 from 3-point range to score 13 points, while adding three assists at Minnesota ... Scored 15 points and grabbed three rebounds against Kansas State ... Tallied five points and five rebounds against Norfolk State ... Posted five points and three assists against Campbell ... Droped 14 points and added three rebounds against North Florida ... Scored nine points against Eastern MIchigan ... Scored eight points and grabbed four rebounds at Oklahoma State ... Scored six points at Wake Forest ... Scored seven points at Boston College ... Put up 12 points in first career start against No. 8 North Carolina ... Dished out five assists and added four points at No. 15 Virginia.

SEASON/CAREER GAME HIGHS

 POINTS

 Season
 19 vs Monmouth (11/14/11)

 Career
 19 vs Monmouth (11/14/11)

 ACC
 12 vs North Carolina (1/19/12)

MINUTES PLAYED

 Season
 33 at Virginia (1/22/12)

 Career
 33 at Virginia (1/22/12)

 ACC
 33 at Virginia (1/22/12)

FIELD GOALS MADE

Season 6 vs K-State (12/4), vs N. Florida (12/19) Career 6 vs K-State (12/4), vs N. Florida (12/19) ACC 5 vs North Carolina (1/19/12)

FIELD GOAL ATTEMPTS

 Season
 17 vs Kansas State (12/4/11)

 Career
 17 vs Kansas State (12/4/11)

 ACC
 15 vs North Carolina (1/19/12)

3-PT FIELD GOALS MADE

Season 3, 4x, last vs Eastern Michigan (12/22/11) Career 3, 4x, last vs Eastern Michigan (12/22/11) ACC 2 at BC (1/14/12), vs UNC (1/19/12)

3-PT FIELD GOAL ATTEMPTS

 Season
 10 vs Kansas State (12/4/11)

 Career
 10 vs Kansas State (12/4/11)

 ACC
 7 vs North Carolina (1/19/12)

FREE THROWS MADE

Season 6 vs Monmouth (11/14/11) Career 6 vs Monmouth (11/14/11) ACC 1 at WF (1/7/12), at BC (1/14/12)

FREE THROW ATTEMPTS

 Season
 6 vs Monmouth (11/14/11)

 Career
 6 vs Monmouth (11/14/11)

 ACC
 2 at WF (1/7/12), at BC (1/14/12)

REBOUNDS

Season 5 vs Norfolk State (12/11/11) Career 5 vs Norfolk State (12/11/11) ACC 1 vs FSU (1/10/12), vs UNC (1/19/12)

ASSISTS

 Season
 5 at Virginia (1/22/12)

 Career
 5 at Virginia (1/22/12)

 ACC
 5 at Virginia (1/22/12)

BLOCKS

 Season
 1, 7x, lastat Virginia (1/22/12)

 Career
 1, 7x, lastat Virginia (1/22/12)

 ACC
 1 at Virginia (1/22/12)

STEALS

 Season
 2, 5x, last at Virginia (1/22/12)

 Career
 2, 5x, lastat Virginia (1/22/12)

 ACC
 2 at Virginia (1/22/12)



Year	GP-GS	Min-Avg.	FGM-FGA-Pct.	3FG-FGA-Pct.	FTM-FTA-Pct.	OffDef.	Reb-Avg.	A-TO	Blk	Stl	TP-Avg.
			52-138377								

^{*-} ACC games; # - NIT Season Tip-Off (Blacksburg, Va.).; ^- NIT Season Tip-Off (New York, N.Y.); % - Big 10/ACC Challenge

DORIAN FINNEY-SMITH

FRESHMAN • FORWARD • 6-8 • 192 PORTSMOUTH, VA. • I.C. NORCOM #15



SEASON STATISTICS

Opponent	Min	FG-A-%	3FG-A-%	FT-A-%	O-D-T	Α	то	Blk	Stl	Pts
EAST TENNENSSEE ST.	36	2-7286	0-2000	6-8750	4-12-16	5	2	4	0	10
MONMOUTH#	22	0-2000	0-0000	1-4250	2-5-7	3	3	0	0	1
FIU#	34	5-10500	2-4500	2-2-1.000	3-7-10	5	1	0	2	14
vs. 5 Syracuse^	28	1-3333	0-1000	0-0000	2-5-7	3	4	1	0	2
vs. Oklahoma State^	38	2-8250	2-4500	4-8500	8-6-14	1	2	0	0	10
ST. BONAVENTURE	35	4-7571	1-2500	2-4500	5-3-8	3	1	2	0	11
at Minnesota%	32	1-5200	1-3333	0-0000	1-5-6	1	1	1	1	3
KANSAS STATE	25	3-7429	0-0000	0-1000	2-5-7	1	1	0	1	6
at Rhode Island	35	4-11364	2-3667	1-2500	2-4-6	3	4	3	0	11
NORFOLK STATE	33	3-9333	0-2000	0-1000	3-2-5	2	3	1	0	6
CAMPBELL	30	2-6333	2-3667	4-6667	1-3-4	2	1	1	0	10
NORTH FLORIDA	28	3-5600	2-2-1.000	6-6-1.000	4-3-7	4	2	0	2	14
EASTERN MICHIGAN	31	1-6167	0-2000	4-6667	4-4-8	4	2	1	2	6
at Oklahoma State	28	1-5200	0-2000	0-0000	5-5-10	1	4	0	1	2
at Wake Forest*	33	0-1000	0-0000	0-0000	1-6-7	0	0	0	2	0
FLORIDA STATE*	36	4-9.444	1-2500	0-0000	2-8-10	3	3	0	1	9
at Boston College*	30	0-4000	0-2000	0-0000	0-8-8	1	1	1	1	0
8/8 NORTH CAROLINA*	12	0-5000	0-3000	2-2-1.000	1-0-1	0	2	0	1	2
at 15/17 Virginia* BYU	17	0-1000	0-0000	0-0000	0-1-1	0	2	0	0	0

BYU
at Maryland*
DUKE*
CLEMSON*
at Miami*
BOSTON COLLEGE*
at Florida State*
GEORGIA TECH*
VIRGINIA*
at Duke*
at Clemson*

NC STATE*

2011-2012 NOTES

Grabbed 16 boards and scored 10 points to become the first freshman to tally a double-double in his debut since Jeff Allen did so in 2007 ... Brought down seven boards against Monmouth ... Posted second career double-double with 14 points and 10 rebounds against FIU ... Earned third career double-double, scroing 10 points and grabbing 14 rebounds against Oklahoma State ... Put up 11 points and added eight boards and three assists against St. Bonaventure ... Grabbed six boards at Minnesota ... Tallied six points and seven rebounds against Kansas State ... Scored 11 points and added six boards at Rhode Island ... Added six points and five rebounds for the Hokies against Norfolk State ... Scored ten points and added four rebounds against Campbell ... Went 6-for-6 from the free throw line en route to a 14-point, seven-rebound performance against North Florida ... Brought down eight boards and added six points against Eastern Michigan ... Grabbed 10 rebounds at Oklahoma State ... Brought down seven rebounds in the ACC opener at Wake Forest ... Neared a double-double with 10 rebounds and nine points against Florida State ... Grabbed eight rebounds at Boston College.

SEASON/CAREER GAME HIGHS

POINTS

Season 14 vs FIU (11/15), vs N. Florida (12/19) Career 14 vs FIU (11/15), vs N. Florida (12/19) ACC 9 vs Florida State (1/10/12)

MINUTES PLAYED

 Season
 38 vs Oklahoma State (11/25/11)

 Career
 38 vs Oklahoma State (11/25/11)

 ACC
 36 vs Florida State (1/10/12)

FIELD GOALS MADE

 Season
 5 vs FIU (11/15/11)

 Career
 5 vs FIU (11/15/11)

 ACC
 4 vs Florida State (1/10/12)

FIELD GOAL ATTEMPTS

 Season
 11 at Rhode Island (12/7/11)

 Career
 11 at Rhode Island (12/7/11)

 ACC
 9 vs Florida State (1/10/12)

3-PT FIELD GOALS MADE

Season 2, 5x, last vs North Florida (12/19/11) Career 2, 5x, last vs North Florida (12/19/11) ACC 1 vs Florida State (1/10/12)

3-PT FIELD GOAL ATTEMPTS

Season 4 vs FIU (11/15), vs OSU (11/25) Career 4 vs FIU (11/15), vs OSU (11/25) ACC 3 vs North Carolina (1/19/12)

FREE THROWS MADE

Season 6 vs ETSU (11/12), vs N. Florida (12/19) Career 6 vs ETSU (11/12), vs N. Florida (12/19) ACC 2 vs North Carolina (1/19/12)

FREE THROW ATTEMPTS

 Season
 8 vs ETSU (11/12), vs OSU (11/25)

 Career
 8 vs ETSU (11/12), vs OSU (11/25)

 ACC
 2 vs North Carolina (1/19/12)

REBOUNDS

 Season
 16 vs ETSU (11/12/11)

 Career
 16 vs ETSU (11/12/11)

 ACC
 10 vs Florida State (1/10/12)

ASSISTS

 Season
 5 vs ETSU (11/12), vs FIU (11/15)

 Career
 5 vs ETSU (11/12), vs FIU (11/15)

 ACC
 3 vs Florida State (1/10/12)

BLOCKS

 Season
 4 vs ETSU (11/12/11)

 Career
 4 vs ETSU (11/12/11)

 ACC
 1 at Boston College (1/14/12)

STEALS

 Season
 2, 4x, last at Wake Forest (1/7/12)

 Career
 2, 4x, at Wake Forest (1/7/12)

 ACC
 2 at Wake Forest (1/7/12)



Year	GP-GS	Min-Avg.	FGM-FGA-Pct.	3FG-FGA-Pct.	FTM-FTA-Pct.	OffDef.	Reb-Avg.	A-TO	Blk	Stl	TP-Avg.
			36-111324								

^{*-} ACC games; # - NIT Season Tip-Off (Blacksburg, Va.).; ^- NIT Season Tip-Off (New Yrok, N.Y.); % - Big 10/ACC Challenge

C.J. BARKSDALE

Freshman • Forward • 6-8 • 232 Danville, Va. • Hargrave Mil. Acad. #42



SEASON STATISTICS

Opponent	Min	FG-A-%	3FG-A-%	FT-A-%	O-D-T	Α	TO	Blk	Stl	Pts
EAST TENNENSSEE ST.	18	2-6333	0-0000	1-4250	3-4-7	0	0	0	0	5
MONMOUTH#	20	0-1000	0-0000	0-0000	2-4-6	0	0	0	0	0
FIU#	8	1-1-1.000	0-0000	0-0000	0-0-0	0	1	1	0	2
vs. 5 Syracuse^	1	0-0000	0-0000	0-0000	1-0-1	0	1	0	0	0
vs. Oklahoma State^	9	1-1-1.000	0-0000	1-1-1.000	1-0-1	0	0	1	0	3
ST. BONAVENTURE	8	0-1000	0-0000	0-0000	0-2-2	0	0	1	0	0
at Minnesota%	3	0-0000	0-0000	0-0000	0-0-0	0	0	0	0	0
KANSAS STATE	17	1-1-1.000	0-0000	4-4-1.000	2-2-4	0	2	1	1	6
at Rhode Island	17	2-3667	0-0000	2-2-1.000	3-4-7	2	2	0	0	6
NORFOLK STATE	8	1-2500	0-0000	1-2500	2-1-3	0	0	0	0	3
CAMPBELL	15	3-3-1.000	0-0000	2-2-1.000	1-1-2	0	0	1	0	8
NORTH FLORIDA	16	3-3-1.000	0-0000	2-2-1.000	0-2-2	0	2	0	2	8
EASTERN MICHIGAN	18	3-7429	0-0000	0-0000	6-4-10	2	1	0	1	6
at Oklahoma State	12	0-1000	0-0000	2-2-1.000	1-2-3	0	0	0	0	2
at Wake Forest*	7	0-1000	0-0000	0-0000	0-1-1	0	0	0	0	0
FLORIDA STATE*	18	2-8250	0-0000	3-4750	3-0-3	1	0	0	2	7
at Boston College*	20	1-1-1.000	0-0000	4-6667	1-3-4	0	0	0	1	6
8/8 NORTH CAROLINA*	10	0-3000	0-0000	0-0000	1-0-1	1	0	0	0	0
at 15/17 Virginia*	12	1-1-1.000	0-0000	0-0000	0-2-2	0	0	0	0	2
BYU										

BOSTON COLLEGE* at Florida State* GEORGIA TECH* VIRGINIA* at Duke* at Clemson*

at Maryland*

CLEMSON*

at Miami³

NC STATE*

DUKF*

2011-2012 NOTES

Scored five points and grabbed seven boards in the season opener versus East Tennessee State ... Brought down six boards against Monmouth ... Scored three points in nine minutes of action against Oklahoma State ... Didn't miss a shot, going 4-for-4 from the free throw line to score six points, while also adding four rebounds ... Tallied three points and three rebounds against Norfolk State ... Scored eight points, never missing a shot, against Campbell ... Did not miss a shot for the second straight game, matching his season-best with eight points against North Florida ... Grabbed a career-high 10 boards and added six points against Eastern Michigan ... Grabbed thre rebounds and scored two points at Oklahoma State ... Scored seven points and brought down three rebounds against Florida State ... Scored six points and grabbed four boards at Boston College.

SEASON/CAREER GAME HIGHS

POINTS

Season 8 vs Campbell (12/17), vs N. Florida (12/19) Career 8 vs Campbell (12/17), vs N. Florida (12/19) ACC 7 vs Florida State (1/10/12)

MINUTES PLAYED

Season 20 vs Monmouth (11/14), at BC (1/14/12) Career 20 vs Monmouth (11/14), at BC (1/14/12) ACC 20 at Boston College (1/14/12)

FIELD GOALS MADE

Season 3, 3x, last vs Eastern Michigan (12/22/11) Career 3, 3x, last vs Eastern Michigan (12/22/11) ACC 2 vs Florida State (1/10/12)

FIELD GOAL ATTEMPTS

Season 8 vs Florida State (1/10/12) Career 8 vs Florida State (1/10/12) ACC 8 vs Florida State (1/10/12)

3-PT FIELD GOALS MADE

Season N/A Career N/A ACC N/A

3-PT FIELD GOAL ATTEMPTS

Season N/A Career N/A ACC N/A

FREE THROWS MADE

Season 4 vs KSU (12/4/11), at BC (1/14/12) Career 4 vs KSU (12/4/11), at BC (1/14/12) ACC 4 at Boston College (1/14/12)

FREE THROW ATTEMPTS

Season 6 at Boston College (1/14/12) Career 6 at Boston College (1/14/12) ACC 6 at Boston College (1/14/12)

REBOUNDS

Season 10 vs Eastern Michigan (12/22/11) Career 10 vs Eastern Michigan (12/22/11) ACC 4 at Boston College (1/14/12)

ASSISTS

Season 2 at URI (12/7), vs EMU (12/22) Career 2 at URI (12/7), vs EMU (12/22) ACC 1 vs FSU (1/10/12), vs UNC (1/19/12)

BLOCKS

Season 1, 5x, last vs Campbell (12/17/11)
Career 1, 5x, last vs Campbell (12/17/11)
ACC N/A

STEALS

Season 2 vs N. Florida (12/19/11), FSU (1/10/12) Career 2 vs N. Florida (12/19/11), FSU (1/10/12) ACC 2 vs Florida State (1/10/12)



Year	GP-GS	Min-Avg.	FGM-FGA-Pct.	3FG-FGA-Pct.	FTM-FTA-Pct.	OffDef.	Reb-Avg.	A-TO	Blk	Stl	TP-Avg.
11-12	19-0	237-12.5	21-44477	0-0000	22-29759	27-32	59-3.1	7-9	5	7	64-3.4

^{*-} ACC games; # - NIT Season Tip-Off (Blacksburg, Va.).; ^- NIT Season Tip-Off (New York, N.Y.); % - Big 10/ACC Challenge

MARQUIS RANKIN

FRESHMAN • GUARD • 6-1 • 165 CHARLOTTE, N.C. • HARGRAVE MIL. ACAD. #10



SEASON STATISTICS

Opponent	Min	FG-A-%	3FG-A-%	FT-A-%	O-D-T	Α	то	Blk	Stl	Pts
EAST TENNENSSEE ST.		Did Not Play								
MONMOUTH#		Did Not Play								
FIU#		Did Not Play								
vs. 5 Syracuse^		Did Not Play								
vs. Oklahoma State^		oid Not Play								
ST. BONAVENTURE		Did Not Play								
at Minnesota%		Did Not Play								
KANSAS STATE	7	1-1-1.000	0-0000	0-2000	1-0-1	1	1	0	0	2
at Rhode Island	12	0-0000	0-0000	0-0000	0-0-0	1	1	0	0	0
NORFOLK STATE	7	0-2000	0-0000	0-0000	1-0-1	2	1	0	0	0
CAMPBELL	14	2-4500	0-1000	0-0000	0-0-0	1	0	0	1	4
NORTH FLORIDA	16	0-3000	0-1000	0-0000	0-2-2	4	0	0	2	0
EASTERN MICHIGAN	18	2-3667	2-3667	0-0000	0-0-0	1	2	1	0	6
at Oklahoma State	5	0-0000	0-0000	0-0000	0-0-0	0	0	0	0	0
at Wake Forest*	9	1-6167	0-2000	0-0000	1-0-1	0	0	0	0	2
FLORIDA STATE*	5	1-1-1.000	0-0000	0-1000	0-0-0	0	2	1	0	2
at Boston College*	23	0-8000	0-2000	4-4-1.000	0-4-4	3	3	0	1	4
8/8 NORTH CAROLINA*	12	1-4250	0-0000	0-0000	0-2-2	3	0	1	0	2
at 15/17 Virginia*	8	1-1-1.000	0-0000	0-0000	0-1-1	0	1	0	0	2
BYU										
at Maryland*										
DUKE*										
CLEMSON*										

*- ACC games; # - NIT Season Tip-Off (Blacksburg, Va.).; ^- NIT Season Tip-Off (New York, N.Y.); % - Big 10/ACC Challenge

at Miami³

VIRGINIA*

at Clemson³ NC STATE*

at Duke*

BOSTON COLLEGE* at Florida State*

GEORGIA TECH*

2011-2012 NOTES

Made collegiate debut against Kansas State after missing the first seven games recovering from knee surgery ... Scored two points and added an assist and a rebound against Kansas State ... Grabbed one rebound and added two assists against Norfolk State ... Scored four points, adding an assist and a steal against Campbell ... Dished out four assists and added two steals against North Florida ... Scored six points against Eastern Michigan ... Scored two points in his first ACC action at Wake Forest ... Scored two points against Florida State ... Grabbed four boards and scored four points at Boston College.

SEASON/CAREER GAME HIGHS

POINTS

Season 6 vs Eastern Michigan (12/22/11)
Career 6 vs Eastern Michigan (12/22/11)
ACC 4 at Boston College (1/14/12)

MINUTES PLAYED

Season 23 at Boston College (1/14/12) Career 23 at Boston College (1/14/12) ACC 23 at Boston College (1/14/12)

FIELD GOALS MADE

Season 2 vs Campbell (12/17), vs EMU (12/22) Career 2 vs Campbell (12/17), vs EMU (12/22) ACC 1, 3x, last vs North Carolina (1/19/12)

FIELD GOAL ATTEMPTS

Season 8 at Boston College (1/14/12) Career 8 at Boston College (1/14/12) ACC 8 at Boston College (1/14/12)

3-PT FIELD GOALS MADE

Season 2 vs Eastern Michigan (12/22/11)
Career 2 vs Eastern Michigan (12/22/11)
ACC N/A

3-PT FIELD GOAL ATTEMPTS

Season 3 vs Eastern Michigan (12/22/11) Career 3 vs Eastern Michigan (12/22/11) ACC 2 at WF (1/7/12), at BC (1/14/12)

FREE THROWS MADE

Season 4 at Boston College (1/14/12)
Career 4 at Boston College (1/14/12)
ACC 4 at Boston College (1/14/12)

FREE THROW ATTEMPTS

Season 4 at Boston College (1/14/12) Career 4 at Boston College (1/14/12) ACC 4 at Boston College (1/14/12)

REBOUNDS

Season 4 at Boston College (1/14/12) Career 4 at Boston College (1/14/12) ACC 4 at Boston College (1/14/12)

ASSISTS

Season 4 vs North Florida (12/19/11) Career 4 vs North Florida (12/19/11) ACC 3 at BC (1/14/12), vs UNC (1/19/12)

BLOCKS

 Season
 1 vs EMU (12/22/11), FSU (1/10/12)

 Career
 1 vs EMU (12/22/11), FSU (1/10/12)

 ACC
 1 vs Florida State (1/10/12)

STEALS

Season 2 vs North Florida (12/19/11) Career 2 vs North Florida (12/19/11) ACC 1 at Boston College (1/14/12)



Year	GP-GS	Min-Avg.	FGM-FGA-Pct.	3FG-FGA-Pct.	FTM-FTA-Pct.	OffDef.	Reb-Avg.	A-TO	Blk	Stl	TP-Avg.
			9-33273								

JOEY RACER

SENIOR • GUARD • 6-1 • 165 BERRYVILLE, VA. • CLARKE COUNTY #24



SEASON STATISTICS

Opponent	Min	FG-A-%	3FG-A-%	FT-A-%	O-D-T	Α	TO	Blk	Stl	Pts
MONMOUTH#	5	0-0000	0-0000	0-0000	0-0-0	0	2	0	0	0
FIU#	1	1-1-1.000	0-0000	0-0000	0-1-1	0	0	0	0	2
CAMPBELL	3	0-2000	0-0000	0-0000	0-1-1	0	1	0	0	0
NORTH FLORIDA	2	0-1000	0-0000	0-0000	0-0-0	0	0	0	0	0
EASTERN MICHIGAN	3	0-2000	0-2000	0-0000	2-0-2	0	1	0	0	0

^{*-} ACC games; # - NIT Season Tip-Off (Blacksburg, Va.)

2010-2011 NOTES

Saw five minutes on the court against Monmouth ... Made only shot and added a rebound against FIU ... Brought down one rebound in three minutes of action against Campbell ... Saw two minutes of action against North Florida ... Grabbed two rebounds against Eastern Michigan.

WILL JOHNSTON

FRESHMAN • GUARD • 6-3 • 185 MIDLOTHIAN, VA. • MIDLOTHIAN #25



SEASON STATISTICS

Opponent	Min	FG-A-%	3FG-A-%	FT-A-%	O-D-T	Α	TO	Blk	Stl	Pts
CAMPBELL	3	0-0000	0-0000	0-0000	0-0-0	0	0	0	0	0
NORTH FLORIDA	2	0-1000	0-1000	0-0000	0-0-0	0	0	0	0	0
EASTERN MICHIGAN	3	1-2500	1-2500	0-0000	0-0-0	0	0	0	0	3
at 15/17 Virginia*	0+	0-0000	0-0000	0-0000	0-0-0	0	0	0	0	0

*- ACC games

2010-2011 NOTES

Made collegiate debut against Campbell ... Saw two minutes of action against North Florida ... Scored first collegiate points sinking one three against Eastern Michigan.

JOEY van ZEGEREN

FRESHMAN • FORWARD • 6-10 • 220 HOOGEVEEN, THE NETHERLANDS • CANARIAS

#2



SEASON STATISTICS

Opponent	Min	FG-A-%	3FG-A-%	FT-A-%	O-D-T	Α	то	Blk	Stl	Pts
EAST TENNENSSEE ST.	2	0-0-0.00	0-0000	0-0000	0-0-0	0	0	0	0	0
MONMOUTH#	5	0-0000	0-0000	0-0000	0-0-0	0	0	1	0	0
FIU#	1	0-0000	0-0000	0-0000	0-0-0	0	0	0	0	0

2010-2011 NOTES

Saw two minutes of action in season opener against East Tennessee State ... Blocked one shot in five minutes of action against Monmouth ... Will apply for a medical redshirt this season due to a concussion suffered early in the season and continued syptoms.

VIRGINIA TECH 64, EAST TENN. STATE 53

NOV. 12, 2011 • 2 P.M. • BLACKSBURG, VA.

In a day of impressive debuts, Tech began the 2011-12 season with a 64-53 win over East Tennessee State, moving to 9-0 in home openers under head coach Seth Greenberg. **Dorian Finney-Smith** highlighted the season-opening victory as he became the first freshman since Jeff Allen in 2007 to notch a double-double in his first game. Finney-Smith began his collegiate career with 10 points and 16 rebounds against the Bucs, while his classmate **Robert Brown** came off the bench for Tech and dropped 12 points in the outling.

Without point guard **Erick Green** (strained Achilles) the Hokies did see the return of **Dorenzo Hudson**, who missed most of the 2010-11 season with a foot injury. Green's replacement in the starting line-up, sophomore **Tyrone Garland**, did not diappoint in his first career start. Garland scored 13 points, while going 7-of-8 from the line.

ETSU took command of the game early on, but a 9-0 run by the Hokies just before halftime put them up 24-21 at the break. Tech carried that momentum into the second half, as it teatered with a 10-point lead for much of the second period.

Finney-Smith added an impressive five assists for the Hokies in his debut, while **Victor Davila** began his senior season with seven points and six boards. Adam Sollazzo led ETSU with 13 points.

ETSU (0-1, 0-0 A-Sun)

Player	MP	FG	FT	TR	PF	Α_	TO	Blk	Stl	<u>TP</u>
Sheldon Cooley, g	37	5-16	0-1	1	2	1	3	0	3	10
Tommy Hubbard, g	35	0-5	2-2	3	5	0	1	0	1	2
Adam Sollazzo, g	28	5-14	2-5	7	1	2	4	0	0	13
Isiah Brown, f	27	2-8	6-9	6	5	1	0	1	0	10
J.C. Ward, c	16	0-1	2-2	2	1	0	0	0	0	2
Jarvis Jones	9	0-1	0-0	0	1	0	1	0	0	0
Rashawn Rembert	4	0-1	1-2	1	0	0	0	0	0	1
Marcus Dubose	24	4-12	0-0	4	2	0	4	0	1	9
Lukas Poderis	20	3-6	0-1	7	2	0	0	0	0	6
TEAM				8						
Totals	200	19-64	13-22	39	19	4	13	1	5	53

VIRGINIA TECH (1-0, 0-0 ACC)

Player	MP	FG	FT	TR	PF	Α	TO	Blk	Stl	TP
Dorenzo Hudson, g	37	3-7	2-3	2	1	1	4	0	1	9
Tyrone Garland, g	24	3-7	7-8	0	3	3	7	0	2	13
Victor Davila, f	23	3-5	1-2	6	3	3	0	2	0	7
Dorian Finney-Smith	1,f36	2-7	6-8	16	4	5	2	4	0	10
Jarell Eddie, f	20	3-7	1-1	2	4	1	1	1	0	8
Robert Brown	26	3-7	3-4	3	2	0	0	1	1	12
Joey van Zegeren	2	0-0	0-0	0	1	0	0	0	0	0
Cadarian Raines	14	0-2	0-0	2	1	0	0	1	3	0
C.J. Barksdale	18	2-6	1-4	7	0	0	0	0	0	5
TEAM				4			1			
Totals	200	19-48	21-30	42	19	13	15	9	7	64

3-Pointers.	VT 5 (Brown 3, Eddie, Hudson)
	ETSU 2 (Dubose, Sollazzo)
Blocks V	T 9 (Finney-Smith 4, Davila 2, Brown, Eddie, Raines)
	ETSU 1 (Brown)
	VT 7 (Raines 3, Garland 2, Brown, Hudson) ETSU 5 (Cooley 3, Dubose, Hubbard)
	, -, -, -, -, -, -, -, -, -, -, -, -, -,

Officials	Luckie, Ayers, O'Connell
Technicals	None
Attendance	
,,,,,,,,,,,,,,,,,,,,,,,,,,,,,,,,,,,,,,,	,,,,,,,,,,,,,,,,,,,,,,,,,,,,,,,,,

Percentages:	
--------------	--

ETSU Virginia Tech	FG%29.70 FG%39.6			FT%59.1 FT%70.0
ETSU	21	32	_	53
Virginia Tech	24	40		64

GAME 2

VIRGINIA TECH 91, MONMOUTH 46

NOV. 14, 2011 • 7 P.M. • BLACKSBURG, VA.

Virginia Tech cruised to victory with a 91-46 romping of Monmouth in the first round of the NIT Season Tip-Off. Freshman **Robert Brown** led all scorers with 19 points in the game, after dropping 12 in his collegiate debut just days prior. Brown was one of five Hokies who scored in double figures, including junior **Erick Green**, who dropped 11 points in his season debut.

Tech took control of the game early, shooting 64-percent in the first half and holding Monmouth to an eight-minute field goal drought. In the second half, the Hokies blew things open by using a 19-2 run to start the half and taking a 25-point lead, 61-26, on a basket by Brown with 12:17 remaining. The Hawks missed 10 of their first 11 shots in the second half.

Coming off the bench for Tech, sophomore **Tyrone Garland** tallied a career-high 18 points in the victory, as did senior **Dorenzo Hudson**. Sophomore **Jarell Eddie** did not miss a shot, going 4-for-4 from the field, and finished the day with 13 points.

Ed Waite was the only player in double figures for Monmouth as he put together a double-double with 12 points and 11 boards off the bench.

MONMOUTH (0-2, 0-0 NEC)

Player	MP	FG	FT	TR	PF	Α	TO	Blk	Stl	TP
Dion Nesmith, g	25	2-8	4-4	2	5	0	2	0	1	8
Jesse Steele, g	29	2-8	0-0	1	1	1	3	0	1	5
Andrew Nicholas, g	14	1-6	0-2	0	3	1	1	0	0	2
Mike Myers Keitt, f	25	2-9	2-3	5	0	0	2	0	1	6
Phill Wait, c	28	2-4	1-6	3	2	0	3	0	0	5
Max Dileo	7	0-1	0-0	1	0	0	1	0	0	0
Will Campbell	22	1-7	1-3	5	4	0	2	0	0	3
Mykel Harris	17	0-3	5-6	1	4	0	0	0	0	5
Daniel James	7	0-1	0-0	1	1	1	0	0	0	0
Ed Waite	26	5-9	2-5	11	3	1	1	0	0	12
TEAM				5						
Totals	200	15-56	15-29	35	23	4	15	0	3	46

VIRGINIA TECH (2-0, 0-0 ACC) Player MP FG FT TR PF A TO BIK Stl TP

riayei	IVIE	Fu	<u> </u>	<u>IN</u>	ГГ		10	DIK	<u> </u>	IIF.
Dorenzo Hudson, g	24	7-10	4-6	4	1	3	0	0	2	18
Erick Green, g	23	3-6	3-3	2	1	5	2	1	1	11
Jarell Eddie, g	18	4-4	2-2	3	3	2	1	0	1	13
Victor Davila, f	18	2-3	2-6	5	3	0	2	2	0	6
Dorian Finney-Smith,	f 22	0-2	1-4	7	4	3	3	0	0	1
Robert Brown	30	5-11	6-6	1	3	3	3	0	1	19
Joey van Zegeren	7	0-0	0-0	0	1	0	0	1	0	0
Cadarian Raines	14	2-4	1-5	6	3	2	0	2	2	5
Tyrone Garland	19	7-7	2-3	2	1	1	1	0	1	18
Joey Racer	5	0-0	0-0	0	1	0	2	0	0	0
C.J. Barksdale	20	0-1	0-0	6	3	1	0	0	0	0
TEAM				4						
Totals	200	30-48	21-35	40	24	20	14	6	8	91

3-Pointers V1 10 (Brown 3, Eddie 3, Garland 2, Green 2)
MU1 (Steele)
Blocks VT 6 (Davila 2, Raines 2, Green, van Zegeren)
MU 0
StealsVT 8
(Hudson 2, Raines 2, Brown, Eddie, Garland, Green)
MU 3 (Myers Keitt, Nesmith, Steele)

Officials	Steratore, Donato, Walton
Technicals	None
Attendance	XXX

rcentages

Monmouth Virginia Tech	FG%26.8 FG%62.5			FT%51.7 FT%60.0			
Monmouth	24	22	_	46			
Virginia Tech	42	49		91			

GAME 3

VIRGINIA TECH 78, FIU 63

NOV. 15, 2011 • 6 P.M. • BLACKSBURG, VA.

Punching its ticket to New York City, Virginia Tech earned a spot in the NIT Season Tip-Off Semifinals with a 78-63 win over Florida International in the second round of the touranament at Cassell Coliseum. Senior **Dorenzo Hudson** speadheaded the Tech offense with 31 points, marking the most by him since his 41-point outburst against Seton Hall on Jan. 2, 2010, in Mexico.

The Hokies led by as many as 13 in the first half against the Panthers, but saw FIU cut the lead to 39-34 on a basket by Dominique Ferguson with 14:28 remaining. Tech answered by going on a 16-7 run, scoring on seven straight possessions. Freshman **Dorian Finney-Smith**'s three-point play with 10:21 remaining ended the run, giving the Hokies a 55-41 cushion. Tech went on to lead by as many as 19, cruising to the victory.

Hudson hit 8-of-13 from the floor, including 3-of-5 from beyond the 3-point arc. He connected on all 12 of his free-throw attempts, and he added five rebounds and two assists.

Finney-Smith recorded the second double-double of his young career as he added 14 points and 10 boards for the Hokies, also dishing out five assists. FIU's Jeremy Allen led four Panthers in double figures with 15 points in the loss.

FIU (1-1, 0-0 Sun Belt)

Player	MP	FG_	FT	TR	<u>PF</u>	<u>A</u>	TO	Blk	Stl	<u>TP</u>
Phil Taylor, g	33	4-12	4-4	3	2	4	2	0	0	13
DeJuan Wright,	g 31	2-8	2-2	4	4	1	2	0	3	7
Jeremy Allen, g	29	3-9	7-8	0	2	1	2	0	2	15
Tola Akomolafe	, g 35	4-7	3-3	7	2	0	1	1	1	11
Dominique Ferg	guson,f 35	4-13	3-6	5	5	1	2	2	1	11
Manuel Nunez	2	0-0	0-0	0	0	0	0	0	0	0
Deric Hill	2	0-1	0-0	0	0	0	0	0	0	0
Steven Miro	1	0-0	0-0	0	0	0	0	0	0	0
Cameron Bell	7	1-3	0-0	1	2	0	0	0	0	2
Gilles Dierickx	8	0-0	0-0	0	2	0	1	0	0	0
Richaud Pack	12	1-2	0-0	3	0	2	1	0	0	2
Tanner Wozniac	k 5	1-2	0-0	0	2	0	0	0	0	2
TEAM				6						
Totals	200	20-57	19-23	29	21	9	11	3	7	63

VIRGINIA TECH (3-0, 0-0 ACC)

riayei	1411		<u> </u>	111			<u></u>	DIK	<u> </u>	
Dorenzo Hudson, g	34	8-13	12-12	5	0	2	3	0	0	31
Erick Green, g	25	5-7	0-0	2	2	0	2	0	0	12
Jarell Eddie, g	20	0-3	0-0	5	3	2	2	0	1	0
Victor Davila, f	26	5-6	1-4	7	4	2	1	3	0	11
Dorian Finney-Smith,	f 34	5-10	2-2	10	3	5	1	0	2	14
Robert Brown	21	1-6	0-0	2	1	3	3	1	0	2
Joey van Zegeren	1	0-0	0-0	0	0	0	0	0	0	0
Cadarian Raines	13	1-3	0-0	1	4	1	1	0	0	2
Tyrone Garland	17	1-4	0-1	0	3	5	2	0	0	2
Joey Racer	1	1-1	0-0	1	0	0	0	0	0	2
C.J. Barksdale	8	1-1	0-0	0	2	0	1	1	0	2
TEAM				2						
Totals	200	28-54	15-19	35	22	20	16	5	3	78

3-Pointers	V I / (Hudson 3, Green 2, Finney-Smith 2)
	FIU 4 (Allen 2, Taylor, Wright)
Blocks	VT 5 (Davila 3, Barksdale, Brown)
	FIU 3 (Ferguson 2, Akomolafe)
Steals	VT 3 (Finney-Smith 2, Eddie)
FIU	7 (Wright 3, Allen 2, Akomolafe, Ferguson)

Officials	Cahill, Luckie, Corbin
Technicals	None
Attendance	XXX

Percentages:

FIU Virginia Tech			.0 FT%82.0 .8 FT%78.9
FIU	26	37 -	- 63
Virginia Tech	33	45 -	- 78

SYRACUSE 69, VIRGINIA TECH 58

NOV. 23, 2011 • 9:30 P.M. • NEW YORK, N.Y.

Virginia Tech lost to No. 5 Syracuse, 69-58, in the semifinal of the 2011 NIT Season-Tip-Off in Madison Square Garden. The Hokies suffer their first loss of the season and fall to 3-1, while Syracuse improves to 5-0.

The Hokies took a 29-27 lead into intermission, shooting 47.8 percent from the field. Tech jumped out to a 20-13 lead with 8:08 remaining in the first half on a jumper by sophomore **Jarell Eddie**.

Following the break, the Hokies were able to keep the game close and held took a 42-39 lead with 13:28 remaining on a dunk by senior **Victor Davila**. Syracuse would then go on a 17-3 run over the next five plus minutes to secure the lead for contest.

Eddie tied a career-high with 17 points and set a new career-high with five assists. He made six of 14 field goal attempts, including two of six three-pointer. **Erick Green** added 14 points and three steals and Dorenzo Hudson scored 13 points for the Hokies. Kris Joseph led the Orange with 20 points and 10 rebounds and C.J. Fair had 12 points and 10 rebounds off the bench for SU.

Tech shot 42.6 percent from the floor for the game, including 42.1 percent from three-point range. SU outrebounded Tech, 32-27, but the Orange forced Tech into 16 turnovers.

VIRGINIA TECH (3-1, 0-0 ACC)

MP	FG	_FT_	TR	PF	Α_	TO	Blk	Stl	<u>TP</u>
38	3-7	6-6	2	1	2	3	0	1	13
36	5-10	0-0	5	1	2	1	0	3	14
22	3-5	0-1	2	5	0	4	0	0	6
, f 28	1-3	0-0	7	4	3	4	1	0	2
35	6-14	3-4	4	3	5	0	2	0	17
17	1-4	0-0	1	0	3	2	0	0	3
16	1-2	1-1	1	1	0	0	0	1	3
7	0-2	0-0	0	0	0	0	0	0	0
1	0-0	0-0	1	0	0	1	0	0	0
			4			1			
200	20-47	10-12	2 27	15	15	16	3	5	58
	38 36 22 ,f 28 35 17 16 7	38 3-7 36 5-10 22 3-5 ,f 28 1-3 35 6-14 17 1-4 16 1-2 7 0-2 1 0-0	38 3-7 6-6 36 5-10 0-0 22 3-5 0-1 ,f 28 1-3 0-0 35 6-14 3-4 17 1-4 0-0 16 1-2 1-1 7 0-2 0-0 1 0-0 0-0	38 3-7 6-6 2 36 5-10 0-0 5 22 3-5 0-1 2 ,f 28 1-3 0-0 7 35 6-14 3-4 4 17 1-4 0-0 1 16 1-2 1-1 1 7 0-2 0-0 0 1 0-0 0-0 1	38 3-7 6-6 2 1 36 5-10 0-0 5 1 22 3-5 0-1 2 5 ,f 28 1-3 0-0 7 4 35 6-14 3-4 4 3 17 1-4 0-0 1 0 16 1-2 1-1 1 1 7 0-2 0-0 0 0 1 0-0 0-0 1 0	38 3-7 6-6 2 1 2 36 5-10 0-0 5 1 2 2 22 3-5 0-1 2 5 0 6, ,f 28 1-3 0-0 7 4 3 5 17 1-4 0-0 1 0 3 16 1-2 1-1 1 1 0 0 7 0-2 0-0 0 0 0 1 0 0 0 1 0 0 0 0 1 0 0 0 0 0	38 3-7 6-6 2 1 2 3 36 5-10 0-0 5 1 2 1 2 2 3 4 5 5 0-1 2 5 0 4 4 3 5 0 17 1 1 1 1 1 1 1 1 1 1 1 1 1 1 1 1 1	38 3-7 6-6 2 1 2 3 0 36 5-10 0-0 5 1 2 1 0 22 3-5 0-1 2 5 0 4 0 ,f 28 1-3 0-0 7 4 3 4 1 35 6-14 3-4 4 3 5 0 2 17 1-4 0-0 1 0 3 2 0 16 1-2 1-1 1 1 0 0 0 7 0-2 0-0 0 0 0 0 0 1 0-0 0-0 1 0 0 1	38 3-7 6-6 2 1 2 3 0 1 3 6 5-10 0-0 5 1 2 1 0 3 3 2 3 5 0-1 2 5 0 4 0 0 0 5 5 5 5 5 5 5 5 5 5 5 5 5 5

No. 5 SYRACUSE (5-0, 0-0 BIG EAST) Player MP FG FT TR PF A TO BIK Stl TP

Scoop Jardine, g

Brandon Triche, g Rakeem Christmas, f

Syracuse
Virginia Tech

Syracuse

20 1-4 0-0 0 0 4 0 0 0 2 34 7-12 0-0 2 1 6 2 1 1 18

3 0-0 0-0 0 0 0 0 0 0 0

nancem emistrias, i		0 0	0 0	0	•	•	•	0	0	0
Kris Joseph, f	39	7-15	5-5	10	3	2	1	0	3	20
Fab Melo, c	25	3-6	0-0	2	1	1	2	5	0	6
M. Carter-Williams	2	0-1	0-0	1	0	0	0	0	0	0
Dion Waiters	25	5-11	0-1	1	3	4	2	0	3	11
C.J. Fair	31	5-8	1-2	10	3	0	1	0	0	12
Baye Keita	15	0-0	0-0	1	3	0	1	0	1	0
James Southerland	6	0-1	0-0	1	0	0	0	0	0	0
TEAM				4						
Totals	200	28-58	6-8	32	14	17	9	6	8	69
3-Pointers		SU 7	(Tric V VT 5	he 4, 「3 (Ed (Gree	Fair Idie SU en 3	, Jo 2, 6 (I , Hu	sep Fini Mel udse	h, W ney- o 5, on, F	/aite Sm Tric Rain	ers) ith) he) ies)
Officials			E	Burr, S	tep	her	ns, C	lou	ghe	erty
Technicals										
Attendance										
Percentages: Virginia Tech		G%4						FT%		

FG%...48.3 3FG%...46.7

42

27

FT%...75.0

58

Virginia Tech

GAME 5

VIRGINIA TECH 59, OKLAHOMA STATE 57

NOV. 25, 2011 • 2:35 P.M. • NEW YORK, N.Y.

Virginia Tech held off a strong Oklahoma State rally and defeated the Cowboys, 59-57, to claim third place in the NIT Season Tip-Off at Madison Square Garden. With the victory, the Hokies improve to 4-1 on the season, while OSU falls to 3-2.

Tech fell behind 8-0 before the first media timeout, but ran out to a 30-19 lead with 2:31 remaining in the first half on a lay-up and free throw by **C.J. Barksdale**. The Hokies took a 32-23 lead into intermission.

In the second half, Tech held a 53-44 lead with 5:27 remaining, but OSU made a run in the final minutes to close the lead to a single possession. **Jarell Eddie** and **Dorenzo Hudson** each made two free throws in the final 17 seconds to help secure the win for Tech.

Erick Green led the Hokies with 18 points and **Dorian Finney-Smith** recorded his third double-double of the season with 10 points and 14 rebounds. Cadarian Raines grabbed a career-high nine rebounds in just 12 minutes of action. Markel Brown led all scorers with 19 points for the Cowboys.

Tech shot just 25 percent from the floor in the second half, but out rebounded OSU, 45-37, including a 21-14 advantage on the offensive boards. Tech's bench outscored OSU's reserves, 18-7.

OKLAHOMA STATE (3-2, 0-0 Big 12)

Player	MP	FG	FT	TR	PF	Α	TO	Blk	Stl	TP
Cezar Guerrero, g	23	1-5	1-3	2	3	0	3	0	1	3
Keiton Page, g	35	3-8	3-4	1	3	2	0	0	0	11
Markel Brown, g	38	6-12	6-7	10	4	2	3	0	2	19
Jean-Paul Olukemi, f	32	6-11	1-3	6	5	1	1	0	0	13
Philip Jurick, f	21	2-3	0-0	6	4	2	1	2	0	4
Le'Bryan Nash	11	0-3	0-0	0	3	0	1	1	0	0
Brian Williams	7	0-1	1-2	2	0	0	0	0	0	1
Reger Dowell	22	0-2	2-2	0	2	2	1	0	0	2
Michael Cobbins	11	2-4	0-0	3	1	0	1	2	0	4
TEAM				5						
Totals	200	20-49	14-21	35	25	9	11	5	3	57

VIRGINIA TECH (4-1, 0-0 ACC) Player MP FG FT TR PF A TO BIK StI TP

Dorenzo Hudson, g	35	2-13	3-4	3	1	1	3	0	1	7	
Erick Green, g	39	6-12	5-7	1	0	1	2	0	1	18	
Victor Davila, f	18	1-5	0-0	5	5	1	2	0	1	2	
Dorian Finney-Smith,	f 38	2-8	4-8	14	2	1	2	0	0	10	
Jarell Eddie, f	17	0-4	4-4	7	4	1	1	0	0	4	
Robert Brown	24	3-7	1-4	1	4	1	1	0	2	8	
Cadarian Raines	12	1-3	1-2	9	4	1	0	3	1	3	
Tyrone Garland	8	2-4	0-0	2	0	0	0	0	0	4	
C.J. Barksdale	9	1-1	1-1	1	0	0	0	1	0	3	
TEAM				3							
Totals 2	.00	18-57	19-30	46	20	7	11	4	6	59	
StealsVT	Blocks										
Officials Technicals Attendance									No	one	
Percentages: Oklahoma State Virginia Tech	-	G%4 G%3		3FG ^o				T%			
Oklahoma State		23		34					57	7	

GAME 6

VIRGINIA TECH 73, ST. BONAVENTURE 64

NOV. 27, 2011 • 6 P.M. • BLACKSBURG, VA.

Erick Green scored 19 points and **Victor Davila** contributed mightily on both ends of the floor, as Virginia Tech downed St. Bonaventure in a non-conference game played Sunday night at Cassell Coliseum.

With the victory, Tech moved to 5-1 overall on the season. St. Bonaventure fell to 2-2.

The Hokies overcame a sluggish first half in which they had as many turnovers (10) as baskets (10). But in the second half, Green scored 12 points and Davila added nine, as the Hokies gradually pulled away.

Tech opened a 40-30 lead in the second half on a dunk by **Cadarian Raines**, but the Bonnies (2-2) cut that lead to three on a 3-pointer by Michael Davenport with 7:31 left.

The Hokies then responded with two free throws from Green, and after a St. Bonaventure turnover, Tech's **Jarell Eddie** hit a 3-pointer to make it 53-45 with 6:48 left. St. Bonaventure got no closer than five points the rest of the way.

St. Bonaventure's Demitrius Conger led all players with 23 points in the game while Davenport added 13 in the loss.

ST. BONAVENTURE (2-2, 0-0 A-10)

Player	MP	FG	FT	TR	PF	Α_	10	BIK	Sti	TP	
Eric Mosely, g	12	0-5	0-0	3	1	2	2	0	1	0	
Michael Davenport,	g34	5-15	2-2	5	4	2	1	0	1	13	
Demitrius Conger, f	33	8-10	6-6	6	4	2	5	0	1	23	
Da'Quan Cook, f	20	3-6	2-3	6	1	0	0	0	0	8	
Andrew Nicholson, f	36	4-14	1-2	7	4	1	4	1	0	9	
Charlon Kloof	28	1-2	0-0	1	3	3	0	0	0	3	
Jordan Gathers	1	0-0	0-0	0	0	0	0	0	0	0	
Youssou Ndoye	2	0-1	0-0	0	0	0	0	0	0	0	
Chris Johnson	2	0-1	0-0	1	0	0	0	0	0	0	
Matthew Wright	28	3-8	0-0	3	3	4	0	0	0	8	
Jake Houseknecht	4	0-1	0-0	2	0	0	0	0	0	0	
TEAM				2			1_				
Totals	200	24-63	11-13	36	20	14	13	1	3	64	

VIRGINIA TECH (5-1, 0-0 ACC)

Player	IVIP	ru	<u> </u>	ın	<u>rr</u>	м_	10	DIK	<u>su</u>	11
Dorenzo Hudson, g	35	3-10	1-2	3	2	1	1	0	1	8
Erick Green, g	33	5-11	7-8	3	0	4	2	0	2	19
Victor Davila, f	30	3-5	3-4	4	4	1	1	1	2	11
Dorian Finney-Smith,	f 30	5-8	3-3	2	3	0	2	0	1	13
Jarell Eddie, g	35	4-7	2-4	8	3	3	1	2	0	11
Robert Brown	14	1-2	2-2	2	1	4	1	1	0	5
Cadarian Raines	8	2-2	2-2	4	2	0	1	1	0	6
Tyrone Garland	7	0-1	0-0	0	0	0	0	0	0	0
C.J. Barksdale	8	0-1	0-0	2	2	0	0	1	0	0
TEAM				0			1			
Totals	200	23-47	20-25	28	17	13	10	6	6	73

3-Pointers	VT 7
	(Eddie 2, Green 2, Brown, Finney-Smith, Hudson)
	SBU 5 (Wright 2, Conger, Davenport, Kloof)
Blocks. VT 6 (Finney-Smith 2, Barksdale, Brown, Eddie, Raines)
	SBU 1 (Nicholson)
Steals	VT 6 (Eddie 2, Green 2, Davila, Hudson)

Officials	Dorsey, Clinton, CLark
Technicals	None
Attendance	8,710

.....SBU 3 (Conger, Davenport, Mosley)

Attendance.....

Percentages:			
St. Bonaventure	FG%38.1	3FG%31.3	FT%84.6
Virginia Tech	FG%48.9	3FG%46.7	FT%80.0
St. Bonaventure	21	43 —	64

48

73

Virginia Tech

MINNESOTA 58, VIRGINIA TECH 55

NOV. 30, 2011 • 8:15 P.M. • MINNEAPOLIS, MINN.

Virginia Tech fell to Minnesota, 58-55, in the Big Ten/ ACC Challenge in Williams Arena on Wednesday night. Tech is now 5-2 on the season, while Minnesota improves to 7-1 overall.

Tech fell behind early, but fought back and took a 28-25 lead into intermission. The Hokies and Golden Gophers battled back and forth throughout the second half, before Minnesota took a 56-55 lead with 18 seconds remaining on a pair of free throws by Julian Welch. Welch made two more free throws with 6.4 seconds remaining to give the Golden Gophers the lead, 58-56. **Erick Green**, who had been knocked off the elevated court in William Arena in the final half minute of action, attempted to hit a game tying three-pointer at the buzzer, but the ball spun off the rim and Minnesota claimed the victory.

Green scored a career-high 25 points to lead all scorers. Robert Brown added 13 points and **Victor Davila** scored 10 points and grabbed seven rebounds. Welch led the Golden Gophers with 15 points. Green made four of eight from three-point range and handed-out a team-high four assists without committing a turnover. He suffered a bruised shoulder on the fall, but was able to return in the final seconds of play.

Tech out rebounded Minnesota, 32-30, but shot just 37.7 percent from the floor. The Hokies made all seven free throw attempts, but just two came in the second half.

VIRGINIA TECH (5-2, 0-0 ACC)

Player	MP	FG	FT	TR	PF	Α	TO	Blk	Stl	TP
Dorenzo Hudson, g	25	0-4	0-0	3	2	3	2	1	1	0
Erick Green, g	38	9-18	3-3	4	2	4	0	1	1	25
Victor Davila, f	33	4-9	2-2	7	1	0	2	0	0	10
Dorian Finney-Smith,	f 32	1-5	0-0	6	3	1	1	1	1	3
Jarell Eddie, f	34	1-5	2-2	3	3	0	3	0	0	4
Robert Brown	25	5-10	0-0	1	4	3	2	0	2	13
Cadarian Raines	7	0-1	0-0	1	0	0	1	0	1	0
Tyrone Garland	3	0-1	0-0	0	1	1	0	0	0	0
C.J. Barksdale	3	0-0	0-0	0	1	0	0	0	0	0
TEAM				7						
Totals 2	200	20-53	7-7	32	17	12	12	3	6	55

MINNESOTA (7-1, 0-0 Big Ten)

Player	MP	FG	FT	TR	PF	Α	TO	Blk	Stl	TP
Julian Welch, g	32	5-6	4-4	2	2	4	4	0	2	15
Andre Hollins, g	28	2-8	2-2	2	3	3	1	0	1	6
Austin Hollins, g	24	2-8	0-1	2	1	2	0	1	2	4
Rodney Williams, f	38	6-7	2-4	8	2	1	1	2	2	14
Elliot Eliason, c	32	4-6	0-0	7	2	2	0	2	0	8
Oto Osenieks	2	0-2	0-0	0	0	0	0	0	0	0
Joe Coleman	7	0-2	0-0	2	0	0	0	0	1	0
Maverick Ahanmisi	12	0-2	0-0	3	1	3	1	0	0	0
Chip Armelin	17	4-6	0-4	2	1	2	2	0	0	9
Andre Ingram	8	1-1	0-0	0	0	0	0	0	1	2
TEAM				1_						
Totals	225	24-48	8-15	30	12	17	9	5	9	58

3-Dointors	VT 8 (Green 4, Brown 3, Finney-Smith)
	VT 3 (Finney-Smith, Green Hudson)
	Minnesota 5 (Eliason 2, Williams 2, Au. Hollins)
	VT 6 (Brown 2, Finney-Smith, Green, Hudson, Raines)
	Minnesota 9 (Au. Hollins 2, Welch 2, Williams 2,
	Coleman, An. Hollins, Ingram)

Officials Technicals Attendance				None
Percentages: Virginia Tech Minnesota		36.2	3FG% 23.8 3FG% 14.3	FT%57.9 FT%71.4
Virginia Tech Minnesota	28 25	27 33	_	55 58

GAME 8

KANSAS STATE 69, VIRGINIA TECH 61

DEC. 4, 2011 •5:30 P.M. • BLACKSBURG, VA.

Kansas State's Jamar Samuels scored 15 of his 17 points and grabbed 13 of his 14 rebounds in the second half to lead the Wildcats past Virginia Tech 69-61 in a non-conference game played Sunday night at Cassell Coliseum.

With the loss, Tech fell to 5-3 overall on the season. Kansas State moved to 5-0 overall.

The Hokies, behind solid play from **Cadarian Raines**, **C.J. Barksdale** and **Robert Brown** – they scored six points each – led 28-22 at halftime, but the Wildcats opened the second half with a 12-2 run to take a lead they never would relinquish.

The Hokies struggled from the floor in the second half, connecting on 10 of 32 from the floor (31.3 percent). They shot just 33.8 percent for the game.

In contrast, Kansas State shot 57.7 percent in the second half and 41.8 percent for the game.

Brown paced the Hokies with 15 points, hitting just 6-of-17 from the floor. **Erick Green** had 14 points and seven rebounds, but made just 4-of-17 from the floor.

Southwell had 11 points for the Wildcats. Thomas Gipson, Will Spradling and Jordan Henriquez finished with nine points each.

KANSAS STATE (5-0, 0-0 BIG 12)

Player	MP	FG	FT	TK	PF	Α	TO	BIK	Sti	TP
Martavious Irving, g	14	1-3	4-4	1	4	2	3	0	3	6
Rodney McGruder, g	28	2-8	3-5	5	1	0	3	0	0	7
Will Spradling, g	38	2-8	3-4	3	4	3	0	0	2	9
Jamar Samueals, f	28	7-8	3-6	14	2	0	0	0	0	17
Thomas Gipson, f	22	4-9	1-3	6	2	0	1	0	0	9
Shane Southwell	20	3-6	4-6	3	0	1	0	1	0	11
Victor Ojeleye	1	0-0	0-0	1	0	0	0	0	0	0
Nino Williams	2	0-2	0-0	1	1	0	0	0	0	0
Angel Rodriguez	19	0-4	1-2	2	2	4	2	0	3	1
Jordan Henriquez	26	4-6	1-3	4	2	0	3	5	0	9
Jeremy Jones	2	0-1	0-0	0	0	0	0	0	0	0
TEAM				2						
Totals	200	23-55	20-33	42	18	10	12	6	8	69

VIRGINIA TECH (5-3, 0-0 ACC)

Player	MP	FG	FT	TR	PF	Α	TO	Blk	Stl	TP
Dorenzo Hudson, g	25	3-9	1-5	4	4	0	1	0	0	7
Erick Green, g	36	4-17	0-3	7	2	3	3	0	1	14
Victor Davila, f	17	0-2	0-0	1	3	0	0	1	0	1
Dorian Finney-Smith,	f 25	3-7	0-0	7	5	1	1	0	1	6
Jarell Eddie, f	27	1-5	0-0	5	3	0	2	0	0	4
Robert Brown	31	6-17	2-10	3	4	1	1	1	2	15
Cadarian Raines	15	3-6	0-0	5	5	0	2	2	1	6
Marquis Rankin	7	1-1	0-0	1	0	1	1	0	0	2
C.J. Barksdale	17	1-1	0-0	4	1	0	2	1	1	6
TEAM				8						
Totals 2	200	22-65	14-21	45	27	6	13	5	6	61

3-Pointers	VT 3 (Brown 2, Hudson)
	K-State 3 (Spradling 2, Southwell)
Blocks	VT 5 (Raines 2, Barksdale, Brown, Davila)
	K-State 6 (Henriquez 5, Southwell)
Steals	.VT 6 (Brown 2, Barksdale, Finney-Smith, Green, Raines)
	K-State 8 (Irving 3, Rodriguez 3, Spradling 2)

Officials	Cahill, Corbin, Caldwell
Technicals	None
Attendance	

Percentages:					
Kansas State	FG%41.8	3FG%.	23.1	FT%60.6	
Virginia Tech	FG%33.8	3FG%.	16.7	FT%66.7	
Kansas State	22	47	_	69	
Virginia Tech	28	33	_	61	

GAME 9

VIRGINIA TECH 78, RHODE ISLAND 67

DEC. 7, 2011 • 7 P.M. • KINGSTON, R.I.

Virginia Tech defeated the University of Rhode Island, 78-67, in basketball action Wednesday night in the Ryan Center on the URI campus. The Hokies improve to 6-3 on the season, while URI falls to 1-8 overall.

Tech shot 54.5 percent from the field for the game, including 65.4 percent in the second half. The Hokies made 11 of their 13 free throw attempts and were good on seven of 16 three-point attempts.

The Hokies fell behind early, 7-0, but took a 28-27 lead into the intermission. Tech fell behind once again the open the second half, but went on a 33-20 run in the middle of the second period, taking a 61-51 lead with 5:33 remaining on a three-pointer by **Jarell Eddie**. Tech stretched the lead to as many 12 points before claiming the 78-67 victory.

Erick Green, who did not start due to a coach's decision, came off the bench to score 24 points to lead all scores. Tech had four players in double figures, including 15 points by Eddie and a career-high 12 points by Cadarian Raines. Dorian Finney-Smith added 11 points for the Hokies. Nikola Malesevic scored 23 points to lead the Rams.

With Green and Raines' big nights, the Hokie bench outscored URI's substitutes, 44-8. Tech out rebounded the Rams, 33-29.

VIRGINIA TECH (6-3, 0-0 ACC)

Player	MP	FG	FT	TR	PF	Α	TO	Blk	Stl	TP
Dorenzo Hudson, g	22	2-6	4-4	3	4	4	1	0	0	8
Marquis Rankin, g	12	0-0	0-0	0	2	1	1	0	0	0
Victor Davila, f	13	0-2	0-0	1	1	0	2	1	1	0
Dorian Finney-Smith, f	35	4-11	1-2	6	3	3	4	3	0	11
Jarell Eddie, f	23	5-6	2-2	6	4	2	0	1	1	15
Robert Brown	19	1-5	0-0	1	2	3	1	0	1	2
Cadarian Raines	25	6-8	0-0	4	2	1	1	0	3	12
Erick Green	33	10-14	2-3	2	2	1	1	0	3	24
Tyrone Garland	1	0-0	0-0	0	0	0	0	0	0	0
C.J. Barksdale	17	2-3	2-2	7	0	2	2	0	0	6
TEAM				3			1_			
Totals 2	00	30-55	11-13	3 33	20	17	14	5	9	78

RHODE ISLAND (1-8, 0-0 A-10) Player MP FG FT TR PF A TO BIK StI TP

Jamal Wilson, g	36	4-16	3-4	3	2	1	1	0	0	11
Mike Powell, g	35	1-6	7-8	5	2	5	0	0	2	9
Orion Outerbridge, f	32	3-7	0-0	2	1	0	0	2	0	6
Nikola Malesevic, f	36	7-14	8-8	4	1	1	0	2	2	23
Jonathan Holton, f	27	4-6	2-2	7	5	1	5	0	0	10
Dominique McKoy	12	1-2	0-0	0	0	1	2	0	0	2
Rayvon Harris	3	0-1	0-0	1	0	0	1	0	0	0
Levan Shengelia	8	1-1	1-2	0	1	1	2	0	0	3
Ryan Brooks	8	0-0	0-0	2	0	0	0	0	1	0
Anthony Malhoit	3	1-2	0-0	0	0	0	0	0	0	3
TEAM				5						
Totals	200	22-55	21-24	29	12	10	11	4	5	67

3-Pointers	VT 7 (Eddie 3, Finney-Smith 2, Green 2)
	URI 2 (Malesevic, Malhoit)
Blocks	VT 5 (Finney-Smith 3, Davila, Eddie)
	PSU 2 (Malesevic, Outerbridge)
Steals	VT 9 (Green 3, Raines 3, Brown, Davila, Eddie)
	LIRLS (Malesevic 2 Powell 2 Brooks)

Officials	Styons, Gladden, Dawkins
Technicals	None
Attendance	3,982

Percentages

Virginia Tech Rhode Island	FG%54.5 FG%40.0			FT%84.6 FT%87.5
Virginia Tech	28	50	_	78
Rhode Island	27	40		67

VIRGINIA TECH 73, NORFOLK STATE 60

DEC. 11, 2011 • 2 P.M. • BLACKSBURG, VA.

Jarell Eddie scored a career-high 24 points and grabbed seven rebounds to lift Virginia Tech past Norfolk State, 73-60. Eddie made 6-of-9 from the floor and hit a career-high five 3-pointers. He also connected on all seven of his free-throw attempts. His previous career high came last season against Wake Forest when he scored 17 in a win in Winston-Salem, N.C.

The Hokies trailed for much of the first half, but Eddie scored six points in a 10-0 Tech run late in the first half that gave the Hokies the lead for good.

The Spartans, who have quality victories over Drexel and TCU and lost to nationally ranked Marquette by just two points, kept the game close throughout and cut the lead to 65-59 on Chris McEachin's 3-pointer with 2:58 left in the game. But Tech's **Dorenzo Hudson** hit a free throw with 2:05 left to make it 66-59. After McEachin missed a 3-pointer for NSU with 1:40 to go, Eddie put the game away, draining his final 3-pointer with 1:07 remaining to push the Hokies' lead back to 10.

Erick Green finished with 12, while **Cadarian Raines** came off the bench to score 10 points and grab seven rebounds for Tech.

Norfolk State shot 48.9 percent from the floor (22-of-45). But the Spartans hurt themselves with nine second-half turnovers.

McEachin led NSU with 18 points, hitting 6-of-12 from the floor, including two 3-pointers. Kyle O'Quinn and Pendarvis Williams scored 14 each. O'Quinn, NSU's leading scorer, scored 12 of his 14 in the first half, but spent most of the second half on the bench in foul trouble before fouling out with 4:11 left.

NORFOLK STATE (6-4, 0-0 MEAC)

Player	MP	FG	FT	TR	PF	<u>A</u>	10	BIK	Sti	TP
Pendarvis Williams,	g 33	4-7	3-3	4	2	1	3	1	0	14
Rodney McCauley, g	14	0-3	0-0	0	3	2	1	0	0	0
Marcos Tamares, f	33	2-6	2-2	2	4	1	3	2	1	6
Chris Mceachin, f	36	6-12	4-5	8	2	2	2	0	1	18
Kyle O'Quinn, c	29	7-10	0-2	8	5	2	0	2	0	14
Kievyn Lila-St. Rose	1	0-0	0-0	0	0	0	0	0	0	0
Jamel Fuentes	17	2-4	2-5	2	1	1	1	0	1	6
Reggie Revels	2	0-0	0-0	0	0	0	0	0	0	0
Jordan Weathers	4	0-0	0-0	0	0	0	0	0	0	0
Brandon Goode	2	0-0	0-0	0	0	0	2	0	0	0
Brandon Wheeless	15	1-2	0-0	0	1	0	1	0	0	2
Riley Maye	3	0-0	0-0	0	0	1	0	0	0	0
A.J. Rogers	11	0-1	0-0	2	0	0	0	2	0	0
TEAM				2						
Totals	200	22-45	11-17	28	18	10	13	7	3	60

MP FG FT TR PF A TO BIk Stl TP

60

Virginia Tech

VIRGINIA TECH (7-3, 0-0 ACC)

Dorenzo Hudson, g	33	3-10	1-2	2	2	1	1	0	0	7
Erick Green, g	36	4-10	3-3	4	4	1	1	0	3	12
Jarell Eddie, g	33	6-9	7-7	7	1	1	2	0	1	24
Victor Davila, f	13	2-5	2-2	0	2	0	0	0	1	6
Dorian Finney-Smith	f 33	3-9	0-1	5	2	2	3	1	0	6
Robert Brown	14	1-5	2-2	5	1	1	0	1	0	5
Cadarian Raines	23	5-7	0-1	7	3	2	1	1	0	10
Marquis Rankin	7	0-2	0-0	1	0	2	1	0	0	0
C.J. Barksdale	8	1-2	1-2	3	1	0	0	0	0	3
TEAM				2						
Totals	200	25-59	16-20	36	16	10	9	3	5	73
3-Pointers										
Officials Technicals Attendance									No	one
Percentages: Norfolk State Virginia Tech		G%4 G%4		3FG ^c				FT%		

Norfolk State

Virginia Tech

GAME 11

VIRGINIA TECH 85, CAMPBELL 60

DEC. 17, 2011 • 4 P.M. • BLACKSBURG, VA.

Virginia Tech opened the second half with a 15-0 run to break open a close game and roll past Campbell 85-60 in a non-conference game at Cassell Coliseum.

The Hokies led just 32-29 at halftime after shooting only 37 percent from the floor. But Tech opened the second half by hitting six of its first seven shots, as **Jarell Eddie** heated up following a scoreless first half. Eddie scored seven of Tech's 15 points in that run, and his basket with 15:19 left in the game capped the run, giving the Hokies a 47-29 lead.

Tech continued its hot shooting throughout the second half. The Hokies shot 73.1 percent in the final 20 minutes and 54.7 percent for the game – its second-best shooting performance of the season.

In contrast, Campbell struggled from the floor in the first five minutes of the second half. The Fighting Camels missed three shots and turned the ball over four times on their first seven possessions of the second half. Their first basket in the final 20 minutes came at the 14:46 mark, and Campbell shot just 41.9 percent in the second half (44.1 for the game).

Dorenzo Hudson and **Victor Davila** both snapped shooting slumps for Tech, leading the Hokies in scoring with 15 points each. Hudson hit 5-of-11 from the floor, including 2-of-4 from beyond the 3-point arc.

CAMPBELL (8-3, 2-0 Big South)

Player	MP	FG	FT	TR	PF	Α	TO	BIK	Sti	TP
Trey Freeman, g	30	8-12	0-1	2	3	0	2	0	0	16
Rico Ferguson, g	21	1-4	1-3	1	4	0	2	0	0	3
Darren White, g	29	6-9	1-3	4	1	1	2	1	1	14
Anthony Horton, f	18	0-6	0-0	3	3	0	2	1	1	0
Eric Griffin, f	36	6-11	3-3	6	2	1	3	1	2	15
Amir Celestin	11	1-4	0-0	1	1	1	2	0	1	2
Marvelle Harris	19	2-4	0-0	5	1	2	2	0	0	4
Andrew Ryan	15	1-5	0-0	1	2	4	0	0	0	2
Jihad Wright	5	1-1	1-2	0	0	0	0	0	0	3
Lorne Merthie	9	0-2	0-0	1	2	1	0	0	0	0
Antonio Kalpic	7	0-1	1-2	2	0	0	0	0	0	1
TEAM				7						
Totals	200	26-59	7-14	33	19	10	15	3	5	60

VIRGINIA TECH (8-3, 0-0 ACC)

Diagram	MP	` FG	FT	TR	PF	'n.	то	Blk	CAI	TP
Player	IVIP	ru	гі	ın	РГ	Α	10	DIK	Эu	IP
Dorenzo Hudson, g	26	5-11	3-4	1	1	3	4	0	1	15
Erick Green, g	29	3-4	6-6	2	3	6	1	0	2	12
Jarell Eddie, g	26	5-7	0-0	8	1	1	0	0	1	11
Victor Davila, f	21	6-9	3-3	3	3	0	1	0	1	15
Dorian Finney-Smith, f	30	2-6	4-6	4	2	2	1	1	0	10
Robert Brown	16	1-3	3-4	1	0	3	0	1	0	5
Cadarian Raines	17	2-4	1-2	3	5	1	1	0	1	5
Marquis Rankin	14	2-4	0-0	0	1	1	0	0	1	4
Joey Racer	3	0-2	0-0	1	0	0	1	0	0	0
Will Johnston	3	0-0	0-0	0	0	0	0	0	0	0
C.J. Barksdale	15	3-3	2-2	2	0	0	0	1	0	8
TEAM				2						
Totals 2	00	29-53	22-27	7 27	16	17	9	3	7	85

	VT 5 (Finney-Smith 2, Hudson 2, Eddie) Campbell 1 (White)
Blocks	VT 3 (Barksdale, Brown, Finney-Smith)
	Campbell 5 (Griffin 2, Celestin, Horton, White)

Officials	Corbin, Heater, Come
Technicals	None
Attendance	8,854
	,

Percentages:							
Campbell	FG%	44.1	3FG%8	.3	FT%50.0		
Virginia Tech	FG%	54.7	3FG%4	1.7	FT%81.5		
Campbell	29	31	_	60	0		

GAME 12

VIRGINIA TECH 84, NORTH FLORIDA 55

DEC. 19, 2011 • 7 P.M. • BLACKSBURG, VA.

Dorenzo Hudson scored 16 points to help Virginia Tech win its fourth straight game in an 84-55 decision over North Florida in non-conference action.

The Hokies broke open a close contest with an 8-0 run to close the first half. **Jarell Eddie**'s 3-pointer with 3 seconds left – his only points of the half – gave Tech a 40-31 halftime lead.

Tech used a 19-5 run over a 7-minute stretch in the second half to put the game away. **Erick Green** and **Robert Brown** combined to score 13 of the 19 points in that run for the Hokies. Tech went on to lead by as many as 29 points in the game and shot 61.3 percent in the final 20 minutes (19 of 31).

North Florida, which has played a brutal schedule that includes Alabama, Florida, Miami, Ohio State and Kansas State, struggled to take care of the ball against Tech's manto-man defense. The Ospreys committed 16 turnovers, and they shot just 37.5 percent from the floor in the second half.

Hudson, who snapped out of a shooting slump in the Hokies' previous game against Campbell, connected on 6 of 10 from the floor to pace a Tech team that shot 55.2 percent for the game (32 of 58). It marked the fifth time this season that the Hokies have shot better than 50 percent.

Brown added 14 points for the Hokies, hitting 6 of 10 from the floor, including 2 of 4 from beyond the 3-point arc. **Dorian Finney-Smith** also had 14 and hit two 3-pointers, as the Hokies made seven treys for the game. Green finished with 12.

NORTH FLORIDA (5-7, 1-0 A-Sun)

Player	MP	FG	FT	TR	PF	Α	TO	Blk	Stl	TP
Will Wilson, g	18	0-1	0-0	2	0	3	1	0	0	0
Jerron Granberry, g	24	2-4	0-0	1	1	0	3	0	2	6
Charles McCoy, f	19	1-7	0-0	2	0	1	1	0	2	2
Andy Diaz, f	14	2-4	0-0	0	2	0	4	0	0	4
David Jeune, f	17	0-3	1-2	1	3	1	0	0	0	1
Travis Wallace	21	6-10	1-2	6	1	0	1	1	0	13
Parker Smith	21	3-7	0-0	2	2	0	1	0	0	9
Jimmy Williams	22	1-5	2-4	1	2	3	5	0	0	4
Matt Sauey	28	4-7	3-6	6	0	1	0	1	0	11
Fred Landers	16	2-3	1-1	2	2	0	0	0	0	5
TEAM				2						
Totals	200	21-51	8-15	25	13	9	16	2	4	55

VIRGINIA TECH (9-3, 0-0 ACC)

Player	MP	FG	FT	TR	PF	Α	TO	Blk	Stl	<u>TP</u>
Dorenzo Hudson, g	27	6-10	3-3	3	1	1	1	0	0	16
Erick Green, g	34	5-8	2-2	1	0	8	2	0	2	12
Jarell Eddie, g	19	3-6	0-0	4	4	0	1	1	0	8
Victor Davila, f	16	4-6	0-1	2	3	1	2	1	1	8
Dorian Finney-Smith,	f 28	3-5	6-6	7	2	4	2	0	2	14
Robert Brown	22	6-10	0-0	3	1	1	1	0	2	14
Cadarian Raines	18	2-6	0-2	11	1	0	1	3	0	4
Marquis Rankin	16	0-3	0-0	2	2	4	0	0	2	0
Joey Racer	2	0-1	0-0	0	0	0	0	0	0	0
Will Johnston	2	0-1	0-0	0	0	0	0	0	0	0
C.J. Barksdale	16	3-3	2-2	2	1	0	2	0	2	8
TEAM				2						
Totals 2	200	32-59	13-1	5 37	15	19	12	5	11	84

3-Pointers	VT 7 (Brown 2, Eddie 2, Finney-Smith 2, Hudson)
	North Florida 5 (Smith 3, Granberry 2)
Blocks	VT 5 (Raines 3, Davila, Eddie)
	North Florida 2 (Sauey, Wallace)
Steals	VT 11 (Barksdale 2, Brown 2, Finney-Smith 2,
	Green 2, Rankin 2, Davila)
	North Florida 4 (Granberry 2, McRoy 2)

Attendance				8,818
Percentages:				
North Florida	FG%41.2	3FG%	31.3	FT%53.3
Virginia Tech	FG%54.2	3FG%	41.2	FT%81.3
North Florida	31	24	_	55
Virginia Tech	40	44	_	84

Technicals

VIRGINIA TECH 71, EASTERN MICHIGAN 50

DEC. 22, 2011 • 7 P.M. • BLACKSBURG, VA.

Erick Green scored 12 points to lead Virginia Tech to Cassell Coliseum.

The Hokies head into the Christmas holiday having won five straight games and now take eight days off before a New Year's Eve date at Oklahoma State.

Tech put things away in this one by finishing the first half with a 16-0 run and then scoring the first six points of the second half for a 22-0 burst spanning both halves. Eastern Michigan's Kamil Janton scored with 11:22 left in the first half to cut the Virginia Tech lead to 11-9, but Green started the Hokies' run with a free throw at the 7:06 mark. The Hokies' point guard scored half of Virginia Tech's final 16 first-half points, as the Hokies took a 27-9 lead at the break.

Eastern Michigan, playing its sixth straight road

game – which has included trips to Syracuse and Purdue – made just three shots in the first half and missed its - mide Just thee shots in the list hall and missed is final 10 shots. Spanning both halves, the Eagles went scoreless for 13:38 and ended the drought on Darrell Lampley's two free throws with 17:44 left in the game.

Cadarian Raines added 10 points for the Hokies, while Robert Brown finished with nine. C.J. Barksdale

had a game-high 10 rebounds.

Lampley and Antonio Green scored 13 point each to lead the Eagles, who shot a season-low 28.1 percent from the floor (16 of 57). That also marked the lowest shooting percentage by a Virginia Tech opponent this season.

EASTERN MICHIGAN (5-7, 0-0 MAC)

Player	MP	FG	FT	TR	PF	Α	TO	Blk	Stl	TP
Antonio Green, g	31	5-13	0-0	3	3	1	0	1	1	13
Quintin Dailey, g	19	1-4	0-0	1	1	0	1	0	1	2
Darrell Lampley, g	32	4-17	3-3	2	2	3	3	0	2	13
Jamell Harris, f	15	0-1	4-4	6	4	0	2	1	1	4
Da'Shonte Riley, c	22	0-4	2-2	3	3	0	2	2	2	2
Austin Harper	21	3-7	2-2	0	1	1	1	0	0	9
Derek Thompson	13	0-3	0-0	2	2	0	1	0	0	0
Antoine Chamdler	5	0-1	0-0	0	0	1	0	0	0	0
Anthony Strickland	19	0-1	0-0	2	1	1	1	0	0	0
Matt Balkema	11	1-2	1-2	2	2	0	1	0	0	3
Kamil Janton	12	2-4	0-0	4	0	0	0	0	0	4
TEAM				6			1_			
Totals	200	16-57	12-13	31	19	7	13	4	7	50

VIRGINIA TECH (10-3, 0-0 ACC)

Player	MP	FG	FT	TR	PF	Α	TO	Blk	Stl	TP
Dorenzo Hudson, g	22	3-9	2-2	2	0	3	2	0	2	8
Erick Green, g	23	4-6	4-5	3	0	4	3	0	0	12
Jarell Eddie, g	24	2-3	1-2	7	4	1	1	0	1	6
Victor Davila, f	25	2-5	1-3	4	1	1	2	0	1	5
Dorian Finney-Smith,	f 31	1-6	4-6	8	2	4	2	1	2	6
Robert Brown	17	3-6	0-0	0	1	0	0	0	0	9
Cadarian Raines	16	3-4	4-4	4	3	1	1	0	0	10
Marquis Rankin	18	2-3	0-0	0	0	1	2	1	0	6
Joey Racer	3	0-2	0-0	2	0	0	1	0	0	0
Will Johnston	3	1-2	0-0	0	0	0	0	0	0	3
C.J. Barksdale	18	3-7	0-0	10	0	2	1	0	1	6
TEAM				3						
Totals	200	24-53	16-22	2 43	11	17	15	2	7	71

	VT 7 (Brown 3, Rankin 2, Eddie, Johnston) EMU 6 (Green 3, Lampley 2, Harper)
Blocks	VT 2 (Finney-Smith, Rankin)
	EMU 4 (Riley 2, Green, Harris) VT 7 (Finney-Smith 2, Hudson 2, Barksdale, Eddie, Davila)
	EMU 7 (Lampley 2, Riley 2, Dailey, Green, Harris)

Officials	
Attendance	

Per	cen	ta	ıg	es	5:	

Percentages:			
Eastern Michigan	FG%28.1	3FG% 24.0	0 FT%92.3
Virginia Tech	FG%45.3	3FG% 31.	8 FT%72.7
Eastern Michigan	9	41 –	- 50
Virginia Tech	27	44 –	- 71

GAME 14

VIRGINIA TECH 67, OKLAHOMA ST. 61

DEC. 31, 2011 • NOON • STILLWATER, OKLA.

Virginia Tech defeated Oklahoma State, 67-61, in Gallagher-Iba Arena, on the Cowboy's campus as the Hokies are now 11-3 overall, while OSU falls to 7-6 on the season.

The Hokies jumped out to an eight-point lead early in the first half and took a 28-23 lead into the intermission. The Cowboys opened in the second half on a 19-9 run and led 44-37 with 13:03 remaining. Tech then went on a 19-3 run over the next seven minutes and took a 56-47 lead on a layup by Robert Brown with 6:18 remaining to play.

OSU fought back and tied the game, 61-61 with 2:02 to play. Virginia Tech did not allow the Pokes to score for the remainder of the contest. Tech scored its final field goal of the game with 5:43 remaining, a jumper by Brown. but made all seven of their free throw attempts down the stretch to secure the win.

Dorenzo Hudson led the Hokies with 18 points and Erick Green added 16 points in the win. With his 18 points, Hudson reached the 1,000-career points mark at Virginia Tech. He now has 1,006 points as a Hokie. Dorian Finney-Smith grabbed 10 rebounds and Jarell Eddie added nine points and seven rebounds. Keiton Page led all scorers with 21 points and Brian Williams added 14 points in the loss for

VIRGINIA TECH (11-3, 0-0 ACC)

Player	MP	FG	FT	TR	PF	Α_	10	BIK	Sti	TP
Dorenzo Hudson, g	34	5-10	6-6	5	1	0	1	0	0	18
Erick Green, g	37	6-17	3-3	7	2	3	4	0	1	16
Dorian Finney-Smith	, f 28	1-5	0-0	10	3	1	4	0	1	2
Jarell Eddie, f	25	4-9	0-0	7	2	0	0	0	0	9
Victor Davila, c	22	2-4	4-5	3	2	1	1	1	1	8
Robert Brown	19	4-9	0-1	4	2	1	1	0	0	8
Cadarian Raines	18	2-4	0-0	4	1	0	4	1	0	4
Marquis Rankin	5	0-0	0-0	0	0	0	0	0	0	0
C.J. Barksdale	12	0-1	2-2	3	1	0	0	0	0	2
TEAM				4			1			
Totals	200	24-59	15-17	7 47	14	6	16	2	3	67

OKLAHOMA STATE (7-6, 0-0 BIG 12) MP FG FT TR PF A TO BIK Stl TP

0-0

1-4 0-0 0 0 0

0

FT%...63.6

67

36 8-21

8

Player Keiton Page, g

Markel Brown, g

Oklahoma State

Oklahoma State

Virginia Tech

Jean-Paul Olukemi, f	18	3-7	1-1	4	0	0	2	0	0	8
Le'Bryan Nash, f	33	1-6	2-4	4	2	1	4	0	1	4
Phillip Jurick, c	25	2-2	1-2	5	3	3	1	3	1	5
Cezar Guerrero	24	1-5	2-2	3	5	2	1	0	1	5
Brian Williams	33	6-9	1-2	4	2	0	0	0	1	14
Marek Soucek	2	0-0	0-0	0	0	0	0	0	0	0
Michael Cobbins	21	1-1	0-0	3	1	0	1	0	0	2
TEAM										
Totals	200	23-55	7-11	24	17	9	12	3	6	61
3-Pointers	OSU	8 (Page	e 5, G	uerr	ero, V	Olu T 2	kem (Dav	i, W ila,	illia Rair	ms) nes)
StealsOSL		V	Γ3 (D	avila	, Fin	ney	y-Sm	ith,	Gre	en)
Officials										
Attendance									12,	500
Percentages: Virginia Tech		FG%	40.7	3FC	5%	.25.	.0	FT9	68	8.2

FG%...41.6 3FG%...36.4

39

28

GAME 15

WAKE FOREST 58, VIRGINIA TECH 55

JAN. 7, 2012 • NOON • WINSTON-SALEM, N.C.

Virginia Tech rallied from an eight-point second-half deficit to take the lead with a little more than a minute to play, but Wake Forest's C.J. Harris buried a 3-pointer with 18 seconds left to lift the Demon Deacons past the Hokies 58-55 in the ACC opener for both teams.

With the loss, Tech fell to 11-4 overall, 0-1 in the league. Wake Forest moved to 10-5, 1-0, and snapped a five-game losing skid to the Hokies.

Tech started slowly, trailing by as many as 13 in the first half and by seven with 7:13 remaining in the game. But the Hokies rallied, taking their first lead, 53-52, on a 3-pointer by Jarell Eddie with 1:20 left.

On Wake's next possession, Harris canned a 3-pointer with 1:05 remaining to give the Demon Deacons a 55-53 lead. That lead, though, lasted only 19 seconds, as Tech's Erick Green hit a jumper with 46 seconds to go that tied the game at 55.

But Harris answered again for the Demon Deacons. Using a screen, he nailed a 3-pointer with 18 seconds left to give Wake a 58-55 lead.

Green paced the Hokies with 19 points, hitting 9 of 18 from the floor. He also tied a career high with seven rebounds. Eddie added 12 points for Tech, which shot 39.7 percent from the floor.

Harris had 13 points to lead the Demon Deacons, while McKie finished with 12 points and 15 rebounds.

VIRGINIA TECH (11-4, 0-1 ACC)

Player	MP	FG	FT	TR	PF	Α	TO	Blk	Stl	TP
Victor Davila, f	28	3-4	2-4	7	2	0	1	0	0	8
Dorian Finney-Smith,	f 33	0-1	0-0	7	1	0	0	0	2	0
Jarell Eddie, f	18	4-7	0-0	3	4	0	4	1	0	12
Dorenzo Hudson, g	33	4-13	0-0	2	1	3	2	1	1	8
Erick Green, g	37	9-18	0-0	7	3	6	3	1	2	19
Robert Brown	23	2-6	1-2	0	1	1	0	0	1	6
Cdarian Raines	12	0-2	0-0	2	1	0	0	1	1	0
Marquis Rankin	9	1-6	0-0	1	1	0	0	0	0	2
C.J. Barksdale	7	0-1	0-0	1	0	0	0	0	0	0
TEAM				1						
Totals	200	23-58	3-6	31	14	10	10	4	7	55

WAKE FOREST (10-5, 1-0 ACC)

Player	MP	FG	FT	TR	PF	Α	TO	Blk	Stl	TP
Nikita Mescheriakov, f	28	2-6	4-6	10	2	1	4	1	1	9
Travis McKie, f	35	6-14	0-1	15	3	1	3	0	0	12
Ty Walker, c	24	1-4	2-2	2	0	2	2	1	1	4
Tony Chennault, g	28	3-8	0-0	4	1	1	2	0	1	7
C.J. Harris, g	39	3-8	4-4	5	1	4	2	0	0	13
Daniel Green	5	0-0	0-0	0	1	0	0	0	0	0
Chase Fischer	25	3-7	0-0	0	1	1	1	0	0	8
Carson Desrosiers	16	2-5	0-0	1	3	3	1	4	0	5
TEAM				5			1			
Totals	200	20-52	10-1	342	12	13	16	6	3	58

... VT 6 (Eddie 4, Brown, Green) ..WF 8 (Harris 3, Fischer 2, Chennault, Desrosiers, Mescheriakov) ..WF 6 (Desrosiers 4, Mescheriakov, Walker) Steals.....VT 7 (Finney-Smith 2, Green 2, Brown, Hudson, Raines)

Officials.Luckie, Eades, Kelly Technicals Attendance. .10,037

....... WF 3 (Chennault, Mescheriakov, Walker)

Percentages:

Virginia Tech	FG%39.7	3FG%	27.3	FT% 50.0
Wake Forest	FG%38.5	3FG%	44.4	FT%76.9
Virginia Tech	24	31	_	55
Wake Forest	32	26	_	58

FLORIDA STATE 63, VIRGINIA TECH 59

JAN. 10, 2012 • 7 P.M. • BLACKSBURG, VA.

Florida State's Okaro White sank two free throws with 5.5 seconds left, and that propelled the Seminoles past Erick Green and the Virginia Tech Hokies 63-59 in an ACC game played Tuesday night at Cassell Coliseum.

With the loss, the Hokies fell to 11-5 overall on the season, 0-2 in ACC play. Tech also lost to Florida State for the fourth time in the past six meetings between the two schools. The Seminoles moved to 10-6, 1-1 in league action.

Tech never led in this one, but managed to cut the lead to two, 61-59, on two free throws by Green with 1:05 remaining. FSU's Ian Miller then missed a 3-pointer with 33 seconds left, and the Hokies' called a timeout with 17 seconds to go.

Coming out of the timeout, Tech got the ball into Green's hands, and the junior from Winchester, Va., drove down the lane. He faked a shot and then took a short jumper that just rolled off the rim. James got the rebound, and Green fouled him with 5.5 seconds remaining.

Bernard James enjoyed a great night to lead FSU. The 6-foot-10 senior scored 18 points, grabbed 15 rebounds and blocked three shots. Miller added 15 points for the Seminoles.

FSU finished with a season-high 15 blocked shots. tying for the most blocked shots ever by a Tech opponent against the Hokies - the Georgetown Hoyas, featuring then sophomore Dikembe Mutombo and freshman Alonzo Mourning, blocked 15 in a win over the Hokies in 1988. The Seminoles also held the Hokies to a season-low 30.5 percent from the floor

Green scored 21 of the Hokies' 59 points, hitting 5 of 14 from the floor and all 10 of his free-throw attempts. Dorian Finney-Smith had nine points and 10 rebounds.

FLORIDA STATE (10-6, 1-1 ACC)

Player	MP	FG	FT	TR	PF	Α	TO	Blk	Stl	TP
Luke Loucks, g	32	2-5	1-2	3	2	5	2	0	0	7
Deividas Dulkys, g	22	1-4	2-2	6	1	1	2	5	0	4
Michael Snaer, g	19	3-7	2-3	0	5	1	2	0	2	9
Bernard James, f	36	6-12	6-8	15	3	1	3	3	1	18
Xavier Gibson, c	15	1-6	0-0	2	3	0	1	3	1	2
Okaro White	19	1-3	2-2	6	4	0	2	2	0	4
Jeff Peterson	12	2-2	0-1	2	2	0	1	0	0	4
lan Miller	31	5-10	4-4	0	2	0	4	1	1	15
Terry Whisnant	4	0-0	0-0	0	0	0	1	0	0	0
Jon Kreft	10	0-2	0-0	2	3	0	1	1	0	0
TEAM				2						
Totals	200	21-51	17-22	38	25	8	19	15	5	63

VIRGINIA TECH (11-5, 0-2 ACC)

IVIP	FG	FI.	<u>IK</u>	PF	A	10	DIK	Sti	112
29	2-10	4-4	5	2	1	1	0	1	8
36	5-14	10-10	2	3	0	0	0	0	21
29	2-7	4-5	3	3	1	1	1	0	8
15	0-3	4-5	1	2	0	0	1	0	0
, f 36	4-9	0-0	10	1	3	3	0	1	9
14	0-3	0-0	1	2	0	4	0	1	0
18	2-4	0-0	4	5	0	1	1	0	4
5	1-1	0-1	0	1	0	2	1	0	2
18	2-8	3-4	3	1	1	0	0	2	7
			5						
200	18-59	21-24	34	20	6	12	4	5	59
	29 36 29 15 ,f 36 14 18 5	29 2-10 36 5-14 29 2-7 15 0-3 .f 36 4-9 14 0-3 18 2-4 5 1-1 18 2-8	29 2-10 4-4 36 5-14 10-10 29 2-7 4-5 15 0-3 4-5 ,f 36 4-9 0-0 14 0-3 0-0 18 2-4 0-0 5 1-1 0-1 18 2-8 3-4	29 2-10 4-4 5 36 5-14 10-10 2 29 2-7 4-5 3 15 0-3 4-5 1 ,f 36 4-9 0-0 10 14 0-3 0-0 1 18 2-4 0-0 4 5 1-1 0-1 0 18 2-8 3-4 3 5	29 2-10 4-4 5 2 36 5-14 10-10 2 3 29 2-7 4-5 3 3 15 0-3 4-5 1 2 ,f 36 4-9 0-0 10 1 14 0-3 0-0 1 2 18 2-4 0-0 4 5 5 1-1 0-1 0 1 18 2-8 3-4 3 1	29 2-10 4-4 5 2 1 36 5-14 10-10 2 3 0 29 2-7 4-5 3 3 1 15 0-3 4-5 1 2 0 ,f 36 4-9 0-0 10 1 3 14 0-3 0-0 1 2 0 18 2-4 0-0 4 5 0 5 1-1 0-1 0 1 0 18 2-8 3-4 3 1	29 2-10 4-4 5 2 1 1 36 5-14 10-10 2 3 0 0 29 2-7 4-5 3 3 1 1 15 0-3 4-5 1 2 0 3 14 0-3 0-0 10 1 3 3 14 0-3 0-0 1 2 0 4 18 2-4 0-0 4 5 0 1 5 1-1 0-1 0 1 0 2 18 2-8 3-4 3 1 1 0	29 2-10 4-4 5 2 1 1 0 36 5-14 10-10 2 3 0 0 0 0 29 2-7 4-5 3 3 1 1 1 1 1 1 1 1 1 1 1 1 1 1 1 1 1	29 2-10 4-4 5 2 1 1 0 1 36 5-14 10-10 2 3 0 0 0 0 0 0 29 2-7 4-5 3 3 1 1 1 0 0 1 1 1 0 0 1 1 1 0 0 1 1 1 1

3-Pointers.	VT 2 (Finney-Smith, Green)
	FSU 4 (Loucks 2, Miller, Snaer)
Blocks	VT 4 (Davila, Eddie, Raines, Rankin)
FSU 15	(Dulkys 5, Gibson 3, James 3, White 2, Kreft, Miller)
Steals	VT 5 (Barksdale 2, Brown, Hudson, Finney-Smith)
	FSU 5 (Snaer 2, Gibson, James, Miller)

Officials	Hess, Stephens, O'Connell
Technicals	None
Attendance	7,256
	•

Florida State	FG%41.2	3FG%30.8	FT%77.3
Virginia Tech	FG%30.5	3FG%16.7	FT%87.5
Florida State	30	33 —	63
Virginia Tech	21	38 —	59

GAME 17

BOSTON COLLEGE61, VIRGINIA TECH 59

JAN. 14, 2012 • 3 P.M. • CHESTNUT HILL, MASS.

Virginia Tech's late rally fell short and the Hokies lost to Boston College, 61-59, in the Conte Forum on Saturday afternoon. The loss drops Tech to 11-6 overall and 0-3 in the ACC, while Boston College improves to 7-10 overall and 2-1 in league play.

The Hokies played the game without leading scorer Erick Green, who sprained the lateral collateral ligament in his left knee in practice on Thursday afternoon and was not able to play. Green leads the Hokies in scoring, assists, steals and minutes played this season. Freshman Marquis Rankin got the start in place of Green.

The game was close throughout the first half, and BC took a 29-27 lead into intermission. The Eagles were able to extend the lead to as many as 11 points with 4:34 remaining in the game, but the Hokies hit four, three-point baskets in the closing minutes and cut the BC lead to 61-59 on a three-pointer by Jarell Eddie with less than one second remaining. Tech stole the inbounds pass, but was not able to get off a shot before the buzzer sounded and BC took the victory.

Virginia Tech's two seniors led the way for Tech, as Victor Davila scored 14 points and Dorenzo Hudson added 13 points in the loss. Dennis Clifford led BC with 15 points. Tech won the battle on the boards, out rebounding BC, 30-28, but shot 36.2 percent from the field.

VIRGINIA TECH (11-6, 0-3 ACC)

Player	IVIP	<u>ru</u>		<u> </u>	<u>rr</u>	<u> </u>	10	DIK	<u> Su</u>	IP
Dorenzo Hudson, g	34	4-9	5-6	3	1	2	7	0	0	13
Marquis Rankin, g	23	0-8	4-4	4	5	3	3	0	1	4
Jarell Eddie, g	34	2-8	2-2	4	3	0	4	0	2	8
Victor Davila, f	28	5-7	4-5	4	4	0	0	1	0	14
Dorian Finney-Smith	, f 30	0-4	0-0	8	4	1	1	1	1	0
Robert Brown	19	2-5	1-2	0	4	0	2	0	1	7
Cadarian Raines	12	3-5	1-3	2	2	0	0	0	1	7
C.J. Barksdale	20	1-1	4-6	4	0	0	0	0	1	6
TEAM				1						
Totals	200	17-47	21-28	3 30	23	6	17	2	7	59

BOSTON COLLEGE (7-10, 2-1 ACC)

Player	IVIP	FG	<u>FI</u>	<u>IK</u>	PF.	Α_	10	DIK	Sti	IP
Jordam Daniels, g	25	3-6	0-0	0	2	2	1	0	0	8
Matt Humphrey, g	32	5-12	4-6	8	3	1	5	1	4	14
Lonnie Jackson, g	33	1-5	3-4	1	3	4	4	0	2	6
Ryan Anderson, f	30	4-6	4-4	8	3	0	1	1	0	12
Dennis Clifford, c	32	5-11	5-6	4	2	0	3	0	0	15
Gabe Moton	20	1-2	1-2	1	2	0	1	0	0	4
John Cahill	2	0-0	0-0	0	0	0	0	0	0	0
Eddie Odio	7	0-0	0-2	2	1	0	0	0	0	0
KC Caudill	8	0-0	1-2	2	2	0	0	0	0	1
Patrick Heckmann	11	0-0	1-2	1	1	0	2	0	1	1
TEAM				1			2			
Totals	200	19-42	19-28	28	19	7	19	2	7	61

3-Pointers	VT 4 (Brown 2, Eddie 2)
	BC 4 (Daniels 2, Jackson, Moton)
Blocks	VT 2 (Davila, Finney-Smith)
	BC 2 (Anderson, Humphrey)
StealsV	T 7 (Eddie 2, Barksdale, Brown, Finney-Smith,
	Raines, Rankin)
	BC 7 (Humphrey 4, Jackson 2, Heckmann)

Officials Technicals Attendance		None		
Percentages: Virginia Tech Boston College	FG%36.2 FG%45.2			FT%75.0 FT%67.9
Virginia Tech Boston College	27 29	32 32	_	59 61

GAME 18

NORTH CAROLINA 82, VIRGINIA TECH 68

JAN. 19, 2012 • 9 P.M. • BLACKSBURG, VA.

Virginia Tech made eight 3-pointers in the first half and led at halftime, but the Hokies couldn't continue the hot shooting, and North Carolina ran away to an 82-68 ACC victory over Tech at Cassell Coliseum on Thursday night.

The loss marked Tech's fourth straight, as the Hokies fell to 11-7, 0-4 in the league. North Carolina, ranked No. 8 in both major polls, moved to 16-3, 3-1 in the ACC.

Behind Dorenzo Hudson, Tech drilled eight 3-pointers in the first half, with the senior guard canning four of them. As a result, the Hokies were able to take a 39-34 lead at

But the Tar Heels took control early in the second half. Trailing 44-36, North Carolina went on a 19-0 run and never looked back. Dorian Finney-Smith ended the run with two free throws at the 13:08 mark, but the Hokies didn't score again until Robert Brown drained a 3-pointer with 9:25 remaining. By then, Tech trailed by 13, 62-49.

North Carolina went on to lead by as many as 21, thanks largely to the play of Harrison Barnes. The sophomore scored a game-high 27 points, with 21 of those coming in the second half. John Henson and Tyler Zeller finished with double-doubles, as Henson scored 16 points and grabbed 16 rebounds and Zeller added 14 points and grabbed 11 boards.

The Tar Heels shot 51.7 percent in the second half and finished at 45.5. In contrast, the Hokies shot 33.3 percent in the second half and finished at 36.8 percent for the game.

Erick Green led the Hokies with 17 points, while Hudson - who did not start for the first time this season came off the bench to score 16. Jarell Eddie added 15 and Brown, who started in Hudson's place, had 12.

NORTH CAROLINA (16-3, 3-1 ACC)

Player	MP	FG	FT	TR	PF	Α	то	Blk	Stl	TP
Dexter Strickland, g	10	0-1	0-0	1	3	1	1	0	0	0
Kendall Marshall, g	37	4-7	1-1	4	3	8	5	0	0	9
John Henson, f	34	8-17	0-1	16	1	0	1	6	0	16
Harrison Barnes, f	32	8-14	10-12	6	1	0	2	1	3	27
Tyler Zeller, f	31	5-11	4-4	11	2	1	2	2	1	14
Stilman White	1	0-1	0-0	0	0	0	1	0	0	0
P.J. Hairston	15	1-2	3-3	3	0	1	0	0	0	6
Jackson Simmons	1	0-0	0-0	0	0	0	0	0	0	0
Justin Watts	3	1-1	0-0	2	0	0	0	0	0	2
Reggie Bullock	26	2-10	0-0	3	1	1	1	0	0	6
James Michael McAdo	o 10	1-2	0-0	1	0	0	1	0	0	2
TEAM				4						
Totals	200	30-66	18-21	51	11	12	14	9	4	82

VIRGINIA TECH (11-7, 0-4 ACC)

Player	MP	FG	FT	TR	PF	Α_	TO	BIK	Sti	<u>TP</u>
Robert Brown, g	32	5-15	0-0	1	1	3	2	0	1	12
Erick Green, g	34	7-14	0-0	3	0	5	1	0	3	17
Jarell Eddie, g	36	5-12	1-2	6	1	2	1	0	0	15
Victor Davila, f	25	1-4	0-0	8	4	0	1	0	0	2
Dorian Finney-Smith	, f 12	0-5	2-2	1	5	0	2	0	1	2
Cadarian Raines	15	1-2	0-0	2	1	0	0	2	0	2
Dorenzo Hudson	24	5-9	2-2	1	1	0	0	0	1	16
Marquis Rankin	12	1-4	0-0	2	1	3	0	1	0	2
C.J. Barksdale	10	0-3	0-0	1	3	1	0	0	0	0
TEAM				3			1			
Totals	200	25-68	5-6	28	17	14	8	3	6	68

3-Pointers......VT13 (Eddie 4, Hudson 4, Green 3, Brown 2)UNC 4 (Bullock 2, Barnes, Hairston) VT 3 (Raines 2, Rankin) ...UNC 9 (Henson 6, Zeller 2, Barnes) Steals.....VT 6 (Green 3, Brown, Finney-Smith, Hudson) UNC 4 (Barnes 3, Zeller 1)

Officials	Kersey, Ayers, Cahill
Technicals	None
Attendance	

Percentages:

North Carolina Virginia Tech				FT%85.7 FT%83.3			
North Carolina Virginia Tech	34 39	48 29	_	82 68			

VIRGINIA TECH 47, VIRGINIA 45

JAN. 22, 2012 • 6 P.M. • CHARLOTTESVILLE, VA.

Virginia Tech guard **Dorenzo Hudson** drained a 3-pointer with 16.5 seconds left, and that turned out to be the game winner as the Hokies knocked off in-state rival Virginia 47-45.

The win marked Tech's first over a ranked team on the road since beating No. 12 Clemson on Feb. 25, 2009.

Erick Green gave the Hokies a 42-41 lead on two free throws with 1:52 remaining. UVa's Mike Scott then turned the ball over, and Tech capitalized, as Hudson hit a short shot with 1:11 left to give the Hokies a 44-41 lead.

Jontel Evans cut the lead to 44-43 with a basket with 50.4 seconds remaining. Tech got the ball, and then called a timeout with 26.4 ticks to go-11 on the shot clock. Coming out of the timeout, the Hokies worked the ball to Hudson in the corner, and he buried it with 16.5 seconds left in the game to give Tech a 47-43 lead.

UVa cut the lead to 47-45 with a second remaining after a Joe Harris basket. The Cavaliers fouled Tech's **Robert Brown** before any time ran off the clock, but Brown missed the front end of a one-and-one, giving UVa one last chance.

Coming out of a timeout, Harris tried to throw a length-of-the-court pass to Scott, but he threw it too far and the pass went off Scott's hand out of bands. Tech then ran out the clock to seal things.

Green paced the Hokies with 15 points, while Hudson came off the bench for the second straight game and scored 12. He scored 16 in Tech's previous game against North Carolina.

Three Virginia players scored 10 points each – Scott, Harris and Evans – but the Cavaliers were victimized by poor shooting, both from the field and from the free-throw line. UVa shot 32.6 percent from the floor and 63.6 percent from the free-throw line.

VIRGINIA TECH (12-7, 1-4 ACC)

Player	MP	FG	FT	TR	PF	Α	TO	Blk	Stl	TP	
Victor Davila, f	22	1-2	0-0	5	3	1	2	0	0	2	
Dorian Finney-Smith,	f 17	0-1	0-0	1	1	0	2	0	0	0	
Jarell Eddie, f	37	3-8	0-0	10	0	2	3	0	0	8	
Robert Brown, g	33	2-7	0-0	1	1	5	3	1	2	4	
Erick Green, g	35	5-11	3-5	2	4	2	0	1	2	15	
Cadarian Raines	9	1-4	0-0	2	3	0	0	0	0	2	
Dorenzo Hudson	27	5-7	1-2	1	4	0	2	0	1	12	
Marquis Rankin	8	1-1	0-0	1	2	0	1	0	0	2	
C.J. Barksdale	12	1-1	0-0	2	1	0	0	0	0	2	
TEAM				2							
Totals	200	19-42	4-7	27	19	10	13	2	5	47	

VIRGINIA (15-3, 2-2 ACC)

Player	MP	FG	FT	TR	PF	Α	TO	Blk	Stl	TP	
Mike Scott, f	36	4-9	2-2	6	0	0	3	0	0	10	
Akil Mitchell, f	25	1-3	0-0	1	3	1	0	0	1	2	
Jontel Evans, g	30	4-12	1-5	2	4	0	3	0	3	10	
Joe Harris, g	37	4-8	2-4	7	2	1	3	1	1	10	
Sammy Zeglinski, g	37	0-7	5-6	7	2	1	1	0	0	5	
Paul Jasperson	4	0-1	0-0	0	0	0	0	0	0	0	
Malcolm Brogdon	25	2-5	4-5	2	2	1	2	0	0	8	
Darion Atkins	6	0-1	0-0	4	0	0	0	0	0	0	
TEAM				5							
Totals	200	15-46	14-22	34	13	4	12	1	5	45	

3-Pointers	VT 5 (Eddie 2, Green 2, Hudson)
	UVa 1 (Evans)
Blocks	VT 2 (Brown, Green)
	UVa 1 (Harris)
Steals	VT 5 (Brown 2, Green 2, Hudson)
	UVa 5 (Evans 3, Harris, MItchell)

Officials	Luckie, Kitts, Cirbin
Technicals	None
Attendance	14 021

Percentages:

Virginia Tech Virginia	FG%45.2 FG%32.6			FT%57.1 FT%63.6
Virginia Tech	23	24	_	47
Virginia	19	26		45

GAME 20

VIRGINIA TECH vs. BYU

JAN. 25, 2012 • 7 P.M. • BLACKSBURG, VA.

GAME 21

VIRGINIA TECH AT MARYLAND

JAN. 28, 2012 • 2:30 P.M. • COLLEGE PARK, MD.

THE STAT CREW SYSTEM Virginia Tech Combined Team Statistics (as of Jan 23, 2012) All games

RECORD:	OVERALL	HOME	AWAY	NEUTRAL
ALL GAMES	12-7	8-3	3-3	1-1
CONFERENCE	1-4	0-2	1-2	0-0
NON-CONFERENCE	11-3	8-1	2-1	1-1

					Total		3-Poir	nt	F-Thro	w	1	Rebou	nds									
##	Player	gp-gs	min	avg	fg-fga	fg%	3fg-fga	3fg%	ft-fta	ft%	off	def	tot	avg	pf	dq	а	to	blk	stl	pts	avg
11	Erick Green	17-16	564	33.2	95-197	.482	26-64	.406	57-66	.864	12	45	57	3.4	29	0	55	28	4	27	273	16.1
05	Dorenzo Hudson	19-17	564	29.7	73-177	.412	17-60	.283	59-68	.868	17	37	54	2.8	30	0	31	39	2	14	222	11.7
31	Jarell Eddie	19-19	505	26.6	59-129	.457	33-66	.500	34-39	.872	11	87	98	5.2	54	0	22	28	8	10	185	9.7
01	Robert Brown	19-2	416	21.9	52-138	.377	25-77	.325	20-29	.690	7	24	31	1.6	35	0	36	27	7	17	149	7.8
14	Victor Davila	19-19	415	21.8	49-94	.521	0-0	.000	26-43	.605	21	52	73	3.8	54	2	10	25	13	8	124	6.5
15	Dorian Finney-Smith	19-19	563	29.6	36-111	.324	13-37	.351	32-50	.640	50	92	142	7.5	54	2	42	39	15	14	117	6.2
21	Tyrone Garland	8-1	86	10.8	13-26	.500	2-9	.222	9-12	.750	3	1	4	0.5	8	0	10	10	0	3	37	4.6
04	Cadarian Raines	19-0	282	14.8	37-73	.507	0-0	.000	11-22	.500	37	37	74	3.9	47	3	9	15	18	15	85	4.5
42	C.J. Barksdale	19-0	237	12.5	21-44	.477	0-0	.000	22-29	.759	27	32	59	3.1	17	0	7	9	5	7	64	3.4
10	Marquis Rankin	12-2	136	11.3	9-33	.273	2-9	.222	4-7	.571	3	9	12	1.0	15	1	16	11	3	4	24	2.0
25	Will Johnston	4-0	8	2.0	1-3	.333	1-3	.333	0-0	.000	0	0	0	0.0	0	0	0	0	0	0	3	8.0
24	Joey Racer	5-0	14	2.8	1-6	.167	0-2	.000	0-0	.000	2	2	4	8.0	1	0	0	4	0	0	2	0.4
02	Joey van Zegeren	3-0	10	3.3	0-0	.000	0-0	.000	0-0	.000	0	0	0	0.0	2	0	0	0	1	0	0	0.0
	Team										30	30	60					7				
	Total	19	3800		446-1031	.433	119-327	.364	274-365	.751	220	448	668	35.2	346	8	238	242	76	119	1285	67.6
	Opponents	19	3800		408-1029	.397	75-295	.254	250-364	.687	234	407	641	33.7	330	-	183	253	83	100	1141	60.1

TEAM STATISTICS	VT	OPP
SCORING	1285	1141
Points per game	67.6	60.1
Scoring margin	+7.6	-
FIELD GOALS-ATT	446-1031	408-1029
Field goal pct	.433	.397
3 POINT FG-ATT	119-327	75-295
3-point FG pct	.364	.254
3-pt FG made per game	6.3	3.9
FREE THROWS-ATT	274-365	250-364
Free throw pct	.751	.687
F-Throws made per game	14.4	13.2
REBOUNDS	668	641
Rebounds per game	35.2	33.7
Rebounding margin	+1.4	-
ASSISTS	238	183
Assists per game	12.5	9.6
TURNOVERŠ	242	253
Turnovers per game	12.7	13.3
Turnover margin	+0.6	-
Assist/turnover ratio	1.0	0.7
STEALS	119	100
Steals per game	6.3	5.3
BLOCKS	76	83
Blocks per game	4.0	4.4
ATTENDANCE	84088	72835
Home games-Avg/Game	11-7644	6-9344
Neutral site-Avg/Game	-	2-8385
•		

Score by Periods	1st	2nd	l otals
Virginia Tech	569	716	1285
Opponents	486	655	1141

	Date	Opponent		Score	Att.
	11/12/11	EAST TENNESSEE STATE	W	64-53	7189
	11/14/11	MONMOUTH	W	91-46	3052
	11/15/11	FLORIDA INTERNATIONAL	W	78-63	3148
	11/23/11	vs SYR	L	58-69	8293
	11-25-11	vs OSU	W	59-57	8477
	11/27/11	ST. BONAVENTURE	W	73-64	8710
	11/30/11	at Minnesota	L	55-58	10487
	12/04/11	KANSAS STATE	L	61-69	8782
	12/07/11	at Rhode Island	W	78-67	3982
	12/11/11	NORFOLK STATE	W	73-60	8869
	12/17/11	CAMPBELL	W	85-60	8854
	12/19/11	NORTH FLORIDA	W	84-55	8818
	12/22/11	EASTERN MICHIGAN	W	71-50	9563
	12-31-11	at OSU	W	67-61	12500
×	01/07/12	at Wake Forest	L	55-58	10037
*	01/10/12	FLORIDA STATE	L	59-63	7256
×	1-14-12	at Boston College	L	59-61	5038
×	01/19/12	NORTH CAROLINA	L	68-82	9847
×	01/22/12	at Virginia	W	47-45	14021

^{* -} Conference game

THE STAT CREW SYSTEM Virginia Tech Combined Team Statistics (as of Jan 23, 2012) Conference games

RECORD:	OVERALL	HOME	AWAY	NEUTRAL
ALL GAMES	1-4	0-2	1-2	0-0
CONFERENCE	1-4	0-2	1-2	0-0
NON-CONFERENCE	0-0	0-0	0-0	0-0

					Total		3-Poi	nt	F-Thro	ow	- 1	Rebou	nds									
##	Player	gp-gs	min	avg	fg-fga	fg%	3fg-fga	3fg%	ft-fta	ft%	off	def	tot	avg	pf	dq	а	to	blk	stl	pts	avg
11	Erick Green	4-4	142	35.5	26-57	.456	7-20	.350	13-15	.867	2	12	14	3.5	10	0	13	4	2	7	72	18.0
05	Dorenzo Hudson	5-3	147	29.4	20-48	.417	5-15	.333	12-14	.857	4	8	12	2.4	9	0	6	12	1	4	57	11.4
31	Jarell Eddie	5-5	154	30.8	16-42	.381	12-26	.462	7-9	.778	5	21	26	5.2	11	0	5	13	2	2	51	10.2
01	Robert Brown	5-2	121	24.2	11-36	.306	5-20	.250	2-4	.500	2	1	3	0.6	9	0	9	11	1	6	29	5.8
14	Victor Davila	5-5	118	23.6	10-20	.500	0-0	.000	6-9	.667	8	17	25	5.0	15	0	1	4	2	0	26	5.2
04	Cadarian Raines	5-0	66	13.2	7-17	.412	0-0	.000	1-3	.333	9	3	12	2.4	12	1	0	1	4	2	15	3.0
42	C.J. Barksdale	5-0	67	13.4	4-14	.286	0-0	.000	7-10	.700	5	6	11	2.2	5	0	2	0	0	3	15	3.0
10	Marquis Rankin	5-1	57	11.4	4-20	.200	0-4	.000	4-5	.800	1	7	8	1.6	10	1	6	6	2	1	12	2.4
15	Dorian Finney-Smith	5-5	128	25.6	4-20	.200	1-7	.143	2-2	1.000	4	23	27	5.4	12	1	4	8	1	5	11	2.2
25	Will Johnston	1-0	0	0.0	0-0	.000	0-0	.000	0-0	.000	0	0	0	0.0	0	0	0	0	0	0	0	0.0
	Team										8	4	12					1				
	Total	5	1000		102-274	.372	30-92	.326	54-71	.761	48	102	150	30.0	93	3	46	60	15	30	288	57.6
	Opponents	5	1000		105-257	.409	21-71	.296	78-106	.736	65	128	193	38.6	80	-	44	80	33	24	309	61.8

TEAM STATISTICS	VT	OPP
SCORING	288	309
Points per game	57.6	61.8
Scoring margin	-4.2	-
FIELD GOALS-ATT	102-274	105-257
Field goal pct	.372	.409
3 POINT FG-ATT	30-92	21-71
3-point FG pct	.326	.296
3-pt FG made per game	6.0	4.2
FREE THROWS-ATT	54-71	78-106
Free throw pct	.761	.736
F-Throws made per game	10.8	15.6
REBOUNDS	150	193
Rebounds per game	30.0	38.6
Rebounding margin	-8.6	-
ASSISTS	46	44
Assists per game	9.2	8.8
TURNOVERS	60	80
Turnovers per game	12.0	16.0
Turnover margin	+4.0	-
Assist/turnover ratio	0.8	0.6
STEALS	30	24
Steals per game	6.0	4.8
BLOCKS	15	33
Blocks per game	3.0	6.6
ATTENDANCE	17103	29096
Home games-Avg/Game	2-8552	3-9699
Neutral site-Avg/Game	-	0-0

Score by Periods	1st	2nd	Totals
Virginia Tech	134	154	288
Opponents	144	165	309

	Date	Opponent		Score	Att.
*	01/07/12	at Wake Forest	L	55-58	10037
*	01/10/12	FLORIDA STATE	L	59-63	7256
*	1-14-12	at Boston College	L	59-61	5038
*	01/19/12	NORTH CAROLINA	L	68-82	9847
*	01/22/12	at Virginia	W	47-45	14021

^{* -} Conference game

THE STAT CREW SYSTEM
Virginia Tech Team Game-by-Game Comparison (as of Jan 23, 2012)
All games

Opponent	1st	2nd	Score	Mar	Total FG	FG Pct	3-Pointers	3FG Pct	Free Throws	FT Pct	Rebo	unds	Assist	T/Over	Block	Steal	Fouls
EAST TENNESSEE STATE	24/21	40/32	64-53	+11	19-48/19-64	.396/.297	5-18/2-17	.278/.118	21-30/13-22	.700/.591	42/39	+3	13/4	15/13	9/1	7/5	19/19
MONMOUTH	42/24	49/22	91-46	+45	30-48/15-56	.625/.268	10-15/1-17	.667/.059	21-35/15-29	.600/.517	40/35	+5	20/4	14/15	6/0	8/3	24/23
FLORIDA INTERNATIONAL	33/26	45/37	78-63	+15	28-54/20-57	.519/.351	7-19/4-16	.368/.250	15-19/19-23	.789/.826	35/29	+6	20/9	16/11	5/3	3/7	22/21
SYR	29/27	29/42	58-69	(11)	20-47/28-58	.426/.483	8-19/7-15	.421/.467	10-12/6-8	.833/.750	27/32	(5)	15/17	16/9	3/6	5/8	15/14
OSU	32/23	27/34	59-57	+2	18-57/20-49	.316/.408	4-16/3-17	.250/.176	19-30/14-21	.633/.667	46/35	+11	7/9	11/11	4/5	6/3	20/25
ST. BONAVENTURE	25/21	48/43	73-64	+9	23-47/24-63	.489/.381	7-15/5-16	.467/.313	20-25/11-13	.800/.846	28/36	(8)	13/14	10/13	6/1	6/3	17/20
Minnesota	28/25	27/33	55-58	(3)	20-53/24-48	.377/.500	8-17/2-13	.471/.154	7-7/8-15	1000/.533	32/30	+2	12/17	12/9	3/5	6/9	17/12
KANSAS STATE	28/22	33/47	61-69	(8)	22-65/23-55	.338/.418	3-18/3-13	.167/.231	14-21/20-33	.667/.606	45/42	+3	6/10	13/12	5/6	6/8	27/18
Rhode Island	28/27	50/40	78-67	+11	30-55/22-55	.545/.400	7-16/2-11	.438/.182	11-13/21-24	.846/.875	33/29	+4	17/10	14/11	5/4	9/5	20/12
NORFOLK STATE	39/34	34/26	73-60	+13	25-59/22-45	.424/.489	7-15/5-14	.467/.357	16-20/11-17	.800/.647	36/28	+8	10/10	9/13	3/7	5/3	16/18
CAMPBELL	32/29	53/31	85-60	+25	29-53/26-59	.547/.441	5-12/1-12	.417/.083	22-27/7-14	.815/.500	27/33	(6)	17/10	9/15	3/3	7/5	16/19
NORTH FLORIDA	40/31	44/24	84-55	+29	32-59/21-51	.542/.412	7-17/5-16	.412/.313	13-16/8-15	.813/.533	37/25	+12	19/9	12/16	5/2	11/4	15/13
EASTERN MICHIGAN	27/9	44/41	71-50	+21	24-53/16-57	.453/.281	7-22/6-25	.318/.240	16-22/12-13	.727/.923	43/31	+12	17/7	15/13	2/4	7/7	11/19
OSU	28/23	39/38	67-61	+6	24-59/23-55	.407/.418	4-16/8-22	.250/.364	15-17/7-11	.882/.636	47/24	+23	6/9	16/12	2/3	3/6	14/17
Wake Forest	24/32	31/26	55-58	(3)	23-58/20-52	.397/.385	6-22/8-18	.273/.444	3-6/10-13	.500/.769	31/42	(11)	10/13	10/16	4/6	7/3	14/12
FLORIDA STATE	21/30	38/33	59-63	(4)	18-59/21-51	.305/.412	2-12/4-13	.167/.308	21-24/17-22	.875/.773	34/38	(4)	6/8	12/19	4/15	5/5	20/25
Boston College	27/29	32/32	59-61	(2)	17-47/19-42	.362/.452	4-14/4-12	.286/.333	21-28/19-28	.750/.679	30/28	+2	6/7	17/19	2/2	7/7	23/19
NORTH CAROLINA	39/34	29/48	68-82	(14)	25-68/30-66	.368/.455	13-31/4-14	.419/.286	5-6/18-21	.833/.857	28/51	(23)	14/12	8/14	3/9	6/4	17/11
Virginia	23/19	24/26	47-45	+2	19-42/15-46	.452/.326	5-13/1-14	.385/.071	4-7/14-22	.571/.636	27/34	(7)	10/4	13/12	2/1	5/5	19/13

Note: Game totals are displayed in the format TEAM/OPPONENT for each category

THE STAT CREW SYSTEM Virginia Tech Points-Rebounds-Assists (as of Jan 23, 2012) All games

EAST TENNESSES STATE 11/12/11 84-53 w 12-3-0 0-0-0 0-2-0 9-2-1 DNP DNP 7-6-3 MONNOMOUTH 111/41/11 91-16 w 12-3-0 0-0-0 5-6-2 184-3 DNP 11-2-5 65-0 FLORIDA INTERNATIONAL 111/5/11 78-63 w 2-2-3 0-0-0 2-1-1 315-5-2 DNP 12-2-0 11-7-2 ws SYR 11/23/11 88-69 L 3-1-3 DNP 3-1-0 13-2-2 DNP 14-5-2 62-0 vs SYR 11/23/11 88-69 L 3-1-3 DNP 3-1-0 13-2-2 DNP 14-5-2 62-0 vs SYR SYR 11/23/11 73-64 w 5-2-4 DNP 3-1-0 DNP 3-1-0 DNP 18-1-1 2-5-1 ST BONAVENTURE 11/27/11 73-64 w 5-2-4 DNP 6-4-0 8-3-1 DNP 18-1-1 2-5-1 ST BONAVENTURE 11/27/11 73-64 w 5-2-4 DNP 6-4-0 8-3-1 DNP 18-1-1 2-5-1 AND 14-5-2 DNP 18-1-1 2-5-1 DNP					01	02	04	05	10	11	14
MONMOUTH	Opponent	Date	Score		BROWN,ROBE	ZEGEREN,JO	RAINES,CAD	HUDSON,DOR	RANKIN,MAR	GREEN,ERIC	DAVILA,VIC
FLORIDA INTERNATIONAL 11/15/11 78-83 w 2.2-3 0-0-0 2-1-1 31-5-2 DNP 12-2-0 11-7-2 ws SYR 11/29/11 58-69 L 3-1-3 DNP 3-1-0 13-2-2 DNP 14-5-2 62-0 ws OSU 11-25-11 59-57 w 8-1-1 DNP 3-1-0 13-2-2 DNP 14-5-2 62-0 ws OSU 11-25-11 59-57 w 8-1-1 DNP 3-1-0 13-2-2 DNP 14-5-2 62-0 ws OSU 11-25-11 59-57 w 8-1-1 DNP 3-1-0 13-2-2 DNP 18-1-1 25-1 ST. BONAVENTURE 11/27/11 73-64 w 5-2-4 DNP 6-4-0 8-3-1 DNP 19-3-4 13-2-0 at Rhonesla 11/30/11 55-58 L 13-1-3 DNP 6-5-0 7-4-0 2-1-1 14-7-3 11-0 at Rhonesla Island 12/07/11 78-67 w 2-1-3 DNP 6-5-0 7-4-0 2-1-1 14-7-3 11-0 at Rhonesla Island 12/07/11 78-67 w 2-1-3 DNP 12-4-1 8-3-4 0-0-1 24-2-1 0-1-0 NORFOLK STATE 12/11/11 73-60 w 5-5-1 DNP 10-7-2 7-2-1 0-1-2 12-4-1 6-0-0 CAMPBELL 12/17/11 85-60 w 5-5-1 DNP 10-7-2 7-2-1 0-1-2 12-4-1 6-0-0 CAMPBELL 12/17/11 85-60 w 5-5-1 DNP 10-7-2 7-2-1 0-1-2 12-4-1 6-0-0 NORTH-ELORIDA 12/19/11 71-50 w 9-0-0 DNP 10-4-1 8-2-3 6-0-1 12-3-4 54-1 at OSU 12-3-1-1 16-7-61 w 8-4-1 DNP 4-11-0 16-3-1 0-2-4 12-1-8 8-2-1 8-2	EAST TENNESSEE STATE	11/12/11	64-53	W	12-3-0	0-0-0	0-2-0		DNP	DNP	7-6-3
vs SYR 11/23/11 58.69 L 3-1-3 DNP 3-1-0 13-2-2 DNP 14-5-2 6-2-0 vs OSU 11-25-11 59-57 w 8-1-1 DNP 3-9-1 7-3-1 DNP 18-1-1 25-1 SF. BONAVENTURE 11/27/11 73-64 w 52-4 DNP 6-40 8-3-1 DNP 18-1-1 25-1 at Minnesota 11/30/11 55-88 L 13-1-3 DNP 6-40 0-3-3 DNP 25-44 10-7-0 ARNAS STATE 12/01/11 78-67 w 2-1-3 DNP 12-4-1 8-3-4 0-0-1 24-2-1 0-1-0 NORTOLK STATE 12/11/11 73-60 w 5-5-1 DNP 10-7-2 7-2-1 0-1-2 12-4-1 6-0-0 AGMPBELL 12/11/11 78-60 w 55-1-3 DNP 5-3-1 15-1 15-1 0-1-0 10-2 12-2-1 0-1-0 12-4-1 15-2 2-2-1 12-1-1	MONMOUTH	11/14/11	91-46	W	19-1-3	0-0-0	5-6-2		DNP		6-5-0
VS OSU 11-25-11 59-57 W 8-1-1 DNP 3-9-1 7-3-1 DNP 18-1-1 2-5-1 ST B DNAVENTURE 11/27/11 73-64 W 5-2-4 DNP 6-4-0 8-3-1 DNP 19-3-4 10-7-0 KANSAS STATE 12/04/11 61-99 L 15-3-1 DNP 6-5-0 7-4-0 2-1-1 14-7-3 11-10 At Rhode Island 12/07/11 78-67 w 2-1-3 DNP 12-4-1 8-3-4 0-0-1 24-2-1 0-1-0 CAMPBELL 12/17/11 78-60 w 5-5-1 DNP 15-3-1 15-1-3 4-0-1 12-2-6 15-3-0 NORTH FLORIDA 12/19/11 78-50 w 5-1-3 DNP 5-3-1 15-1-3 4-0-1 12-2-6 15-3-0 NORTH FLORIDA 12/19/11 78-50 w 5-1-3 DNP 5-3-1 15-1-3 4-0-1 12-2-6 15-3-0 AUSTATION TO TALL 12-1-3 1-1-3 <t< td=""><td>FLORIDA INTERNATIONAL</td><td>11/15/11</td><td>78-63</td><td>W</td><td>2-2-3</td><td>0-0-0</td><td>2-1-1</td><td>31-5-2</td><td>DNP</td><td>12-2-0</td><td></td></t<>	FLORIDA INTERNATIONAL	11/15/11	78-63	W	2-2-3	0-0-0	2-1-1	31-5-2	DNP	12-2-0	
ST. BONAVENTURE 11/27/11 73-64 w 5-2-4 DNP 6-4-0 8-3-1 DNP 19-3-4 13-2-0 at Minnesota 11/30/11 55-58 I 13-1-3 DNP 0-1-0 0-3-3 DNP 25-4-4 107-0 10-1 at Rhode Island 12/07/11 78-67 w 2-1-3 DNP 6-5-0 7-4-0 2-1-1 147-3 1-1-0 tat Rhode Island 12/07/11 78-67 w 2-1-3 DNP 12-4-1 8-3-4 0-0-1 24-2-1 0-1-0 NORFOLK STATE 12/11/11 73-60 w 5-5-1 DNP 10-7-2 7-2-1 0-1-2 12-4-1 6-0-0 CAMPBELL 12/17/11 88-60 w 5-1-3 DNP 5-3-1 151-3 4-0-1 12-2-6 153-0 NORTH FLORIDA 12/19/11 84-55 w 14-3-1 DNP 4-1-10 16-3-1 0-2-4 12-1-8 8-2-1 EASTERN MICHIGAN 12/22/11 71-50 w 9-0-0 DNP 10-4-1 8-2-3 6-0-1 12-3-4 5-4-1 at OSU 12-3-1-1 67-61 w 8-4-1 DNP 4-4-0 18-5-0 0-0-0 16-7-3 8-3-1 at Wake Forest 01/07/12 55-58 L 6-0-1 DNP 0-2-0 8-2-3 2-1-0 19-7-6 8-7-0 EASTERN EASTERN EASTER 11/12/11 86-82 L 12-1-3 DNP 4-4-0 8-5-1 2-0-0 21-2-0 0-1-0 at Boston College 1-14-12 59-61 L 7-0-0 DNP 7-2-0 13-3-2 4-4-3 DNP 14-4-0 NORTH CAROLINA 01/19/12 86-82 L 12-1-3 DNP 2-2-0 16-1-0 2-2-3 17-3-5 2-8-0 at Virginia 01/22/12 47-45 w 4-1-5 DNP 2-2-0 12-1-0 2-1-0 15-2-2 2-5-1 **Opponent Date Score FINNEY-SMI GARLAND, TY RACER, JOY JOHNSTOWN EDDIE, JARE BARKSDALE, EAST TENNESSEE STATE 11/12/11 64-53 w 10-16-5 13-0-3 DNP DNP 8-2-1 5-7-0 NORDH T-4-5 0-1-0 NS SYR 11/23/11 58-69 L 2-7-3 0-0-0 DNP DNP DNP 17-4-5 0-1-0 NS SYR 11/23/11 58-69 L 2-7-3 0-0-0 DNP DNP DNP 17-4-5 0-1-0 NS SYR 11/23/11 58-69 L 2-7-3 0-0-0 DNP DNP DNP 17-4-5 0-1-0 NS SYR 11/23/11 58-69 L 2-7-3 0-0-0 DNP DNP DNP 4-7-1 3-1-0 SYR BARKSDALE, EAST TENNESSEE STATE 11/12/11 68-82 L 3-6-1 0-0-0 DNP DNP DNP 4-7-1 3-1-0 SYR BARKSDALE 11/23/11 58-69 L 2-7-3 0-0-0 DNP DNP DNP 4-7-1 3-1-0 SYR BARKSDALE 11/23/11 58-69 L 2-7-3 0-0-0 DNP DNP DNP 4-7-1 3-1-0 SYR BARKSDALE 11/23/11 58-69 L 2-7-3 0-0-0 DNP DNP DNP 4-7-1 3-1-0 SYR BARKSDALE 11/23/11 58-69 L 2-7-3 0-0-0 DNP DNP DNP 4-7-1 3-1-0 SYR BARKSDALE 11/23/11 58-69 L 2-7-3 0-0-0 DNP DNP DNP 4-7-1 3-1-0 SYR BARKSDALE 11/23/11 58-69 L 2-7-3 0-0-0 DNP DNP DNP 4-7-1 3-3-0 SYR BARKSDALE 11/23/11 58-69 L 2-7-3 0-0-0 DNP DNP DNP 4-7-1 3-3-0 SYR BARKSDALE 11/23/11 58-69 L 2-7	vs SYR	11/23/11	58-69	L	3-1-3	DNP	3-1-0	13-2-2	DNP	14-5-2	6-2-0
at Minnesota 11/30/11 55-58 L 13-1-3 DNP 0-1-0 0-3-3 DNP 25-4-4 10-7-0 (AND-SAS STATE 1204/11 61-69 L 15-3-1 DNP 6-5-0 7-2-1 14-7-3 1-1-0 NCRFICK STATE 1204/11 73-60 W 5-5-1 DNP 12-4-1 8-3-4 0-1-1 24-2-1 0-1-0 NORFOLK STATE 12/11/11 73-60 W 5-5-1 DNP 10-7-2 7-2-1 0-1-2 12-4-1 6-0-0 CAMPBELL 12/17/11 85-60 W 5-5-1 DNP 10-7-2 7-2-1 0-1-2 12-4-1 6-0-0 CAMPBELL 12/17/11 85-60 W 5-5-1 DNP 10-7-2 7-2-1 0-1-2 12-4-1 6-0-0 CAMPBELL 12/17/11 85-60 W 5-5-1 DNP 10-7-2 7-2-1 0-1-2 12-4-1 6-0-0 CAMPBELL 12/17/11 85-60 W 5-5-3 DNP 5-3-1 15-1-3 4-0-1 12-2-6 15-3-0 NORTH FLORIDA 12/19/11 84-55 W 14-3-1 DNP 4-11-0 16-3-1 0-2-4 12-1-8 8-2-1 EASTERN MICHIGAN 12/29/11 71-50 W 9-0-0 DNP 10-4-1 8-2-3 6-0-1 12-3-4 5-4-1 at OSU 12-3-1-11 67-61 W 8-4-1 DNP 4-4-0 18-5-0 0-0-0 16-7-3 8-3-1 at Wake Forest 01/07/12 55-68 L 6-0-1 DNP 0-2-0 8-2-3 2-1-0 19-7-6 8-7-0 FLORIDA STATE 01/10/12 59-63 L 0-1-0 DNP 4-4-0 8-5-1 2-0-0 21-2-0 0-1-0 at Boston College 1-1-4-12 59-61 L 7-0-0 DNP 7-2-0 13-3-2 4-4-3 DNP 14-4-0 NORTH CAROLINA 01/19/12 68-82 L 12-1-3 DNP 2-2-0 16-1-0 2-2-3 17-3-5 2-9-0 at Virginia 01/22/12 47-45 W 4-1-5 DNP 2-2-0 15-1-0 2-1-0 15-2-2 2-5-1 NORTH CAROLINA 11/15/11 78-63 W 10-16-5 13-0-3 DNP DNP 8-2-1 5-7-0 MOMOMOUTH 11/14/11 91-66 W 1-7-3 18-2-1 0-0-0 DNP DNP 8-2-1 5-7-0 MOMOMOMOUTH 11/14/11 91-66 W 1-7-3 18-2-1 0-0-0 DNP DNP 17-4-5 0-1-0 Vis SVR 11/23/11 86-69 L 2-7-3 0-0-0 DNP DNP DNP 17-4-5 0-1-0 Vis SVR 11/23/11 86-69 L 2-7-3 0-0-0 DNP DNP DNP 17-4-5 0-1-0 Vis SVR 11/23/11 73-64 W 11-8-3 0-0-0 DNP DNP DNP 17-4-5 0-1-0 Vis SVR 11/23/11 73-64 W 11-8-3 0-0-0 DNP DNP DNP 17-4-5 0-1-0 Vis SVR 11/23/11 73-64 W 11-8-3 0-0-0 DNP DNP DNP 17-4-5 0-1-0 Vis SVR 11/23/11 73-64 W 11-8-3 0-0-0 DNP DNP DNP 17-4-5 0-1-0 Vis SVR 11/23/11 73-64 W 11-8-3 0-0-0 DNP DNP DNP 17-4-5 0-1-0 Vis SVR 11/23/11 73-64 W 11-8-3 0-0-0 DNP DNP DNP 17-4-5 0-1-0 Vis SVR 11/23/11 73-64 W 11-8-3 0-0-0 DNP DNP DNP 11-4-1 0-2-0 At Minnesota 11/30/11 73-64 W 11-8-3 0-0-0 DNP DNP DNP DNP 15-6-2 6-7-2 NORFOLK STATE 12/11/11 73-60 W 6-5-2 DNP DNP DNP DNP 15-6-2 6-7-2 N	vs OSU	11-25-11	59-57	W	8-1-1	DNP	3-9-1		DNP		2-5-1
KANSAS STATE 12/04/11 61-69 L 15-3-1 DNP 6-5-0 7-4-0 2-1-1 14-7-3 1-1-0 at Rhode Island 12/07/11 78-67 w 2-1-3 DNP 12-4-1 8-3-4 0-0-1 24-2-1 0-1-0 NORFOLK STATE 12/11/11 78-60 w 5-5-1 DNP 10-7-2 7-2-1 0-1-0 12-2-6 15-3-0 NORTHEL 12/17/11 85-60 w 5-1-3 DNP 10-7-2 7-2-1 12-4-1 60-0 CAMPBELL 12/17/11 85-60 w 5-1-3 DNP 5-3-1 15-1-3 4-0-1 12-2-6 15-3-0 NORTHELORIDA 12/19/11 84-55 w 14-3-1 DNP 4-1-10 16-3-1 0-2-4 12-1-8 8-2-1 8-2-1 8-2-1 12-3-1 167-61 w 8-4-1 DNP 4-4-0 18-5-0 0-0-0 16-7-3 63-1 at Wake Forest 01/07/12 55-58 L 6-0-1 DNP 4-4-0 18-5-0 0-0-0 16-7-3 63-1 at Wake Forest 01/07/12 55-58 L 6-0-1 DNP 4-4-0 8-5-1 2-0-0 21-2-0 0-1-0 at Boston College 1-14-12 59-61 L 7-0-0 DNP 7-2-0 13-3-2 4-4-3 DNP 14-4-0 NORTH CAROLINA 01/19/12 68-82 L 12-1-3 DNP 2-2-0 16-1-0 2-2-3 17-3-5 2-8-0 at Virginia 01/22/12 47-45 w 4-1-5 DNP 2-2-0 12-1-0 2-1-0 15-2-2 2-5-1 MONMOUTH 11/14/11 91-46 w 1-7-3 18-2-1 0-0-0 DNP 8-2-1 57-0 NORMONOUTH 11/14/11 91-46 w 1-7-3 18-2-1 0-0-0 DNP 13-3-2 0-6-1 PLORIDA INTERNATIONAL 11/15/11 78-63 w 10-10-5 13-3-3 DNP DNP DNP 8-2-1 57-0 NORMONOUTH 11/15/11 78-63 w 10-10-5 13-3-3 DNP DNP DNP 8-2-1 57-0 NORMONOUTH 11/15/11 78-63 w 10-10-5 13-0-0 DNP DNP DNP 13-3-2 0-6-1 PLORIDA INTERNATIONAL 11/15/11 78-63 w 10-10-5 13-0-0 DNP DNP DNP 13-3-2 0-6-1 PLORIDA INTERNATIONAL 11/15/11 78-63 w 10-10-5 2-2-7-3 0-0-0 DNP DNP DNP 11-4-1 0-2-0 NS SYR 11/23/11 58-69 L 2-7-3 0-0-0 DNP DNP DNP 11-4-1 0-2-0 NS SYR 11/23/11 58-69 L 2-7-3 0-0-0 DNP DNP DNP 11-4-1 0-2-0 NS SYR 11/23/11 58-69 L 2-7-3 0-0-0 DNP DNP DNP 11-4-1 0-2-0 NORFOLK STATE 12/11/11 78-67 w 11-6-3 0-0-0 DNP DNP DNP 11-4-1 0-2-0 NORFOLK STATE 12/11/11 78-67 w 11-6-3 0-0-0 DNP DNP DNP 11-4-1 0-2-0 NORFOLK STATE 12/11/11 78-68 W 11-8-3 0-0-0 DNP DNP DNP 11-4-1 0-2-0 NORFOLK STATE 12/11/11 78-68 W 11-8-3 0-0-0 DNP DNP DNP 11-4-1 0-2-0 NORFOLK STATE 12/11/11 78-67 W 11-6-3 0-0-0 DNP DNP DNP 11-4-1 0-2-0 NORFOLK STATE 12/11/11 78-67 W 11-6-3 0-0-0 DNP DNP DNP 11-4-1 0-2-0 NORFOLK STATE 12/11/11 78-68 W 11-8-3 0-0-0 DNP DNP DNP 0-0-0 0-0-0 R4-0 8-2-0 NORFOLK STA	ST. BONAVENTURE	11/27/11	73-64	W	5-2-4	DNP	6-4-0	8-3-1	DNP	19-3-4	13-2-0
at Rhode Island 1207/11 78-67 W 2-1-3 DNP 12-4-1 8-3-4 0-0-1 24-2-1 0-1-0 NORFOLK STATE 12/11/11 73-60 W 5-5-1 DNP 10-7-2 7-2-1 0-1-2 12-4-1 6-0-0 CAMPBELL 12/17/11 85-60 W 5-5-1 DNP 5-3-1 15-1-3 4-0-1 12-2-6 15-3-0 NORTH FLORIDA 12/19/11 84-55 W 14-3-1 DNP 5-3-1 15-1-3 4-0-1 12-2-6 15-3-0 NORTH FLORIDA 12/19/11 84-55 W 14-3-1 DNP 4-11-0 16-3-1 0-2-4 12-1-8 82-1 EASTERN MICHIGAN 12/22/11 71-50 W 9-0-0 DNP 10-4-1 82-3 6-0-1 12-3-4 5-4-1 at OSU 12-3-1-11 67-61 W 8-4-1 DNP 4-4-0 18-5-0 0-0-0 16-7-3 8-3-1 at Wake Forest 01/07/12 55-58 L 6-0-1 DNP 0-2-0 82-3 2-1-0 19-7-6 8-7-0 FLORIDA STATE 01/10/12 59-63 L 0-1-0 DNP 4-4-0 8-5-1 2-0-0 21-2-0 0-1-0 at Boston College 1-1-4-12 59-61 L 7-0-0 DNP 7-2-0 13-3-2 4-4-3 DNP 14-0 NORTH CAROLINA 01/19/12 69-68 L 12-1-3 DNP 2-2-0 16-1-0 22-3 17-3-5 2-8-0 at Virginia 01/22/12 47-45 W 4-1-5 DNP 2-2-0 16-1-0 22-3 17-3-5 2-8-0 MOMMOUTH 11/14/11 91-46 W 11-7-3 18-2-1 0-0-0 DNP 13-2-2 0-6-1 FLORIDA INTERNATIONAL 11/15/11 78-63 W 11-1-3 18-2-1 0-0-0 DNP 13-3-2 0-6-1 FLORIDA INTERNATIONAL 11/15/11 78-63 W 14-10-5 2-0-5 2-1-0 DNP DNP 13-3-2 0-6-1 FLORIDA INTERNATIONAL 11/20/11 78-64 W 11-8-3 0-0-0 DNP DNP 17-4-5 0-1-0 vs SYR 11/20/11 78-67 W 11-8-3 0-0-0 DNP DNP 11-4-1 0-2-0 at Minnesota 11/30/11 78-67 W 11-8-3 0-0-0 DNP DNP DNP 11-4-1 0-2-0 at Minnesota 11/30/11 78-67 W 11-8-3 0-0-0 DNP DNP DNP 4-7-1 3-1-0 RANSAS STATE 12/11/11 73-64 W 11-8-3 0-0-0 DNP DNP DNP 4-7-1 3-1-0 RANSAS STATE 12/11/11 73-66 W 11-8-3 0-0-0 DNP DNP DNP 4-7-1 3-3-0 RANSAS STATE 12/11/11 78-67 W 11-8-3 0-0-0 DNP DNP DNP 4-7-1 3-3-0 RANSAS STATE 12/11/11 78-67 W 11-8-3 0-0-0 DNP DNP DNP 4-7-1 3-3-0 RANSAS STATE 12/11/11 78-67 W 11-8-3 0-0-0 DNP DNP DNP 4-7-1 3-3-0 RANSAS STATE 12/11/11 78-67 W 11-8-3 0-0-0 DNP DNP DNP 4-7-1 3-3-0 RANSAS STATE 12/11/11 78-67 W 11-8-3 0-0-0 DNP DNP DNP 4-7-1 3-3-0 RANSAS STATE 12/11/11 78-67 W 11-8-3 0-0-0 DNP DNP DNP 4-7-1 3-3-0 RANSAS STATE 12/11/11 78-67 W 11-8-3 0-0-0 DNP DNP DNP 4-7-1 3-3-0 RANSAS STATE 12/11/11 78-67 W 11-8-3 0-0-0 DNP DNP DNP 4-7-1 3-3-0 RANSAS STATE 12/11/11 7	at Minnesota	11/30/11	55-58	L	13-1-3	DNP	0-1-0	0-3-3	DNP	25-4-4	10-7-0
NORFOLK STATE 12/11/11 73-60 W 5-5-1 DNP 10-7-2 7-2-1 0-1-2 12-4-1 6-0-0 CAMPBELL 12/17/11 85-60 W 5-1-3 DNP 5-3-1 15-1-3 4-0-1 12-2-6 15-3-0 NORTH FLORIDA 12/19/11 84-55 W 14-3-1 DNP 4-11-0 16-3-1 0-2-4 12-1-8 8-2-1 EASTERN MICHIGAN 12/29/11 71-50 W 9-0-0 DNP 10-4-1 8-2-3 6-0-1 12-3-4 5-4-1 at OSU 12-3-111 67-61 W 8-4-1 DNP 4-4-0 18-5-0 0-0-0 16-7-3 8-3-1 at Wake Forest 01/07/12 55-58 L 6-0-1 DNP 0-2-0 8-2-3 2-1-0 19-7-6 8-7-0 FLORIDA STATE 01/10/12 59-63 L 0-1-0 DNP 4-4-0 8-5-1 2-0-0 21-2-0 0-1-0 at Boston College 1-14-12 59-61 L 7-0-0 DNP 4-4-0 8-5-1 2-0-0 21-2-0 0-1-0 at Boston College 1-14-12 59-61 L 7-0-0 DNP 7-2-0 13-3-2 4-4-3 DNP 14-4-0 NORTH CAROLINA 01/19/12 68-82 L 12-1-3 DNP 2-2-0 16-1-0 22-3 17-3-5 2-8-0 at Virginia 01/22/12 47-45 W 4-1-5 DNP 2-2-0 16-1-0 22-3 17-3-5 2-8-0 at Virginia 01/22/12 47-45 W 4-1-5 DNP 2-2-0 12-1-0 2-1-0 15-2-2 2-5-1 DNP 2-2-0 12-1-0 2-1-0 15-2-2 2-0-0 NP	KANSAS STATE	12/04/11	61-69	L	15-3-1	DNP	6-5-0	7-4-0	2-1-1	14-7-3	1-1-0
CAMPBELL 12/17/11 85-60 W 5-1-3 DNP 5-3-1 15-1-3 4-0-1 12-2-6 15-3-0 NORTH FLORIDA 12/19/11 84-55 W 14-3-1 DNP 4-11-0 16-3-1 0-2-4 12-1-8 8-2-1 EASTERN MICHIGAN 12/22/11 71-50 W 9-0-0 DNP 10-4-1 8-2-3 6-0-1 12-3-4 5-4-1 at OSU 12-31-11 67-61 W 8-4-1 DNP 4-4-0 18-5-0 0-0-0 16-7-3 8-3-1 at Wake Forest 01/07/12 55-58 L 6-0-1 DNP 0-2-0 8-2-3 2-1-0 19-7-6 8-7-0 FLORIDA STATE 01/10/12 59-63 L 0-1-0 DNP 4-4-0 8-5-1 2-0-0 21-2-0 0-1-0 NORTH CAROLINA 01/19/12 68-82 L 12-1-3 DNP 2-2-0 16-1-0 2-2-3 17-3-5 2-8-0 at Virginia 01/22/12 47-45 W 4-1-5 DNP 2-2-0 16-1-0 2-2-3 17-3-5 2-8-0 at Virginia 01/22/12 47-45 W 4-1-5 DNP 2-2-0 12-1-0 2-1-0 15-2-2 2-5-1 NORTH CAROLINA 11/15/11 78-63 W 14-10-5 2-0-5 2-1-0 DNP 13-3-2 0-6-1 FLORIDA INTERNATIONAL 11/15/11 78-63 W 14-10-5 2-0-5 2-1-0 DNP DNP 13-3-2 0-6-1 FLORIDA INTERNATIONAL 11/15/11 78-63 W 14-10-5 2-0-5 2-1-0 DNP DNP 14-4-5 0-1-0 NS SYR 11/22/11 59-57 W 10-14-1 4-2-0 DNP DNP DNP 17-4-5 0-1-0 At Minnesota 11/30/11 55-58 L 3-6-1 DNP DNP DNP DNP 17-4-5 0-1-0 At Minnesota 11/30/11 55-58 L 3-6-1 DNP DNP DNP DNP 15-6-2 0-0-0 NORTH CARDLA 12/11/11 78-67 W 11-6-3 0-0-0 DNP DNP DNP 15-6-2 0-0-0 NORTH CARDLA 12/11/11 78-67 W 11-6-3 0-0-0 DNP DNP DNP 15-6-2 0-0-0 NORTH CARDLA 12/11/11 78-67 W 11-6-3 0-0-0 DNP DNP DNP 15-6-2 0-0-0 NORTH CARDLA 12/11/11 78-67 W 11-6-3 0-0-0 DNP DNP DNP 15-6-2 0-0-0 NORTH CARDLA 12/11/11 78-67 W 11-6-3 0-0-0 DNP DNP DNP 24-7-1 3-3-0 CAMPBELL 12/11/11 78-60 W 6-5-2 DNP DNP DNP DNP 24-7-1 3-3-0 CAMPBELL 12/11/11 78-60 W 6-5-2 DNP DNP DNP DNP 24-7-1 3-3-0 CAMPBELL 12/11/11 78-60 W 6-5-2 DNP DNP DNP DNP 24-7-1 3-3-0 CAMPBELL 12/11/11 78-60 W 6-5-2 DNP DNP DNP DNP 24-7-1 3-3-0 CAMPBELL 12/11/11 78-60 W 6-5-2 DNP DNP DNP DNP 24-7-1 3-3-0 CAMPBELL 12/11/11 78-60 W 6-5-2 DNP DNP DNP DNP 24-7-1 3-3-0 CAMPBELL 12/11/11 78-60 W 6-5-2 DNP DNP DNP DNP 24-7-1 3-3-0 CAMPBELL 12/11/11 78-60 W 6-5-2 DNP DNP DNP DNP 24-7-1 3-3-0 CAMPBELL 12/11/11 78-60 W 6-5-2 DNP DNP DNP DNP 24-7-1 3-3-0 CAMPBELL 12/11/11 78-60 W 6-5-2 DNP DNP DNP DNP 3-7-0 2-3-0 At Wake Forest 01/10/12 55-	at Rhode Island	12/07/11	78-67	W	2-1-3	DNP	12-4-1	8-3-4	0-0-1	24-2-1	0-1-0
NORTH FLORIDA 12/19/11 84-55 W 14-3-1 DNP 4-11-0 16-3-1 0-2-4 12-1-8 8-2-1 EASTERN MICHIGAN 12/22/11 71-50 W 9-0-0 DNP 10-4-1 8-2-3 6-0-1 12-3-4 5-4-1 at OSU 12-31-11 67-61 W 8-4-1 DNP 4-4-0 18-5-0 0-0-0 16-7-3 8-3-1 at Wake Forest 01/07/12 55-58 L 6-0-1 DNP 0-2-0 8-2-3 2-1-0 19-7-6 8-7-0 FLORIDA STATE 01/10/12 59-63 L 0-1-0 DNP 4-4-0 8-5-1 2-0-0 21-2-0 0-1-0 at Boston College 1-14-12 59-61 L 7-0-0 DNP 7-2-0 13-3-2 4-4-3 DNP 14-4-0 NORTH CAROLINA 01/19/12 68-82 L 12-1-3 DNP 2-2-0 16-1-0 2-2-3 17-3-5 2-8-0 at Virginia 01/22/12 47-45 W 4-1-5 DNP 2-2-0 16-1-0 2-2-3 17-3-5 2-8-0 at Virginia 01/22/12 47-45 W 4-1-5 DNP 2-2-0 12-1-0 2-1-0 15-2-2 2-5-1 DNP 14-4-0 DNP 14-4-1 11/14/11 91-46 W 1-7-3 18-2-1 0-0-0 DNP 13-3-2 0-6-1 FLORIDA INTERNATIONAL 11/15/11 78-63 W 14-10-5 2-0-5 2-1-0 DNP 0-5-2 2-0-0 vs SYR 11/22/11 59-57 W 10-14-1 4-2-0 DNP DNP 17-4-5 0-1-0 Vs SYR 11/23/11 58-69 L 2-7-3 0-0-0 DNP DNP DNP 17-4-5 0-1-0 Vs SYR 11/23/11 58-69 L 3-6-1 0-0-1 DNP DNP 17-4-5 0-1-0 Vs SYR 11/23/11 58-69 L 3-6-1 0-0-1 DNP DNP 17-4-5 0-1-0 Vs SYR 11/23/11 58-69 L 3-6-1 0-0-0 DNP DNP 11-4-1 0-2-0 at Minnesota 11/30/11 55-58 L 3-6-1 0-0-1 DNP DNP DNP 11-4-1 0-2-0 at Minnesota 11/30/11 55-58 L 3-6-1 0-0-1 DNP DNP DNP 15-6-2 0-7-2 at Minnesota 11/30/11 78-67 W 11-6-3 DNP DNP DNP DNP 15-6-2 6-7-2 NORFOLK STATE 12/11/11 73-60 W 6-5-2 DNP DNP DNP DNP 15-6-2 6-7-2 NORFOLK STATE 12/11/11 73-60 W 6-5-2 DNP DNP DNP DNP 15-6-2 6-7-2 NORFOLK STATE 12/11/11 73-60 W 6-5-2 DNP DNP DNP DNP 15-6-2 6-7-2 NORFOLK STATE 12/11/11 73-60 W 6-5-2 DNP DNP DNP DNP 15-6-2 6-7-2 NORFOLK STATE 12/11/11 73-60 W 6-5-2 DNP DNP DNP DNP 15-6-2 0-1-0 NORTH FLORIDA 12/23/11 71-50 W 6-8-4 DNP DNP DNP DNP 9-7-0 2-3-0 at Wake Forest 01/07/12 55-58 L 0-7-0 DNP DNP DNP DNP B-3-1 7-3-1 at Boston College 1-1-1-1-1-1 DNP DNP DNP DNP B-3-1 7-3-1 at Boston College 1-1-1-1-1-1 DNP DNP DNP DNP B-4-0 6-4-0 NORTH CAROLINA 01/19/12 68-82 L 0-1-0 DNP DNP DNP DNP B-4-0 6-4-0 NORTH CAROLINA 01/19/12 68-82 L 0-1-0 DNP DNP DNP DNP B-4-0 6-4-0 NORTH CAROLINA 01/19/12 68-82 L 0-1-0 DNP D	NORFOLK STATE	12/11/11	73-60	W	5-5-1	DNP	10-7-2	7-2-1	0-1-2	12-4-1	6-0-0
EASTERN MICHIGAN 12/22/11 71-50 W 9-0-0 DNP 10-4-1 8-2-3 6-0-1 12-3-4 5-4-1 at OSU 12-31-11 67-61 W 8-4-1 DNP 4-4-0 18-5-0 0-0-0 16-7-3 8-3-1 at Wake Forest 01/07/12 55-58 L 6-0-1 DNP 0-2-0 8-2-3 2-1-0 19-7-6 8-7-0 FLORIDA STATE 01/10/12 59-63 L 0-1-0 DNP 4-4-0 8-5-1 2-0-0 21-2-0 0-1-0 at Boston College 1-14-12 59-61 L 7-0-0 DNP 7-2-0 13-3-2 4-4-3 DNP 14-4-0 NORTH CAROLINA 01/19/12 68-82 L 12-1-3 DNP 2-2-0 16-1-0 2-2-3 17-3-5 2-8-0 at Virginia 01/22/12 47-45 W 4-1-5 DNP 2-2-0 12-1-0 2-1-0 15-2-2 2-5-1 15	CAMPBELL	12/17/11	85-60	W	5-1-3	DNP	5-3-1	15-1-3	4-0-1	12-2-6	15-3-0
at OSU 12-31-11 67-61 w 8-4-1 DNP 4-4-0 18-5-0 0-0-0 16-7-3 8-3-1 at Wake Forest 01/07/12 55-58 L 6-0-1 DNP 0-2-0 8-2-3 2-1-0 19-7-6 8-7-0 ELORIDA STATE 01/10/12 59-63 L 0-1-0 DNP 4-4-0 8-5-1 2-0-0 21-2-0 0-1-0 at Boston College 1-14-12 59-61 L 7-0-0 DNP 7-2-0 13-3-2 4-4-3 DNP 14-4-0 NORTH CAROLINA 01/19/12 68-82 L 12-1-3 DNP 2-2-0 16-1-0 2-2-3 17-3-5 2-8-0 at Virginia 01/22/12 47-45 w 4-1-5 DNP 2-2-0 12-1-0 2-1-0 15-2-2 2-5-1 To Define	NORTH FLORIDA	12/19/11	84-55	W	14-3-1	DNP	4-11-0	16-3-1	0-2-4	12-1-8	8-2-1
at Wake Forest 01/07/12 55-58 L 6-0-1 DNP 0-2-0 8-2-3 2-1-0 19-7-6 8-7-0 FLORIDA STATE 01/10/12 59-63 L 0-1-0 DNP 4-4-0 8-5-1 2-0-0 21-2-0 0-1-0 at Boston College 1-14-12 59-61 L 7-0-0 DNP 7-2-0 13-3-2 4-4-3 DNP 14-4-0 NORTH CAROLINA 01/19/12 68-82 L 12-1-3 DNP 2-2-0 16-1-0 2-2-3 17-3-5 2-8-0 at Virginia 01/22/12 47-45 W 4-1-5 DNP 2-2-0 12-1-0 2-1-0 15-2-2 2-5-1 15 21 24 25 31 42	EASTERN MICHIGAN	12/22/11	71-50	W	9-0-0	DNP	10-4-1	8-2-3	6-0-1	12-3-4	5-4-1
FLORIDA STATE 01/10/12 59-63 L 0-1-0 DNP 4-4-0 8-5-1 2-0-0 21-2-0 0-1-0 at Boston College 1-14-12 59-61 L 7-0-0 DNP 7-2-0 13-3-2 4-4-3 DNP 14-4-0 NORTH CAROLINA 01/19/12 68-82 L 12-1-3 DNP 2-2-0 16-1-0 2-2-3 17-3-5 2-8-0 at Virginia 01/22/12 47-45 w 4-1-5 DNP 2-2-0 12-1-0 2-1-0 15-2-2 2-5-1 15	at OSU	12-31-11	67-61	W	8-4-1	DNP	4-4-0	18-5-0	0-0-0	16-7-3	8-3-1
FLORIDA STATE 01/10/12 59-63 L 0-1-0 DNP 4-4-0 8-5-1 2-0-0 21-2-0 0-1-0 at Boston College 1-14-12 59-61 L 7-0-0 DNP 7-2-0 13-3-2 4-4-3 DNP 14-4-0 NORTH CAROLINA 01/19/12 68-82 L 12-1-3 DNP 2-2-0 16-1-0 2-2-3 17-3-5 2-8-0 at Virginia 01/22/12 47-45 w 4-1-5 DNP 2-2-0 12-1-0 2-1-0 15-2-2 2-5-1 17-3-5 2-8-0 at Virginia 01/22/12 47-45 w 4-1-5 DNP 2-2-0 12-1-0 2-1-0 15-2-2 2-5-1 15-2-2 15-2-2 15-2 15	at Wake Forest			L							
NORTH CAROLINA 01/19/12 68-82 L 12-1-3 DNP 2-2-0 16-1-0 2-2-3 17-3-5 2-8-0 at Virginia 01/12/12 47-45 W 4-1-5 DNP 2-2-0 12-1-0 2-1-0 15-2-2 2-5-1 15	FLORIDA STATE	01/10/12	59-63	L	0-1-0	DNP	4-4-0	8-5-1	2-0-0	21-2-0	0-1-0
NORTH CAROLINA 01/19/12 68-82 L 12-1-3 DNP 2-2-0 16-1-0 2-2-3 17-3-5 2-8-0 at Virginia 01/22/12 47-45 W 4-1-5 DNP 2-2-0 12-1-0 2-1-0 15-2-2 2-5-1 15	at Boston College	1-14-12	59-61	L	7-0-0	DNP	7-2-0	13-3-2	4-4-3	DNP	14-4-0
15 21 24 25 31 42 25 31 42 25 26 26 26 27 26 27 26 27 27	NORTH CAROLINA	01/19/12	68-82	L	12-1-3	DNP	2-2-0	16-1-0	2-2-3	17-3-5	2-8-0
15	at Virginia	01/22/12	47-45	W	4-1-5	DNP	2-2-0	12-1-0		15-2-2	2-5-1
Opponent Date Score FINNEY-SMI GARLAND,TY RACER,JOEY JOHNSTON,W EDDIE,JARE BARKSDALE, EAST TENNESSES STATE 11/12/11 64-53 W 10-16-5 13-0-3 DNP DNP 8-2-1 5-7-0 MONMOUTH 11/14/11 91-46 W 1-7-3 18-2-1 0-0-0 DNP 13-3-2 0-6-1 FLORIDA INTERNATIONAL 11/15/11 78-63 W 14-10-5 2-0-5 2-1-0 DNP 0-5-2 2-0-0 vs SYR 11/23/11 58-69 L 2-7-3 0-0-0 DNP DNP 17-4-5 0-1-0 vs OSU 11-25-11 59-57 W 10-14-1 4-2-0 DNP DNP 4-7-1 3-1-0 ST. BONAVENTURE 11/27/11 73-64 W 11-8-3 0-0-0 DNP DNP 11-4-1 0-2-0 at Minnesota 11/30/11 55-58 L 3-6-1 0-0-1 DNP DNP 4-3-0 0-0-0	•										
EAST TENNESSEE STATE 11/12/11 64-53 w 10-16-5 13-0-3 DNP DNP 8-2-1 5-7-0 MONMOUTH 11/14/11 91-46 w 1-7-3 18-2-1 0-0-0 DNP 13-3-2 0-6-1 FLORIDA INTERNATIONAL 11/15/11 78-63 w 14-10-5 2-0-5 2-1-0 DNP 0-5-2 2-0-0 vs SYR 11/23/11 58-69 L 2-7-3 0-0-0 DNP DNP DNP 17-4-5 0-1-0 vs OSU 11-25-11 59-57 w 10-14-1 4-2-0 DNP DNP DNP 4-7-1 3-1-0 ST. BONAVENTURE 11/27/11 73-64 w 11-8-3 0-0-0 DNP DNP DNP 11-4-1 0-2-0 at Minnesota 11/30/11 55-58 L 3-6-1 0-0-1 DNP DNP DNP 4-3-0 0-0-0 KANSAS STATE 12/04/11 61-69 L 6-7-1 DNP DNP DNP DNP 4-5-0 6-4-0 at Rhode Island 12/07/11 78-67 w 11-6-3 0-0-0 DNP DNP DNP 15-6-2 6-7-2 NORFOLK STATE 12/11/11 73-60 w 6-5-2 DNP DNP DNP 24-7-1 3-3-0 CAMPBELL 12/17/11 85-60 w 10-4-2 DNP DNP DNP 24-7-1 3-3-0 CAMPBELL 12/17/11 85-60 w 10-4-2 DNP 0-1-0 0-0-0 11-8-1 8-2-0 NORTH FLORIDA 12/19/11 84-55 w 14-7-4 DNP 0-0-0 0-0-0 84-0 8-2-0 EASTERN MICHIGAN 12/22/11 71-50 w 6-8-4 DNP 0-2-0 3-0-0 6-7-1 6-10-2 at OSU 12-31-11 67-61 w 2-10-1 DNP DNP DNP DNP 9-7-0 2-3-0 at Wake Forest 01/07/12 55-58 L 0-7-0 DNP DNP DNP DNP 8-3-1 7-3-1 at Boston College 1-14-12 59-61 L 0-8-1 DNP DNP DNP DNP 8-4-0 6-4-0 NORTH CAROLINA 01/19/12 68-82 L 2-1-0 DNP DNP DNP DNP DNP 15-6-2 0-1-1					15	21	24	0.5	24	42	
MONMOUTH 11/14/11 91-46 w 1-7-3 18-2-1 0-0-0 DNP 13-3-2 0-6-1 FLORIDA INTERNATIONAL 11/15/11 78-63 w 14-10-5 2-0-5 2-1-0 DNP 0-5-2 2-0-0 vs SYR 11/23/11 58-69 L 2-7-3 0-0-0 DNP DNP 17-4-5 0-1-0 vs OSU 11-25-11 59-57 w 10-14-1 4-2-0 DNP DNP 4-7-1 3-1-0 ST. BONAVENTURE 11/27/11 73-64 w 11-8-3 0-0-0 DNP DNP DNP 11-4-1 0-2-0 at Minnesota 11/30/11 55-58 L 3-6-1 0-0-1 DNP DNP DNP 4-3-0 0-0-0 KANSAS STATE 12/04/11 61-69 L 6-7-1 DNP DNP DNP DNP 4-5-0 6-4-0 at Rhode Island 12/07/11 78-67 w 11-6-3 0-0-0 DNP DNP DNP 15-6-2 6-7-2 NORFOLK STATE 12/11/11 73-60 w 6-5-2 DNP DNP DNP DNP 24-7-1 3-3-0 CAMPBELL 12/11/11 85-60 w 10-4-2 DNP 0-1-0 0-0-0 11-8-1 8-2-0 NORTH FLORIDA 12/19/11 84-55 w 14-7-4 DNP 0-0-0 0-0-0 8-4-0 8-2-0 EASTERN MICHIGAN 12/22/11 71-50 w 6-8-4 DNP 0-2-0 3-0-0 6-7-1 6-10-2 at OSU 12-31-11 67-61 w 2-10-1 DNP DNP DNP DNP 9-7-0 2-3-0 at Wake Forest 01/07/12 55-58 L 0-7-0 DNP DNP DNP DNP 8-3-1 7-3-1 at Boston College 1-14-12 59-61 L 0-8-1 DNP DNP DNP DNP DNP 8-4-0 6-4-0 NORTH CAROLINA 01/19/12 68-82 L 2-1-0 DNP DNP DNP DNP DNP 15-6-2 0-1-1					13	21	24	25	31	42	
FLORIDA INTERNATIONAL 11/15/11 78-63 W 14-10-5 2-0-5 2-1-0 DNP 0-5-2 2-0-0 vs SYR 11/23/11 58-69 L 2-7-3 0-0-0 DNP DNP 17-4-5 0-1-0 vs OSU 11-25-11 59-57 W 10-14-1 4-2-0 DNP DNP DNP 4-7-1 3-1-0 ST. BONAVENTURE 11/27/11 73-64 W 11-8-3 0-0-0 DNP DNP DNP 11-4-1 0-2-0 at Minnesota 11/30/11 55-58 L 3-6-1 0-0-1 DNP DNP DNP 4-3-0 0-0-0 KANSAS STATE 12/04/11 61-69 L 6-7-1 DNP DNP DNP DNP 4-5-0 6-4-0 at Rhode Island 12/07/11 78-67 W 11-6-3 0-0-0 DNP DNP DNP 15-6-2 6-7-2 NORFOLK STATE 12/11/11 73-60 W 6-5-2 DNP DNP DNP DNP 24-7-1 3-3-0 CAMPBELL 12/11/11 85-60 W 10-4-2 DNP 0-1-0 0-0-0 11-8-1 8-2-0 NORTH FLORIDA 12/19/11 84-55 W 14-7-4 DNP 0-0-0 0-0-0 8-4-0 8-2-0 EASTERN MICHIGAN 12/22/11 71-50 W 6-8-4 DNP 0-2-0 3-0-0 6-7-1 6-10-2 at OSU 12-31-11 67-61 W 2-10-1 DNP DNP DNP DNP 12-3-0 0-1-0 FLORIDA STATE 01/10/12 55-58 L 0-7-0 DNP DNP DNP DNP 8-3-1 7-3-1 at Boston College 1-14-12 59-61 L 0-8-1 DNP DNP DNP DNP BNP 6-4-0 6-4-0 NORTH CAROLINA 01/19/12 68-82 L 2-1-0 DNP	Opponent	Date	Score								
vs SYR 11/23/11 58-69 L 2-7-3 0-0-0 DNP DNP 17-4-5 0-1-0 vs OSU 11-25-11 59-57 w 10-14-1 4-2-0 DNP DNP 4-7-1 3-1-0 ST. BONAVENTURE 11/27/11 73-64 w 11-8-3 0-0-0 DNP DNP 11-4-1 0-2-0 at Minnesota 11/30/11 55-58 L 3-6-1 0-0-1 DNP DNP 4-3-0 0-0-0 KANSAS STATE 12/04/11 61-69 L 6-7-1 DNP DNP DNP 4-5-0 6-4-0 4 Rhode Island 12/07/11 78-67 w 11-6-3 0-0-0 DNP DNP 15-6-2 6-7-2 NORFOLK STATE 12/11/11 73-60 w 6-5-2 DNP DNP DNP 24-7-1 3-3-0 CAMPBELL 12/17/11 85-60 w 10-4-2 DNP 0-1-0 0-0-0 11-8-1 8-2-0 NORTH FLORIDA <td></td> <td></td> <td></td> <td>W</td> <td>FINNEY-SMI</td> <td>GARLAND,TY 13-0-3</td> <td>RACER, JOEY</td> <td>JOHNSTON,W</td> <td>EDDIE,JARE</td> <td>BARKSDALE, 5-7-0</td> <td></td>				W	FINNEY-SMI	GARLAND,TY 13-0-3	RACER, JOEY	JOHNSTON,W	EDDIE,JARE	BARKSDALE, 5-7-0	
VS OSU 11-25-11 59-57 W 10-14-1 4-2-0 DNP DNP 4-7-1 3-1-0 ST. BONAVENTURE 11/27/11 73-64 W 11-8-3 0-0-0 DNP DNP DNP 11-4-1 0-2-0 at Minnesota 11/30/11 55-58 L 3-6-1 0-0-1 DNP DNP DNP 4-3-0 0-0-0 KANSAS STATE 12/04/11 61-69 L 6-7-1 DNP DNP DNP DNP 4-5-0 6-4-0 at Rhode Island 12/07/11 78-67 W 11-6-3 0-0-0 DNP DNP DNP 15-6-2 6-7-2 NORFOLK STATE 12/11/11 73-60 W 6-5-2 DNP DNP DNP DNP 24-7-1 3-3-0 CAMPBELL 12/17/11 85-60 W 10-4-2 DNP 0-1-0 0-0-0 11-8-1 8-2-0 NORTH FLORIDA 12/19/11 84-55 W 14-7-4 DNP 0-0-0 0-0-0 8-4-0 8-2-0 EASTERN MICHIGAN 12/22/11 71-50 W 6-8-4 DNP 0-2-0 3-0-0 6-7-1 6-10-2 at OSU 12-31-11 67-61 W 2-10-1 DNP DNP DNP DNP 9-7-0 2-3-0 at Wake Forest 01/07/12 55-58 L 0-7-0 DNP DNP DNP DNP B-3-1 7-3-1 at Boston College 1-14-12 59-61 L 0-8-1 DNP DNP DNP DNP DNP B-4-0 6-4-0 NORTH CAROLINA 01/19/12 68-82 L 2-1-0 DNP DNP DNP DNP DNP DNP 15-6-2 0-1-1		11/12/11	64-53		FINNEY-SMI 10-16-5	GARLAND,TY 13-0-3	RACER,JOEY DNP	JOHNSTON,W DNP	EDDIE,JARE 8-2-1	BARKSDALE, 5-7-0	
ST. BONAVENTURE 11/27/11 73-64 w 11-8-3 0-0-0 DNP DNP 11-4-1 0-2-0 at Minnesota 11/30/11 55-58 L 3-6-1 0-0-1 DNP DNP 4-3-0 0-0-0 KANSAS STATE 12/04/11 61-69 L 6-7-1 DNP DNP DNP 4-5-0 6-4-0 at Rhode Island 12/07/11 78-67 w 11-6-3 0-0-0 DNP DNP DNP 15-6-2 6-7-2 NORFOLK STATE 12/11/11 73-60 w 6-5-2 DNP DNP DNP 24-7-1 3-3-0 CAMPBELL 12/17/11 85-60 w 10-4-2 DNP 0-1-0 0-0-0 11-8-1 8-2-0 NORTH FLORIDA 12/19/11 84-55 w 14-7-4 DNP 0-0-0 0-0-0 8-4-0 8-2-0 EASTERN MICHIGAN 12/22/11 71-50 w 6-8-4 DNP 0-2-0 3-0-0 6-7-1 6-10-2 at OSU 12-31-11 67-61 w 2-10-1 DNP DNP DNP DNP 9-7-0 2-3-0 at Wake Forest 01/07/12 55-58 L 0-7-0 DNP DNP DNP DNP 8-3-1 7-3-1 at Boston College 1-14-12 59-61 L 0-8-1 DNP DNP DNP DNP B-4-0 6-4-0 NORTH CAROLINA 01/19/12 68-82 L 2-1-0 DNP DNP DNP DNP DNP 15-6-2 0-1-1	EAST TENNESSEE STATE MONMOUTH	11/12/11 11/14/11	64-53 91-46	W	10-16-5 1-7-3	GARLAND,TY 13-0-3 18-2-1	DNP 0-0-0	JOHNSTON,W DNP DNP	8-2-1 13-3-2	5-7-0 0-6-1	
at Minnesota 11/30/11 55-58 L 3-6-1 0-0-1 DNP DNP 4-3-0 0-0-0 KANSAS STATE 12/04/11 61-69 L 6-7-1 DNP DNP DNP DNP 4-5-0 6-4-0 at Rhode Island 12/07/11 78-67 w 11-6-3 0-0-0 DNP DNP DNP 15-6-2 6-7-2 NORFOLK STATE 12/11/11 73-60 w 6-5-2 DNP DNP DNP DNP 24-7-1 3-3-0 CAMPBELL 12/17/11 85-60 w 10-4-2 DNP 0-1-0 0-0-0 11-8-1 8-2-0 NORTH FLORIDA 12/19/11 84-55 w 14-7-4 DNP 0-0-0 0-0-0 8-4-0 8-2-0 EASTERN MICHIGAN 12/22/11 71-50 w 6-8-4 DNP 0-2-0 3-0-0 6-7-1 6-10-2 at OSU 12-31-11 67-61 w 2-10-1 DNP DNP DNP DNP 9-7-0 2-3-0 at Wake Forest 01/07/12 55-58 L 0-7-0 DNP DNP DNP DNP 12-3-0 0-1-0 FLORIDA STATE 01/10/12 59-63 L 9-10-3 DNP DNP DNP DNP 8-3-1 7-3-1 at Boston College 1-14-12 59-61 L 0-8-1 DNP DNP DNP DNP B-4-0 6-4-0 NORTH CAROLINA 01/19/12 68-82 L 2-1-0 DNP DNP DNP DNP 15-6-2 0-1-1	EAST TENNESSEE STATE MONMOUTH FLORIDA INTERNATIONAL	11/12/11 11/14/11 11/15/11	64-53 91-46 78-63	W W	10-16-5 1-7-3 14-10-5	13-0-3 18-2-1 2-0-5	DNP 0-0-0 2-1-0	JOHNSTON,W DNP DNP DNP	8-2-1 13-3-2 0-5-2	5-7-0 0-6-1 2-0-0	
KANSAS STATE 12/04/11 61-69 L 6-7-1 DNP DNP DNP 4-5-0 6-4-0 at Rhode Island 12/07/11 78-67 w 11-6-3 0-0-0 DNP DNP 15-6-2 6-7-2 NORFOLK STATE 12/11/11 73-60 w 6-5-2 DNP DNP DNP 24-7-1 3-3-0 CAMPBELL 12/17/11 85-60 w 10-4-2 DNP 0-1-0 0-0-0 11-8-1 8-2-0 NORTH FLORIDA 12/19/11 84-55 w 14-7-4 DNP 0-0-0 0-0-0 8-4-0 8-2-0 EASTERN MICHIGAN 12/22/11 71-50 w 6-8-4 DNP 0-2-0 3-0-0 6-7-1 6-10-2 at OSU 12-31-11 67-61 w 2-10-1 DNP DNP DNP 9-7-0 2-3-0 at Wake Forest 01/07/12 55-58 L 0-7-0 DNP DNP DNP DNP 8-3-1 7-3-1	EAST TENNESSEE STATE MONMOUTH	11/12/11 11/14/11 11/15/11 11/23/11	64-53 91-46 78-63 58-69	W W L	10-16-5 1-7-3 14-10-5 2-7-3	13-0-3 18-2-1 2-0-5 0-0-0	DNP 0-0-0 2-1-0 DNP	JOHNSTON,W DNP DNP DNP DNP	8-2-1 13-3-2 0-5-2 17-4-5	5-7-0 0-6-1 2-0-0 0-1-0 3-1-0	
at Rhode Island 12/07/11 78-67 w 11-6-3 0-0-0 DNP DNP 15-6-2 6-7-2 NORFOLK STATE 12/11/11 73-60 w 6-5-2 DNP DNP DNP 24-7-1 3-3-0 CAMPBELL 12/17/11 85-60 w 10-4-2 DNP 0-1-0 0-0-0 11-8-1 8-2-0 NORTH FLORIDA 12/19/11 84-55 w 14-7-4 DNP 0-0-0 0-0-0 8-4-0 8-2-0 EASTERN MICHIGAN 12/22/11 71-50 w 6-8-4 DNP 0-2-0 3-0-0 6-7-1 6-10-2 at OSU 12-31-11 67-61 w 2-10-1 DNP DNP DNP 9-7-0 2-3-0 at Wake Forest 01/07/12 55-58 L 0-7-0 DNP DNP DNP DNP 12-3-0 0-1-0 FLORIDA STATE 01/10/12 59-63 L 9-10-3 DNP DNP DNP B-3-1 7-3-1 at Boston College 1-14-12 59-61 L 0-8-1 DNP DNP DNP DNP B-4-0 6-4-0 NORTH CAROLINA 01/19/12 68-82 L 2-1-0 DNP DNP DNP DNP 15-6-2 0-1-1	EAST TENNESSEE STATE MONMOUTH FLORIDA INTERNATIONAL vs SYR vs OSU	11/12/11 11/14/11 11/15/11 11/23/11 11-25-11	64-53 91-46 78-63 58-69 59-57	W W L W	10-16-5 1-7-3 14-10-5 2-7-3 10-14-1	GARLAND,TY 13-0-3 18-2-1 2-0-5 0-0-0 4-2-0	DNP 0-0-0 2-1-0 DNP DNP	JOHNSTON,W DNP DNP DNP DNP DNP DNP	8-2-1 13-3-2 0-5-2 17-4-5 4-7-1	5-7-0 0-6-1 2-0-0 0-1-0 3-1-0	
NORFOLK STATE 12/11/11 73-60 W 6-5-2 DNP DNP DNP 24-7-1 3-3-0 CAMPBELL 12/17/11 85-60 W 10-4-2 DNP 0-1-0 0-0-0 11-8-1 8-2-0 NORTH FLORIDA 12/19/11 84-55 W 14-7-4 DNP 0-0-0 0-0-0 8-4-0 8-2-0 EASTERN MICHIGAN 12/22/11 71-50 W 6-8-4 DNP 0-2-0 3-0-0 6-7-1 6-10-2 at OSU 12-31-11 67-61 W 2-10-1 DNP DNP DNP 9-7-0 2-3-0 at Wake Forest 01/07/12 55-58 L 0-7-0 DNP DNP DNP DNP 12-3-0 0-1-0 FLORIDA STATE 01/10/12 59-63 L 9-10-3 DNP DNP DNP B-3-1 7-3-1 at Boston College 1-14-12 59-61 L 0-8-1 DNP DNP DNP DNP 8-4-0 6-4-0 NORTH CAROLINA 01/19/12 68-82 L 2-1-0 DNP DNP DNP DNP 15-6-2 0-1-1	EAST TENNESSEE STATE MONMOUTH FLORIDA INTERNATIONAL vs SYR	11/12/11 11/14/11 11/15/11 11/23/11 11-25-11 11/27/11	64-53 91-46 78-63 58-69 59-57 73-64	W W L W	10-16-5 1-7-3 14-10-5 2-7-3 10-14-1 11-8-3	GARLAND,TY 13-0-3 18-2-1 2-0-5 0-0-0 4-2-0 0-0-0	DNP 0-0-0 2-1-0 DNP DNP DNP	JOHNSTON,W DNP DNP DNP DNP DNP DNP DNP	8-2-1 13-3-2 0-5-2 17-4-5 4-7-1 11-4-1	5-7-0 0-6-1 2-0-0 0-1-0 3-1-0 0-2-0	
CAMPBELL 12/17/11 85-60 W 10-4-2 DNP 0-1-0 0-0-0 11-8-1 8-2-0 NORTH FLORIDA 12/19/11 84-55 W 14-7-4 DNP 0-0-0 0-0-0 8-4-0 8-2-0 EASTERN MICHIGAN 12/22/11 71-50 W 6-8-4 DNP 0-2-0 3-0-0 6-7-1 6-10-2 at OSU 12-31-11 67-61 W 2-10-1 DNP DNP DNP 9-7-0 2-3-0 at Wake Forest 01/07/12 55-58 L 0-7-0 DNP DNP DNP 12-3-0 0-1-0 FLORIDA STATE 01/10/12 59-63 L 9-10-3 DNP DNP DNP 8-3-1 7-3-1 at Boston College 1-14-12 59-61 L 0-8-1 DNP DNP DNP 8-4-0 6-4-0 NORTH CAROLINA 01/19/12 68-82 L 2-1-0 DNP DNP DNP 15-6-2 0-1-1	EAST TENNESSEE STATE MONMOUTH FLORIDA INTERNATIONAL vs SYR vs OSU ST. BONAVENTURE	11/12/11 11/14/11 11/15/11 11/23/11 11-25-11 11/27/11 11/30/11	64-53 91-46 78-63 58-69 59-57 73-64 55-58	W W L W	10-16-5 1-7-3 14-10-5 2-7-3 10-14-1 11-8-3 3-6-1	13-0-3 18-2-1 2-0-5 0-0-0 4-2-0 0-0-0 0-0-1	DNP 0-0-0 2-1-0 DNP DNP DNP DNP DNP	DNP	8-2-1 13-3-2 0-5-2 17-4-5 4-7-1 11-4-1 4-3-0	5-7-0 0-6-1 2-0-0 0-1-0 3-1-0 0-2-0 0-0-0	
NORTH FLORIDA 12/19/11 84-55 W 14-7-4 DNP 0-0-0 0-0-0 8-4-0 8-2-0 EASTERN MICHIGAN 12/22/11 71-50 W 6-8-4 DNP 0-2-0 3-0-0 6-7-1 6-10-2 at OSU 12-31-11 67-61 W 2-10-1 DNP DNP DNP 9-7-0 2-3-0 at Wake Forest 01/07/12 55-58 L 0-7-0 DNP DNP DNP DNP 12-3-0 0-1-0 FLORIDA STATE 01/10/12 59-63 L 9-10-3 DNP DNP DNP B-3-1 7-3-1 at Boston College 1-14-12 59-61 L 0-8-1 DNP DNP DNP DNP 8-4-0 6-4-0 NORTH CAROLINA 01/19/12 68-82 L 2-1-0 DNP DNP DNP DNP 15-6-2 0-1-1	EAST TENNESSEE STATE MONMOUTH FLORIDA INTERNATIONAL vs SYR vs OSU ST. BONAVENTURE at Minnesota	11/12/11 11/14/11 11/15/11 11/23/11 11-25-11 11/27/11 11/30/11 12/04/11	64-53 91-46 78-63 58-69 59-57 73-64 55-58 61-69	W W L W L L	10-16-5 1-7-3 14-10-5 2-7-3 10-14-1 11-8-3 3-6-1 6-7-1	GARLAND,TY 13-0-3 18-2-1 2-0-5 0-0-0 4-2-0 0-0-0 0-0-1 DNP	DNP 0-0-0 2-1-0 DNP DNP DNP DNP DNP DNP DNP DNP	DNP	8-2-1 13-3-2 0-5-2 17-4-5 4-7-1 11-4-1 4-3-0 4-5-0	5-7-0 0-6-1 2-0-0 0-1-0 3-1-0 0-2-0 0-0-0 6-4-0	
NORTH FLORIDA 12/19/11 84-55 W 14-7-4 DNP 0-0-0 0-0-0 8-4-0 8-2-0 EASTERN MICHIGAN 12/22/11 71-50 W 6-8-4 DNP 0-2-0 3-0-0 6-7-1 6-10-2 at OSU 12-31-11 67-61 W 2-10-1 DNP DNP DNP 9-7-0 2-3-0 at Wake Forest 01/07/12 55-58 L 0-7-0 DNP DNP DNP 12-3-0 0-1-0 FLORIDA STATE 01/10/12 59-63 L 9-10-3 DNP DNP DNP 8-3-1 7-3-1 at Boston College 1-14-12 59-61 L 0-8-1 DNP DNP DNP DNP 8-4-0 6-4-0 NORTH CAROLINA 01/19/12 68-82 L 2-1-0 DNP DNP DNP DNP 15-6-2 0-1-1	EAST TENNESSEE STATE MONMOUTH FLORIDA INTERNATIONAL vs SYR vs OSU ST. BONAVENTURE at Minnesota KANSAS STATE	11/12/11 11/14/11 11/15/11 11/23/11 11-25-11 11/27/11 11/30/11 12/04/11 12/07/11	64-53 91-46 78-63 58-69 59-57 73-64 55-58 61-69 78-67	W W L W L L	10-16-5 1-7-3 14-10-5 2-7-3 10-14-1 11-8-3 3-6-1 6-7-1 11-6-3	GARLAND,TY 13-0-3 18-2-1 2-0-5 0-0-0 4-2-0 0-0-0 0-0-1 DNP 0-0-0	DNP 0-0-0 2-1-0 DNP	DNP	8-2-1 13-3-2 0-5-2 17-4-5 4-7-1 11-4-1 4-3-0 4-5-0 15-6-2	5-7-0 0-6-1 2-0-0 0-1-0 3-1-0 0-2-0 0-0-0 6-4-0 6-7-2	
EASTERN MICHIGAN 12/22/11 71-50 w 6-8-4 DNP 0-2-0 3-0-0 6-7-1 6-10-2 at OSU 12-31-11 67-61 w 2-10-1 DNP DNP DNP 9-7-0 2-3-0 at Wake Forest 01/07/12 55-58 L 0-7-0 DNP DNP DNP 12-3-0 0-1-0 FLORIDA STATE 01/10/12 59-63 L 9-10-3 DNP DNP DNP 8-3-1 7-3-1 at Boston College 1-14-12 59-61 L 0-8-1 DNP DNP DNP 8-4-0 6-4-0 NORTH CAROLINA 01/19/12 68-82 L 2-1-0 DNP DNP DNP DNP 15-6-2 0-1-1	EAST TENNESSEE STATE MONMOUTH FLORIDA INTERNATIONAL vs SYR vs OSU ST. BONAVENTURE at Minnesota KANSAS STATE at Rhode Island	11/12/11 11/14/11 11/15/11 11/23/11 11-25-11 11/27/11 11/30/11 12/04/11 12/07/11 12/11/11	64-53 91-46 78-63 58-69 59-57 73-64 55-58 61-69 78-67 73-60	W W L W L W W	10-16-5 1-7-3 14-10-5 2-7-3 10-14-1 11-8-3 3-6-1 6-7-1 11-6-3 6-5-2	GARLAND,TY 13-0-3 18-2-1 2-0-5 0-0-0 4-2-0 0-0-0 0-0-1 DNP 0-0-0 DNP	DNP 0-0-0 2-1-0 DNP	DNP	8-2-1 13-3-2 0-5-2 17-4-5 4-7-1 11-4-1 4-3-0 4-5-0 15-6-2 24-7-1	5-7-0 0-6-1 2-0-0 0-1-0 3-1-0 0-2-0 0-0-0 6-4-0 6-7-2 3-3-0	
at OSU 12-31-11 67-61 w 2-10-1 DNP DNP DNP 9-7-0 2-3-0 at Wake Forest 01/07/12 55-58 L 0-7-0 DNP DNP DNP 12-3-0 0-1-0 FLORIDA STATE 01/10/12 59-63 L 9-10-3 DNP DNP DNP B-3-1 7-3-1 at Boston College 1-14-12 59-61 L 0-8-1 DNP DNP DNP B-4-0 6-4-0 NORTH CAROLINA 01/19/12 68-82 L 2-1-0 DNP DNP DNP DNP 15-6-2 0-1-1	EAST TENNESSEE STATE MONMOUTH FLORIDA INTERNATIONAL vs SYR vs OSU ST. BONAVENTURE at Minnesota KANSAS STATE at Rhode Island NORFOLK STATE	11/12/11 11/14/11 11/15/11 11/23/11 11-25-11 11/27/11 11/30/11 12/04/11 12/07/11 12/11/11	64-53 91-46 78-63 58-69 59-57 73-64 55-58 61-69 78-67 73-60 85-60	W W U W W U W W W W W W	10-16-5 1-7-3 14-10-5 2-7-3 10-14-1 11-8-3 3-6-1 6-7-1 11-6-3 6-5-2 10-4-2	GARLAND,TY 13-0-3 18-2-1 2-0-5 0-0-0 4-2-0 0-0-0 DNP 0-0-0 DNP DNP	DNP 0-0-0 2-1-0 DNP	DNP	8-2-1 13-3-2 0-5-2 17-4-5 4-7-1 11-4-1 4-3-0 4-5-0 15-6-2 24-7-1 11-8-1	5-7-0 0-6-1 2-0-0 0-1-0 3-1-0 0-2-0 0-0-0 6-4-0 6-7-2 3-3-0 8-2-0	
at Wake Forest 01/07/12 55-58 L 0-7-0 DNP DNP DNP 12-3-0 0-1-0 FLORIDA STATE 01/10/12 59-63 L 9-10-3 DNP DNP DNP B-3-1 7-3-1 at Boston College 1-14-12 59-61 L 0-8-1 DNP DNP DNP B-4-0 6-4-0 NORTH CAROLINA 01/19/12 68-82 L 2-1-0 DNP DNP DNP 15-6-2 0-1-1	EAST TENNESSEE STATE MONMOUTH FLORIDA INTERNATIONAL vs SYR vs OSU ST. BONAVENTURE at Minnesota KANSAS STATE at Rhode Island NORFOLK STATE CAMPBELL	11/12/11 11/14/11 11/15/11 11/23/11 11-25-11 11/27/11 11/30/11 12/04/11 12/07/11 12/11/11 12/17/11	64-53 91-46 78-63 58-69 59-57 73-64 55-58 61-69 78-67 73-60 85-60 84-55	W W U W W L W W W W W W	10-16-5 1-7-3 14-10-5 2-7-3 10-14-1 11-8-3 3-6-1 6-7-1 11-6-3 6-5-2 10-4-2 14-7-4	GARLAND,TY 13-0-3 18-2-1 2-0-5 0-0-0 4-2-0 0-0-1 DNP 0-0-0 DNP DNP DNP	DNP 0-0-0 2-1-0 DNP	DNP	8-2-1 13-3-2 0-5-2 17-4-5 4-7-1 11-4-1 4-3-0 4-5-0 15-6-2 24-7-1 11-8-1 8-4-0	5-7-0 0-6-1 2-0-0 0-1-0 3-1-0 0-2-0 0-0-0 6-4-0 6-7-2 3-3-0 8-2-0	
FLORIDA STATE 01/10/12 59-63 L 9-10-3 DNP DNP DNP 8-3-1 7-3-1 at Boston College 1-14-12 59-61 L 0-8-1 DNP DNP DNP 8-4-0 6-4-0 NORTH CAROLINA 01/19/12 68-82 L 2-1-0 DNP DNP DNP 15-6-2 0-1-1	EAST TENNESSEE STATE MONMOUTH FLORIDA INTERNATIONAL vs SYR vs OSU ST. BONAVENTURE at Minnesota KANSAS STATE at Rhode Island NORFOLK STATE CAMPBELL NORTH FLORIDA	11/12/11 11/14/11 11/15/11 11/23/11 11-25-11 11/27/11 11/30/11 12/04/11 12/07/11 12/17/11 12/17/11 12/19/11 12/22/11	64-53 91-46 78-63 58-69 59-57 73-64 55-58 61-69 78-67 73-60 85-60 84-55 71-50	W W U W W U W W W W W W W	10-16-5 1-7-3 14-10-5 2-7-3 10-14-1 11-8-3 3-6-1 6-7-1 11-6-3 6-5-2 10-4-2 14-7-4 6-8-4	GARLAND,TY 13-0-3 18-2-1 2-0-5 0-0-0 4-2-0 0-0-1 DNP 0-0-0 DNP DNP DNP DNP DNP	DNP 0-0-0 2-1-0 DNP DNP DNP DNP DNP DNP DNP ONP ONP ONP ONP ONP O-1-0 0-0-0 0-2-0	DNP	8-2-1 13-3-2 0-5-2 17-4-5 4-7-1 11-4-1 4-3-0 4-5-0 15-6-2 24-7-1 11-8-1 8-4-0 6-7-1	5-7-0 0-6-1 2-0-0 0-1-0 3-1-0 0-2-0 0-0-0 6-4-0 6-7-2 3-3-0 8-2-0 8-2-0 6-10-2	
at Boston College 1-14-12 59-61 L 0-8-1 DNP DNP DNP 8-4-0 6-4-0 NORTH CAROLINA 01/19/12 68-82 L 2-1-0 DNP DNP DNP 15-6-2 0-1-1	EAST TENNESSEE STATE MONMOUTH FLORIDA INTERNATIONAL vs SYR vs OSU ST. BONAVENTURE at Minnesota KANSAS STATE at Rhode Island NORFOLK STATE CAMPBELL NORTH FLORIDA EASTERN MICHIGAN	11/12/11 11/14/11 11/15/11 11/23/11 11-25-11 11/27/11 11/30/11 12/04/11 12/07/11 12/11/11 12/17/11 12/19/11 12/22/11 12-31-11	64-53 91-46 78-63 58-69 59-57 73-64 55-58 61-69 78-67 73-60 85-60 84-55 71-50 67-61	W W W U W W W W W W W W W	10-16-5 1-7-3 14-10-5 2-7-3 10-14-1 11-8-3 3-6-1 6-7-1 11-6-3 6-5-2 10-4-2 14-7-4 6-8-4 2-10-1	GARLAND,TY 13-0-3 18-2-1 2-0-5 0-0-0 4-2-0 0-0-1 DNP 0-0-0 DNP DNP DNP DNP DNP DNP DNP	DNP 0-0-0 2-1-0 DNP DNP DNP DNP DNP DNP DNP ONP DNP DNP DNP DNP DNP DNP DNP DNP DNP D	DNP	8-2-1 13-3-2 0-5-2 17-4-5 4-7-1 11-4-1 4-3-0 4-5-0 15-6-2 24-7-1 11-8-1 8-4-0 6-7-1 9-7-0	5-7-0 0-6-1 2-0-0 0-1-0 3-1-0 0-2-0 0-0-0 6-4-0 6-7-2 3-3-0 8-2-0 8-2-0 6-10-2 2-3-0	
NORTH CAROLINA 01/19/12 68-82 L 2-1-0 DNP DNP DNP 15-6-2 0-1-1	EAST TENNESSEE STATE MONMOUTH FLORIDA INTERNATIONAL vs SYR vs OSU ST. BONAVENTURE at Minnesota KANSAS STATE at Rhode Island NORFOLK STATE CAMPBELL NORTH FLORIDA EASTERN MICHIGAN at OSU	11/12/11 11/14/11 11/15/11 11/23/11 11-25-11 11/27/11 11/30/11 12/04/11 12/07/11 12/11/11 12/17/11 12/19/11 12/22/11 12-31-11 01/07/12	64-53 91-46 78-63 58-69 59-57 73-64 55-58 61-69 78-67 73-60 85-60 84-55 71-50 67-61 55-58	W W U W W U U W W W W W U U W W W W W W	10-16-5 1-7-3 14-10-5 2-7-3 10-14-1 11-8-3 3-6-1 6-7-1 11-6-3 6-5-2 10-4-2 14-7-4 6-8-4 2-10-1 0-7-0	GARLAND,TY 13-0-3 18-2-1 2-0-5 0-0-0 4-2-0 0-0-1 DNP 0-0-0 DNP DNP DNP DNP DNP DNP DNP DN	DNP 0-0-0 2-1-0 DNP	DNP	8-2-1 13-3-2 0-5-2 17-4-5 4-7-1 11-4-1 4-3-0 4-5-0 15-6-2 24-7-1 11-8-1 8-4-0 6-7-1 9-7-0 12-3-0	5-7-0 0-6-1 2-0-0 0-1-0 3-1-0 0-2-0 0-0-0 6-4-0 6-7-2 3-3-0 8-2-0 8-2-0 6-10-2 2-3-0 0-1-0	
	EAST TENNESSEE STATE MONMOUTH FLORIDA INTERNATIONAL vs SYR vs OSU ST. BONAVENTURE at Minnesota KANSAS STATE at Rhode Island NORFOLK STATE CAMPBELL NORTH FLORIDA EASTERN MICHIGAN at OSU at Wake Forest FLORIDA STATE	11/12/11 11/14/11 11/15/11 11/23/11 11-25-11 11/27/11 11/30/11 12/04/11 12/07/11 12/11/11 12/17/11 12/19/11 12/22/11 12-31-11 01/07/12	64-53 91-46 78-63 58-69 59-57 73-64 55-58 61-69 78-67 73-60 85-60 84-55 71-50 67-61 55-58 59-63	W W L L W W W L L L	10-16-5 1-7-3 14-10-5 2-7-3 10-14-1 11-8-3 3-6-1 6-7-1 11-6-3 6-5-2 10-4-2 14-7-4 6-8-4 2-10-1 0-7-0 9-10-3	GARLAND,TY 13-0-3 18-2-1 2-0-5 0-0-0 4-2-0 0-0-1 DNP 0-0-0 DNP DNP DNP DNP DNP DNP DNP DN	DNP 0-0-0 2-1-0 DNP	DNP	8-2-1 13-3-2 0-5-2 17-4-5 4-7-1 11-4-1 4-3-0 4-5-0 15-6-2 24-7-1 11-8-1 8-4-0 6-7-1 9-7-0 12-3-0 8-3-1	5-7-0 0-6-1 2-0-0 0-1-0 3-1-0 0-2-0 0-0-0 6-4-0 6-7-2 3-3-0 8-2-0 8-2-0 6-10-2 2-3-0 0-1-0 7-3-1	
	EAST TENNESSEE STATE MONMOUTH FLORIDA INTERNATIONAL vs SYR vs OSU ST. BONAVENTURE at Minnesota KANSAS STATE at Rhode Island NORFOLK STATE CAMPBELL NORTH FLORIDA EASTERN MICHIGAN at OSU at Wake Forest	11/12/11 11/14/11 11/15/11 11/23/11 11-25-11 11/27/11 11/30/11 12/04/11 12/07/11 12/11/11 12/17/11 12/17/11 12/22/11 12-31-11 01/07/12 01/10/12 1-14-12	64-53 91-46 78-63 58-69 59-57 73-64 55-58 61-69 78-67 73-60 85-60 84-55 71-50 67-61 55-58 59-63 59-61	W W W W W L L L L L L L	10-16-5 1-7-3 14-10-5 2-7-3 10-14-1 11-8-3 3-6-1 6-7-1 11-6-3 6-5-2 10-4-2 14-7-4 6-8-4 2-10-1 0-7-0 9-10-3 0-8-1	GARLAND,TY 13-0-3 18-2-1 2-0-5 0-0-0 4-2-0 0-0-1 DNP 0-0-0 DNP DNP DNP DNP DNP DNP DNP DN	DNP 0-0-0 2-1-0 DNP	DNP	8-2-1 13-3-2 0-5-2 17-4-5 4-7-1 11-4-1 4-3-0 4-5-0 15-6-2 24-7-1 11-8-1 8-4-0 6-7-1 9-7-0 12-3-0 8-3-1 8-4-0	5-7-0 0-6-1 2-0-0 0-1-0 3-1-0 0-2-0 0-0-0 6-4-0 6-7-2 3-3-0 8-2-0 8-2-0 6-10-2 2-3-0 0-1-0 7-3-1 6-4-0	