



Hokies travel to the Twin Cities to face Minnesota in the Big Ten/ACC Challenge

Wed., Nov. 30, 2011 • 9:15 p.m. ET Williams Arena (14,625), Minneapolis, Minn.

ESFin2HD

Series vs. UM: first meeting Last Meeting vs. the Golden Gophers: first meeting Live Stats: hokiesports.com Radio: Virginia Tech IMG Sports Network TV: ESPN2

NOTING THE HOKIES

Entering Tonight's Game

Virginia Tech is 5-1 on the season. Minnesota is 6-1 on the season This is the first meeting between the two schools. This game is part of the Big Ten/ACC Challenge.

The Win Over St. Bonaventure

The Hokies defeated St. Bonaventure, 73-64, in Cassell Coliseum on Sunday. **Erick Green** scored 19 points in the victory. **Victor Davila** scored 13 points and **Dorian Finney-Smith** and **Jarell Eddie** scored 11 points each.

Green Named to All-NIT team

Erick Green was named to the NIT Season Tip-Off All-Tournament team.

Virginia Tech in the Big TEn/ACC Challenge

Virginia Tech is 2-4 all-time in the Big Ten/ACC Challenge and 1-2 in road games in the Challenge. This is the first meeting between the Hokies and Golden Gophers in the Challenge. The ACC has won 10 of the 12 Challenges, but the Big 10 has won the last two Challenges.

Hudson Honored by ACC

Dorenzo Hudson was named the ACC Co-Player of the Week, for the week ending Nov. 20. Hudson scored an ACC-high 31 points in the win over FIU on Nov. 15.

Greenberg Facts

Seth Greenberg is 159-107 (.598) at Virginia Tech and 372-277 (.573) in his 22nd season as a collegiate head coach.

Greenberg is 104-31 (.770) as a head coach in Cassell Coliseum.

Rankin Nears Return

F

F

C

G

G

Marquis Rankin, who had knee surgery on Oct. 6, is nearing return for the Hokies. Rankin has begun practicing with the team. His progress is being monitored by the Sports Medicine staff.

Thompson Out for the Season

Redshirt senior forward, **JT Thompson**, will miss the 2011-12 season after suffering a tear to the ACL in his right knee on Nov. 2. He missed the entire 2010-11 season with the same injury to his left knee.

	Hokie Probables				
31	Jarell Eddie	So.	6-7	Charlotte, N.C.	
15	8.8 ppg, 4.2 rpg, 2.0 apg Dorian Finney-Smih 8.0 ppg, 10.3 rpg, 3.3 apg	Fr.	6-8	Portsmouth, Va.	
14	Victor Davila	Sr.	6-8	Canovanas, P.R.	
5	7.6 ppg, 4.5 rpg, .594 FG% Dorenzo Hudson	r-Sr.	6-5	Charlotte, N.C.	
11	14.3 ppg, 3.2 rpg, 1.7 apg Erick Green 14.8 ppg, 2.6 rpg, 2.4 apg	Jr.	6-4	Winchester, Va.	

Virginia Tech	
VS.	

Minnesota

G

Game

2011-12 Schedule & Results (5-1, 0-0 ACC)

(5-1, 0-0 ACC)

	pponent ETSU (ESPN3)	w	64-53
11/14	ason Tip-Off – Blacksburg, Va MONMOUTH# (ESPN3)	W	91-46
	FIU# (ESPNU) ason Tip-Off - New York, N.Y.	w	78-63
11/23	Oklahoma State^ (ESPN)	L	58-69
11/25		W	59-57
11/27 Big Ten	ST. BONAVENTURE (ESPN3)	W	73-64
11/30	at Minnesota%	9:15 p.m.	ESPN2
12/ 4	KANSAS STATE	5:30 p.m.	ESPNU
12/ 7	at Rhode Island	7 p.m.	
12/11 12/17	CAMPBELL	4 p.m. 4 p.m.	ESPN3.com
12/19 12/22 12/31	NORTH FLORIDA EASTERN MICHIGAN at Oklahoma State	7 p.m. 7 p.m. 12 p.m.	ESPN3.com ESPN2
1/ 7	FLORIDA STATE*	12 p.m.	ACCN/ ESPN3
1/10		7 p.m.	ESPNU
1/14	at Boston College*	3 p.m.	RSN/ ESPN3
1/19	NORTH CAROLINA*	9 p.m.	ESPN/2/3
1/22	at Virginia*	6 p.m.	ESPNU
1/25	BYU	7 p.m.	ESPN
1/28	at Maryland*	2:30 p.m.	ACCN/ ESPN3
2/2	DUKE*	7 p.m.	ESPN/2/3
2/4	CLEMSON*	4 p.m.	RSN/ ESPN3
2/9	at Miami*	9 p.m.	ESPN/2/3
2/ 12	BOSTON COLLEGE*	6 p.m.	ESPNU
2/ 16		7 p.m.	ESPN/2/3
2/18	VIRGINIA*	3 p.m.	RSN/ ESPN3
2/21		9 p.m.	ESPNU
2/25		12 p.m.	ACCN/ ESPN3
3/1		9 p.m.	ACCN/ ESPN3
3/4		6 p.m.	ESPNU
3/ 8-	ACC Tournament		N/2/ESPNU

3/11 (Philips Arena, Atlanta, Ga.)

* - Atlantic Coast Conference Games

- NIT Season Tip-Off, Blacksburg, Va.

^ - NIT Season Tip-Off, New York, N.Y.

- % Big Ten/ACC Challenge, Minneapolis, Minn.
- All times are EST and are subject to change

Television

ESPN2

Dave O'Brien & Bob Knight



Virginia Tech IMG Sports Network Bill Roth & Mike Burnop

Follow us on twitter @VT_MBBall

Radio

Virginia Tech Athletics Communications Primary Contact Bill Dyer - Associate Director wdyer@vt.edu (o) - 540-231-8853 (c) - 540-998-5906 Secondary Contact Rachel Perreault - Communications Assistant rachelp5@vt.edu (o) - 540-231-2228



Last Time Out: VT 73, St. Bona 64

The Hokies returned to Cassell Coliseum and defeated St. Bonaventure, 73-64, on Sunday afternoon ... Tech shook off a slow first half and shot 52 percent in the second half to earn the win ... Erick Green led the Hokies with 19 points and Victor Davila added 13 points ... Dorian Finney-Smith and Jarell Eddie each scored 11 points in the victory.

The Series vs. Minnesota

This is the first meeting between the Hokies and Golden Gophers ... Tech is 18-13 all-time against schools currently in the Big Ten ... Tech is 2-4 in the Big Ten/ACC Challenge.

We Challenge You

Tonight, the Hokies face the University of Minnesota in the 2011 Dick's Sporting Goods Big Ten/ACC Challenge ... Tech is 2-4 all-time in the Challenge and is 1-2 in road Challenge games ... The ACC has won 10 of the 12 Challenges to date and 72 of the 119 overall games in the event (.605) ... The Big Ten has won the last two events, 6-5 ... This season, with the addition of Nebraska to the Big Ten, all 12 teams in the ACC will compete in the event ... Virginia Tech has competed in all six seasons since joining the ACC.

Key to the Victor(y)

In the win over St. Bonaventure, Victor Davila was given the responsibility of stopping Andrew Nicholson, the Bonnies' star post player ... Davila held Nicholson to just nine points and seven rebounds, forcing him into



a team-high four turnovers ... Davila added extra dividends, as he scored a season-high 13 points and hit all three of

his free throw attempts.

Green is Good

Erick Green was named to the 2011 NIT Season Tip-Off All-Tournament team ... Green scored 14 points in the loss to #5/5 Syracuse and led the Hokies with 18 points in the win over Oklahoma State.

Victor Davila

Hudson Honored by ACC

Virginia Tech guard Dorenzo Hudson was named the Atlantic Coast Conference Co-Player of the Week for the week ending Nov. 20, 2011 ... Hudson, a redshirt senior from Charlotte, N.C.,

averaged 24.5 points and 2.5 assists in wins over Monmouth and FIU ... In the 78-63 win over FIU, he was eight-of-13 from the floor and a perfect 12-of-12 from the free throw line en route

to scoring an ACC season-high 31 points in a victory that advanced the Hokies to the semifinals of the NIT Season Tip-Off.

Dorenzo Hudson

Seth Greenberg

Moving Past 100 Seth Greenberg is

104-31 as a head coach in Cassell Coliseum, good for a winning percentage of .770 ... Greenberg is 63-9 (.875) against non-conference competition in Cassell Coliseum.

They're Free, Aren't They

In the Virginia Tech win over FIU, Dorenzo Hudson hit all 12 of his free throw attempts ... That is a new career high for perfect free throw shooting in a game for Hudson and is the first game that a Hokie made at least 10 free throws in a game and shot 1.000 since Malcolm Delaney hit 14 of 14 from the line against Maryland on Feb. 15, 2011 ... In all, Delaney had nine career games of making at least 10 free throws in a game and shooting 1.000 ... This is the first time that Hudson has ever made all of his free throw attempts in a game and made 10-or-more free throws ... Hudson made 20-of-21 free throws in the win against Seton Hall on Jan. 2, 2010 in Cancun, Mexico, a game in which Hudson scored a career-high 41 points.

More on Hudson's Free Throws

With his last two free throws in the win over Monmouth, his six for six performance in the loss to #5/5 Syracuse and making his first attempt in the win over Oklahoma State, Dorenzo Hudson made 21 consecutive free throw attempts ... He is 27 of 31 from the line so far this season, good for 87.1 percent.

Another Milestone

In Virginia Tech's win over Penn State last season, Seth Greenberg recorded his 350th victory as a collegiate head coach ... His record in 21 years as a head coach is 372-277 (.573).

The First Freshman Dorian Finney-Smith

accomplished something in the win over ETSU that has not happened in Blacksburg for quite some time ... His doubledouble of 10 points and 16 rebounds is the first time a Hokie freshman has



Dorian Finney-Smith

accomplished that feat in their collegiate debut since Nov. 9, 2007, when Jeff Allen scored 19 points and had 10 rebounds against Elon ... Allen was the first since Dale Solomon accomplished that feat with 23 points and 11 rebounds in a win over Buffalo State in 1978 ... The last time a Virginia Tech freshman had at least 16 rebounds in any game was Ace Custis, who grabbed 16 rebounds against VMI on Dec. 9, 1993 ... Finney-Smith added his second career double-double with 14 points and 10 rebounds in the win over FIU and recorded No. 3 with 10 points and 14 rebounds in the win over Oklahoma State.

More on DFS

Dorian Finney-Smith is the only player in the ACC in the top 10 in rebounding, assists and assist/turnover ratio.

Close Games

The Hokies are 48-44 under Seth Greenberg in games that have been decided in overtime or by five-or-fewer points.

What Brown Can Do For Us

Robert Brown came out of the blocks fast for the Hokies ... In his first two collegiate games, Brown scored 12 points in the win over ETSU and 19 points to lead the Hokies in scoring in the win over Monmouth ... He is currently fourth on the team in scoring.



Robert Brown

Thompson to Miss 2011-12 Season

Senior forward JT Thompson, who missed

the entire 2010-11 season following surgery to repair a torn anterior cruciate ligament in his left knee, will miss the 2011-12 season with the same injury to his right knee ... The injury occured during practice on Nov. 2.



JT Thompson



Erick Green

Wrapping Up the St. Bonaventure Win

The Hokies are now 11-5 all-time against the Bonnies ... Tech did not commit a turnover in the second half ... Tech was 3-for-3 from the line in the first half, 18-of-23 from the line in the second half ... SBU grabbed 17 offensive rebounds, but Tech only allowed nine points off those rebounds ... Tech only allowed SBU two points in fast break.





Hudson Tops the List

Dorenzo Hudson scored 31 points in the win over FIU on Nov. 15 ... That marked the first time this season that an ACC player scored 30-or-more-points in a game ... It also marked the first time since Malcolm Delaney scored 33 points in the home win over Georgia Tech on Feb. 13, 2011, that a Hokie scored 30-or-more points in a game

... The 31 points is the second-highest point total for Hudson in a game ... His career-high in scoring is 41 points in an overtime win over Seton Hall in Cancun, Mexico on Jan. 2, 2010.

Green Returns

Erick Green strained his right achilles tendon in practice on Nov. 4 and missed the season-opening win over ETSU ... He returned to action in the win over Monmouth, scoring 11 points and leading the team with five assists in 23 minutes of action and had 12 points in 25 minutes of action in the win over FIU ... In the loss to #5/5 Syracuse, Green played a season-high 36 minutes and scored 14 points and he scored 18 points in 39 minutes in the win over Oklahoma State ... Green scored a team-high 19 points in the win over St. Bonaventure and has increased his scoring production in each game this season.

Raines Makes the Most of His Time

Cadarian Raines was limited to just 12 minutes of action in the win over Oklahoma

State, but the sophomore post made the most of his minutes ... Raines grabbed a career-high nine rebounds in that time and also blocked three Cowboy shots ... In the win over St. Bonaventure, Raines grabbed four rebounds in just eight minutes of action.



Cadarian Raines

We'll See You Soon

Prior to Thanksgiving of 2010, the Hokies and Cowboys had never met in basketball ... Tech defeated OSU in Anaheim last year and in Madison Square Garden on Nov. 25 ... Tech will also travel to Stillwater on New Years Eve to face the Cowboys and the two teams will meet in Blacksburg next season.

Tech Loves the Garden

Madison Square Garden has always been special to the Hokies ... Since **Seth Greenberg** took over as the Hokies' head coach in 2003, Tech has played nine games in "The World's Most Famous Arena" and has a 7-2 record in those games ... Tech has also won two Holiday Festivals in this building ... All in all, the Hokies are 14-5 in MSG and won two NIT post-season titles, in 1973 and 1995.

Chaney Out

Virginia Tech forward Allan Chaney has been denied medical clearance to return to practice and competition by the Virginia Tech Sports Medicine Department due to continued complications from a cardiac condition ...



Allan Chaney

Since his first diagnosis, Chaney underwent a thorough and exhaustive course of evaluation and treatment ... As a result of his medical condition, the Virginia Tech medical staff has determined that in order to minimize his risk for further complications from his condition, Chaney will not be cleared to return to basketball.

Rankin Nears Return

Freshman point guard **Marquis Rankin** will miss the first few games of the season following knee surgery on Oct. 6 ... Rankin injured the knee during preseason drills ... The surgery was performed by

erformed by Mar

team orthopaedic surgeon Dr. Marc Siegel at Lewis Gale Hospital at Montgomery in Blacksburg, Va. ... The surgery was to clean up cartilage in the knee ... He has returned to practice and is being continuously evaluated by the Virginia Tech Sports Medicine staff.

Hudson Back on Track

Dorenzo Hudson returned to action for the Hokies in the win over ETSU ... The redshirt senior missed most of last season with a foot injury and gained a medical redshirt ... Even in a hobbled state, Hudson averaged 10.4 points per game in the 2010-11 season before being shutdown ... As a healthy junior in the 2009-10 season, Hudson earned third team All-ACC honors, while averaging 15.2 points per game ... Statistically in that season, he was the most improved player in the ACC and his 41 points in the Hokies' win against Seton Hall in Cancun was tied for the most points by an ACC player that season

... Hudson scored nine points in the season opening win over ETSU and doubled that with 18 points in the win over Monmouth ... In the win over FIU, Hudson scored a game-high 31 points and had 13 points in the loss to #5/5 Syracuse.

A Good Five Years

In the previous five seasons, Tech is 45-35 in ACC action, tied for third best in the ACC ... Only Duke (58-22) and UNC (57-23) have better records ... Tech is tied with Maryland at 45-35.



Marquis Rankin

Since Expansion (And Beyond)

To take the previous note a step further, since the ACC expanded to include Virginia Tech and Miami in 2004 (and BC in 2005), the Hokies are fourth in most conference regular season victories ... Tech is 57-55 in that stretch ... Only Duke (83-29), North Carolina (83-29) and Maryland (60-52) have more wins in that span ... Since the start of the 2006-07 season, the Hokies have the fourth-best victory total in ACC regular season games (45-35 in that span) (as the end of the 2010-11 regular season).

We Like Threes

The Hokies have hit at least one threepointer in every game since joining the ACC in the 2004-05 season ... The last time that the Hokies did not record a three-point field goal in a game was at Providence on Feb. 1, 2003 ... Tech has now hit a three in 276 consecutive games ... Since the three-point arc was added to college basketball for the 1986-87 season, the Hokies have hit at least one three in all but three games ... Tech has had nine games with only one three-pointer under **Seth Greenberg** ... Tech's longest streak of made three-pointers in a game is 277 consecutive games, from 1986-1995.

Hot Shooting

In the win over Monmouth, the Hokies shot 62.5 percent from the field ... That is the highest single-game percentage for the Hokies since a 69.2 percent performance in the win over Mount St. Mary's last season ... Tech was 66.7 percent from three-point range ... That is the highest single-game percentage since shooting 66.7 percent from three-point range in the win at Wake Forest last season ... The last time the Hokies shot better than 66.7 percent from three-point territory was 68.8 percent against Wisconsin on Dec. 1, 2008 ... Tech followed that with a 51.9 percent shooting night in the win over FIU ... That marks the first time since the wins over Wake Forest and Maryland (on Jan. 15 and 20, 2011) that the Hokies have recorded back-to-back games of better than 50 percent shooting from the field.

Lights, Camera, Hokies

Tech is 96-91 on television under **Seth Greenberg** ... The Hokies were 16-11 last season and are 2-1 this season ... The Hokies made a school-record 30 appearances in the 2008-09 season and made a then-school record 26 television appearances the year before ... With ESPN3.com's broadcast of the Hokies' season-opening wins over ETSU and Monmouth and the win over St. Bonaventure, Tech is 3-2 in internet streamed games.



Where to Find It

Many Virginia Tech men's basketball facts are available on hokiesports.com ... Below is a listing of URLs that may be helpful to the media.

The Last Time:

http://www.hokiesports.com/lasttime.html

Tech's all-time games against ranked opponents:

http://www.hokiesports.com/mbasketball/ rankedopp.html

Opponent History:

http://www.hokiesports.com/mbasketball/ opponents.html

Past Schedules:

http://www.hokiesports.com/mbasketball/ pastschedules.html

All-time overtime games:

http://www.hokiesports.com/lasttime.html go to men's basketball and toggle the "Show Only OT Games" button

The Last Time page is customizable to search a wide range of topics.

Player bio pages have career highs, multiple splits and career game-by-game stats.

Our Name, Please

When referring to Virginia Tech, we ask that you please leave it at that - Virginia Tech ... Virginia Tech University is not now and never has been a name for the school ... The official name of the university is Virginia Polytechnic Institute and State University ... "VahTech", VPI, VPI&SU, VPI and SU and Va. Tech are also not recognized names and should not be used ... VT is acceptable as a shortended, agate form ... When referring to the school by its nickname, please use "Hokies" ... Your help in these matters is appreciated.

How To Say It

Cassell Coliseum	Castle
Victor Davila	DAH-vuh-luh
Cadarian Raines	suh-DARE-ee-un
Jarell Eddie	ju-RELL
Rob Ehsan	E-san
Joey van Zegeren	van ZEG-grin

Virginia Tech Athletics Communications **ON THE INTERNET**

www.hokiesports.com

The official Web site of Virginia Tech athletics provides media and fans with schedules, results, rosters, bios, statistics, general releases and game notes on the Hokies.

The Gameday section has live stats, radio and television coverage information and other pertinent information. This section is for home games only.



hokiesports.com

A media-only Web site is designed to make the media's job easier. Here you will find highresolution, color mug shots of every Hokie basketball player and coach available to download. Please contact the Athletics Communications Office for access to this media-only site.

Twitter

Follow the Hokies on Twitter @VT_MBBall.

www.theacc.com

Updated standings, results, schedules, statistics and notes are posted each week during the season.

Attendance Figures

Virginia Tech, like other ACC schools, announces total tickets distributed at each home game ... That number includes season tickets, individual game tickets and student tickets.

Tech Talk Live

Tech Talk LIVE!, Presented by Geico is broadcast every Monday night at Bull & Bones Brewhaus and Grill at the First and Main complex in Blacksburg.

The radio program airs from 7-8 p.m. ET each Monday night in front of a live audience, and can be heard on Virginia Tech IMG Sports Network radio affiliates throughout the region and on-line through Hokies All-Access.

Coach Greenberg appears on the program each Monday. Fans can submit a question or comment via hokiesports.com

On This Date

Virginia Tech is 7-3 all-time in games played on Nov. 30 ... Tech lost to Colorado, 63-56, in Hilo, Hawaii in 1996 in the last game on this date ... Tech is 2-0 in road games on this date ... Tech is 236-169 all-time on Wednesdays.

WHO TO CONTACT

Request for Interviews

Men's Basketball ACO

Bill Dyer (540) 231-8852 - office (540) 552-8461 - home (540) 998-5906 - cell wdyer@vt.edu

Secondary Contact

Rachel Perreault (540) 231-2228 - office (603) 767-6492 - cell rachelp5@vt.edu

Requests for Photos

Director of Photography Dave Knachel (540) 231-1838 dknachel@vt.edu



Bill Dyer Associate Director of

Athletics Communications

A New Way To Watch

Several Virginia Tech basketball games will be available via internet streaming, free of charge ... Here is a list of the games that will be shown on ESPN3.com and theACC.com.

ESPN3.com

Nov. 12	vs. ETSU
Nov. 14	vs. Monmouth
Nov. 27	vs. St. Bonaventure
Dec. 11	vs. Norfolk State
Dec. 22	vs. Eastern Michigan
Jan. 25	vs. BYU

theACC.com/ESPN3.com

Dec. 19

vs. North Florida

*- All games shown over the air on ESPN, ESPN2, RSN and the ACC network will also be shown on ESPN3.com

JusT a Name

When referring to Virginia Tech forward, JT Thompson, please do not place periods after the initials ... Please list him as "JT", not "J.T." ... Thank you for your consideration in this matter.



ACC Preseason Poll

Here was the ACC preseason media poll, as compiled by the Atlantic Coast Sports Media Association (first place votes in parenthesis).

1	North Carolina (57)	706
2	Duke (2)	649
3	Florida State	560
4	Virginia	463
5	Miami	455
6	Virginia Tech	411
7	Clemson	403
8	NC State	
9	Maryland	
10	Georgia Tech	176
11	Wake Forest	
12	Boston College	

Versus the Best

Seth Greenberg entered this season with four career wins against No. 1-ranked teams and three of those have come since Virginia Tech joined the ACC in 2004 ... The three ACC wins against No. 1-ranked teams (all three opponents were ACC foes) ranks Greenberg tied for sixth among all-time ACC coaches

... The three victories are tied for third (with Florida State's Leonard Hamilton) among current ACC coaches.

A Lot to Lose

Graduation cost the Hokies two of the most prolific players in school history, plus a two-year starter, Malcolm Delaney, Jeff Allen and Terrell Bell ... Tech lost 63.3 percent of its scoring from last season, along with 63.8 percent of its assists, 61.9 percent of its rebounds and 58.4 percent of its minutes played.

The Hokies vs. No. 1

With the win over #1 Duke last season, Virginia Tech is now 4-7 all-time against the No. 1-ranked team in the AP poll ... Tech is 3-3 in such games since joining the ACC and is 3-1 against top-ranked teams at home and in Cassell Coliseum ... The Hokies have won their last two home game against a No. 1 team ... Tech is 1-1 all-time against Duke when the Blue Devils are No. 1.

Coming Next Year

On Nov. 9, the Hokies announced the signing of two players to National Letters of Intent ... **Montrezi Harrell**, a 6-7 forward from Tarboro, N.C., and **Marshall Wood**, a 6-7 forward from Rustburg, Va., will join the program in the fall of 2012 ... Harrell is playing this season at Hargrave Military Academy in Chatham, Va., and Wood is playing at Rustburg H.S. near Lynchburg, Va.

What is a Hokie?

That's the most frequently asked question regarding Virginia Tech athletics ... The answer leads all the way back to 1896 when Virginia Agricultural and Mechanical College changed its name to Virginia Polytechnic Institute ... With the change came the necessity for writing a new cheer and a contest for such a purpose was held by the student body ... Senior O.M. Stull won first prize for his "Old Hokie" yell which still is used today ... Later, when asked if "Hokie" had any special meaning, Stull explained the words he used had no hidden or symbolic meaning, but had been thought up in an effort to get attention ... Hokie soon became a nickname for all Tech teams and for those people loyal to Tech athletics.

In the Cassell Under Seth

Seth Greenberg is 102-31 all-time coaching in Cassell Coliseum ... Here is a year-by-year breakdown.

	Regular	Post	Overall
2003-04	11-4	0-0	11-4
2004-05	12-3	1-0	13-3
2005-06	10-7	0-0	10-7
2006-07	13-2	0-0	13-2
2007-08	12-2	2-1	14-3
2008-09	9-5	1-1	10-6
2009-10	15-1	2-1	17-2
2010-11	11-3	1-1	12-4
2011-12	4-0		4-0
Totals	96-27	7-4	104-31

VT vs. The Conferences

ACC REGULAR SEASON	0-0
Atlantic Sun (Campbell, ETSU, UNF)	1-0
Atlantic 10 (St. Bonaventure, URI)	1-0
Big 12 (Kansas State, Oklahoma State)	1-0
BIG EAST (Syracuse)	0-1
Big Ten (Minnesota)	0-0
MAC (Eastern Michigan)	0-0
MEAC (Norfolk State)	0-0
Northeast (Monmouth)	1-0
Sun Belt (FIU)	1-0
West Coast (BYU)	0-0
Total	5-1

The Hokies Under Seth Greenberg

VT outrebounds opponent	
Opponent outrebounds VT	
Rebounds are equal	
VT leads at the half	
VT trails at the half	
Game is tied at the half	5- 3
VT shoots 50% or better	47- 8
VT outshoots opponent	121-22
Opponent outshoots VT	
VT holds opp. under 40%	
VT scores 100+ points	4- 1
VT scores 90-99 points	15- 1
VT scores 80-89 points	
VT scores 70-79 points	65-23
VT scores 60-69 points	
VT scores less than 60 points	13-35
Opponent scores 100+ points	
Opponent scores 90-99 points	1- 2
Opponent scores 80-89 points	
Opponent scores 70-79 points	
Opponent scores 60-69 points	51-27
Opp. scores less than 60 points	
VT in games 5-or-fewer points or OT	48-44
VT at home	104-31
VT on the road	
VT at a neutral site	23-22
Overtime games	
VT against conference foes	
VT on television	
VT vs. ranked teams (AP only)	
VT as a ranked team (AP only)	
•	

Career Double-Doubles

2007-08 Season

JT Thompson (1) at Boston College (14 pts.*/12 rebs.*)

2008-09 Season

No active players

2009-10 Season

Victor Davila (1) vs. VMI (13 pts./10 rebs.)

2010-11 Season

No active players

2011-12 Season

Dorian Finney-Smith (3)

vs. ETSU (10 pts.*/16 rebs.*) vs. FIU (14 pts.*/10 rebs.) vs. Oklahoma State (10 pts./14 rebs.)

* - career highs at the time

2011-12 Starters

Green, Hudson, Finney-Smith, Eddie, Davila4-1	
Garland, Hudson, Finney-Smith, Eddie, Davila1-0	



Compare & Contrast

νт		UM
70.5	Points	75.0
58.7	Points Allowed	66.6
45.8%	FG%	
36.3%	FG% Defense	
40.3%	3FG%	
22.4%	3FG% Defense	
70.2%	FT%	69.6%
36.3	Rebounds	
+2.0	Rebound Margin	+7.2
14.7	Assists	14.6
13.7	Turnovers	
5.8	Blocks	5.6
5.5	Steals	9.4

Points for Pondering

Led VT in Scoring: Green (2), Garland (1), Brown (1), Hudson (1), Eddie (1)

- Double Figure Scoring Games: Green (5), Finney-Smith (4), Hudson (3), Eddie (3), Garland (2), Brown (2), Davila (2)
- 40-point Games: none
- 30-39-point Games: Hudson (1)
- 20-29-point Games: none

Led VT in Rebounding: Finney-Smith (6)

- **Double Figure Rebounding Games:** Finney-Smith (3)
- Led VT in Assists: Finney-Smith (3), Green (3), Eddie (2), Brown (2), Garland (1), Davila (1), Hudson (1), Raines (1)

Double Figure Assist Games: none Double-Doubles: Finney-Smith (3) Most Points in a Half: 49 (2nd vs. Monmouth)

Fewest Points in a Half: 24 (1st vs. ETSU) Most Points Allowed in a Half: 42 (2nd vs. Svracuse)

Fewest Points Allowed in a Half: 21 (1st vs. ETSU and 1st vs. SBU)

- Largest Lead: 49 pts. (89-40 vs. Monmouth)
- Largest Deficit: 14 pts. (53-67 vs. Syracuse) Largest Margin of Victory: 45 pts. (91-46 vs.
- Monmouth) Largest Margin of Defeat: 11 pts. (69-58 vs.

Syracuse)

Largest Deficit Overcome in a Victory: 8 pts. (0-8 vs. Oklahoma State)

Largest Lead Lost in a Loss: 7 pts. (20-13 vs. Syracuse)

Largest Halftime Lead: 18 pts. (42-24 vs. Monmouth)

Largest Halftime Deficit: n/a

Average Margin of Victory: 16.4 ppv Average Margin of Defeat: 11.0 ppd Average Margin: +11.8 ppg

TOP INDIVIDUAL PERFORMANCES

VIRGINIA TECH

Points

- 31 Dorenzo Hudson vs. FIU 19 Robert Brown vs. Monmout
- Robert Brown vs. Monmouth
 Frick Green vs. St. Bonaventure
- 18 Tyrone Garland vs. Monmouth
- 18 Dorenzo Hudson vs. Monmouth
- 18 Erick Green vs. Oklahoma State
- 17 Jarell Eddie vs. Syracuse
- 14 Dorian Finney-Smith vs. FIU
- 14 Erick Green vs. Syracuse
- 13 Tyrone Garland vs. ETSU
- 13 Jarell Eddie vs. Monmouth
- 13 Dorenzo Hudson vs. Syracuse
- 13 Victor Davila vs. St. Bonaventure
- 12 Robert Brown vs. ETSU
- 12 Erick Green vs. FIU
- 11 Erick Green vs. Monmouth
- 11 Victor Davila vs. FIU
- 11 Dorian Finney-Smith vs. St. Bonaventure
- 11 Jarell Eddie vs. St. Bonaventure
- 10 Dorian Finney-Smith vs. ETSU
- 10 Dorian Finney-Smith vs. Oklahoma State

Rebounds

- 16 Dorian Finney-Smith vs. ETSU
- 14 Dorian Finney-Smith vs. Oklahoma State
- 10 Dorian Finney-Smith vs. FIU

Assists

- 5 Dorian Finney-Smith vs. ETSU
- 5 Erick Green vs. Monmouth
- 5 Dorian Finney-Smith vs. FIU
- 5 Tyrone Garland vs. FIU
- 5 Jarell Eddie vs. Syracuse
- 4 twice

Steals

- 3 Cadarian Raines vs. ETSU
- 3 Erick Green vs. Syracuse
- 2 seven times

Blocks

- 4 Dorian Finney-Smith vs. ETSU
- 3 Victor Davila vs. FIU
- 3 Cadarian Raines vs. Oklahoma State
- 2 five times

Family Tradition

Two Hokie players didn't need any introduction when they arrived on campus five years ago ... **JT Thompson** was joined on the Tech team in December 2007 by his cousin, **Dorenzo Hudson**.

Virginia Tech Streaks				
	Total	Home	Road	Neutral
Overall	Won 2	Won 4	Lost 1	Won 1
ACC*	Lost 2	Lost 1	Lost 1	
Non-Conference	Won 2	Won 4	Won 1	Won 1

* - regular season games only

Longest winning streak this season Longest losing streak this season

3, 11-12 thru 11-23 1, 11-23

OPPONENTS

Points

- 23 Demitrius Conger, St. Bonaventure
- 20 Kris Joseph, Syracuse
- 19 Markel Brown, Oklahoma State
- 18 Brandon Triche, Syracuse
- 15 Jeremy Allen, FIU
- 13 Adam Sollazzo, ETSU
- 13 Phil Taylor, FIU
- 13 Jean=Paul Olukemi, Oklahoma State
- 13 Michael Davenport, St. Bonaventure
- 12 Ed Waite, Monmouth
- 12 C.J. Fair, Syracuse
- 11 Dominique Ferguson, FIU
- 11 Tola Akomolafe, FIU
- 11 Dion Waiters, Syracuse
- 11 Keiton Page, Oklahoma State
- 10 Isiah Brown, ETSU
- 10 Sheldon Cooley, ETSU

Rebounds

- 11 Ed Waite, Monmouth
- 10 Kris Joseph, Syracuse
- 10 C.J. Fair, Syracuse

five times

10 Markel Brown, Oklahoma State

Brandon Triche, Syracuse

Sheldon Cooley, ETSU

Kris Joseph, Syracuse

Fab Melo, Syracuse

Dion Waiters, Syracuse

Dominique Ferguson, FIU

Philip Jurick, Oklahoma State

Michael Cobbins, Oklahoma State

Rebounds

Since the Hokies joined the ACC in 2004,

a Tech player has grabbed 15-or-more rebounds in a game seven times ... Here are

21 Jeff Allen vs. Longwood (12-14-08)

18 Coleman Collins vs. Duke (2-17-05)17 Jeff Allen vs. Seton Hall (1-2-10)

16 Jamon Gordon at Clemson (3-1-06) Jeff Allen at ODU (12-16-07)

Dorian Finney-Smith (11-12-11)

those seven instances.

19 Jeff Allen at BC (2-5-11)

DeJuan Wrigt, FIU

Assists 6

Steals

Blocks

4

3

3

3

3

5

2

2

2



500 in the Cassell

The Hokies have a 511-150 overall record in the Cassell, good for a .773 winning percentage ... Tech is 4-0 this season and was 12-4 in Cassell last season, the 50th year for the arena ... The win over Florida State on Jan. 8, 2011, was the 500th victory in the building ... The win over FSU in 2008 marked the Hokies' 600th game played in Cassell Coliseum ... Tech defeated Rhode Island, 86-63, on Nov. 20, 2002, in its 500th game in the arena ... Tech has had just one break-even home season and one losing season in Cassell Coliseum ... The 17 victories for the Hokies at home in the 2009-10 season set a new Cassell Coliseum and school record.

An Experienced Group

Entering this season, the Hokies had a combined 188 career starts among players on the roster ... That is third-best in the ACC, trailing only Virginia (255) and Miami (249).

New Faces

There are a few new faces gracing the Virginia Tech men's basketball program this season ... Freshmen **C.J. Barksdale**, **Robert Brown**, **Dorian Finnney-Smith**, **Marquis Rankin** and **Joey van Zegeren** have joined the team, along with walk-on **Joey Racer** ... **James Johnson** has been promoted to associate head coach and **Rob Ehsan** has joined the staff as an assistant coach ... **Jeff Wulbrun** joins the staff as Director of Men's Basketball Operations and **John Janovsky** is the new Video Coordinator.

Hokies vs. Ranked Teams

With the loss to #5/5 Syracuse in the semifinals of the NIT Season Tipp-Off, the Hokies are 11-32 against nationally ranked teams since joining the ACC for the 2004-05 season and 12-36 against nationally ranked teams under **Seth Greenberg** ... Tech is 28-140 all-time against teams ranked in the AP poll ... These numbers are only for teams ranked in the AP poll.

Hokies in Overtime

The Hokies are now 56-42 all-time in overtime games ... Virginia Tech was 1-2 last season in overtime games ... Tech is 25-20 in road overtime games, 25-9 in home overtime games and 6-13 on neutral courts ... Tech is 14-7 in all overtime games under **Seth Greenberg** and 10-2 in ACC overtime games ... The last time the Hokies lost a true road overtime game was Feb. 11, 2006, when Tech fell to Virginia, 81-77, in University Hall ... Tech is 5-8 in double overtime games and 1-2 in triple overtime games.

Win 10

With Virginia Tech's win over Maryland on Feb. 15, 2011, it marked the eighth straight season that the Hokies have won at least 10 home games.

Hostile Crowds

The announced crowd of 12,528 at Kansas State last season was the largest crowd to witness a Virginia Tech non-conference away or neutral site game since Dec. 21, 2006, when the Hokies defeated Seton Hall, 80-61, in Madison Square Garden in front of 19,528 The last time the Hokies played in front of a larger crowd on a non-conference opponent's home court was Nov. 28, 2005, when the Hokies fell to Ohio State in the Shottenstein Center in front of an announced crowd of 13,218.

Johnston Joins Hokies

Virginia Tech has added walk-on guard **Will** Johnston to the active roster ... Johnston, a 6-3 freshman guard, has been practicing with the team for the past week.

Ty is Honored

Tyrone Garland was named to the 2011 All-ACC Academic team for men's basketball ... The guard from Philadelphia was one of 13 players on the team.

Hokies Pass 1,300

Virginia Tech is now 1333-1092 all-time in collegiate basketball, good for a .549 winning percentage ... This is the Hokies' 103rd season of men's basketball.

One to Go

With the win at Campbell last season, **Seth Greenberg** recorded his 110th career victory at Virginia Tech and passed Chuck Noe into second place in career coaching wins ... He currently has 159 career victories at Virginia Tech ... Charlie Moir is tops on the list with 213 victories.

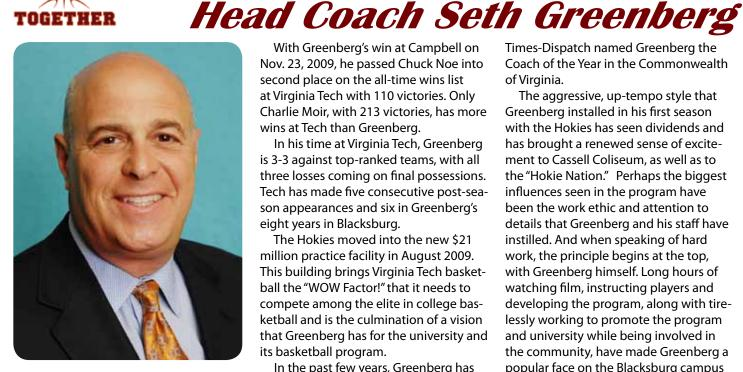
The State We're In

Virginia Tech is 418-304 (.579) all-time against schools from Virginia ...Tech was 1-2 against state schools last season ... The Hokies have played 13 schools from the state ... The only state Division I schools that Tech has not played are Norfolk State and Hampton ... The Hokies will play Norfolk State on Dec. 11 in Cassell Coliseum... Tech holds winning records against 10 of the schools and even records against two others ... Tech is 23-14 against schools from Virginia under **Seth Greenberg**.

Hokies in ACC Stats

INDIVIDUALS			TEAM		
	All	ACC		All	ACC
Scoring			Scoring Offense	6th	
Erick Green	9th		Scoring Defense	6th	
Dorenzo Hudson	13th		Scoring Margin	5th	
Rebounding			Free Throw Percentages	5th	
Dorian Finney-Smith	1st		Field Goal Percentages	7th	
Assists			Field Goal % Defense	4th	
Dorian Finney-Smith	6th		3-pt. FG Percentage	3rd	
Free Throw Percentage			3-pt. FG% Defense	1st	
Dorenzo Hudson	T 6th		Rebounding Offense	6th	
Erick Green	8th		Rebounding Defense	6th	
3-Point Percentage			Rebounding Margin	7th	
Erick Green	1st		Blocked Shots	3rd	
3-Point Made	150		Assists	3rd	
Erick Green	7th		Steals	9th	
Assist/Turnover Ratio	701		Turnover Margin	9th	
	5th		Assist/TO Ratio	4th	
Dorian Finney-Smith	วเท		Offensive Rebounds	8th	
Offensive Rebounds			Defensive Rebounds	6th	
Dorian Finney-Smith	2nd		Offensive Rebound %	11th	
Defensive Rebounds			Defensive Rebound %	7th	
Dorian Finney-Smith	4th		3-pt. FG Made	T 3rd	
Minutes Played					
Dorenzo Hudson	4th		as of 1	1-28-11	
Dorian Finney-Smith	10th		as of 1	1-20-11	





Success is not a given. Only through hard-work and dedication, will success come. In his eighth season at Virginia Tech, Seth Greenberg has set the Hokies onto a course of winning and competing at the highest level.

Since joining the Hokies, Greenberg has established himself as not only a builder of programs, but as a coach who has an eye on the ultimate goal.

Greenberg has a career record of 372-277, now in his 22nd season as a collegiate head coach and a 159-107 record in his ninth season at Virginia Tech. Since coming to Blacksburg, Greenberg's Hokies have three wins over No. 1 ranked teams, including, most recently, a 64-60 vicory over top-ranked Duke on Feb. 26, 2011 in Cassell Coliseum.

In the 2006-07 season, the Hokies engineered a historic sweep over North Carolina, including a 94-88 win over the Tar Heels in Cassell Coliseum when UNC was the top-ranked team in the country. Couple that victory against North Carolina with a 69-67 overtime win at No. 5 Duke the week before, the Hokies spent time atop the ACC standings for the first time ever. During the 2008-09 season, the win at No. 1 Wake Forest and an 80-77 win at No. 12 Clemson were added to the list. This past season, home wins over a pair of No. 23 teams, Miami and Wake Forest, continued the run of top 25 victories.

With Greenberg's win at Campbell on Nov. 23, 2009, he passed Chuck Noe into second place on the all-time wins list at Virginia Tech with 110 victories. Only Charlie Moir, with 213 victories, has more wins at Tech than Greenberg.

In his time at Virginia Tech, Greenberg is 3-3 against top-ranked teams, with all three losses coming on final possessions. Tech has made five consecutive post-season appearances and six in Greenberg's eight years in Blacksburg.

The Hokies moved into the new \$21 million practice facility in August 2009. This building brings Virginia Tech basketball the "WOW Factor!" that it needs to compete among the elite in college basketball and is the culmination of a vision that Greenberg has for the university and its basketball program.

In the past few years, Greenberg has received two awards that not only speak to his success on the court, but his works off the court as well. In September 2009, Greenberg was presented with the inaugural Al LoBalbo Award by his alma mater, Fairleigh Dickinson University. And in April, Greenberg was inducted into The National Jewish Sports Hall of Fame and Museum.

On March 11, 2008, Greenberg added another honor, as he was named the Atlantic Coast Conference's 2008 Coach of the Year. This marked the second time in four years that Greenberg earned the honor.

In the 2006-07 season, the Hokies defeated four nationally ranked teams and had a 3-0 record against teams ranked in the top-five. And as the 2010-11 season unfolds, Greenberg has the Hokies poised for even loftier achievements.

On April 3, 2003, the Hokies introduced Greenberg as their 27th head coach. A proven program builder, an admired and innovative tactician and an experienced recruiter, Greenberg took over the reigns of a Tech program that has made tremendous strides in his first six seasons in Blacksburg.

Greenberg earned his first major honor at Virginia Tech in 2005, being named the ACC Coach of the Year by the Atlantic Coast Sports Media Association. He was the fourth Hokie honored by the group for the team's play during the Hokies' inaugural ACC season. The Richmond

Times-Dispatch named Greenberg the Coach of the Year in the Commonwealth of Virginia.

The aggressive, up-tempo style that Greenberg installed in his first season with the Hokies has seen dividends and has brought a renewed sense of excitement to Cassell Coliseum, as well as to the "Hokie Nation." Perhaps the biggest influences seen in the program have been the work ethic and attention to details that Greenberg and his staff have instilled. And when speaking of hard work, the principle begins at the top, with Greenberg himself. Long hours of watching film, instructing players and developing the program, along with tirelessly working to promote the program and university while being involved in the community, have made Greenberg a popular face on the Blacksburg campus and in the "Hokie Nation."

Greenberg came to Virginia Tech from the University of South Florida, where he served as head coach for seven seasons. At USF, Greenberg had a record of 108-100. Prior to USF, Greenberg was the head coach at Long Beach State University, where his overall record was 105-70.

During his time at Long Beach State and USF, Greenberg's teams posted impressive records against major conference opponents. During his Long Beach State tenure there were wins over four nationally-ranked teams, including a 64-49 victory against then-No. 1 Kansas at Allen Fieldhouse in 1992-93. At South Florida, his teams were 2-0 against Ohio State, had two wins over Texas and won at Pittsburgh during the Panthers' run to the Sweet 16 in the 2001-02 season. The Bulls defeated eventual Final Four team Wisconsin in the 1999-2000 season.

A 1978 graduate of Fairleigh Dickinson, Greenberg was a four-year letter winner under head coach Al LoBalbo. His father, the late Ralph Greenberg, played at Long Island University under coaching legend Clair Bee, one of college basketball's all-time winningest coaches.

Greenberg began his coaching career as an assistant at Columbia in 1978. He moved to Pittsburgh two years later, where he made two trips to the NCAA Tournament in three years with the Panthers. He spent the 1983-84 season at Virginia, helping the Cavs reach the Final

Virginia Tech vs. Minnesota Game Notes • Page 9




Four before moving on to Miami as an assistant under future Virginia Tech head coach Bill Foster. At Miami, he helped revive a program that had been dormant for a number of years.

Greenberg first went to Long Beach State as associate head coach under Joe Harrington. Greenberg replaced him three years later when Harrington accepted the head coaching position at Colorado. In his six seasons at LBSU, Greenberg led the 49ers to two NCAA Tournament appearances and one NIT appearance. He led LBSU to two Big West Conference championships and one Big West regular-season title. While Greenberg was at LBSU, the 49ers defeated four nationally ranked teams. Greenberg also tutored future NBA players Bryon Russell, Lucious Harris and Juaquin Hawkins.

In the summer of 2004, Greenberg received a lofty honor when he was inducted into the Five Star Basketball Camp's Hall of Fame. The honor, shared by some of the greatest coaches like Rick Pitino and Hubie Brown, was bestowed for the many years that Greenberg has been a part of the nation's top summer basketball camp as an instructor and guest speaker.

Greenberg has always been involved in charitable organizations and causes. In September of 2009, he was the winning head coach in the inaugural "Chairmen of the Boards" 3-on-3 charity basketball tournament to benefit Tuesday's Children in New York City. This group is the premiere non-profit organization serving the needs of the 9/11 community, providing a wide-range of programming from mentoring, to advocacy for children, to next-step life skills and leadership training for 9/11 families and rescue and recovery workers.

When confronted by the destruction of Hurricane Katrina, Greenberg knew he had to get involved. He served as the chairman of the organizing committee of AllCoachesCare.com, a major on-line sports auction that raised money for Habitat for Humanity and its efforts in helping to rebuild the Gulf Coast area. Working tirelessly, Greenberg helped the group acquire goods and services for the auction and also spent countless hours



Virginia Tech head basketball coach Seth Greenberg, with daughters, Ella, Jacqueline, wife, Karen and daugther, Paige.

speaking on television and radio and to media members getting the word out about the auction.

THER

This past season, Greenberg took on a leadership role with "Shots from the Heart," an event that helped the American Heart Association raise money to fight heart disease. The event featured selected head coaches and assistant coaches in a bracketed free throw shooting contest.

Greenberg and his wife, Karen, are the parents of three daughters: Paige, 22, Ella, 19, and Jacqueline, 16. Paige graduated from Virginia Tech in May 2010 and Ella will be a junior cheerleader for the Hokies in the fall of 2011. Greenberg is active in a number of organizations and causes, including the Great American Teach-in, the American Heart Association, Coaches vs. Cancer and the Boys and Girls Club.

The Greenberg File

COACHING EXPERIENCE

Head Coach, Virginia Tech, 2003-present 159-107 record (.593) Head Coach, University of South Florida, 1996-2003 108-100 record (.519) Head Coach, Long Beach State University, 1990-96 105-70 record (.600) **372-277 overall head coaching record (.572)** Associate Head Coach, Long Beach State University, 1987-90 Assistant Coach, University of Miami, 1984-87 Assistant Coach, University of Virginia, 1983-84 Assistant Coach, University of Pittsburgh, 1980-83

Assistant Coach, Columbia University, 1978-80 POSTSEASON APPEARANCES

NIT — 1992, 2000, 2002, 2005, 2008, 2009, 2010, 2011 (Head Coach) 1988, 1990 (Assistant Coach) NCAA — 1993, 1995, 2007 (Head Coach) 1981, 1982, 1984 Final Four (Assistant Coach)

PERSONAL

Born - April 18, 1956, Plainview, N.Y. High School - John F. Kennedy, 1974 College - Fairleigh Dickinson University 1978 Family - Wife: Karen - Daughters: Paige (22), Ella (19) and Jacqueline (16)

> EDUCATION B.A., Broadcast Journalism, Fairleigh Dickinson University, 1978

Virginia Tech vs. Minnesota Game Notes • Page 10



Tech scored 100 points and won: 103-94, OT vs. Seton Hall, 1-2-10 Tech scored 100 points and lost: 100-104 2OT vs. Maryland, 2-27-10 Tech played in overtime: 76-79, OT vs. Wichita State (NIT), 3-20-11 Tech played in consecutive overtime games: 75-74 at Clemson, 2-8-06 & 77-81 at Virginia, 2-11-06 Tech played 2 OT: 100-104 2OT vs. Maryland, 2-27-10 Tech played 3 OT: 86-90 at WVU, 2-2-83 Tech scored 100+ points: 102-77, vs. Georgia Tech, 2-13-11 Tech scored 90-99 points: 91-46, vs. Monmouth, 11-14-11 Tech scored 80-89 points: 88-57, vs. Mississippi State, 12-18-10 Tech scored 70-79 points: 73-64 vs. St. Bonaventure, 11-27-11 Tech scored 60-69 points: 64-53 vs. ETSU, 11-12-11 Tech scored 50-59 points: 59-57 vs. Oklahoma State, 11-25-11 Tech scored 40-49 points: 44-69 at Duke, 1-4-08 Tech scored 30-39 points: 33-43 at East Carolina, 1966-67 season Tech scored 20-29 points: 27-40 at McGuire Gen., 1945-46 season Tech scored 10-19 points: 16-45 at Virginia, 1938-1939 season Tech scored less than 10 points: 7-31 at W&L, 1922-1923 season Tech allowed 100+ points: 100-104 2OT vs. Maryland, 2-27-10 Tech allowed 90-99 points: 103-94, OT vs. Seton Hall, 1-2-10 Tech allowed 80-89 points: 91-83, vs. Maryland, 2-15-11 Tech allowed 70-79 points: 76-79, OT vs. Wichita State (NIT), 3-20-11 Tech allowed 60-69 points: 73-64 vs. St. Bonaventure, 11-27-11 Tech allowed 50-59 points: 59-57 vs. Oklahoma State, 11-25-11 Tech allowed 40-49 points: 91-46, vs. Monmouth, 11-14-11 Tech allowed 30-39 points: 99-34, vs. Mount St. Mary's, 1-2-11 Tech allowed 20-29 points: 31-25 vs. Richmond, 2-1-46 Tech allowed 10-19 points: 60-19 vs. Lynchburg College, 1-9-46 Tech allowed less than 10 points: 28-9 vs. Hampden-Sydney, 1-17-23 Largest margin of victory: 83 points vs. Randolph Macon Academy, 87-4, 1-10-11 Largest margin of victory in an ACC game: 29 points vs. Wake Forest, 94-65, 1-15-11 Two Tech players recorded double-doubles in a game: Jeff Allen (18 pts./15 rebs.) and Victor Davila (12 pts./10 rebs.) vs. Duke, 2-26-11 Two Tech players recorded double-doubles in consecutive games: vs. UNC, ACC Tournament, 3-13-09 and vs. Duguesne, NIT, 3-18-09 Tech player had five or more steals: Manny Atkins (5) vs. Mount St. Mary's, 1-2-11 Tech player had 10 or more assists in a game: Malcolm Delaney (10) vs. Baylor, NIT, 3-21-09 Tech player had 20 or more rebounds in a game: Jeff Allen (21) vs. Longwood, 12-14-08 Two Tech players had double figures in rebounds: Victor Davila (10 rebounds) and Jeff Allen (15 rebounds) vs. Duke, 2-26-11 Two Tech players had five or more assists: Dorian Finney-Smith (5) & Tyrone Garland (5) vs. FIU, 11-15-11 Two Tech players scored 20 or more points: Malcolm Delaney (33 points) & Jeff Allen (25 points) vs. Georgia Tech, 2-13-11 Tech player scored 30-39 points in a game: 31, Dorenzo Hudson vs. FIU, 11-15-11 Tech player scored 40-49 points in a game: 41, Dorenzo Hudson vs. Seton Hall, 1-2-10 Tech player scored 50+ points in a game: 51, Bimbo Coles vs. Southern Miss., 2-6-88 Tech defeated a ranked opponent on the road: 80-77 at #12/13 Clemson, 2-25-09 Tech defeated a ranked opponent at home: 64-60 vs. #1 Duke, 2-26-11 Tech player had consecutive double-doubles: Jeff Allen, 2-15-11 & 2-19-11 Tech player had six consecutive double-doubles: Jeff Allen, 1-30-11, 2-2-11, 2-5-11, 2-13-11, 2-15-11 & 2-19-11 Tech player had seven consecutive double-doubles: Jeff Allen, 1-25-11, 1-30-11, 2-2-11, 2-5-11, 2-13-11, 2-15-11 & 2-19-11 Tech held opponent without a double-figure scorer: 65-47 vs. Miami, ACC Tournament, 3-12-09 Tech had five players score in double figures: vs. Monmouth, 11-14-11 Tech had six players score in double figures: vs. Wake Forest, 1-15-11 Tech did not make a three-point field goal: at Providence, 2-1-03 Tech's opponent did not make a three-point field goal: at NC State, 2-10-10 Tech did not shoot a free throw in the first half: vs. Purdue, 12-1-10 Tech did not shoot a free throw in the second half: vs. Virginia, 12-5-10 Tech allowed a triple-double: Iman Shumpert (22 pts., 12 rebs., 11 assists), at Georgia Tech, 1-25-11

VICTOR DAVILA

SENIOR • FORWARD • 6-8 • 245 CANOVANAS, P.R. • STARMOUNT (N.C.)

																¥7
	SEASON STATISTICS SEASON/CAREER GAME HIGH															
Opponent EAST TENNENSSEE ST. MONMOUTH# FIU# vs. Øklahoma State^ ST. BONAVENTURE at Minnesota%	Min 23 18 26 22 18 30	FG-A-% 3-5600 2-3666 5-6833 3-5600 1-5200 5-8625	3FG-A-% 0-0000 0-0000 0-0000 0-0000 0-0000 0-0000	FT-A-% 1-2500 2-6333 1-4250 0-1000 0-0000 3-3-1.000	O-D-T 2-4-6 0-5-5 1-6-7 2-0-2 3-2-5 0-2-2	3 0 2 0 1	TO 0 2 1 4 2 2	Blk 2 2 3 0 0 0	Stl 0 0 0 1 1	Pts 7 6 7 6 2 13		POINTS Season Career ACC MINUT Season Career	13 14 vs WF (1 E S PLAYED	/15/11), vs St. Bo	16 vs Elc vs Maryla naventu	re (11/27/11 on (11/26/08 and (2/15/11 re (11/27/11 uke (2/26/11
KANSAS STATE at Rhode Island NORFOLK STATE CAMPBELL EASTERN MICHIGAN at Oklahoma State at Wake Forest*												ACC FIELD C Season	GOALS MAI 7 vs Elon (1	39, 3x-l)E 1/26/08),	ast vs Du 6 vs Fl vs Maryl	ıke (2/26/11 U (11/15/11
FLORIDA STATE* at Boston College* NORTH CAROLINA* at Virginia* BYU												FIELD G Season Career ACC	GOAL ATTE 8		13 vs \	re (11/27/11 /MI (12/9/09 Ike (2/26/11
at Maryland* DUKE* CLEMSON* at Miami* BOSTON COLLEGE* at Florida State*												3-PT FII Season Career ACC	ELD GOALS	MADE		N/- N/- N/-
GEORGIA TECH* VIRGINIA* at Duke* at Clemson* NC STATE*												3-PT FII Season Career ACC	ELD GOAL /			N/. te (11/26/10 N/.
*- ACC games; # - NIT Seasor	n Tip-Off (Black	sburg, Va.).; ^-	NIT Season Tip-C	Off (New York, N.)	(.);)% - Big	10/ACC	C Challer	nge				FREE TH Season Career ACC	IROWS MA 3	vs St. Bo 7 vs G	eorgia Te	re (11/27/11 ech (2/13/11 ech (2/13/11
		ź	2011-201	12 NOTE	S							FREE TH Season Career ACC	IROW ATTI	6 vs N 11 vs G	eorgia Te	:h (11/14/11 ech (2/13/11 ech (2/13/11
Grabbed six reboun Brought down five boards and three bl against Oklahoma S Bonaventure.	boards ar ocks agair	nd put up ist FIU S	six points	against Mo oints again	onmout st No. 5	h Syra	Tallie acuse	d sev Gra	en po bbed	oints, sev five boa	ven Irds	REBOU Season Career ACC	NDS		3 at NC S	U (11/15/11 tate (2/2/11 tate (2/2/11
												ASSIST Season Career ACC	S		st vs ETS	U (11/12/11 U (11/12/11 nd (2/15/11
												BLOCKS Season Career ACC	4 at NC St		/10), at L	U (11/15/11 IVa (2/19/11 IVa (2/19/11
												STEALS Season Career ACC			3 vs UNC	ate (11/25/1 G (11/21/10 Imi (3/12/10
														VZ		
					CARE	ΞEŀ	र ST	ATIS	STIC	S						
	Min-Avg.		FGA-Pct.	3FG-FGA				A-Pct		OffDef.		b-Avg.	A-TO	Blk	Stl	TP-Avg.
	393-11.9		74541	0-000			21-39			29-38		57-2.0	5-18	8	2	101-3.1
	790-23.2		51477	0-000			35-65			77-67		44-4.2	13-30	26	8	179-5.3
	1072-31.5 137-22.8		175571 32594	0-100 0-000			2-112 7-16-	464 438		57-115 8-19		72-5.1 27-4.5	29-46 6-11	41 7	8 2	252-7.4 45-7.5
Career 107-83 2			132535	0-000 0-100				249	61	71-239		10-3.8	53-105	82	20 20	577-5.4
					-				•							





PTS 6 vs Monmouth (11/14/11) vs Georgia Tech (2/13/11) vs Georgia Tech (2/13/11)

DORENZO HUDSON

R-SENIOR • GUARD • 6-5 • 220 CHARLOTTE, N.C. • HARGRAVE MIL. ACAD.

FIU#

BYU

at Miami*

VIRGINIA*

at Duke*

SEASON STATISTICS SEASON/CAREER GAME HIGHS Pts Opponent Min FG-A-% 3FG-A-% FT-A-% O-D-T то Blk Stl Α POINTS EAST TENNENSSEE ST. 3-7-.429 1-3-.333 2-3-.667 0-2-2 9 37 1 4 0 Season MONMOUTH# 24 7-10-.700 0-2-.000 4-6-.666 0-4-4 0 0 18 3 2 Career 34 8-13-.615 3-5-.600 12-12-1.000 1-4-5 2 3 0 0 31 ACC vs. Syracuse^ 38 3-7-.429 1-3-.333 6-6-1.000 1-1-2 2 3 0 13 vs. Oklahoma State^ 35 2-13-.154 0-4-.000 3-4-.750 1-2-3 1 3 0 7 MINUTES PLAYED ST. BONAVENTURE 35 3-10-.300 1-3-.333 1-2-.500 0-3-3 1 0 8 1 Season at Minnesota% Career **KANSAS STATE** ACC at Rhode Island NORFOLK STATE FIELD GOALS MADE CAMPBELL EASTERN MICHIGAN Season at Oklahoma State Career at Wake Forest* ACC FLORIDA STATE* at Boston College* **FIELD GOAL ATTEMPTS** NORTH CAROLINA* 13 vs FIU (11/15) & vs OSU (11/25) Season at Virginia* 22 vs Seton Hall (1/2), at UNC (1/10/10) Career ACC at Maryland* DUKE* **3-PT FIELD GOALS MADE** CLEMSON* Season Career **BOSTON COLLEGE*** ACC at Florida State* GEORGIA TECH* Season Career at Clemson* NC STATE* ACC FREE THROWS MADE *- ACC games; # - NIT Season Tip-Off (Blacksburg, Va.).; ^- NIT Season Tip-Off (New York, N.Y.); % - Big 10/ACC Challenge Season Career ACC 2011-2012 NOTES Season Career Put up nine points and grabbed two rebounds in season opener against East Tennessee State ... Put ACC up 18 points and grabbed four rebounds againt Monmouth ... Dropped 31 points, going 12-for-12 from the line against FIU ... Scored 13 points against No. 5 Syracuse ... Scored seven points against REBOUNDS Oklahoma State ... Tallied eight points and three rebounds against St. Bonaventure. Season Career ACC ASSISTS Season Career ACC **BLOCKS** Season Career ACC STEALS Season Career ACC

4 at Miami (1/31/10) 4 at Miami (1/31/10) **3-PT FIELD GOAL ATTEMPTS** 5 vs FIU (11/15/11) 8 at Miami (1/31/10) 8 at Miami (1/31/10) 12 vs FIU (11/15/11) 20 vs Seton Hall (1/2/10) 9 vs Wake Forest (2/16/10)

FREE THROW ATTEMPTS 12 vs FIU (11/15/11)

21 vs Seton Hall (1/2/10) 12 vs Wake Forest (2/16/10)

5 vs FIU (11/15/11) 7, three times, last vs UConn (3/22/10) 7 vs Wake Forest (2/16/10)

> 6 vs Brown (11/15/09) 4 vs NC State (3/3/10) N/A

3 vs Monmouth (11/14/11)

2 vs UMBC (12/22/09) 1, four times, last vs UNC (3/13/09)

2 vs Monmouth (11/14/11) 3 vs Hofstra (12/28/07) 2, three times, last at BC (2/24/10)



Year	GP-GS	Min-Avg.	FGM-FGA-Pct.	3FG-FGA-Pct.	FTM-FTA-Pct.	OffDef.	Reb-Avg.	A-TO	Blk	Stl	TP-Avg.
07-08	26-2	321-12.3	37-104356	10-47213	6-11545	14-23	37-1.4	12-22	2	9	90-3.5
08-09	34-24	702-20.6	55-152362	23-69333	24-30800	15-48	63-1.9	38-36	4	19	157-4.6
09-10	33-33	1155-35.0	174-398437	35-120292	117-155755	33-81	114-3.5	63-57	8	25	500-15.2
10-11	9-8	289-32.1	35-82427	4-18222	20-28714	10-18	28-3.1	13-24	0	8	94-10.4
11-12	6-6	203-33.8	26-60433	6-20300	28-33848	3-16	19-3.2	10-14	0	6	86-14.3
Career	108-73	2670-24.7	327-796411	78-274285	195-257759	75-186	261-2.4	136-153	14	67	927-8.6



31 vs FIU (11/15/11)

41 vs Seton Hall (1/2/10)

23 at NC State (2/10/10)

45 vs Maryland (2/27/10)

45 vs Maryland (2/27/10)

8 vs FIU (11/15/11) 12 vs UConn (3/22/10)

3 vs FIU (11/15/11)

9 at NC State (2/10/10)

38 vs. #5 Syracuse (11/24/11)

22 at North Carolina (1/10/10)

ERICK GREEN

JUNIOR • GUARD • 6-4 • 185 WINCHESTER, VA. • PAUL VI

											VT .			
	SEASON STATISTICS SEASON/CAREER GAME HIG													
Opponent EASTTENNENSSEE ST. MONMOUTH# FIU# vs. Syracuse^	Min 23 25 36	FG-A-% Did Not Play 3-6500 5-7714 5-10500	3FG-A-% 2-2-1.000 2-3666 4-7571	FT-A-% 3-3-1.000 0-0000 0-0000	O-D-T 0-2-2 2-0-2 0-5-5	5 0	TO 2 2 1	Blk 1 0 0	Stl 1 0 3	Pts 11 12 14	POINTSSeason19 vs St. Bonaventure (11/27/11Career24 at Maryland (1/20/10ACC24 at Maryland (1/20/10			
vs. Oklahoma State^ ST. BONAVENTURE at Minnesota% KANSAS STATE at Rhode Island	39 33	6-12500 5-11455	1-1-1.000 2-5400	5-7714 7-8875	0-3-3 0-1-1 0-3-3	1	2	0 0	1 2	18 19	MINUTES PLAYED Season 39 vs Oklahoma State (11/25/11 Career 42 vs SBU (12/23/10), vs WSU (3/20/11 ACC 40 vs Boston College (3/1/11			
NORFOLK STATE CAMPBELL EASTERN MICHIGAN at Oklahoma State at Wake Forest* FLORIDA STATE*											FIELD GOALS MADESeason6 vs Oklahoma State (11/25/11Career12 at Maryland (1/20/10ACC12 at Maryland (1/20/10			
at Boston College* NORTH CAROLINA* at Virginia* BYU at Maryland*											FIELD GOAL ATTEMPTSSeason12 vs Oklahoma State (11/25/11Career17 vs Boston College (3/1/11ACC17 vs Boston College (3/1/11)			
DUKE* CLEMSON* at Miami* BOSTON COLLEGE* at Florida State* GEORGIA TECH*											3-PT FIELD GOALS MADE Season 4 vs #5 Syracuse (11/23/11 Career 4 vs #5 Syracuse (11/23/11 ACC 3 vs Georgia Tech (2/13/11)			
VIRGINIA* at Duke* at Clemson* NC STATE*											3-PT FIELD GOAL ATTEMPTS Season 7 vs #5 Syracuse (11/23/11 Career 7 vs #5 Syracuse (11/23/11 ACC 6, 3x-last vs Duke (3/12/11)			
*- ACC games; # - NIT Season	Tip-Off (Bl	acksburg, Va.).; ^-	NIT Season Tip-C	Dff (New York, N.)	(.) % - Big 1(0/ACC	Challen	ge			FREE THROWS MADE Season 7 vs St. Bonaventure (11/27/11 Career 8 vs Clemson (2/6/10), vs FSU (1/8/11 ACC 8 vs Clemson (2/6/10), vs FSU (1/8/11)			
Missed season opener 12 points and added tv		n Achilles stra		11 points an	d had fiv									
No. 5 Syracuse Tallie points against St. Bona	d 18 poiı	nts against Ok												
											ASSISTS Season 5 vs Monmouth (11/14/11 Career 8 vs Bethune-Cookman (3/16/11 ACC 6 vs Miami (1/30/11), vs GT (2/13/11)			
											BLOCKS Season 1 vs Monmouth (11/14/11 Career 2 vs VMI (12/9/09), at NC State (2/2/11 ACC 2 at NC State (2/2/11)			
											STEALS Season 3 vs. #5 Syracuse (11/23/11 Career 5 vs UNCG (11/21/10), vs SBU (12/23/10 ACC 4, 3x-last at Clemson (3/5/11)			
					CAR									
	Min-Av 427-12		FGA-Pct. 99293	3FG-FGA 11-40				TA-Po 3679		OffDef. 7-24	Reb-Avg. A-TO Blk Stl TP-Avg. 31-0.9 31-25 7 17 88-2.6			
	427-12 988-30		99295 319414	26-105-				377		7-24 19-54	73-2.3 86-38 9 56 370-11.6			
11-12 5-5	156-31	.2 24-	46522	11-18			15-18	3833		2-11	13-2.6 12-9 1 7 74-14.8			
Career 71-32 1	571-22	2.1 185-	464399	48-163-	.294	11	4-14	976	55	28-89	117-1.6 129-72 17 80 532-7.5			



POINTS Season Career ACC	19	24 a	t Marvla	e (11/27/11) nd (1/20/10) nd (1/20/10)
MINUTE Season Career ACC		vs Oklah J (12/23/	10), vs W	e (11/25/11) SU (3/20/11) ege (3/1/11)
FIELD G Season Career ACC	OALS MA 6	vs Oklah 12 a	t Maryla	e (11/25/11) nd (1/20/10) nd (1/20/10)
FIELD G Season Career ACC	OAL ATTE 12	vs Oklah 17 vs Bo	ston Coll	e (11/25/11) ege (3/1/11) ege (3/1/11)
3-PT FIE Season Career ACC	LD GOAL	4 vs #5 4 vs #5	s Syracus	e (11/23/11) e (11/23/11) ch (2/13/11)
3-PT FIE Season Career ACC	LD GOAL	7 vs #5 7 vs #5	Syracus Syracus	e (11/23/11) e (11/23/11) ke (3/12/11)
FREE TH Season Career ACC	8 vs Clei	vs St. Boi mson (2/6	5/10), vs	e (11/27/11) FSU (1/8/11) FSU (1/8/11)
FREE TH Season Career ACC		vs St. Boi vs St. Boi	naventur	e (11/27/11) e (11/27/11) tate (2/2/11)
REBOUI Season Career ACC	NDS	5 vs. #5	5 Syracus	e (11/23/11) e (11/23/11) son (3/5/11)
ASSISTS Season Career ACC	8 V:	s Bethune	e-Cookm	h (11/14/11) an (3/16/11) GT (2/13/11)
BLOCKS Season Career ACC		(12/9/09)	, at NC S	h (11/14/11) tate (2/2/11) tate (2/2/11)
STEALS Season Career ACC	5 vs UNCG	(11/21/1	0), vs SB	e (11/23/11) U (12/23/10) son (3/5/11)
			//	
b-Avg.	A-TO	Blk	Stl	TP-Avg.

CADARIAN RAINES

R-SOPHOMORE • FORWARD • 6-9 • 238 PETERSBURG, VA. • PETERSBURG

		S	EASON	STATIS	TICS						SEASC	DN/CA
Opponent EAST TENNENSSEE ST MONMOUTH# FIU# vs. Syracuse^ vs. Oklahoma State ^ ST. BONAVENTURE	Min 14 14 13 16 12 8	FG-A-% 0-2000 2-4500 1-3333 1-2500 1-3333 2-2-1.000	3FG-A-% 0-0000 0-0000 0-0000 0-0000 0-0000	FT-A-% 0-0000 1-5200 0-0000 1-1-1.000 1-2500 2-2-1.000	O-D-T 0-2-2 3-3-6 0-1-1 1-0-1 4-5-9 0-4-4	A 0 2 1 0 1 0	TO B 0 1 0 0 1 1	Ik Still 1 0 2 2 0 0 1 0 3 1 1 0	0 0 2 6 0 2 3 3		POINTS Season Career ACC MINUTE Season	6 vs Mo 7 vs Seto 2, th S PLAYEC
at Minnesota% KANSAS STATE at Rhode Island NORFOLK STATE CAMPBELL											Career ACC FIELD G	DALS MA
EASTERN MICHIGAN at Oklahoma State at Wake Forest* FLORIDA STATE* at Boston College*											Season Career ACC	2 vs Mo 1 vs U DAL ATTE
NORTH CAROLINA* at Virginia* BYU at Maryland* DUKE*											Season Career ACC 3 v	s Wake For
CLEMSON* at Miami* BOSTON COLLEGE* at Florida State*											3-PT FIE Season Career ACC	LD GOAL
GEORGIA TECH* VIRGINIA* at Duke* at Clemson* NC STATE*											3-PT FIE Season Career ACC	LD GOAL
*- ACC games; # - NIT Seas	on Tip-Off (Black	sburg, Va.).; ^-	NIT Season Tip-C	Off (New York, N.)	(.); % - Big 10)/ACC Ch	nallenge				FREE TH Season Career ACC	ROWS M 2, 3x, la
			2011-20	12 NOTE	ËS						FREE TH Season Career ACC	ROW ATT 5, Twice,
Saw 14 minutes six rebounds aga career-high nine miss a shot as he Bonaventure.	inst Monm rebounds a	outh So Ind added	ored three a season-b	points aga best three b	ainst No olocks a	. 5 Sy gainst	racus t Okla	e Bro homa :	ought do State I	own a Didn't	REBOUN Season Career ACC	I DS 9 9
bonaventare.											ASSISTS Season Career ACC	
											BLOCKS Season Career ACC	3 I , six time
											STEALS Season Career ACC	1, thre
		_ ~ ~ ~			CAR							
Year GP-GS 09-10 21-0	Min-Avg. 165-7.9		FGA-Pct. 34353	3FG-FGA 0-000			1-FTA -145		0ffDe		b-Avg. 37-1.8	A-TO 3-6
10-11 4-0	21-5.3		4355 4250	0-000			-000		20-17		2-0.5	0-0
11-12 6-0	77-12.8		6438	0-000			-105		8-15		23-3.8	4-2
Career 31-0	263-8.48	20-5	54370	0-000	00	12	-245	500	29-33	6	2-2.0	7-8





	01/100				
	POINTS Season Career ACC	7 vs Setor	n Hall (1/2	/10), vs N(SBU (11/27) CCU (1/18/10) ıke (2/21/10)
	MINUTE Season Career ACC	S PLAYED	16 vs #5 20 vs V	Vake Fore	e (11/23/11) est (2/16/10) est (2/16/10)
			nmouth (3 vs ŃC	SBU (11/27) 2U (1/18/10) ke (2/21/10)
	Season Career	DAL ATTE Wake For	4 vs M	9 vs UME	h (11/14/11) C (12/22/09) ıke (2/21/10)
	3-PT FIE Season Career ACC	LD GOAL	S MADE		N/A N/A N/A
	3-PT FIE Season Career ACC	LD GOAL	ATTEMP	TS	N/A N/A N/A
	FREE THI Season Career ACC	ROWS M/ 2, 3x, las	2 vs St. Bo st vs St. Bo	onaventu	re (11/27/11) re (11/27/11) est (2/16/10)
	FREE TH Season Career ACC	ROW ATT 5, Twice,	5 vs M last vs. M	onmout	h (11/14/11) h (11/14/11) est (2/16/10)
nd a n't St.	REBOUN Season Career ACC	9	vs Oklaho	oma Stat	e (11/25/11) e (11/25/11) est (2/16/10)
	ASSISTS Season Career ACC		2 vs	Monmou	h (11/14/11) th (11/14/11) tte (2/10/10)
	BLOCKS Season Career ACC 1			5 vs UMB	e (11/25/11) C (12/22/09) est (2/16/10)
	STEALS Season Career ACC	1, thre	2 vs M	onmout	h (11/14/11) h (11/14/11) ke (2/21/10)
		V	7/		
	b-Avg.	A-TO	Blk	Stl	TP-Avg.
	87-1.8 2-0.5	3-6 0-0	16 1	4 0	31-1.5 2-0.5
2	23-3.8	4-2	7	7	19-3.2
6	2-20	7-8	24	11	52-17

24 11

52-1.7

JARELL EDDIE

SOPHOMORE • FORWARD • 6-7 • 209 CHARLOTTE, N.C. • THE CANNON SCHOOL

		S	EASON	STATIS	rics						SEAS	ON/C	AREEF	RGA
Opponent EAST TENNENSSEE ST. MONMOUTH# FIU# vs. Syracuse^	Min 20 18 20 35	FG-A-% 3-7429 4-4-1.000 0-3000 6-14429	3FG-A-% 1-3333 3-3-1.000 0-1000 2-6333	FT-A-% 1-1-1.000 2-2-1.000 0-0000 3-4750	O-D-T 0-2-2 0-3-3 0-5-5 0-4-4	1 2 2	FO Bik 1 1 1 0 2 0 0 2	0 1 1	Pts 8 13 0 17		POINT Season Career ACC	1	17 vs # ce, last vs # 17 at	
vs. Oklahoma State^ ST. BONAVENTURE at Minnesota% KANSAS STATE at Rhode Island	33 17 30	0-4000 3-5600	2-0355 0-3000 2-3666	3-4750 4-4-1.000 3-4750	0-4-4 1-6-7 0-4-4	5 1 1	0 2 1 0 1 1	0	17 4 11		MINUT Season Career ACC		ED 35 vs # 35 vs # 24 at	5 Sýra
NORFOLK STATE CAMPBELL EASTERN MICHIGAN at Oklahoma State at Wake Forest* FLORIDA STATE*											FIELD Season Career ACC		6 vs # # ce, last vs	5 Syra 5 Syra Wake
at Boston College* NORTH CAROLINA* at Virginia* BYU at Maryland*											FIELD Season Career ACC	GOAL AT	14 vs # 14 vs #	
DUKE [*] CLEMSON* at Miami* BOSTON COLLEGE* at Florida State*											3-PT F Season Career ACC	1	ce, last vs I	Nonm
GEORGIA TECH* VIRGINIA* at Duke* at Clemson* NC STATE*											3-PT F Season Career ACC	1		5 Syra 5 Syra
*- ACC games; # - NIT Seaso	on Tip-Off (Black	ksburg, Va.).; ^- I	NIT Season Tip-(Off (New York, N.Y	/.); % - Big 1()/ACC Ch	allenge				FREE T Season Career ACC		4 vs Oklah 6 vs	noma : Mt. St Wake
											EREE T	HROW A	TTEMDTS	
Scored eight pain	te in first			12 NOTE		**	Didn't	micco	chot	ac ha	Season Career ACC	4, 3x, la	ast vs St. Bo vs MSM (1/	2/11),
Scored eight poin dropped 13 point rebounds and also career-best five as: Scored 11 point:	s and wer b had two sists again	career sta nt 3-for-3 f assists aga ist No. 5 Syr	rt against romt three ainst FIU racuse Br	East Tenne e-point rang . Tallied a c rought down	ssee Sta ge agaiı areer-hi n seven	nst Mo gh 17 board	onmout points	th G and d	irabbed lished	d five out a	Season Career	JNDS	ast vs St. Bo vs MSM (1/ 6 vs 7 vs Oklah 9 at	2/11), Wake noma Wake
dropped 13 point rebounds and also career-best five as	s and wer b had two sists again	career sta nt 3-for-3 f assists aga ist No. 5 Syr	rt against romt three ainst FIU racuse Br	East Tenne e-point rang . Tallied a c rought down	ssee Sta ge agaiı areer-hi n seven	nst Mo gh 17 board	onmout points	th G and d	irabbed lished	d five out a	Season Career ACC REBOU Season Career	1 4, 3x, la 61 JNDS	ast vs St. Bc vs MSM (1/ 6 vs 7 vs Oklah 9 at 9 at 5 vs # 5 vs #	2/11), Wake
dropped 13 point rebounds and also career-best five as	s and wer b had two sists again	career sta nt 3-for-3 f assists aga ist No. 5 Syr	rt against romt three ainst FIU racuse Br	East Tenne e-point rang . Tallied a c rought down	ssee Sta ge agaiı areer-hi n seven	nst Mo gh 17 board	onmout points	th G and d	irabbed lished	d five out a	Season Career ACC REBOU Season Career ACC ASSIS ^T Season Career	1 4, 3x, la 61 JNDS 1 TS	ast vs St. Bc vs MSM (1/ 6 vs 7 vs Oklah 9 at 9 at 5 vs # 5 vs # 2 vs	2/11), Wake Wake Wake 5 Syra Wake 5 Syra ansas
dropped 13 point rebounds and also career-best five as	s and wer b had two sists again	career sta nt 3-for-3 f assists aga ist No. 5 Syr	rt against romt three ainst FIU racuse Br	East Tenne e-point rang . Tallied a c rought down	ssee Sta ge agaiı areer-hi n seven	nst Mo gh 17 board	onmout points	th G and d	irabbed lished	d five out a	Season Career ACC REBOU Season Career ACC BLOCH Season Career	1 4, 3x, la 61 JNDS 1 TS 1 KS	ast vs St. Bc vs MSM (1/ 6 vs 7 vs Oklah 9 at 9 at 5 vs # 2 vs 2 vs 3 at Ka	2/11), Wake Wake S Syra S Syra Wake S Syra Wake S Syra ansas t vs M
dropped 13 point rebounds and also career-best five as	s and wer b had two sists again	career sta nt 3-for-3 f assists aga ist No. 5 Syr	rt against romt three ainst FIU racuse Br	East Tenne e-point rang . Tallied a c rought down	ssee Sta ge agaiı areer-hi n seven	nst Mo gh 17 board	onmout points	th G and d	irabbed lished	d five out a	Season Career ACC Season Career ACC BLOCH Season Career ACC StEAL Season Career	1 4, 3x, la 61 JNDS 1 TS 1 KS	ast vs St. Bc vs MSM (1/ 6 vs 7 vs Oklah 9 at 9 at 5 vs # 2 vs 2 vs # 3 at K: 1, 3x-las 2 vs St. Bc 2 vs St. Bc	2/11), Wake Wake S Syra S Syra Wake S Syra Wake S Syra ansas t vs M
dropped 13 point rebounds and also career-best five as	s and wer b had two sists again	career sta nt 3-for-3 f assists aga ist No. 5 Syr	rt against romt three ainst FIU racuse Br	East Tenne: point rang . Tallied a c rought down nst St. Bona	ssee Sta ge agaiı areer-hi n seven	nst Mc gh 17 board	onmout points s again	th G and d st Okla	irabbec lished ahoma	d five out a	Season Career ACC Season Career ACC BLOCH Season Career ACC StEAL Season Career	1 4, 3x, la 61 JNDS 1 TS 1 KS	ast vs St. Bc vs MSM (1/ 6 vs 7 vs Oklah 9 at 9 at 5 vs # 2 vs 2 vs # 3 at K: 1, 3x-las 2 vs St. Bc 2 vs St. Bc	2/11), Wake Wake S Syra S Syra Wake S Syra Wake S Syra ansas t vs M
dropped 13 point rebounds and also career-best five as Scored 11 point:	s and wer o had two sists again s and grab	career sta nt 3-for-3 f assists ag; ist No. 5 Syr bbed four b	rt against romt three ainst FIU racuse Br oards agai	East Tenne e-point rang . Tallied a c rought down nst St. Bona	ssee Sta ge again areer-hi n seven venture venture CARE - Pct.	eER	STAT	TISTI	CS OffD	d five out a State State	Season Career ACC REBOU Season Career ACC BLOCH Season Career ACC STEAL Season Career ACC	A-TO	ast vs St. Bc vs MSM (1/ 6 vs 7 vs Oklah 9 at 9 at 2 vs # 2 vs 2 vs # 3 at Ka 1, 3x-las ² 2 vs St. Bc vs WF (1/1	2/11), Wake moma : Wake Wake S5 Syra S5 Syra S5 Syra S5 Syra Wake S5 Syra S5 Syra S7 Syra Syra Syra Syra Syra Syra Syra Syra
dropped 13 point rebounds and also career-best five as Scored 11 point:	is and wer o had two sists again s and grab	career sta nt 3-for-3 f assists aga ist No. 5 Syn bed four b	rt against fromt three ainst FIU racuse Br oards agai	East Tenne e-point rang . Tallied a c rought down nst St. Bona	care CARE <u>-Pct.</u> 19	eER FTM 22-	onmout points s again	th G and d st Okla st Okla TISTIC	cS	d five out a State ef. R	Season Career ACC Season Career ACC BLOCH Season Career ACC STEAL Season Career ACC	1 4, 3x, la 6 1 JNDS 1 TS 1 S 1 1	ast vs St. Bc vs MSM (1/ 6 vs) 7 vs Oklah 9 at 9 at 5 vs # 2 vs 2 vs # 3 at Ki 1, 3x-las 2 vs St. Bc vs WF (1/1)	2/11), Wake noma i Wake Wake 5 Syra 5 Syra 5 Syra 45 Syra Wake 55 Syra ansas i t vs M onaver 5/11),



EASO	N/CAREER GAME HIGHS
POINTS eason Career 1 ACC	17 vs #5 Syracuse (11/23/11) 7, Twice, last vs #5 Syracuse (11/23/11) 17 at Wake Forest (2/22/11)
AINUTES eason Career CC	PLAYED 35 vs #5 Syracuse (11/23/11) 35 vs #5 Syracuse (11/23/11) 24 at Wake Forest (2/22/11)
	ALS MADE 6 vs #5 Syracuse (11/23/11) 6, Twice, last vs #5 Syracuse (11/23/11) 6 at Wake Forest (2/22/11)
iELD GO eason areer CC	AL ATTEMPTS 14 vs #5 Syracuse (11/23/11) 14 vs #5 Syracuse (11/23/11) 6 at Wake Forest (2/22/11)
eason	D GOALS MADE 3 vs Monmouth (11/14/11) 3, Twice, last vs Monmouth (11/14/11) 3 at Wake Forest (2/22/11)
eason areer	D GOAL ATTEMPTS 6 vs #5 Syracuse (11/23/11) 6 vs #5 Syracuse (11/23/11) 3 vs WF (1/15/11), at WF (2/22/11)
REE THR eason areer ACC	OWS MADE 4 vs Oklahoma State (11/25/11) 6 vs Mt. St. Mary's (1/2/11) 4 vs Wake Forest (1/15/11)
	OW ATTEMPTS 4, 3x, last vs St. Bonaventure (11/27/11) 6 vs MSM (1/2/11), vs WF (1/15/11) 6 vs Wake Forest (1/15/11)
eason areer ACC	DS 7 vs Oklahoma State (11/25/11) 9 at Wake Forest (2/22/11) 9 at Wake Forest (2/22/11)
ASSISTS eason Career ACC	5 vs #5 Syracuse (11/23/11) 5 vs #5 Syracuse (11/23/11) 2 vs Wake Forest (1/15/11)
BLOCKS leason Career	2 vs #5 Syracuse (11/23/11) 3 at Kansas State (11/16/10) 1, 3x-last vs Maryland (2/5/11)
TEALS leason Career	2 vs St. Bonaventure (11/27/11) 2 vs St. Bonaventure (11/27/11) 1 vs WF (1/15/11), at WF (2/22/11)

Stl

4

4

8

TP-Avg.

79-2.9

53-8.8

132-4.0

TYRONE GARLAND

SOPHOMORE • GUARD • 6-1 • 170 PHILADELPHIA, PA. • JOHN BARTRAM

SEASON STATISTICS SEASON/CAREER GAME														IE HIGI
Opponent EAST TENNENSSEE ST. MONMOUTH# FIU# vs. Syracuse^	24 19 7 17	FG-A-% 3-7-429 7-7-1.000 1-4250 0-2000	3FG-A-% 0-3000 2-2-1.000 0-2000 0-0000	FT-A-% 7-8875 2-3600 0-1000 0-0000	O-D-T 0-0-0 1-1-2 0-0-0 0-0-0	A 3 1 5 0	FO Blk 7 0 1 0 2 0 0 0	Stl 2 1 0 0	Pts 13 18 2 0	POINTS Season Career ACC		18 vs M	onmout	:h (11/14/1 :h (11/14/1 imi (1/30/1
vs. Öklahoma State^ ST. BONAVENTURE at Minnesota% KANSAS STATE at Rhode Island	8 7	2-4500 0-1000	0-1000 0-1000	0-0000 0-0000	2-0-2 0-0-0	0 0	0 0 0 0	0 0	4 0	MINUTE Season Career ACC	S PLAYED	2	4 vs ETS	U (11/12/1 U (11/12/1 est (1/15/1
NORFOLK STATE CAMPBELL EASTERN MICHIGAN at Oklahoma State at Wake Forest* FLORIDA STATE*											DALS MAE 3 vs ETSU (11/12), v 7 vs N	lt. St. Ma	outh (11/1 ary's (1/2/1 imi (1/30/1
at Boston College* NORTH CAROLINA* at Virginia* BYU at Maryland*											DAL ATTE 7 vs ETSU (11/12), v 9 vs N	1t. St. Ma	outh (11/1 ary's (1/2/1 est (1/15/1
DUKE [*] CLEMSON* at Miami* BOSTON COLLEGE* at Florida State*										3-PT FIE Season Career ACC	L D GOALS 2, Twice,	2 vs M last vs M	onmout	:h (11/14/1 :h (11/14/1 imi (1/30/1
GEORGIA TECH* VIRGINIA* at Duke* at Clemson* NC STATE*										Season	4 vs WF (1/	15/11), vs	3 vs ETS Longwo	U (11/12/1 ood (1/22/ est (1/15/1
*- ACC games; # - NIT Seasor	ו Tip-Off (Blacksb	burg, Va.).; ^- N	IT Season Tip-Ol	ff (New York, N.Y.);	% - Big 10	/ACC Cł	allenge			FREE TH Season Career ACC	ROWS MA		7 vs ETS	U (11/12/1 U (11/12/1 and (2/15/1
				2 NOTE						FREE TH Season Career ACC	ROW ATTI		8 vs ETS	U (11/12/1 U (11/12/1 and (2/15/1
Scored 13 points Tennessee State Dished out a ca against Oklahoma	. Missed ju reer-high fi	ust one sh	ot and tall	ied a caree	r-high	18 p	oints aga	ainst N	Ionmouth		vs Monme vs Monme	outh (11/	'14) & vs	
										ASSISTS Season Career ACC		1, 4x-last	5 vs Fl	U (11/15/1 U (11/15/1 Ison (3/5/1
										ASSISTS Season Career		1, 4x-last	5 vs Fl	U (11/15/1
										ASSISTS Season Career ACC BLOCKS Season Career		, Twice, la	5 vs FI at Clem 2 vs ETS st vs ETS	U (11/15/1 ison (3/5/1 N
										ASSISTS Season Career ACC BLOCKS Season Career ACC STEALS Season Career		, Twice, la	5 vs FI at Clem 2 vs ETS st vs ETS	U (11/15/ ⁻ ison (3/5/ ⁻ N N U (11/12/ ⁻ SU (11/12/ ⁻
					CARE	ER	STATI	STIC	:S	ASSISTS Season Career ACC BLOCKS Season Career ACC STEALS Season Career		, Twice, la	5 vs FI at Clem 2 vs ETS st vs ETS	U (11/15/ ⁻ ison (3/5/ ⁻ N N U (11/12/ ⁻ SU (11/12/ ⁻
	Min-Avg.			3FG-FGA-I	Pct.	FTM	-FTA-Pc		ffDef. F	ASSISTS Season Career ACC BLOCKS Season Career ACC STEALS Season Career ACC	2 ••••••••••••••••••••••••••••••••••••	, Twice, la 2 v	5 vs Fl at Clem 2 vs ETS sst vs ETS rs Maryla	U (11/15/1 Ison (3/5/1 N N U (11/12/1 SU (11/12/1 SU (11/12/1 and (2/15/1 TP-Avg
10-11 30-0 11-12 6-1	Min-Avg. 197-6.6 82-13.7 279-7.8	28-74 13-25	GA-Pct. 4378 5520 2414		Pct.)3 2	FTM 14 9-		t. O		ASSISTS Season Career ACC SEASON Career ACC STEALS Season Career ACC	2	, Twice, la 2 v	5 vs Fl at Clem 2 vs ETS sst vs ETS vs Maryla	U (11/15/1 Ison (3/5/1 N N U (11/12/1 SU (11/12/1 SU (11/12/1 and (2/15/1

#21

ROBERT BROWN

FRESHMAN • GUARD • 6-5 • 190 CLERMONT, FLA. • HARGRAVE MIL. ACAD.

SEASON STATISTICS

FT-A-%

3-4-.750

0-0-.000

0-0-.000

1-4-.250

2-2-1.000

2011-2012 NOTES

FGM-FGA-Pct. 3FG-FGA-Pct.

9-23-.391

14-37-.378

6-6-1.000

O-D-T

0-3-3 0 0

0-1-1

0-2-2 3 3

0-1-1 3 2

0-1-1 1 1

1-1-2 4

3FG-A-%

3-7-.429

3-6-.500

0-4-.000

1-2-.500

1-3-.333

1-1-1.000

Opponent

MONMOUTH#

vs. Syracuse^

at Minnesota%

KANSAS STATE

at Rhode Island NORFOLK STATE

CAMPBELL

at Virginia*

at Maryland* DUKE*

at Florida State* GEORGIA TECH*

CLEMSON*

at Miami* BOSTON COLLEGE*

VIRGINIA*

at Duke*

at Clemson*

assists against St. Bonaventure.

GP-GS Min-Avg.

132-22.0

6-0

Year

11-12

NC STATE*

BYU

FIU#

EAST TENNENSSEE ST.

vs. Óklahoma State^

ST. BONAVENTURE

EASTERN MICHIGAN

at Oklahoma State

at Boston College NORTH CAROLINA*

at Wake Forest* FLORIDA STATE* Min

26

30

21

17

24

14

FG-A-%

3-7-.429 5-11-.454

1-6-.167

1-4-.250

3-7-.429

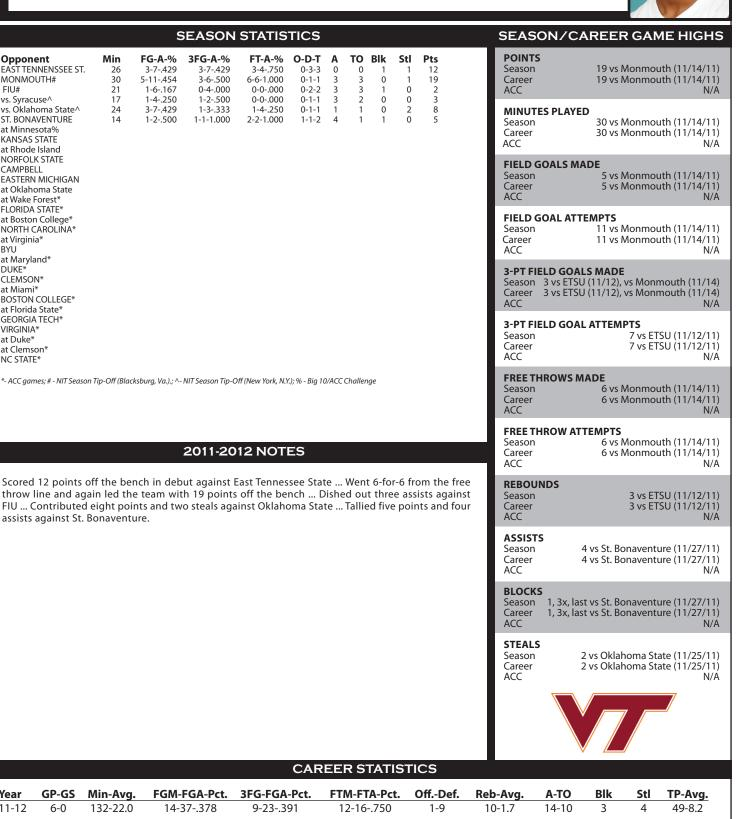
1-2-.500

то

Α

3 3





JOEY van ZEGEREN



FRESHMAN • FORWARD • 6-10 • 220 HOOGEVEEN, THE NETHERLANDS • CANARIAS

															0.
		SEA	ASON S	TATIST	ics						SEAS	ON/CA	REER	GAM	IE HIGHS
Opponent EAST TENNENSSEE ST. MONMOUTH# FIU# vs. Syracuse^	Min 2 5 1	0-0-0.00 0-0000	FG-A-% 0-0000 0-0000 0-0000	FT-A-% 0-0000 0-0000 0-0000	O-D-T 0-0-0 0-0-0 0-0-0	Α Τ 0 0	O Blk 0 0 0 1 0 0	Sti 0 0 0	Pts 0 0 0		POINTS Season Career ACC				N/A N/A N/A
vs. Óklahoma State^ ST. BONAVENTURE at Minnesota% KANSAS STATE at Rhode Island	Di	d Not Play d Not Play d Not Play									MINUTE Season Career ACC	ES PLAYED	5 vs N		th (11/14/11) th (11/14/11) N/A
NORFOLK STATE CAMPBELL EASTERN MICHIGAN at Oklahoma State at Wake Forest*											FIELD G Season Career ACC	OALS MA	DE		N/A N/A N/A
FLORIDA STATE* at Boston College* NORTH CAROLINA* at Virginia* BYU at Maryland*											FIELD G Season Career ACC	IOAL ATTE	MPTS		N/A N/A N/A
DUKE [*] CLEMSON* at Miami* BOSTON COLLEGE* at Florida State*											3-PT FIE Season Career ACC	ELD GOAL	S MADE		N/A N/A N/A
GEORGIA TECH* VIRGINIA* at Duke* at Clemson* NC STATE*											3-PT FIE Season Career ACC	ELD GOAL	ATTEMF	TS	N/A N/A N/A
*- ACC games; # - NIT Seasoi	n Tip-Off (Black	sburg, Va.).; ^-NIT.	Season Tip-Of	f (New York, N.Y.); % - Big 10	0/ACC Cha	llenge				FREE TH Season Career ACC	IROWS M	ADE		N/A N/A N/A
		20	011-2012	2 NOTE	S						FREE TH Season Career ACC	IROW ATT	EMPTS		N/A N/A N/A
Saw two minutes of minutes of action a			ner agains	t East Tenr	nessee S	State	Blocke	d one	shot in	n five	REBOUI Season Career ACC	NDS			N/A N/A N/A
											ASSISTS Season Career ACC	5			N/A N/A N/A
											BLOCKS Season Career ACC	5			th (11/14/11) th (11/14/11) N/A
											STEALS Season Career ACC				N/A N/A N/A
					CARE	EER	STAT	ISTI	CS						
	Min-Avg.	FGM-FG		3FG-FGA-			FTA-P	ct.	OffDe		b-Avg.	A-TO	Blk	Stl	TP-Avg.
11-12 3-0	8-2.7	0-00	000	0-000	0	0-	0000		0-0		0-0.0	0-0.0	1	0	0-0.0

DORIAN FINNEY-SMITH

FRESHMAN • FORWARD • 6-8 • 192 PORTSMOUTH, VA. • I.C. NORCOM

		S	EASON	STATIS	rics							SEASC	N/C	AREE
Opponent EAST TENNENSSEE ST. MONMOUTH# FIU# vs. Syracuse^ vs. Oklahoma State^ ST. BONAVENTURE at Minnesota% KANSAS STATE	Min 36 22 34 28 38 35	FG-A-% 2-7-286 0-2-000 5-10-500 1-3-333 2-8-250 4-7571	3FG-A-% 0-2000 0-0000 2-4500 0-1000 2-4500 1-2500	FT-A-% 6-8750 1-4250 2-2-1.000 0-0000 4-8500 2-4500	4-12-16 2-5-7 3-7-10 2-5-7 8-6-14	5	TO 2 3 1 4 2 1	Bik 4 0 0 1 2	Sti 0 2 0 0 0	Pts 10 1 14 2 10 11		POINTS Season Career ACC MINUTE Season Career ACC	3	ED 38 vs Ok 38 vs Ok
at Rhode Island NORFOLK STATE CAMPBELL EASTERN MICHIGAN at Oklahoma State at Wake Forest*												FIELD G Season Career ACC	OALS M	ADE
FLORIDA STATE* at Boston College* NORTH CAROLINA* at Virginia* 3YU												FIELD G Season Career ACC	OAL AT	ТЕМРТ
at Maryland* DUKE* CLEMSON* at Miami* BOSTON COLLEGE* at Florida State*												3-PT FIE Season Career ACC	2	A LS MA 2 vs FIU 2 vs FIU
SEORGIA TECH* /IRGINIA* at Duke* at Clemson* NC STATE*												3-PT FIE Season Career ACC	2	4 vs FIU 4 vs FIU 4 vs FIU
*- ACC games; # - NIT Seasor	n Tip-Off (Black	sburg, Va.).; ^-	NIT Season Tip-	Off (New Yrok, N.	(.); % - Big 10	0/ACC C	Challeng	je				FREE TH Season	ROWS N	MADE
												Career ACC		
		2	2011-20	12 NOTE	ES								8 v	vs ETSU
his debut since Jef second career dou double-double, sc	ff Allen did uble-doubl roing 10 p	ed 10 poi so in 200 le with 14 points and	nts to beco 7 Brough points an grabbing	ome the firs It down sev Id 10 rebou 14 rebound	t freshm en board nds aga s agains	ds ag iinst st Ok	ainst FIU lahon	Mon . Earı	mou [.] ned t	th Pos third car	ted reer	ACC FREETH Season Career	8 v 8 v	vs ETSU
his debut since Jef second career dou double-double, sc	ff Allen did uble-doubl roing 10 p	ed 10 poi so in 200 le with 14 points and	nts to beco 7 Brough points an grabbing	ome the firs It down sev Id 10 rebou 14 rebound	t freshm en board nds aga s agains	ds ag iinst st Ok	ainst FIU lahon	Mon . Earı	mou [.] ned t	th Pos third car	ted reer	ACC FREE TH Season Career ACC REBOUN Season Career	8 v 8 v NDS	vs ETSU vs ETSU 5 vs ETS
his debut since Jef second career dou double-double, sc	ff Allen did uble-doubl roing 10 p	ed 10 poi so in 200 le with 14 points and	nts to beco 7 Brough points an grabbing	ome the firs It down sev Id 10 rebou 14 rebound	t freshm en board nds aga s agains	ds ag iinst st Ok	ainst FIU lahon	Mon . Earı	mou [.] ned t	th Pos third car	ted reer	ACC FREE TH Season Career ACC REBOUN Season Career ACC ASSISTS Season Career	8 v 8 v	vs ETSU vs ETSU 5 vs ETS
Grabbed 16 board his debut since Jef second career dou double-double, sc points and added	ff Allen did uble-doubl roing 10 p	ed 10 poi so in 200 le with 14 points and	nts to beco 7 Brough points an grabbing	ome the firs It down sev Id 10 rebou 14 rebound	t freshm en board nds aga s agains	ds ag iinst st Ok	ainst FIU lahon	Mon . Earı	mou [.] ned t	th Pos third car	ted reer	ACC FREE TH Season Career ACC REBOUN Season Career ACC ASSISTS Season Career ACC BLOCKS Season Career	8 v 8 v	vs ETSU vs ETSU 5 vs ETS
his debut since Jef second career dou double-double, sc	ff Allen did uble-doubl roing 10 p	ed 10 poi so in 200 le with 14 points and	nts to beco 7 Brough points an grabbing	ome the firs It down sev Id 10 rebou 14 rebound	t freshm en board nds aga s agains sonaven	ds ag iinst st Ok ture.	ainst FIU lahon	Mon . Earı na St	mou: ned t :ate .	th Pos hird car Put up	ted reer	ACC FREE TH Season Career ACC REBOUN Season Career ACC Season Career ACC BLOCKS Season Career ACC Steason Career ACC	8 v 8 v	5 vs ETS 5 vs ETS
his debut since Jef second career dou double-double, sc points and added	ff Allen did uble-doubl roing 10 p	ed 10 poi so in 200 le with 14 oints and ds and thi	nts to beco 7 Brough points an grabbing	ome the firs It down sev Id 10 rebou 14 rebound	t freshm en board nds aga is agains sonaven	ds ag iinst st Ok ture.	ainst FIU lahon	Mon . Eari na St	mou ned t ate .	th Pos hird car Put up	ted reer o 11	ACC FREE TH Season Career ACC REBOUN Season Career ACC Season Career ACC BLOCKS Season Career ACC Steason Career ACC	8 v 8 v	vs ETSU vs ETSU 5 vs ETS



SEASON/	CAREER GAME HIGHS
POINTS Season Career ACC	14 vs FIU (11/15/11) 14 vs FIU (11/15/11) N/A
MINUTES PL	AYED
Season	38 vs Oklahoma State (11/25/11)
Career	38 vs Oklahoma State (11/25/11)
ACC	N/A
FIELD GOALS	5 MADE
Season	5 vs FIU (11/15/11)
Career	5 vs FIU (11/15/11)
ACC	N/A
FIELD GOAL	ATTEMPTS
Season	10 vs FIU (11/15/11)
Career	10 vs FIU (11/15/11)
ACC	N/A
3-PT FIELD G	OALS MADE
Season	2 vs FIU (11/15) & vs OSU (11/25)
Career	2 vs FIU (11/15) & vs OSU (11/25)
ACC	N/A
3-PT FIELD G	OAL ATTEMPTS
Season	4 vs FIU (11/15) & vs OSU (11/25)
Career	4 vs FIU (11/15) & vs OSU (11/25)
ACC	N/A
FREE THROW	75 MADE
Season	6 vs ETSU (11/12/11)
Career	6 vs ETSU (11/12/11)
ACC	N/A
FREE THROW	ATTEMPTS
Season	8 vs ETSU (11/12) & vs OSU (11/25)
Career	8 vs ETSU (11/12) & vs OSU (11/25)
ACC	N/A
REBOUNDS Season Career ACC	16 vs ETSU (11/12/11) 16 vs ETSU (11/12/11) N/A
ASSISTS Season Career ACC	5 vs ETSU (11/12), vs FIU (11/15) 5 vs ETSU (11/12), vs FIU (11/15) N/A
BLOCKS Season Career ACC	N/A N/A N/A
STEALS Season Career ACC	2 vs FIU (11/15/11) 2 vs FIU (11/15/11) N/A

Stl TP-Avg.

48-8.0

2

C.J. BARKSDALE



FRESHMAN • FORWARD • 6-8 • 232 DANVILLE, VA. • HARGRAVE MIL. ACAD.

		SE	ASON S	STATIST	ICS					SEASO	N/CAF	REER	GAM	EHIGHS
Opponent EAST TENNENSSEE ST. MONMOUTH# FIU#	Min 18 20 8 1	FG-A-% 2-6333 0-1000 1-1-1.000 0-0000	3FG-A-% 0-0000 0-0000 0-0000	FT-A-% 1-4250 0-0000 0-0000	O-D-T 3-4-7 2-4-6 0-0-0 1-0-1	0 0 0	TO Bik 0 0 0 0 1 1 1 0	0 0 0	Pts 5 0 2 0	POINTS Season Career ACC				U (11/12/11 U (11/12/11 N/#
vs. Syracuse^ vs. Oklahoma State^ ST. BONAVENTURE at Minnesota% KANSAS STATE at Rhode Island	1 9 8	0-0000 1-1-1.000 0-1000	0-0000 0-0000 0-0000	0-0000 1-1-1.000 0-0000	1-0-1 1-0-1 0-2-2	0	0 1 0 1	0	0 3 0	MINUTES Season Career ACC	S PLAYED			th (11/14/11 th (11/14/11 N//
NORFOLK STATE CAMPBELL EASTERN MICHIGAN at Oklahoma State at Wake Forest*										FIELD GO Season Career ACC	DALS MAD			U (11/12/11 U (11/12/11 N/#
FLORIDA STATE* at Boston College* NORTH CAROLINA* at Virginia* BYU at Mandand*										FIELD GO Season Career ACC	DAL ATTE			U (11/12/11 U (11/12/11 N/#
at Maryland* DUKE* CLEMSON* at Miami* BOSTON COLLEGE* at Florida State*										3-PT FIE Season Career ACC	LD GOALS	MADE		N/# N/# N/#
GEORGIA TECH* VIRGINIA* at Duke* at Clemson* NC STATE*										3-PT FIE Season Career ACC	LD GOAL /	ATTEMP	TS	N// N// N//
*- ACC games; # - NIT Seasor	ו Tip-Off (Black	:sburg, Va.).; ^- I	NIT Season Tip-C	Dff (New York, N.Y.); % - Big 10)/ACC Cł	allenge			FREE THI Season Career ACC		TSU (11/		OSU (11/25 OSU (11/25 N//
		2	011-201	2 NOTE:	S					FREE TH Season Career ACC	ROW ATTE			U (11/12/11 U (11/12/11 N//
Scored five points Brought down six b Oklahoma State.											DS			U (11/12/11 U (11/12/11 N//
										ASSISTS Season Career ACC				N/A
										Season Career	1 vs			N// N// N// OSU (11/25 OSU (11/25 N//
										Season Career ACC BLOCKS Season Career	1 vs			N// N// OSU (11/25 OSU (11/25 N// N//
										Season Career ACC BLOCKS Season Career ACC STEALS Season Career	1 vs			N// N// OSU (11/25 OSU (11/25
					CARE	ER	STATI	STIC	.:S	Season Career ACC BLOCKS Season Career ACC STEALS Season Career	1 vs			N// N// OSU (11/25 OSU (11/25 N// N//
Year <u>GP-GS</u> 11-12 6-0	<u>Min-Avg.</u> 50-8.3		FGA-Pct. 0-,400		Pct.	FTM	STATI I- FTA-P -5400		:S 0 ffDef. 7-10	Season Career ACC BLOCKS Season Career ACC STEALS Season Career	1 vs			N// N// OSU (11/25 OSU (11/25 N// N//

THE STAT CREW SYSTEM Virginia Tech Combined Team Statistics (as of Nov 27, 2011) All games

RECORD:	OVERALL	HOME	AWAY	NEUTRAL
ALL GAMES	5-1	4-0	0-0	1-1
CONFERENCE	0-0	0-0	0-0	0-0
NON-CONFERENCE	5-1	4-0	0-0	1-1

					Total		3-Poi	nt	F-Thro	w	l	Rebou	nds									
##	Player	gp-gs	min	avg	fg-fga	fg%	3fg-fga	3fg%	ft-fta	ft%	off	def	tot	avg	pf	dq	а	to	blk	stl	pts	avg
11	Erick Green	5-5	156	31.2	24-46	.522	11-18	.611	15-18	.833	2	11	13	2.6	4	0	12	9	1	7	74	14.8
05	Dorenzo Hudson	6-6	203	33.8	26-60	.433	6-20	.300	28-33	.848	3	16	19	3.2	6	0	10	14	0	6	86	14.3
31	Jarell Eddie	6-6	140	23.3	16-37	.432	8-19	.421	13-15	.867	1	24	25	4.2	21	0	12	6	4	4	53	8.8
01	Robert Brown	6-0	132	22.0	14-37	.378	9-23	.391	12-16	.750	1	9	10	1.7	11	0	14	10	3	4	49	8.2
15	Dorian Finney-Smith	6-6	193	32.2	14-37	.378	5-13	.385	15-26	.577	24	38	62	10.3	20	0	20	13	7	2	48	8.0
14	Victor Davila	6-6	137	22.8	19-32	.594	0-0	.000	7-16	.438	8	19	27	4.5	23	2	6	11	7	2	45	7.5
21	Tyrone Garland	6-1	82	13.7	13-25	.520	2-9	.222	9-12	.750	3	1	4	0.7	7	0	9	10	0	3	37	6.2
04	Cadarian Raines	6-0	77	12.8	7-16	.438	0-0	.000	5-10	.500	8	15	23	3.8	15	0	4	2	7	7	19	3.2
42	C.J. Barksdale	6-0	64	10.7	4-10	.400	0-0	.000	2-5	.400	7	10	17	2.8	7	0	1	2	3	0	10	1.7
24	Joey Racer	2-0	6	3.0	1-1	1.000	0-0	.000	0-0	.000	0	1	1	0.5	1	0	0	2	0	0	2	1.0
02	Joey van Zegeren	3-0	10	3.3	0-0	.000	0-0	.000	0-0	.000	0	0	0	0.0	2	0	0	0	1	0	0	0.0
	Team										7	10	17					3				
	Total	6	1200		138-301	.458	41-102	.402	106-151	.702	64	154	218	36.3	117	2	88	82	33	35	423	70.5
	Opponents	6	1200		126-347	.363	22-98	.224	78-116	.672	87	119	206	34.3	122	-	57	72	16	29	352	58.7

TEAM STATISTICS	VT	OPP
SCORING	423	352
Points per game	70.5	58.7
Scoring margin	+11.8	-
FIELD GOALS-ATT	138-301	126-347
Field goal pct	.458	.363
3 POINT FG-ATT	41-102	22-98
3-point FG pct	.402	.224
3-pt FG made per game	6.8	3.7
FREE THROWS-ATT	106-151	78-116
Free throw pct	.702	.672
F-Throws made per game	17.7	13.0
REBOUNDS	218	206
Rebounds per game	36.3	34.3
Rebounding margin	+2.0	-
ASSISTS	88	57
Assists per game	14.7	9.5
TURNOVERŠ	82	72
Turnovers per game	13.7	12.0
Turnover margin	-1.7	-
Assist/turnover ratio	1.1	0.8
STEALS	35	29
Steals per game	5.8	4.8
BLOCKS	33	16
Blocks per game	5.5	2.7
ATTENDANCE	22099	16770
Home games-Avg/Game	4-5525	0-0
Neutral site-Avg/Game	-	2-8385
Score by Periods 1st	2nd Totals	
Virginia Tech 185	238 423	
Opponents 142	210 352	

Date	Opponent		Score	Att.
11/12/11	EAST TENNESSEE STATE	W	64-53	7189
11/14/11	MONMOUTH	W	91-46	3052
11/15/11	FLORIDA INTERNATIONAL	W	78-63	3148
11/23/11	vs SYR	L	58-69	8293
11-25-11	vs OSU	W	59-57	8477
11/27/11	ST. BONAVENTURE	W	73-64	8710

* - Conference game

THE STAT CREW SYSTEM Virginia Tech Team Game-by-Game Comparison (as of Nov 27, 2011) All games

Opponent	1st	2nd	Score	Mar	Total FG	FG Pct	3-Pointers	3FG Pct	Free Throws	FT Pct	Rebo	unds	Assist	T/Over	Block	Steal	Fouls
EAST TENNESSEE STATE	24/21	40/32	64-53	+11	19-48/19-64	.396/.297	5-18/2-17	.278/.118	21-30/13-22	.700/.591	42/39	+3	13/4	15/13	9/1	7/5	19/19
MONMOUTH	42/24	49/22	91-46	+45	30-48/15-56	.625/.268	10-15/1-17	.667/.059	21-35/15-29	.600/.517	40/35	+5	20/4	14/15	6/0	8/3	24/23
FLORIDA INTERNATIONAL	33/26	45/37	78-63	+15	28-54/20-57	.519/.351	7-19/4-16	.368/.250	15-19/19-23	.789/.826	35/29	+6	20/9	16/11	5/3	3/7	22/21
SYR	29/27	29/42	58-69	(11)	20-47/28-58	.426/.483	8-19/7-15	.421/.467	10-12/6-8	.833/.750	27/32	(5)	15/17	16/9	3/6	5/8	15/14
OSU	32/23	27/34	59-57	+2	18-57/20-49	.316/.408	4-16/3-17	.250/.176	19-30/14-21	.633/.667	46/35	+11	7/9	11/11	4/5	6/3	20/25
ST. BONAVENTURE	25/21	48/43	73-64	+9	23-47/24-63	.489/.381	7-15/5-16	.467/.313	20-25/11-13	.800/.846	28/36	(8)	13/14	10/13	6/1	6/3	17/20

Note: Game totals are displayed in the format TEAM/OPPONENT for each category

THE STAT CREW SYSTEM Virginia Tech Points-Rebounds-Assists (as of Nov 27, 2011) All games

			01	02	04	05	11	14	15
Opponent	Date	Score	BROWN,R	OBE ZEGEREN, JO	RAINES,CAD	HUDSON,DOR	GREEN,ERIC	DAVILA,VIC	FINNEY-SMI
EAST TENNESSEE STATE	11/12/11	64-53	w 12-3-0) 0-0-0	0-2-0	9-2-1	DNP	7-6-3	10-16-5
MONMOUTH	11/14/11	91-46	w 19-1-3	3 0-0-0	5-6-2	18-4-3	11-2-5	6-5-0	1-7-3
FLORIDA INTERNATIONAL	11/15/11	78-63	w 2-2-3	0-0-0	2-1-1	31-5-2	12-2-0	11-7-2	14-10-5
vs SYR	11/23/11	58-69	L 3-1-3	DNP	3-1-0	13-2-2	14-5-2	6-2-0	2-7-3
vs OSU	11-25-11	59-57	w 8-1-1	DNP	3-9-1	7-3-1	18-1-1	2-5-1	10-14-1
ST. BONAVENTURE	11/27/11	73-64	w 5-2-4	DNP	6-4-0	8-3-1	19-3-4	13-2-0	11-8-3

				21	24	31	42
Opponent	Date	Score		GARLAND,TY	RACER, JOEY	EDDIE, JARE	BARKSDALE,
EAST TENNESSEE STATE	11/12/11	64-53	W	13-0-3	DNP	8-2-1	5-7-0
MONMOUTH	11/14/11	91-46	W	18-2-1	0-0-0	13-3-2	0-6-1
FLORIDA INTERNATIONAL	11/15/11	78-63	W	2-0-5	2-1-0	0-5-2	2-0-0
vs SYR	11/23/11	58-69	L	0-0-0	DNP	17-4-5	0-1-0
vs OSU	11-25-11	59-57	W	4-2-0	DNP	4-7-1	3-1-0
ST. BONAVENTURE	11/27/11	73-64	W	0-0-0	DNP	11-4-1	0-2-0

Official Basketball Box Score -- Game Totals -- Final Statistics East Tennessee State vs Virginia Tech 11/12/11 2:00 PM at Cassell Coliseum, Blacksburg, Va.

East Tennessee State 53 • 0-1

			Total	3-Ptr		Reb	oun	ds							
##	Player		FG-FGA	FG-FGA	FT-FTA	Off	Def	Tot	PF	TP	А	то	Blk	Stl	Min
41	BROWN, Isiah	f	2-8	0-0	6-9	2	4	6	5	10	1	0	1	0	27
44	WARD, J.C.	С	0-1	0-1	2-2	0	2	2	1	2	0	0	0	0	16
05	COOLEY, Sheldon	g	5-16	0-2	0-1	1	0	1	2	10	1	3	0	3	37
13	HUBBARD, Tommy	g	0-5	0-2	2-2	0	3	3	5	2	0	1	0	1	35
43	SOLLAZZO, Adam	g	5-14	1-3	2-5	4	3	7	1	13	2	4	0	0	28
02	JONES, Jarvis		0-1	0-1	0-0	0	0	0	1	0	0	1	0	0	9
04	REMBERT, Rashawn		0-1	0-1	1-2	0	1	1	0	1	0	0	0	0	4
23	DUBOSE, Marcus		4-12	1-7	0-0	2	2	4	2	9	0	4	0	1	24
34	PODERIS, Lukas		3-6	0-0	0-1	6	1	7	2	6	0	0	0	0	20
	Team					4	4	8							
	Totals		19-64	2-17	13-22	19	20	39	19	53	4	13	1	5	200
3FG	6 % 1st Half: 6-30 20.0% 6 % 1st Half: 0-11 0.0% 6 % 1st Half: 9-13 69.2%	2nc	d half: 2	-34 38.2 -6 33.3 -9 44.4	% Gan		9-64 2-17 3-22	11	.7% .8% .1%						Deadball ebounds 3,2

Virginia Tech 64 • 1-0

			Total	3-Ptr		Ret	ooun	ds							
##	Player		FG-FGA	FG-FGA	FT-FTA	Off	Def	Tot	PF	TP	Α	ТО	Blk	Stl	Min
14	Victor Davila	f	3-5	0-0	1-2	2	4	6	3	7	3	0	2	0	23
15	Dorian Finney-Smith	f	2-7	0-2	6-8	4	12	16	4	10	5	2	4	0	36
31	Jarell Eddie	f	3-7	1-3	1-1	0	2	2	4	8	1	1	1	0	20
05	Dorenzo Hudson	g	3-7	1-3	2-3	0	2	2	1	9	1	4	0	1	37
21	Tyrone Garland	g	3-7	0-3	7-8	0	0	0	3	13	3	7	0	2	24
01	Robert Brown		3-7	3-7	3-4	0	3	3	2	12	0	0	1	1	26
02	Joey van Zegeren		0-0	0-0	0-0	0	0	0	1	0	0	0	0	0	2
04	Cadarian Raines		0-2	0-0	0-0	0	2	2	1	0	0	0	1	3	14
42	C.J. Barksdale		2-6	0-0	1-4	3	4	7	0	5	0	0	0	0	18
	Team					1	3	4				1			
	Totals		19-48	5-18	21-30	10	32	42	19	64	13	15	9	7	200
3FC	5 % 1st Half: 8-24 33.3% 5 % 1st Half: 1-10 10.0% 7 % 1st Half: 7-8 87.5%	2nc	l half: 11 l half: 4 l half: 14	-8 50.0	% Gan	ne: 1 ne: ne: 2	5-18	27	.6% .8% .0%						Deadball ebounds 6

Officials: James Luckie, Roger Ayers, Brian O'Connell Technical fouls: East Tennessee State-None. Virginia Tech-None. Attendance: 7189

Score by periods	1st	2nd	Total
East Tennessee State	21	32	53
Virginia Tech	24	40	64

Official Basketball Box Score -- Game Totals -- Final Statistics Monmouth vs Virginia Tech 11/14/11 7:00 PM at Cassell Coliseum, Blacksburg, Va.

Monmouth 46 • 0-2

			Total	3-Ptr		Reb	oun	ds							
##	Player		FG-FGA	FG-FGA	FT-FTA	Off I	Def	Tot	PF	TP	А	то	Blk	Stl	Min
20	MYERS KEITT, Mike	f	2-9	0-2	2-3	4	1	5	0	6	0	2	0	1	25
51	WAIT, Phill	С	2-4	0-0	1-6	2	1	3	2	5	0	3	0	0	28
01	NESMITH, Dion	g	2-8	0-1	4-4	0	2	2	5	8	0	2	0	1	25
02	STEELE, Jesse	g	2-8	1-5	0-0	0	1	1	1	5	1	3	0	1	29
13	NICHOLAS, Andrew	g	1-6	0-3	0-2	0	0	0	3	2	1	1	0	0	14
03	DILEO, Max		0-1	0-1	0-0	1	0	1	0	0	0	1	0	0	7
10	CAMPBELL, Will		1-7	0-3	1-3	1	4	5	4	3	0	2	0	0	22
15	HARRIS, Mykel		0-3	0-2	5-6	0	1	1	4	5	0	0	0	0	17
24	JAMES, Daniel		0-1	0-0	0-0	1	0	1	1	0	1	0	0	0	7
32	WAITE, Ed		5-9	0-0	2-5	5	6	11	3	12	1	1	0	0	26
	Team					3	2	5							
	Totals		15-56	1-17	15-29	17	18	35	23	46	4	15	0	3	200
3FG	6 % 1st Half:7-2429.2%6 % 1st Half:1-714.3%7 % 1st Half:9-1752.9%	2nc	half: 0	-32 25.0 -10 0.0 -12 50.0	% Gan	ne: 1 ne: 1 ne: 1	-17	5	.8% .9% .7%						Deadball ebounds 7

Virginia Tech 91 • 2-0

	g														
			Total	3-Ptr		Reb	oun	ds							
##	Player		FG-FGA	FG-FGA	FT-FTA	Off	Def	Tot	PF	TP	Α	ТО	Blk	Stl	Min
14	Victor Davila	f	2-3	0-0	2-6	0	5	5	3	6	0	2	2	0	18
15	Dorian Finney-Smith	f	0-2	0-0	1-4	2	5	7	4	1	3	3	0	0	22
05	Dorenzo Hudson	g	7-10	0-2	4-6	0	4	4	1	18	3	0	0	2	24
11	Erick Green	g	3-6	2-2	3-3	0	2	2	1	11	5	2	1	1	23
31	Jarell Eddie	g	4-4	3-3	2-2	0	3	3	3	13	2	1	0	1	18
01	Robert Brown		5-11	3-6	6-6	0	1	1	3	19	3	3	0	1	30
02	Joey van Zegeren		0-0	0-0	0-0	0	0	0	1	0	0	0	1	0	7
04	Cadarian Raines		2-4	0-0	1-5	3	3	6	3	5	2	0	2	2	14
21	Tyrone Garland		7-7	2-2	2-3	1	1	2	1	18	1	1	0	1	19
24	Joey Racer		0-0	0-0	0-0	0	0	0	1	0	0	2	0	0	5
42	C.J. Barksdale		0-1	0-0	0-0	2	4	6	3	0	1	0	0	0	20
	Team					1	3	4							
	Totals		30-48	10-15	21-35	9	31	40	24	91	20	14	6	8	200
3FG	6 % 1st Half: 16-25 64.0% 6 % 1st Half: 4-7 57.1% 7 % 1st Half: 6-13 46.2%	2nd		-23 60.9 -8 75.0 -22 68.2	% Gan	ne: 3 ne: 1 ne: 2	0-15	5 66	.5% .7% .0%						Deadball ebounds 5

Officials: Gene Steratore, Bob Donato, Earl Walton Technical fouls: Monmouth-None. Virginia Tech-None. Attendance: 3052 2011 Dick's Sporting Goods NIT Season Tip-Off East Regional

Score by periods	1st	2nd	Total
Monmouth	24	22	46
Virginia Tech	42	49	91

Official Basketball Box Score -- Game Totals -- Final Statistics Florida International vs Virginia Tech 11/15/11 6:00 PM at Cassell Coliseum, Blacksburg, Va.

Florida International 63 • 1-1

			Total												
##	Player		FG-FGA	FG-FGA	FT-FTA	Off	Def	Tot	PF	TP	А	то	Blk	Stl	Min
03	Ferguson, Dominique	f	4-13	0-0	3-6	3	2	5	5	11	1	2	2	1	35
11	Taylor, Phil	g	4-12	1-6	4-4	0	3	3	2	13	4	2	0	0	33
14	Wright, DeJuan	g	2-8	1-3	2-2	1	3	4	4	7	1	2	0	3	31
32	Allen, Jeremy	g	3-9	2-5	7-8	0	0	0	2	15	1	2	0	2	29
33	Akomolafe, Tola	g	4-7	0-1	3-3	2	5	7	2	11	0	1	1	1	35
00	Nunez, Manuel		0-0	0-0	0-0	0	0	0	0	0	0	0	0	0	2
01	Hill, Deric		0-1	0-0	0-0	0	0	0	0	0	0	0	0	0	2
05	Miro, Steven		0-0	0-0	0-0	0	0	0	0	0	0	0	0	0	1
10	Bell, Cameron		1-3	0-0	0-0	1	0	1	2	2	0	0	0	0	7
15	Dierickx, Gilles		0-0	0-0	0-0	0	0	0	2	0	0	1	0	0	8
21	Pack, Richaud		1-2	0-0	0-0	1	2	3	0	2	2	1	0	0	12
23	Wozniak, Tanner		1-2	0-1	0-0	0	0	0	2	2	0	0	0	0	5
	Team					3	3	6							
	Totals		20-57	4-16	19-23	11	18	29	21	63	9	11	3	7	200
3FG	6 % 1st Half:9-3030.0%6 % 1st Half:1-616.7%7 % 1st Half:7-1163.6%	2nd	half: 3-	-27 40.7 -10 30.0 -12 100	9% Gan	ne: 2 ne: 4 ne: 1	4-16	25	.1% .0% .6%						Deadball ebounds 4,1

Virginia Tech 78 • 3-0

			Total	3-Ptr		Ret	ooun	ds							
##	Player		FG-FGA	FG-FGA	FT-FTA	Off	Def	Tot	PF	TP	Α	то	Blk	Stl	Min
14	Victor Davila	f	5-6	0-0	1-4	1	6	7	4	11	2	1	3	0	26
15	Dorian Finney-Smith	f	5-10	2-4	2-2	3	7	10	3	14	5	1	0	2	34
05	Dorenzo Hudson	g	8-13	3-5	12-12	1	4	5	0	31	2	3	0	0	34
11	Erick Green	g	5-7	2-3	0-0	2	0	2	2	12	0	2	0	0	25
31	Jarell Eddie	g	0-3	0-1	0-0	0	5	5	3	0	2	2	0	1	20
01	Robert Brown		1-6	0-4	0-0	0	2	2	1	2	3	3	1	0	21
02	Joey van Zegeren		0-0	0-0	0-0	0	0	0	0	0	0	0	0	0	1
04	Cadarian Raines		1-3	0-0	0-0	0	1	1	4	2	1	1	0	0	13
21	Tyrone Garland		1-4	0-2	0-1	0	0	0	3	2	5	2	0	0	17
24	Joey Racer		1-1	0-0	0-0	0	1	1	0	2	0	0	0	0	1
42	C.J. Barksdale		1-1	0-0	0-0	0	0	0	2	2	0	1	1	0	8
	Team					2	0	2							
	Totals		28-54	7-19	15-19	9	26	35	22	78	20	16	5	3	200
3FC	6 % 1st Half: 5-15 33.3%	2nc	half: 2	-23 69.6 -4 50.0 -15 73.3	9% Gan	-	28-54 7-19 .5-19	36	.9% .8% .9%						Deadball ebounds 2

Officials: John Cahill, Jamie Luckie, Sean Corbin Technical fouls: Florida International-None. Virginia Tech-None. Attendance: 3148

2011 Dick's Sporting Goods NIT Season Tip-off East Regional

Score by periods	1st	2nd	Total
Florida International	26	37	63
Virginia Tech	33	45	78

Official Basketball Box Score -- Game Totals -- Final Statistics Virginia Tech vs SYR 11/23/11 9:30pm at Madison Square Garden, New York, NY

Virginia Tech 58 • 3-1

		Total 3-Ptr Rebounds													
##	Player		FG-FGA	FG-FGA	FT-FTA	Off	Def	Tot	PF	TP	Α	то	Blk	Stl	Min
14	Victor Davila	f	3-5	0-0	0-1	2	0	2	5	6	0	4	0	0	22
15	Dorian Finney-Smith	f	1-3	0-1	0-0	2	5	7	4	2	3	4	1	0	28
31	Jarell Eddie	С	6-14	2-6	3-4	0	4	4	3	17	5	0	2	0	35
05	Dorenzo Hudson	g	3-7	1-3	6-6	1	1	2	1	13	2	3	0	1	38
11	Erick Green	g	5-10	4-7	0-0	0	5	5	1	14	2	1	0	3	36
01	Robert Brown		1-4	1-2	0-0	0	1	1	0	3	3	2	0	0	17
04	Cadarian Raines		1-2	0-0	1-1	1	0	1	1	3	0	0	0	1	16
21	Tyrone Garland		0-2	0-0	0-0	0	0	0	0	0	0	0	0	0	7
42	C.J. Barksdale		0-0	0-0	0-0	1	0	1	0	0	0	1	0	0	1
	Team					1	3	4				1			
	Totals		20-47	8-19	10-12	8	19	27	15	58	15	16	3	5	200
FG % 1st Half:11-2347.8%2nd half:9-2437.5%Game:20-4742.6%Deadball3FG % 1st Half:4-1040.0%2nd half:4-944.4%Game:8-1942.1%ReboundsFT % 1st Half:3-3100.02nd half:7-977.8%Game:10-1283.3%1															

SYR 69 • 5-0

5.															
			Total	3-Ptr		Reb	oun	ds							
##	Player		FG-FGA	FG-FGA	FT-FTA	Off	Def	Tot	PF	TP	Α	то	Blk	Stl	Min
25	Christmas, Rakeem	f	0-0	0-0	0-0	0	0	0	0	0	0	0	0	0	3
32	Joseph, Kris	f	7-15	1-4	5-5	3	7	10	3	20	2	1	0	3	39
51	Melo, Fab	С	3-6	0-0	0-0	1	1	2	1	6	1	2	5	0	25
11	Jardine, Scoop	g	1-4	0-1	0-0	0	0	0	0	2	4	0	0	0	20
20	Triche, Brandon	g	7-12	4-6	0-0	0	2	2	1	18	6	2	1	1	34
01	Carter-williams, M.		0-1	0-0	0-0	1	0	1	0	0	0	0	0	0	2
03	Waiters, Dion		5-11	1-2	0-1	1	0	1	3	11	4	2	0	3	25
05	Fair, C.J.		5-8	1-1	1-2	3	7	10	3	12	0	1	0	0	31
12	Keita, Baye		0-0	0-0	0-0	1	0	1	3	0	0	1	0	1	15
43	Southerland, James		0-1	0-1	0-0	0	1	1	0	0	0	0	0	0	6
	Team					2	2	4							
	Totals		28-58	7-15	6-8	12	20	32	14	69	17	9	6	8	200
3FC	FG % 1st Half:12-2941.4%2nd half:16-2955.2%Game:28-5848.3%Deadball3FG % 1st Half:2-728.6%2nd half:5-862.5%Game:7-1546.7%ReboundsFT % 1st Half:1-1100.02nd half:5-771.4%Game:6-875.0%1														

Officials: Jim Burr, Michael Stephens, Tim Clougherty Technical fouls: Virginia Tech-None. SYR-None. Attendance: 8293

Dick's Sporting Goods NIT Season Tip-Off [Semifinal]

Score by periods	1st	2nd	Total
Virginia Tech	29	29	58
SYR	27	42	69

Official Basketball Box Score -- Game Totals -- Final Statistics OSU vs Virginia Tech 11-25-11 2:35 pm at Madison Square Garden * New York, N.Y.

OSU 57 • 3-2

			Total	3-Ptr		Reb	oun	ds							
##	Player		FG-FGA	FG-FGA	FT-FTA	Off I	Def	Tot	PF	ΤP	Α	то	Blk	Stl	Min
00	Olukemi, Jean-Paul	f	6-11	0-1	1-3	2	4	6	5	13	1	1	0	0	32
44	Jurick, Philip	f	2-3	0-0	0-0	2	4	6	4	4	2	1	2	0	21
01	Guerrero, Cezar	g	1-5	0-3	1-3	0	2	2	3	3	0	3	0	1	23
12	Page, Keiton	g	3-8	2-6	3-4	0	1	1	3	11	2	0	0	0	35
22	Brown, Markel	g	6-12	1-4	6-7	1	9	10	4	19	2	3	0	2	38
02	Nash, Le'Bryan		0-3	0-0	0-0	0	0	0	3	0	0	1	1	0	11
04	Williams, Brian		0-1	0-1	1-2	0	2	2	0	1	0	0	0	0	7
05	Dowell, Reger		0-2	0-2	2-2	0	0	0	2	2	2	1	0	0	22
20	Cobbins, Michael		2-4	0-0	0-0	2	1	3	1	4	0	1	2	0	11
	Team					4	1	5							
	Totals		20-49	3-17	14-21	11	24	35	25	57	9	11	5	3	200
3FC	6 % 1st Half:8-2334.8%6 % 1st Half:2-922.2%6 % 1st Half:5-862.5%	2nd		-26 46.2 -8 12.5 -13 69.2	% Gan	-	0-49 3-17 4-21	17	.8% .6% .7%						Deadball ebounds 1

Virginia Tech 59 • 4-1

			Total	3-Ptr											
##	Player		FG-FGA	FG-FGA	FT-FTA	Off I	Def	Tot	PF	TP	Α	ТО	Blk	Stl	Min
14	Victor Davila	f	1-5	0-0	0-0	3	2	5	5	2	1	2	0	1	18
15	Dorian Finney-Smith	f	2-8	2-4	4-8	8	6	14	2	10	1	2	0	0	38
31	Jarell Eddie	f	0-4	0-3	4-4	1	6	7	4	4	1	1	0	0	17
05	Dorenzo Hudson	g	2-13	0-4	3-4	1	2	3	1	7	1	3	0	1	35
11	Erick Green	g	6-12	1-1	5-7	0	1	1	0	18	1	2	0	1	39
01	Robert Brown		3-7	1-3	1-4	0	1	1	4	8	1	1	0	2	24
04	Cadarian Raines		1-3	0-0	1-2	4	5	9	4	3	1	0	3	1	12
21	Tyrone Garland		2-4	0-1	0-0	2	0	2	0	4	0	0	0	0	8
42	C.J. Barksdale		1-1	0-0	1-1	1	0	1	0	3	0	0	1	0	9
	Team					2	1	3							
	Totals		18-57	4-16	19-30	22	24	46	20	59	7	11	4	6	200
3FG % 1st Half: 2-9 22.2% 2nd half: 2-7 28.6% Game: 4-16 25.0% Rebo									Deadball ebounds 4						

Officials: Pat Driscoll, Tim Higgins, Mike Nance Technical fouls: OSU-None. Virginia Tech-None. Attendance:

Dick's Season Tip-Off NIT Consolation Game

Score by periods	1st	2nd	Total
OSU	23	34	57
Virginia Tech	32	27	59

Official Basketball Box Score -- Game Totals -- Final Statistics St. Bonaventure vs Virginia Tech 11/27/11 6:00 PM at Cassell Coliseum, Blacksburg, Va.

St. Bonaventure 64 • 2-2

50															
			Total	3-Ptr		Reb	oun	ds							
##	Player		FG-FGA	FG-FGA	FT-FTA	Off I	Def	Tot	PF	TP	Α	то	Blk	Stl	Min
11	Demitrius Conger	f	8-10	1-3	6-6	4	2	6	4	23	2	5	0	1	33
43	Da'Quan Cook	f	3-6	0-0	2-3	2	4	6	1	8	0	0	0	0	20
44	Andrew Nicholson	f	4-14	0-0	1-2	2	5	7	4	9	1	4	1	0	36
02	Eric Mosley	g	0-5	0-2	0-0	3	0	3	1	0	2	2	0	1	12
32	Michael Davenport	g	5-15	1-3	2-2	2	3	5	4	13	2	1	0	1	34
03	Charlon Kloof		1-2	1-2	0-0	0	1	1	3	3	3	0	0	0	28
05	Jordan Gathers		0-0	0-0	0-0	0	0	0	0	0	0	0	0	0	1
21	Youssou Ndoye		0-1	0-0	0-0	0	0	0	0	0	0	0	0	0	2
23	Chris Johnson		0-1	0-0	0-0	1	0	1	0	0	0	0	0	0	2
24	Matthew Wright		3-8	2-6	0-0	1	2	3	3	8	4	0	0	0	28
45	Jake Houseknecht		0-1	0-0	0-0	1	1	2	0	0	0	0	0	0	4
	Team					1	1	2				1			
	Totals		24-63	5-16	11-13	17	19	36	20	64	14	13	1	3	200
3FG	FG % 1st Half:8-3026.7%2nd half:16-3348.5%Game:24-6338.1%Deadball3FG % 1st Half:1-812.5%2nd half:4-850.0%Game:5-1631.3%ReboundsFT % 1st Half:4-666.7%2nd half:7-7100.0Game:11-1384.6%2,1														

Virginia Tech 73 • 5-1

			Total	3-Ptr		Reb	oun	ds							
##	Player		FG-FGA	FG-FGA	FT-FTA	Off	Def	Tot	PF	TP	Α	то	Blk	Stl	Min
14	Victor Davila	f	5-8	0-0	3-3	0	2	2	3	13	0	2	0	1	30
15	Dorian Finney-Smith	f	4-7	1-2	2-4	5	3	8	3	11	3	1	2	0	35
05	Dorenzo Hudson	g	3-10	1-3	1-2	0	3	3	2	8	1	1	0	1	35
11	Erick Green	g	5-11	2-5	7-8	0	3	3	0	19	4	2	0	2	33
31	Jarell Eddie	g	3-5	2-3	3-4	0	4	4	4	11	1	1	1	2	30
01	Robert Brown		1-2	1-1	2-2	1	1	2	1	5	4	1	1	0	14
04	Cadarian Raines		2-2	0-0	2-2	0	4	4	2	6	0	1	1	0	8
21	Tyrone Garland		0-1	0-1	0-0	0	0	0	0	0	0	0	0	0	7
42	C.J. Barksdale		0-1	0-0	0-0	0	2	2	2	0	0	0	1	0	8
	Team					0	0	0				1			
	Totals		23-47	7-15	20-25	6	22	28	17	73	13	10	6	6	200
3FC	5 % 1st Half: 10-22 45.5% 5 % 1st Half: 3-8 37.5% 7 % 1st Half: 2-2 100.0	2nc	l half: 13 l half: 4 l half: 18	-7 57.1	% Gan	ne: 2 ne: 7 ne: 2	7-15	46	.9% .7% .0%						Deadball ebounds 3

Officials: Brian Dorsey, Bernard Clinton, Jeff Clark Technical fouls: St. Bonaventure-None. Virginia Tech-None. Attendance: 8710

Score by periods	1st	2nd	Total
St. Bonaventure	21	43	64
Virginia Tech	25	48	73