



## Hokies return to Cassell Coliseum to face Bonnies

Sun., Nov. 27, 2011 • 6 p.m. Cassell Coliseum (9,847), Blacksburg, Va.



Series vs. SBU: VT, 10-5 Series Streak: VT, two Last Meeting vs. the Bonnies: VT, 76-68, OT, 12-23-10, Rochester, N.Y. Live Stats: hokiesports.com

Radio: Virginia Tech IMG Sports Network & Westwood One TV: ESPN3.com

## NOTING THE HOKIES

## **Entering Tonight's Game**

Virginia Tech is 4-1 on the season. St. Bonaventure is 2-1 on the season VT leads the all-time series, 10-5.

## The Win Over Oklahoma State

The Hokies claimed third place in the 2011 NIT Season Tip-Off with a 59-57 win over Okla. State. **Erick Green** scored 18 points in the victory.

**Dorian Finney-Smith** recorded his third double-double of the season with 10 points and 14 rebounds. **Cadarian Raines** grabbed a career-high nine rebounds in just 12 minutes of action.

## **Green Named to All-NIT team**

Erick Green was named to the NIT Season Tip-Off All-Tournament team.

#### **Interesting Side Notes**

Tech has had five different players lead them in scoring in each of the five games this season. **Dorian Finney-Smith** has led the team in rebounding all five games. No one on the Tech team had more than one assist in the win over Oklahoma State.

## **Hudson Honored by ACC**

**Dorenzo Hudson** was named the ACC Co-Player of the Week, for the week ending Nov. 20. Hudson scored an ACC-high 31 points in the win over FIU on Nov. 15.

#### **Greenberg Facts**

Seth Greenberg is 158-107 (.596) at Virginia Tech and 371-277 (.573) in his 22nd season as a collegiate head coach.

Greenberg is 103-31 (.769) as a head coach in Cassell Coliseum.

## **Rankin Nears Return**

F

F

C

G

G

Marquis Rankin, who had knee surgery on Oct. 6, is nearing return for the Hokies. Rankin has begun practicing with the team. His progress is being monitored by the Sports Medicine staff.

## Thompson Out for the Season

Redshirt senior forward, **JT Thompson**, will miss the 2011-12 season after suffering a tear to the ACL in his right knee on Nov. 2. He missed the entire 2010-11 season with the same injury to his left knee.

|    | Hokie Probables  |       |     |                 |  |
|----|--|-------|-----|-----------------|--|
| 31 | Jarell Eddie   | So.   | 6-7 | Charlotte, N.C. |  |
| 15 | 8.4 ppg, 4.2 rpg, 2.2 apg<br><b>Dorian Finney-Smih</b><br>7.4 ppg, 10.8 rpg, 3.4 apg | Fr.   | 6-8 | Portsmouth, Va. |  |
| 14 | Victor Davila  | Sr.   | 6-8 | Canovanas, P.R. |  |
| 5  | 6.4 ppg, 5.0 rpg, .583 FG%<br><b>Dorenzo Hudson</b>                                  | r-Sr. | 6-5 | Charlotte, N.C. |  |
| 11 | 15.6 ppg, 3.2 rpg, 1.8 apg<br><b>Erick Green</b><br>13.8 ppg, 2.5 rpg, 2.0 apg       | Jr.   | 6-4 | Winchester, Va. |  |

## Game 6 Arginia Tech (4-1, 0

St. Bonaventure (2

## 2011-12 Schedule & Results

(4-1, 0-0 ACC)

|                 |                                      | -,                |                      |
|-----------------|--------------------------------------|-------------------|----------------------|
| Date O<br>11/12 | <b>pponent</b><br>ETSU (ESPN3)       | w                 | 64-53                |
| 11/12           | ETSU (ESFINS)                        | vv                | 04-33                |
| NIT Sea         | son Tip-Off – Blacksburg, Va         |                   |                      |
| 11/14           |                                      | W                 | 91-46                |
| 11/15           |                                      | W                 | 78-63                |
|                 | son Tip-Off – New York, N.Y.         |                   |                      |
| 11/23           | -                                    | L                 | 58-69                |
| 11/25           |                                      | Ŵ                 | 59-57                |
|                 |                                      | ••                | 57 57                |
| 11/27           | ST. BONAVENTURE                      | 6 p.m.            | ESPN3                |
| Rig Ten         | /ACC Challenge                       |                   |                      |
| 11/30           | at Minnesota%                        | 9:15 p.m.         | ESPN2                |
|                 |                                      |                   | 5600.00              |
| 12/4            |                                      | 5:30 p.m.         | ESPNU                |
| 12/7            |                                      | 7 p.m.            |                      |
| 12/11           | NORFOLK STATE                        | 4 p.m.            | ESPN3.com            |
| 12/17           | CAMPBELL                             | 4 p.m.            |                      |
| 12/19           | NORTH FLORIDA                        | 7 p.m.            |                      |
| 12/22<br>12/31  | EASTERN MICHIGAN                     | 7 p.m.            | ESPN3.com            |
| 12/31           | at Oklahoma State<br>at Wake Forest* | 12 p.m.           | ESPN2<br>ACCN/ ESPN3 |
| 1/ 7            | FLORIDA STATE*                       | 12 p.m.<br>7 p.m. | ESPNU                |
|                 | at Boston College*                   | 7 p.m.<br>3 p.m.  | RSN/ ESPN3           |
| 1/14<br>1/19    | NORTH CAROLINA*                      | 3 p.m.<br>9 p.m.  | ESPN/2/3             |
| 1/19            | at Virginia*                         | 6 p.m.            | ESPNU                |
| 1/22            | BYU                                  | 7 p.m.            | ESPN                 |
| 1/23            | at Maryland*                         | 2:30 p.m.         | ACCN/ ESPN3          |
| 2/2             | DUKE*                                | 7 p.m.            | ESPN/2/3             |
| 2/2             | CLEMSON*                             | 4 p.m.            | RSN/ ESPN3           |
| 2/ 9            | at Miami*                            | 9 p.m.            | ESPN/2/3             |
| 2/12            | BOSTON COLLEGE*                      | 6 p.m.            | ESPNU                |
| 2/16            | at Florida State*                    | 7 p.m.            | ESPN/2/3             |
| 2/18            | GEORGIA TECH*                        | 3 p.m.            | RSN/ ESPN3           |
|                 | VIRGINIA*                            | 9 p.m.            | ESPNU                |
| 2/25            |                                      | 12 p.m.           | ACCN/ ESPN3          |
| 3/1             |                                      | 9 p.m.            | ACCN/ ESPN3          |
| 3/4             | NC STATE*                            | 6 p.m.            | ESPNU                |
| 3/8-            | ACC Tournament                       |                   | N/2/ESPNU            |
| 3/11            | (Philips Arena Atlanta Ga)           |                   | ., _, _, _,          |

- 3/11 (Philips Arena, Atlanta, Ga.)
- \* Atlantic Coast Conference Games
- # NIT Season Tip-Off, Blacksburg, Va.
- ^ NIT Season Tip-Off, New York, N.Y.
- % Big Ten/ACC Challenge, Minneapolis, Minn.
- All times are EST and are subject to change

## Television

ESPN3.com

Dave Weekley & Glenn Consor



## *Virginia Tech IMG Sports Network* Bill Roth & Mike Burnop

## Follow us on twitter @VT\_MBBall

Radio

Virginia Tech Athletics Communications Primary Contact Bill Dyer - Associate Director wdyer@vt.edu (o) - 540-231-8853 (c) - 540-998-5906 Secondary Contact Rachel Perreault - Communications Assistant rachelp5@vt.edu (o) - 540-231-2228



## Last Time Out: VT 59, OSU 57

The Hokies claimed third place in the NIT Season Tip-Off with a 59-57 win over Oklahoma State in Madison Square Garden on Friday afternoon ... **Erick Green** led the Hokies with 18 points and **Dorian Finney-Smith** had 10 points and 14 rebounds ... **Cadarian Raines** grabbed a career-high nine rebounds in just 12 minutes of action ... Tech did not score a field goal in the last 6:30 of action, but made key defensive stops and made free throws to hold on to the win.

## The Series vs. St. Bonaventure

The Hokies lead the all-time series, 10-5, including a victory on a forfeit by St. Bonaventure from 2002 ... Tech won the last meeting, 76-68, in overtime in Rochester, N.Y., last season ... Tech is 4-1 in Cassell Coliseum against the Bonnies ... Tech and SBU were fellow members of the Atlantic 10 Conference from 1996-2000 and the Hokies were 3-2 against SBU in those games.

## **Green is Good**

**Erick Green** was named to the 2011 NIT Season Tip-Off All-Tournament team ... Green scored 14 points in the loss to #5/5 Syracuse and led the Hokies with 18 points in the win over Oklahoma State.



Erick Green

## **Hudson Honored by ACC**

Virginia Tech guard **Dorenzo Hudson** has been named the Atlantic Coast Conference

Co-Player of the Week for the week ending Nov. 20, 2011 ... Hudson, a redshirt senior from Charlotte, N.C., averaged 24.5 points and 2.5 assists in wins over Monmouth and FIU ... In Tuesday's 78-63 win over FIU, he was eight-of-13 from the floor and a perfect 12-of-12 from the free



Dorenzo Hudson

throw line en route to scoring an ACC seasonhigh 31 points in a victory that advanced the Hokies to the semifinals of the NIT Season Tip-Off.

### Moving Past 100 Seth Greenberg is

103-31 as a head coach in Cassell Coliseum, good for a winning percentage of .769 ... Greenberg is 62-9 (.873) against non-conference competition in Cassell Coliseum.



Seth Greenberg

## They're Free, Aren't They

In the Virginia Tech win over FIU, Dorenzo Hudson hit all 12 of his free throw attempts ... That is a new career high for perfect free throw shooting in a game for Hudson and is the first game that a Hokie made at least 10 free throws in a game and shot 1.000 since Malcolm Delaney hit 14 of 14 from the line against Maryland on Feb. 15, 2011 ... In all, Delaney had nine career games of making at least 10 free throws in a game and shooting 1.000 ... This is the first time that Hudson has ever made all of his free throw attempts in a game and made 10-or-more free throws ... Hudson made 20-of-21 free throws in the win against Seton Hall on Jan. 2, 2010 in Cancun, Mexico, a game in which Hudson scored a career-high 41 points.

### More on Hudson's Free Throws

With his last two free throws in the win over Monmouth, his six for six performance in the loss to #5/5 Syracuse and making his first attempt in the win over Oklahoma State, **Dorenzo Hudson** made 21 consecutive free throw attempts ... He is 27 of 31 from the line so far this season, good for 87.1 percent.

## The First Freshman

**Dorian Finney-Smith** accomplished something in the win over ETSU that has not happened in Blacksburg for quite some time ... His double-double of 10 points and 16 rebounds is the first time a Hokie freshman has accomplished

that feat in their collegiate debut since Nov. 9, 2007, when Jeff Allen scored 19 points and had 10 rebounds against Elon ... Allen was the first since Dale Solomon accomplished that feat with 23 points and 11 rebounds in a win over Buffalo State in 1978 ... The last time a Virginia Tech freshman had at least 16 rebounds in any game was Ace Custis, who grabbed 16 rebounds against VMI on Dec. 9, 1993 ... Finney-Smith added his second career double-double with 14 points and 10 rebounds in the win over FIU and recorded No. 3 with 10 points and 14 rebounds in the win over Oklahoma State.

## More on DFS

**Dorian Finney-Smith** is the only player in the ACC in the top 10 in rebounding, assists and assist/turnover ratio.

### Close Games

The Hokies are 48-44 under **Seth Greenberg** in games that have been decided in overtime or by five-or-fewer points.

#### What Brown Can Do For Us Robert Brown came out

of the blocks fast for the Hokies ... In his first two collegiate games, Brown scored 12 points in the win over ETSU and 19 points to lead the Hokies in scoring in the win over Monmouth ... He is currently third on the team in scoring.



Robert Brown

#### Thompson to Miss 2011-12 Season

Senior forward JT Thompson, who missed

the entire 2010-11 season following surgery to repair a torn anterior cruciate ligament in his left knee, will miss the 2011-12 season with the same injury to his right knee ... The injury occured during practice on Nov. 2.



JT Thompson

## **Fast First Start**

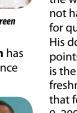
With **Erick Green** unavailable with a strained Achilles tendon, **Tyrone Garland** made his first collegiate start in the season-opening win over ETSU ... The sophomore from Philadelphia started at the point and led the Hokies with 13 points ... His 24 minutes played set a new career-high, as did his seven made free throws ... Garland followed that with an 18 point performance in the win over Monmouth ... He continued his outstanding play with a career-high five assists in the win over FIU and had 14 points in the loss to #5/5 Syracuse and 18 points in the win over Oklahoma State.

## Hudson Tops the List

**Dorenzo Hudson** scored 31 points in the win over FIU on Nov. 15 ... That marked the first time this season that an ACC player scored 30-or-more-points in a game ... It also marked the first time since Malcolm Delaney scored 33 points in the home win over Georgia Tech on Feb. 13, 2011, that a Hokie scored 30-or-more points in a game ... The 31 points is the second-highest point total for Hudson in a game ... His career-high in scoring is 41 points in an overtime win over Seton Hall in Cancun, Mexico on Jan. 2, 2010.

## We'll See You Soon

Prior to Thanksgiving of 2010, the Hokies and Cowboys had never met in basketball ... Tech defeated OSU in Anaheim last year and in Madison Square Garden on Nov. 25 ... Tech will also travel to Stillwater on New Years Eve to face the Cowboys and the two teams will meet in Blacksburg next season.





**Dorian Finney-Smith** 



## **Green Returns**

**Erick Green** strained his right achilles tendon in practice on Nov. 4 and missed the season-opening win over ETSU ... He returned to action in the win over Monmouth, scoring 11 points and leading the team with five assists in 23 minutes of action and had 12 points in 25 minutes of action in the win over FIU ... In the loss to #5/5 Syracuse, Green played a season-high 36 minutes and scored 14 points and he scored 18 points in 39 minutes in the win over Oklahoma State.

#### Raines Makes the Most of His Time Cadarian Raines was

limited to just 12 minutes of action in the win over Oklahoma State, but the sophomore post made the most of his minutes ... Raines grabbed a careerhigh nine rebounds in that time and also blocked three Cowboy shots.



Cadarian Raines

## **Hudson Back on Track**

**Dorenzo Hudson** returned to action for the Hokies in the win over ETSU ... The redshirt senior missed most of last season with a foot injury and gained a medical redshirt ... Even in a hobbled state, Hudson averaged 10.4 points per game in the 2010-111 season before being shutdown ... As a healthy junior in the 2009-10 season, Hudson earned third team All-ACC honors, while averaging 15.2 points per game ... Statistically in that season, he was the most improved player in the ACC and his 41 points in the Hokies' win against Seton Hall in Cancun was tied for the most points by an ACC player that season

... Hudson scored nine points in the season opening win over ETSU and doubled that with 18 points in the win over Monmouth ... In the win over FIU, Hudson scored a game-high 31 points and had 13 points in the loss to #5/5 Syracuse.

#### **Tech Loves the Garden**

Madison Square Garden has always been special to the Hokies ... Since **Seth Greenberg** took over as the Hokies' head coach in 2003, Tech has played nine games in "The World's Most Famous Arena" and has a 7-2 record in those games ... Tech has also won two Holiday Festivals in this building ... All in all, the Hokies are 14-5 in MSG and won two NIT post-season titles, in 1973 and 1995.

## **Another Milestone**

In Virginia Tech's win over Penn State last season, **Seth Greenberg** recorded his 350th victory as a collegiate head coach ... His record in 21 years as a head coach is 371-277 (.573).

#### Hot Shooting

In the win over Monmouth, the Hokies shot 62.5 percent from the field ... That is the highest single-game percentage for the Hokies since a 69.2 percent performance in the win over Mount St. Mary's last season ... Tech was 66.7 percent from three-point range ... That is the highest single-game percentage since shooting 66.7 percent from three-point range in the win at Wake Forest last season ... The last time the Hokies shot better than 66.7 percent from three-point territory was 68.8 percent against Wisconsin on Dec. 1, 2008 ... Tech followed that with a 51.9 percent shooting night in the win over FIU ... That marks the first time since the wins over Wake Forest and Maryland (on Jan. 15 and 20, 2011) that the Hokies have recorded back-to-back games of better than 50 percent shooting from the field.

#### Chaney Out

Virginia Tech forward Allan Chaney has been denied medical clearance to return to practice and competition by the Virginia Tech Sports Medicine Department due to continued complications from a cardiac condition ...

Since his first diagnosis, Chaney underwent a thorough and exhaustive course of evaluation and treatment ... As a result of his medical condition, the Virginia Tech medical staff has determined that in order to minimize his risk for further complications from his condition, Chaney will not be cleared to return to basketball.

#### **Rankin Nears Return**

Freshman point guard **Marquis Rankin** will miss the first few games of the season following knee surgery on Oct. 6 ... Rankin injured the knee during preseason drills ... The surgery was performed by

Marquis Rankin

team orthopaedic surgeon Dr. Marc Siegel at Lewis Gale Hospital at Montgomery in Blacksburg, Va. ... The surgery was to clean up cartilage in the knee ... He has returned to practice and is being continuously evaluated by the Virginia Tech Sports Medicine staff.

## **A Good Five Years**

In the previous five seasons, Tech is 45-35 in ACC action, tied for third best in the ACC ... Only Duke (58-22) and UNC (57-23) have better records ... Tech is tied with Maryland at 45-35.

## Since Expansion (And Beyond)

To take the previous note a step further, since the ACC expanded to include Virginia Tech and Miami in 2004 (and BC in 2005), the Hokies are fourth in most conference regular season victories ... Tech is 57-55 in that stretch ... Only Duke (83-29), North Carolina (83-29) and Maryland (60-52) have more wins in that span ... Since the start of the 2006-07 season, the Hokies have the fourth-best victory total in ACC regular season games (45-35 in that span) (as the end of the 2010-11 regular season).

## Lights, Camera, Hokies

Tech is 96-91 on television under **Seth Greenberg** ... The Hokies were 16-11 last season and are 2-1 this season ... The Hokies made a school-record 30 appearances in the 2008-09 season and made a then-school record 26 television appearances the year before ... With ESPN3.com's broadcast of the Hokies' season-opening wins over ETSU and Monmouth, Tech is 2-2 in internet streamed games ... Today's game will be shown on ESPN3.com.

## Versus the Best

Seth Greenberg entered this season with four career wins against No. 1-ranked teams and three of those have come since Virginia Tech joined the ACC in 2004 ... The three ACC wins against No. 1-ranked teams (all three opponents were ACC foes) ranks Greenberg tied for sixth among all-time ACC coaches ... The three victories are tied for third (with Florida State's Leonard Hamilton) among current ACC coaches.

### A Lot to Lose

Graduation cost the Hokies two of the most prolific players in school history, plus a two-year starter, Malcolm Delaney, Jeff Allen and Terrell Bell ... Tech lost 63.3 percent of its scoring from last season, along with 63.8 percent of its assists, 61.9 percent of its rebounds and 58.4 percent of its minutes played.

#### 500 in the Cassell

The Hokies have a 510-150 overall record in the Cassell, good for a .773 winning percentage ... Tech is 3-0 this season and was 12-4 in Cassell last season, the 50th year for the arena ... The win over Florida State on Jan. 8, 2011, was the 500th victory in the building ... The win over FSU in 2008 marked the Hokies' 600th game played in Cassell Coliseum ... Tech defeated Rhode Island, 86-63, on Nov. 20, 2002, in its 500th game in the arena ... Tech has had just one break-even home season and one losing season in Cassell Coliseum ... The 17 victories for the Hokies at home in the 2009-10 season set a new Cassell Coliseum and school record.



Allan Chaney



## Where to Find It

Many Virginia Tech men's basketball facts are available on hokiesports.com ... Below is a listing of URLs that may be helpful to the media.

## The Last Time:

http://www.hokiesports.com/lasttime.html

## Tech's all-time games against ranked opponents:

http://www.hokiesports.com/mbasketball/ rankedopp.html

### **Opponent History:**

http://www.hokiesports.com/mbasketball/ opponents.html

#### Past Schedules:

http://www.hokiesports.com/mbasketball/ pastschedules.html

### All-time overtime games:

http://www.hokiesports.com/lasttime.html go to men's basketball and toggle the "Show Only OT Games" button

The Last Time page is customizable to search a wide range of topics.

Player bio pages have career highs, multiple splits and career game-by-game stats.

## **Our Name, Please**

When referring to Virginia Tech, we ask that you please leave it at that - Virginia Tech ... Virginia Tech University is not now and never has been a name for the school ... The official name of the university is Virginia Polytechnic Institute and State University ... "VahTech", VPI, VPI&SU, VPI and SU and Va. Tech are also not recognized names and should not be used ... VT is acceptable as a shortended, agate form ... When referring to the school by its nickname, please use "Hokies" ... Your help in these matters is appreciated.

## How To Say It

| Cassell Coliseum | Castle         |
|------------------|----------------|
| Victor Davila    | DAH-vuh-luh    |
| Cadarian Raines  | suh-DARE-ee-un |
| Jarell Eddie     | ju-RELL        |
| Rob Ehsan        | E-san          |
| Joey van Zegeren | van ZEG-grin   |

## Virginia Tech Athletics Communications

## **ON THE INTERNET**

## www.hokiesports.com

The official Web site of Virginia Tech athletics provides media and fans with schedules, results, rosters, bios, statistics, general releases and game notes on the Hokies.

The Gameday section has live stats, radio and television coverage information and other pertinent information. This section is for home games only.



#### hokiesports.com

A media-only Web site is designed to make the media's job easier. Here you will find highresolution, color mug shots of every Hokie basketball player and coach available to download. Please contact the Athletics Communications Office for access to this media-only site.

#### Twitter

Follow the Hokies on Twitter @VT\_MBBall.

#### www.theacc.com

Updated standings, results, schedules, statistics and notes are posted each week during the season.

## **Attendance Figures**

Virginia Tech, like other ACC schools, announces total tickets distributed at each home game ... That number includes season tickets, individual game tickets and student tickets.

## **Tech Talk Live**

Tech Talk LIVE!, Presented by Geico is broadcast every Monday night at Bull & Bones Brewhaus and Grill at the First and Main complex in Blacksburg.

The radio program airs from 7-8 p.m. ET each Monday night in front of a live audience, and can be heard on Virginia Tech IMG Sports Network radio affiliates throughout the region and on-line through Hokies All-Access.

Coach Greenberg appears on the program each Monday. Fans can submit a question or comment via hokiesports.com

## **On This Date**

Virginia Tech is 5-3 all-time in games played on Nov. 27 ... Tech lost to Temple, 61-50, in the Palestra in 2009 ... Tech is 4-1 at home on this date ... Tech is 36-37 all-time on Sundays.

## WHO TO CONTACT

## **Request for Interviews**

## Men's Basketball ACO

Bill Dyer (540) 231-8852 - office (540) 552-8461 - home (540) 998-5906 - cell wdyer@vt.edu

## Secondary Contact

**Rachel Perreault** (540) 231-2228 - office (603) 767-6492 - cell rachelp5@vt.edu

## **Requests for Photos**

**Director of Photography** Dave Knachel (540) 231-1838 dknachel@vt.edu



## **Bill Dyer** Associate Director of

Athletics Communications

## A New Way To Watch

Several Virginia Tech basketball games will be available via internet streaming, free of charge ... Here is a list of the games that will be shown on ESPN3.com and theACC.com.

#### ESPN3.com

| Nov. 12 | vs. ETSU             |
|---------|----------------------|
| Nov. 14 | vs. Monmouth         |
| Nov. 27 | vs. St. Bonaventure  |
| Dec. 11 | vs. Norfolk State    |
| Dec. 22 | vs. Eastern Michigan |
| Jan. 25 | vs. BYU              |
|         |                      |

#### theACC.com/ESPN3.com

Dec. 19

vs. North Florida

\*- All games shown over the air on ESPN, ESPN2, RSN and the ACC network will also be shown on ESPN3.com

## JusT a Name

When referring to Virginia Tech forward, JT Thompson, please do not place periods after the initials ... Please list him as "JT", not "J.T." ... Thank you for your consideration in this matter.



## **ACC Preseason Poll**

Here was the ACC preseason media poll, as compiled by the Atlantic Coast Sports Media Association (first place votes in parenthesis).

| 1  | North Carolina (57) | 706 |
|----|---------------------|-----|
| 2  | Duke (2)            | 649 |
| 3  | Florida State       | 560 |
| 4  | Virginia            | 463 |
| 5  | Miami               | 455 |
| 6  | Virginia Tech       | 411 |
| 7  | Clemson             | 403 |
| 8  | NC State            | 316 |
| 9  | Maryland            | 264 |
| 10 | Georgia Tech        | 176 |
| 11 | Wake Forest         | 109 |
| 12 | Boston College      |     |

### **An Experienced Group**

Entering this season, the Hokies had a combined 188 career starts among players on the roster ... That is third-best in the ACC, trailing only Virginia (255) and Miami (249).

### The Hokies vs. No. 1

With the win over #1 Duke last season, Virginia Tech is now 4-7 all-time against the No. 1-ranked team in the AP poll ... Tech is 3-3 in such games since joining the ACC and is 3-1 against top-ranked teams at home and in Cassell Coliseum ... The Hokies have won their last two home game against a No. 1 team ... Tech is 1-1 all-time against Duke when the Blue Devils are No. 1.

#### **New Faces**

There are a few new faces gracing the Virginia Tech men's basketball program this season ... Freshmen **C.J. Barksdale**, **Robert Brown**, **Dorian Finnney-Smith**, **Marquis Rankin** and **Joey van Zegeren** have joined the team, along with walk-on **Joey Racer** ... **James Johnson** has been promoted to associate head coach and **Rob Ehsan** has joined the staff as an assistant coach ... **Jeff Wulbrun** joins the staff as Director of Men's Basketball Operations and **John Janovsky** is the new Video Coordinator.

## **Coming Next Year**

On Nov. 9, the Hokies announced the signing of two players to National Letters of Intent ... **Montrezi Harreli**, a 6-7 forward from Tarboro, N.C., and **Marshall Wood**, a 6-7 forward from Rustburg, Va., will join the program in the fall of 2012 ... Harrell is playing this season at Hargrave Military Academy in Chatham, Va., and Wood is playing at Rustburg H.S. near Lynchburg, Va.

## What is a Hokie?

That's the most frequently asked question regarding Virginia Tech athletics ... The answer leads all the way back to 1896 when Virginia Agricultural and Mechanical College changed its name to Virginia Polytechnic Institute ... With the change came the necessity for writing a new cheer and a contest for such a purpose was held by the student body ... Senior O.M. Stull won first prize for his "Old Hokie" yell which still is used today ... Later, when asked if "Hokie" had any special meaning, Stull explained the words he used had no hidden or symbolic meaning, but had been thought up in an effort to get attention ... Hokie soon became a nickname for all Tech teams and for those people loyal to Tech athletics.

## In the Cassell Under Seth

Seth Greenberg is 102-31 all-time coaching in Cassell Coliseum ... Here is a year-by-year breakdown.

|         | Regular | Post | Overall |
|---------|---------|------|---------|
| 2003-04 | 11-4    | 0-0  | 11-4    |
| 2004-05 | 12-3    | 1-0  | 13-3    |
| 2005-06 | 10-7    | 0-0  | 10-7    |
| 2006-07 | 13-2    | 0-0  | 13-2    |
| 2007-08 | 12-2    | 2-1  | 14-3    |
| 2008-09 | 9-5     | 1-1  | 10-6    |
| 2009-10 | 15-1    | 2-1  | 17-2    |
| 2010-11 | 11-3    | 1-1  | 12-4    |
| 2011-12 | 3-0     |      | 3-0     |
| Totals  | 95-27   | 7-4  | 103-31  |

## **VT vs. The Conferences**

| ACC REGULAR SEASON                    | 0-0 |
|---------------------------------------|-----|
| Atlantic Sun (Campbell, ETSU, UNF)    | 1-0 |
| Atlantic 10 (St. Bonaventure, URI)    | 0-0 |
| Big 12 (Kansas State, Oklahoma State) | 1-0 |
| BIG EAST (Syracuse)                   | 0-1 |
| Big Ten (Minnesota)                   | 0-0 |
| MAC (Eastern Michigan)                | 0-0 |
| MEAC (Norfolk State)                  | 0-0 |
| Northeast (Monmouth)                  | 1-0 |
| Sun Belt (FIU)                        | 1-0 |
| West Coast (BYU)                      | 0-0 |
| Total                                 | 4-1 |
|                                       |     |

#### The Hokies Under Seth Greenberg

| VT autrobaunds annanant             | 100.22 |
|-------------------------------------|--------|
| VT outrebounds opponent             |        |
| Opponent outrebounds VT             |        |
| Rebounds are equal                  |        |
| VT leads at the half                |        |
| VT trails at the half               |        |
| Game is tied at the half            |        |
| VT shoots 50% or better             |        |
| VT outshoots opponent               |        |
| Opponent outshoots VT               |        |
| VT holds opp. under 40%             |        |
| VT scores 100+ points               |        |
| VT scores 90-99 points              | 15- 1  |
| VT scores 80-89 points              |        |
| VT scores 70-79 points              | 64-23  |
| VT scores 60-69 points              | 39-45  |
| VT scores less than 60 points       | 13-35  |
| Opponent scores 100+ points         | 1- 2   |
| Opponent scores 90-99 points        | 1- 2   |
| Opponent scores 80-89 points        |        |
| Opponent scores 70-79 points        | 19-41  |
| Opponent scores 60-69 points        | 50-27  |
| Opp. scores less than 60 points     |        |
| VT in games 5-or-fewer points or OT |        |
| VT at home                          |        |
| VT on the road                      |        |
| VT at a neutral site                |        |
| Overtime games                      |        |
| VT against conference foes          |        |
| VT on television                    |        |
| VT vs. ranked teams (AP only)       |        |
| VT as a ranked team (AP only)       |        |
| vi as a failteu teann (Ar Only)     |        |

## **Career Double-Doubles**

## 2007-08 Season

JT Thompson (1) at Boston College (14 pts.\*/12 rebs.\*)

#### 2008-09 Season

No active players

## 2009-10 Season

Victor Davila (1) vs. VMI (13 pts./10 rebs.)

#### 2010-11 Season

No active players

#### 2011-12 Season

Dorian Finney-Smith (3)

vs. ETSU (10 pts.\*/16 rebs.\*) vs. FIU (14 pts.\*/10 rebs.) vs. Oklahoma State (10 pts./14 rebs.)

\* - career highs at the time

## 2011-12 Starters

| Green, Hudson, Finney-Smith, Eddie, Davila      | 1 |
|---|---|
| Garland, Hudson, Finney-Smith, Eddie, Davila1-0 | 0 |



## **Compare & Contrast**

| νт    | ••••••••••••••••••••••••••••••••••••••• | SBU   |
|-------|---|-------|
| 70.0  | Points                                  | 69.0  |
| 57.6  | Points Allowed                          | 61.0  |
| 45.3% | FG%                                     | 48.4% |
| 35.9% | FG% Defense                             | 41.8% |
| 39.1% | 3FG%                                    |       |
| 20.7% | 3FG% Defense                            | 37.7% |
| 68.3% | FT%                                     | 70.4% |
| 38.0  | Rebounds                                |       |
| +4.0  | Rebound Margin                          | +3.3  |
| 15.0  | Assists                                 | 14.0  |
| 14.4  | Turnovers                               | 16.3  |
| 5.8   | Blocks                                  | 6.0   |
| 5.4   | Steals                                  | 5.7   |
|       |   |       |

## **Points for Pondering**

- Led VT in Scoring: Garland (1), Brown (1), Hudson (1), Eddie (1), Green (1)
- Double Figure Scoring Games: Green (4), Hudson (3), Finney-Smith (3), Eddie (2),
- Garland (2), Brown (2), Davila (1)
- 40-point Games: none
- 30-39-point Games: Hudson (1)
- 20-29-point Games: none
- Led VT in Rebounding: Finney-Smith (5)
- Double Figure Rebounding Games: Finney-Smith (3)
- Led VT in Assists: Finney-Smith (3), Green (2), Eddie (2), Garland (1), Davila (1), Hudson (1), Brown (1), Raines (1)

Double Figure Assist Games: none

Double-Doubles: Finney-Smith (3) Most Points in a Half: 49 (2nd vs. Monmouth)

Fewest Points in a Half: 24 (1st vs. ETSU) Most Points Allowed in a Half: 42 (2nd vs. Syracuse)

- Fewest Points Allowed in a Half: 21 (1st vs. ETSU)
- Largest Lead: 49 pts. (89-40 vs. Monmouth)
- Largest Deficit: 14 pts. (53-67 vs. Syracuse) Largest Margin of Victory: 45 pts. (91-46 vs.
- Monmouth)
- Largest Margin of Defeat: 11 pts. (69-58 vs. Syracuse)

Largest Deficit Overcome in a Victory: 8 pts. (0-8 vs. Oklahoma State)

- Largest Lead Lost in a Loss: 7 pts. (20-13 vs. Syracuse)
- Largest Halftime Lead: 18 pts. (42-24 vs. Monmouth)
- Largest Halftime Deficit: n/a

Average Margin of Victory: 18.3 ppv Average Margin of Defeat: 11.0 ppd Average Margin: +12.4 ppg

## **TOP INDIVIDUAL PERFORMANCES**

### **VIRGINIA TECH**

## Points

- Dorenzo Hudson vs. FIU 31 19
- Robert Brown vs. Monmouth Tyrone Garland vs. Monmouth 18
- 18 Dorenzo Hudson vs. Monmouth
- 18 Erick Green vs. Oklahoma State
- 17 Jarell Eddie vs. Syracuse
- 14 Dorian Finney-Smith vs. FIU
- Erick Green vs. Syracuse 14
- 13 Tyrone Garland vs. ETSU
- Jarell Eddie vs. Monmouth 13
- Dorenzo Hudson vs. Syracuse 13
- 12 Robert Brown vs. ETSU
- 12 Frick Green vs. FIU
- Erick Green vs. Monmouth 11
- 11
- Victor Davila vs. FIU Dorian Finney-Smith vs. ETSU 10
- 10
- Dorian Finney-Smith vs. Oklahoma State

### Rebounds

- Dorian Finney-Smith vs. ETSU 16
- Dorian Finney-Smith vs. Oklahoma State 14
- 10 Dorian Finney-Smith vs. FIU
- Cadarian Raines vs. Oklahoma State 9

#### Assists

- 5 Dorian Finney-Smith vs. ETSU
- Erick Green vs. Monmouth 5
- 5 Dorian Finney-Smith vs. FIU
- 5 Tyrone Garland vs. FIU 5
- Jarell Eddie vs. Syracuse 3 seven times

### Steals

- Cadarian Raines vs. ETSU 3
- 3 Erick Green vs. Syracuse
- 2 five times

#### Blocks

- Dorian Finney-Smith vs. ETSU 4
- 3 Victor Davila vs. FIU
- 3 Cadarian Raines vs. Oklahoma State
- Victor Davila vs. ETSU 2
- Victor Davila vs. Monmouth 2
- Cadarian Raines vs. Monmouth 2
- 2 Jarell Eddie vs. Syracuse

## **Family Tradition**

Two Hokie players didn't need any introduction when they arrived on campus five years ago ... JT Thompson was joined on the Tech team in December 2007 by his cousin, Dorenzo Hudson.

| Virginia Tech Streaks |        |        |        |         |  |
|-----------------------|--------|--------|--------|---------|--|
|                       | Total  | Home   | Road   | Neutral |  |
| Overall               | Won 1  | Won 3  | Lost 1 | Won 1   |  |
| ACC*                  | Lost 2 | Lost 1 | Lost 1 |         |  |
| Non-Conference        | Won 1  | Won 3  | Won 1  | Won 1   |  |

\* - regular season games only

Longest winning streak this season Longest losing streak this season

#### 3, 11-12 thru 11-23 1, 11-23

#### 20 Kris Joseph, Syracuse

**OPPONENTS** 

Points

- 19 Markel Brown, Oklahoma State 18
- Brandon Triche, Syracuse
- 15 Jeremy Allen, FIU
- 13 Adam Sollazzo, ETSU 13 Phil Taylor, FIU
- 13 Jean=Paul Olukemi, Oklahoma State
- Ed Waite, Monmouth 12
- 12 C.J. Fair, Syracuse
- Dominique Ferguson, FIU 11
- Tola Akomolafe, FIU 11
- 11 **Dion Waiters, Syracuse**
- 11 Keiton Page, Oklahoma State
- 10 Isiah Brown, ETSU
- 10 Sheldon Cooley, ETSU

#### Rebounds

- Ed Waite, Monmouth 11
- 10 Kris Joseph, Syracuse
- 10 C.J. Fair, Syracuse
- 10 Markel Brown, Oklahoma State

Scoop Jardine, Syracuse

Dion Waiters, Syracuse

Sheldon Cooley, ETSU

Kris Joseph, Syracuse

Dion Waiters, Syracuse

Dominique Ferguson, FIU

Philip Jurick, Oklahoma State

Michael Cobbins, Oklahoma State

**Rebounds** 

Since the Hokies joined the ACC in 2004,

a Tech player has grabbed 15-or-more rebounds in a game seven times ... Here are

21 Jeff Allen vs. Longwood (12-14-08)

18 Coleman Collins vs. Duke (2-17-05) 17 Jeff Allen vs. Seton Hall (1-2-10)

16 Jamon Gordon at Clemson (3-1-06) Jeff Allen at ODU (12-16-07)

Dorian Finney-Smith (11-12-11)

those seven instances.

19 Jeff Allen at BC (2-5-11)

Fab Melo, Syracuse

DeJuan Wrigt, FIU

Assists

4

4

3

3

3

3

5

2

2

2

Steals

**Blocks** 

- Brandon Triche, Syracuse 6
- Adam Sollazzo, ETSU 4 Phil Taylor, FIU



#### We Challenge You

On Nov. 30, the Hokies will travel to Minneapolis to face the University of Minnesota in the 2011 Dick's Sporting Goods Big Ten/ACC Challenge ... This will be the Hokies' first-ever meeting with the Golden Gophers ... Tech is 2-4 all-time in the Challenge and is 1-2 in road Challenge games

... The ACC has won 10 of the 12 Challenges to date and 72 of the 119 overall games in the event (.605) ... The Big Ten has won the last two events, 6-5 ... This season, with the addition of Nebraska to the Big 10, all 12 teams in the ACC will compete in the event ... Virginia Tech has competed in all six seasons since joining the ACC.

#### Win 10

With Virginia Tech's win over Maryland on Feb. 15, 2011, it marked the eighth straight season that the Hokies have won at least 10 home games.

### **Johnston Joins Hokies**

Virginia Tech has added walk-on guard Will Johnston to the active roster ... Johnston, a 6-3 freshman guard, has been practicing with the tem for the past week.

### Ty is Honored

Tyrone Garland was named to the 2011 All-ACC Academic team for men's basketball ... The guard from Philadelphia was one of 13 players on the team.

## **Hokies in Overtime**

The Hokies are now 56-42 all-time in overtime games ... Virginia Tech was 1-2 last season in overtime games ... Tech is 25-20 in road overtime games, 25-9 in home overtime games and 6-13 on neutral courts ... Tech is 14-7 in all overtime games under Seth Greenberg and 10-2 in ACC overtime games ... The last time the Hokies lost a true road overtime game was Feb. 11, 2006, when Tech fell to Virginia, 81-77, in University Hall ... Tech is 5-8 in double overtime games and 1-2 in triple overtime games.

#### **Hostile Crowds**

The announced crowd of 12,528 at Kansas State last season was the largest crowd to witness a Virginia Tech non-conference away or neutral site game since Dec. 21, 2006, when the Hokies defeated Seton Hall, 80-61, in Madison Square Garden in front of 19,528 ... The last time the Hokies played in front of a larger crowd on a non-conference opponent's home court was Nov. 28, 2005, when the Hokies fell to Ohio State in the Shottenstein Center in front of an announced crowd of 13,218.

### Hokies Pass 1,300

Virginia Tech is now 1332-1092 all-time in collegiate basketball, good for a .549 winning percentage ... This is the Hokies' 103rd season of men's basketball.

### One to Go

With the win at Campbell last season, Seth Greenberg recorded his 110th career victory at Virginia Tech and passed Chuck Noe into second place in career coaching wins ... He currently has 158 career victories at Virginia Tech ... Charlie Moir is tops on the list with 213 victories.

## **Hokies vs. Ranked Teams**

With the loss to #5/5 Syracuse in the semifinals of the NIT Season Tipp-Off, the Hokies are 11-32 against nationally ranked teams since joining the ACC for the 2004-05 season and 12-36 against nationally ranked teams under Seth Greenberg ... Tech is 28-140 all-time against teams ranked in the AP poll ... These numbers are only for teams ranked in the AP poll.

## We Like Threes

The Hokies have hit at least one threepointer in every game since joining the ACC in the 2004-05 season ... The last time that the Hokies did not record a three-point field goal in a game was at Providence on Feb. 1, 2003 ... Tech has now hit a three in 275 consecutive games ... Since the three-point arc was added to college basketball for the 1986-87 season, the Hokies have hit at least one three in all but three games ... Tech has had nine games with only one three-pointer under Seth Greenberg ... Tech's longest streak of made three-pointers in a game is 277 consecutive games, from 1986-1995.

### The State We're In

Virginia Tech is 418-304 (.579) all-time against schools from Virginia ... Tech was 1-2 against state schools last season ... The Hokies have played 13 schools from the state ... The only state Division I schools that Tech has not played are Norfolk State and Hampton ... The Hokies will play Norfolk State on Dec. 11 in Cassell Coliseum... Tech holds winning records against 10 of the schools and even records against two others ... Tech is 23-14 against schools from Virginia under Seth Greenberg.

## **Hokies in ACC Stats**

| INDIVIDUALS           |       |     | ТЕАМ                   |          |     |
|-----------------------|-------|-----|------------------------|----------|-----|
|                       | All   | ACC |                        | All      | ACC |
| Scoring               |       |     | Scoring Offense        | 6th      |     |
| Dorenzo Hudson        | 8th   |     | Scoring Defense        | 5th      |     |
| Erick Green           | 15th  |     | Scoring Margin         | 4th      |     |
| Rebounding            |       |     | Free Throw Percentages | 7th      |     |
| Dorian Finney-Smith   | 1st   |     | Field Goal Percentages | 9th      |     |
| Assists               |       |     | Field Goal % Defense   | 4th      |     |
| Dorian Finney-Smith   | 6th   |     | 3-pt. FG Percentage    | 3rd      |     |
| Free Throw Percentage |       |     | 3-pt. FG% Defense      | 2nd      |     |
| Dorenzo Hudson        | 6th   |     | Rebounding Offense     | 5th      |     |
| 3-Point Percentage    |       |     | Rebounding Defense     | 6th      |     |
| Erick Green           | 1st   |     | Rebounding Margin      | 7th      |     |
| 3-Point Made          | 150   |     | Blocked Shots          | T 4th    |     |
| Erick Green           | 6th   |     | Assists                | 3rd      |     |
| Blocked Shots         | ouri  |     | Steals                 | 9th      |     |
| Victor Davila         | T 7th |     | Turnover Margin        | 10th     |     |
|                       | 170   |     | Assist/TO Ratio        | 5th      |     |
| Assist/Turnover Ratio | 0.1   |     | Offensive Rebounds     | 8th      |     |
| Dorian Finney-Smith   | 8th   |     | Defensive Rebounds     | 4th      |     |
| Offensive Rebounds    |       |     | Offensive Rebound %    | 9th      |     |
| Dorian Finney-Smith   | 2nd   |     | Defensive Rebound %    | 5th      |     |
| Defensive Rebounds    |       |     | 3-pt. FG Made          | T 3rd    |     |
| Dorian Finney-Smith   | 4th   |     |                        |          |     |
| Minutes Played        |       |     | as of 1                | 11-26-11 |     |
| Dorenzo Hudson        | 4th   |     | 03 01 1                | 1 20 11  |     |



Success is not a given. Only through hard-work and dedication, will success come. In his eighth season at Virginia Tech, Seth Greenberg has set the Hokies onto a course of winning and competing at the highest level.

Since joining the Hokies, Greenberg has established himself as not only a builder of programs, but as a coach who has an eye on the ultimate goal.

Greenberg has a career record of 371-277, now in his 22nd season as a collegiate head coach and a 158-107 record in his ninth season at Virginia Tech. Since coming to Blacksburg, Greenberg's Hokies have three wins over No. 1 ranked teams, including, most recently, a 64-60 vicory over top-ranked Duke on Feb. 26, 2011 in Cassell Coliseum.

In the 2006-07 season, the Hokies engineered a historic sweep over North Carolina, including a 94-88 win over the Tar Heels in Cassell Coliseum when UNC was the top-ranked team in the country. Couple that victory against North Carolina with a 69-67 overtime win at No. 5 Duke the week before, the Hokies spent time atop the ACC standings for the first time ever. During the 2008-09 season, the win at No. 1 Wake Forest and an 80-77 win at No. 12 Clemson were added to the list. This past season, home wins over a pair of No. 23 teams, Miami and Wake Forest, continued the run of top 25 victories.

With Greenberg's win at Campbell on Nov. 23, 2009, he passed Chuck Noe into second place on the all-time wins list at Virginia Tech with 110 victories. Only Charlie Moir, with 213 victories, has more wins at Tech than Greenberg.

Head Coach Seth Greenberg

In his time at Virginia Tech, Greenberg is 3-3 against top-ranked teams, with all three losses coming on final possessions. Tech has made five consecutive post-season appearances and six in Greenberg's eight years in Blacksburg.

The Hokies moved into the new \$21 million practice facility in August 2009. This building brings Virginia Tech basketball the "WOW Factor!" that it needs to compete among the elite in college basketball and is the culmination of a vision that Greenberg has for the university and its basketball program.

In the past few years, Greenberg has received two awards that not only speak to his success on the court, but his works off the court as well. In September 2009, Greenberg was presented with the inaugural Al LoBalbo Award by his alma mater, Fairleigh Dickinson University. And in April, Greenberg was inducted into The National Jewish Sports Hall of Fame and Museum.

On March 11, 2008, Greenberg added another honor, as he was named the Atlantic Coast Conference's 2008 Coach of the Year. This marked the second time in four years that Greenberg earned the honor.

In the 2006-07 season, the Hokies defeated four nationally ranked teams and had a 3-0 record against teams ranked in the top-five. And as the 2010-11 season unfolds, Greenberg has the Hokies poised for even loftier achievements.

On April 3, 2003, the Hokies introduced Greenberg as their 27th head coach. A proven program builder, an admired and innovative tactician and an experienced recruiter, Greenberg took over the reigns of a Tech program that has made tremendous strides in his first six seasons in Blacksburg.

Greenberg earned his first major honor at Virginia Tech in 2005, being named the ACC Coach of the Year by the Atlantic Coast Sports Media Association. He was the fourth Hokie honored by the group for the team's play during the Hokies' inaugural ACC season. The Richmond Times-Dispatch named Greenberg the Coach of the Year in the Commonwealth of Virginia.

The aggressive, up-tempo style that Greenberg installed in his first season with the Hokies has seen dividends and has brought a renewed sense of excitement to Cassell Coliseum, as well as to the "Hokie Nation." Perhaps the biggest influences seen in the program have been the work ethic and attention to details that Greenberg and his staff have instilled. And when speaking of hard work, the principle begins at the top, with Greenberg himself. Long hours of watching film, instructing players and developing the program, along with tirelessly working to promote the program and university while being involved in the community, have made Greenberg a popular face on the Blacksburg campus and in the "Hokie Nation."

Greenberg came to Virginia Tech from the University of South Florida, where he served as head coach for seven seasons. At USF, Greenberg had a record of 108-100. Prior to USF, Greenberg was the head coach at Long Beach State University, where his overall record was 105-70.

During his time at Long Beach State and USF, Greenberg's teams posted impressive records against major conference opponents. During his Long Beach State tenure there were wins over four nationally-ranked teams, including a 64-49 victory against then-No. 1 Kansas at Allen Fieldhouse in 1992-93. At South Florida, his teams were 2-0 against Ohio State, had two wins over Texas and won at Pittsburgh during the Panthers' run to the Sweet 16 in the 2001-02 season. The Bulls defeated eventual Final Four team Wisconsin in the 1999-2000 season.

A 1978 graduate of Fairleigh Dickinson, Greenberg was a four-year letter winner under head coach Al LoBalbo. His father, the late Ralph Greenberg, played at Long Island University under coaching legend Clair Bee, one of college basketball's all-time winningest coaches.

Greenberg began his coaching career as an assistant at Columbia in 1978. He moved to Pittsburgh two years later, where he made two trips to the NCAA Tournament in three years with the Panthers. He spent the 1983-84 season at Virginia, helping the Cavs reach the Final

THER




Four before moving on to Miami as an assistant under future Virginia Tech head coach Bill Foster. At Miami, he helped revive a program that had been dormant for a number of years.

Greenberg first went to Long Beach State as associate head coach under Joe Harrington. Greenberg replaced him three years later when Harrington accepted the head coaching position at Colorado. In his six seasons at LBSU, Greenberg led the 49ers to two NCAA Tournament appearances and one NIT appearance. He led LBSU to two Big West Conference championships and one Big West regular-season title. While Greenberg was at LBSU, the 49ers defeated four nationally ranked teams. Greenberg also tutored future NBA players Bryon Russell, Lucious Harris and Juaquin Hawkins.

In the summer of 2004, Greenberg received a lofty honor when he was inducted into the Five Star Basketball Camp's Hall of Fame. The honor, shared by some of the greatest coaches like Rick Pitino and Hubie Brown, was bestowed for the many years that Greenberg has been a part of the nation's top summer basketball camp as an instructor and guest speaker.

Greenberg has always been involved in charitable organizations and causes. In September of 2009, he was the winning head coach in the inaugural "Chairmen of the Boards" 3-on-3 charity basketball tournament to benefit Tuesday's Children in New York City. This group is the premiere non-profit organization serving the needs of the 9/11 community, providing a wide-range of programming from mentoring, to advocacy for children, to next-step life skills and leadership training for 9/11 families and rescue and recovery workers.

When confronted by the destruction of Hurricane Katrina, Greenberg knew he had to get involved. He served as the chairman of the organizing committee of AllCoachesCare.com, a major on-line sports auction that raised money for Habitat for Humanity and its efforts in helping to rebuild the Gulf Coast area. Working tirelessly, Greenberg helped the group acquire goods and services for the auction and also spent countless hours



Virginia Tech head basketball coach Seth Greenberg, with daughters, Ella, Jacqueline, wife, Karen and daugther, Paige.

speaking on television and radio and to media members getting the word out about the auction.

This past season, Greenberg took on a leadership role with "Shots from the Heart," an event that helped the American Heart Association raise money to fight heart disease. The event featured selected head coaches and assistant coaches in a bracketed free throw shooting contest.

Greenberg and his wife, Karen, are the parents of three daughters: Paige, 22, Ella, 19, and Jacqueline, 16. Paige graduated from Virginia Tech in May 2010 and Ella will be a junior cheerleader for the Hokies in the fall of 2011. Greenberg is active in a number of organizations and causes, including the Great American Teach-in, the American Heart Association, Coaches vs. Cancer and the Boys and Girls Club.

## The Greenberg File

**COACHING EXPERIENCE** 

Head Coach, Virginia Tech, 2003-present 158-107 record (.593) Head Coach, University of South Florida, 1996-2003 108-100 record (.519) Head Coach, Long Beach State University, 1990-96 105-70 record (.600) 371-277 overall head coaching record (.572) Associate Head Coach, Long Beach State University, 1987-90 Assistant Coach, University of Miami, 1984-87 Assistant Coach, University of Virginia, 1983-84 Assistant Coach, University of Pittsburgh, 1980-83 Assistant Coach, Columbia University, 1978-80

#### **POSTSEASON APPEARANCES**

NIT — 1992, 2000, 2002, 2005, 2008, 2009, 2010, 2011 (Head Coach) 1988, 1990 (Assistant Coach) NCAA — 1993, 1995, 2007 (Head Coach) 1981, 1982, 1984 Final Four (Assistant Coach)

#### PERSONAL

Born - April 18, 1956, Plainview, N.Y. High School - John F. Kennedy, 1974 College - Fairleigh Dickinson University 1978 Family - Wife: Karen - Daughters: Paige (22), Ella (19) and Jacqueline (16)

> EDUCATION B.A., Broadcast Journalism, Fairleigh Dickinson University, 1978

Virginia Tech vs. SBU Game Notes • Page 10



Tech scored 100 points and won: 103-94, OT vs. Seton Hall, 1-2-10 Tech scored 100 points and lost: 100-104 2OT vs. Maryland, 2-27-10 Tech played in overtime: 76-79, OT vs. Wichita State (NIT), 3-20-11 Tech played in consecutive overtime games: 75-74 at Clemson, 2-8-06 & 77-81 at Virginia, 2-11-06 Tech played 2 OT: 100-104 2OT vs. Maryland, 2-27-10 Tech played 3 OT: 86-90 at WVU, 2-2-83 Tech scored 100+ points: 102-77, vs. Georgia Tech, 2-13-11 Tech scored 90-99 points: 91-46, vs. Monmouth, 11-14-11 Tech scored 80-89 points: 88-57, vs. Mississippi State, 12-18-10 Tech scored 70-79 points: 78-63 vs. FIU, 11-15-11 Tech scored 60-69 points: 64-53 vs. ETSU, 11-12-11 Tech scored 50-59 points: 59-57 vs. Oklahoma State, 11-25-11 Tech scored 40-49 points: 44-69 at Duke, 1-4-08 Tech scored 30-39 points: 33-43 at East Carolina, 1966-67 season Tech scored 20-29 points: 27-40 at McGuire Gen., 1945-46 season Tech scored 10-19 points: 16-45 at Virginia, 1938-1939 season Tech scored less than 10 points: 7-31 at W&L, 1922-1923 season Tech allowed 100+ points: 100-104 2OT vs. Maryland, 2-27-10 Tech allowed 90-99 points: 103-94, OT vs. Seton Hall, 1-2-10 Tech allowed 80-89 points: 91-83, vs. Maryland, 2-15-11 Tech allowed 70-79 points: 76-79, OT vs. Wichita State (NIT), 3-20-11 Tech allowed 60-69 points: 58-69 vs. Syracuse, 11-25-11 Tech allowed 50-59 points: 59-57 vs. Oklahoma State, 11-25-11 Tech allowed 40-49 points: 91-46, vs. Monmouth, 11-14-11 Tech allowed 30-39 points: 99-34, vs. Mount St. Mary's, 1-2-11 Tech allowed 20-29 points: 31-25 vs. Richmond, 2-1-46 Tech allowed 10-19 points: 60-19 vs. Lynchburg College, 1-9-46 Tech allowed less than 10 points: 28-9 vs. Hampden-Sydney, 1-17-23 Largest margin of victory: 83 points vs. Randolph Macon Academy, 87-4, 1-10-11 Largest margin of victory in an ACC game: 29 points vs. Wake Forest, 94-65, 1-15-11 Two Tech players recorded double-doubles in a game: Jeff Allen (18 pts./15 rebs.) and Victor Davila (12 pts./10 rebs.) vs. Duke, 2-26-11 Two Tech players recorded double-doubles in consecutive games: vs. UNC, ACC Tournament, 3-13-09 and vs. Duguesne, NIT, 3-18-09 Tech player had five or more steals: Manny Atkins (5) vs. Mount St. Mary's, 1-2-11 Tech player had 10 or more assists in a game: Malcolm Delaney (10) vs. Baylor, NIT, 3-21-09 Tech player had 20 or more rebounds in a game: Jeff Allen (21) vs. Longwood, 12-14-08 Two Tech players had double figures in rebounds: Victor Davila (10 rebounds) and Jeff Allen (15 rebounds) vs. Duke, 2-26-11 Two Tech players had five or more assists: Dorian Finney-Smith (5) & Tyrone Garland (5) vs. FIU, 11-15-11 Two Tech players scored 20 or more points: Malcolm Delaney (33 points) & Jeff Allen (25 points) vs. Georgia Tech, 2-13-11 Tech player scored 30-39 points in a game: 31, Dorenzo Hudson vs. FIU, 11-15-11 Tech player scored 40-49 points in a game: 41, Dorenzo Hudson vs. Seton Hall, 1-2-10 Tech player scored 50+ points in a game: 51, Bimbo Coles vs. Southern Miss., 2-6-88 Tech defeated a ranked opponent on the road: 80-77 at #12/13 Clemson, 2-25-09 Tech defeated a ranked opponent at home: 64-60 vs. #1 Duke, 2-26-11 Tech player had consecutive double-doubles: Jeff Allen, 2-15-11 & 2-19-11 Tech player had six consecutive double-doubles: Jeff Allen, 1-30-11, 2-2-11, 2-5-11, 2-13-11, 2-15-11 & 2-19-11 Tech player had seven consecutive double-doubles: Jeff Allen, 1-25-11, 1-30-11, 2-2-11, 2-5-11, 2-13-11, 2-15-11 & 2-19-11 Tech held opponent without a double-figure scorer: 65-47 vs. Miami, ACC Tournament, 3-12-09 Tech had five players score in double figures: vs. Monmouth, 11-14-11 Tech had six players score in double figures: vs. Wake Forest, 1-15-11 Tech did not make a three-point field goal: at Providence, 2-1-03 Tech's opponent did not make a three-point field goal: at NC State, 2-10-10 Tech did not shoot a free throw in the first half: vs. Purdue, 12-1-10 Tech did not shoot a free throw in the second half: vs. Virginia, 12-5-10 Tech allowed a triple-double: Iman Shumpert (22 pts., 12 rebs., 11 assists), at Georgia Tech, 1-25-11

# **VICTOR DAVILA**

SENIOR • FORWARD • 6-8 • 245 CANOVANAS, P.R. • STARMOUNT (N.C.)

| at Mam <sup>1</sup><br>at BOSTOM COLLEGE*<br>at Clenson*<br>NC STATE*<br>* ACC genes f + MT Season Tip-Off (Blackburg, Ma); ^ MT Season Tip-Off (New York, AX2; Y+ Big 10/ACC Challinge<br>* ACC genes f + MT Season Tip-Off (Blackburg, Ma); ^ MT Season Tip-Off (New York, AX2; Y+ Big 10/ACC Challinge<br>* ACC genes f + MT Season Tip-Off (Blackburg, Ma); ^ MT Season Tip-Off (New York, AX2; Y+ Big 10/ACC Challinge<br>* ACC genes f + MT Season Tip-Off (Blackburg, Ma); ^ MT Season Tip-Off (New York, AX2; Y+ Big 10/ACC Challinge<br>* ACC genes f + MT Season Tip-Off (Blackburg, Ma); ^ MT Season Tip-Off (New York, AX2; Y+ Big 10/ACC Challinge<br>* ACC genes f + MT Season Tip-Off (Blackburg, Ma); ^ MT Season Tip-Off (New York, AX2; Y+ Big 10/ACC Challinge<br>* ACC genes f + MT Season Tip-Off (Blackburg, Ma); ^ MT Season Tip-Off (New York, AX2; Y+ Big 10/ACC Challinge<br>* ACC genes f + MT Season Tip-Off (Blackburg, Ma); ^ MT Season Tip-Off (New York, AX2; Y+ Big 10/ACC Challinge<br>* ACC genes f + MT Season Tip-Off (Blackburg, Ma); ^ MT Season Tip-Off (New York, AX2; Y+ Big 10/ACC Challinge<br>* ACC genes f + MT Season Tip-Off (Blackburg, Ma); ^ MT Season Tip-Off (New York, AX2; Y+ Big 10/ACC Challinge<br>* ACC genes f + MT Season Tip-Off (Blackburg, Ma); ^ MT Season Tip-Off (New York, AX2; Y+ Big 10/ACC Challinge<br>* ACC genes f + MT Season Tip-Off (Blackburg, Ma); ^ MT Season Tip-Off (New York, AX2; Y+ Big 10/ACC Challinge<br>* ACC genes f + MT Season Tip-Off (Dist Tip + Tip-Off (Dist f + Dist +   |  |                 |                            |                            |                            |                         |                 |                 |             |             |                       |               |          |                   |            | V7                     |
|--|--|-----------------|----------------------------|----------------------------|----------------------------|-------------------------|-----------------|-----------------|-------------|-------------|-----------------------|---------------|----------|-------------------|------------|------------------------|
| EAST TENERGORES 1. 113: 3 3-5:60 3-5:60 7-2:50 7-4:5 10 7   Searce 1. 7: 7: 7: 7: 7: 7: 7: 7: 7: 7: 7: 7: 7:   |  |                 | S                          | EASON                      | STATISTI                   | cs                      |                 |                 |             |             | SI                    | EASC          | DN/CA    | REER              | GAM        | E HIGH                 |
| Vis Oklahoma Stepter   18   1-5-200   0-0.000   3-25   1   2   0   1   2   MINUTES PLATE     Stabular   Athods Haland   Athods Haland <td>EAST TENNENSSEE ST.<br/>MONMOUTH#<br/>FIU#</td> <td>23<br/>18<br/>26</td> <td>3-5600<br/>2-3666<br/>5-6833</td> <td>0-0000<br/>0-0000<br/>0-0000</td> <td>1-2500<br/>2-6333<br/>1-4250</td> <td>2-4-6<br/>0-5-5<br/>1-6-7</td> <td>3 (<br/>0 2<br/>2</td> <td>) 2<br/>2 2<br/>3</td> <td>0<br/>0<br/>0</td> <td>7<br/>6<br/>7</td> <td>Se<br/>Ca</td> <td>ason<br/>reer</td> <td></td> <td></td> <td>16 vs Elo</td> <td>n (11/26/0</td>  | EAST TENNENSSEE ST.<br>MONMOUTH#<br>FIU#   | 23<br>18<br>26  | 3-5600<br>2-3666<br>5-6833 | 0-0000<br>0-0000<br>0-0000 | 1-2500<br>2-6333<br>1-4250 | 2-4-6<br>0-5-5<br>1-6-7 | 3 (<br>0 2<br>2 | ) 2<br>2 2<br>3 | 0<br>0<br>0 | 7<br>6<br>7 | Se<br>Ca              | ason<br>reer  |          |                   | 16 vs Elo  | n (11/26/0             |
| CAMPBELL<br>EXTERN MICHGAN<br>at Quantum state<br>at Quantum   | vs. Oklahoma State^<br>ST. BONAVENTURE<br>at Minnesota%<br>KANSAS STATE<br>at Rhode Island |                 |                            |                            |                            |                         |                 |                 |             |             | Se<br>Ca              | ason<br>reer  | S PLAYED | 39, 3x-l          | ast vs Du  | ike (2/26/1            |
| at Boston College*<br>at Maryland*<br>at Maryland*<br>at Maryland*<br>at Maryland*<br>at Maryland*<br>DUKE*<br>CLEMSON*<br>at Maryland*<br>CLEMSON*<br>at Maryland*<br>CLEMSON*<br>at Maryland*<br>CLEMSON*<br>at Maryland*<br>CLEMSON*<br>at Maryland*<br>CLEMSON*<br>at Maryland*<br>CLEMSON*<br>at Maryland*<br>at Maryland*<br>CLEMSON*<br>at Maryland*<br>CLEMSON*<br>at Maryland*<br>at Maryland*<br>CLEMSON*<br>at Maryland*<br>at Clemson*<br>CLEMSON*<br>at Clemson*<br>CLEMSON*<br>CLEMSON*<br>CLEMSON*<br>CLEMSON*<br>CLEMSON*<br>CLEMSON*<br>CLEMSON*<br>CLEMSON*<br>CLEMSON*<br>CLEMSON*<br>CLEMSON*<br>CLEMSON*<br>CLEMSON*<br>CLEMSON*<br>CLEMSON*<br>CLEMSON*<br>CLEMSON*<br>CLEMSON*<br>CLEMSON*<br>CLEMSON*<br>CLEMSON*<br>CLEMSON*<br>CLEMSON*<br>CLEMSON*<br>CLEMSON*<br>CLEMSON*<br>CLEMSON*<br>CLEMSON*<br>CLEMSON*<br>CLEMSON*<br>CLEMSON*<br>CLEMSON*<br>CLEMSON*<br>CLEMSON*<br>CLEMSON*<br>CLEMSON*<br>CLEMSON*<br>CLEMSON*<br>CLEMSON*<br>CLEMSON*<br>CLEMSON*<br>CLEMSON*<br>CLEMSON*<br>CLEMSON*<br>CLEMSON*<br>CLEMSON*<br>CLEMSON*<br>CLEMSON*<br>CLEMSON*<br>CLEMSON*<br>CLEMSON*<br>CLEMSON*<br>CLEMSON*<br>CLEMSON*<br>CLEMSON*<br>CLEMSON*<br>CLEMSON*<br>CLEMSON*<br>CLEMSON*<br>CLEMSON*<br>CLEMSON*<br>CLEMSON*<br>CLEMSON*<br>CLEMSON*<br>CLEMSON*<br>CLEMSON*<br>CLEMSON*<br>CLEMSON*<br>CLEMSON*<br>CLEMSON*<br>CLEMSON*<br>CLEMSON*<br>CLEMSON*<br>CLEMSON*<br>CLEMSON*<br>CLEMSON*<br>CLEMSON*<br>CLEMSON*<br>CLEMSON*<br>CLEMSON*<br>CLEMSON*<br>CLEMSON*<br>CLEMSON*<br>CLEMSON*<br>CLEMSON*<br>CLEMSON*<br>CLEMSON*<br>CLEMSON*<br>CLEMSON*<br>CLEMSON*<br>CLEMSON*<br>CLEMSON*<br>CLEMSON*<br>CLEMSON*<br>CLEMSON*<br>CLEMSON*<br>CLEMSON*<br>CLEMSON*<br>CLEMSON*<br>CLEMSON*<br>CLEMSON*<br>CLEMSON*<br>CLEMSON*<br>CLEMSON*<br>CLEMSON*<br>CLEMSON*<br>CLEMSON*<br>CLEMSON*<br>CLEMSON*<br>CLEMSON*<br>CLEMSON*<br>CLEMSON*<br>CLEMSON*<br>CLEMSON*<br>CLEMSON*<br>CLEMSON*<br>CLEMSON*<br>CLEMSON*<br>CLEMSON*<br>CLEMSON*<br>CLEMSON*<br>CLEMSON*<br>CLEMSON*<br>CLEMSON*<br>CLEMSON*<br>CLEMSON*<br>CLEMSON*<br>CLEMSON*<br>CLEMSON*<br>CLEMSON* | CAMPBELL<br>EASTERN MICHIGAN<br>at Oklahoma State<br>at Wake Forest*                       |                 |                            |                            |                            |                         |                 |                 |             |             | Se<br>Ca              | ason<br>ireer |          | 1/26/08),         | vs Maryla  | and (2/15/1            |
| DUKF <sup>*</sup><br>cLEMSOM*<br>at Mam <sup>*</sup><br>CLEMSOM*<br>at Mam <sup>*</sup><br>CCEMSOM*<br>at Clemson*<br>NC STAIL* ->PT FIELD GOALS MADE<br>Season<br>CCEMSOM*<br>ACC ->PT FIELD GOALS MADE<br>Season<br>CCEMSOM*<br>NC STAIL* ->PT FIELD GOALS MADE<br>Season<br>CCEMSOM*<br>NC STAIL* ->PT FIELD GOAL ATTEMPTS<br>Season<br>CCEMSOM*<br>NC STAIL* ->PT FIELD GOAL ATTEMPTS<br>Season<br>CCEMSOM*<br>NC STAIL* ->PT FIELD GOAL ATTEMPTS<br>Season<br>CCEMSOM*<br>NC Gorgia Tech (213)<br>ACC ->PT FIELD GOAL ATTEMPTS<br>Season<br>CCEMSOM*<br>Season<br>CCEMSOM*<br>Season<br>CCEMSOM*<br>Season<br>CCEMSOM*<br>Season<br>CCEMSOM*<br>Season<br>CCEMSOM*<br>Season<br>CCEMSOM*<br>Season<br>CCEMSOM*<br>Season<br>CCEMSOM*<br>Season<br>CCEMSOM*<br>Season<br>CCEMSOM*<br>Season<br>CCEMSOM*<br>Season<br>CCEMSOM*<br>Season<br>CCEMSOM*<br>Season<br>CCEMSOM*<br>Season<br>CCEMSOM*<br>Season<br>CCEMSOM*<br>Season<br>CCEMSOM*<br>Season<br>CCEMSOM*<br>Season<br>CCEMSOM*<br>Season<br>CCEMSOM*<br>Season<br>CCEMSOM*<br>Season<br>CCEMSOM*<br>Season<br>CCEMSOM*<br>Season<br>CCEMSOM*<br>Season<br>CCEMSOM*<br>Season<br>CCEMSOM*<br>Season<br>CCEMSOM*<br>Season<br>CCEMSOM*<br>Season<br>CCEMSOM*<br>Season<br>CCEMSOM*<br>Season<br>CCEMSOM*<br>Season<br>CCEMSOM*<br>Season<br>CCEMSOM*<br>Season<br>CCEMSOM*<br>Season<br>CCEMSOM*<br>Season<br>CCEMSOM*<br>Season<br>CCEMSOM*<br>Season<br>CCEMSOM*<br>Season<br>CCEMSOM*<br>Season<br>CCEMSOM*<br>Season<br>CCEMSOM*<br>Season<br>CCEMSOM*<br>Season<br>CCEMSOM*<br>Season<br>CCEMSOM*<br>Season<br>CCEMSOM*<br>Season<br>CCEMSOM*<br>Season<br>CCEMSOM*<br>Season<br>CCEMSOM*<br>Season<br>CCEMSOM*<br>Season<br>CCEMSOM*<br>Season<br>CCEMSOM*<br>Season<br>CCEMSOM*<br>Season<br>CCEMSOM*<br>Season<br>CCEMSOM*<br>Season<br>CCEMSOM*<br>Season<br>CCEMSOM*<br>Season<br>CCEMSOM*<br>Season<br>CCEMSOM*<br>Season<br>CCEMSOM*<br>Season<br>CCEMSOM*<br>Season<br>CCEMSOM*<br>Season<br>CCEMSOM*<br>Season  | at Boston College*<br>NORTH CAROLINA*<br>at Virginia*<br>BYU                               |                 |                            |                            |                            |                         |                 |                 |             |             | Se<br>Ca              | ason<br>reer  |          |                   | 13 vs V    | MI (12/9/0             |
| VIRGINIA*<br>at Duke*<br>at Cerson"<br>NCSTATE* SPT FIELD GOAL AT LEMPTS   * ACC games # - NITSeason Tip-Off (Blocksburg, Va.); *- NITSeason Tip-Off (New York, NI?;) %- Big 10/ACC Challenge Season<br>Career 1 vs Oklahoma State (11/26/<br>Career   * ACC games # - NITSeason Tip-Off (Blocksburg, Va.); *- NITSeason Tip-Off (New York, NI?;) %- Big 10/ACC Challenge FREE THROWS MADE   * ACC games # - NITSeason Tip-Off (Blocksburg, Va.); *- NITSeason Tip-Off (New York, NI?;) %- Big 10/ACC Challenge FREE THROWS MADE   * ACC games # - NITSeason Tip-Off (Blocksburg, Va.); *- NITSeason Tip-Off (New York, NI?;) %- Big 10/ACC Challenge FREE THROWS MADE   * ACC games # - NITSeason Tip-Off (Blocksburg, Va.); *- NITSeason Tip-Off (New York, NI?;) %- Big 10/ACC Challenge Season<br>2 vs Monmouth (11/14/<br>Career   Grabbed six rebounds and scored seven points against East Tennessee State in the season opener<br>Brought down five boards and put up six points against No. 5 Syracuse Grabbed five boards against<br>Oklahoma State. Ty K EIU (11/15/<br>Career   Graer 4 at NC State (21/07/10, at VA (21/9)/<br>ACC 3 vs ETSU (11/12/<br>ACC   Season 1 vs Oklahoma State (11/25/<br>Career 3 vs ETSU (11/12/<br>ACC   Season 1 vs Oklahoma State (11/25/<br>Career 3 vs ETSU (11/12/<br>Career   Columna State (22/<br>ACC 3 vs Maryland (21/3)   BLOCKS 3 vs ETSU (11/12/<br>Career 3 vs ETSU (11/12/<br>Career   Season <   | DUKE <sup>*</sup><br>CLEMSON*<br>at Miami*<br>BOSTON COLLEGE*<br>at Florida State*         |                 |                            |                            |                            |                         |                 |                 |             |             | Se<br>Ca              | ason<br>ireer | LD GOALS | 5 MADE            |            | N/<br>N/<br>N/         |
| Season 2, vs Monmouth (11/14/<br>Career 7, vs Georgia Tech (2/13/<br>ACC 7vs Georgia Tech (2/13/<br>ACC 11 vs Georgia Tech (2/13/<br>ACC 13 at NC State (2/1/<br>ACC 14 at NC State (2/1/)0, at UVa (2/19/<br>ACC 14 at NC State (2/10/10), at UVa (2/19/  | VIRGINIA*<br>at Duke*<br>at Clemson*   |                 |                            |                            |                            |                         |                 |                 |             |             | Se                    | ason<br>ireer |          |                   |            | N/<br>e (11/26/1<br>N/ |
| Season 6 vs Monmouth (11/14/<br>Career 11 vs Georgia Tech (2/13/<br>ACC 13 at NC State (2/2/<br>ACC 33 vs Maryland (2/15/<br>Career 4 at NC State (2/10/10), at UVa (2/19/<br>ACC 5 at NC State (1/2/10), at UVa (2/19/<br>ACC 5 at NC State (1/12/1<br>ACC 2 vs Miami (3/12/<br>ACC 2 vs M  | *- ACC games; # - NIT Season   | Tip-Off (Blacks | burg, Va.).; ^-            | NIT Season Tip-O           | )ff (New York, N.Y.); .    | )% - Big 10             | )/ACC Chai      | lenge           |             |             | Se<br>Ca              | ason<br>areer | ROWS MA  | 2, vs N<br>7 vs G | eorgia Te  | ch (2/13/1             |
| Career 11 vs Georgia Tech (2/3/)   Grabbed six rebounds and scored seven points against East Tennessee State in the season opener Brought down five boards and put up six points against Monmouth Tallied seven points, seven boards and nut up six points against No. 5 Syracuse Grabbed five boards against GC 13/ REBOUNDS   Grabed six rebounds and scored seven points against Monmouth Tallied seven points, seven boards against GC 23/ 7 vs FlU (11/15/)   Oklahoma State. Scored six points against No. 5 Syracuse Grabbed five boards against GC 23/ 7 vs FlU (11/12/)   ACC 13 at NC State (22/2) ASSISTS   Season 3 3 vs ETSU (11/12/)   Career 4 at NC State (2/10/10), at UVa (2/19/)   Season 4 at NC State (2/10/10), at UVa (2/19/)   Season 3 3 vs IUNCG (11/21/)   ACC 4 at NC State (2/10/10), at UVa (2/19/)   State (2/10/10), at UVa (2/19/)   Season 3 3 vs IUNCG (11/21/)   ACC 4 at NC State (2/10/10), at UVa (2/19/)   |  |                 |                            |                            |                            |                         |                 |                 |             |             |                       |               | ROW ATT  |                   | lonmout    | h (11/11/1             |
| Brought down five boards and put up six points against Monmouth Tallied seven points, seven boards and three blocks against FIU Scored six points against No. 5 Syracuse Grabbed five boards against Season 7 vs FIU (11/15/) Career 13 at NC State (2/2/) ACC 13 at NC State (2/2/) ACC 3 vs Maryland (2/15/) ACC 3 vs Maryland (2/15/) ACC 3 vs Maryland (2/15/) ACC 4 at NC State (2/10/10), at UVa (2/19/) ACC 4 at NC State (   |  |                 | 2                          | 2011-201                   | 2 NOTES                    | 5                       |                 |                 |             |             | Ca                    | reer          |          | 11 vs G           | eorgia Te  | ch (2/13/1             |
| Season<br>Career 3 vs ETSU (11/12/<br>3, 3x last vs ETSU (11/12/<br>ACC 3 vs ETSU (11/12/<br>ACC   BLOCKS<br>Season<br>Career 3 vs FIU (11/15/<br>Career 3 vs FIU (11/15/<br>4 at NC State (2/10/10), at UVa (2/19/<br>4 at NC State (2/10/10), at UVa (2/19/<br>4 at NC State (2/10/10), at UVa (2/19/<br>ACC   STELLS<br>Season<br>Career 4 at NC State (2/10/10), at UVa (2/19/<br>4 at NC State (2/10/10), at UVa (2/19/<br>ACC   STELLS<br>Season<br>Career 1 vs Oklahoma State (11/25/<br>3 vs UNCG (11/21/<br>ACC   Stell 1 vs Oklahoma State (11/25/<br>3 vs UNCG (11/21/<br>ACC   Vear GP-GS   Min-Avg FGM-FGA-Pct.   STELS Season<br>Career   Vear GP-GS   Min-Avg. FGM-FGA-Pct.   STE-GA-Pct. FTM-FTA-Pct.   OB-00 33-31   393-11.9 40-74-541   0-0-000 21-39-538   09-10 34-33   790-23.2 72-151-477   00-100 35-65-538   11-12 55   107-21.4 14-24-583   0-0-000 4-13-308   8-17 25-5.0   6-9 7   | Brought down five b  | oards and       | put up six                 | points agai                | inst Monmou                | th Ta                   | llied se        | ven po          | ints, se    | even boar   | ds Ri<br>ist Se<br>Ca | ason<br>reer  | IDS      |                   | 3 at NC S  | tate (2/2/1            |
| Season 3 vs FIU (11/15//<br>Career 4 at NC State (2/10/10), at UVa (2/19//<br>4 at NC State (2/10/10), at UVa (2/19//<br>4 at NC State (2/10/10), at UVa (2/19//<br>5TEALS   Season 1 vs Oklahoma State (11/25//<br>3 vs UNCG (11/21//<br>2 vs Miami (3/12//<br>2 vs Miami (   |  |                 |                            |                            |                            |                         |                 |                 |             |             | Se<br>Ca              | ason<br>reer  |          |                   | st vs ETS  | U (11/12/1             |
| Year GP-GS Min-Avg. FGM-FGA-Pct. 3FG-FGA-Pct. FTM-FTA-Pct. OffDef. Reb-Avg. A-TO Blk Stl TP-Avg   08-09 33-10 393-11.9 40-74541 0-0000 21-39538 29-38 67-2.0 5-18 8 2 101-3.1   09-10 34-33 790-23.2 72-151477 0-0000 35-65538 77-67 144-4.2 13-30 26 8 179-5.3   10-11 34-34 1072-31.5 100-175571 0-1000 52-112464 57-115 172-5.1 29-46 41 8 252-7.4   11-12 5-5 107-21.4 14-24583 0-0.000 4-13308 8-17 25-5.0 6-9 7 1 32-6.4   |  |                 |                            |                            |                            |                         |                 |                 |             |             | Se<br>Ca              | ason<br>Ireer |          |                   | /10), at L | Va (2/19/1             |
| YearGP-GSMin-Avg.FGM-FGA-Pct.3FG-FGA-Pct.FTM-FTA-Pct.OffDef.Reb-Avg.A-TOBlkStlTP-Avg08-0933-10393-11.940-745410-000021-3953829-3867-2.05-1882101-3.109-1034-33790-23.272-1514770-000035-6553877-67144-4.213-30268179-5.310-1134-341072-31.5100-1755710-100052-11246457-115172-5.129-46418252-7.411-125-5107-21.414-245830-00004-133088-1725-5.06-97132-6.4   |  |                 |                            |                            |                            |                         |                 |                 |             |             | Se<br>Ca              | ason<br>ireer |          | 3                 | 3 vs UNC   | G (11/21/1             |
| YearGP-GSMin-Avg.FGM-FGA-Pct.3FG-FGA-Pct.FTM-FTA-Pct.OffDef.Reb-Avg.A-TOBlkStlTP-Avg08-0933-10393-11.940-745410-000021-3953829-3867-2.05-1882101-3.109-1034-33790-23.272-1514770-000035-6553877-67144-4.213-30268179-5.310-1134-341072-31.5100-1755710-100052-11246457-115172-5.129-46418252-7.411-125-5107-21.414-245830-00004-133088-1725-5.06-97132-6.4   |  |                 |                            |                            |                            |                         |                 |                 |             |             |                       |               |          | VZ                |            |                        |
| 08-0933-10393-11.940-745410-0.00021-3953829-3867-2.05-1882101-3.109-1034-33790-23.272-1514770-0.00035-6553877-67144-4.213-30268179-5.310-1134-341072-31.5100-1755710-100052-11246457-115172-5.129-46418252-7.411-125-5107-21.414-245830-00004-133088-1725-5.06-97132-6.4   |  |                 |                            |                            |                            |                         |                 |                 |             |             |                       |               |          |                   |            |                        |
| 09-1034-33790-23.272-1514770-000035-6553877-67144-4.213-30268179-5.310-1134-341072-31.5100-1755710-100052-11246457-115172-5.129-46418252-7.411-125-5107-21.414-245830-00004-133088-1725-5.06-97132-6.4   |  |                 |                            |                            |                            |                         |                 |                 |             |             |                       |               |          |                   |            | TP-Avg.                |
| 10-1134-341072-31.5100-1755710-100052-11246457-115172-5.129-46418252-7.411-125-5107-21.414-245830-00004-133088-1725-5.06-97132-6.4   |  |                 |                            |                            |                            |                         |                 |                 |             |             |                       |               |          |                   |            |                        |
|  |  |                 |                            |                            |                            |                         |                 |                 |             |             |                       |               |          |                   |            | 252-7.4                |
| Career 106-82 2362-22.3 226-424533 0-1000 112-229489 171-237 408-3.8 53-103 82 19 564-5.3  |  |                 |                            |                            |                            |                         |                 |                 | -           |             |                       |               |          |                   |            | 32-6.4                 |
|  | Career 106-82 2  | 362-22.3        | 226-4                      | 24533                      | 0-1000                     | )                       | 112-2           | 2948            | i9 1        | /1-237      | 408-3                 | 5.8           | 53-103   | 82                | 19         | 564-5.3                |





#### S vs Monmouth (11/14/11)

## **DORENZO HUDSON**

**R-SENIOR • GUARD • 6-5 • 220** CHARLOTTE, N.C. • HARGRAVE MIL. ACAD.





|   |                             | S  | EASON            | STATIS  | TICS   |                  |                  |                                |                                |                            |    | SEAS                                       | DN/CA          | REER                     | GAM                    | IE HIGHS   |
|---|-----------------------------|--|------------------|---|--|------------------|------------------|--------------------------------|--------------------------------|----------------------------|----|--|----------------|--------------------------|------------------------|--|
| Opponent<br>EAST TENNENSSEE ST.<br>MONMOUTH#<br>FIU#<br>vs. Syracuse^                                   | Min<br>37<br>24<br>34<br>38 | FG-A-%<br>3-7429<br>7-10700<br>8-13615<br>3-7429 | 1-3333           | <b>FT-A-%</b><br>2-3667<br>4-6666<br>12-12-1.000<br>6-6-1.000 | <b>O-D-T</b><br>0-2-2<br>0-4-4<br>1-4-5<br>1-1-2 | 1<br>3<br>2<br>2 | 4<br>0<br>3<br>3 | <b>Bik</b><br>0<br>0<br>0<br>0 | <b>Stl</b><br>1<br>2<br>0<br>1 | Pts<br>9<br>18<br>31<br>13 |    | POINTS<br>Season<br>Career<br>ACC          |                |                          | vs Setor               | FIU (11/15/11)<br>n Hall (1/2/10)<br>tate (2/10/10)  |
| vs. Oklahoma State^<br>ST. BONAVENTURE<br>at Minnesota%<br>KANSAS STATE<br>at Rhode Island              | 35                          | 2-13154  | 0-4000           | 3-4750  | 1-2-3  | 1                | 3                | 0                              | 1                              | 7                          |    | MINUTE<br>Season<br>Career<br>ACC          | S PLAYED       | 38 vs. #<br>45           | vs Áaryl               | use (11/24/11)<br>and (2/27/10)<br>and (2/27/10)     |
| NORFOLK STATE<br>CAMPBELL<br>EASTERN MICHIGAN<br>at Oklahoma State<br>at Wake Forest*<br>FLORIDA STATE* |                             |  |                  |   |  |                  |                  |                                |                                |                            |    | FIELD G<br>Season<br>Career<br>ACC         | OALS MA        |                          | 12 vs UC               | FIU (11/15/11)<br>onn (3/22/10)<br>State (2/10/10)   |
| at Boston College*<br>NORTH CAROLINA*<br>at Virginia*<br>BYU<br>at Maryland*                            |                             |  |                  |   |  |                  |                  |                                |                                |                            |    | FIELD G<br>Season<br>Career<br>ACC         |                | vs FIU (1<br>eton Hall ( | (1/2), at l            | rs OSU (11/25)<br>JNC (1/10/10)<br>olina (1/10/10)   |
| DUKE*<br>CLEMSON*<br>at Miami*<br>BOSTON COLLEGE*<br>at Florida State*                                  |                             |  |                  |   |  |                  |                  |                                |                                |                            |    | <b>3-PT FIE</b><br>Season<br>Career<br>ACC | LD GOAL        | S MADE                   | 4 at Mi                | FIU (11/15/11)<br>iami (1/31/10)<br>iami (1/31/10)   |
| GEORGIA TECH*<br>VIRGINIA*<br>at Duke*<br>at Clemson*<br>NC STATE*                                      |                             |  |                  |   |  |                  |                  |                                |                                |                            |    | <b>3-PT FIE</b><br>Season<br>Career<br>ACC | LD GOAL        | ATTEMP                   | 5 vs F<br>8 at Mi      | FIU (11/15/11)<br>iami (1/31/10)<br>iami (1/31/10)   |
| *- ACC games; # - NIT Season  | Tip-Off (Blac               | ksburg, Va.).; ^-                                | NIT Season Tip-C | Dff (New York, N.ነ  | (.); % - Big 1                                   | 0/ACC            | Challeng         | je                             |                                |                            |    | FREE TH<br>Season<br>Career<br>ACC         | ROWS MA        | 20                       | vs Setor               | FIU (11/15/11)<br>n Hall (1/2/10)<br>prest (2/16/10) |
| Put up nine points a up 18 points and g   |                             | bed two r  |                  | season ope  | ener aga   |                  |                  |                                |                                |                            |    | <b>FREE TH</b><br>Season<br>Career<br>ACC  | ROW ATT        | 21                       | vs Setor               | FIU (11/15/11)<br>n Hall (1/2/10)<br>prest (2/16/10) |
| from the line again<br>Oklahoma State.  |                             |  |                  |   |  |                  |                  |                                |                                |                            |    | REBOUN<br>Season<br>Career<br>ACC          |                |                          | ist vs UC              | FIU (11/15/11)<br>onn (3/22/10)<br>prest (2/16/10)   |
|   |                             |  |                  |   |  |                  |                  |                                |                                |                            |    | ASSISTS<br>Season<br>Career<br>ACC         | ;              |                          | 6 vs Brov              | uth (11/14/11)<br>wn (11/15/09)<br>State (3/3/10)    |
|   |                             |  |                  |   |  |                  |                  |                                |                                |                            |    | BLOCKS<br>Season<br>Career<br>ACC          |                | our times                | 2 vs UN<br>, last vs l | N/A<br>1BC (12/22/09)<br>JNC (3/13/09)               |
|   |                             |  |                  |   |  |                  |                  |                                |                                |                            |    | <b>STEALS</b><br>Season<br>Career<br>ACC   | 2,             | 3                        | 8 vs Hofs              | uth (11/14/11)<br>tra (12/28/07)<br>t BC (2/24/10)   |
|   |                             |  |                  |   |  |                  |                  |                                |                                |                            |    |  |                |                          |                        |  |
| Year GP-GS I  | Min-Avg                     | . FGM  | -FGA-Pct.        | 3FG-FGA   | -Pct.  | FT               | M-FT             | A-Pc1                          | t. (                           | OffDef.                    | Re | b-Avg.                                     | A-TO           | Blk                      | Stl                    | TP-Avg.  |
|   | 321-12.3                    |  | 104356           | 10-472  |  |                  | 6-11             |                                |                                | 14-23                      |    | 37-1.4                                     | 12-22          | 2                        | 9                      | 90-3.5   |
|   | 702-20.6                    |  | 152362           | 23-693  |  |                  | 24-30-           |                                | _                              | 15-48                      |    | 53-1.9                                     | 38-36          | 4                        | 19                     | 157-4.6  |
|   | 155-35.(<br>289-32.1        |  | 398437<br>82427  | 35-120<br>4-182   |  |                  | 17-155<br>20-28- |                                | )                              | 33-81<br>10-18             |    | 14-3.5<br>28-3.1                           | 63-57<br>13-24 | 8<br>0                   | 25<br>8                | 500-15.2<br>94-10.4                                  |
|   | 207-32.1                    | -55  | 0242/            | 4-102   | ~~   |                  | 20-20-           | 071                            |                                | 10-10                      | 4  | 10-3.1                                     | 0.12           | 0                        | 0                      | 74-10.4  |



| Year   | GP-GS  | Min-Avg.  | FGM-FGA-Pct. | 3FG-FGA-Pct. | FTM-FTA-Pct. | OffDef. | Reb-Avg. | A-TO    | Blk | Stl | TP-Avg.  |
|--------|--------|-----------|--------------|--------------|--------------|---------|----------|---------|-----|-----|----------|
| 07-08  | 26-2   | 321-12.3  | 37-104356    | 10-47213     | 6-11545      | 14-23   | 37-1.4   | 12-22   | 2   | 9   | 90-3.5   |
| 08-09  | 34-24  | 702-20.6  | 55-152362    | 23-69333     | 24-30800     | 15-48   | 63-1.9   | 38-36   | 4   | 19  | 157-4.6  |
| 09-10  | 33-33  | 1155-35.0 | 174-398437   | 35-120292    | 117-155755   | 33-81   | 114-3.5  | 63-57   | 8   | 25  | 500-15.2 |
| 10-11  | 9-8    | 289-32.1  | 35-82427     | 4-18222      | 20-28714     | 10-18   | 28-3.1   | 13-24   | 0   | 8   | 94-10.4  |
| 11-12  | 5-5    | 168-33.6  | 23-50460     | 5-17294      | 27-31871     | 3-13    | 16-3.2   | 9-13    | 0   | 5   | 78-15.6  |
| Career | 107-72 | 2635-24.6 | 324-786412   | 77-271284    | 194-255761   | 75-183  | 258-2.4  | 135-152 | 14  | 66  | 919-8.6  |

## **ERICK GREEN**

## JUNIOR • GUARD • 6-4 • 185 WINCHESTER, VA. • PAUL VI

|   |                      |   |   |  |   |         |                          |                           |                           |                              | V7"   |
|---|----------------------|---|---|--|---|---------|--------------------------|---------------------------|---------------------------|------------------------------|---|
|   |                      | SE  | EASON   | STATIST  | rics                                    |         |                          |                           |                           |                              | SEASON/CAREER GAME HIGHS  |
| Opponent<br>EAST TENNENSSEE ST.<br>MONMOUTH#<br>FIU#<br>vs. Syracuse^                                   | 23<br>25             | FG-A-%<br>Not Play<br>3-6500<br>5-7714<br>5-10500 | <b>3FG-A-%</b><br>2-2-1.000<br>2-3666<br>4-7571 | <b>FT-A-%</b><br>3-3-1.000<br>0-0000<br>0-0000 | <b>O-D-T</b><br>0-2-2<br>2-0-2<br>0-5-5 | 5<br>0  | <b>TO</b><br>2<br>2<br>1 | <b>Blk</b><br>1<br>0<br>0 | <b>Stl</b><br>1<br>0<br>3 | <b>Pts</b><br>11<br>12<br>14 | POINTSSeason18 vs Oklahoma State (11/25/11)Career24 at Maryland (1/20/10)ACC24 at Maryland (1/20/10)  |
| vs. Oklahoma State^<br>ST. BONAVENTURE<br>at Minnesota%<br>KANSAS STATE<br>at Rhode Island              |                      | 5-12500   | 1-1-1.000                                       | 5-7714   | 0-1-1                                   |         | 2                        | 0                         | 1                         | 18                           | MINUTES PLAYEDSeason38 vs Oklahoma State (11/25/11)Career42 vs SBU (12/23/10), vs WSU (3/20/11)ACC40 vs Boston College (3/1/11)                                   |
| NORFOLK STATE<br>CAMPBELL<br>EASTERN MICHIGAN<br>at Oklahoma State<br>at Wake Forest*<br>FLORIDA STATE* |                      |   |   |  |   |         |                          |                           |                           |                              | FIELD GOALS MADESeason6 vs Oklahoma State (11/25/11)Career12 at Maryland (1/20/10)ACC12 at Maryland (1/20/10)   |
| at Boston College*<br>NORTH CAROLINA*<br>at Virginia*<br>BYU<br>at Maryland*                            |                      |   |   |  |   |         |                          |                           |                           |                              | FIELD GOAL ATTEMPTSSeason12 vs Oklahoma State (11/25/11)Career17 vs Boston College (3/1/11)ACC17 vs Boston College (3/1/11)                                       |
| DUKE <sup>*</sup><br>CLEMSON*<br>at Miami*<br>BOSTON COLLEGE*<br>at Florida State*                      |                      |   |   |  |   |         |                          |                           |                           |                              | S-PT FIELD GOALS MADE     Season   4 vs #5 Syracuse (11/23/11)     Career   4 vs #5 Syracuse (11/23/11)     ACC   3 vs Georgia Tech (2/13/11)                     |
| GEORGIA TECH*<br>VIRGINIA*<br>at Duke*<br>at Clemson*<br>NC STATE*                                      |                      |   |   |  |   |         |                          |                           |                           |                              | S-PT FIELD GOAL ATTEMPTS     Season   7 vs #5 Syracuse (11/23/11)     Career   7 vs #5 Syracuse (11/23/11)     ACC   6, 3x-last vs Duke (3/12/11)                 |
| *- ACC games; # - NIT Season  | Tip-Off (Blacksb     | urg, Va.).; ^- N                                  | IIT Season Tip-O                                | Off (New York, N.Y.                            | :) % - Big 10                           | )/ACC ( | Challen                  | ge                        |                           |                              | FREE THROWS MADE     Season   5 vs Oklahoma State (11/25/11)     Career   8 vs Clemson (2/6/10), vs FSU (1/8/11)     ACC   8 vs Clemson (2/6/10), vs FSU (1/8/11) |
| Missed season opener  |                      | chilles stra                                      | in Scored                                       |  | d had fiv                               |         |                          |                           |                           |                              |   |
| 12 points and added tw<br>No. 5 Syracuse Talliec  |                      |   |   |  |   | a ca    | reer-h                   | igh fiv                   | e rebo                    | unds again                   | REBOUNDS     Season   5 vs. #5 Syracuse (11/23/11)     Career   5 vs. #5 Syracuse (11/23/11)     ACC   4, 4x-last at Clemson (3/5/11)                             |
|   |                      |   |   |  |   |         |                          |                           |                           |                              | ASSISTS   5 vs Monmouth (11/14/11)     Season   5 vs Bethune-Cookman (3/16/11)     ACC   6 vs Miami (1/30/11), vs GT (2/13/11)                                    |
|   |                      |   |   |  |   |         |                          |                           |                           |                              | BLOCKS     Season   1 vs Monmouth (11/14/11)     Career   2 vs VMI (12/9/09), at NC State (2/2/11)     ACC   2 at NC State (2/2/11)                               |
|   |                      |   |   |  |   |         |                          |                           |                           |                              | STEALS     Season   3 vs. #5 Syracuse (11/23/11)     Career   5 vs UNCG (11/21/10), vs SBU (12/23/10)     ACC   4, 3x-last at Clemson (3/5/11)                    |
|   |                      |   |   |  |   |         |                          |                           |                           |                              |   |
|   |                      |   |   |  | CAR                                     | EEF     | r ST                     | ATI                       | STIC                      | s                            | •   |
|   | Min-Avg.             |   | FGA-Pct.  | 3FG-FGA  |   |         |                          | TA-Po                     |                           | OffDef.                      | <u> </u>  |
|   | 427-12.6<br>988-30.9 |   | 9293<br>319414                                  | 11-402<br>26-105                               |   |         |                          | 8679<br>3777              |                           | 7-24<br>19-54                | 31-0.931-2571788-2.673-2.386-38956370-11.6  |
| 11-12 4-4   | 123-30.8             | 19-3  | 5543  | 9-136  | 92                                      |         | 8-10·                    | 800                       |                           | 2-8                          | 10-2.5 8-7 1 5 55-13.8  |
| Career 70-31 1  | 538-22.0             | 180-4   | 53397   | 46-158   | 291                                     | 10      | 7-14                     | 175                       | 99                        | 28-86                        | 114-1.6 125-70 17 78 513-7.3  |



| ACC   | 24 at Maryland (1/20/10)  |
|---|---|
|   | ED<br>38 vs Oklahoma State (11/25/11)<br>BU (12/23/10), vs WSU (3/20/11)<br>40 vs Boston College (3/1/11)             |
| FIELD GOALS M<br>Season<br>Career<br>ACC          | ADE<br>6 vs Oklahoma State (11/25/11)<br>12 at Maryland (1/20/10)<br>12 at Maryland (1/20/10)                         |
| FIELD GOAL AT<br>Season<br>Career<br>ACC          | <b>TEMPTS</b><br>12 vs Oklahoma State (11/25/11)<br>17 vs Boston College (3/1/11)<br>17 vs Boston College (3/1/11)    |
| <b>3-PT FIELD GOA</b><br>Season<br>Career<br>ACC  | ALS MADE<br>4 vs #5 Syracuse (11/23/11)<br>4 vs #5 Syracuse (11/23/11)<br>3 vs Georgia Tech (2/13/11)                 |
| <b>3-PT FIELD GOA</b><br>Season<br>Career<br>ACC  | AL ATTEMPTS<br>7 vs #5 Syracuse (11/23/11)<br>7 vs #5 Syracuse (11/23/11)<br>6, 3x-last vs Duke (3/12/11)             |
| FREE THROWS ISeasonCareer8 vs CACC8 vs C          | <b>MADE</b><br>5 vs Oklahoma State (11/25/11)<br>lemson (2/6/10), vs FSU (1/8/11)<br>lemson (2/6/10), vs FSU (1/8/11) |
| FREE THROW A<br>Season<br>Career<br>ACC           | <b>TEMPTS</b><br>7 vs Oklahoma State (11/25/11)<br>8, 3x-last at NC State (2/2/11)<br>8, 3x-last at NC State (2/2/11) |
| <b>REBOUNDS</b><br>Season<br>Career<br>ACC        | 5 vs. #5 Syracuse (11/23/11)<br>5 vs. #5 Syracuse (11/23/11)<br>4, 4x-last at Clemson (3/5/11)                        |
|   | 5 vs Monmouth (11/14/11)<br>vs Bethune-Cookman (3/16/11)<br>Miami (1/30/11), vs GT (2/13/11)                          |
| BLOCKS<br>Season<br>Career 2 vs VN<br>ACC         | 1 vs Monmouth (11/14/11)<br>/I (12/9/09), at NC State (2/2/11)<br>2 at NC State (2/2/11)                              |
| <b>STEALS</b><br>Season<br>Career 5 vs UNG<br>ACC | 3 vs. #5 Syracuse (11/23/11)<br>CG (11/21/10), vs SBU (12/23/10)<br>4, 3x-last at Clemson (3/5/11)                    |
|   |   |



# **CADARIAN RAINES**

## R-SOPHOMORE • FORWARD • 6-9 • 238 PETERSBURG, VA. • PETERSBURG





|  |  |   | ASON  | STATIC  | TICE   |                            |   |                                |  | CE A   | SONKO   |   | CAN  |  |
|--|--|---|---|---|--|----------------------------|---|--------------------------------|--|--|---|---|--|--|
| <b>Opponent</b><br>EAST TENNENSSEE ST.<br>MONMOUTH#<br>FIU#<br>vs. Svracuse^   | <b>Min</b><br>14<br>14<br>13<br>16   |   | <b>3FG-A-%</b><br>0-0000<br>0-0000<br>0-0000<br>0-0000                            | STATIST<br>FT-A-%<br>0-0000<br>1-5200<br>0-0000<br>1-1-1.000                    | O-D-T<br>0-2-2<br>3-3-6<br>0-1-1<br>1-0-1                            | 0<br>2<br>1                | <b>TO Blk</b><br>0 1<br>0 2<br>1 0<br>0 0         | <b>Stl</b><br>0<br>2<br>0<br>1 | Pts<br>0<br>6<br>2<br>3                                  | POIN<br>Seaso<br>Caree<br>ACC  | n<br>7 vs Seto  | 6 vs M<br>on Hall (1/2  | lonmout<br>/10), vs N  | th (11/14/11<br>CCU (1/18/10<br>uke (2/21/10   |
| vs. Sylacuse<br>vs. Oklahoma State ^<br>ST. BONAVENTURE<br>at Minnesota%<br>KANSAS STATE<br>at Rhode Island<br>NORFOLK STATE | 12   | 1-3333  | 0-0000  | 1-2500  | 4-5-9  | 1                          | 0 3   | 1                              | 3  | MINU<br>Seasc<br>Caree<br>ACC  |   | 16 vs No. 5<br>20 vs V  | Vake For   | se (11/23/11<br>est (2/16/10<br>est (2/16/10   |
| CAMPBELL<br>EASTERN MICHIGAN<br>at Oklahoma State<br>at Wake Forest*<br>FLORIDA STATE*                                       |  |   |   |   |  |                            |   |                                |  | FIELD<br>Seaso<br>Caree<br>ACC   | r   | 2 vs M  | 3 vs NC  | th (11/14/11<br>CU (1/18/10<br>uke (2/21/10  |
| at Boston College*<br>NORTH CAROLINA*<br>at Virginia*<br>BYU<br>at Maryland*   |  |   |   |   |  |                            |   |                                |  | Seaso<br>Caree   |   | 4 vs M  | 9 vs UMI   | th (11/14/11<br>BC (12/22/09<br>uke (2/21/10   |
| DUKE*<br>CLEMSON*<br>at Miami*<br>BOSTON COLLEGE*<br>at Florida State*   |  |   |   |   |  |                            |   |                                |  | <b>3-PT</b><br>Seaso<br>Caree<br>ACC   |   | S MADE  |  | N//<br>N//<br>N//  |
| GEORGIA TECH*<br>VIRGINIA*<br>at Duke*<br>at Clemson*<br>NC STATE*   |  |   |   |   |  |                            |   |                                |  | <b>3-PT</b><br>Seasc<br>Caree<br>ACC   |   | . ATTEMP  | PTS  | N//<br>N//<br>N//  |
|  | n Tin-Off (Rlackel   | ourg, Va.).; ^- N   | IT Season Tip-O   | Off (New York, N.Y.   | (.); % - Big 1   | 0/ACC Ch                   | nallenge  |                                |  | <b>FREE</b><br>Seaso   | THROWS M  |   | lonmout  |  |
| - ACC games; # - NIT Seasor  |  |   |   |   |  |                            |   |                                |  | Caree<br>ACC   | r 2 vs Longv  | vood (12/3  | 0/09), vs  | WF (2/16/10  |
| - ACC games; # - NIT Seasor  |  | 2   | 2011-201  | 12 NOTE   | ΞS   |                            |   |                                |  | ACC  | THROW AT  | vood (12/3<br>2 vs V<br>TEMPTS<br>5 vs M<br>e, last vs. M   | 0/09), vs<br>Vake For<br>Ionmout   | WF (2/16/10<br>est (2/16/10<br>th (11/14/17<br>th (11/14/17  |
| Saw 14 minutes of<br>rebounds against I  | f action in s<br>Monmouth  | eason ope<br>Scored 1   | ener again<br>three point   | st East Tenı<br>ts against N  | nessee :<br>No. 5 Syr  | racuse                     | e Broug   | ht dov                         |  | ACC<br>FREE<br>Seaso<br>Caree<br>ACC   | THROW AT<br>n<br>r 5, Twice<br>UNDS<br>n 9  | vood (12/3<br>2 vs V<br>FEMPTS<br>5 vs M<br>e, last vs. M<br>4 vs V<br>9 vs Oklaho<br>9 vs Oklaho   | 0/09), vs<br>Vake For<br>Ionmout<br>Ionmout<br>Vake For<br>oma Sta<br>oma Sta  | WF (2/16/1)<br>est (2/16/1)<br>th (11/14/1)<br>est (2/16/1)<br>est (2/16/1)<br>te (11/25/1)<br>te (11/25/1)  |
| Saw 14 minutes of<br>rebounds against I  | f action in s<br>Monmouth  | eason ope<br>Scored 1   | ener again<br>three point   | st East Tenı<br>ts against N  | nessee :<br>No. 5 Syr  | racuse                     | e Broug   | ht dov                         |  | ACC<br>FREE<br>Seaso<br>Caree<br>ACC<br>rr-<br>Seaso<br>Caree<br>Caree   | THROW AT<br>n<br>r 5, Twice<br>n <u>9</u><br>STS<br>n   | vood (12/3<br>2 vs V<br>TEMPTS<br>5 vs M<br>4 vs V<br>9 vs Oklah<br>9 vs Oklah<br>4 vs V<br>2 vs M<br>2 vs M<br>2 vs V  | 10/09), vs<br>Vake For<br>Ionmout<br>Vake For<br>Oma Sta<br>oma Sta<br>Oma Sta<br>Vake For<br>Ionmout  | WF (2/16/10<br>est (2/16/10<br>th (11/14/1<br>th (11/14/1<br>est (2/16/10<br>te (11/25/1<br>est (2/16/10<br>th (11/14/1<br>th (11/14/1   |
| Saw 14 minutes of<br>rebounds against I  | f action in s<br>Monmouth  | eason ope<br>Scored 1   | ener again<br>three point   | st East Tenı<br>ts against N  | nessee :<br>No. 5 Syr  | racuse                     | e Broug   | ht dov                         |  | ACC<br>FREE<br>Seaso<br>Caree<br>ACC<br>Seaso<br>Caree<br>ACC<br>Seaso<br>Caree<br>ACC   | THROW AT<br>n<br>r 5, Twice<br>UNDS<br>n<br>STS<br>n<br>KS<br>n<br>r  | vood (12/3<br>2 vs V<br>FEMPTS<br>5 vs M<br>4 vs V<br>9 vs Oklaho<br>4 vs V<br>2 vs M<br>2 vs M<br>2 vs M<br>1<br>3 vs Oklaho   | 0/09), vs<br>Vake For<br>Ionmout<br>Ionmout<br>Vake For<br>Oma Sta<br>Vake For<br>Ionmout<br>Monmou<br>at NC St<br>5 vs UMI  | WF (2/16/10<br>est (2/16/10<br>th (11/14/11<br>th (11/14/11<br>est (2/16/10<br>te (11/25/11<br>te (11/25/11<br>est (2/16/10<br>th (11/14/11<br>ate (2/10/10<br>te (11/25/11<br>BC (12/22/09  |
| Saw 14 minutes of<br>rebounds against I  | f action in s<br>Monmouth  | eason ope<br>Scored 1   | ener again<br>three point   | st East Tenı<br>ts against N  | nessee :<br>No. 5 Syr  | racuse                     | e Broug   | ht dov                         |  | ACC<br>FREE<br>Seaso<br>Caree<br>ACC<br>Seaso<br>Caree<br>ACC<br>ASSI<br>Seaso<br>Caree<br>ACC   | THROW AT<br>r 5, Twice<br>UNDS<br>n 5<br>TTS<br>n<br>KS<br>n 3<br>r<br>1, six time<br>LS<br>n                           | vood (12/3<br>2 vs V<br>TEMPTS<br>5 vs M<br>b, last vs. M<br>4 vs V<br>9 vs Oklahn<br>4 vs V<br>2 vs M<br>2 vs M<br>3 vs Oklahn<br>2 vs M<br>2 vs M<br>2 vs M<br>2 vs M   | 0/09), vs<br>Vake For<br>Ionmout<br>Vake For<br>oma Star<br>oma Star<br>Vake For<br>Ionmout<br>S vs UMI<br>Vake For<br>Ionmout   | WF (2/16/10<br>est (2/16/10<br>th (11/14/11<br>th (11/14/11<br>est (2/16/10<br>te (11/25/11<br>est (2/16/10<br>th (11/14/11<br>ate (2/10/10<br>est (2/16/10<br>est (2/16/10<br>th (11/14/11<br>h (11/14/11)  |
| Saw 14 minutes of<br>rebounds against <i>i</i><br>high nine rebound  | f action in s<br>Monmouth<br>ds and adde   | eason ope<br>Scored f<br>d a seasor                                   | ener again:<br>three poin<br>h-best thre  | st East Tenr<br>ts against N<br>e blocks ag                                     | nessee S<br>No. 5 Syn<br>gainst O                                    | racuse<br>klahoi           | e Broug<br>ma State.                              | STIC                           | wn a caree   | ACC<br>FREE<br>Seaso<br>Caree<br>ACC<br>Seaso<br>Caree<br>ACC<br>BLOO<br>Seaso<br>Caree<br>ACC<br>Seaso<br>Caree<br>ACC                                  | THROW AT<br>r 5, Twice<br>UNDS<br>n 5<br>TTS<br>n 1, six time<br>LS<br>n 1, thr   | vood (12/3<br>2 vs V<br>FEMPTS<br>5 vs M<br>b, last vs. M<br>4 vs V<br>9 vs Oklahn<br>4 vs V<br>2 vs M<br>2 vs M<br>2 vs M<br>2 vs M<br>2 vs M<br>2 vs M  | 0/09), vs<br>Vake For<br>Ionmout<br>Vake For<br>oma Star<br>oma Star<br>Vake For<br>Ionmout<br>Monmou<br>at NC St<br>oma Star<br>5 vs UMI<br>Vake For<br>Ionmout<br>onmout | WF (2/16/10<br>est (2/16/10<br>est (2/16/10<br>th (11/14/11<br>est (2/16/10<br>te (11/25/11<br>est (2/16/10<br>th (11/14/11<br>ate (2/10/10<br>te (11/25/11<br>BC (12/22/09<br>est (2/16/10<br>th (11/14/11)<br>h (11/14/11)<br>uke (2/21/10                 |
| Saw 14 minutes of<br>rebounds against /<br>high nine rebound   | f action in s<br>Monmouth  | eason ope<br>Scored f<br>d a seasor                                   | ener again<br>three point   | st East Tenr<br>ts against N<br>e blocks ag                                     | nessee S<br>No. 5 Syn<br>Jainst O<br>Solorithic<br>CARI<br>-Pct.     | EER<br>FTM                 | e Broug<br>ma State.                              | STIC                           | wn a caree   | ACC<br>FREE<br>Seaso<br>Caree<br>ACC<br>Seaso<br>Caree<br>ACC<br>ASSI<br>Seaso<br>Caree<br>ACC<br>BLOO<br>Seaso<br>Caree<br>ACC                          | THROW AT<br>r 5, Twice<br>UNDS<br>n 5<br>TTS<br>n<br>KS<br>n 3<br>r<br>1, six time<br>LS<br>n                           | vood (12/3<br>2 vs V<br>TEMPTS<br>5 vs M<br>b, last vs. M<br>4 vs V<br>9 vs Oklahn<br>4 vs V<br>2 vs M<br>2 vs M<br>3 vs Oklahn<br>2 vs M<br>2 vs M<br>2 vs M<br>2 vs M   | 0/09), vs<br>Vake For<br>Ionmout<br>Vake For<br>oma Star<br>oma Star<br>Vake For<br>Ionmout<br>S vs UMI<br>Vake For<br>Ionmout   | WF (2/16/10<br>est (2/16/10<br>th (11/14/11<br>th (11/14/11<br>est (2/16/10<br>te (11/25/11<br>te (11/25/11<br>est (2/16/10<br>th (11/14/11<br>ate (2/10/10<br>te (11/25/11<br>BC (12/22/09<br>est (2/16/10<br>th (11/14/11<br>h (11/14/11)                  |
| 09-10 21-0<br>10-11 4-0  | f action in s<br>Monmouth<br>ds and adde<br><u>Min-Avg.</u><br>165-7.9<br>21-5.3 | reason ope<br>Scored f<br>d a seasor<br><b>FGM-F</b><br>12-34<br>1-4- | GA-Pct.<br>4353<br>250  | st East Tenn<br>ts against N<br>e blocks ag<br><b>3FG-FGA</b><br>0-000<br>0-000 | CARI<br>-Pct.<br>00  | EER<br>FTM<br>7-<br>0      | <b>STATI</b><br><b>I-FTA-Pc</b><br>14500<br>-0000 | STIC                           | wn a caree<br><b>S</b><br><b>DffDef.</b><br>20-17<br>1-1 | ACC<br>FREE<br>Seaso<br>Caree<br>ACC<br>ASSI<br>Seaso<br>Caree<br>ACC<br>BLOO<br>Seaso<br>Caree<br>ACC<br>Seaso<br>Caree<br>ACC<br>Seaso<br>Caree<br>ACC | THROW AT<br>r<br>5, Twice<br>UNDS<br>n<br>STS<br>n<br>1, six time<br>LS<br>n<br>1, six time<br>LS<br>A-TO<br>3-6<br>0-0 | vood (12/3<br>2 vs V<br>TEMPTS<br>5 vs M<br>b, last vs. M<br>4 vs V<br>2 vs M<br>2 vs Oklahe<br>4 vs V<br>2 vs M<br>2 vs M 2 vs M<br>2 vs M 2 vs M                   | 0/09), vs<br>Vake For<br>Ionmout<br>Vake For<br>oma Star<br>oma Star<br>Vake For<br>Ionmout<br>At NC St<br>Oma Star<br>5 vs UMI<br>Vake For<br>Ionmout<br>ast at Du        | est (2/16/10<br>th (11/14/11<br>th (11/14/11<br>est (2/16/10<br>te (11/25/11<br>te (11/25/11<br>est (2/16/10<br>th (11/14/11<br>hth (11/14/11<br>BC (12/22/09<br>est (2/16/10<br>th (11/14/11)<br>uke (2/21/10<br><b>TP-Avg.</b><br>31-1.5<br>2-0.5          |
| Saw 14 minutes of<br>rebounds against r<br>high nine rebound<br>Year GP-GS   | f action in s<br>Monmouth<br>ds and adde<br>Min-Avg.<br>165-7.9                  | FGM-F<br>12-34<br>12-34<br>1-4-<br>5-14                               | ener again:<br>three poin<br>h-best thre<br>h-best thre<br><b>GA-Pct.</b><br>4353 | st East Tenn<br>ts against N<br>e blocks ag<br><b>3FG-FGA</b><br>0-000          | CARI<br>Possee S<br>No. 5 Syn<br>Jainst O<br>Post.<br>D0<br>D0<br>D0 | EER<br>FTM<br>7-<br>0<br>3 | STATI<br>I-FTA-Pc<br>-14500                       | STIC                           | Nn a caree<br>S<br>OffDef.<br>20-17                      | ACC<br>FREE<br>Seaso<br>Caree<br>ACC<br>ASSI<br>Seaso<br>Caree<br>ACC<br>BLOO<br>Seaso<br>Caree<br>ACC<br>Seaso<br>Caree<br>ACC<br>Seaso<br>Caree<br>ACC | THROW AT<br>r 5, Twice<br>UNDS<br>n 5<br>TTS<br>n 1, six time<br>LS<br>n 1, thr<br>1, thr<br>A-TO<br>3-6                | vood (12/3<br>2 vs V<br>TEMPTS<br>5 vs M<br>b, last vs. M<br>4 vs V<br>2 vs M<br>2 vs Oklahe<br>4 vs V<br>2 vs M<br>2 vs M 2 vs M<br>2 vs M<br>2 vs M 2 vs M | 0/09), vs<br>Vake For<br>Ionmout<br>Vake For<br>oma Star<br>oma Star<br>Vake For<br>Ionmout<br>at NC St<br>oma Star<br>5 vs UMI<br>Vake For<br>Ionmout<br>ast at Du        | WF (2/16/10<br>est (2/16/10<br>est (2/16/10<br>th (11/14/11<br>est (2/16/10<br>te (11/25/11<br>est (2/16/10<br>th (11/14/11<br>est (2/10/10<br>te (11/25/11<br>BC (12/22/09<br>est (2/16/10<br>th (11/14/11)<br>h (11/14/11)<br>h (11/14/11)<br>uke (2/21/10 |

## **JARELL EDDIE**

## SOPHOMORE • FORWARD • 6-7 • 209 CHARLOTTE, N.C. • THE CANNON SCHOOL

|   |                                    | S  | EASON   | STATIST   | ICS_  |   |  |                                 |   |                                   | SEASC  |  | REEF  | GAM  | IE HIGH  |
|---|------------------------------------|--|---|---|---|---|--|---------------------------------|---|-----------------------------------|--|--|---|--|--|
| <b>Opponent</b><br>EAST TENNENSSEE ST.<br>MONMOUTH#<br>FIU#<br>vs. Syracuse^                            | <b>Min</b><br>20<br>18<br>20<br>35 | <b>FG-A-%</b><br>3-7429<br>4-4-1.000<br>0-3000<br>6-14429  | <b>3FG-A-%</b><br>1-3333<br>3-3-1.000<br>0-1000<br>2-6333 | <b>FT-A-%</b><br>1-1-1.000<br>2-2-1.000<br>0-0000<br>3-4750 |   | 1<br>2<br>2   | <b>) Blk</b><br>1 1<br>1 0<br>2 0<br>0 2 | <b>Stl</b><br>0<br>1<br>1<br>0  | Pts<br>8<br>13<br>0<br>17                         |                                   | POINTS<br>Season<br>Career<br>ACC  |  | 17 vs #<br>e, last vs #   | 5 Syracu<br>5 Syracu   | ise (11/23/ <sup>2</sup><br>ise (11/23/ <sup>2</sup><br>rest (2/22/ <sup>2</sup>   |
| vs. Óklahoma State^<br>ST. BONAVENTURE<br>at Minnesota%<br>KANSAS STATE<br>at Rhode Island              | 17                                 | 0-4000   | 0-3000  | 4-4-1.000   | 1-6-7   |   | 1 0                                      | 0                               | 4   |                                   | MINUTE<br>Season<br>Career<br>ACC  | ES PLAYEI  | 35 vs #<br>35 vs #  | 5 Syracu   | ise (11/23/<br>ise (11/23/<br>rest (2/22/  |
| NORFOLK STATE<br>CAMPBELL<br>EASTERN MICHIGAN<br>at Oklahoma State<br>at Wake Forest*<br>FLORIDA STATE* |                                    |  |   |   |   |   |  |                                 |   | J                                 | FIELD G<br>Season<br>Career<br>ACC   | OALS MA  | 6 vs #<br>, last vs #   | 5 Syracu   | ise (11/23/<br>ise (11/23/<br>rest (2/22/  |
| at Boston College*<br>NORTH CAROLINA*<br>at Virginia*<br>BYU<br>at Maryland*                            |                                    |  |   |   |   |   |  |                                 |   |                                   | FIELD G<br>Season<br>Career<br>ACC   | OAL ATT  | 14 vs #<br>14 vs #  | 5 Syracu   | se (11/23/ <sup>^</sup><br>se (11/23/ <sup>^</sup><br>rest (2/22/ <sup>^</sup>   |
| DUKE*<br>CLEMSON*<br>at Miami*<br>BOSTON COLLEGE*<br>at Florida State*<br>GEORGIA TECH*                 |                                    |  |   |   |   |   |  |                                 |   |                                   | <b>3-PT FIE</b><br>Season<br>Career<br>ACC   | 3, Twice   | 3 vs M<br>e, last vs M  | Monmou<br>Monmou   | th (11/14/1<br>th (11/14/<br>rest (2/22/1  |
| GEORGIA TECH*<br>VIRGINIA*<br>at Duke*<br>at Clemson*<br>NC STATE*                                      |                                    |  |   |   |   |   |  |                                 |   |                                   | <b>3-PT FIE</b><br>Season<br>Career<br>ACC   | ELD GOAL   | 6 vs #<br>6 vs #  | 5 Syracu<br>5 Syracu   | se (11/23/<br>se (11/23/<br>WF (2/22/  |
| *- ACC games; # - NIT Season  | n Tip-Off (Black                   | sburg, Va.).; ^-   | NIT Season Tip-C  | Off (New York, N.Y.);                                       | ; % - Big 1                                     | 0/ACC Cha   | lenge                                    |                                 |   |                                   | Season   | IROWS M  | l vs Oklah  |  | nte (11/25/  |
|   |                                    |  |   |   |   |   |  |                                 |   |                                   | Career<br>ACC  |  |   |  | lary's (1/2/´<br>rest (1/15/´  |
| Scored eight point  | to in first                        |  |   | 12 NOTE   |   |   | idn't m                                  | ice a c                         | shot as h   |                                   | ACC<br>FREE TH   |  | 4 vs<br>TEMPTS<br>acuse (11<br>MSM (1/  | Wake Fo<br>//23) & v:<br>2/11), vs   |  |
| dropped 13 points<br>rebounds and also  | and wen<br>had two                 | career sta<br>t 3-for-3 f<br>assists aga   | rt against<br>fromt three<br>ainst FIU                    | East Tennes<br>-point range<br>Tallied a ca                 | see Sta<br>e agaii<br>ireer-hi                  | nst Mo<br>igh 17  | nmouth<br>points a                       | Gra<br>Ind dis                  | abbed fiv<br>shed out                             | /e<br>a                           | ACC<br>FREE TH<br>Season 4<br>Career   | 4 vs #5 Syr<br>6 vs<br>NDS   | 4 vs Y<br>TEMPTS<br>Facuse (11<br>MSM (1/<br>6 vs Y<br>7 vs Oklah<br>9 at   | Wake Fo<br>1/23) & v<br>2/11), vs<br>Wake Fo<br>noma Sta<br>Wake Fo  | rest (1/15/<br>s OSU (11/2<br>WF (1/15/<br>rest (1/15/<br>nte (11/25/1<br>rest (2/22/  |
| dropped 13 points rebounds and also   | and wen<br>had two                 | career sta<br>t 3-for-3 f<br>assists aga   | rt against<br>fromt three<br>ainst FIU                    | East Tennes<br>-point range<br>Tallied a ca                 | see Sta<br>e agaii<br>ireer-hi                  | nst Mo<br>igh 17  | nmouth<br>points a                       | Gra<br>Ind dis                  | abbed fiv<br>shed out                             | /e<br>a                           | ACC<br>FREE TH<br>Season 4<br>Career<br>ACC<br>REBOUI<br>Season<br>Career  | 4 vs #5 Syr<br>6 vs<br>NDS   | 4 vs <sup>1</sup><br>TEMPTS<br>acuse (11<br>MSM (1/<br>6 vs <sup>1</sup><br>7 vs Oklah<br>9 at <sup>1</sup><br>9 at <sup>1</sup><br>5 vs #<br>5 vs #  | Wake Fo<br>1/23) & v:<br>2/11), vs<br>Wake Fo<br>noma Sta<br>Wake Fo<br>Wake Fo<br>Wake Fo<br>5 Syracu<br>5 Syracu   | rest (1/15/<br>s OSU (11/2<br>WF (1/15/  |
| dropped 13 points rebounds and also   | and wen<br>had two                 | career sta<br>t 3-for-3 f<br>assists aga   | rt against<br>fromt three<br>ainst FIU                    | East Tennes<br>-point range<br>Tallied a ca                 | see Sta<br>e agaii<br>ireer-hi                  | nst Mo<br>igh 17  | nmouth<br>points a                       | Gra<br>Ind dis                  | abbed fiv<br>shed out                             | /e<br>a                           | ACC<br>FREE TH<br>Season 4<br>Career<br>ACC<br>REBOUI<br>Season<br>Career<br>ACC<br>ASSISTS<br>Season<br>Career  | 4 vs #5 Syr<br>6 vs<br>NDS<br>7                                      | 4 vs <sup>1</sup><br><b>TEMPTS</b><br>acuse (11<br>MSM (1/<br>6 vs <sup>1</sup><br>7 vs Oklah<br>9 at <sup>1</sup><br>9 at <sup>1</sup><br>5 vs #<br>2 vs <sup>4</sup><br>2 vs <sup>4</sup><br>3 at Ka  | Wake Fo<br>1/23) & v.<br>2/11), vs<br>Wake Fo<br>Wake Fo<br>Wake Fo<br>Wake Fo<br>5 Syracu<br>Wake Fo<br>5 Syracu<br>Wake Fo   | rest (1/15/<br>s OSU (11/2<br>WF (1/15/<br>rest (1/15/<br>rest (2/22/<br>rest (2/22/<br>rest (2/22/<br>sse (11/23/<br>sse (11/23/  |
| Scored eight point<br>dropped 13 points<br>rebounds and also<br>career-best five ass                    | and wen<br>had two                 | career sta<br>t 3-for-3 f<br>assists aga   | rt against<br>fromt three<br>ainst FIU                    | East Tennes<br>-point range<br>Tallied a ca                 | see Sta<br>e agaii<br>ireer-hi                  | nst Mo<br>igh 17  | nmouth<br>points a                       | Gra<br>Ind dis                  | abbed fiv<br>shed out                             | /e<br>a                           | ACC<br>FREE TH<br>Season 4<br>Career<br>ACC<br>REBOUI<br>Season<br>Career<br>ACC<br>ASSISTS<br>Season<br>Career<br>ACC<br>BLOCKS<br>Season<br>Career   | 4 vs #5 Syr<br>6 vs<br>NDS 7<br>5                                    | 4 vs <sup>1</sup><br><b>TEMPTS</b><br>acuse (11<br>MSM (1/<br>6 vs <sup>1</sup><br>7 vs Oklah<br>9 at <sup>1</sup><br>9 at <sup>1</sup><br>5 vs #<br>2 vs <sup>4</sup><br>2 vs <sup>4</sup><br>3 at Ka<br>1, 3x-last<br>nmouth (<br>1, 6x   | Wake Fo<br>1/23) & v.<br>2/11), vs<br>Wake Fo<br>Wake Fo<br>Wake Fo<br>Wake Fo<br>S Syracu<br>Wake Fo<br>5 Syracu<br>Wake Fo<br>5 Syracu<br>Wake Fo<br>11/14), v<br>-last vs F                               | rest (1/15/<br>s OSU (11/2<br>WF (1/15/<br>rest (1/15/<br>rest (1/25/1<br>rest (2/22/<br>rest (2/22/<br>rest (2/22/<br>rest (2/22/<br>rest (2/22/<br>rest (1/23/<br>rest (1/15/<br>see (11/23/<br>ite (11/16/  |
| dropped 13 points rebounds and also   | and wen<br>had two                 | career sta<br>t 3-for-3 f<br>assists aga   | rt against<br>fromt three<br>ainst FIU                    | East Tennes<br>-point range<br>Tallied a ca                 | see Sta<br>e agaii<br>ireer-hi                  | nst Mo<br>igh 17  | nmouth<br>points a                       | Gra<br>Ind dis                  | abbed fiv<br>shed out                             | /e<br>a                           | ACC<br>FREE TH<br>Season 4<br>Career<br>ACC<br>REBOUI<br>Season<br>Career<br>ACC<br>Season<br>Career<br>ACC<br>Season<br>Career<br>ACC<br>Season<br>Career<br>Career<br>Career<br>Career<br>Career<br>Career<br>Career<br>Career<br>Career<br>Career<br>Career<br>Career<br>Career<br>Career<br>Career<br>Career<br>Career<br>Career<br>Career<br>Career<br>Career<br>Career<br>Career<br>Career<br>Career<br>Career<br>Career<br>Career<br>Career<br>Career<br>Career<br>Career<br>Career<br>Career<br>Career<br>Career<br>Career<br>Career<br>Career<br>Career<br>Career<br>Career<br>Career<br>Career<br>Career<br>Career<br>Career<br>Career<br>Career<br>Career<br>Career<br>Career<br>Career<br>Career<br>Career<br>Career<br>Career<br>Career<br>Career<br>Career<br>Career<br>Career<br>Career<br>Career<br>Career<br>Career<br>Career<br>Career<br>Career<br>Career<br>Career<br>Career<br>Career<br>Career<br>Career<br>Career<br>Career<br>Career<br>Career<br>Career<br>Career<br>Career<br>Career<br>Career<br>Career<br>Career<br>Career<br>Career<br>Career<br>Career<br>Career<br>Career<br>Career<br>Career<br>Career<br>Career<br>Career<br>Career<br>Career<br>Career<br>Career<br>Career<br>Career<br>Career<br>Career<br>Career<br>Career<br>Career<br>Career<br>Career<br>Career<br>Career<br>Career<br>Career<br>Career<br>Career<br>Career<br>Career<br>Career<br>Career<br>Career<br>Career<br>Career<br>Career<br>Career<br>Career<br>Career<br>Career<br>Career<br>Career<br>Career<br>Career<br>Career<br>Career<br>Career<br>Career<br>Career<br>Career<br>Career<br>Career<br>Career<br>Career<br>Career<br>Career<br>Career<br>Career<br>Career<br>Career<br>Career<br>Career<br>Career<br>Career<br>Career<br>Career<br>Career<br>Career<br>Career<br>Career<br>Career<br>Career<br>Career<br>Career<br>Career<br>Career<br>Career<br>Career<br>Career<br>Career<br>Career<br>Career<br>Career<br>Career<br>Career<br>Career<br>Career<br>Career<br>Career<br>Career<br>Career<br>Career<br>Career<br>Career<br>Career<br>Career<br>Career<br>Career<br>Career<br>Career<br>Career<br>Career<br>Career<br>Career<br>Career<br>Career<br>Career<br>Career<br>Career<br>Career<br>Career<br>Career<br>Career<br>Career<br>Career<br>Career<br>Career<br>Career<br>Career<br>Career<br>Career<br>Career<br>Career<br>Career<br>Career<br>Career<br>Career<br>Career<br>Career<br>Career<br>Career<br>Career<br>Career<br>Career<br>Career<br>Career<br>Career<br>Career<br>Career<br>Career<br>Career<br>Career<br>Career<br>Career<br>Career<br>Career<br>Career<br>Career<br>Career<br>Career<br>Career<br>Career<br>Career<br>Ca | 4 vs #5 Syr<br>6 vs<br>NDS 7<br>5                                    | 4 vs <sup>1</sup><br><b>TEMPTS</b><br>acuse (11<br>MSM (1/<br>6 vs <sup>1</sup><br>7 vs Oklah<br>9 at <sup>1</sup><br>9 at <sup>1</sup><br>5 vs #<br>2 vs <sup>4</sup><br>2 vs <sup>4</sup><br>3 at Ka<br>1, 3x-last<br>nmouth (<br>1, 6x   | Wake Fo<br>1/23) & v.<br>2/11), vs<br>Wake Fo<br>Wake Fo<br>Wake Fo<br>Wake Fo<br>S Syracu<br>Wake Fo<br>5 Syracu<br>Wake Fo<br>5 Syracu<br>Wake Fo<br>11/14), v<br>-last vs F                               | rest (1/15/<br>s OSU (11/2<br>WF (1/15/<br>rest (1/15/<br>rest (1/15/<br>rest (2/22/<br>rest (2/22/<br>rest (2/22/<br>rest (2/22/<br>rest (2/22/<br>rest (1/23/<br>rest (1/23/<br>rest (1/15/<br>rest (1/16/<br>rland (2/5/<br>rs. FIU (11/<br>flU (11/15/   |
| dropped 13 points rebounds and also   | and wen<br>had two                 | career sta<br>t 3-for-3 f<br>assists aga   | rt against<br>fromt three<br>ainst FIU                    | East Tennes:<br>-point rang<br>Tallied a ca<br>ought down   | see Sta<br>e agaii<br>ireer-hi<br>seven         | nst Mo<br>igh 17<br>boards                                  | nmouth<br>points a                       | Gra<br>nd dis<br>Oklah          | abbed fiv   | /e<br>a                           | ACC<br>FREE TH<br>Season 4<br>Career<br>ACC<br>REBOUI<br>Season<br>Career<br>ACC<br>Season<br>Career<br>ACC<br>Season<br>Career<br>ACC<br>Season<br>Career<br>Career<br>Career<br>Career<br>Career<br>Career<br>Career<br>Career<br>Career<br>Career<br>Career<br>Career<br>Career<br>Career<br>Career<br>Career<br>Career<br>Career<br>Career<br>Career<br>Career<br>Career<br>Career<br>Career<br>Career<br>Career<br>Career<br>Career<br>Career<br>Career<br>Career<br>Career<br>Career<br>Career<br>Career<br>Career<br>Career<br>Career<br>Career<br>Career<br>Career<br>Career<br>Career<br>Career<br>Career<br>Career<br>Career<br>Career<br>Career<br>Career<br>Career<br>Career<br>Career<br>Career<br>Career<br>Career<br>Career<br>Career<br>Career<br>Career<br>Career<br>Career<br>Career<br>Career<br>Career<br>Career<br>Career<br>Career<br>Career<br>Career<br>Career<br>Career<br>Career<br>Career<br>Career<br>Career<br>Career<br>Career<br>Career<br>Career<br>Career<br>Career<br>Career<br>Career<br>Career<br>Career<br>Career<br>Career<br>Career<br>Career<br>Career<br>Career<br>Career<br>Career<br>Career<br>Career<br>Career<br>Career<br>Career<br>Career<br>Career<br>Career<br>Career<br>Career<br>Career<br>Career<br>Career<br>Career<br>Career<br>Career<br>Career<br>Career<br>Career<br>Career<br>Career<br>Career<br>Career<br>Career<br>Career<br>Career<br>Career<br>Career<br>Career<br>Career<br>Career<br>Career<br>Career<br>Career<br>Career<br>Career<br>Career<br>Career<br>Career<br>Career<br>Career<br>Career<br>Career<br>Career<br>Career<br>Career<br>Career<br>Career<br>Career<br>Career<br>Career<br>Career<br>Career<br>Career<br>Career<br>Career<br>Career<br>Career<br>Career<br>Career<br>Career<br>Career<br>Career<br>Career<br>Career<br>Career<br>Career<br>Career<br>Career<br>Career<br>Career<br>Career<br>Career<br>Career<br>Career<br>Career<br>Career<br>Career<br>Career<br>Career<br>Career<br>Career<br>Career<br>Career<br>Career<br>Career<br>Career<br>Career<br>Career<br>Career<br>Career<br>Career<br>Career<br>Career<br>Career<br>Career<br>Career<br>Career<br>Career<br>Career<br>Career<br>Career<br>Career<br>Career<br>Career<br>Career<br>Career<br>Career<br>Career<br>Career<br>Career<br>Career<br>Career<br>Career<br>Career<br>Career<br>Career<br>Career<br>Career<br>Career<br>Career<br>Career<br>Career<br>Career<br>Career<br>Career<br>Career<br>Career<br>Career<br>Career<br>Career<br>Career<br>Career<br>Career<br>Career<br>Career<br>Career<br>Career<br>Career<br>Career<br>Career<br>Career<br>Career<br>Career<br>Career<br>Career<br>Career<br>Ca | 4 vs #5 Syr<br>6 vs<br>NDS 7<br>5                                    | 4 vs <sup>1</sup><br><b>TEMPTS</b><br>acuse (11<br>MSM (1/<br>6 vs <sup>1</sup><br>7 vs Oklah<br>9 at <sup>1</sup><br>9 at <sup>1</sup><br>5 vs #<br>2 vs <sup>4</sup><br>2 vs <sup>4</sup><br>3 at Ka<br>1, 3x-last<br>nmouth (<br>1, 6x   | Wake Fo<br>1/23) & v.<br>2/11), vs<br>Wake Fo<br>Wake Fo<br>Wake Fo<br>Wake Fo<br>S Syracu<br>Wake Fo<br>5 Syracu<br>Wake Fo<br>5 Syracu<br>Wake Fo<br>11/14), v<br>-last vs F                               | rest (1/15/<br>s OSU (11/2<br>WF (1/15/<br>rest (1/15/<br>rest (1/15/<br>rest (2/22/<br>rest (2/22/<br>rest (2/22/<br>rest (2/22/<br>rest (2/22/<br>rest (1/23/<br>rest (1/23/<br>rest (1/15/<br>rest (1/16/<br>rland (2/5/<br>rs. FIU (11/<br>flU (11/15/   |
| dropped 13 points<br>rebounds and also<br>career-best five ass  | and wen<br>had two<br>ists agains  | career sta<br>t 3-for-3 f<br>assists ag.<br>st No. 5 Syr   | rt against<br>fromt three<br>ainst FIU<br>racuse Bro      | East Tennes:<br>-point rang;<br>Tallied a ca<br>ought down  | see Sta<br>e again<br>reer-hi<br>seven          | nst Mor<br>igh 17<br>boards<br>EER S                        | TATIS                                    | Gra<br>nd dis<br>Oklaho<br>STIC | abbed fiv<br>shed out<br>oma State<br>S<br>ffDef. | ve<br>a<br>e.<br>Reb              | ACC<br>FREE TH<br>Season 4<br>Career<br>ACC<br>REBOUI<br>Season<br>Career<br>ACC<br>Season<br>Career<br>ACC<br>Season<br>Career<br>ACC<br>Season<br>Career<br>ACC<br>Season<br>Career<br>ACC   | 4 vs #5 Syr<br>6 vs<br>NDS<br>7<br>5<br>1 vs Mo<br>1 v<br>1 v<br>1 v | 4 vs <sup>1</sup><br><b>FEMPTS</b><br>acuse (11<br>MSM (1/<br>6 vs <sup>1</sup><br>7 vs Oklah<br>9 at <sup>1</sup><br>9 at <sup>1</sup><br>9 at <sup>1</sup><br>5 vs #<br>2 vs <sup>1</sup><br>2 vs <sup>1</sup><br>2 vs <sup>1</sup><br>3 at Ka<br>1, 3x-last<br>nmouth (<br>1, 6x<br>s WF (1/1)<br><b>Blk</b> | Wake Fo<br>1/23) & v.<br>2/11), vs<br>Wake Fo<br>wake Fo<br>Wake Fo<br>5 Syracu<br>5 Syracu<br>Wake Fo<br>5 Syracu<br>Wake Fo<br>5 Syracu<br>11/14), v.<br>-last vs Fo<br>5/11), at<br>5/11), at<br>5/11, at | rest (1/15/<br>s OSU (11/2<br>WF (1/15/<br>rest (1/15/<br>rest (1/15/<br>rest (2/22/<br>rest (2/22/<br>rest (2/22/<br>rest (2/22/<br>se (11/23/<br>rest (1/12/<br>rest (1/16/<br>land (2/5/<br>wF (2/22/<br>WF (2/22/<br><b>TP-Avg</b>   |
| dropped 13 points<br>rebounds and also<br>career-best five ass<br><u>Year GP-GS 1</u><br>10-11 27-0     | and wen<br>had two<br>ists agains  | career sta<br>t 3-for-3 f<br>assists ag.<br>st No. 5 Syr<br>st No. 5 Syr<br><b>FGM-1</b><br>25-6 | rt against<br>fromt three<br>ainst FIU<br>racuse Bro      | East Tennes:<br>-point rang;<br>Tallied a ca<br>ought down  | see Sta<br>e again<br>reer-hi<br>seven<br>Seven | nst Mor<br>igh 17<br>boards<br>EER S<br><u>FTM-</u><br>22-3 | amouth<br>points a<br>against            | Gra<br>nd dis<br>Oklaho<br>STIC | abbed fiv<br>shed out<br>oma State                | ve<br>a<br>e.<br><b>Reb</b><br>59 | ACC<br>FREE TH<br>Season 4<br>Career<br>ACC<br>REBOUI<br>Season<br>Career<br>ACC<br>BLOCKS<br>Season<br>Career<br>ACC<br>StEALS<br>Season<br>Career<br>ACC   | 4 vs #5 Syr<br>6 vs<br>NDS<br>7<br>5                                 | 4 vs <sup>1</sup><br><b>FEMPTS</b><br>acuse (11<br>MSM (1/<br>6 vs <sup>1</sup><br>7 vs Oklah<br>9 at <sup>1</sup><br>9 at <sup>1</sup><br>9 at <sup>1</sup><br>5 vs #<br>2 vs <sup>1</sup><br>2 vs <sup>4</sup><br>3 at Ka<br>1, 3x-last<br>nmouth (<br>1, 6x<br>s WF (1/1)                                    | Wake Fo<br>(223) & v.<br>2/11), vs<br>Wake Fo<br>wake Fo<br>Wake Fo<br>Wake Fo<br>5 Syracu<br>Wake Fo<br>5 Syracu<br>Wake Fo<br>5 Syracu<br>Wake Fo<br>(11/14), v.<br>-last vs Fo<br>5/11), at               | rest (1/15/<br>s OSU (11/2<br>WF (1/15/<br>rest (1/15/<br>rest (1/15/<br>rest (2/22/<br>rest (2/22/<br>rest (2/22/<br>rest (2/22/<br>rest (1/23/<br>rest (1/ |





# **TYRONE GARLAND**

SOPHOMORE • GUARD • 6-1 • 170 PHILADELPHIA, PA. • JOHN BARTRAM

|   |  | S   | EASON   | STATIS  | <b>FICS</b>                       |                       |   |                                       |                        |                             | SEAS   | ON/ <u>C</u> A                   |   |   | 1E HIGH  |
|---|--|---|---|---|-----------------------------------|-----------------------|---|---------------------------------------|------------------------|-----------------------------|--|----------------------------------|---|---|--|
| <b>Opponent</b><br>EAST TENNENSSEE ST.<br>MONMOUTH#<br>FIU#<br>vs. Syracuse^                              | <b>Min</b><br>24<br>19<br>17<br>7                | <b>FG-A-%</b><br>3-7429<br>7-7-1.000<br>1-4250<br>0-2000                                  | <b>3FG-A-%</b><br>0-3000<br>2-2-1.000<br>0-2000<br>0-0000 | <b>FT-A-%</b><br>7-8875<br>2-3600<br>0-1000<br>0-0000 |                                   | 3<br>1<br>5           | <b>TO Blk</b><br>7 0<br>1 0<br>2 0<br>0 0 | 2<br>1<br>0                           | 13<br>18<br>2          |                             | POINTS<br>Season<br>Career<br>ACC  |                                  |   | /lonmou   | th (11/14/11)<br>th (11/14/11)<br>ami (1/30/11)  |
| vs. Oklahoma State^<br>ST. BONAVENTURE<br>at Minnesota%<br>KANSAS STATE<br>at Rhode Island                | 8  | 2-4500  | 0-1000  | 0-0000  | 2-0-2                             | 0                     | 0 0                                       | 0                                     | 4                      |                             | MINUTE<br>Season<br>Career<br>ACC  | ES PLAYED                        |   | 24 vs ETS   | 5U (11/12/11)<br>5U (11/12/11)<br>rest (1/15/11)   |
| NORFOLK STATE<br>CAMPBELL<br>EASTERN MICHIGAN<br>at Oklahoma State<br>at Wake Forest*<br>FLORIDA STATE*   |  |   |   |   |                                   |                       |   |                                       |                        |                             |  | <b>OALS MA</b><br>3 vs ETSU      | (11/12), v<br>7 vs  | Mt. St. M   | nouth (11/14)<br>ary's (1/2/11)<br>ami (1/30/11)   |
| at Boston College*<br>NORTH CAROLINA*<br>at Virginia*<br>BYU<br>at Maryland*                              |  |   |   |   |                                   |                       |   |                                       |                        |                             |  | <b>OAL ATTE</b><br>7 vs ETSU     | (11/12),<br>9 vs  | Mt. St. M   | nouth (11/14)<br>ary's (1/2/11)<br>rest (1/15/11)  |
| DUKE*<br>CLEMSON*<br>at Miami*<br>BOSTON COLLEGE*<br>at Florida State*                                    |  |   |   |   |                                   |                       |   |                                       |                        |                             | <b>3-PT FIE</b><br>Season<br>Career<br>ACC   | 2, Twice                         | 2 vs N  | /lonmou<br>/lonmou  | th (11/14/11)<br>th (11/14/11)<br>ami (1/30/11)  |
| GEORGIA TECH*<br>VIRGINIA*<br>at Duke*<br>at Clemson*<br>NC STATE*  |  |   |   |   |                                   |                       |   |                                       |                        |                             | Season   | 4 vs WF (1                       | /15/11), \  | 3 vs ETS<br>s Longw   | 5U (11/12/11)<br>ood (1/22/11)<br>rest (1/15/11)   |
| *- ACC games; # - NIT Seasor  | n Tip-Off (Blacks                                | sburg, Va.).; ^-  | NIT Season Tip-C  | חלל (New York, N.Y                                    | ⟨.); % - Big 1                    | 0/ACC C               | hallenge                                  |                                       |                        |                             | FREE TH<br>Season<br>Career<br>ACC   | IROWS M/                         |   | 7 vs ETS  | 5U (11/12/11)<br>5U (11/12/11)<br>and (2/15/11)  |
|   |  |   |   |   |                                   |                       |   |                                       |                        |                             | nee  |                                  |   |   |  |
|   |  | 2   | 2011-201  | 12 NOTE   | ES                                |                       |   |                                       |                        |                             |  | IROW ATT                         |   | 8 vs ETS  | 5U (11/12/11)<br>5U (11/12/11)   |
| Scored 13 points<br>Tennessee State<br>Dished out a ca<br>against Oklahoma                                | . Missed ju<br>reer-high f                       | areer start<br>ust one sl   | , also addi<br>not and tal                                | ng three a<br>lied a care                             | assists i<br>er-high              | 18 p                  | oints ag                                  | gainst                                | Monmo                  | uth                         | FREE TH<br>Season<br>Career<br>ACC<br>REBOUI   | <b>NDS</b><br>2 vs Monm          | 2<br>nouth (11<br>2 vs N  | 8 vs ETS<br>vs Maryl<br>/14) & vs<br>/lonmou  | 5U (11/12/11)<br>5U (11/12/11)<br>and (2/15/11)<br>5 OSU (11/25)<br>th (11/14/11)<br>ech (2/13/11)   |
| Tennessee State<br>Dished out a ca  | . Missed ju<br>reer-high f                       | areer start<br>ust one sl   | , also addi<br>not and tal                                | ng three a<br>lied a care                             | assists i<br>er-high              | 18 p                  | oints ag                                  | gainst                                | Monmo                  | uth                         | FREE TH<br>Season<br>Career<br>ACC<br>REBOUI<br>Season<br>Career   | <b>NDS</b><br>2 vs Monm<br>1, 3x | 2<br>nouth (11<br>2 vs M<br>-last vs G  | 8 vs ETS<br>vs Maryl<br>/14) & vs<br>Aonmou<br>ieorgia To<br>5 vs F<br>5 vs F   | 5U (11/12/11)<br>5U (11/12/11)<br>and (2/15/11)<br>5 OSU (11/25)<br>th (11/14/11)  |
| Tennessee State<br>Dished out a ca  | . Missed ju<br>reer-high f                       | areer start<br>ust one sl   | , also addi<br>not and tal                                | ng three a<br>lied a care                             | assists i<br>er-high              | 18 p                  | oints ag                                  | gainst                                | Monmo                  | uth                         | FREE TH<br>Season<br>Career<br>ACC<br>REBOUI<br>Season<br>Career<br>ACC<br>ASSISTS<br>Season<br>Career   | NDS<br>2 vs Monm<br>1, 3x        | 2<br>nouth (11<br>2 vs M<br>-last vs G  | 8 vs ETS<br>vs Maryl<br>/14) & vs<br>Aonmou<br>ieorgia To<br>5 vs F<br>5 vs F   | 5U (11/12/11)<br>5U (11/12/11)<br>and (2/15/11)<br>5 OSU (11/25)<br>th (11/14/11)<br>ech (2/13/11)<br>IU (11/15/11)<br>IU (11/15/11)   |
| Tennessee State<br>Dished out a ca  | . Missed ju<br>reer-high f                       | areer start<br>ust one sl   | , also addi<br>not and tal                                | ng three a<br>lied a care                             | assists i<br>er-high              | 18 p                  | oints ag                                  | gainst                                | Monmo                  | uth                         | FREE TH<br>Season<br>Career<br>ACC<br>REBOUI<br>Season<br>Career<br>ACC<br>BLOCKS<br>Season<br>Career  | NDS<br>2 vs Monm<br>1, 3x        | 2<br>nouth (11<br>2 vs N<br>-last vs G<br>1, 4x-las<br>2, Twice, I                                    | 8 vs ETS<br>vs Maryl<br>/14) & vs<br>Aonmou<br>eorgia Ta<br>5 vs F<br>5 vs F<br>5 vs F<br>st at Clen  | 5U (11/12/11)<br>5U (11/12/11)<br>and (2/15/11)<br>5 OSU (11/25)<br>th (11/14/11)<br>ech (2/13/11)<br>IU (11/15/11)<br>nson (3/5/11)<br>N/A<br>N/A   |
| Tennessee State<br>Dished out a ca  | . Missed ju<br>reer-high f                       | areer start<br>ust one sl   | , also addi<br>not and tal                                | ng three a<br>lied a care<br>U Grabb                  | assists i<br>eer-high<br>eed two  | 1 18 p                | ooints a<br>ds and a                      | gainst<br>addec                       | : Monmoi<br>l four poi | uth                         | FREE TH<br>Season<br>Career<br>ACC<br>REBOUI<br>Season<br>Career<br>ACC<br>BLOCKS<br>Season<br>Career<br>ACC<br>StEALS<br>Season<br>Career         | NDS<br>2 vs Monm<br>1, 3x        | 2<br>nouth (11<br>2 vs N<br>-last vs G<br>1, 4x-las<br>2, Twice, I                                    | 8 vs ETS<br>vs Maryl<br>/14) & vs<br>Aonmou<br>eorgia Ta<br>5 vs F<br>5 vs F<br>5 vs F<br>st at Clen  | 5U (11/12/11)<br>5U (11/12/11)<br>and (2/15/11)<br>5 OSU (11/25)<br>th (11/14/11)<br>ech (2/13/11)<br>IU (11/15/11)<br>IU (11/15/11)<br>IU (11/15/11)<br>N/A<br>N/A<br>SU (11/12/11)<br>SU (11/12/11)                                      |
| Tennessee State<br>Dished out a ca<br>against Oklahoma  | . Missed ju<br>reer-high f<br>State.             | areer start<br>ust one sl<br>five assist:   | ; also addi<br>not and tal<br>s against FI                | ng three a<br>lied a care<br>U Grabb                  | carsists i<br>eer-high<br>eed two | EER                   | soints and a ds and a                     | gainst<br>addec                       | CS                     | uth<br>ints                 | FREE TH<br>Season<br>Career<br>ACC<br>ASSISTS<br>Season<br>Career<br>ACC<br>BLOCKS<br>Season<br>Career<br>ACC<br>StEALS<br>Season<br>Career<br>ACC | NDS<br>2 vs Monm<br>1, 3x        | 2<br>nouth (11<br>2 vs N<br>-last vs G<br>1, 4x-las<br>2, Twice, I<br>2                               | 8 vs ETS<br>vs Maryl<br>/14) & vs<br>/lonmou<br>eorgia Ta<br>5 vs F<br>5 vs F<br>5 vs F<br>st at Clen<br>2 vs ETS<br>ast vs ETY<br>vs Maryl | SU (11/12/11)<br>SU (11/12/11)<br>and (2/15/11)<br>s OSU (11/25)<br>th (11/14/11)<br>ech (2/13/11)<br>IU (11/15/11)<br>IU (11/15/11)<br>IU (11/15/11)<br>IU (11/12/11)<br>SU (11/12/11)<br>SU (11/12/11)                                   |
| Tennessee State<br>Dished out a ca<br>against Oklahoma  | . Missed ju<br>reer-high f                       | areer start<br>ust one sl<br>five assist:   | , also addi<br>not and tal                                | ng three a<br>lied a care<br>U Grabb                  | CAR                               | 18 p<br>boar          | ooints a<br>ds and a                      | TISTI                                 | : Monmoi<br>l four poi | uth<br>ints<br><b>f. Re</b> | FREE TH<br>Season<br>Career<br>ACC<br>REBOUI<br>Season<br>Career<br>ACC<br>BLOCKS<br>Season<br>Career<br>ACC<br>StEALS<br>Season<br>Career         | NDS<br>2 vs Monm<br>1, 3x        | 2<br>nouth (11<br>2 vs N<br>-last vs G<br>1, 4x-las<br>2, Twice, I                                    | 8 vs ETS<br>vs Maryl<br>/14) & vs<br>Aonmou<br>eorgia Ta<br>5 vs F<br>5 vs F<br>5 vs F<br>st at Clen  | 5U (11/12/11)<br>5U (11/12/11)<br>and (2/15/11)<br>5 OSU (11/25)<br>th (11/14/11)<br>ech (2/13/11)<br>IU (11/15/11)<br>IU (11/15/11)<br>IU (11/15/11)<br>N/A<br>N/A<br>SU (11/12/11)<br>SU (11/12/11)                                      |
| Tennessee Štate<br>Dished out a cal<br>against Oklahoma<br><u>Year GP-GS 1</u><br>10-11 30-0<br>11-12 5-1 | . Missed ju<br>reer-high f<br>State.<br>Min-Avg. | areer start<br>ust one sl<br>five assist:<br>five assist:<br><b>FGM-I</b><br>28-7<br>13-2 | , also addi<br>not and tal<br>s against FI                | ng three a<br>lied a care<br>U Grabb                  | CARI<br>Poct.<br>003              | <b>EER</b><br>14<br>9 | STAT                                      | gainst<br>addec<br>TISTI<br>Pct.<br>7 | CS                     | uth<br>ints<br><b>f. Re</b> | FREE TH<br>Season<br>Career<br>ACC<br>ASSISTS<br>Season<br>Career<br>ACC<br>BLOCKS<br>Season<br>Career<br>ACC<br>SEASON<br>Career<br>ACC           | NDS<br>2 vs Monm<br>1, 3x        | 2<br>nouth (11<br>2 vs N<br>-last vs G<br>1, 4x-las<br>2, Twice, I<br>2<br>2, Twice, I<br>B <b>ik</b> | 8 vs ETS<br>vs Maryl<br>/14) & vs<br>Aonmou<br>eorgia Ta<br>5 vs F<br>5 vs F<br>5 vs F<br>st at Clen<br>2 vs ETS<br>ast vs ETY<br>vs Maryl  | SU (11/12/11)<br>SU (11/12/11)<br>and (2/15/11)<br>s OSU (11/25)<br>th (11/14/11)<br>ech (2/13/11)<br>IU (11/15/11)<br>IU (11/15/11)<br>IU (11/15/11)<br>IU (11/12/11)<br>SU (11/12/11)<br>SU (11/12/11)<br>SU (11/12/11)<br>SU (11/12/11) |



## **ROBERT BROWN**

FRESHMAN • GUARD • 6-5 • 190 CLERMONT, FLA. • HARGRAVE MIL. ACAD.

SEASON STATISTICS

2011-2012 NOTES

FGM-FGA-Pct. 3FG-FGA-Pct.

8-22-.364

13-35-.371

FIU ... Contributed eight points and two steals against Oklahoma State.

GP-GS Min-Avg.

118-23.6

5-0

Year

11-12

FT-A-%

3-4-.750

0-0-.000

0-0-.000

1-4-.250

6-6-1.000

O-D-T

0-3-3 0

0-1-1

0-2-2 3

0-1-1 3

0-1-1 1

Α

3

3FG-A-%

3-7-.429

3-6-.500

0-4-.000

1-2-.500

1-3-.333

Opponent

MONMOUTH#

vs. Syracuse^

at Minnesota%

**KANSAS STATE** 

at Rhode Island NORFOLK STATE

EASTERN MICHIGAN

at Oklahoma State

at Boston College NORTH CAROLINA\*

BOSTON COLLEGE\*

at Florida State\* GEORGIA TECH\*

at Wake Forest\* FLORIDA STATE\*

CAMPBELL

at Virginia\*

at Maryland\* DUKE\*

CLEMSON\*

at Miami\*

VIRGINIA\*

at Duke\*

at Clemson\*

NC STATE\*

BYU

FIU#

EAST TENNENSSEE ST.

vs. Óklahoma State^

ST. BONAVENTURE

Min

26

30

21

17

24

FG-A-%

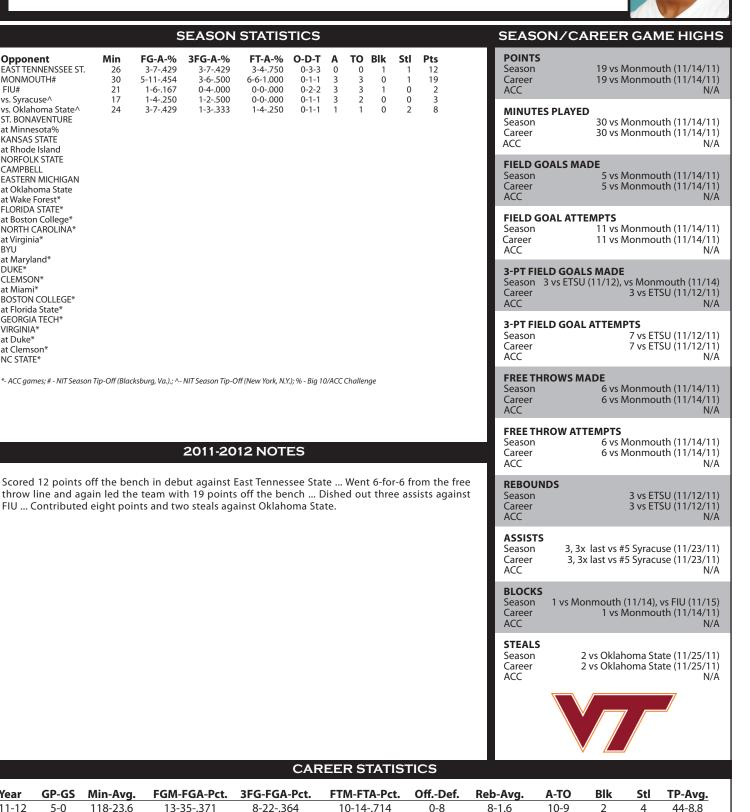
3-7-.429 5-11-.454

1-6-.167

1-4-.250

3-7-.429





# **JOEY van ZEGEREN**



FRESHMAN • FORWARD • 6-10 • 220 HOOGEVEEN, THE NETHERLANDS • CANARIAS

|   |                    | S   | EASON                      | STATIS                                      | rics                                    |           |                                   |                           |                           |      | SEAS                                       | ON/CA     | REE          |                  | IE HIGH                            |
|---|--------------------|---|----------------------------|---|---|-----------|-----------------------------------|---------------------------|---------------------------|------|--|-----------|--------------|------------------|------------------------------------|
| Opponent<br>EAST TENNENSSEE ST.<br>MONMOUTH#<br>FIU#<br>vs. Syracuse^                       | Min<br>2<br>5<br>1 | <b>FG-A-%</b><br>0-0-0.00<br>0-0000<br>0-0000<br>Did Not Play | 0-0000<br>0-0000<br>0-0000 | <b>FT-A-%</b><br>0-0000<br>0-0000<br>0-0000 | <b>O-D-T</b><br>0-0-0<br>0-0-0<br>0-0-0 | 0<br>0    | <b>D Blk</b><br>0 0<br>0 1<br>0 0 | <b>Stl</b><br>0<br>0<br>0 | <b>Pts</b><br>0<br>0<br>0 |      | <b>POINTS</b><br>Season<br>Career<br>ACC   |           |              |                  | N/<br>N/<br>N/                     |
| vs. Oklahoma State^<br>ST. BONAVENTURE<br>at Minnesota%<br>KANSAS STATE<br>at Rhode Island  |                    | Did Not Play  |                            |   |   |           |                                   |                           |                           |      | <b>MINUTI</b><br>Season<br>Career<br>ACC   | ES PLAYED | 5 vs         |                  | th (11/14/1<br>th (11/14/1<br>N/   |
| NORFOLK STATE<br>CAMPBELL<br>EASTERN MICHIGAN<br>at Oklahoma State<br>at Wake Forest*       |                    |   |                            |   |   |           |                                   |                           |                           |      | FIELD G<br>Season<br>Career<br>ACC         | OALS MAI  | DE           |                  | N/<br>N/<br>N/                     |
| FLORIDA STATE*<br>at Boston College*<br>NORTH CAROLINA*<br>at Virginia*<br>BYU<br>Maryland* |                    |   |                            |   |   |           |                                   |                           |                           |      | FIELD G<br>Season<br>Career<br>ACC         | OAL ATTE  | MPTS         |                  | N/<br>N/<br>N/                     |
| at Maryland*<br>DUKE*<br>CLEMSON*<br>at Miami*<br>BOSTON COLLEGE*<br>at Florida State*      |                    |   |                            |   |   |           |                                   |                           |                           |      | <b>3-PT FIE</b><br>Season<br>Career<br>ACC | LD GOAL   | 5 MADI       | E                | N/.<br>N/.<br>N/.                  |
| GEORGIA TECH*<br>VIRGINIA*<br>at Duke*<br>at Clemson*<br>NC STATE*                          |                    |   |                            |   |   |           |                                   |                           |                           |      | <b>3-PT FIE</b><br>Season<br>Career<br>ACC | ELD GOAL  | ATTEM        | PTS              | N/-<br>N/-<br>N/-                  |
| *- ACC games; # - NIT Seaso   | n Tip-Off (Bla     | cksburg, Va.).; ^   | NIT Season Tip-C           | Off (New York, N.                           | Y.); % - Big 10                         | )/ACC Cha | llenge                            |                           |                           |      | FREE TH<br>Season<br>Career<br>ACC         | IROWS MA  | <b>DE</b>    |                  | N/<br>N/<br>N/                     |
|   |                    | 2   | 2011-201                   | 12 NOTE                                     | ĒS                                      |           |                                   |                           |                           |      | <b>FREE TH</b><br>Season<br>Career<br>ACC  | IROW ATT  | EMPTS        |                  | N/<br>N/<br>N/                     |
| Saw two minutes of minutes of action  |                    |   |                            | nst East Ten                                | nessee S                                | State     | Blocke                            | d one                     | shot in f                 | five | <b>REBOUI</b><br>Season<br>Career<br>ACC   | NDS       |              |                  | N/<br>N/<br>N/                     |
|   |                    |   |                            |   |   |           |                                   |                           |                           |      | ASSIST<br>Season<br>Career<br>ACC          | 5         |              |                  | N/<br>N/<br>N/                     |
|   |                    |   |                            |   |   |           |                                   |                           |                           |      | BLOCKS<br>Season<br>Career<br>ACC          | ;         | 1 vs<br>1 vs | Monmou<br>Monmou | th (11/14/11<br>th (11/14/11<br>N/ |
|   |                    |   |                            |   |   |           |                                   |                           |                           |      | <b>STEALS</b><br>Season<br>Career<br>ACC   |           |              |                  | N/.<br>N/.<br>N/.                  |
|   |                    |   |                            |   |   |           |                                   |                           |                           |      |  |           |              |                  |                                    |
|   |                    |   |                            |   | CARE                                    | EER S     | TATI                              | STIC                      | s                         |      |  |           |              |                  | ſ                                  |
|   |                    | 1   |                            |   |   |           |                                   |                           |                           |      |  |           |              |                  |                                    |

# **DORIAN FINNEY-SMITH**

FRESHMAN • FORWARD • 6-8 • 192 PORTSMOUTH, VA. • I.C. NORCOM

|  |                             | SE  | EASONS   | STATIST  | ICS  |                             |  |                           |                                  | SE   | EASON   | /CAR    | EER                             | GAM   | E HIGI  |
|--|-----------------------------|---|--|--|--|-----------------------------|--|---------------------------|----------------------------------|--|---|---------|---------------------------------|---|---|
| <b>Opponent</b><br>EAST TENNENSSEE ST.<br>MONMOUTH#<br>FIU#<br>vs. Syracuse^                   | Min<br>36<br>22<br>34<br>28 | <b>FG-A-%</b><br>2-7286<br>0-2000<br>5-10500<br>1-3333    | <b>3FG-A-%</b><br>0-2000<br>0-0000<br>2-4500<br>0-1000 | <b>FT-A-%</b><br>6-8750<br>1-4250<br>2-2-1.000<br>0-0000 |  | 5<br>3                      | <b>D Blk</b><br>2 4<br>3 0<br>1 0<br>4 1 | <b>Sti</b><br>0<br>2<br>0 | <b>Pts</b><br>10<br>1<br>14<br>2 | Se   | <b>DINTS</b><br>eason<br>areer<br>CC  |         |                                 |   | U (11/15/<br>U (11/15/<br>I   |
| vs. Oklahoma State^<br>sr. BONAVENTURE<br>at Minnesota%<br>KANSAS STATE<br>at Rhode Island     | 38                          | 2-8250  | 2-4500   | 4-8500   | 8-6-14                                     | 1                           | 2 0                                      | 0                         | 10                               | Se   | <b>INUTES P</b><br>eason<br>areer<br>CC   | LAYED   |                                 |   | U (11/12/<br>U (11/12/<br>I   |
| NORFOLK STATE<br>CAMPBELL<br>EASTERN MICHIGAN<br>at Oklahoma State<br>at Wake Forest*          |                             |   |  |  |  |                             |  |                           |                                  | Se   | ELD GOAI<br>eason<br>areer<br>CC  | LS MADE | :                               |   | U (11/15/<br>U (11/15/<br>I   |
| ELORIDA STATE*<br>at Boston College*<br>NORTH CAROLINA*<br>at Virginia*<br>3YU<br>at Maryland* |                             |   |  |  |  |                             |  |                           |                                  | Se<br>Ca   | ELD GOAI<br>eason<br>areer<br>CC  | LATTEM  |                                 |   | U (11/15/<br>U (11/15/<br>I   |
| DUKE <sup>*</sup><br>CLEMSON*<br>at Miami*<br>30STON COLLEGE*<br>at Florida State*             |                             |   |  |  |  |                             |  |                           |                                  | Se   | PT FIELD<br>eason<br>areer<br>CC  | 2 vs F  | IU (11/1                        |   | /OSU (11<br>OSU (11<br>أ  |
| GEORGIA TECH*<br>/IRGINIA*<br>at Duke*<br>at Clemson*<br>NC STATE*                             |                             |   |  |  |  |                             |  |                           |                                  | Se   | PT FIELD<br>ason<br>areer<br>CC   | 4 vs F  | IU (11/1                        | l 5) & vs   | OSU (11/<br>OSU (11/<br>I   |
| - ACC games; # - NIT Season  | ו Tip-Off (Black            | :sburg, Va.).; ^- I                                       | VIT Season Tip-O                                       | ff (New Yrok, N.Y  | ′.); % - Big 10                            | )/ACC Cha                   | llenge                                   |                           |                                  | Se   | REE THRO<br>eason<br>areer<br>CC  | WS MAD  | 6                               |   | U (11/12/<br>U (11/12/<br>I   |
|  |                             | 2   | 2011-201   | 2 NOTE   |  |                             |  |                           |                                  |  | REE THRO  |         |                                 | 2) & vs   | OSU (11/  |
|  |                             |   |  | 2 NOTE   | S  |                             |  |                           |                                  | C  | areer   |         |                                 | 2) & vs   | OSU (11/<br>I   |
| nis debut since Jeff<br>second career dou  | f Allen did<br>ıble-doub    | red 10 poir<br>1 so in 2007<br>Ile with 14                | nts to becor<br>7 Brought<br>points and                | me the firs<br>down seve<br>1 10 rebou                   | t freshm<br>en boarc<br>nds aga            | ls agai<br>inst Fl          | nst Mor<br>J Ear                         | nmout<br>ned th           | h Posted                         | A A  | areer   | 8 vs ET | SU (11/1<br>16                  | 5 vs ETSI   |   |
| nis debut since Jeff<br>second career dou  | f Allen did<br>ıble-doub    | red 10 poir<br>1 so in 2007<br>Ile with 14                | nts to becor<br>7 Brought<br>points and                | me the firs<br>down seve<br>1 10 rebou                   | t freshm<br>en boarc<br>nds aga            | ls agai<br>inst Fl          | nst Mor<br>J Ear                         | nmout<br>ned th           | h Posted                         | A<br>A<br>A<br>A<br>A<br>A<br>A<br>A<br>A<br>A<br>A<br>C<br>A<br>A<br>C<br>A | EBOUNDS<br>ason<br>areer  | 8 vs ET | SU (11/1<br>16<br>16<br>ETSU (1 | 5 vs ETSI<br>5 vs ETSI<br>1/12), v                            | U (11/12/<br>U (11/12/  |
| nis debut since Jeff<br>second career dou  | f Allen did<br>ıble-doub    | red 10 poir<br>1 so in 2007<br>Ile with 14                | nts to becor<br>7 Brought<br>points and                | me the firs<br>down seve<br>1 10 rebou                   | t freshm<br>en boarc<br>nds aga            | ls agai<br>inst Fl          | nst Mor<br>J Ear                         | nmout<br>ned th           | h Posted                         | A A A A A A A A A A A A A A A A A A A  | areer<br>CC<br>EBOUNDS<br>asson<br>areer<br>CC<br>SSISTS<br>eason<br>areer  | 8 vs ET | SU (11/1<br>16<br>16<br>ETSU (1 | 5 vs ETSI<br>5 vs ETSI<br>1/12), v                            | U (11/12/<br>U (11/12/<br>I<br>s FIU (11/<br>s FIU (11/<br>s FIU (11/   |
| his debut since Jeft<br>second career dou  | f Allen did<br>ıble-doub    | red 10 poir<br>1 so in 2007<br>Ile with 14                | nts to becor<br>7 Brought<br>points and                | me the firs<br>down seve<br>1 10 rebou                   | t freshm<br>en boarc<br>nds aga            | ls agai<br>inst Fl          | nst Mor<br>J Ear                         | nmout<br>ned th           | h Posted                         | A A A A A A A A A A A A A A A A A A A  | areer<br>CC<br>EBOUNDS<br>asson<br>areer<br>CC<br>SSISTS<br>asson<br>areer<br>CC                                  | 8 vs ET | SU (11/1<br>16<br>16<br>ETSU (1 | 5 vs ETSI<br>5 vs ETSI<br>1/12), vs<br>1/12), vs<br>1/12), vs | U (11/12/<br>U (11/12/<br>s FIU (11/<br>s FIU (11/<br>s FIU (11/<br>I   |
| Grabbed 16 board:<br>his debut since Jefi<br>second career dou<br>double-double, scr           | f Allen did<br>ıble-doub    | red 10 poir<br>1 so in 2007<br>Ile with 14                | nts to becor<br>7 Brought<br>points and                | me the firs<br>down seve<br>1 10 rebou                   | t freshm<br>en boarc<br>nds aga            | ls agai<br>inst Fl          | nst Mor<br>J Ear                         | nmout<br>ned th           | h Posted                         | A A A A A A A A A A A A A A A A A A A  | areer<br>CC<br>EBOUNDS<br>asson<br>areer<br>CC<br>SSISTS<br>asson<br>areer<br>CC<br>LOCKS<br>asson<br>areer<br>CC | 8 vs ET | SU (11/1<br>16<br>16<br>ETSU (1 | 5 vs ETSI<br>5 vs ETSI<br>1/12), vs<br>1/12), vs<br>1/12), vs | U (11/12/<br>U (11/12/<br>I<br>s FIU (11/<br>s FIU (11/<br>s FIU (11/<br>I<br>U (11/15/<br>U (11/15/<br>U (11/15/ |
| his debut since Jeff<br>second career dou  | f Allen did<br>ıble-doub    | red 10 poir<br>1 so in 2007<br>Ile with 14                | nts to becor<br>7 Brought<br>points and                | me the firs<br>: down seve<br>1 10 rebou<br>1 rebounds   | t freshm<br>en boarc<br>nds aga            | ls agai<br>inst FI<br>Oklah | nst Mor<br>J Ear<br>oma Sta              | nmout<br>ned th<br>ate.   | h Posted<br>hird career          | A A A A A A A A A A A A A A A A A A A  | areer<br>CC<br>EBOUNDS<br>asson<br>areer<br>CC<br>SSISTS<br>asson<br>areer<br>CC<br>LOCKS<br>asson<br>areer<br>CC | 8 vs ET | SU (11/1<br>16<br>16<br>ETSU (1 | 5 vs ETSI<br>5 vs ETSI<br>1/12), vs<br>1/12), vs<br>1/12), vs | U (11/12/<br>U (11/12/<br>I<br>s FIU (11/<br>s FIU (11/<br>s FIU (11/<br>I<br>U (11/15/<br>U (11/15/<br>U (11/15/ |
| his debut since Jefi<br>second career dou<br>double-double, scr                                | f Allen did<br>ıble-doub    | red 10 poir<br>d so in 2007<br>le with 14<br>points and g | nts to becor<br>7 Brought<br>points and<br>grabbing 14 | me the firs<br>: down seve<br>1 10 rebou<br>1 rebounds   | t freshm<br>en board<br>nds aga<br>against | Is agai<br>inst FI<br>Oklah | nst Mor<br>J Ear<br>oma Sta              | stic                      | h Posted<br>hird career          | A A A A A A A A A A A A A A A A A A A  | areer<br>CC<br>EBOUNDS<br>asson<br>areer<br>CC<br>SSISTS<br>eason<br>areer<br>CC<br>EALS<br>eason<br>areer<br>CC  | 8 vs ET | SU (11/1<br>16<br>16<br>ETSU (1 | 5 vs ETSI<br>5 vs ETSI<br>1/12), vs<br>1/12), vs<br>1/12), vs | U (11/12/<br>U (11/12/<br>I<br>s FIU (11/<br>s FIU (11/<br>s FIU (11/<br>I<br>U (11/15/<br>U (11/15/<br>U (11/15/ |



# **C.J. BARKSDALE**

Freshman • Forward • 6-8 • 232 Danville, Va. • Hargrave Mil. Acad.



|   |                           | SE   | EASON S  | STATIST   | ICS                     |             |                       |             |        |                              | S        | EASO   | N/CA     | REER              | GAMI  | E HIGH   |
|---|---------------------------|--|--|---|-------------------------|-------------|-----------------------|-------------|--------|------------------------------|----------|--|----------|-------------------|---|--|
| Opponent<br>EAST TENNENSSEE ST.<br>MONMOUTH#<br>FIU#<br>UN Surgeouse A                                      | Min<br>18<br>20<br>8<br>1 | <b>FG-A-%</b><br>2-6333<br>0-1000<br>1-1-1.000<br>0-0000 | <b>3FG-A-%</b><br>0-0000<br>0-0000<br>0-0000<br>0-0000 | <b>FT-A-%</b><br>1-4250<br>0-0000<br>0-0000<br>0-0000 | 3-4-7<br>2-4-6<br>0-0-0 | 0<br>0<br>0 | <b>TO B</b><br>0<br>1 | 0<br>0<br>1 | 0 0    | <b>s</b><br>5<br>0<br>2<br>0 | 9        | POINTS<br>Season<br>Career<br>ACC  |          |                   |   | U (11/12/1<br>U (11/12/1<br>N  |
| vs. Syracuse^<br>vs. Oklahoma State^<br>ST. BONAVENTURE<br>at Minnesota%<br>KANSAS STATE<br>at Rhode Island | 9                         | 1-1-1.000  | 0-0000   | 1-1-1.000   | 1-0-1<br>1-0-1          |             | 0                     |             |        | 3                            | 9        | MINUTE<br>Season<br>Career<br>ACC  | S PLAYE  | 20 vs N           |   | th (11/14/1<br>th (11/14/1<br>N  |
| NORFOLK STATE<br>CAMPBELL<br>EASTERN MICHIGAN<br>at Oklahoma State<br>at Wake Forest*                       |                           |  |  |   |                         |             |                       |             |        |                              |          | F <b>IELD GO</b><br>Season<br>Career<br>ACC  | DALS MA  | DE                | 2 vs ETS<br>2 vs ETS                          | 5U (11/12/1<br>5U (11/12/1<br>N  |
| FLORIDA STATE*<br>at Boston College*<br>NORTH CAROLINA*<br>at Virginia*<br>BYU<br>at Maryland*              |                           |  |  |   |                         |             |                       |             |        |                              | ŝ        | FIELD GO<br>Season<br>Career<br>ACC  | DAL ATTE | ΕΜΡΤS             | 6 vs ETS<br>6 vs ETS                          | 5U (11/12/1<br>5U (11/12/1<br>N  |
| DUKE*<br>CLEMSON*<br>at Miami*<br>BOSTON COLLEGE*<br>at Florida State*                                      |                           |  |  |   |                         |             |                       |             |        |                              | 9        | <b>B-PT FIE</b><br>Season<br>Career<br>ACC   | LD GOAL  | S MADE            |   | N.<br>N.<br>N.   |
| GEORGIA TECH*<br>VIRGINIA*<br>at Duke*<br>at Clemson*<br>NC STATE*  |                           |  |  |   |                         |             |                       |             |        |                              | 9        | <b>B-PT FIE</b><br>Season<br>Career<br>ACC   | LD GOAL  | ATTEMF            | PTS   | N.<br>N.<br>N  |
| *- ACC games; # - NIT Seaso   | n Tip-Off (Black          | sburg, Va.).; ^-   | NIT Season Tip-C                                       | Off (New York, N.Y                                    | (.); % - Big 1          | 0/ACC (     | Challenge             |             |        |                              | 9        | F <b>REE TH</b><br>Season<br>Career<br>ACC   |          | ETSU (11          |   | OSU (11/2<br>OSU (11/2<br>N  |
|   |                           |  |  |   |                         |             |                       |             |        |                              |          |  |          |                   |   |  |
|   |                           | 2  | 011-201  | 2 NOTE  | S                       |             |                       |             |        |                              | <u> </u> | F <b>REE TH</b><br>Season<br>Career<br>ACC   | ROW ATT  | EMPTS             |   | 5U (11/12/1<br>5U (11/12/1<br>N  |
|   |                           | obed seve  | n boards i   | n season o  | pener                   |             |                       |             |        |                              |          | Season<br>Career   |          | EMPTS             | 4 vs ETS                                      | U (11/12/1   |
| Brought down six l  |                           | obed seve  | n boards i   | n season o  | pener                   |             |                       |             |        |                              |          | Season<br>Career<br>ACC<br>REBOUN<br>Season<br>Career  | DS       | EMPTS             | 4 vs ETS                                      | SU (11/12/1<br>N<br>SU (11/12/1<br>SU (11/12/1   |
| Scored five point:<br>Brought down six I<br>Oklahoma State.   |                           | obed seve  | n boards i   | n season o  | pener                   |             |                       |             |        |                              |          | Season<br>Career<br>ACC<br>REBOUN<br>Season<br>Career<br>ACC<br>ASSISTS<br>Season<br>Career  | DS       | <i>vs</i> FIU (11 | 4 vs ETS<br>7 vs ETS<br>7 vs ETS<br>/15) & vs | U (11/12/1<br>N<br>U (11/12/1<br>U (11/12/1<br>N<br>N<br>N<br>N  |
| Brought down six l  |                           | obed seve  | n boards i   | n season o  | pener                   |             |                       |             |        |                              |          | Season<br>Career<br>ACC<br>REBOUN<br>Season<br>Career<br>ACC<br>ASSISTS<br>Season<br>Career<br>ACC<br>BLOCKS<br>Season<br>Career   | DS       | <i>vs</i> FIU (11 | 4 vs ETS<br>7 vs ETS<br>7 vs ETS<br>/15) & vs | U (11/12/1<br>N<br>U (11/12/1<br>U (11/12/1<br>N<br>N<br>N<br>N<br>N<br>OSU (11/2<br>OSU (11/2                     |
| Brought down six l  |                           | obed seve  | n boards i   | n season o  | pener                   |             |                       |             |        |                              |          | Season<br>Career<br>ACC<br>REBOUN<br>Season<br>Career<br>ACC<br>BLOCKS<br>Season<br>Career<br>ACC<br>SEEALS<br>Season<br>Career  | DS       | <i>vs</i> FIU (11 | 4 vs ETS<br>7 vs ETS<br>7 vs ETS<br>/15) & vs | U (11/12/1<br>N<br>U (11/12/1<br>U (11/12/1<br>N<br>N<br>N<br>N<br>OSU (11/2<br>N<br>OSU (11/2<br>N<br>N<br>N<br>N |
| Brought down six l  |                           | obed seve  | n boards i   | n season o<br>ored three p                            | pener                   | n nine      | e minu <sup>,</sup>   | tes of a    | action |                              |          | Season<br>Career<br>ACC<br>REBOUN<br>Season<br>Career<br>ACC<br>BLOCKS<br>Season<br>Career<br>ACC<br>SEEALS<br>Season<br>Career  | DS       | <i>vs</i> FIU (11 | 4 vs ETS<br>7 vs ETS<br>7 vs ETS<br>/15) & vs | U (11/12/1<br>N<br>U (11/12/1<br>U (11/12/1<br>N<br>N<br>N<br>N<br>OSU (11/2<br>N<br>OSU (11/2<br>N<br>N<br>N<br>N |
| Brought down six l<br>Oklahoma State.   |                           | obed seve  | n boards i   | n season o<br>ored three p                            | opener v                | ER          | e minu <sup>,</sup>   | TIST        | ICS    | against                      |          | Season<br>Career<br>ACC<br>REBOUN<br>Season<br>Career<br>ACC<br>ASSISTS<br>Season<br>Career<br>ACC<br>STEALS<br>Season<br>Career<br>ACC<br>STEALS<br>Season<br>Career<br>ACC | DS       | <i>vs</i> FIU (11 | 4 vs ETS<br>7 vs ETS<br>7 vs ETS<br>/15) & vs | U (11/12/1<br>N<br>U (11/12/1<br>U (11/12/1<br>N<br>N<br>N<br>N<br>OSU (11/2<br>N<br>OSU (11/2<br>N<br>N<br>N<br>N |

## THE STAT CREW SYSTEM Virginia Tech Combined Team Statistics (as of Nov 26, 2011) All games

| RECORD:        | OVERALL | HOME | AWAY | NEUTRAL |
|----------------|---------|------|------|---------|
| ALL GAMES      | 4-1     | 3-0  | 0-1  | 1-0     |
| CONFERENCE     | 0-0     | 0-0  | 0-0  | 0-0     |
| NON-CONFERENCE | 4-1     | 3-0  | 0-1  | 1-0     |

|    |                     |       |      |      | Total   |       | 3-Poi   | nt   | F-Thro | w    | l   | Rebou | nds |      |     |    |    |    |     |     |     |      |
|----|---------------------|-------|------|------|---------|-------|---------|------|--------|------|-----|-------|-----|------|-----|----|----|----|-----|-----|-----|------|
| ## | Player              | gp-gs | min  | avg  | fg-fga  | fg%   | 3fg-fga | 3fg% | ft-fta | ft%  | off | def   | tot | avg  | pf  | dq | а  | to | blk | stl | pts | avg  |
| 05 | Dorenzo Hudson      | 5-5   | 168  | 33.6 | 23-50   | .460  | 5-17    | .294 | 27-31  | .871 | 3   | 13    | 16  | 3.2  | 4   | 0  | 9  | 13 | 0   | 5   | 78  | 15.6 |
| 11 | Erick Green         | 4-4   | 123  | 30.8 | 19-35   | .543  | 9-13    | .692 | 8-10   | .800 | 2   | 8     | 10  | 2.5  | 4   | 0  | 8  | 7  | 1   | 5   | 55  | 13.8 |
| 01 | Robert Brown        | 5-0   | 118  | 23.6 | 13-35   | .371  | 8-22    | .364 | 10-14  | .714 | 0   | 8     | 8   | 1.6  | 10  | 0  | 10 | 9  | 2   | 4   | 44  | 8.8  |
| 31 | Jarell Eddie        | 5-5   | 110  | 22.0 | 13-32   | .406  | 6-16    | .375 | 10-11  | .909 | 1   | 20    | 21  | 4.2  | 17  | 0  | 11 | 5  | 3   | 2   | 42  | 8.4  |
| 15 | Dorian Finney-Smith | 5-5   | 158  | 31.6 | 10-30   | .333  | 4-11    | .364 | 13-22  | .591 | 19  | 35    | 54  | 10.8 | 17  | 0  | 17 | 12 | 5   | 2   | 37  | 7.4  |
| 21 | Tyrone Garland      | 5-1   | 75   | 15.0 | 13-24   | .542  | 2-8     | .250 | 9-12   | .750 | 3   | 1     | 4   | 0.8  | 7   | 0  | 9  | 10 | 0   | 3   | 37  | 7.4  |
| 14 | Victor Davila       | 5-5   | 107  | 21.4 | 14-24   | .583  | 0-0     | .000 | 4-13   | .308 | 8   | 17    | 25  | 5.0  | 20  | 2  | 6  | 9  | 7   | 1   | 32  | 6.4  |
| 04 | Cadarian Raines     | 5-0   | 69   | 13.8 | 5-14    | .357  | 0-0     | .000 | 3-8    | .375 | 8   | 11    | 19  | 3.8  | 13  | 0  | 4  | 1  | 6   | 7   | 13  | 2.6  |
| 42 | C.J. Barksdale      | 5-0   | 56   | 11.2 | 4-9     | .444  | 0-0     | .000 | 2-5    | .400 | 7   | 8     | 15  | 3.0  | 5   | 0  | 1  | 2  | 2   | 0   | 10  | 2.0  |
| 24 | Joey Racer          | 2-0   | 6    | 3.0  | 1-1     | 1.000 | 0-0     | .000 | 0-0    | .000 | 0   | 1     | 1   | 0.5  | 1   | 0  | 0  | 2  | 0   | 0   | 2   | 1.0  |
| 02 | Joey van Zegeren    | 3-0   | 10   | 3.3  | 0-0     | .000  | 0-0     | .000 | 0-0    | .000 | 0   | 0     | 0   | 0.0  | 2   | 0  | 0  | 0  | 1   | 0   | 0   | 0.0  |
|    | Team                |       |      |      |         |       |         |      |        |      | 7   | 10    | 17  |      |     |    |    | 2  |     |     |     |      |
|    | Total               | 5     | 1000 |      | 115-254 | .453  | 34-87   | .391 | 86-126 | .683 | 58  | 132   | 190 | 38.0 | 100 | 2  | 75 | 72 | 27  | 29  | 350 | 70.0 |
|    | Opponents           | 5     | 1000 |      | 102-284 | .359  | 17-82   | .207 | 67-103 | .650 | 70  | 100   | 170 | 34.0 | 102 | -  | 43 | 59 | 15  | 26  | 288 | 57.6 |

| TEAM STATISTICS       |     |     | VT      | OPP     |
|-----------------------|-----|-----|---------|---------|
| SCORING               |     |     | 350     | 288     |
| Points per game       |     |     | 70.0    | 57.6    |
| Scoring margin        |     |     | +12.4   | -       |
| FIELD GOALS-ATT       |     |     | 115-254 | 102-284 |
| Field goal pct        |     |     | .453    | .359    |
| 3 POINT FG-ATT        |     |     | 34-87   | 17-82   |
| 3-point FG pct        |     |     | .391    | .207    |
| 3-pt FG made per gam  | е   |     | 6.8     | 3.4     |
| FREE THROWS-ATT       |     |     | 86-126  | 67-103  |
| Free throw pct        |     |     | .683    | .650    |
| F-Throws made per ga  | me  |     | 17.2    | 13.4    |
| REBOUNDS              |     |     | 190     | 170     |
| Rebounds per game     |     |     | 38.0    | 34.0    |
| Rebounding margin     |     |     | +4.0    | -       |
| ASSISTS               |     |     | 75      | 43      |
| Assists per game      |     |     | 15.0    | 8.6     |
| TURNOVERS             |     |     | 72      | 59      |
| Turnovers per game    |     |     | 14.4    | 11.8    |
| Turnover margin       |     |     | -2.6    | -       |
| Assist/turnover ratio |     |     | 1.0     | 0.7     |
| STEALS                |     |     | 29      | 26      |
| Steals per game       |     |     | 5.8     | 5.2     |
| BLOCKS                |     |     | 27      | 15      |
| Blocks per game       |     |     | 5.4     | 3.0     |
| ATTENDANCE            |     |     | 13389   | 8293    |
| Home games-Avg/Gam    | ne  |     | 3-4463  | 1-8293  |
| Neutral site-Avg/Game |     |     | -       | 1-0     |
| Score by Periods      | 1st | 2nd | Totals  |         |
| Virginia Tech         | 160 | 190 | 350     |         |
| Opponents             | 121 | 167 | 288     |         |

| Date     | Opponent              |   | Score | Att. |
|----------|-----------------------|---|-------|------|
| 11/12/11 | EAST TENNESSEE STATE  | W | 64-53 | 7189 |
| 11/14/11 | MONMOUTH              | W | 91-46 | 3052 |
| 11/15/11 | FLORIDA INTERNATIONAL | W | 78-63 | 3148 |
| 11/23/11 | at SYR                | L | 58-69 | 8293 |
| 11-25-11 | vs OSU                | W | 59-57 | 0    |

\* - Conference game

## THE STAT CREW SYSTEM Virginia Tech Team Game-by-Game Comparison (as of Nov 26, 2011) All games

| Opponent              | 1st   | 2nd   | Score | Mar  | Total FG    | FG Pct    | 3-Pointers | 3FG Pct   | Free Throws | FT Pct    | Rebou | unds | Assist | T/Over | Block | Steal | Fouls |
|-----------------------|-------|-------|-------|------|-------------|-----------|------------|-----------|-------------|-----------|-------|------|--------|--------|-------|-------|-------|
| EAST TENNESSEE STATE  | 24/21 | 40/32 | 64-53 | +11  | 19-48/19-64 | .396/.297 | 5-18/2-17  | .278/.118 | 21-30/13-22 | .700/.591 | 42/39 | +3   | 13/4   | 15/13  | 9/1   | 7/5   | 19/19 |
| MONMOUTH              | 42/24 | 49/22 | 91-46 | +45  | 30-48/15-56 | .625/.268 | 10-15/1-17 | .667/.059 | 21-35/15-29 | .600/.517 | 40/35 | +5   | 20/4   | 14/15  | 6/0   | 8/3   | 24/23 |
| FLORIDA INTERNATIONAL | 33/26 | 45/37 | 78-63 | +15  | 28-54/20-57 | .519/.351 | 7-19/4-16  | .368/.250 | 15-19/19-23 | .789/.826 | 35/29 | +6   | 20/9   | 16/11  | 5/3   | 3/7   | 22/21 |
| SYR                   | 29/27 | 29/42 | 58-69 | (11) | 20-47/28-58 | .426/.483 | 8-19/7-15  | .421/.467 | 10-12/6-8   | .833/.750 | 27/32 | (5)  | 15/17  | 16/9   | 3/6   | 5/8   | 15/14 |
| OSU                   | 32/23 | 27/34 | 59-57 | +2   | 18-57/20-49 | .316/.408 | 4-16/3-17  | .250/.176 | 19-30/14-21 | .633/.667 | 46/35 | +11  | 7/9    | 11/11  | 4/5   | 6/3   | 20/25 |

Note: Game totals are displayed in the format TEAM/OPPONENT for each category

## THE STAT CREW SYSTEM Virginia Tech Points-Rebounds-Assists (as of Nov 26, 2011) All games

|                       |          |       |   | 01         | 02          | 04          | 05         | 11                | 14         | 15         |
|-----------------------|----------|-------|---|------------|-------------|-------------|------------|-------------------|------------|------------|
| Opponent              | Date     | Score |   | BROWN,ROBE | ZEGEREN, JO | RAINES,CAD  | HUDSON,DOR | <b>GREEN,ERIC</b> | DAVILA,VIC | FINNEY-SMI |
| EAST TENNESSEE STATE  | 11/12/11 | 64-53 | W | 12-3-0     | 0-0-0       | 0-2-0       | 9-2-1      | DNP               | 7-6-3      | 10-16-5    |
| MONMOUTH              | 11/14/11 | 91-46 | W | 19-1-3     | 0-0-0       | 5-6-2       | 18-4-3     | 11-2-5            | 6-5-0      | 1-7-3      |
| FLORIDA INTERNATIONAL | 11/15/11 | 78-63 | W | 2-2-3      | 0-0-0       | 2-1-1       | 31-5-2     | 12-2-0            | 11-7-2     | 14-10-5    |
| at SYR                | 11/23/11 | 58-69 | L | 3-1-3      | DNP         | 3-1-0       | 13-2-2     | 14-5-2            | 6-2-0      | 2-7-3      |
| vs OSU                | 11-25-11 | 59-57 | W | 8-1-1      | DNP         | 3-9-1       | 7-3-1      | 18-1-1            | 2-5-1      | 10-14-1    |
|                       |          |       |   |            |             |             |            |                   |            |            |
|                       |          |       |   | 21         | 24          | 31          | 42         |                   |            |            |
| Opponent              | Date     | Score |   | GARLAND,TY | RACER, JOEY | EDDIE, JARE | BARKSDALE, |                   |            |            |
| EAST TENNESSEE STATE  | 11/12/11 | 64-53 | W | 13-0-3     | DNP         | 8-2-1       | 5-7-0      |                   |            |            |
| MONMOUTH              | 11/14/11 | 91-46 | W | 18-2-1     | 0-0-0       | 13-3-2      | 0-6-1      |                   |            |            |
| FLORIDA INTERNATIONAL | 11/15/11 | 78-63 | W | 2-0-5      | 2-1-0       | 0-5-2       | 2-0-0      |                   |            |            |
| at SYR                | 11/23/11 | 58-69 | L | 0-0-0      | DNP         | 17-4-5      | 0-1-0      |                   |            |            |
| vs OSU                | 11-25-11 | 59-57 | W | 4-2-0      | DNP         | 4-7-1       | 3-1-0      |                   |            |            |

## Official Basketball Box Score -- Game Totals -- Final Statistics East Tennessee State vs Virginia Tech 11/12/11 2:00 PM at Cassell Coliseum, Blacksburg, Va.

## East Tennessee State 53 • 0-1

|     |   |     | Total     | 3-Ptr                          |        | Reb | oun                  | ds  |                   |    |   |    |     |     |                            |
|-----|---|-----|-----------|--------------------------------|--------|-----|----------------------|-----|-------------------|----|---|----|-----|-----|----------------------------|
| ##  | Player  |     | FG-FGA    | FG-FGA                         | FT-FTA | Off | Def                  | Tot | PF                | TP | А | то | Blk | Stl | Min                        |
| 41  | BROWN, Isiah  | f   | 2-8       | 0-0                            | 6-9    | 2   | 4                    | 6   | 5                 | 10 | 1 | 0  | 1   | 0   | 27                         |
| 44  | WARD, J.C.  | С   | 0-1       | 0-1                            | 2-2    | 0   | 2                    | 2   | 1                 | 2  | 0 | 0  | 0   | 0   | 16                         |
| 05  | COOLEY, Sheldon   | g   | 5-16      | 0-2                            | 0-1    | 1   | 0                    | 1   | 2                 | 10 | 1 | 3  | 0   | 3   | 37                         |
| 13  | HUBBARD, Tommy  | g   | 0-5       | 0-2                            | 2-2    | 0   | 3                    | 3   | 5                 | 2  | 0 | 1  | 0   | 1   | 35                         |
| 43  | SOLLAZZO, Adam  | g   | 5-14      | 1-3                            | 2-5    | 4   | 3                    | 7   | 1                 | 13 | 2 | 4  | 0   | 0   | 28                         |
| 02  | JONES, Jarvis   |     | 0-1       | 0-1                            | 0-0    | 0   | 0                    | 0   | 1                 | 0  | 0 | 1  | 0   | 0   | 9                          |
| 04  | REMBERT, Rashawn  |     | 0-1       | 0-1                            | 1-2    | 0   | 1                    | 1   | 0                 | 1  | 0 | 0  | 0   | 0   | 4                          |
| 23  | DUBOSE, Marcus  |     | 4-12      | 1-7                            | 0-0    | 2   | 2                    | 4   | 2                 | 9  | 0 | 4  | 0   | 1   | 24                         |
| 34  | PODERIS, Lukas  |     | 3-6       | 0-0                            | 0-1    | 6   | 1                    | 7   | 2                 | 6  | 0 | 0  | 0   | 0   | 20                         |
|     | Team  |     |           |                                |        | 4   | 4                    | 8   |                   |    |   |    |     |     |                            |
|     | Totals  |     | 19-64     | 2-17                           | 13-22  | 19  | 20                   | 39  | 19                | 53 | 4 | 13 | 1   | 5   | 200                        |
| 3FG | 6 % 1st Half: 6-30 20.0%   6 % 1st Half: 0-11 0.0%   6 % 1st Half: 9-13 69.2% | 2nc | d half: 2 | -34 38.2<br>-6 33.3<br>-9 44.4 | % Gan  |     | 9-64<br>2-17<br>3-22 | 11  | .7%<br>.8%<br>.1% |    |   |    |     |     | Deadball<br>ebounds<br>3,2 |

## Virginia Tech 64 • 1-0

|     |   |     | Total                                 | 3-Ptr   |        | Ret                   | ooun | ds  |                   |    |    |    |     |     |                          |
|-----|---|-----|---------------------------------------|---------|--------|-----------------------|------|-----|-------------------|----|----|----|-----|-----|--------------------------|
| ##  | Player  |     | FG-FGA                                | FG-FGA  | FT-FTA | Off                   | Def  | Tot | PF                | TP | Α  | ТО | Blk | Stl | Min                      |
| 14  | Victor Davila   | f   | 3-5                                   | 0-0     | 1-2    | 2                     | 4    | 6   | 3                 | 7  | 3  | 0  | 2   | 0   | 23                       |
| 15  | Dorian Finney-Smith   | f   | 2-7                                   | 0-2     | 6-8    | 4                     | 12   | 16  | 4                 | 10 | 5  | 2  | 4   | 0   | 36                       |
| 31  | Jarell Eddie  | f   | 3-7                                   | 1-3     | 1-1    | 0                     | 2    | 2   | 4                 | 8  | 1  | 1  | 1   | 0   | 20                       |
| 05  | Dorenzo Hudson  | g   | 3-7                                   | 1-3     | 2-3    | 0                     | 2    | 2   | 1                 | 9  | 1  | 4  | 0   | 1   | 37                       |
| 21  | Tyrone Garland  | g   | 3-7                                   | 0-3     | 7-8    | 0                     | 0    | 0   | 3                 | 13 | 3  | 7  | 0   | 2   | 24                       |
| 01  | Robert Brown  |     | 3-7                                   | 3-7     | 3-4    | 0                     | 3    | 3   | 2                 | 12 | 0  | 0  | 1   | 1   | 26                       |
| 02  | Joey van Zegeren  |     | 0-0                                   | 0-0     | 0-0    | 0                     | 0    | 0   | 1                 | 0  | 0  | 0  | 0   | 0   | 2                        |
| 04  | Cadarian Raines   |     | 0-2                                   | 0-0     | 0-0    | 0                     | 2    | 2   | 1                 | 0  | 0  | 0  | 1   | 3   | 14                       |
| 42  | C.J. Barksdale  |     | 2-6                                   | 0-0     | 1-4    | 3                     | 4    | 7   | 0                 | 5  | 0  | 0  | 0   | 0   | 18                       |
|     | Team  |     |                                       |         |        | 1                     | 3    | 4   |                   |    |    | 1  |     |     |                          |
|     | Totals  |     | 19-48                                 | 5-18    | 21-30  | 10                    | 32   | 42  | 19                | 64 | 13 | 15 | 9   | 7   | 200                      |
| 3FC | 5 % 1st Half: 8-24 33.3%<br>5 % 1st Half: 1-10 10.0%<br>7 % 1st Half: 7-8 87.5% | 2nc | l half: 11<br>l half: 4<br>l half: 14 | -8 50.0 | % Gan  | ne: 1<br>ne:<br>ne: 2 | 5-18 | 27  | .6%<br>.8%<br>.0% |    |    |    |     |     | Deadball<br>ebounds<br>6 |

Officials: James Luckie, Roger Ayers, Brian O'Connell Technical fouls: East Tennessee State-None. Virginia Tech-None. Attendance: 7189

| Score by periods     | 1st | 2nd | Total |
|----------------------|-----|-----|-------|
| East Tennessee State | 21  | 32  | 53    |
| Virginia Tech        | 24  | 40  | 64    |

## Official Basketball Box Score -- Game Totals -- Final Statistics Monmouth vs Virginia Tech 11/14/11 7:00 PM at Cassell Coliseum, Blacksburg, Va.

## Monmouth 46 • 0-2

|     |   |     | Total   | 3-Ptr                           |        | Reb                     | oun | ds  |                   |    |   |    |     |     |                          |
|-----|---|-----|---------|---------------------------------|--------|-------------------------|-----|-----|-------------------|----|---|----|-----|-----|--------------------------|
| ##  | Player  |     | FG-FGA  | FG-FGA                          | FT-FTA | Off I                   | Def | Tot | PF                | TP | А | то | Blk | Stl | Min                      |
| 20  | MYERS KEITT, Mike   | f   | 2-9     | 0-2                             | 2-3    | 4                       | 1   | 5   | 0                 | 6  | 0 | 2  | 0   | 1   | 25                       |
| 51  | WAIT, Phill   | С   | 2-4     | 0-0                             | 1-6    | 2                       | 1   | 3   | 2                 | 5  | 0 | 3  | 0   | 0   | 28                       |
| 01  | NESMITH, Dion   | g   | 2-8     | 0-1                             | 4-4    | 0                       | 2   | 2   | 5                 | 8  | 0 | 2  | 0   | 1   | 25                       |
| 02  | STEELE, Jesse   | g   | 2-8     | 1-5                             | 0-0    | 0                       | 1   | 1   | 1                 | 5  | 1 | 3  | 0   | 1   | 29                       |
| 13  | NICHOLAS, Andrew  | g   | 1-6     | 0-3                             | 0-2    | 0                       | 0   | 0   | 3                 | 2  | 1 | 1  | 0   | 0   | 14                       |
| 03  | DILEO, Max  |     | 0-1     | 0-1                             | 0-0    | 1                       | 0   | 1   | 0                 | 0  | 0 | 1  | 0   | 0   | 7                        |
| 10  | CAMPBELL, Will  |     | 1-7     | 0-3                             | 1-3    | 1                       | 4   | 5   | 4                 | 3  | 0 | 2  | 0   | 0   | 22                       |
| 15  | HARRIS, Mykel   |     | 0-3     | 0-2                             | 5-6    | 0                       | 1   | 1   | 4                 | 5  | 0 | 0  | 0   | 0   | 17                       |
| 24  | JAMES, Daniel   |     | 0-1     | 0-0                             | 0-0    | 1                       | 0   | 1   | 1                 | 0  | 1 | 0  | 0   | 0   | 7                        |
| 32  | WAITE, Ed   |     | 5-9     | 0-0                             | 2-5    | 5                       | 6   | 11  | 3                 | 12 | 1 | 1  | 0   | 0   | 26                       |
|     | Team  |     |         |                                 |        | 3                       | 2   | 5   |                   |    |   |    |     |     |                          |
|     | Totals  |     | 15-56   | 1-17                            | 15-29  | 17                      | 18  | 35  | 23                | 46 | 4 | 15 | 0   | 3   | 200                      |
| 3FG | 6 % 1st Half:7-2429.2%6 % 1st Half:1-714.3%7 % 1st Half:9-1752.9% | 2nc | half: 0 | -32 25.0<br>-10 0.0<br>-12 50.0 | % Gan  | ne: 1<br>ne: 1<br>ne: 1 | -17 | 5   | .8%<br>.9%<br>.7% |    |   |    |     |     | Deadball<br>ebounds<br>7 |

## Virginia Tech 91 • 2-0

|     | g  |     |        |                                 |        |                         |      |      |                   |    |    |    |     |     |                          |
|-----|--|-----|--------|---------------------------------|--------|-------------------------|------|------|-------------------|----|----|----|-----|-----|--------------------------|
|     |  |     | Total  | 3-Ptr                           |        | Reb                     | oun  | ds   |                   |    |    |    |     |     |                          |
| ##  | Player   |     | FG-FGA | FG-FGA                          | FT-FTA | Off                     | Def  | Tot  | PF                | TP | Α  | ТО | Blk | Stl | Min                      |
| 14  | Victor Davila  | f   | 2-3    | 0-0                             | 2-6    | 0                       | 5    | 5    | 3                 | 6  | 0  | 2  | 2   | 0   | 18                       |
| 15  | Dorian Finney-Smith  | f   | 0-2    | 0-0                             | 1-4    | 2                       | 5    | 7    | 4                 | 1  | 3  | 3  | 0   | 0   | 22                       |
| 05  | Dorenzo Hudson   | g   | 7-10   | 0-2                             | 4-6    | 0                       | 4    | 4    | 1                 | 18 | 3  | 0  | 0   | 2   | 24                       |
| 11  | Erick Green  | g   | 3-6    | 2-2                             | 3-3    | 0                       | 2    | 2    | 1                 | 11 | 5  | 2  | 1   | 1   | 23                       |
| 31  | Jarell Eddie   | g   | 4-4    | 3-3                             | 2-2    | 0                       | 3    | 3    | 3                 | 13 | 2  | 1  | 0   | 1   | 18                       |
| 01  | Robert Brown   |     | 5-11   | 3-6                             | 6-6    | 0                       | 1    | 1    | 3                 | 19 | 3  | 3  | 0   | 1   | 30                       |
| 02  | Joey van Zegeren   |     | 0-0    | 0-0                             | 0-0    | 0                       | 0    | 0    | 1                 | 0  | 0  | 0  | 1   | 0   | 7                        |
| 04  | Cadarian Raines  |     | 2-4    | 0-0                             | 1-5    | 3                       | 3    | 6    | 3                 | 5  | 2  | 0  | 2   | 2   | 14                       |
| 21  | Tyrone Garland   |     | 7-7    | 2-2                             | 2-3    | 1                       | 1    | 2    | 1                 | 18 | 1  | 1  | 0   | 1   | 19                       |
| 24  | Joey Racer   |     | 0-0    | 0-0                             | 0-0    | 0                       | 0    | 0    | 1                 | 0  | 0  | 2  | 0   | 0   | 5                        |
| 42  | C.J. Barksdale   |     | 0-1    | 0-0                             | 0-0    | 2                       | 4    | 6    | 3                 | 0  | 1  | 0  | 0   | 0   | 20                       |
|     | Team   |     |        |                                 |        | 1                       | 3    | 4    |                   |    |    |    |     |     |                          |
|     | Totals   |     | 30-48  | 10-15                           | 21-35  | 9                       | 31   | 40   | 24                | 91 | 20 | 14 | 6   | 8   | 200                      |
| 3FG | 6 % 1st Half: 16-25 64.0%   6 % 1st Half: 4-7 57.1%   7 % 1st Half: 6-13 46.2% | 2nd |        | -23 60.9<br>-8 75.0<br>-22 68.2 | % Gan  | ne: 3<br>ne: 1<br>ne: 2 | 0-15 | 5 66 | .5%<br>.7%<br>.0% |    |    |    |     |     | Deadball<br>ebounds<br>5 |

Officials: Gene Steratore, Bob Donato, Earl Walton Technical fouls: Monmouth-None. Virginia Tech-None. Attendance: 3052 2011 Dick's Sporting Goods NIT Season Tip-Off East Regional

| Score by periods | 1st | 2nd | Total |
|------------------|-----|-----|-------|
| Monmouth         | 24  | 22  | 46    |
| Virginia Tech    | 42  | 49  | 91    |

## Official Basketball Box Score -- Game Totals -- Final Statistics Florida International vs Virginia Tech 11/15/11 6:00 PM at Cassell Coliseum, Blacksburg, Va.

## Florida International 63 • 1-1

|     |   |     | Total    | 3-Ptr                           |        | Reb                     | oun  | ds  |                   |    |   |    |     |     |                            |
|-----|---|-----|----------|---------------------------------|--------|-------------------------|------|-----|-------------------|----|---|----|-----|-----|----------------------------|
| ##  | Player  |     | FG-FGA   | FG-FGA                          | FT-FTA | Off                     | Def  | Tot | PF                | TP | А | то | Blk | Stl | Min                        |
| 03  | Ferguson, Dominique   | f   | 4-13     | 0-0                             | 3-6    | 3                       | 2    | 5   | 5                 | 11 | 1 | 2  | 2   | 1   | 35                         |
| 11  | Taylor, Phil  | g   | 4-12     | 1-6                             | 4-4    | 0                       | 3    | 3   | 2                 | 13 | 4 | 2  | 0   | 0   | 33                         |
| 14  | Wright, DeJuan  | g   | 2-8      | 1-3                             | 2-2    | 1                       | 3    | 4   | 4                 | 7  | 1 | 2  | 0   | 3   | 31                         |
| 32  | Allen, Jeremy   | g   | 3-9      | 2-5                             | 7-8    | 0                       | 0    | 0   | 2                 | 15 | 1 | 2  | 0   | 2   | 29                         |
| 33  | Akomolafe, Tola   | g   | 4-7      | 0-1                             | 3-3    | 2                       | 5    | 7   | 2                 | 11 | 0 | 1  | 1   | 1   | 35                         |
| 00  | Nunez, Manuel   |     | 0-0      | 0-0                             | 0-0    | 0                       | 0    | 0   | 0                 | 0  | 0 | 0  | 0   | 0   | 2                          |
| 01  | Hill, Deric   |     | 0-1      | 0-0                             | 0-0    | 0                       | 0    | 0   | 0                 | 0  | 0 | 0  | 0   | 0   | 2                          |
| 05  | Miro, Steven  |     | 0-0      | 0-0                             | 0-0    | 0                       | 0    | 0   | 0                 | 0  | 0 | 0  | 0   | 0   | 1                          |
| 10  | Bell, Cameron   |     | 1-3      | 0-0                             | 0-0    | 1                       | 0    | 1   | 2                 | 2  | 0 | 0  | 0   | 0   | 7                          |
| 15  | Dierickx, Gilles  |     | 0-0      | 0-0                             | 0-0    | 0                       | 0    | 0   | 2                 | 0  | 0 | 1  | 0   | 0   | 8                          |
| 21  | Pack, Richaud   |     | 1-2      | 0-0                             | 0-0    | 1                       | 2    | 3   | 0                 | 2  | 2 | 1  | 0   | 0   | 12                         |
| 23  | Wozniak, Tanner   |     | 1-2      | 0-1                             | 0-0    | 0                       | 0    | 0   | 2                 | 2  | 0 | 0  | 0   | 0   | 5                          |
|     | Team  |     |          |                                 |        | 3                       | 3    | 6   |                   |    |   |    |     |     |                            |
|     | Totals  |     | 20-57    | 4-16                            | 19-23  | 11                      | 18   | 29  | 21                | 63 | 9 | 11 | 3   | 7   | 200                        |
| 3FG | 6 % 1st Half:9-3030.0%6 % 1st Half:1-616.7%7 % 1st Half:7-1163.6% | 2nd | half: 3- | -27 40.7<br>-10 30.0<br>-12 100 | 9% Gan | ne: 2<br>ne: 4<br>ne: 1 | 4-16 | 25  | .1%<br>.0%<br>.6% |    |   |    |     |     | Deadball<br>ebounds<br>4,1 |

Virginia Tech 78 • 3-0

|     |   |   | Total  | 3-Ptr  |        | Rel | ooun | ds  |    |    |    |    |     |     |     |
|-----|---|---|--------|--------|--------|-----|------|-----|----|----|----|----|-----|-----|-----|
| ##  | Player  |   | FG-FGA | FG-FGA | FT-FTA | Off | Def  | Tot | PF | TP | Α  | то | Blk | Stl | Min |
| 14  | Victor Davila   | f | 5-6    | 0-0    | 1-4    | 1   | 6    | 7   | 4  | 11 | 2  | 1  | 3   | 0   | 26  |
| 15  | Dorian Finney-Smith   | f | 5-10   | 2-4    | 2-2    | 3   | 7    | 10  | 3  | 14 | 5  | 1  | 0   | 2   | 34  |
| 05  | Dorenzo Hudson  | g | 8-13   | 3-5    | 12-12  | 1   | 4    | 5   | 0  | 31 | 2  | 3  | 0   | 0   | 34  |
| 11  | Erick Green   | g | 5-7    | 2-3    | 0-0    | 2   | 0    | 2   | 2  | 12 | 0  | 2  | 0   | 0   | 25  |
| 31  | Jarell Eddie  | g | 0-3    | 0-1    | 0-0    | 0   | 5    | 5   | 3  | 0  | 2  | 2  | 0   | 1   | 20  |
| 01  | Robert Brown  |   | 1-6    | 0-4    | 0-0    | 0   | 2    | 2   | 1  | 2  | 3  | 3  | 1   | 0   | 21  |
| 02  | Joey van Zegeren  |   | 0-0    | 0-0    | 0-0    | 0   | 0    | 0   | 0  | 0  | 0  | 0  | 0   | 0   | 1   |
| 04  | Cadarian Raines   |   | 1-3    | 0-0    | 0-0    | 0   | 1    | 1   | 4  | 2  | 1  | 1  | 0   | 0   | 13  |
| 21  | Tyrone Garland  |   | 1-4    | 0-2    | 0-1    | 0   | 0    | 0   | 3  | 2  | 5  | 2  | 0   | 0   | 17  |
| 24  | Joey Racer  |   | 1-1    | 0-0    | 0-0    | 0   | 1    | 1   | 0  | 2  | 0  | 0  | 0   | 0   | 1   |
| 42  | C.J. Barksdale  |   | 1-1    | 0-0    | 0-0    | 0   | 0    | 0   | 2  | 2  | 0  | 1  | 1   | 0   | 8   |
|     | Team  |   |        |        |        | 2   | 0    | 2   |    |    |    |    |     |     |     |
|     | Totals  |   | 28-54  | 7-19   | 15-19  | 9   | 26   | 35  | 22 | 78 | 20 | 16 | 5   | 3   | 200 |
| 3FC | FG % 1st Half: 12-31 38.7% 2nd half: 16-23 69.6% Game: 28-54 51.9% Deadball   3FG % 1st Half: 5-15 33.3% 2nd half: 2-4 50.0% Game: 7-19 36.8% Rebounds   FT % 1st Half: 4-4 100.0 2nd half: 11-15 73.3% Game: 15-19 78.9% 2 |   |        |        |        |     |      |     |    |    |    |    |     |     |     |

Officials: John Cahill, Jamie Luckie, Sean Corbin Technical fouls: Florida International-None. Virginia Tech-None. Attendance: 3148

2011 Dick's Sporting Goods NIT Season Tip-off East Regional

| Score by periods      | 1st | 2nd | Total |
|-----------------------|-----|-----|-------|
| Florida International | 26  | 37  | 63    |
| Virginia Tech         | 33  | 45  | 78    |

## Official Basketball Box Score -- Game Totals -- Final Statistics Virginia Tech vs SYR 11/23/11 9:30pm at Madison Square Garden, New York, NY

## Virginia Tech 58 • 3-1

|     |  |     | Total   | 3-Ptr                          |        | Reb                     | oun  | ds  |                |    |    |    |     |     |                          |
|-----|--|-----|---------|--------------------------------|--------|-------------------------|------|-----|----------------|----|----|----|-----|-----|--------------------------|
| ##  | Player   |     | FG-FGA  | FG-FGA                         | FT-FTA | Off                     | Def  | Tot | PF             | TP | Α  | то | Blk | Stl | Min                      |
| 14  | Victor Davila  | f   | 3-5     | 0-0                            | 0-1    | 2                       | 0    | 2   | 5              | 6  | 0  | 4  | 0   | 0   | 22                       |
| 15  | Dorian Finney-Smith  | f   | 1-3     | 0-1                            | 0-0    | 2                       | 5    | 7   | 4              | 2  | 3  | 4  | 1   | 0   | 28                       |
| 31  | Jarell Eddie   | С   | 6-14    | 2-6                            | 3-4    | 0                       | 4    | 4   | 3              | 17 | 5  | 0  | 2   | 0   | 35                       |
| 05  | Dorenzo Hudson   | g   | 3-7     | 1-3                            | 6-6    | 1                       | 1    | 2   | 1              | 13 | 2  | 3  | 0   | 1   | 38                       |
| 11  | Erick Green  | g   | 5-10    | 4-7                            | 0-0    | 0                       | 5    | 5   | 1              | 14 | 2  | 1  | 0   | 3   | 36                       |
| 01  | Robert Brown   |     | 1-4     | 1-2                            | 0-0    | 0                       | 1    | 1   | 0              | 3  | 3  | 2  | 0   | 0   | 17                       |
| 04  | Cadarian Raines  |     | 1-2     | 0-0                            | 1-1    | 1                       | 0    | 1   | 1              | 3  | 0  | 0  | 0   | 1   | 16                       |
| 21  | Tyrone Garland   |     | 0-2     | 0-0                            | 0-0    | 0                       | 0    | 0   | 0              | 0  | 0  | 0  | 0   | 0   | 7                        |
| 42  | C.J. Barksdale   |     | 0-0     | 0-0                            | 0-0    | 1                       | 0    | 1   | 0              | 0  | 0  | 1  | 0   | 0   | 1                        |
|     | Team   |     |         |                                |        | 1                       | 3    | 4   |                |    |    | 1  |     |     |                          |
|     | Totals   |     | 20-47   | 8-19                           | 10-12  | 8                       | 19   | 27  | 15             | 58 | 15 | 16 | 3   | 5   | 200                      |
| 3FC | 6 % 1st Half: 11-23 47.8%   6 % 1st Half: 4-10 40.0%   7 % 1st Half: 3-3 100.0 | 2nc | half: 4 | -24 37.5<br>-9 44.4<br>-9 77.8 | % Gan  | ne: 2<br>ne: 8<br>ne: 1 | 3-19 | 42  | 6%<br>1%<br>3% |    |    |    |     |     | Deadball<br>ebounds<br>1 |

## SYR 69 • 5-0

| 5.  |   |   |        |        |        |     |     |     |    |    |    |    |     |     |     |
|-----|---|---|--------|--------|--------|-----|-----|-----|----|----|----|----|-----|-----|-----|
|     |   |   | Total  | 3-Ptr  |        | Reb | oun | ds  |    |    |    |    |     |     |     |
| ##  | Player  |   | FG-FGA | FG-FGA | FT-FTA | Off | Def | Tot | PF | TP | Α  | то | Blk | Stl | Min |
| 25  | Christmas, Rakeem   | f | 0-0    | 0-0    | 0-0    | 0   | 0   | 0   | 0  | 0  | 0  | 0  | 0   | 0   | 3   |
| 32  | Joseph, Kris  | f | 7-15   | 1-4    | 5-5    | 3   | 7   | 10  | 3  | 20 | 2  | 1  | 0   | 3   | 39  |
| 51  | Melo, Fab   | С | 3-6    | 0-0    | 0-0    | 1   | 1   | 2   | 1  | 6  | 1  | 2  | 5   | 0   | 25  |
| 11  | Jardine, Scoop  | g | 1-4    | 0-1    | 0-0    | 0   | 0   | 0   | 0  | 2  | 4  | 0  | 0   | 0   | 20  |
| 20  | Triche, Brandon   | g | 7-12   | 4-6    | 0-0    | 0   | 2   | 2   | 1  | 18 | 6  | 2  | 1   | 1   | 34  |
| 01  | Carter-williams, M.   |   | 0-1    | 0-0    | 0-0    | 1   | 0   | 1   | 0  | 0  | 0  | 0  | 0   | 0   | 2   |
| 03  | Waiters, Dion   |   | 5-11   | 1-2    | 0-1    | 1   | 0   | 1   | 3  | 11 | 4  | 2  | 0   | 3   | 25  |
| 05  | Fair, C.J.  |   | 5-8    | 1-1    | 1-2    | 3   | 7   | 10  | 3  | 12 | 0  | 1  | 0   | 0   | 31  |
| 12  | Keita, Baye   |   | 0-0    | 0-0    | 0-0    | 1   | 0   | 1   | 3  | 0  | 0  | 1  | 0   | 1   | 15  |
| 43  | Southerland, James  |   | 0-1    | 0-1    | 0-0    | 0   | 1   | 1   | 0  | 0  | 0  | 0  | 0   | 0   | 6   |
|     | Team  |   |        |        |        | 2   | 2   | 4   |    |    |    |    |     |     |     |
|     | Totals  |   | 28-58  | 7-15   | 6-8    | 12  | 20  | 32  | 14 | 69 | 17 | 9  | 6   | 8   | 200 |
| 3FC | FG % 1st Half: 12-7 28.6% 2nd half: 16-29 55.2% Game: 28-58 48.3% Deadball   3FG % 1st Half: 2-7 28.6% 2nd half: 5-8 62.5% Game: 7-15 46.7% Rebounds   FT % 1st Half: 1-1 100.0 2nd half: 5-7 71.4% Game: 6-8 75.0% 1 |   |        |        |        |     |     |     |    |    |    |    |     |     |     |

Officials: Jim Burr, Michael Stephens, Tim Clougherty Technical fouls: Virginia Tech-None. SYR-None. Attendance: 8293

Dick's Sporting Goods NIT Season Tip-Off [Semifinal]

| Score by periods | 1st | 2nd | Total |
|------------------|-----|-----|-------|
| Virginia Tech    | 29  | 29  | 58    |
| SYR              | 27  | 42  | 69    |

## Official Basketball Box Score -- Game Totals -- Final Statistics OSU vs Virginia Tech 11-25-11 2:35 pm at Madison Square Garden \* New York, N.Y.

## OSU 57 • 3-2

|     |  |     | Total  | 3-Ptr                           |        | Reb   | oun                  | ds  |                   |    |   |    |     |     |                          |
|-----|--|-----|--------|---------------------------------|--------|-------|----------------------|-----|-------------------|----|---|----|-----|-----|--------------------------|
| ##  | Player   |     | FG-FGA | FG-FGA                          | FT-FTA | Off I | Def                  | Tot | PF                | ΤP | Α | то | Blk | Stl | Min                      |
| 00  | Olukemi, Jean-Paul   | f   | 6-11   | 0-1                             | 1-3    | 2     | 4                    | 6   | 5                 | 13 | 1 | 1  | 0   | 0   | 32                       |
| 44  | Jurick, Philip   | f   | 2-3    | 0-0                             | 0-0    | 2     | 4                    | 6   | 4                 | 4  | 2 | 1  | 2   | 0   | 21                       |
| 01  | Guerrero, Cezar  | g   | 1-5    | 0-3                             | 1-3    | 0     | 2                    | 2   | 3                 | 3  | 0 | 3  | 0   | 1   | 23                       |
| 12  | Page, Keiton   | g   | 3-8    | 2-6                             | 3-4    | 0     | 1                    | 1   | 3                 | 11 | 2 | 0  | 0   | 0   | 35                       |
| 22  | Brown, Markel  | g   | 6-12   | 1-4                             | 6-7    | 1     | 9                    | 10  | 4                 | 19 | 2 | 3  | 0   | 2   | 38                       |
| 02  | Nash, Le'Bryan   |     | 0-3    | 0-0                             | 0-0    | 0     | 0                    | 0   | 3                 | 0  | 0 | 1  | 1   | 0   | 11                       |
| 04  | Williams, Brian  |     | 0-1    | 0-1                             | 1-2    | 0     | 2                    | 2   | 0                 | 1  | 0 | 0  | 0   | 0   | 7                        |
| 05  | Dowell, Reger  |     | 0-2    | 0-2                             | 2-2    | 0     | 0                    | 0   | 2                 | 2  | 2 | 1  | 0   | 0   | 22                       |
| 20  | Cobbins, Michael   |     | 2-4    | 0-0                             | 0-0    | 2     | 1                    | 3   | 1                 | 4  | 0 | 1  | 2   | 0   | 11                       |
|     | Team   |     |        |                                 |        | 4     | 1                    | 5   |                   |    |   |    |     |     |                          |
|     | Totals   |     | 20-49  | 3-17                            | 14-21  | 11    | 24                   | 35  | 25                | 57 | 9 | 11 | 5   | 3   | 200                      |
| 3FC | 6 % 1st Half:8-2334.8%6 % 1st Half:2-922.2%6 % 1st Half:5-862.5% | 2nd |        | -26 46.2<br>-8 12.5<br>-13 69.2 | % Gan  | -     | 0-49<br>3-17<br>4-21 | 17  | .8%<br>.6%<br>.7% |    |   |    |     |     | Deadball<br>ebounds<br>1 |

## Virginia Tech 59 • 4-1

|     |  |     | Total  | 3-Ptr                           |        | Reb                     | oun | ds . |                   |    |   |    |     |     |                          |
|-----|--|-----|--------|---------------------------------|--------|-------------------------|-----|------|-------------------|----|---|----|-----|-----|--------------------------|
| ##  | Player   |     | FG-FGA | FG-FGA                          | FT-FTA | Off I                   | Def | Tot  | PF                | TP | Α | ТО | Blk | Stl | Min                      |
| 14  | Victor Davila  | f   | 1-5    | 0-0                             | 0-0    | 3                       | 2   | 5    | 5                 | 2  | 1 | 2  | 0   | 1   | 18                       |
| 15  | Dorian Finney-Smith  | f   | 2-8    | 2-4                             | 4-8    | 8                       | 6   | 14   | 2                 | 10 | 1 | 2  | 0   | 0   | 38                       |
| 31  | Jarell Eddie   | f   | 0-4    | 0-3                             | 4-4    | 1                       | 6   | 7    | 4                 | 4  | 1 | 1  | 0   | 0   | 17                       |
| 05  | Dorenzo Hudson   | g   | 2-13   | 0-4                             | 3-4    | 1                       | 2   | 3    | 1                 | 7  | 1 | 3  | 0   | 1   | 35                       |
| 11  | Erick Green  | g   | 6-12   | 1-1                             | 5-7    | 0                       | 1   | 1    | 0                 | 18 | 1 | 2  | 0   | 1   | 39                       |
| 01  | Robert Brown   |     | 3-7    | 1-3                             | 1-4    | 0                       | 1   | 1    | 4                 | 8  | 1 | 1  | 0   | 2   | 24                       |
| 04  | Cadarian Raines  |     | 1-3    | 0-0                             | 1-2    | 4                       | 5   | 9    | 4                 | 3  | 1 | 0  | 3   | 1   | 12                       |
| 21  | Tyrone Garland   |     | 2-4    | 0-1                             | 0-0    | 2                       | 0   | 2    | 0                 | 4  | 0 | 0  | 0   | 0   | 8                        |
| 42  | C.J. Barksdale   |     | 1-1    | 0-0                             | 1-1    | 1                       | 0   | 1    | 0                 | 3  | 0 | 0  | 1   | 0   | 9                        |
|     | Team   |     |        |                                 |        | 2                       | 1   | 3    |                   |    |   |    |     |     |                          |
|     | Totals   |     | 18-57  | 4-16                            | 19-30  | 22                      | 24  | 46   | 20                | 59 | 7 | 11 | 4   | 6   | 200                      |
| 3FC | 5 % 1st Half: 11-29 37.9%<br>5 % 1st Half: 2-9 22.2%<br>7 % 1st Half: 8-11 72.7% | 2nd |        | -28 25.0<br>-7 28.6<br>-19 57.9 | 6% Gan | ne: 1<br>ne: 4<br>ne: 1 | -16 | 25   | .6%<br>.0%<br>.3% |    |   |    |     |     | Deadball<br>ebounds<br>4 |

Officials: Pat Driscoll, Tim Higgins, Mike Nance Technical fouls: OSU-None. Virginia Tech-None. Attendance:

Dick's Season Tip-Off NIT Consolation Game

| Score by periods | 1st | 2nd | Total |
|------------------|-----|-----|-------|
| OSU              | 23  | 34  | 57    |
| Virginia Tech    | 32  | 27  | 59    |