

Hokies host Bethune-Cookman in first round of 2011 NIT in Cassell Coliseum

Wednesday, March 16, 2011 • 8 p.m. Cassell Coliseum (9,847), Blacksburg, Va. Series vs. BCU: VT, 1-0 Series Streak: VT, one Last Meeting vs. the Wildcats: VT, 69-58, 1-12-05, Cassell Coliseum Live Stats: www.hokiesports.com Radio: Virginia Tech IMG Sports Network XM 191 TV: /

Entering Tonight's Game

The Hokies enter tonight's game with a 21-11 overall record and were 9-7 in ACC regular season action ... Bethune-Cookman is 21-12 overall and was 13-3 in the Mid-Eastern Athletic Conference ... The Hokies are the top seed in this bracket of the tournament and the Wildcats are the eighth seed.

Last Time Out: #5/5 Duke 77, Virginia Tech 63

The Hokies lost to #5/5 Duke, 77-63 in the semifinal of the 2011 ACC Tournament in Greensboro, N.C. on Saturday afternoon ... Tech trailed by 11 points at the half, but cut the Duke lead to 6 points early in the second half before the Blue Devils stretched the lead back out ... **Malcolm Delaney** scored 19 points and **Erick Green** added 17 points in the loss ... **Victor Davila** also scored 11 points for Tech ... The Hokies forced Duke into 15 turnovers and kept the battle of the boards close, but could muster just 36.8 percent from the floor, including 12.5 percent from three-point range.

The Hokies in the NIT

Tonight marks the Hokies' 12th appearance in the National Invitation Tournament and its fourth consecutive trip to the event ... Virginia Tech has a 23-9 record in NIT competition and won the NIT Championship in 1973 and 1995 ... This is the third time that the Hokies have been a #1 seed, along with the 2008 and 2010 NITs ... Tech is 13-3 in Cassell Coliseum in NIT games ... The Hokies are 29-17 all-time in post-season play ... The Hokies have made the post-season in six of **Seth Greenberg**'s eight seasons at Virginia Tech and have made the NIT five times under Greenberg.

Interesting Tidbit

The first-ever NIT game not played in Madison Square Garden was played in Cassell Coliseum ... On March 9, 1977, the Hokies defeated Georgetown, 83-79, in Cassell Coliseum ... This marked the first season and the first game that the NIT had moved away from playing all games in the New York City landmark ... The semifinals and finals are still played at the Garden.

Television *ESPNU* Beth Mowins & Bob Valvano

Radio

Virginia Tech IMG Sports Network Bill Roth & Mike Burnop

		Hok	ie Pr	oba	bles
F	1	Terrell Bell	Sr.	6-6	Stone Mountain, Ga.
F	0	6.8 ppg, 5.7 rpg, 1.8 apg Jeff Allen	Sr.	6-7	Washington, D.C.
с	14	13.3 ppg, 9.9 rpg, 1.3 spg Victor Davila 7.7 ppg, 5.3 rpg, 1.2 bspg	Jr.	6-8	Canovanas, P.R.
G	23	Malcolm Delaney 18.6 ppg, 3.5 rpg, 4.0 apg	Sr.	6-3	Baltimore, Md.
G	11	Erick Green 11.4 ppg, 2.3 rpg, 2.5 apg	So.	6-4	Winchester, Va.

	Game	3:	3
#1 V	firginia Tech (
#8 B	vs. athune-Cookman	(21-1	12 , 13-3)
20 1	0-11 Schedule (21-11, 9-7 AC		Results
Date 11/12 11/16 11/21	Opponent CAMPBELL at #3/3 Kansas State (ESPN) at UNCG (CSN/NESN)	W L W	70-60 57-73 92-70
11/25 11/26 11/28	76 Classic – Anaheim, Califo vs. CSUN (ESPNU) vs. Oklahoma State (ESPN) vs. UNLV (ESPN2)	rnia W W L	72-56 56-51 59-71
12/ 1	ACC/Big Ten Challenge #22/18 PURDUE% (ESPN)	L OT	55-58
12/ 5 12/12	VIRGINIA* (FSN) PENN STATE (Comcast)	L W	54-57 79-69
	Battle at Atlantis – Paradise		
12/18 12/23	vs. Mississippi State^ vs. St. Bonaventure @Rochester, N.Y.	W W OT	88-57 76-68
12/30 1/2 1/8 1/13 1/15 1/20 1/22 1/25 1/30 2/2 2/5 2/13 2/15 2/19 2/22 2/26 3/1 3/5 3/10 3/11 3/12	USC UPSTATE MT. ST. MARY'S FLORIDA STATE* (ESPN2) at North Carolina* (ESPN) WAKE FOREST* (ACCN) at Maryland* (ESPN2) LONGWOOD at Georgia Tech* (RSN) MIAMI* (FSN) at NC State* (ESPN2) at Boston College* GEORGIA TECH* (ACCN) MARYLAND* (ACCN) at Virginia* (ACCN) at Wake Forest* (ESPN2) #1/1 DUKE* (ESPN) BOSTON COLLEGE* (ESPNU) at Clemson* (ESPN2) ACC Tournament - Greensbo vs. Georgia Tech (ACCN) vs. Florida State (ACCN/ESPN2) vs. #5/5 Duke (ACCN/ESPN3)	W W W U W W W U U W W W U U U U U U U U	64-53 99-34 71-59 61-64 94-65 74-57 70-52 57-72 72-68 77-69 56-58 102-77 91-83 54-61 76-62 64-60 61-76 60-69 59-43 52-51 63-77
3/16	NIT - Blacksburg, Va. BETHUNE-COOKMAN@	8 p.m.	ESPNU
& - ACC ^ - Battl	ntic Coast Conference Games Tournament., Greensboro, N.C. e at Atlantis, Nassau, Bahamas Jassic, Anaheim, Ca.		

- 76 Classic, Ananeim, Ca.
 % - ACC/Big Ten Challenge, Blacksburg, Va.

I∭G

- @ NIT, Blacksburg, Va.
- All times are EST and are subject to change





The Series vs. Bethune-Cookman

The Hokies are 1-0 all-time against Bethune-Cookman ... The only other meeting in the series was a 69-58 Tech victory over B-C in Cassell Coliseum on Jan. 12, 2005 ... Tech is 22-0 all-time against schools currently in the MEAC and 1-0 in NIT games against MEAC schools.

That's Not Many Points

Virginia Tech defeated Florida State, 52-51 in the guarterfinal of the ACC Tournament ... Tech's 52 points is its fewest points in a victory since March 8, 2000, when Tech defeated Fordham, 51-48 in the first round of the Atlantic 10 Tournament in Philadelphia ... The Hokies allowed first round opponent Georgia Tech and quarterfinal opponent Florida State a combined 94 points ... The last time the Hokies allowed consecutive opponents less than 94 combined points was Dec. 19 and 22, 2009, when Tech held UMBC and Charleston Southern a combined 84 points ... The last time the Hokies allowed conference opponents to less than 94 combined points in consecutive games was Feb. 4 and 8, 1997, when the Hokies held George Washington and Fordham to a combined 75 points.

We Are Honored

Two Virginia Tech players have earned All-ACC honors this season ... **Malcolm Delaney** was a first-team All-ACC selection for the second consecutive season, as selected by the Atlantic Coast Sports Media Association ... He was a third-team selection as a sophomore ... **Jeff Allen** was named to the league's second-team ... Delaney is the first Hokie to be named to the first team twice.

Ty is also Honored

Tyrone Garland has been named to the 2011 All-ACC Academic team for men's basketball ... The freshman guard from Philadelphia is one of 13 players on the team.

One More Honor Malcolm Delaney has

been named second team All-ACC Tournament ...

Delaney averaged 16.7 points per game in leading the Hokies into the semifinal round.

More Honors

Two Virginia Tech players have earned All-District honors this season ... **Malcolm Delaney** was a first-team All-District 2 selection for the second consecutive season, as selected by the National Association of Basketball Coaches ... He was also named to the U.S. Basketball Writers Association's All-District III team ... **Jeff Allen** was named to the NABC's second-team and was also named to the USBWA's All-District III team.

Quite the Comeback

Virginia Tech trailed Florida State, 27-16, with 1:47 remaining in the first half on Friday night ... That becomes the Hokies' largest deficit overcome in a victory of the season ... That's the Hokies largest deficit overcome in a victory since a 12-point deficit at Virginia on Jan. 28, 2010.

Jeff Moves Up

In the Hokies' win over Georgia Tech on Thursday night, **Jeff Allen** passed Bill Matthews and Bryant Matthews (no relation) into 12th place in career scoring at Virginia Tech ... Allen now has 1,673 career points ... He also has 1,098 career rebounds, 229 career steals and 149 career blocked shots.

Malcolm Over 2,200

Malcolm Delaney enters tonight's game with 2,212 career points, in 17th place on the all-time ACC list ... He passed Randolph Childress of Wake Forest in the loss to #5/5 Duke ... Delaney is second in career scoring among active ACC players, trailing only Kyle Singler of Duke.

A Bunch of Winners

The Virginia Tech senior class of **Jeff Allen**, **Terrell Bell** and **Malcolm Delaney** have achieved an overall record of 86-49 (.637) ... The winningest senior class in school history was the 1985-86 season senior class, which was 87-42 (.674).

Doubling Up His Game

Jeff Allen now has 16 double doubles this season and 44 for his career following his 14-point, 11-rebound performance in the win over Georgia Tech in the first round of the ACC Tournament ... He has scored in double figures in 20 of his last 26 games ... He has recorded double doubles in 14 of his last 24 games ... His streak of seven straight doubledoubles earlier this season was the most consecutive double-doubles for a Hokie since at least 1978.

Going Green

Since entering the starting line-up in the win over Penn State, **Erick Green** has become one of the most improved players in the ACC ... In the 24 games since he stepped into the starting line-up, Green has had a great assist/



turnover ratio ... In that span, he has 71 assists and just 30 turnovers ... He had 31 assists last season ... Green is currently third in the ACC in assist/turnover ratio.

Gimme That

Erick Green leads the Hokies in steals this season with 52 swipes ... He had only 17 total steals all of last season ... He is currently third in the ACC in steals and had four steals in the loss at Clemson.

Manny Comes Through

In the win over Florida State in the ACC Tournament, **Manny Atkins** came through big for the Hokies ... Atkins, Tech's only reserve of the game, scored 14 points was was three-offour from three-point range ... The 14 points is his high in an ACC Tournament game.



Manny Atkins

Add One for Malcolm

With his 19 points in the loss to Clemson, **Malcolm Delaney** finished with 1,137 points in ACC regular season action, tops among current ACC players ... Delaney was the 20th player in ACC history to score 1,000 points in ACC regular season games and currently stands in fifth place on the all-time list ... The only four players ahead of Delaney on that list are J.J. Redick of Duke, Tyler Hansbrough of North Carolina, Bryant Stith of Virginia and Matt Harpring of Georgia Tech.

Coming Next Year

On Nov. 10, the Hokies announced the signing of four players to National Letters of Intent ... **C.J. Barksdale**, a 6-8 forward from Danville, Va.; **Robert Brown**, a 6-5 guard from Clermont, Fla.; **Dorian Finney-Smith**, a 6-7 forward from Portsmouth, Va.; and **Marquis Rankin**, a 6-1 guard from Charlotte, N.C. will join the program in the fall of 2011 ... This group has been chosen No. 12 nationally by ESPN.com ... Barksdale, Brown and Rankin are playing this season at Hargrave Military Academy in Chatham, Va.



Malcolm Delaney



Jeff Allen



Tyrone Garland



All By Myself

Jeff Allen is the only active ACC player with 1,600 career points, 1,000 career rebounds and 200 career steals ... He is one blocked shot from becoming the first player in ACC history with 1,500 career points, 1,000 career rebounds, 200 career steals and 150 career blocked shots.

On the Injury Front

The Virginia Tech bench got shorter just before the holidays, as senior guard Dorenzo Hudson and sophomore forward Cadarian Raines were both ruled out for the season due to foot injuries ... Hudson originally injured the foot last season and had difficulties with the injury during the summer and into the current season ... He had successful surgery on the foot on Jan. 17 ... Raines originally had surgery on his left foot last season ... He reinjured the foot at the end of last season and had a second surgery in April, which did not heal as expected ... He has undergone a variety of treatments to aid the healing process ... He will continue to be monitored by the Virginia Tech medical staff to determine the best course of action ... Raines saw limited action this season, but Hudson is third on the team in scoring average, at 10.4 points per game ... Both players are eligible for medical redshirts ... Senior forward, JT Thompson, will miss the 2010-11

season following surgery to repair a torn anterior cruciate ligament in his left knee ... The injury occured during the preseason ... Thompson is expected to be ready to return for next season ... **Allan Chaney**, a redshirt sophomore forward for the Hokies, has yet to be cleared to return to action following a viral inflammation of the heart ... He will continue to be evaluated by medical staff ... New to the list is **Prince Parker**, who suffered a sprained right big toe in practice on Feb. 28 ... He will miss the remainder of the season.

High Percentage

In the win at Wake Forest, the Hokies were 8-of-12 from three-point territory, good for 66.7 percent ... That is the highest percentage of the season and the highest for Virginia Tech in an ACC game ... The Hokies are shooting 35.7 percent from three-point range in ACC games this season, up from 29.2 percent last season.

Allen Honored by ACC Again

Jeff Allen was named the ACC Player of the Week for the week ending Feb. 27 ... Allen scored 17 points and had eight rebounds in the win at Wake Forest on Tuesday and scored 18 points and had 15 rebounds in the win over #1 Duke ... This was the third time this season that Allen has earned the award ... He also was honored on Jan. 10 and Feb. 6 ... This was the fifth time this season that a Virginia Tech player has earned this honor, following **Malcolm Delaney** on Nov. 29, Allen on Jan. 10 and Feb. 6 and **Erick Green** on Jan. 24 ... This marked the fourth time in Allen's career that he has garnered this award.

Since Expansion (And Beyond)

Since the ACC expanded to include Virginia Tech and Miami in 2004 (and BC in 2005), the Hokies are fourth in the most conference regular season victories ... Tech is 57-55 in that stretch ... Only Duke (83-29), North Carolina (83-29) and Maryland (60-52) have more wins in that span ... Since the start of the 2006-07 season, the Hokies have the fourth-best victory total in ACC regular season games (45-35 in that span) (as the end of the regular season).

ACC Wins


Virginia Tech's senior class finished the regular season with 35 ACC wins ... That is the most ACC wins for a Virginia Tech senior class since entering the ACC in 2004.

500 in the Cassell

The 2010-11 season marks Tech's 50th season in Cassell Coliseum ... The Hokies have a 506-149 overall record in the Cassell, good for a .773 winning percentage ... Tech was 17-2 in Cassell Coliseum last season and is 11-3 this season ... The win over Florida State in 2008 marked the Hokies' 600th game played in Cassell Coliseum ... Tech defeated Rhode Island, 86-63, on Nov. 20, 2002, in its 500th game in the arena ... Tech has had just one break-even home season and one losing season in Cassell Coliseum ... The 17 victories for the Hokies at home last season set a new Cassell Coliseum and school record.

Victor(y)

In the Hokies' win over #1 Duke, **Victor Davila** recorded his first doubledouble of the season and just his second as a Hokie with 12 points and 10 rebounds ... He had 13 points and 10 rebounds in a win over VMI last season



... This marks the second time this season that Davila has recorded double-figures in rebounds, both against ACC teams.

Another Milestone

In Virginia Tech's win over Penn State, **Seth Greenberg** recorded his 350th victory as a collegiate head coach ... His record in 21 years as a head coach is 366-275 (.571).



Seth Greenberg

Going for 100

Seth Greenberg is 99-30 as a head coach in Cassell Coliseum, good for a winning percentage of .767 ... Greenberg is 58-8 (.879) against non-conference competition in Cassell Coliseum.

Malcolm Makes It

In the loss at North Carolina, **Malcolm Delaney** tied a career-high with seven made three-point field goals ... The other time he made seven in a game was in the finals of the 76 Classic, when he was 7-for-9 from beyond the arc ... In the UNC game, seven of his eight made field goals were three-pointers ... The team made a season-high 11 three-pointers at Chapel Hill, including 3-of-4 from **Manny Atkins** ... Delaney made six three-pointers in the loss at Virginia.

The Old 97

In the home win over Georgia Tech, the Hokies' starting five scored 97 points, the team's first 97 points of the game ... That is the second largest number of points nationally for a starting line-up in a non-overtime game this season ... The starting five of Brigham Young scored 102 points in a win over Utah on Jan. 11, 2011.

Perfection

Terrell Bell had one of his best games as a Hokie in the home win over Maryland ... The senior made all five of his shots from the field, all coming from three-point territory, setting a new career-high in three-point field goals made ... He also added eight rebounds, three assists and three steals in the win ... The fiveof-five from three-point range is tied for the best three-point percentage in an ACC game this season.



HOVIEC Dorenzo Hudson



JT Thompson







Cadarian Raines



Career Double-Doubles

2007-08 Season

Jeff Allen (10)

vs. Elon (19 pts.*/10 rebs.*) at Penn State (18 pts./14 rebs.*) vs. UNC Greensboro (16 pts./12 rebs.) vs. George Washington (10 pts./10 rebs.) at Old Dominion (13 pts./16 rebs.*) vs. Charleston Southern (10 pts./10 rebs.) at Maryland (14 pts./14 rebs.) vs. Boston College (13 pts./10 rebs.) at Clemson (11 pts./12 rebs.) vs. Miami, ACC Tourny (10 pts./10 rebs.)

J.T. Thompson (1)

at Boston College (14 pts.*/12 rebs.*)

2008-09 Season

Jeff Allen (9)

vs. Xavier (22 pts./11 rebs.) vs. Seton Hall (17 pts./17 rebs.) vs. Longwood (19 pts./21 rebs.) at St. John's (10 pts./10 rebs.) vs. Richmond (11 pts./12 rebs.) at Boston College (23 pts./11 rebs.) vs. Florida State (12 pts./11 rebs.) vs. North Carolina (18 pts./12 rebs.) vs. Duquesne (NIT) (23 pts./10 rebs.)

Malcolm Delaney (2)

vs. UNC (ACCT) (17 pts./*10 ast.) vs. Baylor (NIT) (14 pts./*10 ast.)

2009-10 Season

Jeff Allen (9)

vs. UNCG (14 pts./10 rebs.) vs. VMI (24 pts./13 rebs.) at Penn State (12 pts./10 rebs.) vs. Seton Hall (23 pts./12 rebs.) vs. Miami (14 pts./10 rebs.) vs. Maryland (25 pts./15 rebs.) at Georgia Tech (17 pts./10 rebs.) vs. Miami (ACCT) (18 pts./11 rebs.) vs. Rhode Island (NIT) (15 pts./11 rebs.)

Victor Davila (1) vs. VMI (13 pts./10 rebs.)

Terrell Bell (1)

at Georgia Tech (14 pts./13 rebs.)

2010-11 Season

Jeff Allen (15)

vs. Campbell (11 pts./14 rebs.) vs. Cal State Northridge (10 pts./10 rebs.) vs. Penn State (11 pts./13 rebs.) vs. Mississippi State (12 pts./10 rebs.) vs. USC Upstate (16 pts./15 rebs.) vs. Mount St. Mary's (14 pts./12 rebs.) vs. Florida State (24 pts./11 rebs.) at Georgia Tech (18 pts./11 rebs.) vs. Miami (18 pts./11 rebs.) at NC State (15 pts./11 rebs.) at Boston College (25 pts./19 rebs.) vs. Georgia Tech (25 pts./14 rebs.) vs. Maryland (16 pts./11 rebs.) at Virginia (11 pts./15 rebs.) vs. Duke (18 pts./15 rebs.) vs. Georgia Tech 14 pts./10 rebs.) (ACCT)

Terrell Bell (1)

vs. Penn State (13 pts./10 rebs.) at Clemson (10 pt.s/11 rebs.)

Malcolm Reaches Another Milestone

Malcolm Delaney scored 17 points in the home loss to Boston College and in doing so, passed Dale Solomon into third place in career scoring at Virginia Tech ... He scored 15 points in the win over Georgia Tech in the ACC Tournament and, with it, scored his 2,200th career point ... Delaney now has 2,212 points for his career ... Delaney scored his 1,600th career point in the loss to Rhode Island to end the 2009-10 season ... In doing so, he became the first Hokie junior to accomplish that feat since Bimbo Coles, who ended his junior season with 1,699 points ... Delaney scored his 1,000th career point at Tech in the win at Campbell in 2009.

Another Record for Malcolm

When **Malcolm Delaney** made six free throws in the win against Mississippi State in the Bahamas, he set a new Virginia Tech career free throws made record, with 595 ... That breaks Bimbo Coles' old mark of 593 made in a career ... Delaney now has 710 made free throws ... Delaney is also the Hokies' all-time leader in free throw percentage, shooting .845 ... In the home win over Maryland, Delaney grabbed the school record for career free throws attempted ... He now has 840 attempts.

The Hokies vs. No. 1

With the win over #1 Duke this season, Virginia Tech is now 4-7 all-time against the No. 1-ranked team in the AP poll ... Tech is 3-3 in such games since joining the ACC and is 3-1 against top-ranked teams at home and in Cassell Coliseum ... The Hokies have won their last two home game against a No. 1 team ... Tech is 1-1 all-time against Duke when the Blue Devils are No. 1.

The 50th Year of Cassell Coliseum

This season marks the 50th season of Hokie basketball in Cassell Coliseum ... The

first game played in the arena was on January 3, 1962, as the Hokies routed Alabama, 91-67 ... Tech is 506-149 all-time in the arena and the venue has



three times seen the Hokies knock off the No. 1 ranked team ... An interesting side note about the Alabama game, when the arena opened, the seats had yet to be installed and fans sat on the concrete.

Putting in the Time

In the Hokies' home win over Maryland, **Malcolm Delaney** passed Dell Curry to become the all-time leader in minutes played at Virginia Tech ... Delaney now has 4,613 minutes played.

That's a High Number

In the win at Wake Forest, the Hokies shot 60.0 percent from the field ... That is the highest field goal percentage for the Hokies in an ACC game ... The former school record for an ACC game was 59.5 percent from the floor, which was set in a 73-65 win at Georgia Tech on Jan. 28, 2007 ... Tech is shooting 44.4 percent from the field in ACC games ... Tech shot 40.9 percent in conference games last season ... Tech entered the Penn State game shooting 43.0 percent from the field, a number that has since risen to 44.9 percent ... The Hokies finished second in the ACC in field goal percentage in conference games.

Big Points

Virginia Tech scored a total of 193 points in back-to-back wins over Georgia Tech and Maryland in Cassell Coliseum this season ... That is its highest point total in consecutive ACC games since joining the league and the most points by a Virginia Tech team in consecutive, non-overtime games against Division I competition since December of 1994, when Tech defeated VMI, 110-75, on Dec. 7 and TCU, 98-84, on Dec. 10 ... Both games were played in Cassell Coliseum ... The last time a Virginia Tech team scored more points in consecutive, non-overtime conference games was in January of 1986, when the Hokies scored 102 points in consecutitve games against Cincinnati and Southern Miss while a member of the Metro Conference ... Both games were on the road.

Win 10

With Virginia Tech's win over Maryland on Feb. 15, it marks the eighth straight season that the Hokies have won at least 10 home games.

Closing In on Threes Record

Malcolm Delaney enters tonight's game 258-of-715 from three-point range ... The school record for made three-point field goals in a career is 267 by former teammate A.D. Vassallo ... In the loss at Clemson, he broke the school's career record for attempted three-point field goals, previously held by Wally Lancaster at 694.

Big Day for Jeff

Jeff Allen set a new Virginia Tech school record for rebounds in an ACC game, when he grabbed 19 rebounds to go with his 25 points in the Hokies' loss at Boston College last Saturday ... The previous record was 18 rebounds by Coleman Collins in a 67-65 win over #7 Duke in Cassell Coliseum on Feb. 17, 2005 ... Allen's previous high for rebounds in an ACC game was 15 boards against Maryland on Feb. 27, 2010, in Cassell Coliseum.



Hokie Dunks

Here is a list of dunks by Virgina Tech players this season.

Davila26
Allen
Bell
Green
Delaney1

Rise and Give Me 20

When Malcolm Delaney scored 22 points in the loss at Virginia, it marked the 43rd time in his Virginia Tech career that he has scored at least 20 points in a game ... He achieved that feat once as a freshman and reached that plateau 12 times as a sophomore, including a 37-point performance against Clemson in Cassell Coliseum ... He had an ACC-leading 19 games of 20-or-more points last season, including 10 of the last 12 games and has scored at least 20 points in 11 games this season ... He also has eight career games of 30-or-more points ... His 43, 20-point games in his career is tops among active ACC players ... Jeff Allen has 12, 20-plus point games at Tech, including a 30-point game in the home win over Boston College as a sophomore, three 20-point games last season and three such games this season ... JT Thompson has one such game, and Dorenzo Hudson recorded his first career 20-plus point game with 24 points in the win over VMI last season... Hudson scored 41 points in the overtime win against Seton Hall in Cancun and had 22 points at Miami as a junior ... His 20-point performance in the win over Cal State Northridge was the ninth 20-plus point game of his career ... Erick Green joined the 20-point club in the win at Maryland, with a career-high 24 points and followed that with 20 points in the home win over the Terps ... He scored 21 points in the home loss to Boston College.

SWAT

Victor Davila blocked four shots in the Hokies' loss at Virginia ... That ties his career high and breaks his season-high of three, set earlier this season in back-to-back games against Purdue and Virginia ... The four blocks are the most this season by a Hokie in an ACC game and ties the overall team high this season ... In the loss at Clemson, he blocked three shots and by doing so, tied Coleman Collins' Virginia Tech mark of 20 blocked shots in an ACC season.

Virginia Tech has won 108 games in the last 5 years, the winningest 5-year span in school history.

INDIVIDUALS

	All	ACC
Scoring		
Malcolm Delaney	2nd	3rd
Jeff Allen	14th	9th
Rebounding		
Jeff Allen	3rd	3rd
Terrell Bell	18th	
Victor Davila		19th
Field Goal Percentage		
Jeff Allen	4th	3rd
Malcolm Delaney	9th	
Assists		
Malcolm Delaney	4th	5th
Free Throw Percentage		
Malcolm Delaney	2nd	3rd
Erick Green		7th
Steals		
Erick Green	3rd	T 4th
Malcolm Delaney	5th	3rd
3-Point FG%		
Malcolm Delaney	6th	5th
3-Point Made		
Malcolm Delaney	3rd	T 2nd
Assist/Turnover Ratio		
Erick Green	3rd	7th
Offensive Rebounds		
Jeff Allen	6th	T 5th
Defensive Rebounds		
Jeff Allen	2nd	3rd
Minutes Played		
Malcolm Delaney	1st	1st
Jeff Allen	10th	6th
Erick Green		10th

Hokies in ACC Stats

TEAM		
	All	ACC
Scoring Offense	7th	4th
Scoring Defense	4th	5th
Scoring Margin	4th	3rd
Free Throw Percentages	5th	3rd
Field Goal Percentages	5th	2nd
Field Goal % Defense	6th	5th
3-pt. FG Percentage	11th	4th
3-pt. FG% Defense	3rd	4th
Rebounding Offense	9th	9th
Rebounding Defense	2nd	2nd
Rebounding Margin	7th	4th
Blocked Shots	9th	9th
Assists	9th	10th
Steals	6th	T 4th
Turnover Margin	3rd	T 6th
Assist/TO Ratio	7th	7th
Offensive Rebounds	9th	9th
Defensive Rebounds	7th	7th
Defensive Rebounding %	6th	4th
Offensive Rebounding %	9th	7th
3-pt. FG Made	9th	7th



Close Games

With the win over Florida State in the ACC Tournament, the Hokies are 47-43 under **Seth Greenberg** in games that have been decided in overtime or by five-or-fewer points ... Tech was 8-3 in such games last season and is 5-4 this season.

Scoring More

Virginia Tech defeated Maryland, 91-83, on Feb. 15 ... That marks the most points that Tech has allowed an opponent in a Hokie win in a non-overtime game since Feb. 16, 2010, when Tech defeated #23 Wake Forest, 87-83 ... The last time a Virginia Tech opponent scored more than 83 points in a Tech non-overtime win was Feb. 23, 2008, when Tech defeated Georgia Tech, 92-84, in Cassell Coliseum.

You Can't Have It

In the win at NC State, the Hokies committed just six turnovers, a new seasonlow ... It was the fewest turnovers for Tech in a game since committing just five turnovers against the same Wolfpack on Jan. 31, 2007, in Cassell Coliseum ... The Hokies matched that total of six turnovers in the loss at Boston College, in the win over #1 Duke and again in the home loss to Boston College.

Big on the Boards

In the win at NC State, the Hokies grabbed a season-high 46 rebounds ... It is the most rebounds in a game for the Hokies since grabbing 52 boards in a double-overtime loss to Maryland in Cassell Coliseum on Feb. 27, 2010 ... It is the most rebounds for the Hokies in a regulation game since pulling down 47 rebounds against Wake Forest in Cassell Coliseum on Feb. 16, 2010.



Lights, Camera, Hokies

Tech is 92-89 on television under **Seth Greenberg** ... The Hokies were 11-9 last season on TV and are 15-10 this season ... The Hokies made a school-record 30 appearances in the 2008-09 season and made a thenschool record 26 television appearances the year before.

A Very Few Points

In Virginia Tech's 71-59 victory over Florida State, the Hokies held the Seminoles to just 19 first half points ... That is the fewest points the Hokies have ever allowed an ACC opponent in a half in a regular season game ... The only other time the Hokies have held an ACC team to fewer than 19 points in a half is the 18 points that Wake Forest scored against the Hokies in the second half of Virginia Tech's 71-52 quarterfinal win in the 2007 ACC Tournament in Tampa, Fla.

Hokies vs. Ranked Teams

With the loss to #5/5 Duke in the ACC Tournament, the Hokies are now 11-31 against nationally ranked teams since joining the ACC for the 2004-05 season and 12-35 against nationally ranked teams under **Seth Greenberg** ... Tech is 28-139 all-time against teams ranked in the AP poll and is 1-3 against ranked teams this season ... These numbers are only for teams ranked in the AP poll.

Allen Starts a New List

With his 12 rebounds in the win over Mount St. Mary's, Jeff Allen became the only Hokie in the top 5 at Virginia Tech in career rebounding, steals and blocked shots ... Allen now has 1,098 career rebounds, fourth on the Virginia Tech all-time list, having passed Allan Bristow in the loss at Boston College ... Allen now has 1,673 career points and passed Bill Mathews and Bryant Matthews into 12th place on the career scoring list at Virginia Tech in the win over Georgia Tech in the ACC Tournament ... Allen passed former teammate Cheick Diakite in the win over Campbell into fifth place in career blocked shots at Virginia Tech, now with 149 ... Allen also has 229 career steals, in fourth place on the Virginia Tech all-time list, having passed Bimbo Coles in the loss at Boston College ... Allen also has 168 career assists at Virginia Tech.

Double, Double-Doubles

In the win over Penn State, **Terrell Bell** scored 13 points and grabbed 10 rebounds, and **Jeff Allen** scored 11 points and grabbed 13 rebounds ... That marked the first time two Hokies recorded double-doubles in the same game since the same two had doubledoubles in Tech's win at Georgia Tech last year ... Allen and **Victor Davila** each recorded double-doubles in the win over #1 Duke.

Top-Flight New Digs

The dream has become a reality ... In August of 2009, the Hokies moved into perhaps the finest practice facility in all of college basketball ... The \$21 million, 50,652 sq. ft., Hahn Hurst Basketball Practice Facility is now home to Virginia Tech basketball ... The main feature of the building is the two-court, 16,609 sq. ft., practice gym ... Spacious and convenient, the gym is equipped with a soft-wall that can be lowered to divide the courts to allow both the men's and the women's team to be able to practice at the same time ... The courts are exact replicas of the main court in Cassell Coliseum, allowing the team to practice on the same surface on which they will play ... The office suite on the second floor features five large offices for the assistants, a conference room and a huge office for the head coach ... A view of the practice courts is available from the head coaches' office, the large reception area and the connecting balcony ... Behind a secured entrance, the facility offers every imaginable feature needed to build a program ... The spacious weight room has the full range of free weights, machines, treadmills, ellipticals and other equipment ... All with a panoramic view of the practice courts ... Adjacent to the weight room is the modern, fully-equipped training room ... This area features two examination rooms, a taping area and hot and cold immersion tubs. The sports medicine staff can handle all aspects of treatment and rehabilitation of injuries from this room ... Across the hall is the equipment room ... This area also opens out into the parking lot, where the team will begin its travel just steps from the locker room ... Speaking of the locker room, the fully-appointed lounge area is outfitted with a sound system, 62" flat screen television, refrigerator and computer workstations ... The complex also features a classroom with video and dry-erase boards ... The locker room itself is spacious, with video screens and large, individual lockers with extra storage space ... Immediately behind the practice gym is a large patio area ... This area will be used for social events and tailgating functions.

Hokies in NCAA Stats

As of games through March 13, **Jeff Allen** is 18th in double-doubles and 25th nationally in rebounds per game ... **Malcolm Delaney** is 48th in points per game ... As a team, the Hokies are 37th in three-point field goal defense, 43rd in scoring defense and 48th in turnover margin.

Growing Number of Doubles

Jeff Allen recorded his 44th career doubledouble for the Hokies in the win over Georgia Tech in the ACC Tournament, the most of any active ACC player ... The next player on that list is Jordan Williams of Maryland, with 30 career double-doubles ... Allen is one of five current Hokies to record double-doubles in their career ... The only other ACC school that entered the 2010-11 season with at least four current players with double-doubles is Boston College, with four.

MD Likes MD

Since joining the Hokies as a freshman in the 2007-08 season, **Malcolm Delaney**, from Baltimore, Md., has played six games against the University of Maryland ... He has scored in double figures in five of the six (the last five he played) ... In the six games, Delaney is averaging 17.6 points and 3.2 assists.

Step Away From the Line

In the win over Mount St. Mary's, **Malcolm Delaney** did not attempt a free throw ... It marked the first time since Dec. 30, 2009, when he played just one minute in the win over Longwood due to a sprained ankle, that he did not attempt a free throw ... The last time Delaney had not attempted a free throw in a game that he was healthy was on Jan. 4, 2009, at Duke.

Quite a Margin

Virginia Tech defeated Wake Forest, 94-65, in Cassell Coliseum on Jan. 15 ... The 29-point margin of victory is the largest for the Hokies in an ACC game ... It is the largest margin of victory for the Hokies in a conference game (any conference) since a 109-68 (41-point margin) victory over South Carolina in the Metro Conference on Jan. 12, 1985.

Malcolm in Select Company

With his 22 points in the win at NC State, **Malcolm Delaney** joined Bimbo Coles as the only Hokies to record at least 2,200 points, 500 assists and 150 steals in their careers in Blacksburg.

Welcoming Back the First

In conjunction with the celebration for the 50th year of Cassell Coliseum, the Virginia Tech athletics department welcomed back members of the 1961-62 Hokies' men's basketball team for the Florida State game ... These men were on the first team to play a game in Cassell Coliseum, a 92-67 victory over Alabama on Jan. 3, 1962 ... The Hokies' win over the Seminoles was the 500th Virginia Tech vicory all-time in Cassell Coliseum.



Where to Find It

Many Virginia Tech men's basketball facts are available on hokiesports.com ... Below is a listing of URLs that may be helpful to the media.

The Last Time:

http://www.hokiesports.com/lasttime.html

Tech's all-time games against ranked opponents:

http://www.hokiesports.com/mbasketball/ rankedopp.html

Opponent History:

http://www.hokiesports.com/mbasketball/ opponents.html

Past Schedules:

http://www.hokiesports.com/mbasketball/ pastschedules.html

All-time overtime games:

http://www.hokiesports.com/lasttime.html go to men's basketball and toggle the "Show Only OT Games" button

The Last Time page is customizable to search a wide range of topics.

New this season, player bio pages have a new and improved career stats section ... Available now are career highs, multiple splits and career game-by-game stats.

Our Name, Please

When referring to Virginia Tech, we ask that you please leave it at that - Virginia Tech ... Virginia Tech University is not now and never has been a name for the school ... The official name of the university is Virginia Polytechnic Institute and State University ... "VahTech", VPI, VPI&SU, VPI and SU and Va. Tech are also not recognized names and should not be used ... VT is acceptable as a shortended, agate form ... When referring to the school by its nickname, please use "Hokies" ... Your help in these matters is appreciated.

JusT a Name

When referring to Virginia Tech forward, JT Thompson, please do not place periods after the initials ... Please list him as "JT", not "J.T." ... Thank you for your consideration in this matter.

Virginia Tech Athletics Communications WHO TO CONTACT **ON THE INTERNET**

www.hokiesports.com

The official Web site of Virginia Tech athletics provides media and fans with schedules, results, rosters, bios, statistics, general releases and game notes on the Hokies.

The Gameday section has live stats, radio and television coverage information and other pertinent information. This section is for home games only.



hokiesports.com

A media-only Web site is designed to make the media's job easier. Here you will find highresolution, color mug shots of every Hokie basketball player and coach available to download. Please contact the Athletics Communications Office for access to this media-only site.

www.theacc.com

Updated standings, results, schedules, statistics and notes are posted each week during the season.

Tech Talk Live

Tech Talk LIVE!, Presented by Geico is broadcast every Monday night at Bull & Bones Brewhaus and Grill at the First and Main complex in downtown Blacksburg until March 7, 2011.

The radio program airs from 7-8 p.m. ET each Monday night in front of a live audience, and can be heard on Virginia Tech ISP Sports Network radio affiliates throughout the region and on-line through Hokies All-Access.

Coach Greenberg is scheduled to be on the program each Monday with the exception of January 24 and February 21 when the Hokies will be traveling to road games.

Fans can submit a question or comment via hokiesports.com.

On This Date

Virginia Tech is 1-1 all-time in games played on March 16 ... Tech has never played an NIT game on this date ... The last time the Hokies played a game on March 16 was in 2007, when they defeated Illinois, 54-52, in Nationwide Arena in Columbus, Ohio in the 2007 NCAA Tournament first round ... Tech has never played Bethune-Cookman on this date ... Tech is 235-168 all-time on Wednesday.

Request for Interviews Men's Basketball ACO Bill Dyer (540) 231-8852 - office (540) 552-8461 - home (540) 998-5906 - cell wdyer@vt.edu

Requests for Photos Director of Photography Dave Knachel (540) 231-1838 dknachel@vt.edu



Bill Dyer Associate Director of Athletics Communications

How To Say It

Cassell Coliseum	Castle
Terrell Bell	tuh-RELL
Victor Davila	DAH-vuh-luh
Gene Swindle	SWIN-duhl
Cadarian Raines	suh-DARE-ee-un
Jarell Eddie	ju-RELL

ACC Legends

The Atlantic Coast Conference has announced their group of ACC Legends for the 2011 season ... This year's Virginia Tech honoree is Wayne Robinson, a versatile 6-9 player who alternated between power forward and center ... Robinson was a low-post presence for Head Coach Charlie Moir for the Tech teams of the late 1970s ... Robinson, who led Tech in rebounding for three consecutive seasons in 1978 (9.2), 1979 (9.1) and 1980 (8.2), helped the Hokies record an 81-35 record including one NIT and two NCAA Tournament appearances ... Robinson helped lead Tech to the 1979 Metro Conference Championship and still ranks 26th on Tech's all-time scoring list with 1,283 career points ... He is eighth in career rebounding (852) and eighth in career field goal percentage (.517).



Delaney 30 pt. Games

Here is a list of **Malcolm Delaney's** 30-point games in his career.

- 37 vs. Clemson, 1-29-09, Cassell Coliseum
- 33 vs. Georgia Tech, 2-13-11, Cassell Coliseum
- 32 vs. Temple, 11-27-09, Palestra
- 32 at Georgia Tech, 3-3-10, Alexander Mem. Col.
- 31 vs. Georgia, 12-6-09, Cassell Coliseum
- 31 vs. Wake Forest, 2-16-10, Cassell Coliseum
- 30 vs. Clemson, 2-6-10, Cassell Coliseum
- 30 vs. UNLV, 11-28-10, Anaheim Arena

The Hokies Under Seth Greenberg

VT outrebounds opponent	95-33
Opponent outrebounds VT	53-66
Rebounds are equal	5- 6
VT leads at the half	108-17
VT trails at the half	40-85
Game is tied at the half	
VT shoots 50% or better	44- 8
VT outshoots opponent	
Opponent outshoots VT	36-82
VT holds opp. under 40%	74-8
VT scores 100+ points	4- 1
VT scores 90-99 points	14- 1
VT scores 80-89 points	23-2
VT scores 70-79 points	62-22
VT scores 60-69 points	38-45
VT scores less than 60 points	12-34
Opponent scores 100+ points	1- 2
Opponent scores 90-99 points	1- 2
Opponent scores 80-89 points	
Opponent scores 70-79 points	
Opponent scores 60-69 points	
Opp. scores less than 60 points	
VT in games 5-or-fewer points or OT	47-43
VT at home	
VT on the road	
VT at a neutral site	
Overtime games	
VT against conference foes	
VT on television	
VT vs. ranked teams (AP only)	
VT as a ranked team (AP only)	5- 7

Compare & Contrast

VT		BCU
69.8	Points	66.3
62.5	Points Allowed	65.5
44.9%	FG%	43.9%
41.3%	FG% Defense	45.7%
32.6%	3FG%	
31.7%	3FG% Defense	
70.9%	FT%	70.8%
34.6	Rebounds	
+1.8	Rebound Margin	0.2
12.3	Assists	11.5
12.5	Turnovers	
3.6	Blocks	2.7
6.5	Steals	7.3

Hand it Over

Here is a list of names **Jeff Allen** is approaching on the Virginia Tech all-time steals category.

Career Steals

4.	Jeff Allen	.229
3.	Zabian Dowdell	241
2.	Jamon Gordon	290
1.	Dell Curry	295

All-Time Scoring

Here is a list of the names **Malcolm Delaney** is approaching on the list of alltime leading scorers in Virginia Tech history.

Career Points

1. Bimbo Coles	2,484
2. Dell Curry	2,389
3. Malcolm Delaney	

All-Time Scoring

Here is a list of the names **Jeff Allen** is approaching on the list of all-time leading scorers in Virginia Tech history.

Career Points

7. Allan Bristow	1,804
8. Zabian Dowdell	1,785
9. Bob Ayersman	1,782
10. Ace Custis	1,706
11. Wally Lancaster	1,696
12. Jeff Allen	

Here It Is

Here is how **Malcolm Delaney** stands on the Virginia Tech all-time assists list.

Career Assists

Longest losing streak this season

	Bimbo Coles547
2.	Malcolm Delaney 535

Get Outta Here

Here is a list of names **Jeff Allen** is approaching on the Virginia Tech all-time blocked shots category.

Career Blocked Shots

5.

1.	Roy Brow251	
	Jimmy Carruth	
3.	Bobby Beecher	
4.	Rolan Roberts167	

Jeff Allen.....149

Moving Up the Wins List

Seth Greenberg has won 138 total games since becoming a head coach in the ACC ... That is good for a tie for 22nd place all-time on the ACC wins list, along with former Clemson head coach Oliver Purnell ... Greenberg is sixth in ACC wins among current ACC coaches ... Here are some names that Coach Greenberg is approaching in career ACC wins.

21.	Jeff Jones 146	5
22.	Oliver Purnell 138	3
	Seth Greenberg138	3

All-Time Rebounding

Here is a list of the names **Jeff Allen** is approaching on the list of all-time leading rebounders in Virginia Tech history.

Career Rebounds

1. Chris Smith	1,508
2. Bill Matthews	1,379
3. Ace Custis	1,117
4. Jeff Allen	1,098

Jeff Allen is the leader among active ACC players in career steals, with 229.

trast	2010-11 Starters										
BCU		Allen, Bell, Davila, Delaney, Gre	een								
		Allen, Bell, Davila, Delaney, Hu	dson			4-4					
65.5											
43.9%											
45.7%			Virgini	a Tech Strea	aks						
			-								
			Total	Home	Road	Neutral					
		Overall	Lost 1	Lost 1	Lost 1	Lost 1					
		ACC*	Lost 2	Lost 1	Lost 1						
0.2		Non-Conference	Won 6	Won 4	Won 1	Won 2					
		* 1 1									
		* - regular season games only									
2.7		Longest winning streak this season	6, 1	2-12/1-8							

3,11-28/12-5

JaJuan Johnson, Purdue

Brian Oliver, Georgia Tech

Nolan Smith, Duke (ACCT)

Terrell Stoglin, Maryland (H)

Chris Singleton, Florida State

Travis McKie, Wake Forest (A)

Iman Shumpert, Georgia Tech (A)

Andrew Nicholson, St. Bonaventure

Reggie Jackson, Boston College (H)

Talor Battle, Penn State

Kyle Singler, Duke

Mike Scott, Virginia

Durand Scott, Miami

Lenny Daniel, CSUN

Mike Scott, Virginia

Kyle Singler, Duke

Marshall Moses, OK State

Iman Shumpert, Georgia Tech

Corey Raji, Boston College (H)

Jordan Williams, Maryland (A)

Derwin Kitchen, Florida State

Iman Shumpert, Georgia Tech

Terrell Stoglin, Maryland (H)

Kendall Marshall, North Carolina

Kyle Singler, Duke (ACCT)

Reggie Johnson, Miami

Oscar Bellfield, UNLV

Andre Young, Clemson

Nolan Smith, Duke (ACCT)

Andrew Nicholson, St. Bonaventure

Iman Shumpert, Georgia Tech (H)



Points for Pondering

- Led VT in Scoring: Delaney (22), Allen (7), Green (3), Hudson (1), Atkins (1), Eddie (1)
- Double Figure Scoring Games: Delaney (27), Allen (24), Green (21), Bell (9), Davila (9), Hudson (5), Atkins (4), Eddie (2), Garland (1)
- 40-point Games: none
- 30-39-point Games: Delaney (2)
- 20-29-point Games: Delaney (9), Allen (3), Green (2), Hudson (1)
- Led VT in Rebounding: Allen (24), Bell (6), Davila (3), Eddie (3)
- Double Figure Rebounding Games: Allen (17), Bell (3), Davila (2)
- Led VT in Assists: Delaney (23), Green (10), Bell (5), Allen (2), Davila (2), Hudson (1)
- Double Figure Assist Games: none
- Double-Doubles: Allen (16), Bell (2), Davila (1)
- Most Points in a Half: 53 (1st vs. Georgia Tech) Fewest Points in a Half: 18 (2nd at Georgia

Tech)

- Most Points Allowed in a Half: 44 (1st vs. Maryland)
- Fewest Points Allowed in a Half: 18 (1st vs. CSUN)
- Largest Lead: 72 pts. (94-22 vs. MSM)
- Largest Deficit: 20 pts. (43-63 vs. Boston College)
- Largest Margin of Victory: 65 pts. (99-34 vs. MSM)
- Largest Margin of Defeat: 16 pts. (57-73 at Kansas State)
- Largest Deficit Overcome in a Victory: 11 pts. (16-27 vs. Florida State, ACCT)
- Largest Lead Lost in a Loss: 16 pts. (31-15 at UNC)
- Largest Halftime Lead: 39 pts. (50-11 vs. MSM) Largest Halftime Deficit: 12 pts. (24-36 vs. Virginia)
- Average Margin of Victory: 15.9 ppv Average Margin of Defeat: 9.0 ppd Average Margin: +7.3 ppg

Attendance Figures

Virginia Tech, like other ACC schools, announces total tickets distributed at each home game ... That number includes season tickets, individual game tickets and student tickets.

VT vs. The Conferences

ACC REGULAR SEASON	9-7
ACC POST SEASON	2-1
Atlantic Sun (Campbell, USC Upstate)	2-0
Atlantic 10 (St. Bonaventure)	1-0
Big 12 (Kansas State, Oklahoma State)	1-1
Big Ten (Purdue, Penn State)	1-1
Big West (CSUN)	1-0
Independent (Longwood)	
Mountain West (UNLV)	0-1
Northeast (Mt. St. Mary's)	1-0
SEC (Mississippi State)	1-0
Southern (UNCG)	1-0
Total	21-11

TOP INDIVIDUAL PERFORMANCES

OPPONENTS

Points

29

28

27

27

26

25

22

22

22

22

21

21

21

20

Rebounds

13

13

12

12

12

12

11

11

11

10

10

11

9

6

6

6

6

5

5

4

4

3

4

3

3

2

Blocks

Assists

VIRGINIA TECH

Points

- 33 Malcolm Delanev vs. Georgia Tech
- 30 Malcolm Delaney vs. UNLV
- Malcolm Delaney at North Carolina 28
- Malcolm Delaney vs. Virginia 26
- Jeff Allen at Boston College 25 Jeff Allen vs. Georgia Tech 25
- Jeff Allen vs. Florida State 24
- Erick Green at Maryland 24
- 23 Malcolm Delanev at UNCG
- 23 Malcolm Delaney vs. Longwood
- Malcolm Delaney at Kansas State 22 22 Malcolm Delaney at NC State
- 22
- Malcolm Delaney vs. Maryland 22
- Malcolm Delaney at Virginia 21
- Erick Green, Boston College (H) 20
- Malcolm Delaney vs. Campbell
- Dorenzo Hudson vs. CSUN 20
- 20 Erick Green vs. Maryland

Rebounds

- 19 Jeff Allen at Boston College
- 15 Jeff Allen vs. USC Upstate
- 15 Jeff Allen at Virginia
- Jeff Allen vs. Duke 15
- Jeff Allen vs. Georgia Tech 14 13 Jeff Allen vs. Penn Sate
- 13 Victor Davila at NC State
- 12 Jeff Allen vs. Mount St. Mary's
- 11 eight times

Assists

- Malcolm Delaney vs. Wake Forest 9
- Malcolm Delaney vs. Penn State 8
- 7 Malcolm Delaney vs. CSUN
- Malcolm Delaney at Maryland 7
- Jeff Allen vs. Penn State 6
- Erick Green vs. Miss. St. 6
- 6 Erick Green vs. Miami
- Erick Green vs. Georgia Tech 6
- 5 13 times

Steals Erick Green at UNCG 5

- 5 Erick Green vs. St. Bonaventure
- Manny Atkins vs. Mount St. Mary's 5
- Malcolm Delaney at UNCG 4
- Terrell Bell vs. St. Bonaventure 4
- Jeff Allen vs. Mount St. Mary's 4
- Erick Green vs. Florida State 4
- 4 Malcolm Delaney at North Carolina
- 4 Erick Green at Maryland
- Jeff Allen at Virginia 4
- Erick Green at Clemson 4
- 3 14 times

Blocks

- Jeff Allen vs. Campbell 4
- Terrell Bell vs. Mount St. Mary's Δ
- 4 Victort Davila at Virginia
- 3 Terrell Bell at Kansas State
- Jarell Eddie at Kansas State 3
- Victor Davila vs. Purdue 3
- 3 Jeff Allen vs. Wake Forest
- 3 Victor Davila at Clemson

Jamar Samuels, Kansas State Mustapha Farrakhan, Virginia

- Durand Scott, Miami 5
- Glen Rice, Jr., Georgia Tech (H) 5
- 5 Jontel Evans, Virginia (A)
- 5 Sammy Zeglinski, Virginia (A)
- 5 Demontez Stitt, Clemson
- Derwin Kitchen, Florida State (ACCT) 5 4 19 times

Steals

six times

15 times

- Iman Shumpert, Georgia Tech
- Ogo Adegboye, St. Bonventure Iman Shumpert, Georgia Tech (ACCT)

John Henson, North Carolina

Dino Gregory, Maryland (H)

Jerai Grant, Clemson

Miles Plumlee, Duke



Delaney on Lists

Virginia Tech senior guard, **Malcolm Delaney**, has been named to the Lowe's Senior CLASS Award candidates list ... Delaney is one of two ACC players on the list ... He was also on the Naismith Award mid-season top 30 list and is also one of the 30 members of the John R. Wooden Award Midseason List.

Off the Court Prowess

Here is a quick note to remember about the Hokies ... Since **Seth Greenberg** came to Virginia Tech in 2003, every Hokie that entered his senior season at Tech has gone on to earn his degree.

Tough at the Line

Malcolm Delaney made 10-of-10 from the free throw line in the loss to #5/5 Duke in the ACC Tournament ... That marked the 25th time in his career that he has made 10-or-more free throws in a game ... He now has nine games in his career in which he made 10-or-more free throws and was perfect from the line.

A Night for the Record Books

In Virginia Tech's win at NC State on Feb. 2, several career milestones were reached by a couple of Hokies ... Malcolm Delaney became just the fourth player in school history to record 2,000 career points ... He joins Bimbo Coles, Dell Curry and Dale Solomon on that list ... He also became just the third Hokie ever to register 500 career assists, joining Coles and Jamon Gordon on that exclusive list and is one of two players, along with Coles, to record 2,000 points and 500 assists ... Jeff Allen scored his 1,500th career point in the win over the Wolfpack ... He grabbed his 1,000th career rebound in the loss at Boston College ... This marks the second time in school history that two, active teammates have recorded 2,000 points and 1,500 points in the same season ... Dell Curry and Bobby Beecher acheived the same feat in the 1985-86 season.

And That Makes Six

In Virginia Tech's win at home against Wake Forest, six Hokies scored in double figures ... That marks the first time since Nov. 28, 1995, that six Hokies reached double figures ... In that game, a 93-49 victory over Coastal Carolina in Cassell Coliseum, one of the six Hokies to score in double figures was current Hokie Director of Strength and Conditioning for Basketball Programs, **David Jackson** ... Jackson scored 12 points in the game ... An interesting side note, of those six players, three had the surname of Jackson, including Travis and David's twin brother, Jim.

Assisting with the Ws

Malcolm Delaney passed Jamon Gordon into second place in career assists at Virginia Tech in the win at Wake Forest ... Delaney now has 535 career assists.

One More From the Line

Virginia Tech made all four of its free throw attempts in the loss to Virginia on Dec. 5 ... That marks the fewest free throws attempted by the Hokies since joining the ACC and the fewest attempted free throws under Seth Greenberg ... The fewest attempted before Dec. 5 was seven attempts, set on Jan. 7, 2008, when the Hokies were six-ofseven from the line in a win over Charleston Southern in Cassell Coliseum ... The fewest made free throws by Tech since joining the ACC was three, on Dec. 19, 2004, when Tech was 3-11 from the line in its very first ACC game, against UNC in Cassell Coliseum ... Tech has made three free throws in a game twice under Greenberg ... The Hokies were five-ofseven from the line in the rematch with the Cavaliers on Feb. 19.

Mid-Week Games

Virginia Tech's home win against Maryland was the Hokies' first mid-week home night game since Dec. 1, when Tech lost to #22 Purdue, 58-55 ... Tech played just two weeknight home ACC regular season games this season.

Assisting the Wins

Virginia Tech set a new school ACC mark with 23 assists in the win over Wake Forest

... Malcolm Delaney's nine assists in the win is a new season high and team season high, surpassing his eight assists in the win over Penn State ... Tech assisted on 23 of the team's 34 made baskets in the game ... The last time the Hokies dished out more than 23 assists in a game was on Jan. 7, 2008, when Tech had 25 assists in a win over Charleston Southern ... Entering the game against Penn State, the Hokies had dished out 15-or-more assists in a game just once in the first eight games of the season ... Since then, Tech has passed out at least 15 assists in eight of the 20 games, including a 20-assist effort in the win over Penn State, 21 assists in the win over Mount St. Mary's and a season-high 23 assists in the win over Wake Forest.

Pack Mentality

With Tech's win on Feb. 2, **Jeff Allen** has played in five games against NC State ... In those five games, he is averaging 16.6 points and 7.8 rebounds per game ... Tech is 4-1 in those four games ... In Tech's last four games against NC State, all Tech wins, **Malcolm Delaney** is averaging 19.0 points per game.

Highs In the 90s

This season, the Hokies have scored 90-ormore-points in a game five times, two more than all of last season ... Last year, two of the three were overtime games, while none of the five this season have been in overtime ... The last time the Hokies had more than four nonovertime 90-plus point games was the 2006-07 season, when Tech recorded five such games (four against Division I competition) ... The last time the Hokies had more than five 90-plus point non-overtime games was the 1988-89 season, when Tech record a total of 14 games with 90-or-more points, including 12 that were not decided in overtime.

Hokies in Overtime

With the overtime victory over St. Bonaventure, the Hokies are now 56-41 all-time in overtime games ... Virginia Tech was 3-1 in overtime games last season, with the three wins all coming away from Cassell Coliseum, and is 1-1 this season in overtime games ... Tech is 25-20 in road overtime games, 25-8 in home overtime games and 6-13 on neutral courts ... Tech is 14-6 in all overtime games under Seth Greenberg and 10-2 in ACC overtime games ... The last time the Hokies lost a true road overtime game was Feb. 11, 2006, when Tech fell to Virginia, 81-77, in University Hall ... Tech is 5-8 in double overtime games and 1-2 in triple overtime games.

Good Shooting Backdrop

Malcolm Delaney has played three games in the Dean E. Smith Center at the University of North Carolina during his career ... In those three games, Delaney averaged 24.7 points and 3.7 assists per game ... He was the Hokies' leading scorer in all three games.

It's Better in the Bahamas

Virginia Tech defeated Mississippi State, 88-57, in the Battle at Atlantis in the Imperial Arena at the Atlantis Resort on Dec. 18 ... A crowd of 3,480 witnessed the Hokies' win, after seeingGeorgia Tech defeat Richmond in the first game ... These were the first basketball games held at the resort, which hopes to begin an eight-team exempt tournament next year ... The NCAA granted their request for an exemption in January.

MD+JA=Points

When the Hokies defeated Connecticut in the NIT last season, **Malcolm Delaney** and **Jeff Allen** combined for 12 points ... The last time the pair combined for fewer points in a game in which both players appeared was on Dec. 9, 2007, when, as freshmen in just the eighth game of their collegiate careers, they combined for 10 points in the Hokies' win over George Washington.



ACC Regular Season Points

ACC Career Scoring Leaders Regular Season Games Only

1.	J.J. Redick (Duke)	1,391
2.	Tyler Hansbrough (UNC)	1,340
3.	Bryant Stith (Virginia)	1,211
4.	Matt Harpring (GT)	1,143
5.	Malcolm Delaney (VT)	1,137
6.	Randolph Childress (WF)	1,129
7.	Bob Sura (Florida State)	1,112
	Lennie Rosenbluth (UNC)	1,112
	Skip Brown (WF)	1,112
10.	Rodney Monroe (N.C. State)	1,104
11.	Rod Griffin (WF)	1,098
12.	Travis Best (GT)	1,076
13.	Tyrese Rice (BC)	1,075
14.	Johnny Dawkins (Duke)	1,073
	Sean Singletary (Virginia)	1,073
16.	Greivis Vasquez (Maryland)	1,063
	Tim Duncan (WF)	1,063
18.	Butch Zatezelo (Clemson)	1,060
19.	Juan Dixon (Maryland)	1,055
20.	Kyle Singler (Duke)	1,054
21.	James Forrest (GT)	1.001

More on the Win over Mount St. Mary's

In Virginia Tech's win over Mount St. Mary's on Jan. 2, the Hokies set a number of impressive marks ... The 65-point margin of victory is the second-largest in school history, trailing only a 105-24 victory over Washington & Lee on Jan. 9, 1959, at War Memorial Gym in Blacksburg ... This is the largest margin of victory for the Hokies in Cassell Coliseum ... (Washington & Lee and Virginia Tech were both members of the Southern Conference in 1959) ... Mount St. Mary's 17.0 percent from the field is a new Virginia Tech record for lowest field goal percentage by an opponent ... The old record was 17.6 percent in the Washington & Lee win ... Virginia Tech's 69.2 percent from the field is a new high since joining the ACC ... The school record is 72.2 percent in a 92-81 win at Syracuse on Feb. 28, 1976 ... The 34 points allowed to Mount St. Mary's is the fewest for a Tech opponent since the Hokies defeated North Carolina Central, 72-30, in Cassell Coliseum on Jan. 18, 2010.

Hostile Crowds

The announced crowd of 12,528 at Kansas State was the largest crowd to witness a Virginia Tech non-conference away or neutral site game since Dec. 21, 2006, when the Hokies defeated Seton Hall, 80-61, in Madison Square Garden in front of 19,528 ... The last time the Hokies played in front of a larger crowd on a non-conference opponent's home court was Nov. 28, 2005, when the Hokies fell to Ohio State in the Shottenstein Center in front of an announced crowd of 13,218.

Hokies Hit 1,300

Virginia Tech is now 1327-1090 all-time in collegiate basketball, good for a .549 winning percentage ... This is the Hokies' 102nd season of men's basketball.

One to Go

With the win at Campbell last season, **Seth Greenberg** recorded his 110th career victory at Virginia Tech and passed 2009 Virginia Tech Hall of Fame inductee Chuck Noe into second place in career coaching wins ... He currently has 153 career victories at Virginia Tech ... Charlie Moir is tops on the list with 213 victories.

From the Line

In the home win over Florida State, the Hokies made 34 free throws ... That is a season high and the most for the Hokies in a game since Tech made 38 free throws (on 46 attempts) in the win over Clemson last season ... The Hokies shot 91.9 percent from the line in the win over the Seminoles, the best percentage since Tech shot 93.8 percent from the line at Duke last season ... Virginia Tech was 30-41 from the free throw line in the win at UNCG ... The 41 attempts are a season high and the most by Tech in a game since making 32 of 47 in the home win over #23 Wake Forest last season ... The Hokies and Spartans combined for a total of 70 free throw attempts, the most combined in a Tech game since that same win over Wake Forest, when the teams combined for 74 free throw attempts.

We Like Threes

The Hokies have hit at least one threepointer in every game since joining the ACC in the 2004-05 season ... The last time that the Hokies did not record a three-point field goal in a game was at Providence on Feb. 1, 2003 ... Tech has now hit a three in 269 consecutive games ... Since the three-point arc was added to college basketball for the 1986-87 season, the Hokies have hit at least one three in all but three games ... Tech has had nine games with only one three-pointer under **Seth Greenberg** ... Tech's longest streak of made three-pointers in a game is 277 consecutive games, from 1986-1995.

A Totals Note

Jeff Allen is one of just two active players nationally that has at least 1,500 career points, 1,000 career rebounds and 100 career blocked shots ... The other player on that list is Kenneth Faried, Morehead State (1,808 points, 1,493 rebounds, 205 blocks (as of Feb. 3).

JA & MD vs. GT

Malcolm Delaney has played seven games against Georgia Tech in his career ... In those games, he is averaging 20.0 points, 4.4 assists and 4.9 rebounds per contest ... He scored 32 points and had nine assists in the win at Georgia Tech last season, a performance that earned him ACC Player of the Week honors and had 33 points in the home win over Georgia Tech this season ... Jeff Allen averaged 15.9 points and 9.1 rebounds per game in his seven games against the Yellow Jackets.

A Great Improvement

Virginia Tech sophomore guard **Erick Green** had the largest improvement in scoring from last season to this season among ACC players ... Green averaged 2.6 points per game last season and averaged 11.4 ppg this regular season, for an increase of 8.8 ppg ... Gary Clark of Wake Forest was second at a +7.6 ppg this season ... Last season, **Dorenzo Hudson** earned the mantle of most improved in the ACC.

Starting Off Ranked

The Hokies opened the 2010-11 season ranked No. 21 in the AP Top 25 and No. 23 in the ESPN/USA Today coaches poll ... This is the first time since the 1995-96 season that the Hokies have appeared in the AP preseason poll ... The No. 21 ranking is the Hokies' highest preseason ranking since the beginning of the 1984-85 season, when the Hokies were No. 15 ... The last time Tech was ranked in the AP poll was March in 2007, when the Hokies were also No. 21.

Points to Points

Virginia Tech defeated UNC Greensboro, 92-70, in Greensboro on Nov. 21 ... It was the most points for the Hokies in a true road, nonovertime game since Jan. 28, 1995, when Tech downed Liberty 101-70 in Lynchburg ... When Virginia Tech defeated Mississippi State, 88-57, in the Battle at Atlantis, it marked the first time that the Hokies have defeated a team by more than 30 points away from Cassell Colisem since an 85-51 win over Liberty on Nov. 24, 1998 ... It is the largest margin of victory against an equity conference team since Tech defeated South Carolina, 109-68, on Jan. 12, 1985, in Cassell Coliseum ... It is the largest margin of victory against a current equity conference team away from Cassell Coliseum since Tech defeated Virginia, 92-59, in Charlottesville on Jan. 20, 1962.

Head Coach Seth Greenberg



Success is not a given. Only through hard-work and dedication, will success come. Now in his eighth season at Virginia Tech, Seth Greenberg has set the Hokies onto a course of winning and competing at the highest level.

Since joining the Hokies, Greenberg has established himself as not only a builder of programs, but as a coach who has an eye on the ultimate goal.

Greenberg has a career record of 366-275 in 21 seasons as a collegiate head coach and a 153-105 record in his sevenplus seasons at Virginia Tech. His biggest victories as the head coach of the Hokies include a 70-69 win at No. 12 Georgia Tech and a 67-65 victory against No. 7 Duke in Cassell Coliseum in the 2004-05 season.

But in the 2006-07 season, the Hokies engineered a historic sweep over North Carolina, including a 94-88 win over the Tar Heels in Cassell Coliseum when UNC was the top-ranked team in the country. Couple that victory against North Carolina with a 69-67 overtime win at No. 5 Duke the week before, the Hokies spent time atop the ACC standings for the first time ever. During the 2008-09 season, the win at No. 1 Wake Forest and an 80-77 win at No. 12 Clemson were added to the list. This past season, home wins over a pair of No. 23 teams, Miami and Wake Forest, continued the run of top 25 victories.

With Greenberg's win at Campbell on Nov. 23, 2009, he passed Chuck Noe into second place on the all-time wins list at Virginia Tech with 110 victories. Only Charlie Moir, with 213 victories, has more wins at Tech than Greenberg.

In his time at Virginia Tech, Greenberg is 2-3 against top-ranked teams, with all three losses coming on final possessions. Tech has made four consecutive post-season appearances and five in Greenberg's seven years in Blacksburg.

As the 2009-10 school year began, the Hokies moved into the new \$21 million practice facility. This building brings Virginia Tech basketball the "WOW Factor!" that it needs to compete among the elite in college basketball and is the culmination of a vision that Greenberg has for the university and its basketball program.

In the last 18 months, Greenberg has received two awards that not only speak to his success on the court, but his works off the court as well. In September 2009, Greenberg was presented with the inaugural Al LoBalbo Award by his alma mater, Fairleigh Dickinson University. And in April, Greenberg was inducted into The National Jewish Sports Hall of Fame and Museum.

On March 11, 2008, Greenberg added another honor, as he was named the Atlantic Coast Conference's 2008 Coach of the Year. This marked the second time in four years that Greenberg earned the honor.

In the 2006-07 season, the Hokies defeated four nationally ranked teams and had a 3-0 record against teams ranked in the top-five. And as the 2010-11 season unfolds, Greenberg has the Hokies poised for even loftier achievements.

On April 3, 2003, the Hokies introduced Greenberg as their 27th head coach. A proven program builder, an admired and innovative tactician and an experienced recruiter, Greenberg took over the reigns of a Tech program that has made tremendous strides in his first six seasons in Blacksburg.

Greenberg earned his first major honor at Virginia Tech in 2005, being named the ACC Coach of the Year by the Atlantic Coast Sports Media Association. He was the fourth Hokie honored by the group for the team's play during the Hokies' inaugural ACC season. The *Richmond Times-Dispatch* named Greenberg the Coach of the Year in the Commonwealth of Virginia.

The aggressive, up-tempo style that Greenberg installed in his first season with the Hokies has seen dividends and has brought a renewed sense of excitement to Cassell Coliseum, as well as to the "Hokie Nation."

Perhaps the biggest influences seen in the program have been the work ethic and attention to details that Greenberg and his staff have instilled. And when speaking of hard work, the principle begins at the top, with Greenberg himself. Long hours of watching film, instructing players and developing the program, along with tirelessly working to promote the program and university while being involved in the community, have made Greenberg a popular face on the Blacksburg campus and in the "Hokie Nation."

Greenberg came to Virginia Tech from the University of South Florida, where he served as head coach for seven seasons. At USF, Greenberg had a record of 108-100. Prior to USF, Greenberg was the head coach at Long Beach State University, where his overall record was 105-70.

During his time at Long Beach State and USF, Greenberg's teams posted impressive records against major conference opponents. During his Long Beach State tenure there were wins over four nationally-ranked teams, including a 64-49 victory against then-No. 1 Kansas at Allen Fieldhouse in 1992-93. At South Florida, his teams were 2-0 against Ohio State, had two wins over Texas and won at Pittsburgh during the Panthers' run to the Sweet 16 in the 2001-02 season. The Bulls defeated eventual Final Four team Wisconsin in the 1999-2000 season.

A 1978 graduate of Fairleigh Dickinson, Greenberg was a fouryear letter winner under head coach Al LoBalbo. His father, the late Ralph Greenberg, played at Long Island University under coaching legend Clair Bee, one of college basketball's all-time winningest coaches.



Greenberg began his coaching career as an assistant at Columbia in 1978. He moved to Pittsburgh two years later, where he made two trips to the NCAA Tournament in three years with the Panthers. He spent the 1983-84 season at Virginia, helping the Cavs reach the Final Four before moving on to Miami as an assistant under future Virginia Tech head coach Bill Foster. At Miami, he helped revive a program that had been dormant for a number of years.

Greenberg first went to Long Beach State as associate head coach under Joe Harrington. Greenberg replaced him three years later when Harrington accepted the head coaching position at Colorado. In his six seasons at LBSU, Greenberg led the 49ers to two NCAA Tournament appearances and one NIT appearance. He led LBSU to two Big West Conference championships and one Big West regular-season title. While Greenberg was at LBSU, the 49ers defeated four nationally ranked teams. Greenberg also tutored future NBA players Bryon Russell, Lucious Harris and Juaquin Hawkins.

In the summer of 2004, Greenberg received a lofty honor when he was inducted into the Five Star Basketball Camp's Hall of Fame. The honor, shared by some of the greatest coaches like Rick Pitino and Hubie Brown, was bestowed for the many years that Greenberg has been a part of the nation's top summer basketball camp as an instructor and guest speaker.

Greenberg has always been involved in charitable organizations and causes. In September of 2009, he was the winning head coach in the inaugural "Chairmen of the Boards" 3-on-3 charity basketball tournament to benefit Tuesday's Children in New York City. This group is the premiere non-profit organization serving the needs of the 9/11 community, providing a wide-range of programming from mentoring, to advocacy for children, to next-step life skills and leadership training for 9/11 families and rescue and recovery workers.

When confronted by the destruction of Hurricane Katrina, Greenberg knew he had to get involved. He served as the chairman of the organizing committee of AllCoachesCare.com, a major on-line sports auction that raised money for Habitat for Humanity and its efforts in helping to rebuild the Gulf Coast area. Working tirelessly, Greenberg helped the group acquire goods and services for the auction and also spent countless hours speaking on television and radio and to media members getting the word out about the auction.



Virginia Tech head basketball coach Seth Greenberg, with daughters, Ella, Jacqueline, wife, Karen and daugther, Paige.

This season, Greenberg has taken a leadership role with "Shots from the Heart," an event that helps the American Heart Association raise money to fight heart disease. The event will have selected head coaches and assistant coaches in a bracketed free throw shooting contest.

Greenberg and his wife, Karen, are the parents of three daughters: Paige, 22, Ella, 19, and Jacqueline, 15. Paige graduated from Virginia Tech in May, and Ella is a sophomore cheerleader for the Hokies. Greenberg is active in a number of organizations and causes, including the Great American Teach-in, the American Heart Association, Coaches vs. Cancer and the Boys and Girls Club.



The Greenberg File

COACHING EXPERIENCE

Head Coach, Virginia Tech, 2003-present 153-105 record (.593) Head Coach, University of South Florida, 1996-2003 108-100 record (.519) Head Coach, Long Beach State University, 1990-96 105-70 record (.600) **366-275 overall head coaching record (.571)** Associate Head Coach, Long Beach State University, 1987-90 Assistant Coach, University of Miami, 1984-87 Assistant Coach, University of Virginia, 1983-84 Assistant Coach, University of Pittsburgh, 1980-83

Assistant Coach, Columbia University, 1978-80 POSTSEASON APPEARANCES

NIT — 1992, 2000, 2002, 2005, 2008, 2009, 2010 (Head Coach) 1988, 1990 (Assistant Coach) NCAA — 1993, 1995, 2007 (Head Coach) 1981, 1982, 1984 Final Four (Assistant Coach)

PERSONAL

Born - April 18, 1956, Plainview, N.Y. High School - John F. Kennedy, 1974 College - Fairleigh Dickinson University 1978 Family - Wife: Karen - Daughters: Paige (22), Ella (19) and Jacqueline (15)

> EDUCATION B.A., Broadcast Journalism, Fairleigh Dickinson University, 1978



Tech scored 100 points and won: 103-94, OT vs. Seton Hall, 1-2-10 Tech scored 100 points and lost: 100-104 2OT vs. Maryland, 2-27-10 Tech played in overtime: 76-68, OT vs. St. Bonaventure, 12-23-10 Tech played in consecutive overtime games: 75-74 at Clemson, 2-8-06 & 77-81 at Virginia, 2-11-06 Tech played 2 OT: 100-104 2OT vs. Maryland, 2-27-10 Tech played 3 OT: 86-90 at WVU, 2-2-83 Tech scored 100+ points: 102-77, vs. Georgia Tech, 2-13-11 Tech scored 90-99 points: 91-83, vs. Maryland, 2-15-11 Tech scored 80-89 points: 88-57, vs. Mississippi State, 12-18-10 Tech scored 70-79 points: 76-62 at Wake Forest, 2-22-11 Tech scored 60-69 points: 63-77 vs. Duke, ACC Tournament, 3-12-11 Tech scored 50-59 points: 52-51 vs. Florida State, ACC Tournament, 3-11-11 Tech scored 40-49 points: 44-69 at Duke, 1-4-08 Tech scored 30-39 points: 33-43 at East Carolina, 1966-67 season Tech scored 20-29 points: 27-40 at McGuire Gen., 1945-46 season Tech scored 10-19 points: 16-45 at Virginia, 1938-1939 season Tech scored less than 10 points: 7-31 at W&L, 1922-1923 season Tech allowed 100+ points: 100-104 2OT vs. Maryland, 2-27-10 Tech allowed 90-99 points: 103-94, OT vs. Seton Hall, 1-2-10 Tech allowed 80-89 points: 91-83, vs. Maryland, 2-15-11 Tech allowed 70-79 points: 63-77 vs. Duke, ACC Tournament, 3-12-11 Tech allowed 60-69 points: 60-69 at Clemson, 3-5-11 Tech allowed 50-59 points: 52-51 vs. Florida State, ACC Tournament, 3-11-11 Tech allowed 40-49 points: 59-43 vs. Georgia Tech, ACC Tournament, 3-10-11 Tech allowed 30-39 points: 99-34, vs. Mount St. Mary's, 1-2-11 Tech allowed 20-29 points: 31-25 vs. Richmond, 2-1-46 Tech allowed 10-19 points: 60-19 vs. Lynchburg College, 1-9-46 Tech allowed less than 10 points: 28-9 vs. Hampden-Sydney, 1-17-23 Largest margin of victory: 83 points vs. Randolph Macon Academy, 87-4, 1-10-11 Largest margin of victory in an ACC game: 29 points vs. Wake Forest, 94-65, 1-15-11 Two Tech players recorded double-doubles in a game: Jeff Allen (18 pts./15 rebs.) and Victor Davila (12 pts./10 rebs.) vs. Duke, 2-26-11 Two Tech players recorded double-doubles in consecutive games: vs. UNC, ACC Tournament, 3-13-09 and vs. Duquesne, NIT, 3-18-09 Tech player had five or more steals: Manny Atkins (5) vs. Mount St. Mary's, 1-2-11 Tech player had 10 or more assists in a game: Malcolm Delaney (10) vs. Baylor, NIT, 3-21-09 Tech player had 20 or more rebounds in a game: Jeff Allen (21) vs. Longwood, 12-14-08 Two Tech players had double figures in rebounds: Victor Davila (10 rebounds) and Jeff Allen (15 rebounds) vs. Duke, 2-26-11 Two Tech players had five or more assists: Erick Green (6) & Malcolm Delaney (5) vs. Georgia Tech, 2-13-11 Two Tech players scored 20 or more points: Malcolm Delaney (33 points) & Jeff Allen (25 points) vs. Georgia Tech, 2-13-11 Tech player scored 30-39 points in a game: 33, Malcolm Delaney vs. Georgia Tech, 2-13-11 Tech player scored 40-49 points in a game: 41, Dorenzo Hudson vs. Seton Hall, 1-2-10 Tech player scored 50+ points in a game: 51, Bimbo Coles vs. Southern Miss., 2-6-88 Tech defeated a ranked opponent on the road: 80-77 at #12/13 Clemson, 2-25-09 Tech defeated a ranked opponent at home: 64-60 vs. #1 Duke, 2-26-11 Tech player had consecutive double-doubles: Jeff Allen, 2-15-11 & 2-19-11 Tech player had six consecutive double-doubles: Jeff Allen, 1-30-11, 2-2-11, 2-5-11, 2-13-11, 2-15-11 & 2-19-11 Tech player had seven consecutive double-doubles: Jeff Allen, 1-25-11, 1-30-11, 2-2-11, 2-5-11, 2-13-11, 2-15-11 & 2-19-11 Tech held opponent without a double-figure scorer: 65-47 vs. Miami, ACC Tournament, 3-12-09 Tech had five players score in double figures: vs. Duke, 2-26-11 Tech had six players score in double figures: vs. Wake Forest, 1-15-11 Tech did not make a three-point field goal: at Providence, 2-1-03 Tech's opponent did not make a three-point field goal: at NC State, 2-10-10 Tech did not shoot a free throw in the first half: vs. Purdue, 12-1-10 Tech did not shoot a free throw in the second half: vs. Virginia, 12-5-10 Tech allowed a triple-double: Iman Shumpert (22 pts., 12 rebs., 11 assists), at Georgia Tech. 1-25-11

2010-11 VIRGINIA TECH MEN'S BASKETBALL ROSTER

Alphabetical Listing

No.	Name	POS	нт	wт	CL
0	Jeff Allen	F	6-7	230	Sr.
25	Manny Atkins	G/F	6-7	200	So.
1	Terrell Bell	F	6-6	205	Sr.
14	Victor Davila	F	6-8	245	Jr.
32	Paul Debnam	G	6-3	195	Gr.
23	Malcolm Delaney	G	6-3	190	Sr.
31	Jarell Eddie	G/F	6-7	209	Fr.
21	Tyrone Garland	G	6-1	170	Fr.
11	Erick Green	G	6-4	185	So.
2	Andrew Griffin	F	6-6	220	Sr.

HOMETOWN (HS/OTHER)

Washington, D.C. (Hargrave Military Academy) Stone Mountain, Ga. (Tucker) Stone Mountain, Ga. (Stone Mountain) Canovanas, P.R. (Starmount, N.C.) Farmville, Va. (Prince Edward County) Baltimore, Md. (Towson Catholic) Charlotte, N.C. (The Cannon School) Philadelphia, Pa. (John Bartram) Winchester, Va. (Paul VI H.S.) Lynchburg, Va. (Heritage)

Numerical Listing

No.	Name	POS	нт	WТ	CL	HOMETOWN (HS/OTHER)
0	Jeff Allen	F	6-7	230	Sr.	Washington, D.C. (Hargrave Military Academy)
1	Terrell Bell	F	6-6	205	Sr.	Stone Mountain, Ga. (Stone Mountain)
2	Andrew Griffin	F	6-6	220	Sr.	Lynchburg, Va. (Heritage)
11	Erick Green	G	6-4	185	So.	Winchester, Va. (Paul VI H.S.)
14	Victor Davila	F	6-8	245	Jr.	Canovanas, P.R. (Starmount, N.C.)
21	Tyrone Garland	G	6-1	170	Fr.	Philadelphia, Pa. (John Bartram)
23	Malcolm Delaney	G	6-3	190	Sr.	Baltimore, Md. (Towson Catholic)
25	Manny Atkins	G/F	6-7	200	So.	Stone Mountain, Ga. (Tucker H.S.)
31	Jarell Eddie	G/F	6-7	209	Fr.	Charlotte, N.C. (The Cannon School)
32	Paul Debnam	G	6-3	195	Gr.	Farmville, Va. (Prince Edward County)

Inactive Players (Injured)

2	Erik Sorenson	G	6-3	175	Fr.	Dallas, Texas (St. Mark's School)
3	Allan Chaney	F	6-9	235	r-So.	Baltimore, Md. (University of Florida)
4	Cadarian Raines	F	6-9	238	So.	Petersburg, Va. (Petersburg H.S.)
5	Dorenzo Hudson	G	6-5	220	Sr.	Charlotte, N.C. (Hargrave Military Academy)
22	Prince Parker	F	6-6	260	Gr.	Norfolk, Va. (Maury)
33	JT Thompson	F	6-6	210	Sr.	Monroe, N.C. (Hope Christian Academy)

Coaching Staff

 Head Coach: Seth Greenberg (Fairleigh Dickinson, 1978)
 Assistant Coaches: Adrian Autry (Syracuse, 1994), James Johnson (Ferrum, 1993), John Richardson (Elizabeth City State, 1995)
 Director of Men's Basketball Operations: Dennis Wolff (Connecticut, 1978)
 Asst. Strength & Conditioning Coach for Men's Basketball: David Jackson (Virginia Tech, 1997)
 Undergraduate Assistant Coach: Gene Swindle

(as of 3-8-2011)

Virginia Tech Pronunciation Guide

Cassell Coliseum	Castle
Terrell Bell	tuh-RELL
Victor Davila	DAH-vuh-luh
Gene Swindle	SWIN-duhl
Cadarian Raines	suh-DARE-ee-un
Jarell Eddie	ju-RELL

JEFF ALLEN

SENIOR • FORWARD • 6-7 • 230 WASHINGTON, D.C. • HARGRAVE MIL. ACAD.

SEASON STATISTICS

Opponent	Min	FG-A-%	3FG-A-%	FT-A-%	0-D-T	Α	то	Blk	Stl	Pts	
CAMPBELL	31	4-9444	0-1000	3-5600	3-11-14	5	4	4	2	11	
Kansas State	29	3-8375	0-0000	2-3667	1-4-5	3	2	0	1	5	
UNC-Greensboro	30	6-10600	0-1000	5-8625	3-4-7	3	3	0	3	17	
Cal. State Northridge#	27	4-7571	0-0000	2-5400	3-7-10	4	3	1	0	10	
Oklahoma State#	26	4-13308	0-2000	3-4750	2-5-7	2	1	1	0	11	
UNLV#	28	4-9444	1-2500	0-3000	3-3-6	0	4	0	0	9	
PURDUE%	41	5-11455	0-3000	4-8500	2-7-9	2	3	0	2	14	
VIRGINIA*	38	6-14-429	0-3000	0-0000	2-7-9	2	2	2	1	12	
PENN STATE	37	5-10500	0-0000	1-3333	3-10-13	6	2	0	1	11	
Mississippi State^	16	5-7714	0-1000	2-2-1.000	2-8-10	2	1	0	0	12	
St. Bonaventure	30	8-13615	1-3333	1-2500	3-6-9	0	4	2	1	18	
USC UPSTATE	37	5-10500	0-1000	6-6-1.000	2-13-15	0	2	1	1	16	
MT. ST. MARY'S	24	4-7571	0-1000	6-8750	3-9-12	3	2	2	4	14	
FLORIDA STATE*	32	7-12583	0-0000	10-12833	2-9-11	0	5	1	1	24	
North Carolina*	25	2-7286	0-1000	0-2000	2-5-7	0	3	1	3	4	
WAKE FOREST*	27	4-8500	0-0000	2-3667	2-2-4	1	1	3	2	10	
Maryland*	32	3-9333	1-2500	0-0000	3-7-10	2	4	1	1	7	
LONGWOOD	34	3-8375	0-1000	0-0000	3-7-10	3	4	1	1	б	
Georgia Tech*	36	7-13538	0-0000	4-7571	3-8-11	0	3	0	1	18	
MIAMI*	39	7-12583	0-1000	4-6667	3-8-11	1	2	1	0	18	
NC State*	34	7-14500	0-1000	1-2500	3-8-11	1	4	0	0	15	
Boston College*	38	10-19526	0-1000	5-5-1.000	8-11-19	2	2	1	3	25	
GEORGIA TECH*	39	10-15667	0-1000	5-5-1.000	7-7-14	2	4	0	0	25	
MARYLAND*	36	7-13538	0-1000	2-2-1.000	1-10-11	3	2	1	0	16	
Virginia*	40-	5-9556	0-0000	1-1-1.000	2-13-15	0	2	0	4	11	
Wake Forest*	29	7-10700	0-0000	3-9333	3-5-8	2	5	0	1	17	
DUKE*	39	7-18389	2-2-1.000	2-4500	5-10-15	2	2	1	0	18	
BOSTON COLLEGE*	37	5-9556	0-1000	4-4-1.000	0-3-3	0	1	0	1	14	
Clemson*	36	1-5200	0-0000	7-9778	2-3-5	1	8	0	2	9	
Georgia Tech@	36	6-10600	0-1000	2-2-1.000	1-10-11	0	5	0	2	14	
Florida State@	31	4-7571	0-1000	1-5200	4-4-8	3	2	0	2	9	
Duke@	26	1-7143	0-1000	0-0000	3-4-7	0	4	0	0	2	

*- ACC games; # - 76 Classic (Anaheim, Calif).; % - Big 10/ACC Challenge; ^-Battle at Atlantis (Bahamas); @ - ACC Tournament

2010-2011 NOTES

Recorded a double-double in the season opener against Campbell with 11 points and 14 rebounds, adding five assists (ties his career high), four blocks and two steals in 31 minutes ... Allen's double-double against Campbell was the 29th of his career, which is the most of any active ACC player ... Scored a season-high 17 points at UNC-Greensboro with a team-best seven rebounds, adding three assists and three steals ... Registered his 30th career double-double against Cal. State Northridge, notching 10 points and 10 rebounds while adding four assists and a block ... Scored 11 points with seven rebounds, two assists and a block against Oklahoma State ... Led the Hokies with 14 points against Purdue, adding nine rebounds, two steals and two assists ... Led the team with nine rebounds against Virginia, while scoring 12 points ... Notched his 31st career double-double against Penn State with 11 points against Virginia, while scoring 12 points ... Notched his 31st career double-double against Penh State with 11 points and a team-best 13 rebounds, while adding a career-high six assists ... Scored a double-double against Mississippi State, with 12 points and a team-high 10 rebounds ... Scored a season-high 18 points against St. Bonaventure, hitting a season-high eight field goals while adding nine rebounds ... Notched his third double-double in four games with 16 points and a season-best 15 rebounds against USC Upstate, making a season-high 6-of-6 from the line ... Recorded yet another double-double versus Mount St. Mary's, scoring 14 points and 12 rebounds, going 6-for-8 at the line and registering a season-high four steals. ... Led both teams with a season-high 24 points against Florida State, hitting 7-of-12 from the field and a career-best 10-of-12 at the line ... Named ACC Player of the Week on Jan. 10 ... Tabbed seven points and 10 rebounds against Maryland ... Led the Hokies with 18 points and 11 rebounds at Georgia Tech ... Once again led the Hokies with 18 points and 11 rebounds, his 37th career double-double, against Miami ... Scored his 1,500th career point at NC State, recording his third straight double-double with 15 points and 11 rebounds ... Recorded a season-high 25 points and 19 rebounds at Boston College, notching his 1,000th career board while setting a new Tech record for rebounds in ACC play ... Named ACC and Virginia Tech Player of the Week for the second time on Feb. 7... Scored 25 points and 14 rebounds against Georgia Tech, notching his ACC-leading 40th career double-double ... Continued his double-double streak against Maryland with 16 points and 11 rebounds ... Notched 15 rebounds, 11 points and four steals at Virginia ... Made 7-of-10 from the field at Wake Forest, scoring 17 points and eight rebounds ... Led the team with 18 points and 15 rebounds to push the Hokies past No. 1 Duke ... Earned his third ACC Player of the Week honor of the season on Feb. 28 ... Earned yet another double-double against Georgia Tech in the ACC Tournament, with 14 points and 11 rebounds ... Currently in fourth place all-time at Virginia rech with 1098 career rebounds and 220 career steals and 11 fifth with 149 career blocked chots... Tech with 1,098 career rebounds and 229 career steals and in fifth with 149 career blocked shots … Additionally, he has moved into 12th place all-time in career points, with 1,673.

	CAREER STATISTICS											
Year	GP-GS	Min-Avg.	FGM-FGA-Pct.	3FG-FGA-Pct.	FTM-FTA-Pct.	OffDef.	Reb-Avg.	A-TO	Blk	Stl	TP-Avg.	
07-08	33-32	929-28.2	155-316491	4-19211	74-122607	70-181	251-7.6	30-89	41	69	388-11.8	
08-09	33-33	1006-30.5	158-324488	17-42405	118-193611	93-184	277-8.4	43-90	42	61	451-13.7	
09-10	34-31	895-26.3	156-332470	10-39256	87-131664	73-180	253-7.4	40-76	42	59	409-12.0	
10-11	32-32	1040-32.5	166-333498	5-33152	88-135652	89-228	317-9.9	55-97	24	40	425-13.3	
Total	132-128	3870-29.3	635-1305487	36-133271	367-581632	325-773	1098-8.3	168-352	149	229	1673-12.7	



SEASON/CAREER GAME HIGHS
POINTS Season 25 at BC (2/5/11), vs GT (2/13/11) Career 30 vs Boston College (1/17/09) ACC 30 vs Boston College (1/17/09)
MINUTES PLAYED Season 41 vs Purdue (12/1/10) Career 44 vs Duquesne (2/18/09), vs Maryland (2/27/10) ACC 44 vs Maryland (2/27/10)
FIELD GOALS MADESeason10 at BC (2/5/11) vs GT (2/13/11)Career11 vs Boston College (1/17/09)ACC11 vs Boston College (1/17/09)
FIELD GOAL ATTEMPTSSeason19 at Boston College (2/5/11)Career23 vs Maryland (2/27/10)ACC23 vs Maryland (2/27/10)
S-PT FIELD GOALS MADESeason2 vs Duke (2/26/11)Career4 vs Fairfield (11/20/08)ACC2, 3x-last vs Duke (2/26/11)
S-PT FIELD GOAL ATTEMPTSSeason3, 3x-last vs St. Bonaventure (12/23/10)Career5 vs Fairfield (11/20/08)ACC3, 6x-last vs Virginia (12/5/10)
FREE THROWS MADESeason10 vs Florida State (1/8/11)Career10 vs Florida State (1/8/11)ACC10 vs Florida State (1/8/11)
FREE THROW ATTEMPTSSeason12 vs Florida State (1/8/11)Career15 vs Seton Hall (11/23/08)ACC13 at Boston College (1/31/09)
REBOUNDSSeason19 at Boston College (2/5/11)Career21 vs Longwood (12/14/08)ACC19 at Boston College (2/5/11)
ASSISTS 6 vs Penn State (12/12/10) Career 6 vs Penn State (12/12/10) ACC 3, 4x-last at Miami (1/31/10)
BLOCKSSeason4 vs Campbell (11/12/10)Career5 vs Fairfield (11/20/08)ACC4, 3x-last vs Virginia (2/13/10)
STEALS Season 4 vs Mt. St. Mary's (1/2/11), at UVa (2/19/11) Career 6 at NC State (3/9/08), UNCG (11/17/09) ACC 6 at NC State (3/9/08), UNCG (11/17/09)





TERRELL BELL

SENIOR • FORWARD • 6-7 • 205 STONE MOUNTAIN, GA. • STONE MOUNTAIN

SEASON STATISTICS

_						_				_
Opponent	Min	FG-A-%	3FG-A-%	FT-A-%	0-D-T	A	то	Blk	Stl	Pts
CAMPBELL	36	6-11545	2-5400	3-6500	3-5-8	2	3	2	1	17
Kansas State	23	0-1000	0-0000	0-0000	0-3-3	1	1	3	0	0
UNC-Greensboro	21	1-4250	0-3000	1-2500	1-3-4	0	0	1	2	3
Cal. State Northridge#		0-4000	0-1000	2-3667	1-5-6	4	1	2	0	2
Oklahoma State#	30	2-4500	2-3667	0-2000	2-5-7	3	3	0	1	6
UNLV#	39	5-6833	2-2-1.000	0-0000	2-5-7	3	1	1	0	12
PURDUE%	41	1-4250	0-1000	3-4750	3-8-11	3	0	1	0	5
VIRGINIA*	33	2-2-1.000	1-1-1.000	0-0000	0-3-3	2	2	2	1	5
PENN STATE	36	6-12500	0-2000	1-2500	3-7-10	3	3	1	0	13
Mississippi State^	26	2-7286	2-3667	0-0000	3-2-5	1	3	1	1	6
St. Bonaventure	43	1-3333	1-3333	2-4500	1-8-9	3	3	0	4	5
USC UPSTATE	30	3-7429	0-2000	0-0000	0-2-2	2	1	0	1	6
MT. ST. MARY'S	28	2-3667	0-1000	1-3333	1-4-5	3	1	4	0	5
FLORIDA STATE*	37	2-4500	0-0000	0-0000	2-2-4	2	3	1	1	4
North Carolina*	28	1-2500	0-1000	0-0000	1-5-6	0	3	1	1	2
WAKE FOREST*	23	5-7714	2-2-1.000	0-0000	1-2-3	3	0	1	2	12
Maryland*	29	1-3333	0-0000	0-0000	1-6-7	2	0	1	0	2
LONGWOOD	29	3-7429	1-4250	0-0000	2-5-7	0	2	2	0	7
Georgia Tech*	28	3-6500	1-3333	0-0000	2-4-6	1	0	0	1	7
MIAMI*	31	1-4250	1-3333	3-4750	0-3-3	2	2	0	1	6
NC State*	33	4-8500	1-3333	4-4-1.000	3-2-5	0	1	0	0	13
Boston College*	37	2-2-1.000	0-0000	3-3-1.000	1-1-2	2	0	0	0	7
GEORGIA TECH*	23	4-6667	1-2500	4-6667	1-1-2	2	0	0	0	13
MARYLAND*	38	5-5-1.000	5-5-1.000	1-4250	1-7-8	3	2	1	3	16
Virginia*	36	0-2000	0-1000	2-2-1.000	0-2-2	2	3	0	1	2
Wake Forest*	32	2-2-1.000	0-0000	2-2-1.000	3-3-6	3	3	1	1	6
DUKE*	38	4-8500	2-4500	2-2-1.000	3-3-6	1	0	1	0	12
BOSTON COLLEGE*	33	2-7286	0-4000	0-0000	2-6-8	2	1	1	0	4
Clemson*	35	3-9333	2-4500	2-2-1.000	5-6-11	1	0	0	2	10
Georgia Tech@	34	1-4250	1-2500	0-0000	0-4-4	1	2	1	0	3
Florida State@	26	0-7000	0-5000	0-0000	1-4-5	1	2	0	1	0
Duke@	30	3-4750	0-0000	0-0000	3-3-6	0	0	0	1	6

*- ACC games; # - 76 Classic (Anaheim, Calif).; % - Big 10/ACC Challenge; ^-Battle at Atlantis (Bahamas); @ - ACC Tournament

2010-2011 NOTES

Scored a career-high 17 points, tying career highs for field goals made (6) and attempted (11), along with free-throw attempts (11) in the season opener against Campbell, pitching in eight rebounds ... Tied for the team lead in blocked shots (3) against No. 3 Kansas State ... Had six rebounds, four assists and two blocks against Cal. State Northridge ... Went 2-for-3 from the 3-point line with seven rebounds and three assists against Oklahoma State ... Scored 12 points against UNLV, going 5-for-6 in the field including 2-of-2 from the 3-point line, and added seven rebounds, three assists and a blocked shot ... Notched a season-high 11 assists against Purdue, adding five points, three assists and a block ... Was perfect in shooting against Virginia, sinking a field goal and a 3-pointer, while adding three rebounds, two assists, two blocks and a steal ... Recorded his second career double-double against Penn State, scoring 13 points and grabbing 10 rebounds, while adding three assists and a blocked shot ... Tied his career high in made field goals with six against Penn State, while taking a career-high 12 shots from the field ... Grabbed nine boards and a career-high four steals against St. Bonaventure ... Scored six points with two rebounds and two assists against USC Upstate ... Tied a career-high with four blocked shots against Mount St. Mary's, while adding five points and five rebounds ... Went 5-for-7 from the field for a total of 12 points against Wake Forest, adding three assists, three rebounds, two steals and a block ... Notched seven points, seven rebounds and two blocks against Longwood ... Scored seven points, including Tech's only three-pointer, with six rebounds at Georgia Tech ... Was a point shy of his ACC career high, scoring 13 points with five rebounds at NC State ... Was perfect in shooting at Boston College, going 3-for-3 at the line and 2-for-2 from the field for a total of seven points ... Scored 13 points against Georgia Tech ... Was perfect from the field against Maryland, making a career-high 5-of-5 three-pointers for an ACC career-high 16 points with eight rebounds, three assists and three steals Notched 12 points and six rebounds against No. 1 Duke ... Grabbed eight boards against Boston College ... Recorded his second double-double of the season at Clemson, notching 10 points and 11 rebounds ... Scored six points and six rebounds against Duke in the ACC Tournament Semifinals.

Ţ	CAREER STATISTICS												
Year	GP-GS	Min-Avg.	FGM-FGA-Pct.	3FG-FGA-Pct.	FTM-FTA-Pct.	OffDef.	Reb-Avg.	A-TO	Blk	Stl	TP-Avg.		
07-08	33-0	233-7.1	20-46435	5-23217	16-24667	15-18	33-1.0	18-13	4	10	61-1.8		
08-09	32-2	396-12.4	29-87333	6-31194	11-24458	37-48	85-2.7	31-24	7	13	75-2.3		
09-10	34-33	962-28.3	75-171439	22-61361	36-57632	56-152	208-6.1	68-51	38	27	208-6.1		
10-11	32-32	1018-31.8	77-165467	27-70386	36-55655	52-129	181-5.7	58-46	29	26	217-6.8		
Total	131-67	2609-19.9	201-469429	60-185324	99-160619	160-347	507-3.9	175-134	78	76	561-4.3		



SEASON/C	AREER GAME HIGHS
POINTS Season Career ACC	17 vs Campbell (11/12/10) 17 vs Campbell (11/12/10) 16 vs Maryland (2/15/11)
MINUTES PLAYE Season Career ACC	D 43 vs St. Bonaventure (12/23/10) 43 vs St. Bonaventure (12/23/10) 40 at Georgia Tech (3/6/10)
	ADE pbell (11/12/10), vs PSU (12/12/10) 5, 3x-last vs Penn State (12/12/10) 5, 3x-last vs Maryland (2/15/11)
FIELD GOAL AT Season Career ACC	TEMPTS 12 vs Penn State (12/12/10) 12 vs Penn State (12/12/10) 11 at North Carolina (1/10/10)
3-PT FIELD GOA Season Career ACC	LS MADE 5 vs Maryland (2/15/11) 5 vs Maryland (2/15/11) 5 vs Maryland (2/15/11)
3-PT FIELD GOA Season 5 Career ACC	L ATTEMPTS , 3x-last vs Florida State (3/11/11) 9 vs Miami (3/12/10) 9 vs Miami (3/12/10)
Career 4,	MADE NC State (2/2/11), vs GT (2/13/11) 4x-last vs Georgia Tech (2/13/11) 3x-last vs Georgia Tech (2/13/11)
	T EMPTS npbell (11/12/10), vs GT (2/13/11) 3x-last vs Georgia Tech (2/13/11) 6 vs Georgia Tech (2/13/11)
REBOUNDS Season 11 vs Pur Career ACC	rdue (12/1/10), vs Clemson (3/5/11) 14 vs Wake Forest (2/16/10) 14 vs Wake Forest (2/16/10)
ASSISTS Season Career ACC	4 vs CSU-Northridge (11/25/10) 6 vs Quinnipiac (3/17/10) 6 vs Quinnipiac (3/17/10)
BLOCKS Season Career ACC	4 vs Mt. St. Mary's (1/2/11) 4, 3x-last vs Mt. St. Mary's (1/2/11) 4 vs Wake Forest (2/16/10)
STEALS Season Career ACC 3 at Miam	4 vs St. Bonaventure (12/23/10) 4 vs St. Bonaventure (12/23/10) (1/31/10), vs Maryland (2/15/11)



MALCOLM DELANEY

SENIOR • GUARD • 6-3 • 190 **BALTIMORE, MD. • TOWSON CATHOLIC**

SEASON STATISTICS

Opponent	Min	FG-A-%	3FG-A-%	FT-A-%	O-D-T	Α	то	Blk	Stl	Pts
CAMPBELL	39	3-9333	3-8375	11-11-1.000	1-3-4	2	3	0	0	20
Kansas State	39	6-18333	2-6333	8-9889	1-5-6	5	9	0	3	22
UNC-Greensboro	35	8-12667	1-4250	6-6-1.000	0-0-0	4	9	0	4	23
Cal. State Northridge#	40	6-11545	3-6500	2-3667	0-4-4	7	5	0	1	17
Oklahoma State#	39	3-8375	0-2500	10-11909	2-1-3	1	5	0	0	16
UNLV#	40	9-14643	7-9777	5-8625	1-3-4	4	4	0	2	30
PURDUE%	42	2-18111	1-6167	4-4-1.000	2-3-5	2	4	0	1	9
VIRGINIA*	40	10-15667	4-7571	2-2-1.000	2-1-3	1	3	0	1	26
PENN STATE	39	6-9667	5-7714	1-1-1.000	0-1-1	8	3	0	1	18
Mississippi State^	35	5-12417	3-8375	6-8750	1-4-5	4	3	0	1	19
St. Bonaventure	43	5-15333	2-6333	7-8875	0-3-3	5	2	0	1	19
USC UPSTATE	39	6-13461	1-5200	4-6667	1-0-1	5	1	1	2	17
MT. ST. MARY'S	23	5-7714	2-4500	0-0000	0-2-2	5	2	0	2	12
FLORIDA STATE*	39	3-10300	0-3000	7-7-1.000	0-5-5	3	0	0	3	13
North Carolina*	39	8-18444	7-12583	5-7714	1-1-2	5	4	0	4	28
WAKE FOREST*	34	3-9333	1-4250	2-2-1.000	0-2-2	9	1	0	0	9
Maryland*	39	5-11455	2-4500	7-8875	1-4-5	7	3	0	2	19
LONGWOOD	36	6-14429	1-5200	10-12833	2-3-5	4	1	0	1	23
Georgia Tech*	40	3-11273	0-3000	2-2-1.000	0-1-1	5	8	0	1	8
MIAMI*	40-	4-10400	3-7429	3-4750	0-1-1	4	1	0	1	14
NC State*	38	7-16438	2-5400	6-6-1.000	0-2-2	4	1	0	2	22
Boston College*	40	6-17353	3-7429	4-5800	0-4-4	0	1	0	0	19
GEORGIA TECH*	34	9-14643	3-4750	12-14857	2-4-6	5	5	0	3	33
MARYLAND*	40	3-14214	2-6333	14-14-1.000	4-2-6	5	0	0	3	22
Virginia*	40	8-22364	6-15400	0-1000	1-0-1	3	1	0	2	22
Wake Forest*	40-	6-11545	3-4750	2-2-1.000	0-5-5	3	5	0	2	17
DUKE*	40	4-15267	1-6167	2-2-1.000	1-6-7	4	3	0	1	11
BOSTON COLLEGE*	38	6-14429	2-7286	3-4750	0-5-5	3	2	1	0	17
Clemson*	39	5-14357	2-6333	7-10700	0-3-3	2	3	1	3	19
Georgia Tech@	39	4-7571	2-4500	5-9556	0-2-2	4	1	0	2	15
Florida State@	39	5-16313	3-8375	3-4750	0-4-4	5	3	0	3	16
Duke@	38	4-14286	1-6167	10-10-1.000	3-3-6	1	3	1	0	19

*- ACC games; # - 76 Classic (Anaheim, Calif).; % - Big 10/ACC Challenge; ^-Battle at Atlantis (Bahamas); @ - ACC Tournament

2010-2011 NOTES

Scored 20 points including going 11-for-11 from the free-throw line in the season opener against Campbell ... The Campbell game marks the 20th time he made 10-or-more free throws in a game and the seventh time he made 10plus and was perfect at the line ... Led both teams with 22 points, going 8-for-9 at the line, and added six rebounds and a game-high five assists and three steals against No. 3 Kansas State ... Led the team with 23 points, going 6-for-6 at the line and 8-for-12 in the field against UNC-Greensboro, and added four steals and four assists ... Played all 40 minutes against Cal. State Northridge, scoring 17 points with seven assists and four rebounds ... Scored 16 points, going 10-for-11 at the free-throw line against Oklahoma State, marking his 21st career game with 10 or more made free throws ... Led both teams with a season-high 30 points against UNLV, making a career-high seven 3-pointers, while adding four rebounds, four assists and two steals ... Named to the all-tournament team for the 76 Classic, scoring 63 points in three games ... Named ACC Player of the Week and Virginia Tech Athlete of the Week on Nov. 29 for his performance in the 76 Classic ... Led both teams with 26 points against Virginia, making double-digit field goals for the first time this season ... Notched a team-leading 18 points and eight assists against Penn State, sinking five of seven from beyond the 3-point arc ... Scored a game-best 19 points against Mississippi State, adding five rebounds, four assists and a steal ... Scored a team-leading 19 points with five assists again St. Bonaventure .. Notched his first blocked shot of the season against USC Upstate, while scoring 17 points and five assists ... Made 7-of-7 from the free-throw line, scoring 13 total, against Florida State, adding five rebounds, three assists and three steals ... Scored 28 points at North Carolina, tying his career high with seven three-pointers made, while adding five assists and four steals ... Dished out a season-high nine assists while scoring nine points against Wake Forest . Notched 19 points with seven assists and five rebounds at Maryland ... Scored 23 points, including 10-of-12 at the line, against Longwood, while adding five rebounds and four assists ... Became the fourth player in Tech history to score 2,000 career points, notching a game-best 22 points at NC State ... Scored 19 points, 17 in the second half alone, at Boston College ... Recorded a season-high 33 points against Georgia Tech, going 9-for-14 in the field and 12-for-14 at the line, while adding six rebounds and five assists ... Made a season-high 14-of-14 from the line against Maryland with a total of 22 points, six rebounds, five assists and three steals ... Scored 22 points including six threepointers at Virginia ... Notched 17 points at Wake Forest ... Recorded a season-high seven rebounds against No. 1 Duke ... Scored 19 points at Clemson ... Notched 16 points, five assists, four rebounds and three steals again Florida State in the ACC Tournament ... Scored 19 points, going 10-for-10 at the line, with six rebounds against Duke in the ACC Tournament Semifinals. ... Currently sits in second place all-time at Virginia Tech with 535 career assists and in third with 2,212 career points.

SEASON/CAREER GAME HIGH	IS
POINTS Season 33 vs Georgia Tech (2/13/7) Career 37 vs Clemson (1/29/0) ACC 37 vs Clemson (1/29/0))9)
MINUTES PLAYEDSeason43 vs St. Bonaventure (12/23/2Career50 vs Maryland (2/27/2ACC50 vs Maryland (2/27/2	10)
FIELD GOALS MADESeason10 vs Virginia (12/5/2)Career11 vs Clemson (1/29/2)ACC11 vs Clemson (1/29/2))9)
FIELD GOAL ATTEMPTSSeason22 at Virginia (2/19/7)Career24 at Virginia (1/28/7)ACC24 at Virginia (1/28/7)	10)
Season 7 vs UNLV (11/28/10), at UNC (1/13/7) Career 7 vs UNLV (11/28/10), at UNC (1/13/7) ACC 7 at North Carolina (1/13/7)	11)
S-PT FIELD GOAL ATTEMPTSSeason15 at Virginia (2/19/7)Career15 at Virginia (2/19/7)ACC15 at Virginia (2/19/7)	11)
FREE THROWS MADESeason14 vs Maryland (2/15/7)Career20 vs Clemson (2/6/7)ACC20 vs Clemson (2/6/7)	10)
FREE THROW ATTEMPTSSeason14 vs GT (2/13/11), vs Maryland (2/15/7Career23 vs Clemson (2/6/7ACC23 vs Clemson (2/6/7	10)
REBOUNDS 7 vs Duke (2/26/7) Season 7 vs Duke (2/26/7) Career 9 vs Columbia (12/20/08), vs WF (2/16/7) ACC 9 vs Wake Forest (2/16/7)	10)
ASSISTS Season 9 vs Wake Forest (1/15/ Career 10 vs North Carolina (3/13/ ACC 10 vs North Carolina (3/13/)9)
BLOCKSSeason1, 4x-last vs Duke (3/12/2)Career2, 4x-last at NC State (2/10/2)ACC1, 6x-last vs Duke (3/12/2)	10)
STEALS Season 4 vs UNCG (11/21/10), at UNC (1/13/7) Career 5 at St. Johns (12/21// ACC 4, 5x-last at North Carolina (1/13/7))8)

				CAN	LER STATIST	105					
Year	GP-GS	Min-Avg.	FGM-FGA-Pct.	3FG-FGA-Pct.	FTM-FTA-Pct.	OffDef.	Reb-Avg.	A-TO	Blk	Stl	TP-Avg.
07-08	35-24	954-27.3	102-243420	47-117402	85-108787	22-78	100-2.9	107-78	4	28	336-9.6
08-09	34-34	1255-36.9	160-416385	70-198354	225-259869	34-102	136-4.0	152-97	11	50	615-18.1
09-10	33-33	1179-35.7	187-483387	63-206306	230-273842	30-92	122-3.7	147-99	3	41	667-20.2
10-11	32-32	1225-38.3	173-418414	78-194402	170-200850	26-87	113-3.5	129-99	4	52	594-18.6
Total	134-123	4613-34.4	622-1560399	258-715361	710-840845	112-359	471-3.5	535-373	22	171	2212-16.5

CAREER STATISTICS



DORENZO HUDSON

Senior • Guard • 6-5 • 220 Charlotte, N.C. • Hargrave Mil. Acad.

SEASON STATISTICS

Opponent CAMPBELL	Min 25	FG-A-% 4-9-444	3FG-A-% 0-2000	FT-A-% 2-4500	0-D-T 1-0-1	A 1	TO 4	Blk	Stl 0	Pts 10	
Kansas State	30	5-13385	2-4500	0-0000	3-3-6	1	2	0	1	12	
UNC-Greensboro	32	6-10600	0-1000	5-6833	1-3-4	ò	0	Ő	2	17	
Cal. State Northridge#		8-15533	0-2000	4-4-1.000	0-2-2	3	3	ŏ	Ō	20	
Oklahoma State#	38	3-8375	0-1000	2-6333	1-5-6	1	4	õ	1	8	
UNLV#	36	0-7000	0-1000	0-0000	1-0-1	4	5	ŏ	1	Ő	
PURDUE%	37	2-5400	0-0000	1-2500	2-2-4	1	4	õ	Ó	5	
VIRGINIA*	31	2-7286	1-3333	0-0000	0-2-2	1	2	Õ	1	5	
PENN STATE				DID NOT F	PLAY						
Mississippi State^	23	5-8525	1-4250	6-6-1.000	1-1-2	1	0	0	2	17	
St. Bonaventure				DID NOT F	PLAY						
USC UPSTATE				DID NOT F	PLAY						
MT. ST. MARY'S				DID NOT F	PLAY						
FLORIDA STATE*				DID NOT F	PLAY						
North Carolina*											
WAKE FOREST*											
Maryland*											
LONGWOOD											
Georgia Tech*											
MIAMI*											
NC State*											
Boston College*											
GEORGIA TECH*											
MARYLAND*											
Virginia*											
Wake Forest*											
DUKE*											
BOSTON COLLEGE*											
Clemson*											
Georgia Tech@											
Florida State@				DID NOT F	PLAY						
Duke@				DID NOT F	PLAY						

*- ACC games; # - 76 Classic (Anaheim, Calif).; % - Big 10/ACC Challenge; ^-Battle at Atlantis (Bahamas); @ - ACC Tournament

2010-2011 NOTES

Scored 10 points in 25 minutes of play against Campbell ... Scored 12 points with six rebounds at No. 3 Kansas State ... Second on the team in scoring with 17 points against UNC Greensboro, going 5-for-6 at the line, and added four rebounds and two steals ... Scored a season-high 20 points against Cal. State Northridge, making eight shots from the field and going 4-for-4 at the line, and added three assists ... Tied his season high with six assists against Oklahoma State ... Notched four assists and a steal against UNLV ... Missed the Penn State game due to a calf injury ... Scored 17 points off the bench against Mississippi, making 6-of-6 from the line, and added two steals and an assist ... Will sit out the remainder of the season with a medical redshirt due to an injury to his right foot.

SEASOI	N/CAR	EER	GAM	E HIGHS	5
POINTS Season Career ACC	20 v:	41 \	vs Seton	je (11/25/10) Hall (1/2/10) ate (2/10/10))
MINUTES Season Career ACC		45 v	vs Maryla	t. (11/26/10 nd (2/27/10 nd (2/27/10)
FIELD GOA Season Career ACC	ALS MADE 8 v:	s CSU-N 1	2 vs UCo	je (11/25/10) nn (3/22/10) tate (2/10/10))
FIELD GOA Season Career ACC	15 vs 22 vs Setor	s CSU-N n Hall (1	l/2), at Ŭ	je (11/25/10 NC (1/10/10 ina (1/10/10	
3-PT FIELD Season Career ACC) GOALS N	IADE	4 at Mia	U (11/16/10 mi (1/31/10 mi (1/31/10)
3-PT FIELD Season Career ACC	9 GOAL AT 4 at KSU (1		0), vs MS 8 at Mia	U (12/18/10 mi (1/31/10 mi (1/31/10	
FREE THRO Season Career ACC	OWS MAD 6 vs	Mississ 20 v	vs Seton	te (12/18/10) Hall (1/2/10) est (2/16/10))
	OW ATTEN 6, 3x-last vs	Mississ 21	vs Seton	te (12/18/10 Hall (1/2/10 est (2/16/10	
REBOUND Season Career ACC	6 at KSU (1	mes, las	st vs UCo	U (11/26/10 nn (3/22/10 est (2/16/10)
ASSISTS Season Career ACC		6	5 vs Brow	V (11/28/10 n (11/15/09 tate (3/3/10	
BLOCKS Season Career ACC	1, four	times,		N/A 3C (12/22/09 NC (3/13/09)
STEALS Season 2 Career ACC		3	vs Hofsti	U (12/18/10 ra (12/28/07 BC (2/24/10	
-Avg.	A-TO	Blk	Stl	TP-Avg.	

	CAREER STATISTICS												
Year	GP-GS	Min-Avg.	FGM-FGA-Pct.	3FG-FGA-Pct.	FTM-FTA-Pct.	OffDef.	Reb-Avg.	A-TO	Blk	Stl	TP-Avg.		
07-08	26-2	321-12.3	37-104356	10-47213	6-11545	14-23	37-1.4	12-22	2	9	90-3.5		
08-09	34-24	702-20.6	55-152362	23-69333	24-30800	15-48	63-1.9	38-36	4	19	157-4.6		
09-10	33-33	1155-35.0	174-398437	35-120292	117-155755	33-81	114-3.5	63-57	8	25	500-15.2		
10-11	9-8	289-32.1	35-82427	4-18222	20-28714	10-18	28-3.1	13-24	0	8	94-10.4		
Total	102-67	2467-24.2	301-736409	72-254283	167-224746	72-170	242-2.4	126-139	14	61	841-8.2		

PAUL DEBNAM

SENIOR • GUARD • 6-3 • 195 FARMVILLE, VA. • PRINCE EDWARD COUNTY

SEASON STATISTICS

Opponent CAMPBELL	Min	FG-A-%	3FG-A-%	FT-A-% DID NOT PI					Stl	Pts
Kansas State				DID NOT PI						
UNC-Greensboro				DID NOT PI						
Cal. State Northridge#										
Oklahoma State#				DID NOT PI						
UNLV#				DID NOT PI						
PURDUE%				DID NOT PI						
VIRGINIA*				DID NOT PI						
PENN STATE										
Mississippi State^	2			0-0000	_,	0	0	1	0	0
St. Bonaventure	2	0-2000		DID NOT PI		•	•		-	•
USC UPSTATE	1	0-1000		0-0000	0-0-0	0	0	0	0	0
MT. ST. MARY'S	13	3-5600	1-3333	0-4000	1-3-4	2	0	0	0	7
FLORIDA STATE*		3-3000		DID NOT PI		-	•	0	0	
North Carolina*				DID NOT P						
WAKE FOREST*	4	2-3667	0-0000	0-0000	1-0-1	1	0	0	1	4
Maryland*	1	0-0000	0-0000	0-0000	0-0-0	ò	õ	Ő	Ö	0
LONGWOOD	2	0-0000	0-0000	0-0000	0-0-0	õ	õ	õ	õ	ŏ
Georgia Tech*	-					•	•	•	•	•
MIAMI*				DID NOT P						
NC State*				DID NOT P						
Boston College*				DID NOT P						
GEORGIA TECH*	2	1-1-1.000		0-0000	0-0-0		0		0	2
MARYLAND*				DID NOT PI						
Virginia*				DID NOT P	AY					
Wake Forest*				DID NOT PI						
DUKE*				DID NOT P						
BOSTON COLLEGE*				DID NOT P						
Clemson*	1	0-0000	0-0000	0-0000	1-0-1	0	1	0	0	0
Georgia Tech@	1	0-0000	0-0000	1-2500	0-0-0	ő	0	0	0	1
Florida State@		0 0 .000	0 0 .000	DID NOT PI						
Duke@	1	0-0000	0-0000	0-0000	0-0-0	0	0	0	0	0

*- ACC games; # - 76 Classic (Anaheim, Calif).; % - Big 10/ACC Challenge; ^-Battle at Atlantis (Bahamas); @ - ACC Tournament

2010-2011 NOTES

Made his first appearance of the season against Mississippi State, recording two rebounds and a block in two minutes on the court ... Got into the game against USC Upstate ... Tied or broke his career high in just about every category against Mount St. Mary's, scoring seven points with four rebounds and two assists in 13 minutes on the court ... Made his first career field goal in an ACC game, going 2-for-3 in the field for four points against Wake Forest, while adding a rebound, an assist and a steal ... Entered the game against Maryland ... Played the final two minutes against Longwood ... Sunk his only basket in two minutes on the court against Georgia Tech ... Grabbed an offensive rebound with nine seconds left at Clemson ... Sunk his first free throw of the season against Georgia Tech in the ACC Tournament ... Played one minute against Duke in the ACC Tournament Semifinals.

POINTS 7 vs Mt. St. Mary's (1/2/11) Season 7 vs Mt. St. Mary's (1/2/11) Career 4 vs Wake Forest (1/15/11) ACC **MINUTES PLAYED** Season 13 vs Mt. St. Mary's (1/2/11) Career 13 vs Mt. St. Mary's (1/2/11) ACC 4 vs Wake Forest (1/15/11) FIELD GOALS MADE Season 3 vs Mt. St. Mary's (1/2/11) Career 3 vs Mt. St. Mary's (1/2/11) ACC 2 vs Wake Forest (1/15/11) **FIELD GOAL ATTEMPTS** Season 5 vs Mt. St. Mary's (1/2/11) Career 5 vs Mt. St. Mary's (1/2/11) 3 vs Wake Forest (1/15/11) ACC **3-PT FIELD GOALS MADE** 1 vs Mt. St. Mary's (1/2/11) Season Career 1, 3x-last vs Mt. St. Mary's (1/2/11) ACC **3-PT FIELD GOAL ATTEMPTS** 3 vs Mt. St. Mary's (1/2/11) Season 3 vs Mt. St. Mary's (1/2/11) Career ACC FREE THROWS MADE 1 vs Georgia Tech (3/10/11) 2 vs Morg St (3/19/08), LU (12/14/08) 1 vs NC State (3/3/10), vs GT (3/10/11) Season Career ACC FREE THROW ATTEMPTS Season

4 vs Mt. St. Mary's (1/2/11) Career 4 vs Longwood (12/30/09), vs MSM (1/2/11) ACC 2 vs NC State (3/3/10), vs GT (3/10/11)

REBOUND	DS
Season	4 vs Mt. St. Mary's (1/2/11)
Career	4 vs Mt. St. Mary's (1/2/11)
ACC	1 vs WF (1/15/11), at Clemson (3/5/11)

ASSISTS	
Season	2
Career	2
ACC	1

vs Mt. St. Mary's (1/2/11) 1 vs Wake Forest (1/15/11)

vs Mt. St. Mary's (1/2/11)

BLOCKS 1 vs Mississippi State (12/18/10) Season Career 1, 3x-last vs Mississippi State (12/18/10) ACC N/A

STEALS Season 1 vs Wake Forest (1/15/11) Career 1, 4x-last vs Wake Forest (1/15/11) 1 vs NC State (3/3/10), vs WF (1/15/11) ACC

									•		
				CAR	EER STATIST	ICS					
Year	GP-GS	Min-Avg.	FGM-FGA-Pct.	3FG-FGA-Pct.	FTM-FTA-Pct.	OffDef.	Reb-Avg.	A-TO	Blk	Stl	TP-Avg.
07-08	7-0	11-1.6	3-5600	0-0000	2-2-1.000	3-0	3-0.4	0-1	1	1	8-1.1
08-09	5-0	5-1.0	1-2500	0-0000	2-2-1.000	0-1	1-0.2	0-3	0	0	4-1.8
09-10	10-1	19-1.9	5-9556	2-2-1.000	2-6333	3-3	6-0.6	0-2	1	3	14-1.4
10-11	10-0	28-2.8	6-12500	1-4250	1-6167	3-5	8-0.8	3-1	1	1	14-1.4
Total	32-1	63-2.0	15-28536	3-6500	7-16438	9-9	18-0.6	3-7	3	5	40-1.3







N/A

N/A

ANDREW GRIFFIN

#2



SENIOR • FORWARD • 6-6 • 220 LYNCHBURG, VA. • HERITAGE

		S	EASON	STATIS	TICS					
Opponent	Min	FG-A-%	3FG-A-%	FT-A-%	O-D-T	Α	то	Blk	Stl	Pts
MT. ST. MARY'S	8	1-4250	0-0000	0-0000	0-1-1	0	0	1	0	2
WAKE FOREST*	2	0-0000	0-0000	0-0000	0-1-1	0	0	0	0	0
GEORGIA TECH*	1	0-0000	0-0000	0-0000	0-0-0	0	0	0	0	0
Georgia Tech@	1	0-0000	0-0000	0-0000	0-0-0	0	0	0	0	0
TOTALS	11-2.8	1-4250	0-0000	0-0000	0-2-2	0	0	1	0	2-0.5

2010-2011 NOTES

Made his first career appearance against Mount St. Mary's, scoring two points with an assist and a blocked shot in eight minutes on the court ... Grabbed a board against Wake Forest ... Played the final minute against Georgia Tech ... Made his postseason debut against Georgia Tech in the first round of the ACC Tournament.

PRINCE PARKER

SENIOR • FORWARD • 6-6 • 260 NORFOLD, VA. • MAURY

		5	EASON	STATIS	TICS					
Opponent	Min	FG-A-%	3FG-A-%	FT-A-%	O-D-T	Α	то	Blk	Stl	Pts
WAKE FOREST*	2	1-1-1.000	0-0000	0-0000	0-0-0	0	0	0	0	2
LONGWOOD	2	0-0000	0-0000	0-0000	0-0-0	0	0	0	0	0
GEORGIA TECH*	1	0-0000	0-0000	0-0000	0-1-1	0	0	0	0	0
Wake Forest*	0+	0-0000	0-0000	0-0000	0-0-0	0	0	0	0	0
TOTALS	5-1.3	1-1-1.000	0-0000	0-0000	0-1-1	0	0	0	0	2-0.5



2010-2011 NOTES

Made his first career appearance against Wake Forest, scoring two points off his only field goal attempt ... Played the final two minutes against Longwood ... Notched his first career rebound against Georgia Tech. ... Appeared in his first road game at Wake Forest ... Sprained his right big toe in practice on Feb. 28 and will miss the remainder of the season.

VICTOR DAVILA

JUNIOR • FORWARD • 6-8 • 245 CANOVANAS, P.R. • STARMOUNT (N.C.)

SEASON STATISTICS

Opponent	Min	FG-A-%	3FG-A-%	FT-A-%	O-D-T	А	то	Blk	Stl	Pts
CAMPBELL	30	0-0000	0-0000	0-3000	3-2-5	1	2	0	0	0
Kansas State	24	1-4250	0-0000	3-6500	2-4-6	ò	ō	1	õ	5
UNC-Greensboro	31	2-2-1.000	0-0000	5-9556	3-3-6	1	2	1	3	9
Cal. State Northridge#		5-6833	0-0000	0-0000	1-5-6	0	1	1	0	10
Oklahoma State#	32	3-4750	0-1000	3-4750	1-4-5	õ	Ó	1	õ	9
UNLV#	38	1-2500	0-0000	3-8375	1-4-5	Õ	1	1	1	5
PURDUE%	32	6-8750	0-0000	0-0000	2-4-6	1	2	3	Ó	12
VIRGINIA*	35	2-8250	0-0000	0-0000	2-5-7	1	2	3	Ō	4
PENN STATE	34	3-6500	0-0000	1-2500	0-4-4	Ó	0	2	Ō	7
Mississippi State^	31	3-3-1.000	0-0000	1-1-1.000	0-4-4	0	3	0	0	7
St. Bonaventure	35	4-7571	0-0000	1-2500	2-2-4	2	2	1	0	9
USC UPSTATE	33	3-4750	0-0000	0-4000	4-1-5	2	1	1	0	6
MT. ST. MARY'S	22	3-4750	0-0000	0-0000	1-3-4	1	1	2	0	6
FLORIDA STATE*	34	2-4500	0-0000	5-6833	0-2-2	0	1	0	1	9
North Carolina*	39	1-4250	0-0000	0-2000	1-6-7	2	2	1	1	2
WAKE FOREST*	32	6-8750	0-0000	2-2-1.000	2-3-5	2	4	1	0	14
Maryland*	37	6-8750	0-0000	1-4250	1-4-5	1	4	0	0	13
LONGWOOD	27	3-5600	0-0000	1-1-1.000	1-3-4	2	0	0	0	7
Georgia Tech*	37	5-9556	0-0000	3-4750	2-5-7	1	5	1	0	13
MIAMI*	38	3-3-1.000	0-0000	3-9333	0-3-3	0	1	1	0	9
NC State*	31	2-7286	0-0000	2-4400	5-8-13	1	0	1	0	6
Boston College*	20	2-5400	0-0000	0-1000	2-3-5	0	0	0	0	4
GEORGIA TECH*	32	2-4500	0-0000	7-11636	1-6-7	0	1	2	0	11
MARYLAND*	31	7-9778	0-0000	0-1000	3-1-4	3	0	1	0	14
Virginia*	39	3-5600	0-0000	1-2500	2-5-7	0	4	4	0	7
Wake Forest*	27	2-4500	0-0000	1-1-1.000	0-2-2	1	1	2	0	5
DUKE*	39	5-10500	0-0000	1-6167	5-5-10	1	0	0	0	11
BOSTON COLLEGE*	23	1-3333	0-0000	0-2000	0-2-2	1	0	0	0	2
Clemson*	30	3-6500	0-0000	0-0000	3-1-4	2	2	3	0	6
Georgia Tech@	32	3-6500	0-0000	0-0000	2-4-6	1	1	1	0	6
Florida State@	33	2-3667	0-0000	2-2-1.000	1-1-2	1	1	0	0	6
Duke@	38	4-9444	0-0000	3-8375	3-3-6	1	1	1	1	11

*- ACC games; # - 76 Classic (Anaheim, Calif).; % - Big 10/ACC Challenge; ^-Battle at Atlantis (Bahamas); @ - ACC Tournament

2010-2011 NOTES

Scored five points and had six rebounds and a block at No. 3 Kansas State ... Score nine points at UNC Greensboro with six rebounds, a block, an assist and a career-high three steals ... Tied a career-high in free throws made at UNCG, going 5-for-9 at the line ... Scored double-digit points for the first time this season against Cal. State Northridge, going 5-for-6 in the field, and added six assists ... Went 3-for-4 at the line and in the field for nine points against Oklahoma State, adding five rebounds and a block ... Scored a season-high 12 points against Purdue, going 6-for-8 in the field, and added six rebounds, a season-high three blocks and an assist ... Notched a season-high seven rebounds and three blocked shots against Virginia ... Was perfect in shooting against Mississippi State, making 3-of-3 from the field and 1-of-1 at the line ... Scored nine points with a season-best two assists again St. Bonaventure ... Notched six points, five rebounds, two assists and a block against USC Upstate ... Scored six points, four rebounds, two blocks and an assist against Mount St. Mary's ... Scored nine points, going a career-best 5-for-6 at the line, against Florida State ... Tied his season high with seven rebounds at North Carolina, while adding two assists, a block and a steal in a career-high 39 minutes on the court ... Scored a season-high and ACC career-high 14 points against Wake Forest, going 6-for-6 in the field while adding five rebounds and two assists ... Shot 6-of-8 from the floor for 13 points with five rebounds at Maryland ... Scored 13 points and notched a season-high-tying seven rebounds at Georgia Tech ... Was perfect (3-of-3) from the field against Miami, scoring nine points and three rebounds ... Led both teams with a career-high 13 rebounds at NC State ... Scored 11 points, including a career-high 7-for-11 at the line, against Georgia Tech, while adding seven rebounds and two blocks Tied his ACC career-high with 14 points against Maryland, sinking his first seven shots from the field while adding four rebounds and a career-high-tying three assists ... Notched a career-high-tying four blocks with seven points and seven rebounds at Virginia ... Recorded his first double-double of the season, the second of his career, with 11 points and 10 rebounds against No. 1 Duke ... Scored six points with four rebounds and three blocked shots at Clemson ... Scored 11 points with six rebounds against Duke in the ACC Tournament Semifinals.





				CARE	EER STATISTI	CS					
Year	GP-GS	Min-Avg.	FGM-FGA-Pct.	3FG-FGA-Pct.	FTM-FTA-Pct.	OffDef.	Reb-Avg.	A-TO	Blk	Stl	TP-Avg.
08-09	33-10	393-11.9	40-74541	0-0000	21-39538	29-38	67-2.0	5-18	8	2	101-3.1
09-10	34-33	790-23.2	72-151477	0-0000	35-65538	77-67	144-4.2	13-30	26	8	179-5.3
10-11	32-32	1029-32.2	98-170576	0-1000	49-106462	56-112	168-5.3	29-45	37	7	245-7.7
Total	99-75	2212-22.3	210-395532	0-1000	105-210500	162-217	379-3.8	47-93	71	17	525-5.3

MANNY ATKINS

SOPHOMORE • GUARD • 6-7 • 200 **STONE MOUNTAIN, GA. • TUCKER**

SEASON STATISTICS

Opponent	Min	FG-A-%	3FG-A-%	FT-A-%	O-D-T	А	то	Blk	Stl	Pts
CAMPBELL	3	0-0000	0-0000	0-0000	0-0-0	0	1	0	0	0
Kansas State	8	0-2000	0-2000	0-1000	0-0-0	0	0	0	0	0
UNC-Greensboro	8	2-3667	1-2500	2-2-1.000	0-2-2	0	0	0	1	7
Cal. State Northridge#		2-3667	1-1-1.000	0-0000	1-1-2	1	0	0	0	5
Oklahoma State#	6	0-2000	0-2000	0-0000	0-0-0	0	0	0	0	0
UNLV#	3	0-0000	0-0000	0-0000	0-0-0	0	1	0	0	0
PURDUE%				DID NOT I	PLAY					
VIRGINIA*	3	0-2000	0-0000	0-0000	2-0-2	0	0	0	0	0
PENN STATE	6	1-1-1.000	0-0000	2-2-1.000	0-1-1	0	1	0	0	4
Mississippi State^	13	4-6667	0-1000	2-2-1.000	2-0-2	1	0	0	0	10
St. Bonaventure	9	2-2-1.000	1-1-1.000	0-0000	0-0-0	1	0	0	0	5
USC UPSTATE	13	1-4250	0-2000	2-2-1.000	1-2-3	1	4	0	0	4
MT. ST. MARY'S	22	4-4-1.000	1-1-1.000	3-3-1.000	0-4-4	1	1	0	5	12
FLORIDA STATE*	14	0-2000	0-2000	4-4-1.000	0-3-3	0	0	0	0	4
North Carolina*	23	3-4750	3-4750	0-0000	0-2-2	0	1	0	1	9
WAKE FOREST*	17	5-7714	2-3667	4-4-1.000	0-2-2	0	1	0	0	16
Maryland*	14	2-6333	1-4250	1-1-1.000	0-4-4	0	1	0	0	6
LONGWOOD	18	3-4750	2-2-1.000	0-0000	0-1-1	0	0	1	0	8
Georgia Tech*	19	1-2500	0-1000	0-0000	2-1-3	1	0	0	0	2
MIAMI*	7	1-2500	1-1-1.000	0-0000	0-0-0	0	0	0	0	3
NC State*	10	3-6500	0-0000	0-0000	4-0-4	0	0	0	1	6
Boston College*	17	0-6000	0-2000	0-0000	2-1-3	0	1	0	0	0
GEORGIA TECH*	9	0-3000	0-2000	0-0000	1-1-2	0	1	0	0	0
MARYLAND*	8	0-3000	0-2000	0-0000	0-1-1	0	0	0	0	0
Virginia*	5	0-2000	0-1000	0-0000	0-0-0	0	0	0	0	0
Wake Forest*	8	1-2500	0-1-1.000	0-0000	0-1-1	0	0	0	1	2
DUKE*	2	0-0000	0-0000	0-0000	0-0-0	0	0	0	0	0
BOSTON COLLEGE*	14	1-3333	0-2000	1-1-1.000	0-0-0	0	1	0	1	3
Clemson*	23	4-12333	1-5200	0-0000	2-2-4	0	0	0	3	9
Georgia Tech@	18	3-5600	0-1000	0-0000	2-0-2	1	1	0	1	6
Florida State@	31	4-8500	3-4750	3-5600	1-2-3	0	1	0	0	14
Duke@	26	1-5200	0-3000	4-4-1.000	2-3-5	0	1	0	1	6

*- ACC games; # - 76 Classic (Anaheim, Calif).; % - Big 10/ACC Challenge; ^-Battle at Atlantis (Bahamas); @ - ACC Tournament

2010-2011 NOTES

Scored his first points of the season at UNC-Greensboro, netting seven, and added two rebounds and a steal ... Scored five points against Cal. State Northridge, adding two rebounds and his first assist of the season ... Was perfect in shooting against Penn State, sinking his only field goal along with both free throw attempts, tying his career high for free throws made ... Scored a career-high 10 points against Mississippi State, making a career-high four field goals in six attempts while going 2-for-2 at the line with two rebounds and an assist ... Went 2-for-2 in the field with a field goal and a three-pointer against St. Bonaventure, notching five points and an assist ... Recorded four points and a season-best three rebounds and one assist against USC Upstate ... Led both teams with a careerhigh five steals against Mount St. Mary's, while going 4-for-4 from the field and 3-for-3 at the line for a total of 12 points plus four rebounds ... Was perfect at the line against Florida State, making a career-high four free throws ... Hit a career-high three three-pointers at North Carolina, going 3-for-4 with nine points, two rebounds and a steal ... Led the team with a career-high 16 points against Wake Forest, going 5-for-7 in the field, 2-for-3 beyond the arc, and 4-for-4 at the line, while adding two rebounds ... Scored eight points against Longwood, including going 2-for-2 from the 3-point arc ... Notched a season-high-tying four rebounds, all offensive, at NC State ... Hit his 21st straight free throw against Boston College ... Scored nine points with four rebounds and an ACC career-high three steals at Clemson ... Scored 14 points with a career-high-tying three three-pointers against Florida State in the ACC Tournament ... Notched a season-best five rebounds against Duke in the ACC Tournament Semifinals.

				CAR	EER STATIST	ics					
Year	GP-GS	Min-Avg.	FGM-FGA-Pct.	3FG-FGA-Pct.	FTM-FTA-Pct.	OffDef.	Reb-Avg.	A-TO	Blk	Stl	TP-Avg.
09-10	23-1	198-8.6	19-43442	6-17353	6-13462	9-22	31-1.3	14-12	3	14	50-2.2
10-11	31-0	388-12.5	48-111432	17-52327	28-31903	22-34	56-1.8	7-17	1	15	141-4.5
Total	54-1	586-10.9	67-154435	23-69333	34-44773	31-56	87-1.6	21-29	4	29	191-3.5





POINTS Season Career ACC	16 vs Wake Forest (1/15/11) 16 vs Wake Forest (1/15/11) 16 vs Wake Forest (1/15/11)
MINUTES PLAY! Season Career ACC	ED 31 vs Florida State (3/11/11) 38 at Georgia Tech (3/6/10) 38 at Georgia Tech (3/6/10)
FIELD GOALS M Season Career ACC	ADE 5 vs Wake Forest (1/15/11) 5 vs Wake Forest (1/15/11) 5 vs Wake Forest (1/15/11)
FIELD GOAL AT Season Career ACC	TEMPTS 12 at Clemson (3/5/11) 12 at Clemson (3/5/11) 12 at Clemson (3/5/11)
Career 3 at	NLS MADE UNC (1/13/11), vs FSU (3/11/11) UNC (1/13/11), vs FSU (3/11/11) UNC (1/13/11), vs FSU (3/11/11)
3-PT FIELD GOA Season Career ACC	L ATTEMPTS 5 at Clemson (3/5/11) 5 at Clemson (3/5/11) 5 at Clemson (3/5/11)
Career 4	MADE vs FSU (1/8/11), vs WF (1/15/11) vs FSU (1/8/11), vs WF (1/15/11) vs FSU (1/8/11), vs WF (1/15/11)
FREE THROW AT Season Career ACC	TTEMPTS 5 vs Florida State (3/11/11) 5 vs Florida State (3/11/11) 5 vs Florida State (3/11/11)
REBOUNDS Season Career ACC	5 vs Duke (3/12/11) 7 at Georgia Tech (3/6/10) 7 at Georgia Tech (3/6/10)
ASSISTS Season 1 Career ACC	, 7x-last vs Georgia Tech (3/10/11) 5 at Georgia Tech (3/6/10) 5 at Georgia Tech (3/6/10)
BLOCKS Season Career 1 ACC	1 vs Longwood (1/22/11) I, 4x-last vs Longwood (1/22/11) 1 at Georgia Tech (3/6/10)
STEALS Season Career ACC	5 vs Mt. St. Mary's (1/2/11) 5 vs Mt. St. Mary's (1/2/11) 3 at Clemson (3/5/11)

ERICK GREEN

SOPHOMORE • GUARD • 6-4 • 185 WINCHESTER, VA. • PAUL VI

SEASON STATISTICS

Opponent	Min	FG-A-%	3FG-A-%	FT-A-%	0-D-T	Α	то	Blk	Stl	Pts
CAMPBELL	17	3-8375	0-2000	0-0000	1-1-2	0	0	1	0	6
Kansas State	15	1-2500	0-1000	0-0000	0-0-0	0	2	0	0	2
UNC-Greensboro	20	3-9333	1-3333	3-4750	0-0-0	2	1	1	5	10
Cal. State Northridge#	2	1-3333	0-1000	0-0000	0-0-0	0	0	0	1	2
Oklahoma State#										
UNLV#			DIC							
PURDUE%	21	2-6333	1-4250	3-3-1.000	0-2-2	1	0	0	1	8
VIRGINIA*	16	0-2000	0-1000	2-2-1.000	0-0-0	1	0	0	0	2
PENN STATE	27	6-11545	2-5400	1-3333	2-2-4	2	0	0	0	15
Mississippi State^	38	4-10400	2-5400	1-2500	0-3-3	6	0	0	3	11
St. Bonaventure	42	5-11455	1-4250	4-4-1.000	0-3-3	2	0	1	5	15
USC UPSTATE	33	5-11455	0-2000	2-3667	1-2-3	3	0	0	3	12
MT. ST. MARY'S	23	6-7857	1-2500	4-6667	0-1-1	4	2	0	2	17
FLORIDA STATE*	33	2-9222	0-2000	8-8-1.000	1-2-3	3	4	1	4	12
North Carolina*	26	4-10400	1-3333	1-2500	0-4-4	2	2	0	3	10
WAKE FOREST*	24	3-5600	0-1000	4-4-1.000	0-3-3	5	0	0	1	10
Maryland*	37	12-16750	0-2000	0-0000	2-1-3	2	1	1	4	24
LONGWOOD	34	5-11455	0-2000	4-4-1.000	2-2-4	5	1	1	2	14
Georgia Tech*	39	3-15200	0-4000	3-3-1.000	2-0-2	1	2	0	3	9
MIAMI*	32	5-12417	1-3333	4-4-1.000	0-3-3	6	1	1	0	15
NC State*	38	3-7429	1-2500	6-8750	1-3-4	2	0	2	1	13
Boston College*	36	0-8000	0-4000	1-3333	0-2-2	2	2	0	0	1
GEORGIA TECH*	33	5-9559	3-3-1.000	2-3667	0-3-3	6	2	0	1	15
MARYLAND*	35	7-15467	2-6333	4-7571	1-1-2	5	1	0	0	20
Virginia*	40-	5-11455	1-4250	1-1-1.000	0-2-2	2	2	0	2	12
Wake Forest*	33	3-9333	2-4500	4-4-1.000	2-0-2	3	1	0	0	12
DUKE*	37	5-12417	1-6167	1-5200	0-3-3	4	0	0	0	12
BOSTON COLLEGE*	40	9-17529	1-2500	2-2-1.000	0-4-4	0	1	0	2	21
Clemson*	33	2-13154	1-5200	2-2-1.000	2-2-4	2	2	0	4	7
Georgia Tech@	35	4-12333	1-5200	2-2-1.000	0-1-1	1	2	0	3	11
Florida State@	40-	2-13154	0-4000	3-5600	0-2-2	2	1	0	1	7
Duke@	39	7-16438	1-6167	2-2-1.000	0-0-0	1	3	0	1	17

*- ACC games; # - 76 Classic (Anaheim, Calif).; % - Big 10/ACC Challenge; ^-Battle at Atlantis (Bahamas); @ - ACC Tournament

2010-2011 NOTES

Made his first appearance of the season against Campbell, scoring six points ... Scored in double digits for the first time this season at UNC-Greensboro, notching 10 points, and led the team in steals with a career-high five ... Notched two points and a steal in two minutes of play against Cal. State Northridge, before suffering a calf injury that cost him the next two games ... Scored eight points, making 3-of-3 at the line, with two rebounds, an assist and a steal against Purdue ... Made his first start of the season against Penn State, replacing an injured Dorenzo Hudson ... Tied his career high with 15 points in the game, going 6-for-11 in the field including 2-of-5 beyond the arc, matching or exceeding his career highs in field goals made and attempted and 3-pointers made and attempted, while chipping in a career-high four rebounds and a season-best two assists ... Scored in the double digits for the second straight game against Mississippi State, notching a career-high six assists with three steals and three rebounds ... Made his third consecutive start against St. Bonaventure, tying career highs with 15 points and five steals, while adding three rebounds, two assists and a blocked shot ... Scored in double figures for the fourth straight game, recording 12 points, three rebounds, three steals and three assists against USC Upstate ... Led the team with a career-high 17 points against Mount St. Mary's, making 6-of-7 from the field while adding four assists ... Made 8-of-8 free throws against Florida State, adding a team-leading four steals, three assists and three rebounds ... Scored 10 points at North Carolina, while adding three steals and a career-high-tying four rebounds ... Notched an ACC career-high five assists against Wake Forest, scoring 10 points and grabbing three boards ... Led all scorers with a career-high 24 points at Maryland, going 12-for-16 in the field while adding four steals and three rebounds ... Notched his 10th straight game with double-digit points, scoring 14 against Longwood while adding five assists and four rebounds ... Named ACC Player of the Week and Virginia Tech Athlete of the Week on Jan. 24 for his performances against Maryland and Longwood ... Recorded 15 points and a career-high-tying six assists against Miami ... Notched 13 points with a career-high four rebounds and two blocks at NC State ... Bounced back with 15 points against Georgia Tech, including a career-high 3-of-3 from the 3-point arc, while adding a career-high-tying six assists and three rebounds ... Scored at least 20 points for the second time in his career, once again against Maryland, going 7-for-15 from the field with five assists ... Recorded 12 points in the next three games: at Virginia, at Wake Forest and versus No. 1 Duke ... Led both teams with 21 points against Boston College, adding two steals and a career-high-tying four rebounds ... Scored seven points with a career-high-tying four rebounds and an ACC career-high-tying four steals at Clemson ... Notched 11 points and three steals against Georgia Tech in the ACC Tournament ... Scored 17 points against Duke in the ACC Tournament Semifinals.



FIELD GOA	ALS MADE
Season	12 at Maryland (1/20/10)
Career	12 at Maryland (1/20/10)
ACC	12 at Maryland (1/20/10)
FIELD GOA	AL ATTEMPTS
Season	17 vs Boston College (3/1/11)
Career	17 vs Boston College (3/1/11)
ACC	17 vs Boston College (3/1/11)
3-PT FIELI	D GOALS MADE
Season	3 vs Georgia Tech (2/13/11)
Career	3 vs Georgia Tech (2/13/11)
ACC	3 vs Georgia Tech (2/13/11)
3-PT FIELI	D GOAL ATTEMPTS
Season	6, 3x-last vs Duke (3/12/11)
Career	6, 3x-last vs Duke (3/12/11)
ACC	6, 3x-last vs Duke (3/12/11)
Season	OWS MADE 8 vs Florida State (1/8/11) 8 vs Clemson (2/6/10), vs FSU (1/8/11) 8 vs Clemson (2/6/10), vs FSU (1/8/11)
FREE THR	OW ATTEMPTS
Season	8 vs FSU (1/8/11), at NC State (2/2/11)

DEDOUN	DC
ACC	8, 3x-last at NC State (2/2/11)
Career	8, 3x-last at NC State (2/2/11)
Season	8 vs FSU (1/8/11), at NC State (2/2/11)

REBOUNDS Season

Career

ACC

4, 6x-last at Clemson (3/5/11) 4, 6x-last at Clemson (3/5/11) 4, 4x-last at Clemson (3/5/11)

ASSISTS

Season 6, 3x-last vs Georgia Tech (2/13/11) Career 6, 3x-last vs Georgia Tech (2/13/11) 6 vs Miami (1/30/11), vs GT (2/13/11) ACC

BLOCKS

Season	2 at NC State (2/2/11)
Career	2 vs VMI (12/9/09), at NC State (2/2/11)
ACC	2 at NC State (2/2/11)

STEALS

Season 5 vs UNCG (11/21/10), vs SBU (12/23/10) 5 vs UNCG (11/21/10), vs SBU (12/23/10) Career ACC 4, 3x-last at Clemson (3/5/11)



CAREER STATISTICS FTM-FTA-Pct. Off.-Def. GP-GS 3FG-FGA-Pct. A-TO Blk Year Min-Avg. FGM-FGA-Pct. Reb-Avg. Sti TP-Avg. 7 7-24 31-0.9 31-25 09-10 34-1 427-12.6 29-99-.293 11-40-.275 19-28-.679 17 88-2.6 30-24 17-52 75-33 9 52 10-11 918-30.6 122-300-.407 24-98-.245 74-96-.771 69-2.3 342-11.4 Total 64-25 1345-21.0 151-399-.378 35-138-.254 93-124-.750 24-76 100-1.6 106-58 16 69 430-6.7

CADARIAN RAINES

SOPHOMORE • FORWARD • 6-9 • 238 PETERSBURG, VA. • PETERSBURG

SEASON STATISTICS

Opponent CAMPBELL	Min		3FG-A-%	FT-A-% DID NOT PI						
Kansas State										
UNC-Greensboro				DID NOT PI						
Cal. State Northridge#				DID NOT PI	_,					
Oklahoma State#	8	0-1000	0-0000	0-0000	0-1-1	0	0	0	0	0
UNLV#	2	0-0000	0-0000	0-0000	0-0-0	õ	õ	1	õ	õ
PURDUE%	8	1-2500	0-0000	0-0000	1-0-1	ŏ	ŏ	0 0	õ	2
VIRGINIA*				DID NOT PI	AY					
PENN STATE				DID NOT PI						
Mississippi State^	3	0-1000	0-0000	0-0000	0-0-0		0	0	0	0
St. Bonaventure				DID NOT PI	LAY					
USC UPSTATE				DID NOT PI						
MT. ST. MARY'S	DID NOT PLAY									
FLORIDA STATE*				DID NOT PI	LAY					
North Carolina*				DID NOT PI	LAY					
WAKE FOREST*				DID NOT PI	LAY					
Maryland*				DID NOT PI	LAY					
LONGWOOD				DID NOT PI	LAY					
Georgia Tech*				DID NOT PI						
MIAMI*				DID NOT PI						
NC State*				DID NOT PI						
Boston College*				DID NOT PI						
GEORGIA TECH*				DID NOT PI						
MARYLAND*				DID NOT PI						
Virginia*				DID NOT PI						
Wake Forest*				DID NOT PI						
DUKE*				DID NOT PI						
BOSTON COLLEGE*				DID NOT PI						
Clemson*				DID NOT PI						
Georgia Tech@				DID NOT PI						
Florida State@				DID NOT PI						
Duke@				DID NOT PI	LAY					

*- ACC games; # - 76 Classic (Anaheim, Calif).; % - Big 10/ACC Challenge; ^-Battle at Atlantis (Bahamas); @ - ACC Tournament

2010-2011 NOTES

Missed the first four games of the season due to a foot injury ... Made his first appearance of the season against Oklahoma State, registering a rebound in eight minutes of play ... Recorded his first blocked shot of the season against UNLV ... Notched his first points of the season against Purdue, going 1-for-2 from the field and adding an offensive rebound ... Missed the Virginia game due to the same injury ... Made his final appearance of the season against Mississippi State ... Will miss the remainder of the season due to the foot injury.



POINTS

Season

Career ACC

Career ACC	20 vs Wake Forest (2/16/10) 20 vs Wake Forest (2/16/10) 20 vs Wake Forest (2/16/10)
FIELD GOA	LLS MADE
Season	1 vs Purdue (12/1/10)
Career	3 vs NCCU (1/18/10)
ACC	1 vs UNC (2/4/10), at Duke (2/21/10)
FIELD GOA	L ATTEMPTS
Season	2 vs Purdue (12/1/10)

9 vs UMBC (12/22/09) Career ACC 3 vs Wake Forest (2/16/10), at Duke (2/21/10)

3-PT FIELD GOALS N Season Career ACC	IADE N/A N/A N/A	
3-PT FIELD GOAL AT Season Career ACC	TEMPTS N/A N/A N/A	
FREE THROWS MAD Season Career 2 vs Longwood ACC	E N/A d (12/30/09), vs WF (2/16/10) 2 vs Wake Forest (2/16/10)	
FREE THROW ATTEN Season Career ACC	IPTS N/A 5 vs Longwood (12/30/09) 4 vs Wake Forest (2/16/10)	

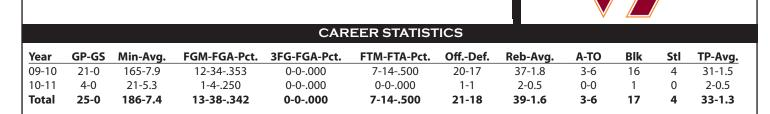
REBOUNDS

Season 1 vs OSU (11/26/10), vs Purdue (12/1/10) Career 8 vs UMBC (12/22/09) 4 vs Wake Forest (2/16/10) ACC

ASSISTS	
Season	N/A
Career	1, three times, last at NC State (2/10/10)
ACC	1 at NC State (2/10/10)

BLOCKS	
Season 1 vs U	JNLV (11/28/10)
Career 5 vs U	IMBC (12/22/09)
ACC 1, six times, last vs Wake F	Forest (2/16/10)

STEALS	
Season	N/A
Career	1, four times, last at Duke (2/21/10)
ACC	1, three times, last at Duke (2/21/10)





JARELL EDDIE

FRESHMAN • FORWARD • 6-7 • 209 CHARLOTTE, N.C. • THE CANNON SCHOOL

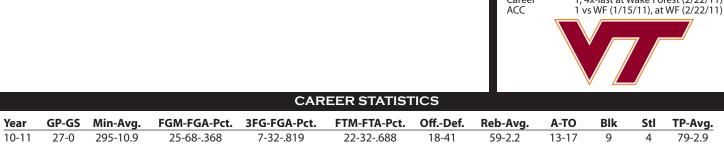
SEASON STATISTICS

Opponent	Min	FG-A-%	3FG-A-%	FT-A-%	O-D-T	A	то	Blk	Stl	Pts
CAMPBELL	15	2-5400	0-1000	2-2-1.000	2-1-3	2	1	0	0	6
Kansas State	29	3-7429	1-4250	1-2500	1-6-7	0	1	3	0	8
UNC-Greensboro	14	0-2000	0-1000	1-2500	0-2-2	1	0	0	0	1
Cal. State Northridge#		3-5400	0-2000	0-0000	0-0-0	1 1	-	1	0	6
Oklahoma State#	13	0-5000	0-3000	0-2000	2-3-5	0	0	0	0	0
UNLV# PURDUE%	10 3	0-2000 0-1000	0-2000 0-0000	0-0000 0-0000	0-1-1 0-2-2	0	1	0	0	0 0
VIRGINIA*	2 4	0-1000	0-0000	0-0000	0-2-2	0	0	0	0	0
PENN STATE	4 9	0-1000	0-0000	2-2-1.000	2-0-2	0	1	1	0	2
	8	1-2500	0-0000	0-0000	2-0-2	1	0	0	1	2
Mississippi State^ St. Bonaventure	0 18	2-4500	1-3333	0-0000	2-1-5 0-2-2	1	1	0	0	2 5
USC UPSTATE	7	0-1000	0-1000	0-0000	0-2-2	1	0	1	0	0
MT. ST. MARY'S	15	1-2500	0-0000	6-6-1.000	2-2-4	0	2	0	1	8
FLORIDA STATE*	3	0-0000	0-0000	0-0000	0-0-0	ő	0	0	0	0
North Carolina*	12	2-5400	0-0000	2-2-1.000	0-0-0	0	0	0	0	6
WAKE FOREST*	21	3-4750	2-3667	4-6667	0-5-5	2	0	0	1	12
Maryland*	8	0-0000	0-0000	0-0000	0-0-0	õ	1	Ő	Ö	0
LONGWOOD	10	1-2500	0-1000	0-0000	1-2-3	1	2	õ	õ	2
Georgia Tech*	1	0-0000	0-0000	0-0000	0-0-0	ò	0	õ	õ	0
MIAMI*	5	0-0000	0-0000	1-2500	0-1-1	õ	1	õ	ŏ	1
NC State*	10	1-4250	0-2000	0-0000	1-1-2	1	Ö	õ	õ	2
Boston College*	8	0-0000	0-0000	0-0000	1-0-1	ò	õ	ĩ	ŏ	ō
GEORGIA TECH*	16	0-4000	0-2000	0-0000	2-0-2	Õ	ĩ	1	ŏ	õ
MARYLAND*	7	0-2000	0-1000	1-2500	1-0-1	Õ	3	1	Õ	1
Virginia*				DID NOT P						
Wake Forest*	24	6-6-1.000	3-3-1.000	2-4500	1-8-9	1	0	0	1	17
DUKE*	3	0-0000	0-0000	0-0000	0-1-1	0	0	0	0	0
BOSTON COLLEGE*	8	0-2000	0-1000	0-0000	0-0-0	0	0	0	0	0
Clemson*				DID NOT P	LAY					
Georgia Tech@				DID NOT P	LAY					
Florida State@				DID NOT P	LAY					
Duke@				DID NOT P	LAY					

*- ACC games; # - 76 Classic (Anaheim, Calif).; % - Big 10/ACC Challenge; ^-Battle at Atlantis (Bahamas); @ - ACC Tournament

2010-2011 NOTES

Made his first collegiate appearance against Campbell, scoring six points and adding three rebounds and two assists ... Played 29 minutes at No. 3 Kansas State, earning eight points and a team-high seven rebounds and three steals ... Scored six points with an assist and a block against Cal. State Northridge ... Grabbed five boards and added an assist against Oklahoma State ... Recorded his first career steal against Mississippi State ... Scored five points against St. Bonaventure, hitting his second career three-pointer and adding two rebounds and an assist ... Went 6-for-6 at the line, scoring a total of eight points with four rebounds and a steal against Mount St. Mary's ... Scored his first career points in ACC play at North Carolina, going 2-for-5 from the field and adding a rebound ... Scored in double digits for the first time against Wake Forest, notching 12 points, five rebounds, two assists and a steal ... Notched his first block in ACC play at Boston College ... Was a rebound shy of his first career double-double at Wake Forest, recording a team-leading and career-high 17 points and nine rebounds, going 6-for-6 from the field and draining 3-of-3 three-pointers.



#31	

SEASO	N/C/	AREER	GAM	E HIG	HS
POINTS Season Career ACC		17 at \	Nake For	rest (2/22 rest (2/22 rest (2/22	2/11)
MINUTE: Season Career ACC	S PLAYE	29 at Ka 29 at Ka	nsas Sta	te (11/16 te (11/16 rest (2/22	5/10)
FIELD GO Season Career ACC	DALS M/	6 at \ 6 at \	Nake For	rest (2/22 rest (2/22 rest (2/22	2/11)
FIELD GO Season Career ACC	DAL ATT	7 at Ka 7 at Ka	nsas Sta	te (11/16 te (11/16 rest (2/22	5/10)
3-PT FIE Season Career ACC	LD GOAI	3 at \	Nake Foi	rest (2/22 rest (2/22 rest (2/22	2/11)
3-PT FIE Season Career ACC		L ATTEMF 4 at Ka 4 at Ka vs WF (1/1	insas Sta insas Sta	te (11/16 te (11/16 WF (2/22	5/10)
FREE TH Season Career ACC	ROWS M	6 vs l 6 vs l	Mt. St. M	ary's (1/2 ary's (1/2 est (1/15	2/11)
FREE TH Season Career ACC	6 vs	s MSM (1/2 s MSM (1/2	2/11), vs		5/11)
REBOUN Season Career ACC	DS	9 at \	Nake Foi	rest (2/22 rest (2/22 rest (2/22	2/11)
ASSISTS Season Career ACC		npbell (11/ npbell (11/ 2 vs V	12/10), v		5/11)
BLOCKS Season Career ACC			insas Sta	te (11/16 te (11/16 land (2/5	5/10)
STEALS Season Career ACC	1, 4	4x-last at V 4x-last at V vs WF (1/1	Nake Foi	est (2/22	2/11)
eb-Avg.	А-ТО	Blk	Stl	TP-Av	g.

TYRONE GARLAND

FRESHMAN • GUARD • 6-1 • 170 PHILADELPHIA, PA. • JOHN BARTRAM

SEASON STATISTICS

Opponent CAMPBELL Kansas State UNC-Greensboro Cal. State Northridge# Oklahoma State# UNLV#	Min 1 4 3 8 4	FG-A-% 0-1000 0-0000 0-1000 0-0000 2-4500 1-1-1.000	3FG-A-% 0-0000 0-0000 0-0000 0-0000 0-0000 0-0000	FT-A-% 0-0000 0-0000 0-0000 2-2-1.000 1-2500	O-D-T 0-0-0 0-0-0 0-0-0 0-0-0 0-0-0 1-0-1	A 0 1 1 0 0	TO 0 0 1 0	Bik 0 0 0 0 0	Stl 0 0 0 0 0 0	Pts 0 0 0 0 6 3	
PURDUE%				DID NOT P	LAY						
VIRGINIA*				DID NOT P							
PENN STATE	12	3-4750	0-0.000	3-4750	0-0-0	1	0	0	0	9	
Mississippi State^	5	1-2500	1-2500	1-2500	0-0-0	1	0	0	0	4	
St. Bonaventure	5	0-0000	0-0000	0-0000	0-1-1	1	0	0	0	0	
USC UPSTATE MT. ST. MARY'S	7	1-2500	1-1-1.000 1-3333	0-0000	0-0-0 0-1-1	0	0 2	0	0 1	3	
FLORIDA STATE*	22 8	7-9778 2-4500	1-3333	1-3333 0-0000	0-1-1	2	2	0	0	16 5	
North Carolina*	8	0-3000	0-1000	0-0000	0-0-0	0	3	0	0	0	
WAKE FOREST*	14	2-6333	1-4250	0-0000	0-1-1	0	3	0	1	5	
Maryland*	3	1-3333	1-2500	0-0000	0-0-0	ŏ	1	õ	Ö	3	
LONGWOOD	8	1-5200	1-4250	0-0000	0-1-1	1	1	Õ	Õ	3	
Georgia Tech*				DID NOT P	LAY						
MIAMI*	8	2-2-1.000	2-2-1.000	0-0000	0-0-0	0	0	0	0	6	
NC State*	6	0-4000	0-3000	0-0000	0-0-0	0	0	0	0	0	
Boston College*	4	0-1000	0-0000	0-0000	0-0-0	0	0	0	0	0	
GEORGIA TECH*	10	1-2500	1-1-1.000	0-0000	0-1-1	1	0	0	0	3	
MARYLAND*	5	0-3000	0-2000	2-2-1.000	0-0-0	0	0	0	2	2	
Virginia*	0+	0-1000	0-1000	0-0000	0-0-0	0	0	0	0	0	
Wake Forest*	7	0-1000	0-0000	0-0000	0-0-0	1	2	0	0	0	
DUKE*	2	0-1000	0-1000	0-0000	0-0-0	0	0	0	0	0	
BOSTON COLLEGE*	7 3	0-1000	0-0000	0-0000	0-0-0	0	0	0	0	0	
Clemson*	3 4	0-0000	0-0000	0-0000 1-1-1.000	0-0-0 0-0-0	1 0	2	0	0	0 3	
Georgia Tech@ Florida State@	4	1-3000	0-2000	DID NOT P		0	1	0	0	3	
Duke@	2	1-2500	0-0000	0-0000	0-0-0	0	0	0	0	2	

*- ACC games; # - 76 Classic (Anaheim, Calif).; % - Big 10/ACC Challenge; ^-Battle at Atlantis (Bahamas); @ - ACC Tournament

2010-2011 NOTES

Made his first collegiate appearance against Campbell ... Notched his first career assist at UNC-Greensboro ... Had one assist in three minutes of play against Cal. State Northridge ... Scored his first career points against Oklahoma State, registering six ... Scored three points and notched his first career rebound against UNLV ... Scored a career-high nine points off the bench against Penn State, going 3-for-4 both in the field and at the line, while adding one assist ... Made his first career threepointer against Mississippi State, going 1-for-2 behind the arc ... Earned a rebound and an assist against St. Bonaventure ... Drained his second career three-pointer against USC Upstate ... Notched a career-high 16 points against Mount St. Mary's, going 7-for-9 in the field, while adding two assists and his first career steal ... Scored five points including Tech's only three-pointer in his first ACC competition, playing eight minutes against Florida State ... Scored five points with a rebound and a steal against Wake Forest ... Was perfect from the field, draining two threes in eight minutes on the court versus Miami ... Sunk his only three-point attempt against Georgia Tech, with a rebound and an assist in 10 minutes on the court ... Sunk his first career free throws in ACC play against Maryland while adding a career-best two steals ... Scored three points in just four minutes in his postseason debut against Georgia Tech in the ACC Tournament ... Went 1-for-2 from the field in two minutes on the court against Duke in the ACC Tournament Semifinals.

FGM-FGA-Pct. 3FG-FGA-Pct.

10-30-.333

26-66-.394

Year

10-11

GP-GS Min-Avg.

171-6.1

28-0

CAREER STATISTICS

FTM-FTA-Pct.

11-16-.688

Off.-Def.

1-6



SEASON /CAREER GAME HIG

SEASON/CA	AREER GAME HIGHS
POINTS Season Career ACC	16 vs Mt. St. Mary's (1/2/11) 16 vs Mt. St. Mary's (1/2/11) 6 vs Miami (1/30/11)
MINUTES PLAYED Season Career ACC	D 22 vs Mt. St. Mary's (1/2/11) 22 vs Mt. St. Mary's (1/2/11) 14 vs Wake Forest (1/15/11)
FIELD GOALS MA Season Career ACC	NDE 7 vs Mt. St. Mary's (1/2/11) 7 vs Mt. St. Mary's (1/2/11) 2, 3x-last vs Miami (1/30/11)
FIELD GOAL ATT Season Career ACC	EMPTS 9 vs Mt. St. Mary's (1/2/11) 9 vs Mt. St. Mary's (1/2/11) 6 vs Wake Forest (1/15/11)
3-PT FIELD GOAL Season Career ACC	.S MADE 2 vs Miami (1/30/11) 2 vs Miami (1/30/11) 2 vs Miami (1/30/11)
	ATTEMPTS 1/15/11). vs Longwood (1/22/11) 1/15/11), vs Longwood (1/22/11) 4 vs Wake Forest (1/15/11)
FREE THROWS M Season Career ACC	ADE 3 vs Penn State (12/12/10) 3 vs Penn State (12/12/10) 2 vs Maryland (2/15/11)
FREE THROW AT Season Career ACC	TEMPTS 4 vs Penn State (12/12/10) 4 vs Penn State (12/12/10) 2 vs Maryland (2/15/11)
Career 1, 7>	x-last vs Georgia Tech (2/13/11) x-last vs Georgia Tech (2/13/11) x-last vs Georgia Tech (2/13/11)
ASSISTS Season Career ACC	2 vs Mt. St. Mary's (1/2/11) 2 vs Mt. St. Mary's (1/2/11) 1, 4x-last at Clemson (3/5/11)
BLOCKS Season Career ACC	N/A N/A N/A
STEALS Season Career ACC	2 vs Maryland (2/15/11) 2 vs Maryland (2/15/11) 2 vs Maryland (2/15/11)
Reb-Avg. A-TO 7-0.3 12-17	Blk Stl TP-Avg. 0 4 73-2.6
7-0.3 12-17	0 4 / 3-2.0

VIRGINIA TECH 70, CAMPBELL 60

NOV. 12, 2010 • 7 P.M. • BLACKSBURG, VA.

Malcolm Delaney scored 20 points and Jeff Allen recorded a double-double as the No. 21-ranked Virginia Tech Hokies got the season started on a good note with a 70-60 non-conference victory over Campbell University at Cassell Coliseum.

Delaney, the ACC's leading scorer a year ago at better than 20 points per game, hit just 3-of-9 from the floor, including 3-of-8 from beyond the 3-point arc against Campbell's zone defense. But he made all 11 of his freethrow attempts.

Terrell Bell scored a career-high 17 points, while Allen recorded his 28th career double-double with 11 points and 14 rebounds.

The Hokies led by just two points, 24-22, after Campbell's Lorne Merthie drained a 3-pointer with 5:17 left in the first half. But Delaney hit two free throws to start a 17-4 run to close the half and that allowed the Hokies to open a 41-26 bulge at the break.

Campbell cut that lead to seven, 52-45, on a basket by Eric Griffin with 11:18 remaining. But the Hokies were too much down the stretch. They scored the next 11 points five by Delaney - to take a 16-point lead and never looked back.

Tech shot 42.3 percent from the floor but won primarily because of its dominance on the boards. Paced by Allen, the Hokies out-rebounded Campbell 41-24.

CAMPBELL (0-1, 0-0 A-Sun)

Player	MP	FG	FT	TR	PF	Α	то	Blk	Stl	TP
Marvelle Harris, f	17	2-4	1-2	3	4	1	2	0	0	5
Preston Dodson, f	29	2-4	0-1	3	4	2	1	1	1	4
Eric Griffin, c	35	3-9	7-8	9	4	1	3	2	1	13
Junard Hartley, g	35	5-11	1-2	2	3	3	2	0	1	14
Lorne Merthie, g	10	2-5	0-0	0	1	0	2	0	0	6
Keishawn Mayes	10	2-3	0-1	1	4	0	1	0	2	4
Amir Celestin	14	1-4	2-4	2	2	1	2	0	0	4
Rico Ferguson	17	1-3	2-2	0	2	1	2	0	0	4
Anthony Horton	3	0-1	0-0	0	0	0	0	0	0	0
Andrew Ryan	29	2-5	0-0	1	1	0	0	0	0	6
Martell Jackson	1	0-0	0-0	0	1	0	1	0	0	0
TEAM				3			1			
Totals	200	20-49	13-20	24	26	9	17	3	5	60

NO. 21 VIRC	SIN	ΙΑΤ	ECH	(1	-0	, 0	-0	AC	:C)	
Player	MP	FG	FT	TR	PF	Α	то	Blk	Stl	TP
Jeff Allen, f	31	4-9	3-5	14	3	5	4	4	2	11
Terrell Bell, f	36	6-11	3-6	8	3	2	3	2	1	17
Victor Davila, c	30	0-0	0-3	5	5	1	2	0	0	0
Dorenzo Hudson, g	25	4-9	2-4	1	2	1	4	0	0	10
Malcolm Delaney, g	39	3-9	11-11	4	2	2	3	0	0	20
Erick Green	17	3-8	0-0	2	3	0	0	1	0	6
Tyrone Garland	1	0-1	0-0	0	0	0	0	0	0	0
Ben Boggs	3	0-0	0-0	Ο	Δ	Δ	1	0	0	0

15 2-5

Manny Atkins

Jarell Eddie

TEAM

Totals

 3
 0-0
 0-0
 0
 0
 1
 0
 0

 15
 2-5
 2-2
 3
 2
 2
 1
 0
 0

200 22-52 21-31 41 20 13 19 7 3 70

0

6

Virginia Tech

Kansas State

3-Pointers		VT 5	5 (Delar	ney 3, Bell 2)
	Campbell 7 (H	artley 3	Merth	ie 2, Ryan 2)
Blocks		VT 7 (Al	len 4 <i>.</i> B	ell 2. Green)
Steals				
Camp				
	bell 5 (Mayes	2, 0003	on, an	init, Harticy)
Officials		Heate	r Dane	so Williams
Technicals Attendance				
Attendance				9,806
Percentages:				
Campbell	FG%40.8			FT%65.0
Virginia Tech	FG%42.3	3FG%.	26.3	FT%67.7
Campbell	26	34	_	60
Virginia Tech	41	29	_	70

GAME 2

KANSAS STATE 73, VIRGINIA TECH 57

NOV. 16, 2010 • 5 P.M. • MANHATTAN, KANS.

Virginia Tech took a lead well into the second half, but was unable to hold on and fell at No. 3 Kansas State, 73-57.

The Hokies, now 1-1 on the season and ranked No. 22 in the AP poll and No. 24 in the coaches poll, took a lead on a three-pointer by Malcolm Delaney to open the second half and held a 40-38 lead with 14:05 left on a bucket by Delaney. Kansas State then finished the game on a 35-17 run for the victory.

Kansas State, now 2-0 on the season, was able to get the Tech frontcourt in foul trouble during the game and won the battle of the boards, 46-37. Tech could manage just 34.5 percent from the field, including 33.3 percent in the second half. The Hokies did block seven shots by the taller Wildcats.

Delaney led all scorers with 22 points and Dorenzo Hudson added 12 points. Freshman Jarell Eddie came off the bench with eight points, seven rebounds and three blocked shots. Jacob Pullen, Rodney McGruder and Jamar Samuels each scored 13 points to lead Kansas State.

NO. 22 VIRGINIA TECH (1-1, 0-0 ACC)

Player	MP	FG	FT	TR	PF	Α	то	Blk	Stl	TP
Jeff Allen, f	29	3-8	2-3	5	5	3	2	0	1	8
Terrell Bell, f	23	0-1	0-0	3	5	1	1	3	0	0
Victor Davila, f	24	1-4	3-6	6	4	0	0	1	0	5
Dorenzo Hudson, g	30	5-13	0-0	б	2	1	2	0	1	12
Malcolm Delaney, g	39	6-18	8-9	б	3	5	9	0	3	22
Erick Green	15	1-2	0-0	0	2	0	2	0	0	2
Tyrone Garland	1	0-0	0-0	0	0	0	0	0	0	0
Ben Boggs	2	0-0	0-0	0	0	0	0	0	0	0
Manny Atkins	8	0-2	0-1	0	0	0	0	0	0	0
Jarell Eddie	29	3-7	1-2	7	2	0	1	3	0	8
TEAM				4						
Totals	200	19-55	14-21	37	23	10	17	7	5	57

NO. 3 KANSAS STATE (2-0, 0-0 BIG 12)

NO. 3 KANS	AS	STA	TE (2-	0, (0-0	0 B	IG	12	2)	
Player	MP	FG	FT	TR	PF	Α	то	Blk	Stl	TP	
Freddy Asprilla, f	17	1-3	0-0	3	4	1	0	2	1	2	
Wally Judge, f	18	1-3	1-2	б	1	2	2	0	0	3	
Jacob Pullen, g	14	4-7	5-7	1	3	3	4	0	2	13	
Nick Russell, g	19	1-5	2-2	4	3	2	2	0	1	5	
Rodney McGruder, g	31	5-13	1-5	9	0	3	1	0	1	13	
Shane Southwell	2	0-3	0-0	0	1	0	1	0	0	0	
Devon Peterson	1	0-0	0-0	0	0	0	0	0	0	0	
Martavious Irving	25	3-5	0-0	1	3	1	2	0	0	9	
Juevol Myles	1	0-0	0-0	0	0	0	0	0	0	0	
Victor Ojeleye	1	0-0	0-0	1	0	0	0	1	0	0	
J. Henriquez-Roberts	5 21	5-6	0-3	8	2	1	2	2	1	10	
Jamar Samuels	23	4-13	5-9	8	4	5	1	0	0	13	
Will Spradling	27	2-6	0-0	1	0	1	0	0	0	5	
TEAM				4							
Totals	200	26-64	14-28	46	21	19	15	5	б	73	
3-Pointers VT 5 (Hudson 2, Delaney 2, Eddie)											
Officials Technicals Attendance Percentages:							VT	2 (T	ean	า 2)	
Virginia Tech		FG%	.34.5	3F(G%.	29	.4	FT%	6	6.7	
Kansas State		FG%			G%.			FT%			

29

30

28

43

57

73

GAME 3

VIRGINIA TECH 92, UNC GREENSBORO 70 NOV. 21, 2010 • 1 P.M. • GREENSBORO, N.C.

Virginia Tech used solid defense and a balanced scoring attack to defeat UNC Greensboro, 92-70 in non-conference men's basketball action at the Greensboro Coliseum.

The Hokie defense forced UNCG into 29 turnovers, 20 of which went toward Tech steals. Seven different Hokies recorded steals on the day, including a career-high five steals by guard Erick Green. The 20 steals for the Hokies were one shy of the school record of 21 steals.

The host Spartans led by as many as seven points early in the contest, but Tech went on a 21-14 run in the final eight minutes of the first half to take a 43-32 lead into intermission. UNCG was able to keep the Tech lead relatively within reason until the Hokies opened the lead up to as many as 26 points before clearing the bench in the final minutes.

Malcolm Delaney led all scorers with a season-high 23 points, pacing four Hokies in double figures. Jeff Allen, Dorenzo Hudson and Green all recorded season highs, as well, with 17, 17 and 10 points, respectively. Kyle Randall led the three Spartans in double figures with 15 points.

Tech's 92 points are the most this season and the most for the Hokies in a non-overtime game since Dec. 9, 2009. when Tech defeated VMI 98-73 in Cassell Coliseum. It was the most points for the Hokies in a true road, non-overtime game since Jan. 28, 1995, when Tech downed Liberty 101-70 in Lynchburg.

NO. 22 VIRGINIA TECH (2-1, 0-0 ACC)

Player	MP	FG	FT	TR	PF	Α	то	Blk	Stl	TP
Jeff Allen, f	30	6-10	5-8	7	4	3	3	0	3	17
Victor Davila, f	31	2-2	5-9	б	3	1	2	1	3	9
Terrell Bell, g	21	1-4	1-2	4	4	0	0	1	2	3
Dorenzo Hudson, g	32	6-10	5-6	4	2	0	0	0	2	17
Malcolm Delaney, g	35	8-12	6-6	0	3	4	9	0	4	23
Erick Green	20	3-9	3-4	0	3	2	1	1	5	10
Tyrone Garland	4	0-1	0-0	0	2	1	0	0	0	0
Ben Boggs	5	1-1	2-2	1	2	0	0	0	0	5
Manny Atkins	8	2-3	2-2	2	2	0	0	0	1	7
Jarell Eddie	14	0-2	1-2	2	1	1	0	0	0	1
TEAM				3						
Totals	200	29-54	30-41	29	26	12	15	3	20	92

UNC GREENSBORO (0-3, 0-0 SoCon)

Player	MP	FG	FT	TR	PF	Α	то	Blk	Stl	TP
David Williams, f	18	0-3	1-4	4	5	3	5	0	0	1
Aloysius Henry, f	26	7-8	0-4	1	4	0	4	0	0	14
Cody Henegar, f	19	2-4	1-1	5	1	0	2	0	0	5
Korey Van Dussen, g	31	4-5	2-2	2	1	2	2	0	2	11
Kyle Randall, g	36	4-5	5-6	2	3	2	3	0	1	15
Drew Parker	4	0-0	0-0	0	0	0	2	0	0	0
Darrius Sellers	7	0-0	0-0	0	1	0	0	0	0	0
Trevis Simpson	10	2-7	2-3	2	3	1	2	0	0	8
Elhanan Bone	1	0-0	0-0	0	0	0	0	0	0	0
Brandon Evans	19	2-4	2-3	3	2	1	3	0	1	7
Aaron Brackett	19	0-1	3-4	6	3	0	5	0	0	3
Brian Cole	10	2-4	2-2	1	5	0	1	0	0	б
TEAM				2						
Totals	200	23-41	18-29	28	28	9	29	0	4	70
Steals(Green 5, Del Officials Technicals	aney	4, Allen .UNCG	3, Dav 4 (Var	ila 3, 1 Du Glao	, Bell Isser ddei	12, I n 2, n, C	Huds Ran	on 2 dall er, St	, Atk , Eva tryfe	kins) ans) eller
Attendance Percentages: Virginia Tech UNC Greensboro		FG% FG%	.53.7	3FC	5% 5%	.25	.0	FT9	3, %7 %6	3.2
			.50.1		J /0	.00	.0			
Virginia Tech UNC Greensboro		43 32		49 38		-	_		9. 7	

VIRGINIA TECH 72, CSU-NORTHRIDGE 56

NOV. 25, 2010 • 11 A.M. • ANAHEIM, CALIF.

Virginia Tech jumped out to a 20-point halftime lead and never trailed, as the Hokies defeated Cal State Northridge, 72-56, in the first game of the 2010 76 Classic at the Anaheim Convention Center.

The Hokies scored the game's first seven points en route to a 38-18 lead at the intermission. Tech led 20-10 at the eight minute media timeout in the first half and finished the period on an 18-8 run.

Tech shot better than 50 percent from the field for the second consecutive game and held CSUN to 33.3 percent from the field in the contest. The Matadors won the battle of the boards, 37-33, but the Hokies forced them in to 25 turnovers in the game.

Dorenzo Hudson led all scorers with 20 points, including 12 points after intermission. Malcolm Delaney added 17 points and seven assists and Jeff Allen recorded his second double double of the season with 10 points and 10 rebounds. Victor Davila registered his first doublefigure scoring game of the season with 10 points.

Rashaun McLemore with 17 points and Vinnie McGhee with 14 points led Northridge, now 1-3 on the season. Lenny Daniel came off the bench to record a game-high 13 rebounds for CSUN.

VIRGINIA TECH (3-1, 0-0 ACC)

Player	MP	FG	FT	TR	PF	Α	то	Blk	Stl	TP
Jeff Allen, f	27	4-7	2-5	10	5	4	3	1	0	10
Victor Davila, f	33	5-6	0-0	б	3	0	1	1	0	10
Terrell Bell, g	32	0-4	2-3	б	0	4	1	2	0	2
Dorenzo Hudson, g	37	8-15	4-4	2	3	3	3	0	0	20
Malcolm Delaney, g	40	6-11	2-3	4	3	7	5	0	1	17
Erick Green	2	1-3	0-0	0	0	0	0	0	1	2
Tyrone Garland	3	0-0	0-0	0	1	1	1	0	0	0
Ben Boggs	1	0-1	0-0	0	1	0	0	0	0	0
Manny Atkins	11	2-3	0-0	2	3	1	0	0	0	5
Jarell Eddie	14	3-5	0-0	0	3	1	2	1	0	6
TEAM				3	1					
Totals	200	29-55	10-15	33	23	21	16	5	2	72

200 29-55 10-15 33 23 21 16 5 2 72

NORTHRIDGE (1-3 0-0 Rig West)

NORTHRIDGE (1-3, 0-0 Big West)											
Player	MP			TR		Α		Blk	Stl	TP	
Thomas Jacobs, f	7	0-0	0-0	0	0	0	2	0	0	0	
Michael Lizarraga, f	15	0-3	2-2	1	0	0	0	0	1	2	
Rashaun McLemore, g	36	5-11	4-4	4		0	4	0	0	17	
Dathan Lyles, g	29	1-6	3-4	3	5	5	2	0	0	5	
Raymond Cody, g	8	1-2	0-0	1	5	1	0	0	1	2	
Josh Greene	8	0-2	1-2	1	0	1	2	0	0	1	
Aqeel Quinn	9	0-1	0-0	3	0	0	2	0	0	0	
Frankie Eteuati	11	1-2	1-2	1	1	0	2	0	2	3	
Lenny Daniel	29	3-9	1-8	13	3	1	4	1	0	7	
Vinnie McGhee	24	4-8	3-3	0	1	0	3	0	1	14	
Allen Jiles	6	0-2	0-0	3	0	0	0	0	0	0	
John Hayward-Mayhew	18	2-5	1-3	2	4	1	4	0	1	5	
TEAM				5							
Totals	200	17-51	16-28	37	21	9	25	1	б	56	
Blocks											
Percentages: Virginia Tech CSU-Northridge		G%5 G%3		3FG% 3FG%				FT% FT%			
Virginia Tech CSU-Northridge		38 18		34 38		_	-		72 56	-	

GAME 5

VIRGINIA TECH 56, OKLAHOMA STATE 51

NOV. 26, 2010 • 11:30 A.M. • ANAHEIM, CALIF.

Virginia Tech closed the game on an 18-6 run to come from behind and defeat previously unbeaten Oklahoma State, 56-51, in the semifinals of the 2010 76 Classic at the Anaheim Convention Center in Anaheim, Cailf.

OSU took a 45-38 lead on a jump shot by Ray Penn with 6:02 remaining in the game. Tech went on a 10-3 run and tied the game at 48-48 with 2:27 remaining on a pair of free throws by Malcolm Delaney. Tech did not make a field goal in the final three and a half minutes, but went 10 for 12 from the line during that stretch to secure the victory, including four consecutive free throws by Delaney in the final 16 seconds.

Delaney led the Hokies with 16 points and was 10-for-11 from the line for the contest. Jeff Allen scored 11 points and grabbed seven rebounds. Jean-Paul Olukemi came off the bench to lead the Pokes with 17 points, and Marshall Moses added 14 points and 12 rebounds.

Tech held OSU to a season-low 28.8 percent from the field and forced the Cowboys into 16 turnovers. OSU also hit just 23.1 percent of their three points attempts for the game.

Sophomore forward Cadarian Raines made his first appearance of the season, after missing the first four games with a foot injury. Freshman guard Tyrone Garland, seeing increased playing time due to Thursday's injury to Erick Green, scored his first six collegiate points in eight minutes of action for Tech.

VIRGINIA TECH (4-1, 0-0 ACC)

Player	MP	FG	FT	TR	PF	Α	TO	Blk	Stl	TP
Jeff Allen, f	26	4-13	3-4	7	4	2	1	1	0	11
Victor Davila, f	32	3-4	3-4	5	4	0	0	2	0	9
Terrell Bell, g	30	2-4	0-2	7	1	3	3	0	1	6
Dorenzo Hudson, g	38	3-8	2-6	б	1	1	4	0	1	8
Malcolm Delaney, g	39	3-8	10-11	3	3	1	5	0	0	16
Cadarian Raines	8	0-1	0-0	1	4	0	0	0	0	0
Tyrone Garland	8	2-4	2-2	0	1	0	0	0	0	6
Manny Atkins	6	0-2	0-0	0	1	0	0	0	0	0
Jarell Eddie	13	0-5	0-2	5	0	1	0	0	0	0
TEAM				4						
Totals	200	17-49	20-31	38	19	8	13	3	2	56

200 17-49 20-31 38

OKLAHOMA STATE (4-1, 0-0 Big 12)

Player	MP	FG	FT	TR	PF	Α	ΤŌ	Blk	Stl	TP
Darrell Williams, f	21	3-5	0-1	7	5	1	2	0	1	6
Marshall Moses, f	38	6-16	2-3	12	2	1	3	0	0	14
Keiton Page, g	33	0-5	2-2	2	3	0	2	0	0	2
Nick Sidorakis, g	10	0-2	0-0	2	1	0	1	0	0	0
Fred Gully, g	8	0-1	0-0	1	3	0	2	0	0	0
Jean-Paul Olukemi	30	3-7	9-11	5	2	2	1	0	2	17
Jarred Shaw	6	0-1	0-0	2	2	1	1	0	0	0
Ray Penn	32	4-10	1-2	2	4	3	2	1	0	10
Markel Brown	8	1-5	0-0	1	1	0	0	0	0	2
Matt Pilgrim	14	0-7	0-1	4	2	0	2	2	0	0
Roger Franklin	0+	0-0	0-0	0	0	0	0	0	0	0
TEAM				7						
Totals	200	17-59	14-20	45	25	8	16	3	3	51

3-Pointers	
	OSU 3 (Olukemi 2, Penn)
Blocks	
	OSU 3 (Pilgrim 2, Penn)
Steals	VT 2 (Bell, Hudson)
	OSU 3 (Olukemi 2 Williams)

Officials Technicals Flagrant Fouls Attendance	OSL	J 1 (Pile	grim, 13:	None 56 2nd Half)
Percentages: Virginia Tech Oklahoma State	FG%34.7 FG%28.8			FT%64.5 FT%70.0
Virginia Tech	26	30	_	56

29

Oklahoma State

22

51

GAME6

UNLV 71, VIRGINIA TECH 59

NOV. 28, 2010 • 6 P.M. • ANAHEIM, CALIF.

Virginia Tech lost to UNLV, 71-59, in the championship game of the 76 Classic at the Anaheim Arena.

Tech jumped out to an early lead, but the Rebels went on a 17-10 run in the final nine minutes of the first half to take a 37-30 lead into the intermission. Tech was able to cut the lead to 43-41 with 16 minutes remaining and kept the game close throughout, but was never able to regain the lead.

Malcolm Delaney led all scorers with a season-high 30 points and Terrell Bell added 12 points for the Hokies. Chace Stanback led four UNLV players in double figures with 17 points.

The rebounding totals were close and Tech shot 48.8 percent from the field, but the Rebels forced the Hokies into 18 turnovers on the night. Tech was just nine of 21 from the line for the night.

Delaney was named to the all-tournament team, scoring 63 points in the three games. In the game tonight, Delaney was seven of nine from three-point range.

VIRGINIA TECH (4-2, 0-0 ACC)

Player	MP	FG	FT	TR	PF	Α	то	Blk	Stl	TP
Jeff Allen, f	28	4-9	0-3	б	5	0	4	0	0	9
Victor Davila, f	38	1-2	3-8	5	2	0	1	1	1	5
Terrell Bell, g	39	5-6	0-0	7	4	3	1	1	0	12
Dorenzo Hudson, g	36	0-7	0-0	1	1	4	5	0	1	0
Malcolm Delaney, g	40	9-14	5-8	4	1	4	4	0	2	30
Cadarian Raines	2	0-0	0-0	0	0	0	0	1	0	0
Tyrone Garland	4	1-1	1-2	1	3	0	1	0	0	3
Manny Atkins	3	0-0	0-0	0	0	0	1	0	0	0
Jarell Eddie	10	0-2	0-0	1	1	0	1	0	0	0
TEAM				3						
Totals	200	20-41	9-21	28	17	11	18	3	4	59

UNLV (6-0, 0-0 Mountain West)

			unc			es	••)			
Player	MP	FG	FT	TR	PF	Α	то	Blk	Stl	TP
Quintrell Thomas, f	17	6-7	2-4	3	2	0	0	0	0	14
Chace Stanback, f	32	8-15	0-0	8	4	1	0	0	1	17
Oscar Bellfield, g	35	2-6	0-0	4	1	б	3	0	0	4
Anthony Marshall, g	26	5-9	0-0	4	4	4	2	1	1	10
Derrick Jasper, g	24	1-4	0-0	0	2	4	1	0	0	2
Carlos Lopez	9	2-2	0-0	3	1	0	1	0	0	4
Brice Massamba	15	1-2	2-4	1	2	0	0	0	0	4
Justin Hawkins	11	1-2	0-1	1	3	1	1	0	0	2
Tre'Von Willis	31	5-11	1-2	2	2	3	1	0	3	14
TEAM				3	1					
Totals	200	31-58	5-11	29	22	19	9	1	5	71
3-Pointers			VT ·	10 / Г	Jola	nov	7 R		A II	on)
Blocks										
Steals										
		UNL	V 5 (V	Villis	3, S	tan	bac	k, Mi	arsh	all)
									_	
Officials										
Technicals										
Attendance									2,4	197
Percentages:										
Virginia Tech		FG%						FT%	64	2.9
Nevada-Las Vegas		FG%	53.4	3FC	5%	.23.	5	FT%	64	5.5
Virginia Tech		30		29		_	_		59	2
Nevada-Las Vegas		37		34		_	_		71	
Nevada Las vegas		57		74						

PURDUE 58, VIRGINIA TECH 55

DEC. 1, 2010 • 7:30 P.M. • BLACKSBURG, VA.

Jeff Allen scored 14 points and Tech's defense held Purdue to just 36.2 percent shooting from the floor, but it wasn't enough to overcome JaJuan Johnson and the Boilermakers, as Tech fell to Purdue 58-55 in overtime in an ACC-Big Ten Challenge game at Cassell Coliseum.

In overtime, Tech led by a point, 55-54, after a Dorenzo Hudson free throw with 1:45 left. But Johnson hit a jumper with 1:27 left that gave the Boilermakers at 56-55 lead.

On the ensuing possession, the Hokies' Jeff Allen turned the ball over, as Purdue's Terone Johnson stole Allen's pass to Dorenzo Hudson. JaJuan Johnson then missed a 3-pointer with 26 seconds left as the shot clock ran down, but the Hokies couldn't corral the rebound and the ball went out of bounds off a Tech player, giving Purdue the ball. Tech then fouled E'Twaun Moore, who sank 1-of-2 from the line with 23.8 seconds left to give Purdue a 57-55 lead.

Tech called a timeout with 16 seconds remaining to set up a play. But Malcolm Delaney stumbled and lost the ball while trying to drive toward the basket with three seconds left to play. A group of players got hands on the ball and the officials called a jump ball. Purdue retained possession, and Tech again fouled Moore, who hit 1-of-2 with 2.6 seconds left to give the Boilermakers a 58-55 lead. Moore missed the second, but Purdue's Lewis Jackson got the rebound and ran out the clock.

Tech appeared to be in good shape in regulation, leading 51-49 after a Terrell Bell free throw with 21.9 seconds remaining, but after a timeout, Purdue went inside to Johnson, who hit a jump hook with 8.8 seconds left to tie the game at 51.

The Hokies pushed the ball up the court and tried to get a good look. But Johnson stepped out on Delaney, forcing Tech's guard to shoot a tough shot along the baseline that bounced off the rim as the horn sounded, sending the game into overtime. Allen paced Tech with the 14 points and had nine

rebounds, as the Hokies out-rebounded Purdue 42-34. Victor Davila played his best game of the season, scoring 12 points, grabbing six rebounds and blocking three shots before fouling out with 1:46 remaining in regulation.

NO. 22 PURDUE (6-1, 0-0 Big Ten)

Player	MP	FG	FT	TR	PF	A	то	Blk	Stl	TP
JaJuan Johnson, f	44	11-24	6-9	5	1	0	0	1	0	29
Terone Johnson, g	26	1-6	0-0	4	3	4	3	0	1	3
D.J. Byrd, g	33	0-5	0-0	8	1	1	0	0	0	0
Lewis Jackson, g	16	2-2	1-2	1	3	1	2	0	0	5
E'Twaun Moore, g	40	4-9	4-6	3	4	4	1	0	1	14
Kelsey Barlow	26	2-6	0-2	5	4	0	2	1	2	4
Ryne Smith	8	0-0	0-0	0	0	0	1	0	0	0
John Hart	26	1-6	0-0	2	4	2	0	0	0	3
Patrick Bade	3	0-0	0-0	0	0	0	0	0	0	0
Sandi Marcius	3	0-0	0-0	0	0	0	0	0	0	0
TEAM				6						
Totals	225	21-58	11-19	34	20	12	9	2	4	58

VIRGINIA TECH (4-3, 0-0 ACC)

		· (3,0	-0						
<u>Player</u>	MP	FG	FT	TR	PF	Α	то	Blk	Stl	TP
Jeff Allen, f	41	5-11	4-8	9	4	2	3	0	2	14
Terrell Bell, f	41	1-4	3-4	11	3	3	0	1	0	5
Victor Davila, f	32	6-8	0-0	6	5	1	2	3	0	12
Dorenzo Hudson, g	37	2-5	1-2	4	1	1	4	0	0	5
Malcolm Delaney, g	42	2-18	4-4	5	3	2	4	0	1	9
Cadarian Raines	8	1-2	0-0	1	0	0	0	0	0	2
Erick Green	21	2-6	3-3	2	2	1	0	0	1	8
Jarell Eddie	3	0-1	0-0	2	0	0	0	0	0	0
TEAM				2						
Totals	225	19-55	15-21	42	18	10	13	4	4	55
Blocks		Pur	F V due 4 (Purdi /T 4 (Barlo	ue 2 (Alle ow 2	. VT (J. J n 2, 2, Mo	4 (D ohn Dela oore	avila son, aney, , T. Jo	a 3, E Barl , Gre ohns	Bell) ow) en) on)
Technicals										
Attendance									9,	847
Percentages: Purdue Virginia Tech		FG% FG%			i% i%		-		55 57	
Purdue		25	26	7		_	-		58	3
Virginia Tech		21	30	4		_	-		55	5

GAME 8

VIRGINIA 57, VIRGINIA TECH 54

DEC. 5, 2010 • 6 P.M. • BLACKSBURG, VA.

Malcolm Delaney scored 26 points, but a slow start to the game hobbled the Hokies and they ended up falling to in-state rival Virginia 57-54 in the ACC opener for both teams at Cassell Coliseum.

The loss marked Tech's third straight and dropped the Hokies to 4-4 overall on the season.

Tech never led in this one, trailing by as many as 16 points in the first half after Virginia shot 55.6 percent from the floor. The Hokies closed the lead to two points twice in the final 2:30 of the game, once when a **Dorenzo Hudson** 3-pointer made it 51-49 with 2:25 remaining and once when Victor Davila scored with 19.4 seconds to go to make it 53-51.

Virginia called a timeout after Davila's basket to set up an inbounds play, and the Cavaliers got Mike Scott running free down the length of the court. Tech's **Jeff Allen** intentionally fouled Scott with 18 seconds left, and Scott hit both free throws to give Virginia a 55-51 bulge. Virginia got to keep the ball as a result of the intentional foul, and Tech fouled Mustapha Farrakhan, who made two free throws with 16 seconds remaining to increase the Cavalier lead to 57-51.

Delaney drilled a 3-pointer with 11 seconds to go to cut the lead to 57-54. Virginia then proceeded to miss the front ends of two one-and-ones – Joe Harris missed the first, but Scott got the rebound and then he missed one - giving the Hokies the ball with a chance to tie. But Joe Harris got a piece of Hudson's 3-point attempt with two seconds left and Jontel Evans got the rebound for the Cavaliers. He ran out the clock to preserve the game.

Delaney, coming off a Purdue game in which he scored nine points and hit just 2-of-18 from the floor, canned 10-of-15 against the Cavaliers, including 4-of-7 from beyond the 3-point arc.

Jeff Allen added 12 points and nine rebounds for the Hokies, who held Virginia to just 21 points and 36.4 percent shooting in the second half. The Cavaliers, behind that big first half, shot 46.9 percent for the game. Virginia got a huge game from Scott, who scored 21

points and grabbed 13 rebounds. Harris finished with 10 points.

VIRGINIA (5-3, 1-0 ACC)

Player	MP	FG	FT	TR	PF	Α	то	Blk	Stl	TP
Mike Scott, f	38	9-14	2-3	13	0	2	1	1	0	21
Assane Sene, c	16	2-3	0-0	3	3	0	3	2	1	4
Jontel Evans, g	19	2-6	0-0	2	3	4	1	0	0	4
Mustapha Farrakhan,	g 36	3-4	3-5	5	2	5	0	2	2	9
Joe Harris, g	35	3-7	2-3	3	1	2	3	1	1	10
Will Regan	8	0-2	0-0	0	1	0	0	0	0	0
Sammy Zeglinski	15	0-3	0-0	0	0	3	0	0	1	0
Billy Baron	3	0-1	0-0	0	0	0	0	0	0	0
KT Harrell	16	3-8	0-0	0	0	0	0	0	0	7
Akil Mitchell	14	1-1	0-0	1	2	0	2	0	0	2
TEAM				3						
Totals	200	23-49	7-11	30	12	16	10	б	5	57

VIRGINIA TECH (4-4, 0-1 ACC)

Player	MP	FG	FT	TR	PF	Α	то	Blk	Stl	TP
Jeff Allen, f	38	6-14	0-0	9	5	2	2	2	1	12
Terrell Bell, f	33	2-2	0-0	3	4	2	2	2	1	5
Victor Davila, f	35	2-8	0-0	7	0	1	2	3	0	4
Dorenzo Hudson, g	31	2-7	0-0	2	2	1	2	0	1	5
Malcolm Delaney, g	40	10-15	2-2	3	3	1	3	0	1	26
Erick Green	16	0-2	2-2	0	2	1	0	0	0	2
Manny Atkins	3	0-2	0-0	2	0	0	0	0	0	0
Jarell Eddie	4	0-1	0-0	1	0	0	0	0	0	0
TEAM				1						
Totals	200	22-51	4-4	28	16	8	11	7	4	54

UVa 4 (Harris 2, Scott, Harrell)
VT 7 (Davila 3, Bell 2, Allen 2)
UVa 6 (Sene 2, Farrakhan 2, Scott, Harris)
VT 4 (Allen, Bell, Hudson, Delaney)
UVa 5 (Farrakhan 2, Sene, Harris, Zeglinski)

Officials		Hess	s, Ayers, Cahill
Technicals			None
Attendance			
Percentages:			
Virginia	FG%46.9	3FG% 33.3	FT%63.6
Virginia Tech	FG%43.1	3FG% 40.0	FT%.100.0

21

30

57

54

36

24

Virginia

Virginia Tech

GAME 9

VIRGINIA TECH 79, PENN STATE 69

DEC. 12, 2010 • 1 P.M. • BLACKSBURG, VA.

Starting in place of an injured Dorenzo Hudson, Erick Green tied his career high with 15 points as the Hokies snapped a three-game losing streak with a 79-69 non-conference victory over Penn State at Cassell Coliseum.

After a week off, the Hokies looked crisp, particularly on offense, as they shot a season-high 54.5 percent from the floor. Tech also dished out 20 assists, just one short of its season high, and finished with four players in double figures, paced by Malcolm Delaney's 18 points.

The Hokies jumped out to an 11-point lead at the break thanks to a Delaney 3-pointer at the buzzer. Penn State went on an 8-0 run to start the second half and cut the lead to 44-41 on two free throws by Talor Battle with 16:15 left in the game.

But Green – who got the start after his collision with Hudson in practice earlier this week resulted in an injured calf for Hudson – hit a 3-pointer 35 seconds later and that started a 10-0 Tech run. Delaney's 3-pointer and a **Tyrone** Garland lay-up with 10:52 left gave the Hokies a 54-41 lead, and Penn State got no closer than nine points the rest of the game.

Green connected on 6-of-11 from the floor, including 2-of-5 from beyond the 3-point arc. He tied his career high for field goals made and set a career high for field-goal attempts. He also dished out two assists and grabbed four rebounds in 27 minutes. Delaney scored 15 of his 18 points in the first half for

Tech. He made 6-of-9 from the floor for the game, including 5-of-7 from beyond the 3-point arc. He also finished with a season-high eight assists.

Jeff Allen and Terrell Bell both recorded doubledoubles for the Hokies. Allen had 11 points and 13 rebounds and he also added a career-high six assists. Bell finished with 13 points and 10 rebounds. It marked the 31st doubledouble of Allen's career and the second of Bell's. Tech also got 15 points off the bench – something

Greenberg had been searching for in previous games. Garland paced Tech's effort off the bench with a career-high nine points, hitting 3-of-4 from the floor and 3-of-4 from the free-throw line

PENN STATE (7-3, 0-0 Big Ten)

Player	MP	FG	FT	TR	PF	Α	то	Blk	Stl	TP
David Jackson, f	34	3-8	5-5	8	3	2	2	1	0	12
Andrew Jones, f	32	3-4	0-0	б	2	1	0	0	0	6
Jeff Brooks, f	24	1-4	0-0	5	4	3	3	1	0	2
Talor Battle, g	40	9-20	5-7	5	1	0	0	0	0	26
Tim Frazier, g	25	3-4	2-2	1	1	2	3	0	1	9
Taran Buie	12	2-7	0-0	0	0	0	1	0	0	5
Jermain Marshall	4	0-2	0-0	0	4	0	0	0	0	0
Cammeron Woodyard	6	0-2	0-0	0	0	0	0	0	0	0
Billy Oliver	23	3-6	2-2	4	3	2	0	0	1	9
TEAM				0						
Totals	200	24-57	14-16	29	18	10	9	2	2	69

VIRGINIA TECH (5-4, 0-1 ACC)

Player	MP	FG	FT	TR	PF	Α	то	Blk	Stl	TF
Jeff Allen, f	37	5-10	1-3	13	1	б	2	0	1	11
Terrell Bell, f	36	6-12	1-2	10	2	3	3	1	0	13
Victor Davila, f	34	3-6	1-2	4	3	0	0	2	0	7
Erick Green. g	27	6-11	1-3	4	4	2	0	0	0	15
Malcolm Delaney, g	39	6-9	1-1	1	3	8	3	0	1	18
Tyrone Garland	12	3-4	3-4	0	2	1	0	0	0	9
Manny Atkins	б	1-1	2-2	1	1	0	1	0	0	4
Jarell Eddie	9	0-2	2-2	2	1	0	1	1	0	2
TEAM				0						
Totals	200	30-55	12-19	35	17	20	10	4	2	7
3-Pointers Blocks	PS	iU 7 (Ba	ttle 3,	Jack V	son, T 4 (. PSU	Fraz Dav J 2 (.	zier, 'ila 2 Jack	Buie , Bel son,	, Oli I, Ed Broo	vei die oks
Blocks	PS	iU 7 (Ba	ttle 3, .	Jack V	son, T 4 (.PSl	Fra Dav J 2 (VT 2 SU 2	zier, rila 2 Jack 2 (All 2 (Fr	Buie , Bell son, en, E azier	, Oli I, Ed Broo Delai , Oli	ver die oks ney ver
Blocks	PS	iU 7 (Ba	ttle 3, .	Jack V N	son, T 4 (PSU P	Fra: Dav J 2 (VT 2 SU 2	zier, rila 2 Jack 2 (All 2 (Fr orse	Buie , Bell son, len, E azier y, Sp	, Oli I, Ed Broo Delar , Oli , Oli ainh	vei oks ney vei on
Blocks	PS	;U 7 (Ba	ttle 3, .	Jack V N	son, T 4 (PSl P	Fra: Dav J 2 (VT 2 SU 2	zier, rila 2 Jack 2 (All 2 (Fr orse)	Buie , Bell son, en, E azier y, Sp	, Oli I, Ed Broo Delar , Oli , Oli ainh N 9,	ver die oks ney ver one 84
Blocks	PS	5U 7 (Ba	42.1	Jack V N N	son, T 4 (PSU P	Fra: Dav J 2 (VT 2 SU 2 r, Do	zier, rila 2 Jack 2 (All 2 (Fr orse)	Buie , Bell son, en, E azier y, Sp 	, Oli l, Ed Broo Delar , Oli ainh 9,	ver die oks ney ver iou on 843
Blocks. Steals	PS	;U 7 (Ba	42.1	Jack V N N	son, T 4 (PSl P	Fra: Dav J 2 (VT 2 SU 2 r, Do	zier, rila 2 Jack 2 (All 2 (Fr orse)	Buie , Bell son, en, E azier y, Sp	, Oli l, Ed Broo Delar , Oli ainh 9,	ver die oks ney ver iou on 843
Blocks	PS	5U 7 (Ba	42.1	Jack V N N	son, T 4 (PSU P	Fra: Dav J 2 (VT 2 SU 2 r, Do	zier, rila 2 Jack 2 (All 2 (Fr orse)	Buie , Bell son, en, E azier y, Sp 	, Oli l, Ed Broo Delar , Oli ainh 9,	ver die oks ney ver iou one 842 37.5 33.2

VIRGINIA TECH 88, MISSISSIPPI STATE 57

DEC. 18, 2010 • 8 P.M. • PARADISE ISLAND, BAHAMAS

Virginia Tech jumped out to a 17-point halftime lead and never looked back in defeating Mississippi State, 88-57, in the second game of the Battle at Atlantis in the Imperial Arena at the Atlantis Resort in the Bahamas.

MSU scored the game's first two points for its only lead of the contest. Tech's lead swelled to as many as 33 points in the second half. The Bulldogs cut Tech's lead to 49-34 with 18:35 remaining in the game, but Tech pushed the lead back out to 20 points with 13:55 remaining on a lay-up by Jeff Allen and Tech's lead never again fell below 20 points.

Virginia Tech, now 6-4 on the season, placed five players in double figures in the win. Malcolm Delaney led all scorers with 19 points and Dorenzo Hudson came off the bench with 17 points. Allen recorded his second straight double-double with 12 points and 10 rebounds, while Erick Green scored 11 points and Manny Atkins came off the bench with a career-high 10 points. Renardo Sidney and Ravern Johnson scored 12 points each for the Bulldogs, now 7-3 on the season.

The Hokies outrebounded the taller Bulldogs, 39-24, including 13 offensive rebounds. Tech forced MSU into 16 turnovers and the Hokies recorded assists on 17 of their 30 made field goals.

The 31-point margin of victory is the largest of the season for Tech and the largest by any Virginia Tech basketball team since a 72-30 win over North Carolina Central last season.

All 11 Hokies that dressed saw action and nine of the 11 players scored in the game.

VIRGINIA TECH (6-4, 0-1 ACC)

Player	MP	FG	FT	TR	PF	A	то	Blk	Stl	TP
Jeff Allen, f	16	5-7	2-2	10	4	2	1	0	0	12
Terrell Bell, f	26	2-7	0-0	5	3	1	3	1	1	6
Victor Davila, f	31	3-3	1-1	4	1	0	3	0	0	7
Erick Green, g	38	4-10	1-2	3	0	6	0	0	3	11
Malcolm Delaney, g	35	5-12	6-8	5	1	4	3	0	1	19
Cadarian Raines	3	0-1	0-0	0	3	0	0	0	0	0
Dorenzo Hudson	23	5-8	6-6	2	0	1	0	0	2	17
Tyrone Garland	5	1-2	1-2	0	0	1	0	0	0	4
Manny Atkins	13	4-6	2-2	2	2	1	0	0	0	10
Jarell Eddie	8	1-2	0-0	3	1	1	0	0	1	2
Paul Debnam	2	0-2	0-0	2	0	0	0	1	0	0
TEAM				3						
Totals	200	30-60	19-23	39	15	17	10	2	8	88

MISSISSIPPI STATE (7-3, 0-0 SEC)

Player	MP	FG	FT	TR	PF	Α	то	Blk	Stl	TP
Renardo Sidney, f	25	6-11	0-2	3	5	1	4	1	1	12
Kodi Augustus, f	33	3-9	3-4	2	3	4	0	1	0	11
Ravern Johnson, g	39	4-8	1-1	5	1	1	3	0	1	12
Riley Benock, g	29	3-6	0-0	1	2	1	3	0	1	7
Brian Bryant, g	27	1-3	1-1	8	3	2	1	0	0	3
Jalen Steele	11	0-4	0-0	1	0	0	0	0	0	0
Twany Beckham	13	1-1	0-0	0	2	0	1	0	3	2
Shaun Smith	1	0-0	0-0	0	0	0	1	0	0	0
Wendell Lewis	11	3-5	0-1	2	1	1	1	1	0	6
Elgin Bailey	11	1-2	2-4	0	3	0	2	0	0	4
TEAM				2						
Totals	200	22-49	7-13	24	20	10	16	3	б	57

Officials Technicals Attendance				None
Percentages: Virginia Tech Mississippi State	FG%50.0 FG%44.9	3FG%.	.36.0	FT%82.6 FT%53.8
Virginia Tech Mississippi State	44 27	44 30	_	88 57

GAME 11

VIRGINIA TECH 76, ST. BONAVENTURE 68

DEC. 23, 2010 • 7 P.M. • ROCHESTER, N.Y.

Virginia Tech made two key defensive stops in the waning moments of the extra period to defeat St. Bonaventure, 76-68, in overtime at the Blue Cross Arena in Rochester, N.Y.

The Hokies, now 7-4 on the season and winners of three straight games, led by as many as 18 points in the first half and took a 41-28 lead into intermission. The Bonnies, now 6-4 overall, went on a 19-8 run to open the second half, cutting the Tech lead to two points with 13:25 remaining in regulation. SBU kept the score close, but were never able to grab the lead from the Hokies.

Tech took a 65-62 lead with 25 seconds remaining on a free throw by Malcolm Delaney, but Ogo Adegboye hit a three-pointer from the top of the key with 20 seconds remaining in regulation to knot the score at 65. Delaney took a final shot for the Hokies, but it fell short and the game went into overtime.

In the extra session, the Hokies jumped out to a 68-65 lead one minute into overtime on a three-pointer from the corner by Manny Atkins. SBU twice cut the lead to two points, but the Hokies made two stops in the final seconds to claim the 76-68 victory.

Delaney led the Hokies with 19 points, while Jeff Allen added 18 points and nine rebounds and Erick Green scored 15 points and tied a career-high with five steals. In his three games as a starter this season. Green has 10 assists and no turnovers. Andrew Nicholson led four Bonnies in double figures with 21 points. Delaney moved past former teammate A.D. Vassallo into fifth place in career scoring at Virginia Tech in the victory.

The Hokies played the game with just eight scholarship players, as starting senior guard Dorenzo Hudson and reserve sophomore forward Cadarian Raines both were announced on Thursday to be out for the rest of the season with foot injuries, joining the sidelined JT Thompson (ACL surgery) and Allan Chaney (viral inflammation of the heart).

VIRGINIA TECH (7-4, 0-1 ACC)

Player	MP	FG	FT	TR	PF	Α	то	Blk	Stl	TP
Erick Green, g	42	5-11	4-4	3	2	2	0	1	5	15
Malcolm Delaney, g	43	5-15	7-8	3	1	5	2	0	1	19
Jeff Allen, f	30	8-13	1-2	9	5	0	5	2	1	18
Terrell Bell, f	43	1-3	2-4	9	3	3	3	0	4	5
Victor Davila, f	35	4-7	1-2	4	3	2	2	1	0	9
Tyrone Garland	5	0-0	0-0	1	0	1	0	0	0	0
Manny Atkins	9	2-2	0-0	0	1	1	0	0	0	5
Jarell Eddie	18	2-4	0-0	2	0	1	1	0	0	5
TEAM				2						
Totals	225	27-55	15-20	33	15	15	13	4	11	76

SAINT BONAVENTURE (6-4, 0-0 A-10)

						-				
Player	MP	FG	FT	TR	PF	A	TO	Blk	Stl	TP
Ogo Adegboye, g	45	6-12	1-1	0	2	4	3	0	4	17
Michael Davenport, g	41	6-18	0-0	11	3	2	3	1	3	14
Demitrius Conger, f	45	3-6	3-4	5	3	2	1	0	0	10
Da'Quan Cook, f	36	3-7	0-2	6	4	3	3	0	0	б
Andrew Nicholson, f	41	9-19	3-4	8	1	2	3	1	1	21
Matthew Wright	б	0-2	0-0	3	1	0	0	0	0	0
Marquise Simmons	3	0-0	0-0	0	1	0	0	0	0	0
Brett Roseboro	1	0-0	0-0	0	1	0	1	0	0	0
Jake Houseknecht	7	0-1	0-0	0	0	1	0	1	0	0
TEAM				6						
Totals	225	27-65	7-11	39	16	14	14	3	8	68

3-Pointers VT 7 (Delaney 2, Green, Allen, Bell, Atkins, Eddie) Blocks. VT 4 (Allen 2, Green, Davila) ..SBU 3 (Davenport, Nicholson, Houseknecht)

Steals..... ..VT 11 (Green 5, Bell 4, Delaney, Allen) .SBU 8 (Adegboye 4, Davenport 3, Nicholson)

Officials Technicals Attendance						Vone
Percentages: Virginia Tech St. Bonaventure			3FG%35 3FG%38		FT% FT%	
Virginia Tech St. Bonaventure	41 28	24 37	11 3	_		76 68

GAME 12

VIRGINIA TECH 64, USC UPSTATE 53

DEC. 30, 2010 • 2 P.M. • BLACKSBURG, VA.

Jeff Allen posted his third double-double in four games with 16 points and 15 rebounds and Malcolm Delaney added 17 points and five assists to lead Virginia Tech to its fourth straight

victory, a 64-53 decision over USC Upstate. Trailing by seven with 5:30 left in the first half, the Hokies turned up their defensive pressure, forcing the Spartans into just 2-of-9 shooting from the floor, including 0-for-4 from three, and six turnovers. To that point, USC Upstate had hit 10-of-19 shots, 5-of-8 from three, and committed just three turnovers.

That defensive charge helped the Hokies close out the first on a 13-2 run to go into the locker rooms with a 34-29 advantage. Within five minutes of the second, they pushed their lead into double figures when Allen scored on a lay-up with 15:34 left in the contest.

The Spartans threatened, clawing back to within five, four minutes later, after scoring six straight, but the Hokies responded with a 10-2 run sparked by a Delaney driving lay-up and capped by a **Victor Davila** dunk off a rebound. Davila ended with six points and five boards, while Delaney scored nine after the break. Virginia Tech (8-4) jumped out to a quick 7-0 lead, hitting

its first three shots, but the Spartans responded with 10 straight in a three-minute spurt capped by Chandler Hash's first three of the afternoon

Trailing 12-9, the Tech bench sparked a 5-0 run to give the team a two-point lead as **Manny Atkins** scored on a lay-up and **Tyrone Garland** knocked down a three with 10:38 left in the first. USC Upstate (2-10) went back on top with another Hash

bac opside (2-10) went back on top with another rash three that began an 11-2 Spartan run to give them their largest lead of the afternoon at seven. The Spartans, who average 7.5 three-point baskets made per game, hit three in the span and had five to that point. They finished with just eight. The Hokies then went on their game-changing run, which included eight straight points, four off dunks from **Terrell Bell**

and Allen and Green scored the last four capping it off with a steal and dunk.

Green finished with 12 points, his fourth straight game in double figures, and added three assists and three steals. Coincidentally, since Green earned the starting role, the Hokies are 4-0. Tech scored nine total points in the last five minutes

off turnovers and held a 16-0 edge in the first half and a 24-3 advantage in the game. They turned the ball over a season-low nine times

For Allen, over the last six games, he has three double-doubles and missed in three games by one rebound. He is averaging 13.8 points and 10.8 rebounds over that stretch and has five double-doubles this season. His 15 rebounds in this contest were a season-high and the most since the 14 in the home opener against Campbell.

USC UPSTATE (2-10, 1-1 A-Sun)

MP	FG	FT	TR	PF	Α	то	Blk	Stl	TP
23	3-8	0-0	1	3	4	1	0	1	9
26	2-6	0-1	2	1	0	3	0	0	4
21	1-5	0-0	б	3	1	0	0	1	2
21	3-3	0-0	0	1	1	1	0	0	6
30	5-12	1-3	б	4	2	4	1	2	12
14	2-5	2-2	3	4	1	1	0	0	7
17	2-4	0-0	2	1	0	2	0	0	6
10	1-1	0-0	2	0	2	2	0	0	2
19	1-4	0-0	2	1	1	2	1	0	2
19	1-1	0-4	3	1	0	2	1	0	3
			3						
200	21-49	3-10	30	19	12	18	3	4	53
	23 26 21 30 14 17 10 19 19	23 3-8 26 2-6 21 1-5 21 3-3 30 5-12 14 2-5 17 2-4 10 1-1 19 1-4 19 1-1	23 3-8 0-0 26 2-6 0-1 21 1-5 0-0 23 3-3 0-0 30 5-12 1-3 14 2-5 2-2 17 2-4 0-0 19 1-4 0-0 19 1-1 0-4	$\begin{array}{cccccccccccccccccccccccccccccccccccc$	$\begin{array}{cccccccccccccccccccccccccccccccccccc$	$\begin{array}{cccccccccccccccccccccccccccccccccccc$	$\begin{array}{cccccccccccccccccccccccccccccccccccc$	$ \begin{array}{cccccccccccccccccccccccccccccccccccc$	$ \begin{array}{cccccccccccccccccccccccccccccccccccc$

VIRGINIA TECH (8-4, 0-1 ACC)

	_	• \•	., .							
Player	MP	FG	FT	TR	PF	Α	то	Blk	Stl	TP
Erick Green, g	33	5-11	2-3	3	2	3	0	0	3	12
Malcolm Delaney, g	39	6-13	4-6	1	3	5	1	1	2	17
Jeff Allen, f	37	5-10	6-6	15	0	0	2	1	1	16
Terrell Bell, f	30	3-7	0-0	2	1	2	1	0	1	6
Victor Davila, f	33	3-4	0-4	5	2	2	1	1	0	6
Tyrone Garland	7	1-2	0-0	0	0	0	0	0	0	3
Manny Atkins	13	1-4	2-2	3	2	1	4	0	0	4
Jarell Eddie	7	0-1	0-0	1	2	1	0	1	0	0
Paul Debnam	1	0-1	0-0	0	0	0	0	0	0	0
TEAM				2						
Totals	200	24-53	14-21	32	12	14	9	4	7	64

3-Pointers	VT 2 (Delaney, Garland)
	USCU 8 (Chavis 3, Hash 2, Craig, Porchea, Olumuyiwa)
Blocks	VT 4 (Delaney, Allen, Davila, Eddie)
	USCU 3 (Craig, Rogers, Olumuyiwa)
Steals	VT 7 (Green 3, Delaney 2, Allen, Bell)

Officials			Luckie, D	awkins, Kelly
Technicals				None
Attendance				9,847
Percentages: USC Upstate Virginia Tech	FG%42.9 FG%45.3	3FG% 3FG%		FT%30.0 FT%66.7
USC Upstate Virginia Tech	29 34	24 30	_	53 64

VIRGINIA TECH 99, MT. SAINT MARY'S 34

JAN. 2, 2011 • 2 P.M. • BLACKSBURG, VA.

Five Hokies scored in double figures led by **Erick Green's** game-high 17 points to help Virginia Tech dismantle visiting Mount St. Mary's, 99-34, to earn their 499th all-time victory in Cassell Coliseum. The Hokies shot a school-record 69.2 percent from

The Hokies shot a school-record 69.2 percent from the floor as all 10 players that saw the court for Tech scored. They also registered their second-greatest margin of victory and greatest margin at Cassell, while holding the Mountaineers to just 17 percent shooting, the lowest ever for a Tech opponent.

wer for a Tech opponent. Helping the Hokies to their fifth straight win was Jeff Allen, who notched his sixth double-double of the season, fourth in the last five games, with 14 points and 12 rebounds, while also adding four steals, three assists, and two blocks to his totals. Other significant Hokie numbers from the day

Other significant Hokie numbers from the day include Green's career-high 17 points, his fifth straight game scoring at least 10, **Malcolm Delaney's** 12 points, five assists, and two steals, **Tyrone Garland's** seasonhigh 16 points, **Manny Atkins'** career-high 12 points and five steals, and **Terrell Bell's** career-high five blocks. In the first half alone, the Hokies started with a 7-0

In the first half alone, the Hokies started with a 7-0 run, scored the last 13 points before the break, and used three separate 9-0 spurts to race out to a 39-point lead heading into the locker rooms.

Recapping the five runs by Tech – Delaney scored five of the team's seven points in run number one; Garland capped the second with a pair of lay-ups; the third run was started and ended with a pair of made free throws by Allen; and Green scored five in run four and six in the final one to give the team a 50-11 lead.

Tech missed just nine of its 28 shots, for a 67.9% shooting in the first opposed to the Mountaineers' 4-for-24 (16.7%) shooting. The Hokies also forced 13 turnovers resulting in 22 points and 11 on fast breaks.

It was more of the same in the second half, as Tech missed just seven shots, forced 12 turnovers and scored 17 points off them including 15 fast-break points. Every available Hokie saw action including **Andrew Griffin**, who entered with 8:27 left in the contest, the first minutes of his career, and scored a basket, blocked a shot, and grabbed a rebound.

MT. SAIN T MARY'S (3-12, 1-1 NEC)

Player	MP	FG	FT	TR	PF	Α	то	Blk	Stl	TP
David Golladay, g	20	2-5	1-2	2	2	0	3	0	1	5
Lamar Trice, g	31	5-15	1-2	0	4	0	2	0	2	16
Shawn Atupem, f	22	1-7	2-2	б	0	1	1	0	0	4
Raven Barber, f	13	0-2	2-4	0	3	0	4	1	0	2
Danny Thompson, f	21	0-7	1-2	4	1	0	3	1	2	1
Jean Cajou	13	0-5	0-1	2	2	1	1	0	0	0
Evan Cleveland	22	0-4	0-1	3	3	0	2	1	0	0
Josh Castellanos	23	0-0	0-1	0	2	1	4	0	0	0
Dan Kenny	1	0-0	0-0	0	0	0	0	0	0	0
Oliver Brown	2	0-0	0-0	1	0	0	0	0	0	0
Julian Norfleet	5	0-0	0-0	0	0	1	2	0	0	0
Jacolby Wells	15	0-5	0-0	8	0	0	1	0	0	0
Tayvon Jackson	12	1-3	4-6	2	4	0	2	0	0	6
TEAM				4						
Totals	200	9-53	11-21	32	21	4	25	3	5	34
Julian Norfleet Jacolby Wells Tayvon Jackson TEAM	5 15 12	0-0 0-5 1-3	0-0 0-0 4-6	0 8 2 4	0 0 4	1 0 0	2 1 2	0 0 0	0 0 0	0

VIRGINIA TECH (9-4, 0-1 ACC)

Player	MP	FG	FT	TR	PF	Α	то	Blk	Stl	TP
Erick Green, g	23	6-7	4-6	1	2	4	2	0	2	17
Malcolm Delaney, g	23	5-7	0-0	2	1	5	2	0	2	12
Jeff Allen, f	24	4-7	6-8	12	3	3	2	2	4	14
Terrell Bell, f	28	2-3	1-3	5	0	3	1	4	0	5
Victor Davila, f	22	3-4	0-0	4	4	1	1	2	0	6
Andrew Griffin	8	1-4	0-0	1	2	0	0	1	0	2
Tyrone Garland	22	7-9	1-3	1	1	2	2	0	1	16
Manny Atkins	22	4-4	3-3	4	1	1	1	0	5	12
Jarell Eddie	15	1-2	6-6	4	5	0	2	0	1	8
Paul Debnam	13	3-5	0-4	4	1	2	0	0	0	7
TEAM				2						
Totals	200	36-52	21-33	40	20	21	13	9	15	99
3-PointersVT	6 (D	elaney	2, Gree	en, G	arla	nd,				
								M 5	•	
Blocks		۱	/T 9 (Be	ell 4,	Alle	n 2,	Dav	rila 2	, Grit	fin)

......MSM 3 (Barber, Thompson, Cleveland) Steals......VT 15 (Atkins 5, Allen 4, Green 2, Delaney 2, Garland, Eddie)MSM 5 (Trice 2, Thompson 2, Golladay)

Officials Technicals Attendance				None
Percentages: The Mount Virginia Tech	FG%17.0 FG%69.2			FT%52.4 FT%63.6
The Mount Virginia Tech	11 50	23 49	_	34 99

GAME 14

VIRGINIA TECH 71, FLORIDA STATE 59

JAN. 8, 2011 • 3 P.M. • BLACKSBURG, VA.

Jeff Allen scored 18 of his season-high 24 points in the second half to lift Virginia Tech past Florida State 71-59 in an ACC game played at Cassell Coliseum.

With the victory, the Hokies extended their winning streak to six straight games. They moved to 10-4 overall, 1-1 in the ACC. They also snapped a three-game losing streak to the Seminoles.

The Hokies broke open a close contest in the first half with a 12-0 run to end the half and took a 29-19 lead at halftime. They never trailed again. Florida State went scoreless in the final 6:43, turning the ball over six times and missing six shots on its final 11 possessions of the half.

In the second half, the Seminoles cut Virginia Tech's lead to 46-42 with 7:32 remaining on a 3-pointer by Luke Loucks, but the Hokies scored the next eight points. The Seminoles got no closer than eight points the rest of the game.

Tech, which is now down to eight scholarship players because of injuries, played exclusively a 2-3 zone against the bigger, more athletic Seminoles and held Florida State to just 35.5 percent shooting from the floor (22 of 62). The Hokies also forced 19 FSU turnovers.

Head Coach Seth Greenberg, who usually has his teams play man-to-man defense, said it marked the first time as a coach that he had played 40 minutes of zone.

Allen, who also had 11 rebounds for his seventh double-double of the season, connected on 7-of-12 from the floor and 10-of-12 from the free-throw line. The scoring outburst marked his best game since a 25-point performance in the Hokies' double-overtime loss to Maryland last February.

Tech also made the most of its free-throw opportunities. The Hokies, who were shooting 67.8 percent from the free-throw line coming into the game, made 34 of 37. **Malcolm Delaney** and **Erick Green** combined to make all 15 of their attempts.

The Hokies got 13 points from Delaney and 12 from Green, while Chris Singleton paced Florida State with 22 points.

FLORIDA STATE (11-5, 1-1 ACC)

Player	MP	FG	FT	TR	PF	Α	то	Blk	Stl	TP
Bernard James, f	17	2-3	4-6	4	2	0	0	1	0	8
Chris Singleton, f	32	9-14	2-4	8	4	1	3	1	2	22
Deividas Dulkys, g	40	3-12	0-0	5	3	1	3	0	3	8
Michael Snaer, g	26	4-13	1-2	0	4	4	3	0	0	11
Derwin Kitchen, g	31	0-5	0-0	10	1	3	2	0	2	0
Pierre Jordan	4	0-1	0-0	0	1	0	2	0	0	0
Luke Loucks	19	1-3	0-0	2	5	4	2	0	0	3
Okaro White	8	0-3	0-0	1	5	0	1	1	0	0
Terrance Shannon	17	2-7	1-2	6	2	0	2	0	1	5
Jon Kreft	6	1-1	0-0	1	3	0	1	1	0	2
TEAM				2						
Totals	200	22-62	8-14	39	30	13	19	4	8	59

VIRGINIA TECH (10-4, 1-1 ACC)

Player	MP	FG	FT	TR	PF	Α	то	Blk	Stl	TP
Jeff Allen, f	32	7-12	10-12	11	2	0	5	1	1	24
Terrell Bell, f	37	2-4	0-0	4	4	2	3	1	1	4
Victor Davila, f	34	2-4	5-6	2	3	0	1	0	1	9
Erick Green, g	33	2-9	8-8	3	1	3	4	1	4	12
Malcolm Delaney, g	39	3-10	7-7	5	3	3	0	0	3	13
Tyrone Garland	8	2-4	0-0	0	0	1	0	0	0	5
Manny Atkins	14	0-2	4-4	3	2	0	0	0	0	4
Jarell Eddie	3	0-0	0-0	0	1	0	0	0	0	0
TEAM				2						
Tatala	200	10 45	24.27	20	10	0	10	2	10	71

Totals 200 18-45 34-37 30 16 9 13 3 10 71

3-Pointers......VT 1 (Garland)FSU 7 (Singleton 2, Dulkys 2, Snaer 2, Loucks) Blocks......VT 3 (Allen, Bell, Green)FSU 4 (James, Singleton, White, Kreft) Steals......FSU 4 (Dalaney 3, Allen, Bell, Davila)FSU 8 (Dulkys 3, Singleton 2, Kitchen 2, Shannon)

Officials Technicals Attendance				None
Percentages: Florida State Virginia Tech	FG%35.5 FG%40.0			FT%57.1 FT%91.9
Florida State Virginia Tech	19 29	40 42	_	59 71

GAME 15

NORTH CAROLINA 64, VIRGINIA TECH 61

JAN. 13, 2011 • 9 P.M. • CHAPEL HILL, N.C.

Virginia Tech's **Malcolm Delaney** made nearly every 3-pointer he took against the North Carolina Tar Heels, but his attempt in the waning moments was just off the mark, and the Tar Heels rallied past the Hokies, 64-61, in an ACC game at the Dean E. Smith Center.

The loss snapped Tech's six-game winning streak and moved the Hokies to 10-5 overall on the season, 1-2 in the ACC. North Carolina is now 12-4, 2-0.

The Hokies trailed 62-58 after UNC's Tyler Zeller connected with 1:01 remaining, but Delaney buried a 3 with 47 seconds left to cut the lead to one, 62-61. Zeller then missed a shot inside for the Tar Heels, giving the Hokies a final chance.

Without any timeouts, Delaney took a 3-pointer with seven seconds left that looked good once it left his hand. But the shot bounced off the rim and the Tar Heels rebounded. Tech then fouled Kendall Marshall with 2.8 seconds to go, and Marshall made both free throws to extend the lead to 64-61. Tech's **Erick Green** tried to throw a halfcourt pass after Marshall's second free throw, but Dexter Strickland stole it to end the game.

Delaney paced the Hokies with 28 points, hitting 8-of-18 from the floor, including 7-of-12 from beyond the 3-point arc. He also finished with five assists and four steals.

Tech controlled much of the game, jumping out to a 12-2 lead and expanding that lead to as many as 16 points in the first half. The Hokies led by 10 with 17:12 remaining in the game, but with players like Green, **Jeff Allen** and **Manny Atkins** suffering from cramps and missing portions of the second half – and the Hokies already down to eight scholarship players – the Tar Heels went on a 14-3 run to claim a 43-42 lead on John Henson's basket with 9:36 remaining.

Henson scored 12 of his 17 points to pace the Tar Heels in the second half, who shot 41.3 percent for the game and out-rebounded Tech 46-33. The Hokies shot 39.6 percent from the floor, but made 11 3-pointers – a season high.

Green was the only other player in double figures for the Hokies, finishing with 10. Zeller added 16 and nine rebounds for the Tar Heels, while Harrison Barnes ended up with 12.

VIRGINIA TECH (10-5, 1-2 ACC)

	_		-,				-,			
Player	MP	FG	FT	TR	PF	Α	то	Blk	Stl	TP
Erick Green, g	26	4-10	1-2	4	2	2	2	0	3	10
Malcolm Delaney, g	39	8-18	5-7	2	4	5	4	0	4	28
Jeff Allen, f	25	2-7	0-2	7	4	0	3	1	3	4
Terrell Bell, f	28	1-2	0-0	6	5	0	3	1	1	2
Victor Davila, f	39	1-4	0-2	7	2	2	2	1	1	2
Tyrone Garland	8	0-3	0-0	1	1	0	3	0	0	0
Manny Atkins	23	3-4	0-0	2	1	0	1	0	1	9
Jarell Eddie	12	2-5	2-2	1	2	0	0	0	0	6
TEAM				3						
Totals	200	21-53	8-15	33	21	9	18	3	13	61

NORTH CAROLINA (12-4, 2-0 ACC)

NONTILCAN			12	т,	~	0		~ ,		
Player	MP	FG	FT	TR	PF	Α	то	Blk	Stl	TP
Dexter Strickland, g	27	0-4	0-2	2	2	0	2	0	1	0
Larry Drew II, g	16	1-3	0-0	2	4	3	1	0	0	3
John Henson, f	29	8-10	1-4	8	1	2	4	4	0	17
Harrison Barnes, f	29	5-11	0-1	5	1	1	6	0	0	12
Tyler Zeller, f	29	7-12	2-4	9	2	0	2	1	0	16
Leslie McDonald	14	1-6	0-0	2	2	0	0	0	0	3
Kendall Marshall	24	3-4	2-2	2	0	9	0	0	3	9
Justin Watts	13	0-3	1-2	б	1	2	1	0	0	1
Justin Knox	9	0-2	1-2	2	4	0	0	1	2	1
Reggie Bullock	10	1-8	0-0	1	0	0	1	0	0	2
TEAM				7						
Totals	200	26-63	7-17	46	17	17	17	б	б	64
Blocks	Delane	y 4, Gre	UN en 3,	C 6 Alle	VT 3 (Hei en 3,	8 (All nson Bell	en, E 4, Z , Dav	Bell, eller vila,	Dav ; Kn Atk	rila) ox) ins)
Officials Technicals Attendance									No	one
Percentages: Virginia Tech	FC	5%39	6		04	47.8		FT%	5	2 2
North Carolina		1%39 5%41				47.0 23.8		FT%		
				. 0	/ • • • • •	20.0		/0		•••
Virginia Tech		31		30		_			61	
North Carolina		24		40		_			64	ŀ

VIRGINIA TECH 94, WAKE FOREST 65

JAN. 15, 2011 • 8 P.M. • BLACKSBURG, VA.

The Virginia Tech Hokies used two big first-half runs and shot a season-high 58.6 percent from the floor to roll past Wake Forest 94-65 in an ACC game played Saturday night at Cassell Coliseum, handing the Demon Deacons their worst loss of the season.

The win marked the seventh in the past eight games for the Hokies, who moved to 11-5 overall on the season, 2-2 in the ACC. Wake Forest, which lost to Tech for the fourth straight time, fell to 7-11, 0-3. The Demon Deacons have lost seven of their past eight.

Wake Forest led 9-6 in the early going, but the Hokies used a 14-2 run – with six players scoring baskets – to take a lead they never would relinquish. Jarell Eddie's 3-pointer with 10:04 remaining in the first half ended the run and gave Tech a 20-11 lead.

Wake Forest's C.J. Harris scored with 8:09 left in the first to make the score 24-16, but the Hokies embarked on another big run, scoring the next 11 straight points. Manny Atkins' 3-pointer with 4:57 remaining in the half expanded Tech's lead to 35-16 and the Hokies never looked back.

Tech made seven 3-pointers in the first half and shot 53.1 percent from the floor. For the game, the Hokies hit eight 3-pointers.

Six players scored in double figures for the Hokies, but the story was the production they got from their bench, which chipped in 39 points. Atkins led Tech with a careerhigh 16 points, while Eddie scored a career-high 12 points. Victor Davila scored 14 points, while Terrell Bell finished with 12 Jeff Allen and Erick Green each scored 10

Malcolm Delaney, who came into the game averaging 19.3 points per game, scored just nine, but dished out nine assists - one short of his career high.

Gary Clark paced the Demon Deacons with 16 points. Wake Forest shot just 40 percent from the floor.

WAKE FOREST (7-11, 0-3 ACC)

Player	MP	FG	FT	TR	PF	Α	то	Blk	Stl	TP
Nikita Mescheriakov, f	12	0-4	0-0	0	2	0	3	0	0	0
Travis McKie, f	31	5-12	5-6	4	2	0	2	2	1	15
Carson Desrosiers, c	30	1-1	0-0	2	2	2	1	1	0	2
Gary Clark, g	24	4-6	5-5	3	3	0	1	1	1	16
C.J. Harris, g	35	3-7	8-10	3	3	3	4	0	2	15
J.T. Terrell	27	5-12	0-0	2	4	3	2	0	0	13
Ari Stewart	24	2-6	0-0	2	2	0	3	0	0	4
Melvin Tabb	13	0-2	0-0	3	0	0	0	0	0	0
Ty Walker	4	0-0	0-0	0	1	0	0	0	0	0
TEAM				4						
Totals	200	20-50	18-21	23	19	8	16	4	4	65

200 20-50 18-21 23 19 8 16 4 4 65

VIRGINIA TI	ECH	I (1 1	-5,	2-2	2 A		C)			
Player	MP	FG	FT	TR	PF	Α	то	Blk	Stl	TP
Jeff Allen, f	27	4-8	2-3	4	2	1	1	3	2	10
Terrell Bell, f	23	5-7	0-0	3	1	3	0	1	2	12
Victor Davila, f	32	6-8	2-2	5	2	2	4	1	0	14
Erick Green, g	24	3-5	4-4	3	3	5	0	0	1	10
Malcolm Delaney, g	34	3-9	2-2	2	3	9	1	0	0	9
Andrew Griffin	2	0-0	0-0	1	0	0	0	0	0	0
Tyrone Garland	14	2-6	0-0	1	2	0	3	0	1	5
Prince Parker	2	1-1	0-0	0	0	0	0	0	0	2
Manny Atkins	17	5-7	4-4	2	1	0	1	0	0	16
Jarell Eddie	21	3-4	4-6	5	3	2	0	0	1	12
Paul Debnam	4	2-3	0-0	1	1	1	0	0	1	4
TEAM				3						
Totals	200	34-58	18-21	30	18	23	10	5	8	94
BlocksVT 8 (Alle	en 2,	Bell 2,	WF 4 (Green	. VT Mcł , Ga /F 4	5 (A (ie 2 rlan (Ha	Aller 2, De d, E rris	n 3, l esro ddie 2, M	Bell, siers e, De cKie	Dav , Cla bna , Cla	rila) ark) am) ark)
Technicals								·	No	one
Percentages:										517
Wake Forest		FG%	40.0	3FC	5%.	.33	3	FT%	68	5.7
Virginia Tech		FG%	58.6	3FC	5%	.47	.1	FT%	68	5.7
Wake Forest		24		41		_	_		65	5
Virginia Tech		44		50		-	-		94	1

GAME 17

VIRGINIA TECH 74, MARYLAND 57

JAN. 20, 2011 • 9 P.M. • COLLEGE PARK, MD.

Virginia Tech used balanced scoring, led by a career night from Erick Green, to defeat Maryland, 74-57, at Comcast Center on Thursday night. With the win, the Hokies improve to 12-5 overall and 3-2 in ACC action. Maryland falls to 11-7 overall and 1-3 in league play.

The Hokies jumped out to a 12-0 lead less than four minutes into the contest and never trailed in the game. Tech took a 40-29 lead into the intermission and built the lead to as many as 17 points before Maryland cut the score to 61-53 with 7:15 remaining. The Hokies then held the Terps to just four points in the remainder of the game to claim the 17-point victory.

Erick Green led all scorers with a career-high 24 points, fourteen coming in the first half. He also registered four steals in the win and made 12 of his 16 shots on the evening. Malcolm Delaney added 19 points and seven assists and Victor Davila chipped in 13 points on six-of-eight from the floor. Jeff Allen grabbed 10 rebounds for the Hokies, who outrebounded the taller Terps, 37-30.

Tech shot 53.6 percent from the field for the game, including 56.0 percent in the second half. The Hokies assisted on 14 of their 30 made shots and forced Maryland into 16 turnovers. Tech scored 42 of its 74 points in the paint.

Though the Hokies held Maryland's Jordan Williams to just one basket in the first half, the sophomore forward finished the night with 11 points and 11 rebounds, earning his 12th consecutive double-double which ties Len Elmore's school record set back in 1974.

The 17-point loss was the largest for the Terps in the history of Comcast Center.

VIRGINIA TECH (12-5, 3-2 ACC)

Player	MP	FG	FT	TR	PF	Α	то	Blk	Stl	TP
Jeff Allen, f	32	3-9	0-0	10	4	2	4	1	1	7
Terrell Bell, f	29	1-3	0-0	7	3	2	0	1	0	2
Erick Green, g	37	12-16	0-0	3	2	2	1	1	4	24
Victor Davila, f	37	6-8	1-4	5	2	1	4	0	0	13
Malcolm Delaney, g	39	5-11	7-8	5	2	7	3	0	2	19
Tyrone Garland	3	1-3	0-0	0	0	0	1	0	0	3
Manny Atkins	14	2-6	1-1	4	2	0	1	0	0	6
Jarell Eddie	8	0-0	0-0	0	0	0	1	0	0	0
Paul Debnam	1	0-0	0-0	0	0	0	0	0	0	0
TEAM				3						
Totals	200	30-56	9-13	37	15	14	15	3	7	74

MARYLAND (11-7, 1-3 ACC)

Player	MP	FG	FT	TR	PF	Α	TO	Blk	Stl	TP
Cliff Tucker, f	32	4-10	2-2	2	1	1	2	0	1	13
Pe'Shon Howard, g	19	0-5	0-0	2	0	2	3	0	0	0
Jordan Williams, f	36	4-9	3-5	11	1	2	0	0	2	11
Sean Mosley, g	23	2-9	2-2	5	4	0	4	0	1	6
Dino Gregory, f	29	1-5	0-0	3	3	4	2	0	0	2
Terrell Stoglin	15	1-2	0-0	0	1	0	2	0	0	3
Mychal Parker	8	0-1	2-2	1	1	0	0	0	0	2
Adrian Bowie	17	4-8	0-1	2	4	2	3	0	0	10
Haukur Palsson	7	1-2	0-0	1	0	1	0	0	0	2
James Padgett	15	3-5	2-3	1	1	0	0	1	0	8
TEAM				2						
Totals	200	20-56	11-15	30	16	12	16	1	4	57

3-Pointers Blocks Steals	UMD 6	(Tucker 3, 1 VT 3 (A (Green 4, 1	Bowie Illen, UMD Delan	e 2, Stoglin) Bell, Green) 1 (Padgett) bey 2, Allen)							
Technicals	Hess, Natili, Lindsay None 17,950										
Percentages: Virginia Tech Maryland Virginia Tech Maryland	FG%53.6 FG%35.7 40 29	3FG%3 3FG%3 34 28		FT%69.2 FT%73.3 74 57							

GAME 18

VIRGINIA TECH 70, LONGWOOD 52

JAN. 22, 2011 • 7 P.M. • BLACKSBURG, VA.

Malcolm Delaney scored 23 points to lift the Virginia Tech Hokies past Longwood 70-52 in a non-conference game at Cassell Coliseum on Saturday night.

The win marked the Hokies' ninth in their past 10 games and moved them to 13-5 overall on the season. Longwood fell to 7-15.

The Hokies trailed for most of the first 10 minutes, but they closed the first half with a 19-4 run, erasing a five-point deficit to take a 29-19 lead at halftime. The Lancers missed 10 of their final 11 attempts from the floor in the first half.

Longwood got as close as five in the second half, 38-33, on a basket by Aaron Mitchell with 12:37 remaining. But the Hokies outscored the Lancers 29-9 over the next eight minutes to take control, with Delaney scoring 10 in that stretch.

The game marked the second in a 48-hour span for Virginia Tech, which won at Maryland on Thursday. The Hokies returned home to face the Lancers and came out sluggish.

Delaney led Virginia Tech, connecting on just 6-of-14 from the floor, but hitting 10-of-12 from the free-throw line. He needs just 42 points to eclipse the 2.000-point mark for his career.

Erick Green added 14 points and five assists for Virginia Tech, who shot 44.6 percent from the floor (25of-56). Jeff Allen scored just six points, but grabbed 10 rebounds, as the Hokies out-rebounded Longwood, 36-29.

Mitchell and Antwan Carter paced Longwood with 14 points each. The Lancers shot just 37 percent from the floor (17-of-46).

LONGWOOD (7-15)

Player	MP	FG	FT	TR	PF	Α	TO	Blk	Stl	TP	
Antwan Carter, c	37	5-13	3-5	5	3	0	2	0	1	14	
Jeremiah Bowman, g	36	2-4	2-4	7	2	2	5	0	0	б	
Martiz Washington, g	34	1-7	0-0	3	3	0	0	0	1	3	
Aaron Mitchell, g	36	5-9	4-5	4	3	3	4	0	0	14	
Durann Neill, g	32	2-6	2-4	3	2	1	0	0	2	7	
Earl Gee II	3	1-1	1-2	0	0	0	0	0	0	3	
David Robinson	13	1-3	2-2	0	4	0	0	0	0	5	
Mark Parker	4	0-3	0-0	1	0	0	0	0	0	0	
Jeylani Dublin	2	0-0	0-0	0	0	0	0	0	0	0	
Jeff Havenstein	3	0-0	0-0	1	0	0	0	1	0	0	
TEAM				5			3				
Totals	200	17-46	14-22	29	17	6	14	1	4	52	

VIRGINIA TECH (13-5, 3-2 ACC)

			, -				-,			
Player	MP	FG	FT	TR	PF	Α	то	Blk	Stl	TP
Jeff Allen, f	34	3-8	0-0	10	3	3	4	1	1	б
Terrell Bell, f	29	3-7	0-0	7	2	0	2	2	0	7
Victor Davila, f	27	3-5	1-1	4	3	2	0	0	0	7
Erick Green, g	34	5-11	4-4	4	3	5	1	1	2	14
Malcolm Delaney, g	36	6-14	10-12	5	1	4	1	0	1	23
Tyrone Garland	8	1-5	0-0	1	1	1	1	0	0	3
Prince Parker	2	0-0	0-0	0	0	0	0	0	0	0
Manny Atkins	18	3-4	0-0	1	0	0	0	1	0	8
Jarell Eddie	10	1-2	0-0	3	3	1	2	0	0	2
Paul Debnam	2	0-0	0-0	0	0	0	0	0	0	0
TEAM				1						
Totals	200	25-56	15-17	36	16	16	11	5	4	70

Blocks												
Officials Technicals			None									
Attendance			9,847									
Longwood	FG%37.0	3FG%25.0	FT%63.6									
Virginia Tech	FG%44.6	3FG%26.3	FT%88.2									
Longwood	19	33 —	52									
Virginia Tech	29 41 — 70											

GEORGIA TECH 72, VIRGINIA TECH 57

JAN. 25, 2011 • 9 P.M. • ATLANTA, GA.

Virginia Tech lost at Georgia Tech, 72-57, on Tuesday night in the Alexander Memorial Coliseum in Atlanta. The loss drops the Hokies to 13-6 overall and 3-3 in league play, while the Yellow Jackets improve to 10-9 overall and 3-3 in ACC action.

The Hokies took a 39-36 lead into the intermission. The game remained close throughout most of the second half, before Georgia Tech went on a 15-2 run over the final 5:01.

The Hokies were led by senior forward **Jeff Allen**, who recorded his eighth double-double of the season and the 36th of his career with 18 points and 11 rebounds. **Victor Davila** added 13 points for the Hokies.

Iman Shumpert recorded a triple-double for the Yellow Jackets with 22 points, 12 rebounds and 11 assists, along with seven steals. Brian Oliver came off the bench with a game-high 28 points for Georgia Tech.

VIRGINIA TECH (13-6, 3-3 ACC)

Player	MP	FG	FT	TR	PF	Α	то	Blk	Stl	TP
Terrell Bell, g	28	3-6	0-0	6	3	1	0	0	1	7
Erick Green, g	39	3-15	3-3	2	1	1	2	0	3	9
Malcolm Delaney, g	40	3-11	2-2	1	4	5	8	0	1	8
Jeff Allen, f	36	7-13	4-7	11	4	0	3	0	1	18
Victor Davila, f	37	5-9	3-4	7	2	1	5	1	0	13
Manny Atkins	19	1-2	0-0	3	2	1	0	0	0	2
Jarell Eddie	1	0-0	0-0	0	0	0	0	0	0	0
TEAM				5						
Totals	200	22-56	12-16	35	16	9	18	1	6	57

GEORGIA TECH (10-9, 3-3 ACC)

Player	MP	FG	FT	TR	PF	Α	то	Blk	Stl	TP
Iman Shumpert, g	38	7-15	7-9	12	3	11	1	0	7	22
Maurice Miller, g	16	1-3	0-1	2	2	4	1	0	2	3
Kammeon Holsey, f	19	2-4	0-0	2	2	0	2	0	0	4
Glen Rice, f	36	1-5	1-2	6	2	1	2	1	1	4
Daniel Miller, c	29	2-3	0-2	3	4	0	1	2	2	4
Mfon Udofia	17	2-5	0-0	2	2	0	3	0	0	5
Brian Oliver	31	11-18	2-2	4	1	3	0	0	0	28
Jason Morris	13	1-7	0-0	1	1	0	0	0	0	2
Nate Hicks	1	0-0	0-0	0	1	0	1	0	0	0
TEAM				2			1			
Totals	200	27-60	10-16	34	18	19	12	3	12	72

3-Pointers	liver 4, Shum VT 6 (G	pert, M. G reen 3,	Miller, F T 3 (D. M Bell, De	Rice, Udofia) /T 1 (Davila) Miler 2, Rice) laney, Allen)
Officials Technicals Attendance			GT 1	.VT 1 (Allen) (Shumpert)
Percentages: Virginia Tech Georgia Tech	FG%39.3 FG%45.0		9.1 33.3	
Virginia Tech Georgia Tech	39 36	18 36		57 72

GAME 20

VIRGINIA TECH 72, MIAMI 68

JAN. 30, 2011 • 5:30 P.M. • BLACKSBURG, VA.

Erick Green scored five of his 15 points in the final 2:32 and **Malcolm Delaney** hit a clutch 3-pointer in the final two minutes, as the Hokies held on to beat Miami, 72-68.

Tech led the entire second half, but couldn't put the 'Canes away until the waning moments. Garrius Adams' 3-pointer with 2:53 got Miami to within a point, 62-61, but Green answered for Tech. His 3-point play with 2:32 to go built the lead to 65-61.

Durand Scott's basket with 2:21 remaining cut the lead to 65-63. But Tech again had an answer, as Delaney nailed a 3-pointer from the top of the key with 1:58 left that pushed Tech's lead to 68-63. That turned out to be Delaney's only basket in the second half.

Scott's two free throws with 1:47 left trimmed Tech's lead to 68-65. But Green hit two free throws with 1:37 left to push the margin back to five.

Adams' 3-pointer with 1:26 left shaved the lead to two, and Miami actually had a chance to tie or take the lead after Delaney missed a jumper on the Hokies' next possession. But the 'Canes' Adrian Thomas missed two 3-pointers with less than 50 seconds remaining, and Green grabbed the rebound for Tech after the second one.

A Delaney free throw pushed the Hokies' lead to 71-68 with 16 seconds left. Miami tried to tie it, as Adams launched a 3-pointer that came up just short with three seconds to go, and Tech's **Terrell Bell** grabbed the rebound. He made 1 of 2 free throws with under a second left to account for the final margin.

Jeff Allen enabled Tech to keep the lead throughout the second half, scoring 10 of his team-high 18 points in the final 20 minutes. Allen, who made 7-of-12 from the floor, finished with 11 rebounds, notching his ninth doubledouble of the season and the 37th of his career.

Allen needs just two points to reach the 1,500-point plateau for his career.

Green hit 5-of-12 from the floor and all four of his freethrow attempts to finish with 15 points. He also dished out six assists. Delaney scored 14 points and dished out four assists.

Scott paced the 'Canes with a game-high 21 points, hitting 7-of-13 from the floor. Malcolm Grant added 14 points and Adams chipped in with 11. Both Grant and Adams hit three 3-pointers apiece.

MIAMI (12-9, 1-6 ACC)

Player	MP	FG	FT	TR	PF	Α	то	Blk	Stl	TP
Julian Gamble, f	19	2-2	0-0	5	4	0	2	1	0	4
Reggie Johnson, c	29	2-5	2-6	10	2	2	1	2	0	6
Durand Scott, g	36	7-13	7-9	4	3	5	0	0	1	21
Malcolm Grant, g	35	4-8	3-4	1	3	3	1	0	0	14
Garrius Adams, g	29	4-9	0-0	2	4	1	2	0	1	11
Raphael Akpejiori	1	0-0	0-0	0	2	0	0	0	0	0
Rion Brown	21	3-7	0-0	3	2	0	1	0	0	7
Adrian Thomas	29	2-8	0-0	3	3	1	2	0	0	5
Erik Swoope	1	0-0	0-0	0	0	0	1	0	0	0
TEAM				2						
Totals	200	24-52	12-19	30	23	12	10	3	2	68

VIRGINIA TECH (14-6, 4-3 ACC)

Player	MP	FG	FT	TR	PF	Α	то	Blk	Stl	TP
Jeff Allen, f	39	7-12	4-6	11	2	1	2	1	0	18
Terrell Bell, f	31	1-4	3-4	3	3	2	2	0	1	6
Victor Davila, f	38	3-3	3-9	3	2	0	1	1	0	9
Erick Green, g	32	5-12	4-4	3	4	б	1	1	0	15
Malcolm Delaney, g	40-	4-10	3-4	1	2	4	1	0	1	14
Tyrone Garland	8	2-2	0-0	0	2	0	0	0	0	6
Manny Atkins	7	1-2	0-0	0	1	0	0	0	0	3
Jarell Eddie	5	0-0	1-2	1	1	0	1	0	0	1
TEAM				3						
Totals	200	23-45	18-29	25	17	13	8	3	2	72

3-Pointers......VT 8 (Delaney 3, Garland 2, Bell, Green, Atkins)Miami 8 (Grant 3, Adams 3, Brown, Thomas) Blocks...... VT 3 (Allen, Davila, Green) Miami 3 (Johnson 2, Gamble) VT 2 (Bell, Delaney) Steals Miami 2 (Scott, Adams) Officials Kersey, Eades, Corbin Attendance.....9,847 Percentages: FG%...46.2 3FG%...29.6 FT%...63.2 Miami Virginia Tech FG%...51.1 3FG%...47.1 FT%...62.1

30

40

38

32

_

68

72

Miami

Virginia Tech

GAME 21

VIRGINIA TECH 77, NC STATE 69

FEB. 2, 2011 • 7 P.M. • RALEIGH, N.C.

Virginia Tech ended the first half of the ACC schedule with a 77-69 victory over NC State at the RBC Center in Raleigh on Wednesday night. With the victory, the Hokies improve to 15-6 overall and 5-3 in ACC action, while NC State falls to 12-10 overall and 2-6 in conference play.

The Hokies jumped out to a 34-18 lead with 3:19 remaining in the first half on a three-pointer by **Malcolm Delaney**. Tech took a 39-26 lead into intermission. The Hokies never trailed in the second half, but NC State was able to cut the lead to single digits several times after the break. State cut the Tech lead to six points with 20 seconds remaining, but Delaney hit a pair of free throws to secure the win.

Delaney reached two major milestones in the contest, as he registered his 2,000th career point and 500th career assist in the game. Teammate **Jeff Allen** recorded his 1,500th career point in the win. Delaney becomes just the fourth person in Virginia Tech history to score 2,000 points.

Delaney led al scorers with 22 points. Allen recorded his third straight double-double with 15 points and 11 rebounds. **Terrell Bell** and **Erick Green** each scored 13 points and **Victor Davila** grabbed a career-high 13 rebounds.

The victory is the fourth straight for the Hokies over the Wolfpack and second straight in the RBC Center. The Hokies dominated the boards, out rebounding the Wolfpack, 46-35, including 19 offensive rebounds for Tech. The Hokies committed a season-low six turnovers on the night and hit 19-of-25 free throw attempts.

VIRGINIA TECH (15-6, 5-3 ACC)

Player	MP	FG	FT	TR	PF	Α	то	Blk	Stl	TP
Jeff Allen, f	34	7-14	1-2	11	4	1	4	0	0	15
Terrell Bell, f	33	4-8	4-4	5	3	0	1	0	0	13
Erick Green, g	38	3-7	6-8	4	3	2	0	2	1	13
Victor Davila, f	31	2-7	2-5	13	2	1	0	1	0	6
Malcolm Delaney, g	38	7-16	6-6	2	2	4	1	0	2	22
Tyrone Garland	6	0-4	0-0	0	0	0	0	0	0	0
Manny Atkins	10	3-6	0-0	4	3	0	0	0	1	6
Jarell Eddie	10	1-4	0-0	2	0	1	0	0	0	2
TEAM				5						
Totals	200	27-66	19-25	46	17	9	6	3	4	77

NC STATE (12-10, 2-6 ACC)

NC STATE (12	NC STATE (12-10, 2-6 ACC)									
<u>Player</u>	MP	FG			PF	Α	то	Blk	Stl	TP
Richard Howell, f	16	1-4	2-2	5	1	0	0	1	0	4
Lorenzo Brown, g	31	2-11	4-7	4	2	3	1	1	0	8
Javier Gonzalez, g	25	2-6	0-0		3	4	0	0	0	4
Scott Wood, f	30	2-5	5-6	2	4	1	0	2	0	11
Tracy Smith, f	26	4-11	3-4	б	5	2	2	2	0	11
DeShawn Painter	14	2-4	0-0	5	2	1	0	0	1	4
CJ Leslie	24	7-11	4-6	б	0	0	1	2	0	18
Jordan Vandenberg	1	0-0	0-0	0	0	0	0	0	0	0
CJ Williams	30	4-8	0-1	4	0	0	2	0	0	9
Kendall Smith	3	0-0	0-0	0	0	0	0	0	0	0
TEAM				2						
Totals	200	24-60	18-26	5 35	17	11	6	8	1	69
Officials Technicals Attendance			VT 4 (Dela	ney Ay	2, vers	Gre ST s, Do T 1 (en, A 1 (P orse (Gor	Atki aint y, K nzal	ns) er) itts ez)
Percentages:										
Virginia Tech	F	G%4	0.9	3FG%	67	25.0)	FT%	7	5.0
NC State		G%4		BFG9				FT%		
ine state		o /oliir i/	0.0		02			/ .		
Virginia Tech		39	3	38		_			77	,
NC State		26	4	43		_			69)

BOSTON COLLEGE 58, VIRGINIA TECH 56

FEB. 5, 2011 • 1 P.M. • CHESTNUT HILL, MASS.

Virginia Tech lost to Boston College, 58-56, in the Conte Forum in Chestnut Hill, Mass., on Saturday afternoon, With the loss, the Hokies fall to 15-7 overall and 5-4 in ACC play, while Boston College improves to 15-8 overall and 5-4 in league action.

The Hokies trailed by as many as 10 points in the first half, but battled back to make it a three-point game at intermission. Tech was able to take the lead twice in the second half, but could not hold on. The Hokies took a 49-48 lead with 5:35 remaining on a three-pointer by Malcolm Delaney, but BC hit a number of tough shots down the stretch to claim a 58-56 lead with 56 seconds to play. Tech regained possession with 24 seconds remaining and held on for a final shot, but Erick Green's three-pointer with four seconds remaining was off the mark and BC held on for the victory.

Jeff Allen led all scorers with 25 points and set a Virginia Tech school mark for rebounds in an ACC game with 19 boards. Delaney added 19 points, 17 of which came in the second half. Joe Trapani led the Eagles with 14 points. Allen, who recorded his 11th double-double of the season and fourth consecutive double-double, had 13 points and 11 rebounds at the half. Allen also passed Allan Bristow into fourth place in career rebounding at Virginia Tech as he grabbed his 1,000th career rebound as a Hokie.

The Hokies out rebounded the Eagles, 40-32, and committed just six turnovers in the contest, but made just 34.5 percent of their shots from the field. Tech has now dropped three straight at BC.

VIRGINIA TECH (15-7, 5-4 ACC)

			/	-		_	-,			
Player	MP	FG	FT	TR	PF	Α	TO	Blk	Stl	TP
Jeff Allen, f	38	10-19	5-5	19	2	2	2	1	3	25
Victor Davila, f	20	2-5	0-1	5	3	0	0	0	0	4
Terrell Bell, g	37	2-2	3-3	2	2	2	0	0	0	7
Erick Green, g	36	0-8	1-3	2	3	2	2	0	0	1
Malcolm Delaney, g	40	6-17	4-5	4	3	0	1	0	0	19
Tyrone Garland	4	0-1	0-0	0	0	0	0	0	0	0
Manny Atkins	17	0-6	0-0	3	2	0	1	0	0	0
Jarell Eddie	8	0-0	0-0	1	1	0	0	1	0	0
TEAM				4						
Totals	200	20-58	13-17	40	16	6	б	2	3	56

ROSTON COLLEGE (15-8, 5-4 ACC)

BUSTON COLLEGE (15-8, 5-4 ACC)											
Player	MP	FG	FT	TR	PF	Α		Blk	Stl	TP	
Joe Trapani, f	37	6-13	0-0		3	1	2	2	0	14	
Josh Southern, c	25	3-6	1-2	5	2		1	1	0	7	
Reggie Jackson, g	28	4-13	1-2	3	3	4	1	0	2	10	
Biko Paris, g	36	3-7	0-1	2	0	4	0	0	0	8	
Danny Rubin, g	17	1-3	0-0	0			1	0	0	3	
Gabe Moton	20	2-3	2-2	2			1	0	0	6	
Corey Raji	21	2-6	0-0	8	4	0	1	1	0	4	
Dallas Elmore	11	1-1	0-0	1	1	0	1	2	0	3	
Cortney Dunn	5	1-1	1-1	0	0	0	0	0	0	3	
TEAM				2							
Totals	200	23-53	5-8	32	17	11	8	6	2	58	
3-Pointers. Blocks. Steals. Officials. Technicals. Attendance. Percentages: Virginia Tech Boston College	Trap	oani 2, I	Paris ani 2	2, Jao 2, Elm Lin 3FG9	cksc \ iore ndsa	on, F /T 2 2, 9 BO	Rub 2 (Al 5 ou . VT 2 2 (Nes	in, El len, theri 3 (A Jack tor, F	erc 	ore) die) aji) n 3) n 2) one one 328	
Virginia Tech Boston College		24 27		32 31			-		56 58		

GAME 23

VIRGINIA TECH 102, GEORGIA TECH 77 FEB. 13, 2011 • 1 P.M. • BLACKSBURG, VA.

Virginia Tech's **Malcolm Delaney** scored 22 of his season-high 33 points in the first half to lead Virginia Tech past Georgia Tech 102-77 in an ACC game played at Cassell Coliseum on Sunday afternoon.

The Hokies (16-7, 6-4 ACC) now have won 12 of their past 15 games and are alone in fourth place in the ACC. They avenged a 72-57 loss to Georgia Tech in Atlanta on Jan. 25 – a game in which Delaney scored eight points and turned the ball over eight times.

Delaney hit 9-of-14 from the floor for the game, including three 3-pointers, and he connected on 12-of14 from the free-throw line. He missed his career high in points by just four.

Behind him, Virginia Tech scored the first nine points of the game and never trailed. He hit the game's opening basket and added a 3-pointer in that run.

Georgia Tech (10-14, 3-8), which has lost five straight, cut the lead to 9-6 on a basket by Iman Shumpert, but the Hokies embarked on a 33-11 run over the next eight minutes to blow open the game. Virginia Tech hit 14 of its first 17 shots from the floor.

Delaney scored 15 of the 33 in that run, including four on free throws after Georgia Tech head coach Paul Hewitt received back-to-back technical fouls from official Roger Ayers with 7:53 remaining and was ejected.

Georgia Tech did not get closer than 13 points in the second half. The Hokies, who looked fresh after an eight-day layoff, led by as many as 30 and shot 55.2 percent from the floor (32-of-58). They established a school record for points in an ACC game.

Virginia Tech's Jeff Allen had 25 points and 14 rebounds for his fifth straight double-double and 12th of the season (and 40th of his career). Erick Green scored 15 points, while Terrell Bell had 13 for the Hokies.

Shumpert paced Georgia Tech with 27 points, including six 3-pointers. His six 3-pointers tied a career high.

GEORGIA TECH (10-14, 3-8 ACC)

Player	MP	FG	FT	TR	PF	Α	то	Blk	Stl	TP
Kammeon Hosley, f	14	0-3	1-2	1	3	0	0	0	0	1
Daniel Miller, c	23	3-3	2-2	1	2	0	3	2	0	8
Iman Shumpert, g	34	9-18	3-4	2	3	3	1	0	2	27
Maurice Miller, g	19	1-3	0-0	0	4	0	1	0	0	3
Glen Rice Jr., g	27	3-11	0-1	5	2	5	5	0	2	9
Mfon Udofia	24	3-7	6-6	0	2	0	1	0	2	13
Nick Forman	9	1-1	3-4	4	0	2	0	0	0	б
Lance Storrs	23	1-3	0-0	2	4	3	1	0	0	2
Jason Morris	12	1-3	2-2	0	3	0	0	0	0	4
Nate Hicks	15	2-4	0-0	3	2	0	1	0	0	4
TEAM				3	2		1			
Totals	200	24-56	17-21	21	27	13	14	2	6	77

200 24-56 17-21 21 27 13 14 2 6 77

VIRGINIA TECH (16-7, 6-4 ACC)

Player	MP	FG	FT	TR	PF	Α	то	Blk	Stl	TP
Jeff Allen, f	39	10-15	5-5	14	2	2	4	0	0	25
Terrell Bell, f	23	4-6	4-6	2	4	2	0	0	0	13
Victor Davila, f	32	2-4	7-11	7	2	0	1	2	0	11
Erick Green, g	33	5-9	2-3	3	3	6	2	0	1	15
Malcolm Delaney, g	34	9-14	12-14	б	2	5	5	0	3	33
Andrew Griffin	1	0-0	0-0	0	0	0	0	0	0	0
Tyrone Garland	10	1-2	0-0	1	1	1	0	0	0	3
Prince Parker	1	0-0	0-0	1	2	0	0	0	0	0
Manny Atkins	9	0-3	0-0	2	2	0	1	0	0	0
Jarell Eddie	16	0-4	0-0	2	1	0	1	1	0	0
Paul Debnam	2	1-1	0-0	0	1	0	0	0	0	2
TEAM				4						
Totals	200	32-58	30-39	42	20	16	14	3	4	102

...... VT 8 (Green 3, Delaney 3, Bell, Garland) 3-Pointers....GT 12 (Shumpert 6, Rice 3, M. Miller, Udofia, Forman) BlocksGT 2 (D. Miller 2)VT 4 (Delaney 3, Green) Steals..... GT 6 (Shumpert 2, Rice 2, Udofia 2) Officials Hess, Avers, Luckie TechnicalsGT 4 (Rice 2, Team 2 - Paul Hewitt ejection at 7:53 1st) Attendance.. Percentages: FG%...42.9 3FG%...42.9 FT%...81.0 Georgia Tech Vi

irginia Tech	FG%55.2	3FG%5	3.3	FT%76.9
eorgia Tech irginia Tech	37 53	40 49	_	77 102

G Vi

GAME 24

VIRGINIA TECH 91, MARYLAND 83 FEB. 15, 2011 • 8 P.M. • BLACKSBURG, VA.

Malcolm Delaney scored 22 points and Erick Green added 20 to help Virginia Tech rally past Maryland, 91-83, in the final five minutes in an ACC game played at Cassell Coliseum on Tuesday night.

The Hokies continued their winning ways, moving to 17-7 overall, 7-4 in the ACC. They won for the 13th time in their past 16 games, and they swept the season series from Maryland, following a 72-57 victory over the Terps on Jan. 20 with this one.

Tech trailed 76-75 after a basket by Maryland's Jordan Williams with 5:21 remaining in the game. But behind Delaney and Green, Tech went on a 9-0 run to take control of the game.

Following two Delaney free throws with 4:54 remaining and then a jumper by Delaney with 4:33 left - his only basket of the second half - Green hit a 3-pointer with 3:22 to go and the shot clock running down. That bucket gave Tech an 82-76 lead. Delaney hit two more free throw with 1:14 left that gave the Hokies an 84-76 lead, their biggest of the half.

Maryland (16-10, 5-6) stopped the run with a 3-pointer by Dino Gregory with 1:09 left. The Terps cut the lead to 87-83 with 33 seconds left on two Terrell Stoglin free throws.

But Delaney hit two free throws with 28 seconds left push the lead back to six, and after Stoglin missed a 3-pointer. Delanev added two more with 14 seconds to go to account for the final margin.

Despite hitting just 3-of-14 from the floor, Delaney canned all 14 of his free-throw attempts, and the Hokies made 9-of-10 from the free-throw line in the final five minutes. Delaney finished with five assists and no turnovers in 40 minutes

Jeff Allen added 16 points and 11 rebounds for his sixth straight double-double, while Terrell Bell also finished with 16 points - including a career-high five 3-pointers. Victor Davila chipped in 14 points.

Stoglin had a career-high 25 points and six assists for Maryland. Williams added 16 points and nine rebounds.

MARYLAND (16-10, 5-6 ACC)

	· · ·					-,				
Player	MP	FG	FT	TR	PF	Α	то	Blk	Stl	TP
Dino Gregory, f	35	3-7	5-б	3	2	1	2	3	0	12
Jordan Williams, f	28	7-14	2-2	9	4	0	3	1	0	16
Adrian Bowie, f	11	1-5	1-2	4	2	1	2	0	1	3
Sean Mosley, g	21	2-2	0-0	1	5	2	2	0	0	4
Pe'Shon Howard, g	30	4-7	1-1	3	2	4	0	0	0	10
Terrell Stoglin	28	7-12	10-10	4	1	б	3	0	2	25
Haukur Palsson	17	1-2	1-2	4	2	1	1	0	0	3
Cliff Tucker	27	4-10	1-1	2	3	1	2	0	1	10
James Padgett	3	0-0	0-0	0	0	0	0	0	0	0
TEAM				3						
Totals	200	29-59	21-24	33	21	16	15	4	4	83

VIRGINIA TECH (17-7, 7-4 ACC)

Player	MP	FG	FT	TR	PF	Α	то	Blk	Stl	TP	
Jeff Allen, f	36	7-13	2-2	11	3	3	2	1	0	16	
Terrell Bell, f	38	5-5	1-4	8	2	3	2	1	3	16	
Victor Davila, f	31	7-9	0-1	4	3	3	0	1	0	14	
Erick Green, g	35	7-15	4-7	2	4	5	1	0	0	20	
Malcolm Delaney, g	40	3-14	14-14	б	3	5	0	0	3	22	
Tyrone Garland	5	0-3	2-2	0	1	0	0	0	2	2	
Manny Atkins	8	0-3	0-0	1	1	0	0	0	0	0	
Jarell Eddie	7	0-2	1-2	1	1	0	3	1	0	1	
TEAM				2			1				
Totals	200	29-64	24-32	35	18	19	9	4	8	91	
UMD 4 (Gregory, Howard, Stoglin, Tucker) BlocksVT 4 (Allen, Bell, Davila, Eddie) UMD 4 (Gregory 3, Williams) StealsVT 8 (Bell 3, Delaney 3, Garland 2) UMD 4 (Stoglin 2, Bowie, Tucker) Officials											
Percentages:											
Maryland		FG%	.49.2	3FC	5%	.28	6	FT9	68	7.5	
Virginia Tech		FG%	.45.3	3FC	5%	.39	1	FT9	67	5.0	
Maryland		44		39		_	_		83	3	
Virginia Tech		41		50		_	_		9'	1	
-											

VIRGINIA 61, VIRGINIA TECH 54

FEB. 19, 2011 • 1 P.M. • CHARLOTTESVILLE, VA.

Malcolm Delaney scored 22 points for Virginia Tech, but in-state rival Virginia drained 11 3-pointers to knock off the Hokies, 61-54, in an ACC game played Saturday afternoon at John Paul Jones Arena.

With the loss, Tech fell to 17-8 overall, 7-5 in the ACC. Virginia, which had lost three straight and five of six, moved to 13-13, 4-8 in the league. The Cavaliers swept the season series from Tech.

The Hokies trailed by as many as 15 points in the second half, but a 13-1 run got them back in the game. Back-to-back 3-pointers by Delaney, the second coming with 7:45 left in the game, pulled Tech to within three, 45 42. But Mustapha Farrakhan hit a 3-pointer just 23 seconds later to give UVa a 48-42 lead and stop the bleeding.

The Hokies got no closer than four the rest of the game. Delaney hit back-to-back 3-pointers in the final 30 seconds, with the second coming with 18.5 seconds remaining, to make the score 56-52.

But UVa's Joe Harris hit two free throws with 17.5 seconds left, and then Farrakhan hit 3-of-4 from the line in the final 11 seconds to preserve the win for the Cavaliers.

Delaney connected on just 8-of-22 from the floor - as a team. Tech shot just 40.4 percent – but he hit six 3-pointers. Erick Green added 12 points, and Jeff Allen continued his double-double streak for the Hokies. A stick-back with 4.2 seconds to go gave him 11 points and 15 rebounds. That marked his seventh consecutive double-double and 13th of the season.

Farrakhan led Virginia with 16 points, while Harris finished with 15 and Sammy Zeglinski had 10.

VIRGINIA TECH (17 - 8, 7-5 ACC)

Player	MP	FG	FT	TR	PF	Α	то	Blk	Stl	TP
Jeff Allen, f	40-	5-9	1-1	15	4	0	2	0	4	11
Terrell Bell, f	36	0-2	2-2	2	1	2	3	0	1	2
Victor Davila, f	39	3-5	1-2	7	1	0	4	4	0	7
Erick Green, g	40-	5-11	1-1	2	5	2	2	0	2	12
Malcolm Delaney, g	40	8-22	0-1	1	4	3	1	0	2	22
Tyrone Garland	0+	0-1	0-0	0	1	0	0	0	0	0
Manny Atkins	5	0-2	0-0	0	0	0	0	0	0	0
TEAM				3						
Totals	200	21-52	5-7	30	16	7	12	4	9	54

VIDCINIA (12 12 4 0 ACC)

VIRGINIA (13-13, 4-8 ACC)											
Player	MP	FG	FT	TR		Α	то	Blk	Stl	TP	
Assane Sene, c	23	3-4	1-2	7	4	1	1	0	0	7	
Jontel Evans, g	31	3-6	0-0	1	3	5	3	0	0	7	
Mustapha Farrakhan, g	25	5-12	3-4	1	2	1	4	1	0	16	
Joe Harris, g	36	4-8	3-4	7	2	1	3	0	3	15	
Sammy Zeglinski, g	36	3-8	1-2	2	1	5	1	0	1	10	
Will Regan	3	0-0	0-0	0	0	0	1	1	0	0	
KT Harrell	18	1-4	0-0	3	1	0	0	0	0	2	
Akil Mitchell	28	2-4	0-1	7	0	0	1	1	0	4	
TEAM				4							
Totals	200	21-46	8-13	32	13	13	14	3	4	61	
UVa 11 (Harris 4, Farrakhan 3, Zeglinski 3, Evans) BlocksVT 4 (Davila 4) UVa 3 (Farrakhan, Regan, Mitchell) StealsVT 9 (Allen 4, Green 2, Delaney 2, Bell) UVa 4 (Harris 3, Zeglinski)											
Officials Technicals Attendance									No	oné	
Percentages: Virginia Tech		G%4						FT%			
Virginia	F	G%4	5.7	3FG%	64	17.8	3	FT%	6	1.5	
Virginia Tech		23		31		_	-		54		
Virginia		28		33		_	-		61		

GAME 26

VIRGINIA TECH 76, WAKE FOREST 62

FEB. 22, 2011 • 7 P.M. • WINSTON-SALEM, N.C.

Jarell Eddie scored a career-high 17 points off the bench to help the Virginia Tech Hokies rebound from a loss to rival Virginia with a 76-62 victory over Wake Forest in an ACC game at Lawrence Joel Coliseum on Tuesday night.

With the win, Tech moved to 18-8 overall, 8-5 in the ACC, and the Hokies have now won 14 of their past 18 games. Wake Forest, which lost to Tech 94-65 in Blacksburg, fell to 8-20 overall, 1-12.

Against the Demon Deacons, Tech overcame some early foul trouble, with Jeff Allen picking up his second foul at the 14:01 mark in the first half. He sat for a little over five minutes, and then Greenberg elected to bring him back in.

The move paid dividends. Once Allen returned with 8:59 left, the Hokies outscored Wake Forest 20-9 to end the first half and took a 38-25 lead at halftime.

The second half was much of the same. Tech opened a 21-point lead, 56-35, on a basket by Eddie 13:14 remaining. Eddie drained all six of his shots from the floor, including all three of his 3-pointers, easily surpassing his previous career high of 12 points - which, coincidentally, came against Wake Forest earlier this season.

Behind Eddie, the Hokies blistered the nets, shooting 60 percent from the floor and 66.7 percent from behind the 3-point arc. The shooting percentage was their second-best of the season (Mount St. Mary's) and the 3-point percentage was their best of the season

Allen and Malcolm Delaney each finished with 17 points as well, while Erick Green added 12. Allen grabbed eight rebounds, thus ending his streak of double-doubles at seven

Travis McKie led Wake Forest with 22 points and nine rebounds. Gary Clark finished with 13.

VIRGINIA TECH (18-8, 8-5 ACC)

Player	MP	FG	FT	TR	PF	Α	то	Blk	Stl	TP
Jeff Allen, f	29	7-10	3-9	8	4	2	5	0	1	17
Terrell Bell, f	32	2-2	2-2	б	1	3	3	1	1	б
Victor Davila, f	27	2-4	1-1	2	4	1	1	2	0	5
Erick Green, g	33	3-9	4-4	2	2	3	1	0	0	12
Malcolm Delaney, g	40-	6-11	2-2	5	1	3	5	0	2	17
Tyrone Garland	7	0-1	0-0	0	0	1	2	0	0	0
Prince Parker	0+	0-0	0-0	0	0	0	0	0	0	0
Manny Atkins	8	1-2	0-0	1	0	0	0	0	1	2
Jarell Eddie	24	6-6	2-4	9	0	1	0	0	1	17
TEAM				2			1			
T ()	200	27 45	1 4 22	25	10		10	2	~	76

Totals 200 27-45 14-22 35 12 14 18 3 6 76

WAKE FOREST (8-20, 1-12 ACC)

	-, -									
Player	MP	FG	FT	TR	PF	Α	то	Blk	Stl	TP
Travis McKie, f	34	9-15	4-5	9	2	1	2	1	1	22
Carson Desrosiers, c	10	0-1	1-2	0	4	0	1	1	0	1
J.T. Terrell, g	20	3-9	0-1	1	0	1	2	0	2	7
Gary Clark, g	30	5-8	2-2	1	3	2	0	0	1	13
C.J. Harris, g	36	3-6	0-0	0	1	4	0	0	1	7
Tony Chennault	17	2-7	0-0	4	4	2	1	0	0	4
Ari Stewart	18	0-5	0-0	0	0	1	1	0	0	0
Nikita Mescheriakov	19	1-3	2-2	3	4	1	2	0	2	4
Ty Walker	16	2-5	0-0	1	0	0	0	1	0	4
Brooks Godwin	0+	0-0	0-0	0	0	0	0	0	0	0
Aaron Ingle	0+	0-0	0-0	0	0	0	0	0	0	0
Ryan Keenan	0+	0-0	0-0	0	0	0	1	0	0	0
TEAM				4						
Totals	200	25-59	9-12	23	18	12	10	3	7	62

3-Pointe	sVT 8 (Delaney 3, Eddie 3, Green 2)
	WF 3 (Terrell, Clark, Harris)
Blocks	
	WF 3 (McKie, Desrosiers, Walker)
Steals	VT 6 (Delaney 2, Allen, Bell, Atkins, Eddie)
	WF 7 (Terrell 2, Mescheriakov 2, McKie, Clark, Harris)

Officials Technicals Attendance				
Percentages: Virginia Tech Wake Forest	FG%60.0 FG%42.4			FT%63.6 FT%75.0
Virginia Tech Wake Forest	38 25	38 37	_	76 62

GAME 27

VIRGINIA TECH 64, DUKE 60

FEB. 26, 2011 • 9 P.M. • BLACKSBURG, VA.

Jeff Allen scored 18 points and 15 rebounds, and Virginia Tech ended the game with a 17-7 run to stun No. 1 Duke 64-60 in an ACC game on Saturday night in front of a packed audience at Cassell Coliseum. The win marked Tech's fourth over a No. 1 team in school

history – three since joining the ACC. Tech moved to 19-8 overall, 9-5 in the ACC, and the Hokies have now won 15 of their past 19 games. Duke, which saw its seven-game winning streak snapped, fell to 26-3, 12-2.

snapped, fell to 26-3, 12-2. The day may go down as the greatest in Tech basketball history. On Saturday morning, ESPN's College GameDay came to Blacksburg for the first time and broadcast from Cassell Coliseum in front of more than 3,100 students. Then the basketball team polished off the day by rallying in the final seven minutes to beat the Blue Devils. Following the game, Tech fans stormed the floor, much as they did in the 2007 victory over then-No.1 North Carolina Carolina.

Things looked bleak for the Hokies, who scored just two baskets in an eight-minute span in the second half and found themselves trailing 53-47 after two free throws by Duke's Kyle

Singler with 7:44 remaining in the game. But Tech dominated the game the rest of the way. An Allen 3-pointer with 6:30 to go started the Hokies' game-ending run. **Terrell Bell's** 3-pointer with 4:40 remaining tied the game at 55, and his two free throws with 4:19 left gave the Hokies a 57-55 lead. Allen added another basket with 2:39 tot gove the house a 37-35 a 59-55 bulge. Singler's basket cut the Tech lead to two with 2:27 left, but

Tech answered when **Malcolm Delaney** connected on arguably the biggest basket of the game. Without a 3-pointer to this point, he buried a 3 from the right wing with 2:01 remaining to push Tech's lead back to five, 62-57.

Tech's lead back to five, 62-57. The Blue Devils then cut the lead to three, 62-59, on a steal and dunk by Mason Plumlee, and sliced it to two on a free throw by Plumlee with 23.2 seconds left. Duke then fouled Allen with 21.8 seconds remaining, and Allen made the second of two free throws to give Tech a 63-60 lead. Duke called a timeout with 12.7 seconds left, but the Blue Devils couldn't get a shot off against Tech's defense. Seth Curry ended up turning the ball over, and Duke fouled Allen again with 1.6 ticks to go. Allen made one free throw to account for the final marcin.

margin.

margin. The game turned into a nightmare for Curry, whose parents are Tech graduates and whose father, Dell, is arguably the best player in Tech history. Seth Curry did not score and fouled out, playing just 15 minutes. Allen paced five players in double figures, connecting on 7-of-18 from the floor, including both 3-point attempts. It marked his 15th double-double of the season and the 43rd of bic career

his career.

Bell and Erick Green added 12 points each for Tech, while Delaney and **Victor Davila** finished with 11. Davila grabbed 10 rebounds for his first double-double of the season.

Singler, who made just 6 of 19 from the floor, paced the Blue Devils with 22 points and 12 rebounds, while Nolan Smith added 18 rebounds. Duke shot just 39.7 percent from the floor and got out-rebounded by the smaller Hokies, 44-38.

NO. 1 DUKE (26-3, 12-2 ACC)

Player	ŇР	FG	FT	TR	PF	Á	то	Blk	Stl	TP
Mason Plumlee, f	30	4-5	1-2	7	3	1	1	2	1	9
Kyle Singler, f	40	6-19	9-10	12	2	1	2	0	0	22
Ryan Kelly, f	27	1-6	0-0	3	1	1	0	1	0	2
Nolan Smith, g	40	9-18	0-1	7	1	2	1	0	0	18
Seth Curry, g	15	0-2	0-0	0	5	0	1	0	0	0
Tyler Thornton	14	1-1	0-0	1	2	1	0	0	0	3
Andre Dawkins	18	2-4	0-0	3	2	0	0	0	0	6
Miles Plumlee	16	0-3	0-0	2	2	0	0	3	2	0
TEAM				3						
Totals	200	23-58	10-13	38	18	6	5	6	3	60

VIRGINIA TECH (19-8, 9-5 ACC)

		1(12	-0,	J		C.	-,			
Player	MP	FG	FT	TR	PF	Α	то	Blk	Stl	TP
Jeff Allen, f	39	7-18	2-4	15	4	2	2	1	0	18
Terrell Bell, f	38	4-8	2-2	б	2	1	0	1	0	12
Victor Davila, f	39	5-10	1-6	10	0	1	0	0	0	11
Erick Green, g	37	5-12	1-5	3	4	4	0	0	0	12
Malcolm Delaney, g	40	4-15	2-2	7	3	4	3	0	1	11
Tyrone Garland	2	0-1	0-0	0	1	0	0	0	0	0
Manny Atkins	2	0-0	0-0	0	0	0	0	0	0	0
Jarell Eddie	3	0-0	0-0	1	1	0	0	0	0	0
TEAM				2			1			
Totals	200	25-64	8-19	44	15	12	б	2	1	64
3-Pointers. Blocks. Steals. Officials. Technicals. Attendance.	uke 6	Du (Miles Duke 3	ke 4 ([Pluml 3 (Mile	Dawl ee 3, s Plu	kins Ma: Imle Lu	2, Si son e 2, cke	ngle VT 2 Plun VT Mas y, Ke	r, Th (Alle 1lee 1 (D on P rsey,	ornt en, B 2, Ke elan lum Dor No	on) sell) sely) sey) lee) sey
Percentages: Duke Virginia Tech		FG% FG%			i% i%				57 54	
Duke Virginia Tech		31 33		29 31		_	_		60 64	-

BOSTON COLLEGE 76, VIRGINIA TECH 61

MARCH 1, 2011 • 9 P.M. • BLACKSBURG, VA.

Virginia Tech scored the first four points of the game, but Boston College answered with a 19-2 run and never looked back, knocking off the Hokies 76-61 on Senior Night at Cassell Coliseum.

With the loss, Tech dropped to 19-9 overall, 9-6 in the ACC. BC, which swept the season series from Tech, improved to 18-11 overall, 8-7 in the league.

The Hokies were done in by cold shooting, especially beyond the 3-point arc (3-for-17), and got pounded 38-24 on the boards. Particularly bothersome to Tech coach Seth Greenberg was the Hokies' defense, which allowed BC to shoot 45.1 percent from the floor and hit 10 3-pointers.

The Hokies trailed by as many as 18 in the first half, but managed to slice the lead to eight at the break. In the second half, Malcolm Delaney nailed a 3-pointer to open the half to cut the lead to five, 35-30, but BC's John Cahill answered with a 3-pointer and the Hokies got no closer than five points the rest of the second half.

Tech trailed 45-39 after a Jeff Allen basket with 16:16 remaining and had a chance to cut into the lead further, but came up empty on back-to-back possessions after getting defensive stops. The Hokies scored just one basket over the next seven minutes after Allen's bucket, allowing the Eagles to pull away.

BC led by as many as 20 in the second half - the Hokies' largest deficit this season.

Erick Green paced the Hokies with 21 points, hitting 9-of-17 from the floor. Delaney added 17 points, while Jeff Allen finished with 14

Reggie Jackson scored 20 points to lead BC - 13 coming in the first seven minutes of the game. Corey Raji added 19 points and 12 rebounds, and Cahill scored a career-high 12.

BOSTON COLLEGE (18-11, 8-7 ACC)

Player	MP	FG	FT	TR	PF	Α	то	Blk	Stl	TP
Corey Raji, f	31	6-13	6-8	12	0	1	0	0	0	19
Joe Trapani, f	22	2-9	1-2	4	4	1	2	0	0	6
Reggie Jackson, g	37	5-12	7-8	5	3	4	4	1	0	20
Biko Paris, g	31	2-7	0-0	3	3	4	2	0	0	6
John Cahill, g	33	2-2	6-6	5	0	0	2	0	0	12
Gabe Moton	19	3-4	0-0	2	4	1	0	0	0	7
Dallas Elmore	9	0-1	0-0	0	1	0	0	0	0	0
Josh Southern	18	3-3	0-2	7	0	4	0	1	1	6
TEAM				0						
Totals	200	23-51	20-26	38	15	15	10	2	1	76

VIRGINIA TECH (19-9, 9-6 ACC)

		• (• •		-			-,			
Player	MP	FG	FT	TR	PF	Α	то	Blk	Stl	TP
Jeff Allen, f	37	5-9	4-4	3	3	0	1	0	1	14
Terrell Bell, f	33	2-7	0-0	8	3	2	1	1	0	4
Victor Davila, f	23	1-3	0-2	2	2	1	0	0	0	2
Erick Green, g	40	9-17	2-2	4	1	0	1	0	2	21
Malcolm Delaney, g	38	6-14	3-4	5	4	3	2	1	0	17
Tyrone Garland	7	0-1	0-0	0	1	0	0	0	0	0
Manny Atkins	14	1-3	1-1	0	3	0	1	0	1	3
Jarell Eddie	8	0-2	0-0	0	0	0	0	0	0	0
TEAM				2	1					
Totals	200	24-56	10-13	24	18	6	б	2	4	61

3-Pointers	n 3, Paris 2, Ca	ahill 2, Moton, F VT 2 (B BC 2 (Jackson	Raji, Trapani) ell, Delaney) n, Southern) Illen, Atkins)
Officials Technicals Attendance		VT 2 (/	Allen, TEAM)
Percentages: Boston College Virginia Tech	FG%45.1 FG%42.9	3FG%45.5 3FG%17.6	FT%76.9 FT%76.9

27

34

Boston College

Virginia Tech

GAME 29

CLEMSON 69, VIRGINIA TECH 60

MARCH 5, 2011 • NOON • CLEMSON, S.C.

Malcolm Delaney scored 19 points, but it wasn't enough as the Virginia Tech Hokies lost back-to-back games for the first time this season, falling to Clemson 69-60 in an ACC game played at Littlejohn Coliseum on Saturday afternoon.

With the loss, the Hokies fell to 19-10 overall, 9-7 in the ACC. Tech finishes in a three-way tie with Clemson and Boston College for fourth but will be seeded sixth in next week's ACC Tournament, Clemson moved to 20-10 overall. 9-7 in the league. The Tigers will be the No. 4 seed in the ACC Tournament and receive a first-round bye.

Tech never led in this one, falling behind 19-6 and making just one basket in the first nine minutes of the game. Despite 14 first-half turnovers, the Hokies scrambled back to cut the lead to four, 34-30, at halftime.

Tech got no closer than four points in the second half, the final time coming on an Erick Green jumper with 16:25 remaining. But the Tigers proceeded to go on a 10-0 run, extending their lead to 49-35 on a basket by Jerai Grant with 11:25 left

The Hokies cut the lead to seven on two free throws by Delaney with 1:28 remaining, but the Tigers drained their free throws down the stretch. Clemson made 4-of-6 from the free-throw line in the final 1:06 to preserve the win.

Delaney hit 5-of-14 from the floor, including 2-of-6 from beyond the 3-point arc, on a day when the Hokies struggled against Clemson's man-to-man defense. Tech shot just 30.5 percent from the floor - its worst shooting performance of the season.

Terrell Bell was the only other Hokie in double figures, adding 10 points to go along with 11 rebounds for his second double-double of the season. **Jeff Allen**, who scored just one basket, finished with nine points, and Manny Atkins added nine off the bench.

Grant paced the Tigers with 17 points, hitting 8 of 13 from the floor. Demontez Stitt added 15, and Devin Booker finished with 11. The Tigers shot 49 percent from the floor.

VIRGINIA TECH (19-10, 9-7 ACC)

Player	MP	FG	FT	TR	PF	Α	то	Blk	Stl	TP
Jeff Allen, f	36	1-5	7-9	5	2	1	8	0	2	9
Terrell Bell, f	35	3-9	2-2	11	4	1	0	0	2	10
Victor Davila, f	30	3-6	0-0	4	1	2	2	3	0	б
Erick Green, g	33	2-13	2-2	4	3	2	2	0	4	7
Malcolm Delaney, g	39	5-14	7-10	3	5	2	3	1	3	19
Tyrone Garland	3	0-0	0-0	0	1	1	2	0	0	0
Manny Atkins	23	4-12	0-0	4	3	0	0	0	3	9
Paul Debnam	1	0-0	0-0	1	0	0	1	0	0	0
TEAM				3						
Totals	200	18-59	18-23	35	19	9	18	4	14	60

CLEMSON (20-10, 9-7 ACC)

Player	MP	FG	FT	TR	PF	Α	то	Blk	Stl	TP
Devin Booker, f	24	4-7	5-6	5	3	3	2	1	0	14
Jerai Grant, f	33	8-13	1-3	9	3	3	5	4	1	17
Demontez Stitt, g	38	4-7	4-6	5	4	5	4	2	0	15
Tanner Smith, g	29	2-3	4-4	5	2	0	3	0	1	8
Andre Young, g	32	4-9	0-0	3	4	б	0	0	1	11
Zavier Anderson	11	0-0	0-0	2	1	1	3	0	2	0
Jonah Baize	0+	0-0	0-0	0	0	0	0	0	0	0
Cory Stanton	5	0-2	0-0	0	0	0	0	0	0	0
Bryan Narcisse	13	2-3	0-0	1	2	1	0	0	1	4
Milton Jennings	15	0-5	0-0	4	3	0	1	0	0	0
TEAM				1						
Totals	200	24-49	14-19	35	22	19	18	7	6	69

3-Pointers...... VT 6 (Bell 2, Delaney 2, Green, Atkins)

Blocks .. VT 4 (Davila 3, Delanev)CU 7 (Grant 4, Stitt 2, Booker) Steals......VT 14 (Green 4, Delaney 3, Atkins 3, Allen 2, Bell 2)

.... CU 6 (Anderson 2, Grant, Smith, Young, Narcisse)

Technicals	Kersey, Nestor, Styor CU 2 (Stitt, Smith 10,00								
Attendance			10,000						
Percentages: Virginia Tech	FG%30.5	3FG%30.0	FT%78.3						
Clemson	FG%49.0	3FG%41.2	FT%73.7						

30

35

30

34

60

69

Virginia Tech

Clemson

76

61

VIRGINIA TECH 59, GEORGIA TECH 43

GAME 30

MARCH 10, 2011 • 9 P.M. • GREENSBORO, N.C.

ACC TOURNAMENT FIRST ROUND

Virginia Tech opened the game with a 15-2 run and never looked back, cruising to a 59-43 victory over Georgia Tech in the first round of the ACC Tournament on Thursday night at the Greensboro Coliseum.

With the victory, the Hokies, the No. 6 seed in the tournament, advanced to the tournament semifinals, where they will meet third seed Florida State.

Virginia Tech, coming off back-to-back losses for the first time this season, won its first ACC Tournament game at the Greensboro Coliseum (three tries) and moved to 20-10 overall on the season. Perhaps more importantly, the Hokies got another victory toward their quest of making the NCAA Tournament.

The Yellow Jackets, who scored the fewest points in a tournament game since 1998 when Virginia scored 41 in a loss to Duke, finished their season with a 13-18 mark. The Hokies scored the first eight points of the game and 15

of the first 17, as Georgia Tech missed 10 of its first 11 shots from the floor. Malcolm Delaney scored seven of the Hokies' 15, and his basket with 14:05 remaining in the half gave Virginia Tech a 15-2 lead.

The Hokies expanded that lead to 19 points, 30-11, on Tyrone Garland's three-point play with 7:41 left. Georgia Tech went on an 8-0 run after that to cut the lead to 30-19, but Virginia Tech scored the last six points of the half to take a 17-point lead at the break.

Virginia Tech dominated the first half, shooting 50 percent from the floor and out-rebounding Georgia Tech 20-15. The Yellow Jackets shot just 23 percent in the first 30 minutes.

In the second half, Georgia Tech got no closer than 15. The Hokies opened up their largest lead at 55-31 on a lay-up by Jeff

Allen with 8:24 remaining. Delaney paced the Hokies with a game-high 15 points, hitting 4 of 7 from the floor, including 2 of 4 from beyond the 3-point arc. Allen recorded his 16th double-double of the season with 14 points and 11 rebounds despite playing with a sore ankle that he injured in the Clemson game and then tweaked in the second half against the Yellow Jackets.

Erick Green added 11 points for the Hokies. Glen Rice, Jr., led Georgia Tech with 14 points off the bench, while Iman Shumpert scored 12.

The Hokies shot 46.8 percent from the floor for the game. In contrast, Georgia Tech shot just 32.1 percent - the third-worst shooting performance by a Virginia Tech opponent this season (Mount St. Mary's, Oklahoma State).

GEORGIA TECH (13-18, 5-11 ACC)

	_			-, -				-,		
Player	MP	FG	FT	TR	PF	Α	то	Blk	Stl	TP
Iman Shumpert, g	36	4-14	2-2	1	2	2	1	0	4	12
Maurice Miller, g	20	1-5	0-0	4	3	2	5	0	0	3
Daniel Miller, c	29	1-2	0-0	6	1	0	2	1	1	2
Lance Storrs, f	21	1-3	0-0	2	2	0	1	0	1	2
Jason Morris, f	28	2-6	2-4	4	3	1	1	0	0	6
Mfon Udofia	11	0-3	0-0	0	3	0	0	0	0	0
Nick Forman	1	0-0	0-0	0	0	0	0	0	0	0
Brian Oliver	18	1-8	0-0	3	2	0	0	0	0	2
Kammeon Hosley	9	1-1	0-0	2	1	0	0	0	0	2
Derek Craig	1	0-0	0-0	0	0	0	0	0	0	0
Glen Rice, Jr.	26	6-11	0-0	5	2	0	2	0	1	14
TEAM				2						
Totals	200	17-53	4-6	29	19	5	12	1	7	43

VIRGINIA TECH (20-10, 9-7 ACC)

Player	MP	FG	FT	TR	PF	A	то	Blk	Stl	TP
Jeff Allen, f	36	6-10	2-2	11	3	0	5	0	2	14
Terrell Bell, f	34	1-4	0-0	4	1	1	2	1	0	3
Erick Green, g	35	4-12	2-2	1	2	1	2	0	3	11
Victor Davila, f	32	3-6	0-0	б	2	1	1	1	0	6
Malcolm Delaney, g	39	4-7	5-9	2	2	4	1	0	2	15
Andrew Griffin	1	0-0	0-0	0	0	0	0	0	0	0
Tyrone Garland	4	1-3	1-1	0	0	0	1	0	0	3
Manny Atkins	18	3-5	0-0	2	0	1	1	0	1	6
Paul Debnam	1	0-0	1-2	0	0	0	0	0	0	1
TEAM				7						
Totals	200	22-47	11-16	33	10	8	13	2	8	59
3-Pointers. Blocks. Steals. Officials. Technicals. Attendance.		VT 8 (GT 7	GT 5 (S Green (Shurr	3, A	nper llen t 4, [t 2, \ 2, D). M He	Rice /T 2 (GT elan iller, ess, N	2, M Bell 1 (D ey 2, Stor atili, GT 1	. Mil Dav Mil Atk rs, R Dor (Oliv	ler) vila) ler) ins) ice) sey ver)
Percentages: Georgia Tech Virginia Tech		FG% FG%			i% i%				56 56	
Georgia Tech Virginia Tech		19 36		24 23		-	_		43 59	

VIRGINIA TECH 52, FLORIDA STATE 51

MARCH 11, 2011 • 9 P.M. • GREENSBORO, N.C.

ACC TOURNAMENT QUARTERFINALS

Virginia Tech's Erick Green buried a jumper with 4.7 seconds left, and the officials ruled a potential game-winning shot by Florida State came after the horn sounded, thus enabling the Hokies to pull out an improbable 52-51 victory over the Seminoles in an ACC Tournament quarterfinal game on Friday night at Greensboro Coliseum.

With the win, Tech advanced to the ACC Tournament semifinals, where it will face second seed Duke at 3 p.m. on Saturday. The Hokies moved to 21-10 overall on the season, and combined with the victory over Georgia Tech, won two games in a conference tournament for the first time since 1979 when the Hokies won the Metro Conference Tournament. On a night when the Hokies shot just 31.5 percent from the

floor and got pounded on the glass, they relied on their defense down the stretch and some clutch shooting. **Manny Atkins** – huge all night for Tech – buried a 3-pointer with 3:04 left that tied the game at 49. Florida State (21-10) took a 51-49 lead on

Terrance Shannon with 1:08 remaining, and then Tech's **Malcolm Delaney** cut the lead to one on a free throw with 41.5 seconds

to go. Tech's **Jeff Allen** then made the biggest defensive play of the game after the Seminoles called a timeout with 25 seconds remaining. They got the ball to Michael Snaer, but Allen ripped the ball out of Snaer's hands, and Tech called a timeout with 17 seconds left.

Coming out of the timeout, Delaney drove to the basket, but flipped the ball back to Green. The sophomore from Winchester, Va. - who had been 1 for 12 from the floor at that

which sets y_{a} . Which had been first prior the moor at the moor at the point – canned a jumper from the free-throw line to give the Hokies their first lead since the 17:12 mark of the first half. The excitement was only beginning, though, as Florida State called after Green's basket with 4.7 seconds remaining. Derwin Kitchen got the ball for the Seminoles and drove to the corner, where he lofted a floater that went in right as the horn sounded. That set off a wild celebration, as Kitchen's teammates mobbed him in the corner.

But the officials went to the monitor to see if Kitchens got the shot off as the horn sounded. Both teams and fans waited anxiously for roughly two minutes before the officials ruled that Kitchen's shot was not released before the horn sounded. That sent the Hokies into a wild celebration.

Delaney paced the Hokies with 16 points, 11 in the second half, but made just 5 of 16 from the floor. Atkins scored 14 points on 4 of 8 from the floor and 3 of 4 from beyond the 3-point arc. James Bernard led Florida State with 11 points, while lan Miller finished with 10. Florida State hurt itself with 20 turnovers, including six by James.

VIRGINIA TECH (21-10, 9-7 ACC)

		• \- •		, -	-		_	/		
Player	MP	FG	FT	TR	PF	Α	то	Blk	Stl	TP
Jeff Allen, f	31	4-7	1-5	8	4	3	2	0	2	9
Terrell Bell, f	26	0-7	0-0	5	1	1	2	0	1	0
Erick Green, g	40-	2-13	3-5	2	0	2	1	0	1	7
Victor Davila, f	33	2-3	2-2	2	4	1	1	0	0	6
Malcolm Delaney, g	39	5-16	3-4	4	4	5	3	0	3	16
Manny Atkins	31	4-8	3-5	3	1	0	1	0	0	14
TEAM				5						
Totals	200	17-54	12-21	29	14	12	10	0	7	52

FLORIDA STATE (21-10, 11-5 ACC)

I LONIDA JI			- 10	'		• •	i.	_ /		
Player	MP	FG	FT	TR	PF	Α	то	Blk	Stl	TP
Deividas Dulkys, g	34	1-7	0-0	3	2	1	3	1	1	2
Bernard James, f	27	5-5	1-2	8	4	1	6	1	0	11
Okaro White	19	4-5	0-0	5	4	0	2	1	0	8
Michael Snaer, g	33	3-9	0-0	3	1	3	3	0	0	8
Derwin Kitchen, g	29	1-6	0-1	7	1	5	1	0	0	2
Xavier Gibson	7	1-1	0-0	3	2	1	2	0	0	2
Luke Loucks	11	0-0	0-0	1	2	1	0	0	0	0
Terrance Shannon	22	3-7	0-1	3	2	1	2	2	0	6
lan Miller	12	4-7	0-0	0	0	0	0	0	0	10
Jon Kreft	б	1-2	0-1	3	2	0	1	0	0	2
TEAM				6						
Totals	200	23-49	1-5	42	20	13	20	5	1	51
Blocks	FSL	l 5 (Sh .VT 7 (annc Dela	on 2, [ney 3	Dulk 8, Al	iys, len	Jan 2, E	nes, V Bell, (V Wh Gre	T 0 ite) en)
Officials Technicals Attendance									.No	one
Percentages: Virginia Tech Florida State		5%3 5%4		3FG9 3FG9				FT% FT%		
Virginia Tech Florida State		19 27		33 24		_	-		52 51	-

GAME 32

DUKE 77, VIRGINIA TECH 63

MARCH 12, 2011 • 3 P.M. • GREENSBORO, N.C.

ACC TOURNAMENT SEMIFINALS

Malcolm Delaney scored 19 points, but the Hokies struggled shooting from the floor and succumbed to the No. 5 Duke Blue Devils 77-63 in an ACC Tournament semifinal game played Saturday afternoon at Greensboro Coliseum.

With the loss, the Hokies fell to 21-11 on the season. They'll find out their postseason fate on Sunday night when the NCAA Tournament pairings are released.

Duke (29-4), which advanced to Sunday's championship game against rival North Carolina, broke open a close game midway through the first half, using a 12-2 run to take a 26-16 lead on Nolan Smith's 3-pointer with 7:34 remaining in the half. The Blue Devils led by as many as 11 on three occasions in the first half, the final time coming when Seth Curry drained a 3-pointer right before halftime to give Duke a 39-28 lead at the break

The Hokies, who beat Duke 64-60 on Feb. 26 when the Blue Devils were ranked No. 1, cut the lead to 41-35 early in the second half on an Erick Green basket with 17:52 remaining, but they got no closer. Kyle Singler scored after Green's basket, and after a Delaney turnover, the Blue Devils extended their lead to 10 on two free throws by Curry with 16:52 left. Tech got to single digits just one time after that.

Smith showed no ill effects of an injured toe suffered in Duke's quarterfinal win over Maryland. The senior scored a game-high 27 points, hitting 8 of 16 from the floor. Singler and Curry both finished in double figures as well, scoring 13 and 10,

respectively. Singler also grabbed a game-high 11 rebounds. The Hokies made just 36.8 percent of their shots from the floor and made just 2 of 16 from beyond the 3-point arc. Delaney led Tech in scoring, but made just 4 of 14 from the floor. He did go 10-for-10 from the free-throw line and grabbed six rebounds.

Green finished with 17 points for the Hokies, hitting 7-of-16 from the floor (1 of 6 from beyond the arc). Victor Davila added 11 points for Tech. Jeff Allen, though, spent most of the game in foul trouble and scored just two points before fouling out with 6:29 left.

Barring something unforeseen, Tech will be making its fifth straight postseason appearance and sixth in the past seven seasons – all under Seth Greenberg

VIRGINIA TECH (21-11, 9-7 ACC)

	_			, -			_	/		
Player	MP	FG	FT	TR	PF	Α	то	Blk	Stl	TP
Jeff Allen, f	26	1-7	0-0	7	5	0	4	0	0	2
Terrell Bell, f	30	3-4	0-0	б	4	0	0	0	1	б
Erick Green, g	39	7-16	2-2	0	4	1	3	0	1	17
Victor Davila, f	38	4-9	3-8	6	1	1	1	1	1	11
Malcolm Delaney, g	38	4-14	10-10	б	4	1	3	1	0	19
Tyrone Garland	2	1-2	0-0	0	1	0	0	0	0	2
Manny Atkins	26	1-5	4-4	5	1	0	1	0	1	б
Paul Debnam	1	0-0	0-0	0	0	0	0	0	0	0
TEAM				3						
Totals	200	21-57	19-24	33	20	3	12	2	4	63

DUKE (29-4, 13-3 ACC)

Player	MP	FG	FT	TR	PF	Α	то	Blk	Stl	TP
Nolan Smith, g	39	8-16	9-13	2	2	6	3	0	1	27
Mason Plumlee, f	22	3-4	0-0	4	4	2	4	1	1	6
Kyle Singler, f	39	4-11	5-5	11	4	2	3	0	0	13
Miles Plumlee, f	22	3-6	11	4	3	0	0	0	1	7
Seth Curry, g	36	3-5	2-2	4	2	0	2	0	1	10
Tyler Thornton	1	0-0	0-0	0	0	0	0	0	0	0
Josh Hairston	1	0-0	0-0	0	0	0	0	0	0	0
Andre Dawkins	13	1-5	2-2	2	5	0	2	0	0	5
Ryan Kelly	26	3-6	3-3	2	2	1	1	0	1	9
Casey Peters	1	0-0	0-0	0	0	0	0	0	0	0
TEAM				6						
Totals	200	25-53	22-26	35	22	11	15	1	5	77
3-Pointers. Blocks. Steals. Duke 5 (Smith, M Officials. Technicals. Attendance. Percentages: Virginia Tech Duke	lason	ı Plum	Duke /T 4 (E lee, M	5 (Sr V .Duk Bell, (iles I	mith /T 2 Gree Plur . Nat	, C (Da (M en, nle tili, Dul	urry avila ason Dav e, C Ead ke 1	r, Dav a, De n Plu ila, A urry, les, [/T 1 (Dav	wki Ian Atki , Ke Oor (All wki 23,:	ns) ey) ee) ns) lly) sey en) ns) 381
Virginia Tech Duke		28 39		35 38		_	-		63 77	

THE STAT CREW SYSTEM Virginia Tech Combined Team Statistics (as of Mar 12, 2011) All games

RECORD:	OVERALL	HOME	AWAY	NEUTRAL
ALL GAMES	21-11	11-3	4-6	6-2
CONFERENCE	9-7	6-2	3-5	0-0
NON-CONFERENCE	12-4	5-1	1-1	6-2

					Total		3-Poir	nt	F-Thro	w		Rebou	inds									
##	Player	gp-gs	min	avg	fg-fga	fg%	3fg-fga	3fg%	ft-fta	ft%	off	def	tot	avg	pf	dq	а	to	blk	stl	pts	avg
23	Malcolm Delaney	32-32	1225	38.3	173-418	.414	78-194	.402	170-200	.850	26	87	113	3.5	86	1	129	99	4	52	594	18.6
00	Jeff Allen	32-32	1040	32.5	166-333	.498	5-33	.152	88-135	.652	89	228	317	9.9	109	6	55	97	24	40	425	13.3
11	Erick Green	30-24	918	30.6	122-300	.407	24-98	.245	74-96	.771	17	52	69	2.3	72	1	75	33	9	52	342	11.4
05	Dorenzo Hudson	9-8	289	32.1	35-82	.427	4-18	.222	20-28	.714	10	18	28	3.1	14	0	13	24	0	8	94	10.4
14	Victor Davila	32-32	1029	32.2	98-170	.576	0-1	.000	49-106	.462	56	112	168	5.3	80	2	29	45	37	7	245	7.7
01	Terrell Bell	32-32	1018	31.8	77-165	.467	27-70	.386	36-55	.655	52	129	181	5.7	82	2	58	46	29	26	217	6.8
25	Manny Atkins	31-0	388	12.5	48-111	.432	17-52	.327	28-31	.903	22	34	56	1.8	38	0	7	17	1	15	141	4.5
31	Jarell Eddie	27-0	295	10.9	25-68	.368	7-32	.219	22-32	.688	18	41	59	2.2	32	1	13	17	9	4	79	2.9
21	Tyrone Garland	28-0	171	6.1	26-66	.394	10-30	.333	11-16	.688	1	6	7	0.3	23	0	12	17	0	4	73	2.6
32	Paul Debnam	10-0	28	2.8	6-12	.500	1-4	.250	1-6	.167	3	5	8	0.8	3	0	3	1	1	1	14	1.4
24	Ben Boggs	4-0	11	2.8	1-2	.500	1-2	.500	2-2	1.000	0	1	1	0.3	3	0	0	1	0	0	5	1.3
04	Cadarian Raines	4-0	21	5.3	1-4	.250	0-0	.000	0-0	.000	1	1	2	0.5	7	0	0	0	1	0	2	0.5
22	Prince Parker	4-0	5	1.3	1-1	1.000	0-0	.000	0-0	.000	0	1	1	0.3	2	0	0	0	0	0	2	0.5
02	Andrew Griffin	4-0	12	3.0	1-4	.250	0-0	.000	0-0	.000	0	2	2	0.5	2	0	0	0	1	0	2	0.5
	Team										49	46	95		2			3				
	Total	32	6450		780-1736	.449	174-534	.326	501-707	.709	344	763	1107	34.6	555	13	394	400	116	209	2235	69.8
	Opponents	32	6450		718-1737	.413	195-616	.317	369-560	.659	344	707	1051	32.8	638	-	383	463	105	150	2000	62.5

TEAM STATISTICS	VT	OPP		Date	Opponent		Score	Att.
SCORING	2235	2000	_	11/12/10	CAMPBELL	W	70-60	9806
Points per game	69.8	62.5		11/16/10	at Kansas State	L	57-73	12528
Scoring margin	+7.3	-		11/21/10	at UNCG	W	92-70	3734
FIELD GOALS-ATT	780-1736	718-1737		11/25/10	vs Cal State Northridge	W	72-56	1581
Field goal pct	.449	.413		11/26/10	vs Oklahoma State	W	56-51	2000
3 POINT FG-ATT	174-534	195-616		11/28/10	vs UNLV	L	59-71	2497
3-point FG pct	.326	.317		12/01/10	PURDUE	Lot	55-58	9847
3-pt FG made per game	5.4	6.1	*	12/05/10	VIRGINIA	L	54-57	9847
FREE THROWS-ATT	501-707	369-560		12/12/10	PENN STATE	W	79-69	9847
Free throw pct	.709	.659		12/18/10	vs Mississippi State	W	88-57	3480
F-Throws made per game	15.7	11.5		12/23/10	vs St. Bonaventure	Wot	76-68	5285
REBOUNDS	1107	1051		12/30/10	USC UPSTATE	W	64-53	9847
Rebounds per game	34.6	32.8		01/02/11	MOUNT ST. MARY'S	W	99-34	9847
Rebounding margin	+1.8	-	*	01/08/11	FLORIDA STATE	W	71-59	7987
ASSISTS	394	383	*	01/13/11	at North Carolina	L	61-64	21089
Assists per game	12.3	12.0	*	01/15/11	WAKE FOREST	W	94-65	9847
TURNOVERS	400	463	*	01/20/11	at Maryland	W	74-57	17950
Turnovers per game	12.5	14.5		01/22/11	LONGWOOD	W	70-52	9847
Turnover margin	+2.0	-	*	1/25/11	at Georgia Tech	L	57-72	5794
Assist/turnover ratio	1.0	0.8	*	01/30/11	MIAMI	W	72-68	9847
STEALS	209	150	*	02/02/11	at NC State	W	77-69	15945
Steals per game	6.5	4.7	*	2-5-11	at Boston College	L	56-58	6328
BLOCKS	116	105	*	02/13/11	GEORGIA TECH	W	102-77	9847
Blocks per game	3.6	3.3	×	02/15/11	MARYLAND	W	91-83	9686
ATTENDANCE	135633	201605	*	02/19/11	at Virginia	L	54-61	13769
Home games-Avg/Game	14-9688	10-11662	×	02/22/11	at Wake Forest	W	76-62	9482
Neutral site-Avg/Game	-	8-10623	×	02/26/11	DUKE	W	64-60	9847
			*	03/01/11	BOSTON COLLEGE	L	61-76	9684
		otals	×	3/5/11	at Clemson	L	60-69	10000
Virginia Tech 1108		2235		03/10/11	vs Georgia Tech	W	59-43	23381
Opponents 914	1076 10 2	2000		03/11/11	vs Florida State	W	52-51	23381
				03/12/11	vs Duke	L	63-77	23381

* - Conference game

THE STAT CREW SYSTEM Virginia Tech Combined Team Statistics (as of Mar 05, 2011) **Conference games**

RECORD:	OVERALL	HOME	AWAY	NEUTRAL
ALL GAMES	9-7	6-2	3-5	0-0
CONFERENCE	9-7	6-2	3-5	0-0
NON-CONFERENCE	0-0	0-0	0-0	0-0

					Total		3-Poir	nt	F-Thro	w	l	Rebou	nds									
##	Player	gp-gs	min	avg	fg-fga	fg%	3fg-fga	3fg%	ft-fta	ft%	off	def	tot	avg	pf	dq	а	to	blk	stl	pts	avg
23	Malcolm Delaney	16-16	620	38.8	90-221	.407	41-100	.410	78-90	.867	12	46	58	3.6	48	1	63	41	2	28	299	18.7
00	Jeff Allen	16-16	557	34.8	95-187	.508	3-14	.214	50-71	.704	48	116	164	10.3	51	1	19	50	12	20	243	15.2
11	Erick Green	16-15	532	33.2	68-170	.400	14-52	.269	45-58	.776	11	33	44	2.8	43	1	46	21	5	25	195	12.2
14	Victor Davila	16-16	524	32.8	52-97	.536	0-0	.000	26-56	.464	29	61	90	5.6	31	0	16	27	20	2	130	8.1
01	Terrell Bell	16-16	514	32.1	41-77	.532	16-33	.485	23-29	.793	26	56	82	5.1	45	1	28	20	10	14	121	7.6
05	Dorenzo Hudson	1-1	31	31.0	2-7	.286	1-3	.333	0-0	.000	0	2	2	2.0	2	0	1	2	0	1	5	5.0
25	Manny Atkins	16-0	193	12.1	21-62	.339	8-30	.267	10-10	1.000	13	18	31	1.9	23	0	1	6	0	7	60	3.8
31	Jarell Eddie	14-0	130	9.3	12-28	.429	5-13	.385	10-16	.625	6	18	24	1.7	11	0	4	6	3	2	39	2.8
21	Tyrone Garland	14-0	85	6.1	8-32	.250	6-18	.333	2-2	1.000	0	3	3	0.2	11	0	4	11	0	3	24	1.7
32	Paul Debnam	4-0	8	2.0	3-4	.750	0-0	.000	0-0	.000	2	0	2	0.5	2	0	1	1	0	1	6	1.5
22	Prince Parker	3-0	3	1.0	1-1	1.000	0-0	.000	0-0	.000	0	1	1	0.3	2	0	0	0	0	0	2	0.7
02	Andrew Griffin	2-0	3	1.5	0-0	.000	0-0	.000	0-0	.000	0	1	1	0.5	0	0	0	0	0	0	0	0.0
	Team										27	20	47		1			3				
	Total	16	3200		393-886	.444	94-263	.357	244-332	.735	174	375	549	34.3	270	4	183	188	52	103	1124	70.2
	Opponents	16	3200		378-883	.428	106-326	.325	195-275	.709	163	356	519	32.4	303	-	213	200	68	75	1057	66.1

TEAM STATISTICS	VT	OPP		Date	Opponent		Score	Att.
SCORING	1124	1057	*	12/05/10	VIRGINIA	L	54-57	9847
Points per game	70.2	66.1	*	01/08/11	FLORIDA STATE	W	71-59	7987
Scoring margin	+4.2	-	*	01/13/11	at North Carolina	L	61-64	21089
FIELD GOALS-ATT	393-886	378-883	*	01/15/11	WAKE FOREST	W	94-65	9847
Field goal pct	.444	.428	*	01/20/11	at Maryland	W	74-57	17950
3 POINT FG-ATT	94-263	106-326	*	1/25/11	at Georgia Tech	L	57-72	5794
3-point FG pct	.357	.325	*	01/30/11	MIAMI	W	72-68	9847
3-pt FG made per game	5.9	6.6	*	02/02/11	at NC State	W	77-69	15945
FREE THROWS-ATT	244-332	195-275	*	2-5-11	at Boston College	L	56-58	6328
Free throw pct	.735	.709	*	02/13/11	GEORGIA TECH	W	102-77	9847
F-Throws made per game	15.3	12.2	*	02/15/11	MARYLAND	W	91-83	9686
REBOUNDS	549	519	*	02/19/11	at Virginia	L	54-61	13769
Rebounds per game	34.3	32.4	*	02/22/11	at Wake Forest	W	76-62	9482
Rebounding margin	+1.9	-	*	02/26/11	DUKE	W	64-60	9847
ASSISTS	183	213	*	03/01/11	BOSTON COLLEGE	L	61-76	9684
Assists per game	11.4	13.3	*	3/5/11	at Clemson	L	60-69	10000
TURNOVERS	188	200						
Turnovers per game	11.8	12.5	*.	- Conference	game			

Score by Periods	1st	2nd	Totals
Virginia Tech	555	569	1124
Opponents	485	572	1057

+0.8

1.0

103

6.4

52

3.3

-

76592

8-9574

-

1.1

75

4.7

68

4.3

0-0

100357

8-12545

Turnover margin

Steals per game BLOCKS

Blocks per game ATTENDANCE

Home games-Avg/Game

Neutral site-Avg/Game

STEALS

Assist/turnover ratio

THE STAT CREW SYSTEM Virginia Tech Team Game-by-Game Comparison (as of Mar 12, 2011) All games

Opponent	1st	2nd	Score	Mar	Total FG	FG Pct	3-Pointers	3FG Pct	Free Throws	FT Pct	Rebo	unds	Assist	T/Over	Block	Steal	Fouls
CAMPBELL	41/26	29/34	70-60	+10	22-52/20-49	.423/.408	5-19/7-19	.263/.368	21-31/13-20	.677/.650	41/24	+17	13/9	19/17	7/3	3/5	20/26
Kansas State	29/30	28/43	57-73	(16)	19-55/26-64	.345/.406	5-17/7-23	.294/.304	14-21/14-28	.667/.500	37/46	(9)	10/19	17/15	7/5	5/6	23/21
UNCG	43/32	49/38	92-70	+22	29-54/23-41	.537/.561	4-16/6-10	.250/.600	30-41/18-29	.732/.621	29/28	+1	12/9	15/29	3/0	20/4	26/28
Cal State Northridge	38/18	34/38	72-56	+16	29-55/17-51	.527/.333	4-14/6-18	.286/.333	10-15/16-28	.667/.571	33/37	(4)	21/9	16/25	5/1	2/6	23/21
Oklahoma State	26/29	30/22	56-51	+5	17-49/17-59	.347/.288	2-14/3-13	.143/.231	20-31/14-20	.645/.700	38/45	(7)	8/8	13/16	3/3	2/3	19/25
UNLV	30/37	29/34	59-71	(12)	20-41/31-58	.488/.534	10-16/4-17	.625/.235	9-21/5-11	.429/.455	28/29	(1)	11/19	18/9	3/1	4/5	17/22
PURDUE	21/25	30/26	55-58	(3)	19-55/21-58	.345/.362	2-14/5-21	.143/.238	15-21/11-19	.714/.579	42/34	+8	10/12	13/9	4/2	4/4	18/20
VIRGINIA	24/36	30/21	54-57	(3)	22-51/23-49	.431/.469	6-15/4-12	.400/.333	4-4/7-11	1000/.636	28/30	(2)	8/16	11/10	7/6	4/5	16/12
PENN STATE	44/33	35/36	79-69	+10	30-55/24-57	.545/.421	7-15/7-22	.467/.318	12-19/14-16	.632/.875	35/29	+6	20/10	10/9	4/2	2/2	17/18
Mississippi State	44/27	44/30	88-57	+31	30-60/22-49	.500/.449	9-25/6-19	.360/.316	19-23/7-13	.826/.538	39/24	+15	17/10	10/16	2/3	8/6	15/20
St. Bonaventure	41/28	24/37	76-68	+8	27-55/27-65	.491/.415	7-20/7-18	.350/.389	15-20/7-11	.750/.636	33/39	(6)	15/14	13/14	4/3	11/8	15/16
USC UPSTATE	34/29	30/24	64-53	+11	24-53/21-49	.453/.429	2-14/8-21	.143/.381	14-21/3-10	.667/.300	32/30	+2	14/12	9/18	4/3	7/4	12/19
MOUNT ST. MARY'S	50/11	49/23	99-34	+65	36-52/9-53	.692/.170	6-15/5-17	.400/.294	21-33/11-21	.636/.524	40/32	+8	21/4	13/25	9/3	15/5	20/21
FLORIDA STATE	29/19	42/40	71-59	+12	18-45/22-62	.400/.355	1-8/7-24	.125/.292	34-37/8-14	.919/.571	30/39	(9)	9/13	13/19	3/4	10/8	16/30
North Carolina	31/24	30/40	61-64	(3)	21-53/26-63	.396/.413	11-23/5-21	.478/.238	8-15/7-17	.533/.412	33/46	(13)	9/17	18/17	3/6	13/6	21/17
WAKE FOREST	44/24	50/41	94-65	+29	34-58/20-50	.586/.400	8-17/7-21	.471/.333	18-21/18-21	.857/.857	30/23	+7	23/8	10/16	5/4	8/4	18/19
Maryland	40/29	34/28	74-57	+17	30-56/20-56	.536/.357	5-14/6-20	.357/.300	9-13/11-15	.692/.733	37/30	+7	14/12	15/16	3/1	7/4	15/16
LONGWOOD	29/19	41/33	70-52	+18	25-56/17-46	.446/.370	5-19/4-16	.263/.250	15-17/14-22	.882/.636	36/29	+7	16/6	11/14	5/1	4/4	16/17
Georgia Tech	39/36	18/36	57-72	(15)	22-56/27-60	.393/.450	1-11/8-24	.091/.333	12-16/10-16	.750/.625	35/34	+1	9/19	18/12	1/3	6/12	16/18
MIAMI	40/30	32/38	72-68	+4	23-45/24-52	.511/.462	8-17/8-27	.471/.296	18-29/12-19	.621/.632	25/30	(5)	13/12	8/10	3/3	2/2	17/23
NC State	39/26	38/43	77-69	+8	27-66/24-60	.409/.400	4-16/3-15	.250/.200	19-25/18-26	.760/.692	46/35	+11	9/11	6/6	3/8	4/1	17/17
Boston College	24/27	32/31	56-58	(2)	20-58/23-53	.345/.434	3-14/7-20	.214/.350	13-17/5-8	.765/.625	40/32	+8	6/11	6/8	2/6	3/2	16/17
GEORGIA TECH	53/37	49/40	102-77	+25	32-58/24-56	.552/.429	8-15/12-28	.533/.429	30-39/17-21	.769/.810	42/21	+21	16/13	14/14	3/2	4/6	20/27
MARYLAND	41/44	50/39	91-83	+8	29-64/29-59	.453/.492	9-23/4-14	.391/.286	24-32/21-24	.750/.875	35/33	+2	19/16	9/15	4/4	8/4	18/21
Virginia	23/28	31/33	54-61	(7)	21-52/21-46	.404/.457	7-22/11-23	.318/.478	5-7/8-13	.714/.615	30/32	(2)	7/13	12/14	4/3	9/4	16/13
Wake Forest	38/25	38/37	76-62	+14	27-45/25-59	.600/.424	8-12/3-18	.667/.167	14-22/9-12	.636/.750	35/23	+12	14/12	18/10	3/3	6/7	12/18
DUKE	33/31	31/29	64-60	+4	25-64/23-58	.391/.397	6-19/4-20	.316/.200	8-19/10-13	.421/.769	44/38	+6	12/6	6/5	2/6	1/3	15/18
BOSTON COLLEGE	27/35	34/41	61-76	(15)	24-56/23-51	.429/.451	3-17/10-22	.176/.455	10-13/20-26	.769/.769	24/38	(14)	6/15	6/10	2/2	4/1	18/15
Clemson	30/34	30/35	60-69	(9)	18-59/24-49	.305/.490	6-20/7-17	.300/.412	18-23/14-19	.783/.737	35/35	-	9/19	18/18	4/7	14/6	19/22
Georgia Tech	36/19	23/24	59-43	+16	22-47/17-53	.468/.321	4-15/5-23	.267/.217	11-16/4-6	.688/.667	33/29	+4	8/5	13/12	2/1	8/7	10/19
Florida State	19/27	33/24	52-51	+1	17-54/23-49	.315/.469	6-22/4-15	.273/.267	12-21/1-5	.571/.200	29/42	(13)	12/13	10/20	0/5	7/1	14/20
Duke	28/39	35/38	63-77	(14)	21-57/25-53	.368/.472	2-16/5-18	.125/.278	19-24/22-26	.792/.846	33/35	(2)	3/11	12/15	2/1	4/5	20/22
				. /					•			. ,					

Note: Game totals are displayed in the format TEAM/OPPONENT for each category

THE STAT CREW SYSTEM Virginia Tech Points-Rebounds-Assists (as of Mar 12, 2011) All games

				00	01	04	05	11	14	15
Opponent	Date	Score		ALLEN, JEFF	BELL,TERRE	RAINES,CAD	HUDSON,DOR	GREEN,ERIC	DAVILA,VIC	GRIFFIN,AN
CAMPBELL	11/12/10	70-60	W	11-14-5	17-8-2	DNP	10-1-1	6-2-0	0-5-1	DNP
at Kansas State	11/16/10	57-73	L	8-5-3	0-3-1	DNP	12-6-1	2-0-0	5-6-0	DNP
at UNCG	11/21/10	92-70	W	17-7-3	3-4-0	DNP	17-4-0	10-0-2	9-6-1	DNP
vs Cal State Northridge	11/25/10	72-56	W	10-10-4	2-6-4	DNP	20-2-3	2-0-0	10-6-0	DNP
vs Oklahoma State	11/26/10	56-51	W	11-7-2	6-7-3	0-1-0	8-6-1	DNP	9-5-0	DNP
vs UNLV PURDUE	11/28/10 12/01/10	59-71 55-58	L	9-6-0 14-9-2	12-7-3 5-11-3	0-0-0 2-1-0	0-1-4 5-4-1	DNP 8-2-1	5-5-0 12-6-1	DNP DNP
VIRGINIA	12/05/10	54-57	L	12-9-2	5-3-2	DNP	5-2-1	2-0-1	4-7-1	DNP
PENN STATE	12/12/10	79-69	W	11-13-6	13-10-3	DNP	DNP	15-4-2	7-4-0	DNP
vs Mississippi State	12/18/10	88-57	W	12-10-2	6-5-1	0-0-0	17-2-1	11-3-6	7-4-0	DNP
vs St. Bonaventure	12/23/10	76-68	W	18-9-0	5-9-3	DNP	DNP	15-3-2	9-4-2	DNP
USC UPSTATE	12/30/10	64-53	W	16-15-0	6-2-2	DNP	DNP	12-3-3	6-5-2	DNP
MOUNT ST. MARY'S	01/02/11	99-34	W	14-12-3	5-5-3	DNP	DNP	17-1-4	6-4-1	2-1-0
FLORIDA STATE	01/08/11	71-59	W	24-11-0	4-4-2	DNP	DNP	12-3-3	9-2-0	DNP
at North Carolina WAKE FOREST	01/13/11 01/15/11	61-64 94-65	L	4-7-0 10-4-1	2-6-0 12-3-3	DNP DNP	DNP DNP	10-4-2 10-3-5	2-7-2 14-5-2	DNP 0-1-0
at Maryland	01/20/11	94-05 74-57	W	7-10-2	2-7-2	DNP	DNP	24-3-2	14-5-2	DNP
LONGWOOD	01/22/11	70-52	W	6-10-3	7-7-0	DNP	DNP	14-4-5	7-4-2	DNP
at Georgia Tech	1/25/11	57-72	L	18-11-0	7-6-1	DNP	DNP	9-2-1	13-7-1	DNP
MIAMI	01/30/11	72-68	W	18-11-1	6-3-2	DNP	DNP	15-3-6	9-3-0	DNP
at NC State	02/02/11	77-69	W	15-11-1	13-5-0	DNP	DNP	13-4-2	6-13-1	DNP
at Boston College	2-5-11	56-58	L	25-19-2	7-2-2	DNP	DNP	1-2-2	4-5-0	DNP
GEORGIA TECH	02/13/11	102-77	W	25-14-2	13-2-2	DNP	DNP	15-3-6	11-7-0	0-0-0
MARYLAND	02/15/11	91-83	W	16-11-3	16-8-3 2-2-2	DNP	DNP	20-2-5	14-4-3	DNP
at Virginia at Wake Forest	02/19/11 02/22/11	54-61 76-62	L W	11-15-0 17-8-2	6-6-3	DNP DNP	DNP DNP	12-2-2 12-2-3	7-7-0 5-2-1	DNP DNP
DUKE	02/26/11	64-60	W	18-15-2	12-6-1	DNP	DNP	12-3-4	11-10-1	DNP
BOSTON COLLEGE	03/01/11	61-76	L	14-3-0	4-8-2	DNP	DNP	21-4-0	2-2-1	DNP
at Clemson	3/5/11	60-69	L	9-5-1	10-11-1	DNP	DNP	7-4-2	6-4-2	DNP
vs Georgia Tech	03/10/11	59-43	W	14-11-0	3-4-1	DNP	DNP	11-1-1	6-6-1	0-0-0
vs Florida State	03/11/11	52-51	W	9-8-3	0-5-1	DNP	DNP	7-2-2	6-2-1	DNP
vs Duke	03/12/11	63-77	L	2-7-0	6-6-0	DNP	DNP	17-0-1	11-6-1	DNP
				21	22	23	24	25	31	32
Opponent	Date	Score		GARLAND,TY	PARKER,PRI	DELANEY,MA	BOGGS,BEN	ATKINS,MAN	EDDIE, JARE	DEBNAM,PAU
CAMPBELL	11/12/10	70-60	W	GARLAND,TY 0-0-0	PARKER,PRI DNP	DELANEY,MA 20-4-2	BOGGS,BEN 0-0-0	ATKINS,MAN 0-0-0	EDDIE,JARE 6-3-2	DEBNAM,PAU DNP
CAMPBELL at Kansas State	11/12/10 11/16/10	70-60 57-73	W L	GARLAND,TY 0-0-0 0-0-0	PARKER,PRI DNP DNP	DELANEY,MA 20-4-2 22-6-5	BOGGS,BEN 0-0-0 0-0-0	ATKINS,MAN 0-0-0 0-0-0	EDDIE,JARE 6-3-2 8-7-0	DEBNAM,PAU DNP DNP
CAMPBELL at Kansas State at UNCG	11/12/10 11/16/10 11/21/10	70-60 57-73 92-70	W L W	GARLAND,TY 0-0-0 0-0-0 0-0-1	PARKER,PRI DNP DNP DNP	DELANEY,MA 20-4-2 22-6-5 23-0-4	BOGGS,BEN 0-0-0 0-0-0 5-1-0	ATKINS,MAN 0-0-0 0-0-0 7-2-0	EDDIE,JARE 6-3-2 8-7-0 1-2-1	DEBNAM,PAU DNP DNP DNP
CAMPBELL at Kansas State at UNCG vs Cal State Northridge	11/12/10 11/16/10 11/21/10 11/25/10	70-60 57-73 92-70 72-56	W L W W	GARLAND,TY 0-0-0 0-0-0 0-0-1 0-0-1	PARKER,PRI DNP DNP DNP DNP DNP	DELANEY,MA 20-4-2 22-6-5 23-0-4 17-4-7	BOGGS,BEN 0-0-0 0-0-0 5-1-0 0-0-0	ATKINS,MAN 0-0-0 0-0-0 7-2-0 5-2-1	EDDIE,JARE 6-3-2 8-7-0 1-2-1 6-0-1	DEBNAM,PAU DNP DNP DNP DNP DNP
CAMPBELL at Kansas State at UNCG vs Cal State Northridge vs Oklahoma State	11/12/10 11/16/10 11/21/10 11/25/10 11/26/10	70-60 57-73 92-70 72-56 56-51	W L W W	GARLAND,TY 0-0-0 0-0-0 0-0-1 0-0-1 6-0-0	PARKER,PRI DNP DNP DNP DNP DNP	DELANEY,MA 20-4-2 22-6-5 23-0-4 17-4-7 16-3-1	BOGGS,BEN 0-0-0 0-0-0 5-1-0 0-0-0 DNP	ATKINS,MAN 0-0-0 0-0-0 7-2-0 5-2-1 0-0-0	EDDIE,JARE 6-3-2 8-7-0 1-2-1 6-0-1 0-5-1	DEBNAM,PAU DNP DNP DNP DNP DNP DNP
CAMPBELL at Kansas State at UNCG vs Cal State Northridge vs Oklahoma State vs UNLV	11/12/10 11/16/10 11/21/10 11/25/10 11/26/10 11/28/10	70-60 57-73 92-70 72-56 56-51 59-71	W L W W W L	GARLAND,TY 0-0-0 0-0-0 0-0-1 0-0-1 6-0-0 3-1-0	PARKER,PRI DNP DNP DNP DNP DNP DNP DNP	DELANEY,MA 20-4-2 22-6-5 23-0-4 17-4-7 16-3-1 30-4-4	BOGGS,BEN 0-0-0 5-1-0 0-0-0 DNP DNP	ATKINS,MAN 0-0-0 0-0-0 7-2-0 5-2-1 0-0-0 0-0-0 0-0-0	EDDIE,JARE 6-3-2 8-7-0 1-2-1 6-0-1 0-5-1 0-5-1 0-1-0	DEBNAM,PAU DNP DNP DNP DNP DNP DNP DNP
CAMPBELL at Kansas State at UNCG vs Cal State Northridge vs Oklahoma State	11/12/10 11/16/10 11/21/10 11/25/10 11/26/10 11/28/10 12/01/10	70-60 57-73 92-70 72-56 56-51	W L W W	GARLAND,TY 0-0-0 0-0-0 0-0-1 0-0-1 6-0-0	PARKER,PRI DNP DNP DNP DNP DNP	DELANEY,MA 20-4-2 22-6-5 23-0-4 17-4-7 16-3-1	BOGGS,BEN 0-0-0 0-0-0 5-1-0 0-0-0 DNP	ATKINS,MAN 0-0-0 0-0-0 7-2-0 5-2-1 0-0-0	EDDIE,JARE 6-3-2 8-7-0 1-2-1 6-0-1 0-5-1 0-5-1 0-1-0 0-2-0 0-1-0	DEBNAM,PAU DNP DNP DNP DNP DNP DNP
CAMPBELL at Kansas State at UNCG vs Cal State Northridge vs Oklahoma State vs UNLV PURDUE	11/12/10 11/16/10 11/21/10 11/25/10 11/26/10 11/28/10 12/01/10 12/05/10 12/12/10	70-60 57-73 92-70 72-56 56-51 59-71 55-58 54-57 79-69	W L W W U L L	GARLAND,TY 0-0-0 0-0-1 0-0-1 6-0-0 3-1-0 DNP DNP 9-0-1	PARKER,PRI DNP DNP DNP DNP DNP DNP DNP DNP DNP DNP	DELANEY,MA 20-4-2 22-6-5 23-0-4 17-4-7 16-3-1 30-4-4 9-5-2 26-3-1 18-1-8	BOGGS,BEN 0-0-0 5-1-0 0-0-0 DNP DNP DNP DNP DNP DNP	ATKINS,MAN 0-0-0 7-2-0 5-2-1 0-0-0 0-0-0 DNP 0-2-0 4-1-0	EDDIE, JARE 6-3-2 8-7-0 1-2-1 6-0-1 0-5-1 0-5-1 0-1-0 0-2-0 0-1-0 2-2-0	DEBNAM,PAU DNP DNP DNP DNP DNP DNP DNP DNP DNP DNP
CAMPBELL at Kansas State at UNCG vs Cal State Northridge vs Oklahoma State vs UNLV PURDUE VIRGINIA PENN STATE vs Mississippi State	11/12/10 11/16/10 11/25/10 11/25/10 11/26/10 11/28/10 12/01/10 12/05/10 12/12/10 12/18/10	70-60 57-73 92-70 72-56 56-51 59-71 55-58 54-57 79-69 88-57	W W W L L L W W	GARLAND,TY 0-0-0 0-0-1 0-0-1 6-0-0 3-1-0 DNP DNP 9-0-1 4-0-1	PARKER,PRI DNP DNP DNP DNP DNP DNP DNP DNP DNP DNP	DELANEY,MA 20-4-2 22-6-5 23-0-4 17-4-7 16-3-1 30-4-4 9-5-2 26-3-1 18-1-8 19-5-4	BOGGS,BEN 0-0-0 5-1-0 0-0-0 DNP DNP DNP DNP DNP DNP DNP DNP	ATKINS,MAN 0-0-0 7-2-0 5-2-1 0-0-0 0-0-0 DNP 0-2-0 4-1-0 10-2-1	EDDIE,JARE 6-3-2 8-7-0 1-2-1 6-0-1 0-5-1 0-5-1 0-1-0 0-2-0 0-1-0 2-2-0 2-3-1	DEBNAM,PAU DNP DNP DNP DNP DNP DNP DNP DNP DNP DNP
CAMPBELL at Kansas State at UNCG vs Cal State Northridge vs Oklahoma State vs UNLV PURDUE VIRGINIA PENN STATE vs Mississippi State vs St. Bonaventure	11/12/10 11/16/10 11/25/10 11/25/10 11/26/10 11/28/10 12/05/10 12/12/10 12/12/10 12/18/10 12/23/10	70-60 57-73 92-70 72-56 56-51 59-71 55-58 54-57 79-69 88-57 76-68	W W W U L L L W W W	GARLAND,TY 0-0-0 0-0-0 0-0-1 0-0-1 6-0-0 3-1-0 DNP DNP DNP 9-0-1 4-0-1 0-1-1	PARKER,PRI DNP DNP DNP DNP DNP DNP DNP DNP DNP DNP	DELANEY,MA 20-4-2 22-6-5 23-0-4 17-4-7 16-3-1 30-4-4 9-5-2 26-3-1 18-1-8 19-5-4 19-3-5	BOGGS,BEN 0-0-0 5-1-0 0-0-0 DNP DNP DNP DNP DNP DNP DNP DNP DNP	ATKINS,MAN 0-0-0 7-2-0 5-2-1 0-0-0 0-0-0 DNP 0-2-0 4-1-0 10-2-1 5-0-1	EDDIE, JARE 6-3-2 8-7-0 1-2-1 6-0-1 0-5-1 0-1-0 0-2-0 0-1-0 2-2-0 2-3-1 5-2-1	DEBNAM,PAU DNP DNP DNP DNP DNP DNP DNP DNP DNP 0NP 0NP 0NP 0NP 0NP
CAMPBELL at Kansas State at UNCG vs Cal State Northridge vs Oklahoma State vs UNLV PURDUE VIRGINIA PENN STATE vs Mississippi State vs St. Bonaventure USC UPSTATE	11/12/10 11/16/10 11/25/10 11/25/10 11/26/10 11/28/10 12/05/10 12/05/10 12/12/10 12/18/10 12/23/10 12/30/10	70-60 57-73 92-70 72-56 56-51 59-71 55-58 54-57 79-69 88-57 76-68 64-53	W W W U L L L W W W W	GARLAND,TY 0-0-0 0-0-0 0-0-1 0-0-1 6-0-0 3-1-0 DNP DNP DNP 9-0-1 4-0-1 0-1-1 3-0-0	PARKER,PRI DNP DNP DNP DNP DNP DNP DNP DNP DNP DNP	DELANEY,MA 20-4-2 22-6-5 23-0-4 17-4-7 16-3-1 30-4-4 9-5-2 26-3-1 18-1-8 19-5-4 19-5-4 19-3-5 17-1-5	BOGGS,BEN 0-0-0 5-1-0 0-0-0 DNP DNP DNP DNP DNP DNP DNP DNP DNP DNP	ATKINS,MAN 0-0-0 7-2-0 5-2-1 0-0-0 0-0-0 DNP 0-2-0 4-1-0 10-2-1 5-0-1 4-3-1	EDDIE, JARE 6-3-2 8-7-0 1-2-1 6-0-1 0-5-1 0-1-0 0-2-0 0-1-0 2-2-0 2-3-1 5-2-1 0-1-1	DEBNAM,PAU DNP DNP DNP DNP DNP DNP DNP DNP DNP 0-2-0 DNP 0-2-0 DNP 0-2-0
CAMPBELL at Kansas State at UNCG vs Cal State Northridge vs Oklahoma State vs UNLV PURDUE VIRGINIA PENN STATE vs Mississippi State vs St. Bonaventure USC UPSTATE MOUNT ST. MARY'S	11/12/10 11/16/10 11/25/10 11/25/10 11/26/10 11/28/10 12/01/10 12/05/10 12/12/10 12/12/10 12/12/10 12/23/10 12/23/10 01/02/11	70-60 57-73 92-70 72-56 56-51 59-71 55-58 54-57 79-69 88-57 76-68 64-53 99-34	W W W L L L W W W W W	GARLAND,TY 0-0-0 0-0-1 0-0-1 6-0-0 3-1-0 DNP DNP 9-0-1 4-0-1 0-1-1 3-0-0 16-1-2	PARKER,PRI DNP DNP DNP DNP DNP DNP DNP DNP DNP DNP	DELANEY,MA 20-4-2 22-6-5 23-0-4 17-4-7 16-3-1 30-4-4 9-5-2 26-3-1 18-1-8 19-5-4 19-5-4 19-3-5 17-1-5 12-2-5	BOGGS,BEN 0-0-0 5-1-0 0-0-0 DNP DNP DNP DNP DNP DNP DNP DNP	ATKINS,MAN 0-0-0 7-2-0 5-2-1 0-0-0 DNP 0-2-0 4-1-0 10-2-1 5-0-1 4-3-1 12-4-1	EDDIE, JARE 6-3-2 8-7-0 1-2-1 6-0-1 0-5-1 0-1-0 0-2-0 0-1-0 2-2-0 2-3-1 5-2-1 0-1-1 8-4-0	DEBNAM,PAU DNP DNP DNP DNP DNP DNP DNP DNP 0-2-0 DNP 0-2-0 DNP 0-2-0 7-4-2
CAMPBELL at Kansas State at UNCG vs Cal State Northridge vs Oklahoma State vs UNLV PURDUE VIRGINIA PENN STATE vs Mississippi State vs St. Bonaventure USC UPSTATE MOUNT ST. MARY'S FLORIDA STATE	11/12/10 11/16/10 11/21/10 11/25/10 11/26/10 11/28/10 12/01/10 12/05/10 12/12/10 12/12/10 12/12/10 12/23/10 12/23/10 01/02/11 01/08/11	70-60 57-73 92-70 72-56 56-51 59-71 55-58 54-57 79-69 88-57 76-68 64-53 99-34 71-59	W W W L L L W W W W W W W	GARLAND,TY 0-0-0 0-0-1 0-0-1 6-0-0 3-1-0 DNP DNP 9-0-1 4-0-1 0-1-1 3-0-0 16-1-2 5-0-1	PARKER,PRI DNP DNP DNP DNP DNP DNP DNP DNP DNP DNP	DELANEY,MA 20-4-2 22-6-5 23-0-4 17-4-7 16-3-1 30-4-4 9-5-2 26-3-1 18-1-8 19-5-4 19-5-4 19-3-5 17-1-5 12-2-5 13-5-3	BOGGS,BEN 0-0-0 5-1-0 DNP DNP DNP DNP DNP DNP DNP DNP	ATKINS,MAN 0-0-0 7-2-0 5-2-1 0-0-0 DNP 0-2-0 4-1-0 10-2-1 5-0-1 4-3-1 12-4-1 4-3-0	EDDIE, JARE 6-3-2 8-7-0 1-2-1 6-0-1 0-5-1 0-1-0 0-2-0 0-1-0 2-2-0 2-3-1 5-2-1 0-1-1 8-4-0 0-0-0	DEBNAM,PAU DNP DNP DNP DNP DNP DNP DNP DNP DNP 0-2-0 DNP 0-2-0 DNP 0-0-0 7-4-2 DNP
CAMPBELL at Kansas State at UNCG vs Cal State Northridge vs Oklahoma State vs UNLV PURDUE VIRGINIA PENN STATE vs Mississippi State vs St. Bonaventure USC UPSTATE MOUNT ST. MARY'S FLORIDA STATE at North Carolina	11/12/10 11/16/10 11/25/10 11/25/10 11/26/10 11/28/10 12/01/10 12/05/10 12/12/10 12/12/10 12/18/10 12/23/10 12/30/10 01/02/11 01/08/11 01/13/11	70-60 57-73 92-70 72-56 56-51 59-71 55-58 54-57 79-69 88-57 76-68 64-53 99-34 71-59 61-64	W W W L L L W W W W W	GARLAND,TY 0-0-0 0-0-1 0-0-1 6-0-0 3-1-0 DNP DNP 9-0-1 4-0-1 0-1-1 3-0-0 16-1-2 5-0-1 0-1-0	PARKER,PRI DNP DNP DNP DNP DNP DNP DNP DNP DNP DNP	DELANEY,MA 20-4-2 22-6-5 23-0-4 17-4-7 16-3-1 30-4-4 9-5-2 26-3-1 18-1-8 19-5-4 19-3-5 17-1-5 12-2-5 13-5-3 28-2-5	BOGGS,BEN 0-0-0 5-1-0 0-0-0 DNP DNP DNP DNP DNP DNP DNP DNP	ATKINS,MAN 0-0-0 7-2-0 5-2-1 0-0-0 DNP 0-2-0 4-1-0 10-2-1 5-0-1 4-3-1 12-4-1 4-3-0 9-2-0	EDDIE, JARE 6-3-2 8-7-0 1-2-1 6-0-1 0-5-1 0-1-0 0-2-0 0-1-0 2-2-0 2-3-1 5-2-1 0-1-1 8-4-0 0-0-0 6-1-0	DEBNAM,PAU DNP DNP DNP DNP DNP DNP DNP DNP 0-2-0 DNP 0-2-0 DNP 0-0-0 7-4-2 DNP DNP
CAMPBELL at Kansas State at UNCG vs Cal State Northridge vs Oklahoma State vs UNLV PURDUE VIRGINIA PENN STATE vs Mississippi State vs St. Bonaventure USC UPSTATE MOUNT ST. MARY'S FLORIDA STATE at North Carolina WAKE FOREST at Maryland	11/12/10 11/16/10 11/25/10 11/25/10 11/26/10 11/28/10 12/01/10 12/05/10 12/12/10 12/12/10 12/12/10 12/23/10 12/30/10 01/02/11 01/08/11 01/15/11 01/15/11	70-60 57-73 92-70 72-56 56-51 59-71 55-58 54-57 79-69 88-57 76-68 64-53 99-34 71-59 61-64 94-65 74-57	W W W U L L L W W W W W W U L	GARLAND,TY 0-0-0 0-0-1 0-0-1 6-0-0 3-1-0 DNP DNP 9-0-1 4-0-1 0-1-1 3-0-0 16-1-2 5-0-1 0-1-0 5-1-0 3-0-0	PARKER,PRI DNP DNP DNP DNP DNP DNP DNP DNP DNP DNP	DELANEY,MA 20-4-2 22-6-5 23-0-4 17-4-7 16-3-1 30-4-4 9-5-2 26-3-1 18-1-8 19-5-4 19-5-4 19-3-5 17-1-5 12-2-5 13-5-3 28-2-5 9-2-9 19-5-7	BOGGS,BEN 0-0-0 5-1-0 DNP DNP DNP DNP DNP DNP DNP DNP	ATKINS,MAN 0-0-0 7-2-0 5-2-1 0-0-0 0-0-0 DNP 0-2-0 4-1-0 10-2-1 5-0-1 4-3-1 12-4-1 4-3-0 9-2-0 16-2-0 6-4-0	EDDIE, JARE 6-3-2 8-7-0 1-2-1 6-0-1 0-5-1 0-1-0 0-2-0 0-1-0 2-2-0 2-3-1 5-2-1 0-1-1 8-4-0 0-0-0 6-1-0 12-5-2 0-0-0	DEBNAM,PAU DNP DNP DNP DNP DNP DNP DNP DNP DNP 0-2-0 DNP 0-2-0 DNP 0-0-0 7-4-2 DNP DNP 0-0-0 7-4-2 DNP 0-0-0
CAMPBELL at Kansas State at UNCG vs Cal State Northridge vs Oklahoma State vs UNLV PURDUE VIRGINIA PENN STATE vs Mississippi State vs St. Bonaventure USC UPSTATE MOUNT ST. MARY'S FLORIDA STATE at North Carolina WAKE FOREST at Maryland LONGWOOD	11/12/10 11/16/10 11/25/10 11/25/10 11/26/10 11/28/10 12/05/10 12/12/10 12/12/10 12/12/10 12/23/10 12/30/10 01/02/11 01/08/11 01/15/11 01/20/11 01/22/11	70-60 57-73 92-70 72-56 56-51 59-71 55-58 54-57 79-69 88-57 76-68 64-53 99-34 71-59 61-64 94-65 74-57 70-52	W W W W L L U W W W W W W W W W W W W W	GARLAND,TY 0-0-0 0-0-1 0-0-1 6-0-0 3-1-0 DNP DNP 9-0-1 4-0-1 0-1-1 3-0-0 16-1-2 5-0-1 0-1-0 5-0-1 0-1-0 3-1-0 3-0-0 3-1-1	PARKER,PRI DNP DNP DNP DNP DNP DNP DNP DNP DNP DNP	DELANEY,MA 20-4-2 22-6-5 23-0-4 17-4-7 16-3-1 30-4-4 9-5-2 26-3-1 18-1-8 19-5-4 19-5-4 19-3-5 17-1-5 12-2-5 13-5-3 28-2-5 9-2-9 19-5-7 23-5-4	BOGGS,BEN 0-0-0 5-1-0 DNP DNP DNP DNP DNP DNP DNP DNP	ATKINS,MAN 0-0-0 7-2-0 5-2-1 0-0-0 0-0-0 DNP 0-2-0 4-1-0 10-2-1 5-0-1 4-3-1 12-4-1 4-3-1 12-4-1 4-3-0 9-2-0 16-2-0 6-4-0 8-1-0	EDDIE, JARE 6-3-2 8-7-0 1-2-1 6-0-1 0-5-1 0-1-0 0-2-0 2-3-1 5-2-1 0-1-1 8-4-0 0-0-0 6-1-0 12-5-2 0-0-0 2-3-1	DEBNAM,PAU DNP DNP DNP DNP DNP DNP DNP DNP 0-2-0 DNP 0-2-0 DNP 0-0-0 7-4-2 DNP 0-0-0 7-4-2 DNP 4-1-1 0-0-0 0-0-0 0-0-0
CAMPBELL at Kansas State at UNCG vs Cal State Northridge vs Oklahoma State vs UNLV PURDUE VIRGINIA PENN STATE vs Mississippi State vs St. Bonaventure USC UPSTATE MOUNT ST. MARY'S FLORIDA STATE at North Carolina WAKE FOREST at Maryland LONGWOOD at Georgia Tech	11/12/10 11/16/10 11/25/10 11/25/10 11/26/10 11/28/10 12/05/10 12/05/10 12/12/10 12/12/10 12/18/10 12/23/10 12/30/10 01/02/11 01/08/11 01/15/11 01/22/11 1/25/11	70-60 57-73 92-70 72-56 56-51 59-71 55-58 54-57 79-69 88-57 76-68 64-53 99-34 71-59 61-64 94-65 74-65 74-57 70-52 57-72	W W W W L U U W W W W W W W W W W W W W	GARLAND,TY 0-0-0 0-0-1 0-0-1 6-0-0 3-1-0 DNP DNP 9-0-1 4-0-1 0-1-1 3-0-0 16-1-2 5-0-1 0-1-0 5-1-0 3-0-0 3-0-0 3-0-0 3-0-0 3-0-0 3-1-1 DNP	PARKER,PRI DNP DNP DNP DNP DNP DNP DNP DNP DNP DNP	DELANEY,MA 20-4-2 22-6-5 23-0-4 17-4-7 16-3-1 30-4-4 9-5-2 26-3-1 18-1-8 19-5-4 19-5-4 19-5-4 19-5-4 19-5-4 19-5-5 12-2-5 13-5-3 28-2-5 9-2-9 19-5-7 23-5-4 8-1-5	BOGGS,BEN 0-0-0 0-0-0 5-1-0 DNP DNP DNP DNP DNP DNP DNP DNP	ATKINS,MAN 0-0-0 7-2-0 5-2-1 0-0-0 DNP 0-2-0 4-1-0 10-2-1 5-0-1 4-3-1 12-4-1 4-3-0 9-2-0 16-2-0 6-4-0 8-1-0 2-3-1	EDDIE, JARE 6-3-2 8-7-0 1-2-1 6-0-1 0-5-1 0-1-0 0-2-0 2-2-0 2-3-1 5-2-1 0-1-1 8-4-0 0-0-0 6-1-0 12-5-2 0-0-0 2-3-1 0-0-0	DEBNAM,PAU DNP DNP DNP DNP DNP DNP DNP DNP 0-2-0 DNP 0-2-0 DNP 0-2-0 DNP 0-2-0 DNP 0-2-0 DNP 0-2-0 DNP 0-2-0 DNP 0-2-0 DNP 0-2-0 DNP 0-2-0 DNP 0-0-0 0-0-0 0-0-0 DNP
CAMPBELL at Kansas State at UNCG vs Cal State Northridge vs Oklahoma State vs UNLV PURDUE VIRGINIA PENN STATE vs Mississippi State vs St. Bonaventure USC UPSTATE MOUNT ST. MARY'S FLORIDA STATE at North Carolina WAKE FOREST at Maryland LONGWOOD at Georgia Tech MIAMI	11/12/10 11/16/10 11/25/10 11/25/10 11/26/10 11/28/10 12/05/10 12/05/10 12/12/10 12/12/10 12/13/10 12/23/10 12/30/10 01/02/11 01/08/11 01/15/11 01/22/11 1/22/11 01/30/11	70-60 57-73 92-70 72-56 56-51 55-58 54-57 79-69 88-57 76-68 64-53 99-34 71-59 61-64 94-65 74-57 70-52 57-72 72-68	W W W W L L W W W W W W W W W W W W U L W	GARLAND,TY 0-0-0 0-0-1 0-0-1 6-0-0 3-1-0 DNP DNP 9-0-1 4-0-1 0-1-1 3-0-0 16-1-2 5-0-1 0-1-0 5-1-0 3-0-0 3-1-1 DNP 6-0-0	PARKER,PRI DNP DNP DNP DNP DNP DNP DNP DNP DNP DNP	DELANEY,MA 20-4-2 22-6-5 23-0-4 17-4-7 16-3-1 30-4-4 9-5-2 26-3-1 18-1-8 19-5-4 19-5-4 19-5-4 19-5-4 19-5-4 19-5-4 19-5-5 12-2-5 13-5-3 28-2-5 9-2-9 19-5-7 23-5-4 8-1-5 14-1-4	BOGGS,BEN 0-0-0 0-0-0 DNP DNP DNP DNP DNP DNP DNP DNP	ATKINS,MAN 0-0-0 7-2-0 5-2-1 0-0-0 DNP 0-2-0 4-1-0 10-2-1 5-0-1 4-3-1 12-4-1 4-3-0 9-2-0 16-2-0 6-4-0 8-1-0 2-3-1 3-0-0	EDDIE, JARE 6-3-2 8-7-0 1-2-1 6-0-1 0-5-1 0-1-0 0-2-0 0-1-0 2-2-0 2-3-1 5-2-1 0-1-1 8-4-0 0-0-0 6-1-0 12-5-2 0-0-0 2-3-1 0-0-0 1-1-0	DEBNAM,PAU DNP DNP DNP DNP DNP DNP DNP DNP 0-2-0 DNP
CAMPBELL at Kansas State at UNCG vs Cal State Northridge vs Oklahoma State vs UNLV PURDUE VIRGINIA PENN STATE vs Mississippi State vs St. Bonaventure USC UPSTATE MOUNT ST. MARY'S FLORIDA STATE at North Carolina WAKE FOREST at Maryland LONGWOOD at Georgia Tech MIAMI at NC State	11/12/10 11/16/10 11/25/10 11/25/10 11/26/10 11/28/10 12/05/10 12/05/10 12/12/10 12/12/10 12/12/10 12/23/10 12/23/10 12/23/10 01/02/11 01/08/11 01/22/11 01/22/11 1/25/11 01/30/11 02/02/11	70-60 57-73 92-70 72-56 56-51 55-58 54-57 79-69 88-57 76-68 64-53 99-34 71-59 61-64 94-65 74-57 70-52 57-72 72-68 77-69	W W W W L L W W W W W W W W W W W W W W	GARLAND,TY 0-0-0 0-0-1 0-0-1 6-0-0 3-1-0 DNP DNP 9-0-1 4-0-1 0-1-1 3-0-0 16-1-2 5-0-1 0-1-0 5-1-0 3-0-0 3-1-1 DNP 6-0-0 0-1 0-1 0-1 0-1 0-1 0-1 0-1	PARKER,PRI DNP DNP DNP DNP DNP DNP DNP DNP DNP DNP	DELANEY,MA 20-4-2 22-6-5 23-0-4 17-4-7 16-3-1 30-4-4 9-5-2 26-3-1 18-1-8 19-5-4 19-3-5 17-1-5 12-2-5 13-5-3 28-2-5 9-2-9 19-5-7 23-5-4 8-1-5 14-1-4 22-2-4	BOGGS,BEN 0-0-0 0-0-0 DNP DNP DNP DNP DNP DNP DNP DNP	ATKINS,MAN 0-0-0 0-0-0 5-2-1 0-0-0 DNP 0-2-0 4-1-0 10-2-1 5-0-1 4-3-1 12-4-1 4-3-0 9-2-0 16-2-0 6-4-0 8-1-0 2-3-1 3-0-0 6-4-0	EDDIE, JARE 6-3-2 8-7-0 1-2-1 6-0-1 0-5-1 0-1-0 0-2-0 0-1-0 2-2-0 2-3-1 5-2-1 0-1-1 8-4-0 0-0-0 6-1-0 12-5-2 0-0-0 2-3-1 0-0-0 1-1-0 2-3-1 0-0-0 1-1-0 2-2-1	DEBNAM,PAU DNP DNP DNP DNP DNP DNP DNP DNP 0-2-0 DNP 0-2-0 DNP 0-2-0 DNP 0-2-0 DNP 0-2-0 DNP 0-2-0 DNP 0-2-0 DNP 0-0-0 7-4-2 DNP DNP 0-0-0 0-0-0 DNP DNP DNP DNP
CAMPBELL at Kansas State at UNCG vs Cal State Northridge vs Oklahoma State vs UNLV PURDUE VIRGINIA PENN STATE vs Mississippi State vs St. Bonaventure USC UPSTATE MOUNT ST. MARY'S FLORIDA STATE at North Carolina WAKE FOREST at Maryland LONGWOOD at Georgia Tech MIAMI at NC State at Boston College	11/12/10 11/16/10 11/25/10 11/25/10 11/26/10 11/28/10 12/01/10 12/05/10 12/12/10 12/12/10 12/12/10 12/23/10 12/23/10 12/23/10 01/02/11 01/08/11 01/22/11 01/22/11 01/30/11 02/02/11 2-5-11	70-60 57-73 92-70 72-56 56-51 59-71 55-58 54-57 79-69 88-57 76-68 64-53 99-34 71-59 61-64 94-65 74-57 70-52 57-72 72-68 77-69 56-58	W W W W L L L W W W W W W W W W U L L	GARLAND,TY 0-0-0 0-0-1 0-0-1 6-0-0 3-1-0 DNP DNP 9-0-1 4-0-1 0-1-1 3-0-0 16-1-2 5-0-1 0-1-0 5-1-0 3-0-0 3-1-1 DNP 6-0-0 0-0-0 0-0-0 0-0-0 0-0-0 0-0-0 0-0-0 0-0-0 0-0-0 0-0-0 0-0-1 0-1	PARKER,PRI DNP DNP DNP DNP DNP DNP DNP DNP DNP DNP	DELANEY,MA 20-4-2 22-6-5 23-0-4 17-4-7 16-3-1 30-4-4 9-5-2 26-3-1 18-1-8 19-5-4 19-5-4 19-3-5 17-1-5 12-2-5 13-5-3 28-2-5 9-2-9 19-5-7 23-5-4 8-1-5 14-1-4 22-2-4 19-4-0	BOGGS,BEN 0-0-0 0-0-0 DNP DNP DNP DNP DNP DNP DNP DNP	ATKINS, MAN 0-0-0 0-0-0 5-2-1 0-0-0 DNP 0-2-0 4-1-0 10-2-1 5-0-1 4-3-1 12-4-1 4-3-0 9-2-0 16-2-0 6-4-0 8-1-0 2-3-1 3-0-0 6-4-0 0-3-0	EDDIE, JARE 6-3-2 8-7-0 1-2-1 6-0-1 0-5-1 0-1-0 0-2-0 0-1-0 2-2-0 2-3-1 5-2-1 0-1-1 8-4-0 0-0-0 6-1-0 12-5-2 0-0-0 2-3-1 0-0-0 1-1-0 2-2-1 0-1-0 1-1-0 2-2-1 0-1-0	DEBNAM,PAU DNP DNP DNP DNP DNP DNP DNP DNP 0-2-0 DNP 0-2-0 DNP 0-2-0 DNP 0-2-0 DNP 0-2-0 DNP 0-2-0 DNP 0-2-0 DNP 0-0-0 0-0-0 DNP DNP 0-0-0 DNP DNP 0-0-0 DNP
CAMPBELL at Kansas State at UNCG vs Cal State Northridge vs Oklahoma State vs UNLV PURDUE VIRGINIA PENN STATE vs Mississippi State vs St. Bonaventure USC UPSTATE MOUNT ST. MARY'S FLORIDA STATE at North Carolina WAKE FOREST at Maryland LONGWOOD at Georgia Tech MIAMI at NC State at Boston College GEORGIA TECH	11/12/10 11/16/10 11/25/10 11/25/10 11/26/10 11/28/10 12/01/10 12/05/10 12/12/10 12/12/10 12/12/10 12/12/10 12/23/10 12/23/10 01/02/11 01/08/11 01/15/11 01/22/11 1/25/11 01/30/11 02/02/11 2-5-11 02/13/11	70-60 57-73 92-70 72-56 56-51 59-71 55-58 54-57 79-69 88-57 76-68 64-53 99-34 71-59 61-64 94-65 74-57 70-52 57-72 72-68 77-69 56-58 102-77	W W W W L L L W W W W W W W W W U L L	GARLAND,TY 0-0-0 0-0-1 0-0-1 6-0-0 3-1-0 DNP DNP 9-0-1 4-0-1 0-1-1 3-0-0 16-1-2 5-0-1 0-1-0 5-1-0 3-0-0 3-1-1 DNP 6-0-0 0-0-0 0-0-0 0-0-0 3-1-1	PARKER,PRI DNP DNP DNP DNP DNP DNP DNP DNP DNP DNP	DELANEY,MA 20-4-2 22-6-5 23-0-4 17-4-7 16-3-1 30-4-4 9-5-2 26-3-1 18-1-8 19-5-4 19-5-4 19-3-5 17-1-5 12-2-5 13-5-3 28-2-5 9-2-9 19-5-7 23-5-4 8-1-5 14-1-4 22-2-4 19-4-0 33-6-5	BOGGS,BEN 0-0-0 0-0-0 DNP DNP DNP DNP DNP DNP DNP DNP	ATKINS,MAN 0-0-0 0-0-0 7-2-0 5-2-1 0-0-0 DNP 0-2-0 4-1-0 10-2-1 5-0-1 4-3-1 12-4-1 4-3-1 12-4-1 4-3-0 9-2-0 16-2-0 6-4-0 8-1-0 2-3-1 3-0-0 6-4-0 0-3-0 0-3-0 0-2-1 0-2-0 0-2-0 0-2-0 0-2-0 0-2-0 0-2-1 0-2-0 0-2-0 0-2-1 0-2-0 0-2-1 0-2-1 0-2-1 0-2-1 0-2-1 0-2-1 0-2-1 0-2-1 0-2-1 0-2-1 0-2-1 0-2-1 0-2-1 0-2-1 0-2-0 0-2-0 0-2-1 0-2-1 0-2-1 0-2-0 0-2-1 0-2-1 0-2-0 0-2-0 0-2-1 0-2-1 0-2-0 0-2-0 0-2-0 0-2-1 0-2-1 0-2-1 0-2-0 0-2-0 0-2-0 0-2-0 0-2-0 0-2-0 0-2-0 0-2-0 0-2-1 0-2-1 0-2-0 0-	EDDIE, JARE 6-3-2 8-7-0 1-2-1 6-0-1 0-5-1 0-1-0 0-2-0 0-1-0 2-2-0 2-3-1 5-2-1 0-1-1 8-4-0 0-0-0 6-1-0 12-5-2 0-0-0 2-3-1 0-0-0 2-3-1 0-0-0 1-1-0 2-2-1 0-0-0 1-1-0 2-2-1 0-1-0 0-2-0 0-1-0 0-2-0 0-1-0 0-2-0 0-1-1 0-1-0 0-2-0 0-1-0 0-2-0 0-1-0 0-2-0 0-1-0 0-2-0 0-1-0 0-2-0 0-1-0 0-2-0 0-1-0 0-2-0 0-1-0 0-2-0 0-1-0 0-2-0 0-1-0 0-2-0 0-1-0 0-2-0 0-1-0 0-2-0 0-1-0 0-2-0 0-1-0 0-2-0 0-1-0 0-2-0 0-1-0 0-2-0 0-1-0 0-2-0 0-1-1 0-1-1 0-1-1 0-1-1 0-1-1 0-1-1 0-1-0 0-2-0 0-1-1 0-1-1 0-1-1 0-1-1 0-1-1 0-1-1 0-1-1 0-1-1 0-1-1 0-1-1 0-1-1 0-1-0 0-2-1 0-1-1 0-1-1 0-2-2 0-0 0-2-3-1 0-1-1 0-2-2 0-0 0-2-3-1 0-1-0 0-2-2-1 0-1-0 0-2-2-1 0-0-0 0-2-3-1 0-1-0 0-2-3-1 0-1-0 0-2-3-1 0-1-0 0-2-3-1 0-1-0 0-2-3-1 0-0-0 0-2-3-1 0-0-0 0-2-3-1 0-0-0 0-2-3-1 0-0-0 0-2-2-1 0-0-0 0-2-2-1 0-0-0 0-2-2-1 0-0-0 0-2-2-1 0-0-0 0-2-2-1 0-0-0 0-2-2-1 0-0-0 0-2-2-1 0-0-0 0-2-2-1 0-0-0 0-2-2-1 0-0-0 0-2-2-1 0-0-0 0-2-2-1 0-0-0 0-2-0 0-0-0 0-2-0 0-0-0 0-2-0 0-0-0 0-2-0 0-0-0 0-2-0 0-0-0 0-2-0 0-0-0 0-2-0 0-0-0 0-2-0 0-0-0 0-2-0 0-0-0 0-2-0 0-2-0 0-0 0	DEBNAM,PAU DNP DNP DNP DNP DNP DNP DNP DNP 0-2-0 DNP 0-2-0 DNP 0-2-0 DNP 0-2-0 DNP 0-0-0 7-4-2 DNP 0-0-0 7-4-2 DNP 0-0-0 0-0-0 7-4-2 DNP DNP DNP DNP DNP 2-0-0
CAMPBELL at Kansas State at UNCG vs Cal State Northridge vs Oklahoma State vs UNLV PURDUE VIRGINIA PENN STATE vs Mississippi State vs St. Bonaventure USC UPSTATE MOUNT ST. MARY'S FLORIDA STATE at North Carolina WAKE FOREST at Maryland LONGWOOD at Georgia Tech MIAMI at NC State at Boston College	11/12/10 11/16/10 11/25/10 11/25/10 11/26/10 11/28/10 12/01/10 12/05/10 12/12/10 12/12/10 12/12/10 12/12/10 12/23/10 12/30/10 01/02/11 01/08/11 01/15/11 01/20/11 01/22/11 1/25/11 02/02/11 2-5-11 02/13/11 02/15/11 02/15/11 02/19/11	70-60 57-73 92-70 72-56 56-51 59-71 55-58 54-57 79-69 88-57 76-68 64-53 99-34 71-59 61-64 94-65 74-57 70-52 57-72 72-68 77-69 56-58 102-77 91-83 54-61	W W W W L L L W W W W W U U U W W W L W W U L W	GARLAND,TY 0-0-0 0-0-0 0-0-1 0-0-1 6-0-0 3-1-0 DNP DNP 9-0-1 4-0-1 0-1-1 3-0-0 16-1-2 5-0-1 0-1-0 5-0-1 0-1-0 3-1-0 3-0-0 3-1-1 DNP 6-0-0 0-0-0 0-0-0 0-0-0 0-0-0 0-0-0 0-0-0 0-0-0 0-0-0 0-0-0 0-0-0 0-0-0 0-0-0 0-0-1 0-1-1 0-1-1 0-1-1 0-1-0 0-1-1 0-1-1 0-1-0 0-1-1 0-1-0 0-1-1 0-1-0 0-1-1 0-1-0 0-1-1 0-1-0 0-1-0 0-1-1 0-1-0 0-1-0 0-1-1 0-1-0 0-1-0 0-1-0 0-1-0 0-1-1 0-1-0 0-1-0 0-1-0 0-1-1 0-1-0 0-0 0	PARKER,PRI DNP DNP DNP DNP DNP DNP DNP DNP DNP DNP	DELANEY,MA 20-4-2 22-6-5 23-0-4 17-4-7 16-3-1 30-4-4 9-5-2 26-3-1 18-1-8 19-5-4 19-3-5 17-1-5 12-2-5 13-5-3 28-2-5 9-2-9 19-5-7 23-5-4 8-1-5 14-1-5 14-1-5 14-1-5 14-1-4 22-2-4 19-4-0 33-6-5 22-1-3	BOGGS,BEN 0-0-0 5-1-0 DNP DNP DNP DNP DNP DNP DNP DNP	ATKINS,MAN 0-0-0 7-2-0 5-2-1 0-0-0 DNP 0-2-0 4-1-0 10-2-1 5-0-1 4-3-1 12-4-1 4-3-0 9-2-0 16-2-0 6-4-0 8-1-0 2-3-1 3-0-0 6-4-0 0-3-0 0-2-0 0-1-0 0-0-0 0-0 0-0 0-0 0-0 0-	EDDIE, JARE 6-3-2 8-7-0 1-2-1 6-0-1 0-5-1 0-1-0 0-2-0 2-2-0 2-3-1 5-2-1 0-1-1 8-4-0 0-0-0 6-1-0 12-5-2 0-0-0 2-3-1 0-0-0 12-5-2 0-0-0 2-3-1 0-0-0 1-1-0 2-2-1 0-1-0 0-2-0 1-1-0 DNP	DEBNAM,PAU DNP DNP DNP DNP DNP DNP DNP DNP 0-2-0 DNP 0-2-0 DNP 0-0-0 7-4-2 DNP 0-0-0 7-4-2 DNP 0-0-0 0-7-4-2 DNP 0-0-0 0-7-4-2 DNP 0-0-0 DNP 0-0-0 DNP 0-0-0 DNP 0-0-0 DNP 0-0-0 DNP 0-0-0 DNP 0-0-0 DNP 0-0-0 DNP 0-0-0 DNP
CAMPBELL at Kansas State at UNCG vs Cal State Northridge vs Oklahoma State vs UNLV PURDUE VIRGINIA PENN STATE vs Mississippi State vs St. Bonaventure USC UPSTATE MOUNT ST. MARY'S FLORIDA STATE at North Carolina WAKE FOREST at Maryland LONGWOOD at Georgia Tech MIAMI at NC State at Boston College GEORGIA TECH MARYLAND at Viginia at Wake Forest	11/12/10 11/16/10 11/25/10 11/25/10 11/26/10 11/28/10 12/05/10 12/10/10 12/12/10 12/12/10 12/12/10 12/12/10 12/23/10 12/30/10 01/02/11 01/08/11 01/20/11 01/20/11 01/20/11 01/20/11 01/20/11 02/02/11 2-5-11 02/13/11 02/15/11 02/15/11 02/19/11 02/22/11	70-60 57-73 92-70 72-56 56-51 59-71 55-58 54-57 79-69 88-57 76-68 64-53 99-34 71-59 61-64 94-65 74-57 70-52 57-72 72-68 77-69 56-58 102-77 91-83 54-61 76-62	W W W U L L L W W W W W W W U U W W W U L W W W	GARLAND,TY 0-0-0 0-0-0 0-0-1 0-0-1 6-0-0 3-1-0 DNP DNP 9-0-1 4-0-1 0-1-1 3-0-0 16-1-2 5-0-1 0-1-0 5-1-0 3-0-0 3-1-1 DNP 6-0-0 0-0-0 0-0-0 0-0-0 0-0-0 0-0-0 0-0-0 0-0-0 0-0-0 0-0-0 0-0-0 0-0-0 0-0-0 0-0-0 0-0-0 0-0-0 0-0-1 0-1	PARKER,PRI DNP DNP DNP DNP DNP DNP DNP DNP DNP DNP	DELANEY,MA 20-4-2 22-6-5 23-0-4 17-4-7 16-3-1 30-4-4 9-5-2 26-3-1 18-1-8 19-5-4 19-3-5 17-1-5 12-2-5 13-5-3 28-2-5 9-2-9 19-5-7 23-5-4 8-1-5 14-1-4 22-2-4 19-4-0 33-6-5 22-6-5 22-6-5 22-6-5 22-1-3 17-5-3	BOGGS,BEN 0-0-0 5-1-0 DNP DNP DNP DNP DNP DNP DNP DNP	ATKINS, MAN 0-0-0 7-2-0 5-2-1 0-0-0 DNP 0-2-0 4-1-0 10-2-1 5-0-1 4-3-1 12-4-1 4-3-1 12-4-1 4-3-0 9-2-0 16-2-0 6-4-0 8-1-0 2-3-1 3-0-0 6-4-0 0-3-0 0-2-0 0-2-0 0-1-0 0-2-0 2-1-0	EDDIE, JARE 6-3-2 8-7-0 1-2-1 6-0-1 0-5-1 0-1-0 0-2-0 2-2-0 2-3-1 5-2-1 0-1-1 8-4-0 0-0-0 6-1-0 12-5-2 0-0-0 2-3-1 0-0-0 12-5-2 0-0-0 2-3-1 0-0-0 12-5-2 0-0-0 12-1-0 1-10 1-10 0-2-0 1-10 1-	DEBNAM,PAU DNP DNP DNP DNP DNP DNP DNP DNP 0-2-0 DNP 0-2-0 DNP 0-0-0 7-4-2 DNP 0-0-0 7-4-2 DNP 0-0-0 0-7-4-2 DNP 0-0-0 0-0-0 0-0-0 0-0-0 0-0-0 DNP 0-0-0 DNP 0-0-0 DNP 0-0-0 DNP 0-0-0 DNP 0-0-0 DNP 0-0-0 DNP 0-0-0 DNP 0-0-0 DNP 0-0-0 DNP 0-0-0 DNP 0-0-0 DNP 0-0-0 DNP 0-0-0 DNP 0-0-0 DNP 0-0-0 DNP 0-0-0 DNP 0-0-0 0-0 0-0-0 0-0 0-0 0-0 0-0-0 000000
CAMPBELL at Kansas State at UNCG vs Cal State Northridge vs Oklahoma State vs UNLV PURDUE VIRGINIA PENN STATE vs Mississippi State vs St. Bonaventure USC UPSTATE MOUNT ST. MARY'S FLORIDA STATE at North Carolina WAKE FOREST at Maryland LONGWOOD at Georgia Tech MIAMI at NC State at Boston College GEORGIA TECH MARYLAND at Virginia at Wake Forest DUKE	11/12/10 11/16/10 11/25/10 11/25/10 11/26/10 11/28/10 12/05/10 12/05/10 12/12/10 12/18/10 12/23/10 12/30/10 01/02/11 01/08/11 01/20/11 01/20/11 01/22/11 01/20/11 01/22/11 02/02/11 2-5-11 02/13/11 02/15/11 02/15/11 02/22/11 02/22/11	$\begin{array}{c} 70-60\\ 57-73\\ 92-70\\ 72-56\\ 56-51\\ 59-71\\ 55-58\\ 54-57\\ 79-69\\ 88-57\\ 76-68\\ 64-53\\ 99-34\\ 71-59\\ 61-64\\ 99-34\\ 71-59\\ 61-64\\ 94-65\\ 74-57\\ 70-52\\ 57-72\\ 72-68\\ 77-69\\ 56-58\\ 102-77\\ 91-83\\ 54-61\\ 76-62\\ 64-60\\ \end{array}$	W W W W U L W	GARLAND,TY 0-0-0 0-0-0 0-0-1 0-0-1 6-0-0 3-1-0 DNP DNP 9-0-1 4-0-1 0-1-1 3-0-0 16-1-2 5-0-1 0-1-0 5-1-0 3-0-0 3-0-0 3-0-0 3-1-1 DNP 6-0-0 0-0-0 0-0-0 3-1-1 2-0-0 0-0-1 0-0-0 0-0-1 0-0-0 0-0-0 0-0-0 0-0-0 0-0-0 0-0-0 0-0-0 0-0-0 0-0-0 0-0-1 0-1	PARKER,PRI DNP DNP DNP DNP DNP DNP DNP DNP DNP DNP	DELANEY,MA 20-4-2 22-6-5 22-6-5 23-0-4 17-4-7 16-3-1 30-4-4 9-5-2 26-3-1 18-1-8 19-5-4 19-5-4 19-5-4 19-5-4 19-5-5 12-2-5 13-5-3 28-2-5 9-2-9 19-5-7 23-5-4 8-1-5 14-1-4 22-2-4 19-4-0 33-6-5 22-6-5 22-6-5 22-1-3 17-5-3 11-7-4	BOGGS,BEN 0-0-0 0-0-0 D-0-0 DNP DNP DNP DNP DNP DNP DNP DNP	ATKINS, MAN 0-0-0 7-2-0 5-2-1 0-0-0 DNP 0-2-0 4-1-0 10-2-1 5-0-1 4-3-1 12-4-1 4-3-1 12-4-1 4-3-0 9-2-0 16-2-0 6-4-0 8-1-0 2-3-1 3-0-0 6-4-0 0-3-0 0-2-0 0-2-0 0-1-0 0-2-0 0-1-0 0-2-1 0-2-1 0-2-1 0-2-1 0-2-1 0-2-0 0-0-0 0-2-10 0-0-0 0-0-0 0-0 0-0 0-0 0-0 0	EDDIE, JARE 6-3-2 8-7-0 1-2-1 6-0-1 0-5-1 0-1-0 0-2-0 2-2-0 2-3-1 5-2-1 0-1-1 8-4-0 0-0-0 6-1-0 12-5-2 0-0-0 2-3-1 0-0-0 12-5-2 0-0-0 1-1-	DEBNAM,PAU DNP DNP DNP DNP DNP DNP DNP DNP 0-2-0 DNP 0-2-0 DNP 0-2-0 DNP 0-2-0 DNP 0-2-0 DNP 0-2-0 DNP 0-2-0 DNP 0-0-0 0-0-0 0 DNP 0-0-0 0 DNP 0-0-0 0 DNP 0-0-0 0 DNP 0-0-0 0 DNP 0-0-0 0 0-0-0 0 DNP DNP 0 DNP DNP DNP DNP DNP DNP DNP DNP DNP DNP
CAMPBELL at Kansas State at UNCG vs Cal State Northridge vs Oklahoma State vs UNLV PURDUE VIRGINIA PENN STATE vs Mississippi State vs St. Bonaventure USC UPSTATE MOUNT ST. MARY'S FLORIDA STATE at North Carolina WAKE FOREST at Maryland LONGWOOD at Georgia Tech MIAMI at NC State at Boston College GEORGIA TECH MARYLAND at Virginia at Wake Forest DUKE BOSTON COLLEGE	11/12/10 11/16/10 11/25/10 11/25/10 11/26/10 11/28/10 12/05/10 12/05/10 12/12/10 12/12/10 12/18/10 12/23/10 12/30/10 01/02/11 01/08/11 01/20/11 01/22/11 01/20/11 01/22/11 02/02/11 02/02/11 02/15/11 02/15/11 02/15/11 02/22/11 02/26/11 02/26/11 03/01/11	70-60 57-73 92-70 72-56 56-51 59-71 55-58 54-57 79-69 88-57 76-68 64-53 99-34 71-59 61-64 94-65 74-65 74-65 74-65 77-69 56-58 102-77 91-83 54-61 76-62 64-60 61-76	W L W W W L L L W W W W W W W W W W W W	GARLAND,TY 0-0-0 0-0-0 0-0-1 0-0-1 6-0-0 3-1-0 DNP DNP 9-0-1 4-0-1 0-1-1 3-0-0 16-1-2 5-0-1 0-1-0 5-1-0 3-0-0 3-1-1 DNP 6-0-0 0-0-0 3-1-1 2-0-0 0-0-1 0-0-1 0-0-0 0-0-1 0-1-1 0-1-1 0-1-1 0-1-0 0-1-0 0-1-1 0-1-0 0-1-1 0-1-1 0-1-0 0-1-1 0-1-0 0-1-1 0-1-1 0-1-0 0-1-1 0-1-1 0-1-1 0-1-0 0-0-0 0-	PARKER,PRI DNP DNP DNP DNP DNP DNP DNP DNP DNP DNP	DELANEY,MA 20-4-2 22-6-5 22-6-5 23-0-4 17-4-7 16-3-1 30-4-4 9-5-2 26-3-1 18-1-8 19-5-4 19-5-4 19-5-4 19-5-4 19-5-4 19-5-3 28-2-5 9-2-9 19-5-7 23-5-4 8-1-5 14-1-4 22-2-4 19-4-0 33-6-5 22-6-5 22-1-3 11-7-4 17-5-3	BOGGS,BEN 0-0-0 0-0-0 DNP DNP DNP DNP DNP DNP DNP DNP	ATKINS, MAN 0-0-0 7-2-0 5-2-1 0-0-0 DNP 0-2-0 4-1-0 10-2-1 5-0-1 4-3-1 12-4-1 4-3-1 12-4-1 4-3-0 9-2-0 16-2-0 6-4-0 8-1-0 2-3-1 3-0-0 6-4-0 0-3-0 0-2-0 0-1-0 0-2-0 0-1-0 0-2-0 0-1-0 0-2-0 0-1-0 0-2-0 0-1-0 0-2-0 0-1-0 0-2-0 0-1-0 0-0-0 0-2-0 0-1-0 0-0-0 0-2-0 0-1-0 0-0-0 0	EDDIE, JARE 6-3-2 8-7-0 1-2-1 6-0-1 0-5-1 0-1-0 0-2-0 0-1-0 2-2-0 2-3-1 5-2-1 0-1-1 8-4-0 0-0-0 6-1-0 12-5-2 0-0-0 2-3-1 0-0-0 1-1-0 2-2-1 0-1-0 0-2-0 1-1-0 DNP 17-9-1 0-1-0 0-0-0 1-1-0 0-1-0 0-1-0 0-2-0 1-1-0 0-2-0 0-1-1 0-1-0 0-2-1 0-1-1 0-1-1 0-1-1 0-1-0 0-0-0 0-1-0 0-1-0 0-0-0 0-1-1 0-1-0 0-1-0 0-0-0 0-1-1 0-1-0 0-0-0 0-1-1 0-1-1 0-1-1 0-1-0 0-0-0 0-1-1 0-1-1 0-1-1 0-1-1 0-1-1 0-0-0 0-1-1 0-1-0 0-0-0 0-1-1 0-1-1 0-1-0 0-0-0 0-1-1 0-1-0 0-0-0 0-1-0 0-1-1 0-1-1 0-1-1 0-1-1 0-1-1 0-1-1 0-1-1 0-1-0 0-0-0 0-1-0 0-1-0 0-1-0 0-1-1 0-0-0 0-1-0 0-1-0 0-1-0 0-0-0 0-1-0 0-1-0 0-1-0 0-0-0 0-1-1 0-1-0 0-0-0 0-1-1 0-1-0 0-0-0 0-1-1 0-1-0 0-1-0 0-0-0 0-1-1 0-1-0 0-0-0 0-1-1 0-1-0 0-0-0 0-1-1 0-1-0 0-2-2-1 0-1-0 0-1-0 0-2-2-1 0-1-0 0-2-0 0-1-0 0-1-0 0-2-0 0-1-0 0-2-0 0-1-0 0-2-0 0-1-0 0-2-0 0-1-0 0-2-0 0-1-0 0-1-0 0-2-0 0-1-0 0-1-0 0-1-0 0-2-0 0-1-0 0-1-0 0-1-0 0-1-0 0-1-0 0-1-0 0-1-0 0-1-0 0-1-0 0-1-0 0-1-0 0-1-0 0-1-0 0-1-0 0-1-0 0-1-0 0-0-0 0-1-0 0-1-0 0-0-0 0-1-0 0-0-0 0-1-0 0-0-0 0-1-0 0-0-0 0-1-0 0-0-0 0-1-0 0-0-0 0-1-0 0-0-0 0-1-0 0-0-0 0-1-0 0-0-0 0-1-0 0-0-0 0-1-0 0-0-0 0-1-0 0-0-0 0-1-0 0-0-0 0-1-0 0-0-0 0-0-0 0-1-0 0-0-0 0-0-0 0-0-0 0-0-0 0-0-0 0-0-0 0-0-0 0-0-0 0-0-0 0-1-0 0-0-0	DEBNAM,PAU DNP DNP DNP DNP DNP DNP DNP DNP 0-2-0 DNP 0-2-0 DNP 0-2-0 DNP 0-2-0 DNP 0-2-0 DNP 0-2-0 DNP 0-2-0 DNP 0-2-0 DNP 0-2-0 DNP 0-2-0 DNP 0-0-0 0-0-0 0-0-0 DNP 0-0-0 0-0-0 0-0-0 0-0-0 DNP 0-0-0 0-000000
CAMPBELL at Kansas State at UNCG vs Cal State Northridge vs Oklahoma State vs UNLV PURDUE VIRGINIA PENN STATE vs Mississippi State vs St. Bonaventure USC UPSTATE MOUNT ST. MARY'S FLORIDA STATE at North Carolina WAKE FOREST at Maryland LONGWOOD at Georgia Tech MIAMI at NC State at Boston College GEORGIA TECH MARYLAND at Virginia at Wake Forest DUKE BOSTON COLLEGE at Clemson	11/12/10 11/16/10 11/25/10 11/25/10 11/26/10 11/28/10 12/05/10 12/05/10 12/12/10 12/12/10 12/12/10 12/13/10 12/23/10 12/30/10 01/02/11 01/08/11 01/22/11 01/20/11 01/30/11 02/02/11 02/02/11 02/15/11 02/22/11 02/26/11 03/01/11 3/5/11	$\begin{array}{c} 70-60\\ 57-73\\ 92-70\\ 72-56\\ 56-51\\ 59-71\\ 55-58\\ 54-57\\ 79-69\\ 88-57\\ 76-68\\ 64-53\\ 99-34\\ 71-59\\ 61-64\\ 94-65\\ 74-57\\ 70-52\\ 57-72\\ 72-68\\ 77-69\\ 56-58\\ 102-77\\ 91-83\\ 54-61\\ 76-62\\ 64-60\\ 61-76\\ 60-69\\ \end{array}$	W W W W W W W W W W W W W W W W W U W W W U L W W U L W W L L W W L L L L	GARLAND,TY 0-0-0 0-0-0 0-0-1 0-0-1 6-0-0 3-1-0 DNP 9-0-1 4-0-1 0-1-1 3-0-0 16-1-2 5-0-1 0-1-0 5-1-0 3-0-0 3-1-1 DNP 6-0-0 0-0-0 0-0-0 3-1-1 2-0-0 0-0-0 0-0-1 0-0-0 0-0-1 0-0-0 0-0-1 0-0-0 0-0-1 0-1	PARKER,PRI DNP DNP DNP DNP DNP DNP DNP DNP DNP DNP	DELANEY,MA 20-4-2 22-6-5 23-0-4 17-4-7 16-3-1 30-4-4 9-5-2 26-3-1 18-1-8 19-5-4 19-5-4 19-5-4 19-5-4 19-5-4 19-5-5 17-1-5 12-2-5 13-5-3 28-2-5 9-2-9 19-5-7 23-5-4 8-1-5 14-1-4 22-2-4 19-4-0 33-6-5 22-6-5 22-1-3 11-7-4 17-5-3 19-3-2	BOGGS,BEN 0-0-0 0-0-0 DNP DNP DNP DNP DNP DNP DNP DNP	ATKINS, MAN 0-0-0 0-0-0 5-2-1 0-0-0 DNP 0-2-0 4-1-0 10-2-1 5-0-1 4-3-1 12-4-1 4-3-1 12-4-1 4-3-0 9-2-0 16-2-0 6-4-0 8-1-0 2-3-1 3-0-0 6-4-0 0-3-0 0-2-0 0-1-0 0-2-0 0-1-0 0-2-0 0	EDDIE, JARE 6-3-2 8-7-0 1-2-1 6-0-1 0-5-1 0-1-0 0-2-0 0-1-0 2-2-0 2-3-1 5-2-1 0-1-1 8-4-0 0-0-0 6-1-0 12-5-2 0-0-0 2-3-1 0-0-0 1-1-0 2-2-1 0-1-0 0-2-0 1-1-0 DNP 17-9-1 0-1-0 0-0-0 DNP	DEBNAM,PAU DNP DNP DNP DNP DNP DNP DNP DNP 0-2-0 DNP 0-2-0 DNP 0-2-0 DNP 4-1-1 0-0-0 0-0-0 0-0-0 DNP DNP 4-1-1 0-0-0 DNP DNP 2-0-0 DNP DNP DNP DNP DNP DNP DNP DNP DNP DNP
CAMPBELL at Kansas State at UNCG vs Cal State Northridge vs Oklahoma State vs UNLV PURDUE VIRGINIA PENN STATE vs Mississippi State vs St. Bonaventure USC UPSTATE MOUNT ST. MARY'S FLORIDA STATE at North Carolina WAKE FOREST at Maryland LONGWOOD at Georgia Tech MIAMI at NC State at Boston College GEORGIA TECH MARYLAND at Virginia at Wake Forest DUKE BOSTON COLLEGE at Clemson vs Georgia Tech	11/12/10 11/16/10 11/25/10 11/25/10 11/26/10 11/28/10 12/05/10 12/05/10 12/12/10 12/12/10 12/13/10 12/30/10 01/02/11 01/08/11 01/22/11 01/20/11 01/30/11 02/02/11 02/02/11 02/15/11 02/15/11 02/22/11 02/26/11 03/01/11 3/5/11 03/10/11	70-60 57-73 92-70 72-56 56-51 59-71 55-58 54-57 79-69 88-57 76-68 64-53 99-34 71-59 61-64 94-65 74-57 70-52 57-72 72-68 77-69 56-58 102-77 91-83 54-61 76-62 64-60 61-76 60-69 59-43	W W W W W W W W W W W W W W W W U W W W U U W W U L W W U L W W U L W W W U L U U W W W W	GARLAND,TY 0-0-0 0-0-1 0-0-1 6-0-0 3-1-0 DNP 9-0-1 4-0-1 0-1-1 3-0-0 16-1-2 5-0-1 0-1-0 5-1-0 3-0-0 3-1-1 DNP 6-0-0 0-0-0 0-0-0 0-0-0 0-0-0 0-0-1 3-0-0 13-0 14-0-1 14-0 15-	PARKER,PRI DNP DNP DNP DNP DNP DNP DNP DNP DNP DNP	DELANEY,MA 20-4-2 22-6-5 22-6-5 23-0-4 17-4-7 16-3-1 30-4-4 9-5-2 26-3-1 18-1-8 19-5-4 19-5-4 19-3-5 17-1-5 12-2-5 13-5-3 28-2-5 9-2-9 19-5-7 23-5-4 8-1-5 14-1-4 22-2-4 19-4-0 33-6-5 22-6-5 22-1-3 17-5-3 11-7-4 17-5-3 19-3-2 15-2-4	BOGGS,BEN 0-0-0 0-0-0 DNP DNP DNP DNP DNP DNP DNP DNP	ATKINS, MAN 0-0-0 0-0-0 5-2-1 0-0-0 DNP 0-2-0 4-1-0 10-2-1 5-0-1 4-3-1 12-4-1 4-3-1 12-4-1 4-3-0 9-2-0 16-2-0 6-4-0 8-1-0 2-3-1 3-0-0 6-4-0 8-1-0 0-3-0 0-2-0 0-1-0 0-2-0 0-1-0 0-2-0 0-2-0 0-2-0 0-2-1 0-2-0 0-2-0 0-2-0 0-2-0 0-2-0 0-2-1 0-2-0 0-0-0 0-2-0 0-0-0 0-2-0 0-0-0 0-2-0 0-0-0 0-2-0 0-0-0 0-2-0 0-0-0 0-2-0 0-0-0 0-2-1 0-0-0 0-2-1 0-0-0 0-2-1 0-0-0 0-2-1 0-0-0 0-2-1 0-0-0 0-2-1 0-0-0 0-2-1 0-0-0 0-2-1 0-0-0 0-2-1 0-0-0 0-2-1 0-0-0 0-2-1 0-0-0 0-2-1 0-0-0 0-2-1 0-0-0 0-2-1 0-0-0 0-2-1 0-0-0 0-2-1 0-0-0 0-2-1 0-0-0 0-2-1 0-0-0 0	EDDIE, JARE 6-3-2 8-7-0 1-2-1 6-0-1 0-5-1 0-1-0 0-2-0 2-2-0 2-3-1 5-2-1 0-1-1 8-4-0 0-0-0 6-1-0 12-5-2 0-0-0 2-3-1 0-0-0 1-1-0 2-2-1 0-1-0 0-2-0 1-1-0 DNP 17-9-1 0-1-0 DNP DNP	DEBNAM,PAU DNP DNP DNP DNP DNP DNP DNP DNP DNP 0-2-0 DNP 0-0-0 DNP DNP 0-0-0 DNP DNP 0-0-0 DNP DNP 0-0-0 DNP 0-0-0 DNP DNP 0-0-0 DNP DNP 0-0-0 DNP 0-0 0 DNP 0-0 0 DNP 0-0 0 DNP 0 DNP 0 DNP 0 DNP 0 DNP 0 DNP 0 0 0 0 0 0 0 0 0 0 0 0 0 0 0 0 0 0 0
CAMPBELL at Kansas State at UNCG vs Cal State Northridge vs Oklahoma State vs UNLV PURDUE VIRGINIA PENN STATE vs Mississippi State vs St. Bonaventure USC UPSTATE MOUNT ST. MARY'S FLORIDA STATE at North Carolina WAKE FOREST at Maryland LONGWOOD at Georgia Tech MIAMI at NC State at Boston College GEORGIA TECH MARYLAND at Virginia at Wake Forest DUKE BOSTON COLLEGE at Clemson	11/12/10 11/16/10 11/25/10 11/25/10 11/26/10 11/28/10 12/05/10 12/05/10 12/12/10 12/12/10 12/12/10 12/13/10 12/23/10 12/30/10 01/02/11 01/08/11 01/22/11 01/20/11 01/30/11 02/02/11 02/02/11 02/15/11 02/22/11 02/26/11 03/01/11 3/5/11	$\begin{array}{c} 70-60\\ 57-73\\ 92-70\\ 72-56\\ 56-51\\ 59-71\\ 55-58\\ 54-57\\ 79-69\\ 88-57\\ 76-68\\ 64-53\\ 99-34\\ 71-59\\ 61-64\\ 94-65\\ 74-57\\ 70-52\\ 57-72\\ 72-68\\ 77-69\\ 56-58\\ 102-77\\ 91-83\\ 54-61\\ 76-62\\ 64-60\\ 61-76\\ 60-69\\ \end{array}$	W W W W W W W W W W W W W W W W W U W W W U L W W U L W W L L W W L L L L	GARLAND,TY 0-0-0 0-0-0 0-0-1 0-0-1 6-0-0 3-1-0 DNP 9-0-1 4-0-1 0-1-1 3-0-0 16-1-2 5-0-1 0-1-0 5-1-0 3-0-0 3-1-1 DNP 6-0-0 0-0-0 0-0-0 3-1-1 2-0-0 0-0-0 0-0-1 0-0-0 0-0-1 0-0-0 0-0-1 0-0-0 0-0-1 0-1	PARKER,PRI DNP DNP DNP DNP DNP DNP DNP DNP DNP DNP	DELANEY,MA 20-4-2 22-6-5 23-0-4 17-4-7 16-3-1 30-4-4 9-5-2 26-3-1 18-1-8 19-5-4 19-5-4 19-5-4 19-5-4 19-5-4 19-5-5 17-1-5 12-2-5 13-5-3 28-2-5 9-2-9 19-5-7 23-5-4 8-1-5 14-1-4 22-2-4 19-4-0 33-6-5 22-6-5 22-1-3 11-7-4 17-5-3 19-3-2	BOGGS,BEN 0-0-0 0-0-0 DNP DNP DNP DNP DNP DNP DNP DNP	ATKINS, MAN 0-0-0 0-0-0 5-2-1 0-0-0 DNP 0-2-0 4-1-0 10-2-1 5-0-1 4-3-1 12-4-1 4-3-1 12-4-1 4-3-0 9-2-0 16-2-0 6-4-0 8-1-0 2-3-1 3-0-0 6-4-0 0-3-0 0-2-0 0-1-0 0-2-0 0-1-0 0-2-0 0	EDDIE, JARE 6-3-2 8-7-0 1-2-1 6-0-1 0-5-1 0-1-0 0-2-0 0-1-0 2-2-0 2-3-1 5-2-1 0-1-1 8-4-0 0-0-0 6-1-0 12-5-2 0-0-0 2-3-1 0-0-0 1-1-0 2-2-1 0-1-0 0-2-0 1-1-0 DNP 17-9-1 0-1-0 0-0-0 DNP	DEBNAM,PAU DNP DNP DNP DNP DNP DNP DNP DNP 0-2-0 DNP 0-2-0 DNP 0-2-0 DNP 4-1-1 0-0-0 0-0-0 DNP 4-1-1 0-0-0 DNP DNP 4-1-1 0-0-0 DNP DNP 2-0-0 DNP DNP DNP DNP DNP DNP DNP DNP DNP 0-1-0