# RGINIATE **2017** FOOTBALL

AMERICA'S LONGEST ACTIVE BOWL STREAK - 25 STRAIGHT | 11 CONFERENCE TITLES - 4 ACC TITLES | HOME OF THE #LPD - 806.0 SACKS & 373 INTS LEAD FBS SINCE 1996 | 100% GRADUATION RATE OF SENIORS SINCE 2012







6-5,3-4ACC

	Date Friday, Nov. 24
21	Date         Friday, Nov. 24           Time         8 PM           Location         Charlottesville, Va.
Z	LocationCharlottesville, Va.
_	Venue Scott Stadium
⊒∣	Capacity61,500
5	Series RecordVirginia Tech, 56-37-5
_	Venue         Scott Stadium           Capacity         61,500           Series Record         Virginia Tech, 56-37-5           Last Meeting         11/26/16

#### COMMONWEALTH CUP CLASH AT UVA

- Virginia Tech is seeking its 14th consecutive victory in the annual Commonwealth Cup Clash against UVA.
- Tech owns the longest active FBS winning streak against its biggest rival, owning 13 straight wins over Virginia.
- The Hokies are 17-1 in their last 18 games vs. Virginia. The next-closest teams in terms of in-state dominance over an in-state rival over that span are Oklahoma (14-4 vs. Oklahoma State) and USC (14-4 vs. UCLA).
- Tech is coming off a 20-14 win vs. Pitt (11/18), while UVA suffered a 44-28 loss at Miami (11/18).
- Tech's last loss to the Cavaliers was a 35-21 decision at UVA (11/29/03).
- Tech is 14-3 under Justin Fuente against unranked foes.
- VT (4-2) & UVA (3-3) have faced six common ACC opponents in 2017.

#### TALE OF THE TAPE ON #13STRAIGHT

Virginia Tech owns a 13-0 mark vs. UVA in ACC play. Here's the tale of the tape dating back to 2004.

Stat	Tech	UVA	VT Advantage
Points	392	149	+ 18.7 (30.2-11.5 ppg)
Turnovers	16	26	+ 10 takeaways
Total Off.	402.5	267.5	+135.0 ypg
TD/INT	19/8	6/15	+13 TDs -7 INTs
Fum Lost	8	11	-3
Rushing	193.8	110.7	+83.1 ypg
Rush TDs	26	9	+17
Sacks By	36.0	29.0	+7.0
3rd Down	41.1	29.4	+11.4%

- The Hokies have never thrown more than one INT during their 13-game winning streak vs. Virginia. UVA has thrown two or more INTs in 10 of those 13 contests.
- VT has held UVA to 21 points or fewer in all 17 of the Hokies' victories in the series dating back to 1999. VT is 70-8 (.897) in ACC play when holding foes to 21 points or less, including 13 straight wins.
- Tech has held UVA to 10 points or less six times during its 13-game winning streak. The Hokies are 37-1 in ACC play when holding foes to 10 points or fewer.

#### THE #LPD LEADS USA FROM #SACKSBURG

- Since 1996, no FBS team owns more sacks (806.0) or INTs (373) than Virginia Tech.
- The #LPD is second in the ACC and sixth in the country in scoring defense (14.5 ppg).
- Dating back to 1996, only Alabama (16.2) and Ohio State (16.6) have allowed fewer PPG than VT (17.5).

#### FBS LEADERS - SCORING DEFENSE, 2017 undate

		000:::::a DE: E::0E; E0::		
	Teams	PPG	Record	
1.	Alabama	10.2	11-0	
2.	Wisconsin	13.4	11-0	
3.	Clemson	13.9	10-1	
4.	Georgia	14.4	10-1	
5.	Washington	14.5	9-2	
6.	Virginia Tech	14.7	8-3	

#### **BEAMER BALL LIVES HERE!**

- VT's punt and KO coverage units have allowed a combined 307 yards, the lowest total of any Power Five squad.
- Virginia Tech has accumulated 400 punt return yards, trailing only Washington (460) for the FBS lead.
- Only Oklahoma (64) and Auburn (59) have more touchbacks on kickoffs than Virginia Tech (54) & Arizona (54) among P5 teams.
- VT is second in the ACC in net punting (40.9) & KOR avg. (25.4).

#### P5 LEADERS - COMBINED PUNT/KO RET. YDS. ALLOWED, 2017

	Team	Total	KO	Punt	TDs	
1.	Virginia Tech	307	265	42	0	
2.	Illinois	345	212	133	0	
3.	S. Carolina	401	330	71	0	

#### YOU GO, G-STRO!

- CB Greg Stroman now has six career return TDs (four PRs. 1 INT. 1 FR), needing one more to tie CB DeAngelo Hall (7) for the VT record.
- Stroman has made fourth-quarter INTs in back-to-back games. He leads VT and is tied for second in the ACC with four INTs.
- He is tied for second in VT history with four career punt return TDs - only Hall (5) has more.
- Stroman's four PR TDs have come over his last 21 games. He's averaged a TD once every 15.3 returns over that span.

#### **P5 LEADERS - PUNT RETURN YARDS**

	Player	Team	Yards	TDs	Avg.
1.	Dante Pettis	Washington	430	4	20.5
2.	Greg Stroman	Virginia Tech	384	2	12.0
3.	Michael Walker	Boston College	356	0	14.2
4.	Ray-Ray McCloud	Clemson	284	1	12.3
5.	DeAndre Tompkins	Penn State	279	1	14.7

## STROMAN'S CAREER RETURN TDS (6)

Opp (Date)	Return TD	Res	ult
Cincinnati (12/27/14)	12-yard fumble return	W	33-17
Tulsa (12/26/15)	67-yard punt return	W	55-52
ECU (9/24/16)	87-yard punt return	W	54-17
Delaware (9/9/17)	61-yard punt return	W	27-0
UNC (10/21/17)	91-yard punt return	W	59-7
at GT (11/11/17)	24-yard INT return	L	28-22

#### VIRGINIA TECH IS THE REAL #DBU

- No FBS team is allowing a lower completion percentage than Virginia Tech (46.6%).
- Among Power Five squads, only Michigan (132) and Tennessee (134) have allowed fewer completions than VT, Duke and Mississippi State (136).

#### FBS LEADERS - LOWEST COMP. PCT. ALLOWED, 2017

Team		%	Comp-Atts	IN	
1.	Virginia Tech	46.6	136-292	13	
2.	Michigan	47.0	132-281	9	
3.	Boston College	49.4	178-360	17	

#### **#LPD BEST IN THE USA IN RED ZONE**

- The #LPD (16 11 TDs/5 FGs) is tied with TCU (16 10 TDs/6 FGs) for the fewest Red Zone scores allowed.
- VT leads the ACC in Red Zone defense (66.7 opp. scoring pct.) and trails only TCU (61.5%) among Power Five squads.
- VT has permitted five rushing TDs in the Red Zone.
- Tech is tied with Alabama, TCU and Georgia for fifth among P5 programs with six overall rushing TDs allowed.

## P5 LEADERS - RED ZONE SCORES ALLOWED, 2017

	Icaiii	300163 (1D3/1 G3)	r cu	IIIpə
1.	Virginia Tech	16 (11/5)	68.7	24
	TCU	16 (10/6)	61.5	26
3.	Alabama	17 (11/6)	73.9	23
4.	Duke	18 (14/4)	85.7	21
	Mississippi State	18 (14/4)	78.3	19

#### THIRD-DOWN DOMINANCE BY THE #LPD

- Only Michigan (24.7%) is holding foes to a lower third-down conversion rate than The #LPD (25.7).
- No ACC team has allowed fewer first downs (167) than VT, the sixth-lowest mark among P5 squads.

  FRS I FANFRS - THIRN-NOWN NFFFNSF 2017

	O FEMPEINO I	111111111111111111111111111111111111111	TTIL DEI EIT	JE, 2011
	Team	%	Atts-Conv	Record
1.	Michigan	24.7	37-150	8-3
2.	Virginia Tech	25.7	38-148	8-3
3.	Washington St.	25.0	37-148	9-2
4.	Texas	27.5	46-167	6-5
5.	Clemson	27.6	18-174	10-1

#### OB JOSH JACKSON = TOP FROSH OB IN USA

- QB Josh Jackson's 18 TD passes and 2,600 passing yards are the most ever by a VT freshman and are the most of any FBS freshman.
- Jackson's 138.9 rating is second among FBS freshmen behind only Georgia QB Jake Fromm (162.2) and ranks fourth in the ACC.

#### FRESHMEN POWER FIVE LEADERS, PASSING YARDS

Quarterback	Team	Yards	Comp %	Rating	TDs
Josh Jackson	VT	2,600	59.9	138.9	18
Jake Fromm	UGA	1,766	60.9	162.2	17
I. Blackmon	FSU	1.672	57.5	129.4	9

- Tech ranks fourth in the ACC in offensive pass efficiency (138.5) and defensive pass efficiency (112.5).
- LB Tremaine Edmunds leads VT with 93 tackles (49 solo) and is tied for sixth in the ACC, averaging 8.5 tackles per game.
- DT Tim Settle leads VT and ranks eighth in the ACC with 12.0 tackles for loss.

### CAM PHILLIPS OWNS THREE VT RECORDS

- WR Cam Phillips owns VT's career records with 233 catches and 2,981 yards and owns a catch in a VT-record 38 straight games.
- Tech is 6-1 when Phillips registers a 100-yard rec. game. Phillips is coming off an eight-catch, 117-yard effort vs. Pitt (11/18).
- He is third in the ACC, averaging 83.5 receiving ypg.

#### **VT RECORD BOOK - CAREER RECEIVING YARDS**

2014-pres.
* 2014-16
2008-11
ļ

### ADDITIONAL TIDBITS ON THE HOKIES

- Only Miami at +16 (27 takes/11 gives) has a better turnover margin in the ACC than VT at +7 (18 takes/11) and Wake (+7).
- The #LPD ranks second in the ACC in scoring defense (14.7), total defense (315.6) and rushing defense (129.2).

#### THE COACHING MATCHUP

Virginia Tech	School	Virginia
Justin Fuente	Coach	Bronco Mendenhall
Murray State (1999)	Alma Mater	Oregon State (1988)
18-7 (Second Season)	Record at School	8-15 (Second Season)
44-30 (Sixth Season)	Overall Record	105-58 (13th Season)
1-0	. Record vs. Opponent	
2-0	Record vs. Coach	

Justin Fuente	At Tech	Career
vs. ACC		10-5
In the state of Virginia		10-2
on the road		16-16
with ranked team		13-8
on road vs. ACC	4-3	4-4

#### **VIRGINIA TECH VS. VIRGINIA: INSIDE THE SERIES**

- Saturday will be the 99th game between Virginia Tech and Virginia in a series that dates back to 1895.
- At 98 meetings, UVA is Virginia Tech's most commonly played opponent.
- The Hokies will go up against the 'Hoos while ranked in the AP Top 25 for the first time since Nov. 26, 2011 when Tech traveled to Charlottesville ranked sixth in the nation.
- In Tech's 13-game winning streak vs. Virginia, six of those wins have come at Scott Stadium.
- Virginia's last victory over a Tech squad ranked in the Top 25 was also their last win in the series when unranked UVA knocked off No. 21 Virginia Tech, 35-21, in Charlottesville (11/29/03).
- Saturday marks Virginia Tech's sixth night game this season, the most since 2006 when the Hokies also played six contests at 7 p.m. or later.
- The Hokies are 6-4 over their last 10 games played on a Friday. Their last loss on a Friday was came on 12/26/03, a 52-49 defeat to California in the Insight Bowl.
- Tech has won its last five regular season games played on a weekday with its last victory being a 39-36 win Pitt (10/27/16) on a Thursday night.

Games Played - in this series: 98 Series Started: 1895

Overall Record: 56-37-5 Home: 23-9-1 Away: 22-17-3 Last 18 meetings: 17-1 (below) Neutral: 11-11-1 \*ACC: 13-0

Date	Ranked VT/Opp	Location	Score
Sat., Nov 26, 2016	- / -	Blacksburg, Va. *	W, 52-10
Sat., Nov 28, 2015	-/-	Charlottesville, Va. *	W, 23-20
Fri., Nov 28, 2014	-/-	Blacksburg, Va. *	W, 24-20
Sat., Nov 30, 2013	-/-	Charlottesville, Va. *	W, 16-6
Sat., Nov 24, 2012	-/-	Blacksburg, Va. *	W, 17-14
Sat., Nov 26, 2011	6 / 24	Charlottesville, Va. *	W, 38-0
Sat., Nov 27, 2010	13 / -	Blacksburg, Va. *	W, 37-7
Sat., Nov 28, 2009	14 / -	Charlottesville, Va. *	W, 42-13
Sat., Nov 29, 2008	-/-	Blacksburg, Va. *	W, 17-14
Sat., Nov 24, 2007	8 / 16	Charlottesville, Va. *	W, 33-21
Sat., Nov 25, 2006	17 / -	Blacksburg, Va. *	W, 17-0
Sat., Nov 19, 2005	7 / -	Charlottesville, Va. *	W, 52-14
Sat., Nov 27, 2004	11 / 16	Blacksburg, Va. *	W, 24-10
Sat., Nov 29, 2003	21 / -	Charlottesville, Va.	L, 21-35
Sat., Nov 30, 2002	22 / -	Blacksburg, Va.	W, 21-9
Sat., Nov 17, 2001	18 / -	Charlottesville, Va.	W, 31-17
Sat., Nov 25, 2000	6 / -	Blacksburg, Va.	W, 42-21
Sat., Oct 2, 1999	8 / 24	Charlottesville, Va.	W, 31-7
	Tech	Opponent	

	<u>recn</u>	Opponent
Total Points (Average)	1,732 (18)	1,507 (15)
Most Points Scored	52 (2016)	45 (1950)
Fewest Points Scored	0 (1991)	0 (2011)
Shutouts By	16 (2011)	19 (1991)

#### **VIRGINIA TECH-VIRGINIA CONNECTIONS**

- Virginia Tech offensive lineman Matt Chirst's brother, Tommy, is a true freshman defensive lineman for the 'Hoos.
- DT Ricky Walker's older brother, Rijo, was a four-year letterwinner at UVA and now serves as Team Operations Coordinator on the College Football
- This season, the Hokies hold a slight 2.5-1 lead in the annual Commonwealth Clash. Men's and women's cross country both earned one point each and volleyball will look to pick up a point of their own vs. the Cavaliers this Wednesday.
- The Hokies won its first-ever Commonwealth Clash last season as their four ACC team championships served as the 11-11 tiebreaker.



#### BROADCAST INFORMATION

Television ESPN
Play-by-Play Jason Benetti
Analyst Kelly Stouffer
SidelineKris Budden
National Radio SiriusXM
Sirius81
XM81
Internet
Local Radio Virginia Tech IMG Sports
Play-by-Play Jon Laaser
AnalystMike Burnop
Sideline Andrew Allegretta
In Stadium Broadcast 105.3 FM
Digital Hokie Sports & TuneIn
(VTfeed; free on downloaded apps)

## 2017 SCHEDULE

l	DATE	OPP. (TV) TIME	/RESULT
l	9/3	vs. West Virginia (ABC)	W, 31-24
l	9/9	Delaware (ACCN)	W, 27-0
l	9/16	at East Carolina (CBSSN)	W, 64-17
l	9/23	Old Dominion (ACCN)	W, 38-0
l	9/30	Clemson* (ABC)	L, 31-17
l	10/7	at BC* (ESPN2)	W, 23-10
l	10/21	North Carolina* (ESPN2)	W, 59-7
l	10/28	Duke* (ACCN)	W, 24-3
l	11/4	at Miami* (ABC)	L, 28-10
l	11/11	at Georgia Tech* (ACCN)	L, 28-22
l	11/18	Pitt* (ACCN)	W, 20-14
l	11/24	at Virginia* (ESPN)	8 p.m.

## ACC STANDINGS

COASTAL	Conf.	Overall
Miami	7-0	9-0
Virginia Tech	4-3	8-3
Georgia Tech	4-4	5-5
Virginia	3-4	6-5
Duke	2-5	5-6
Pitt	2-5	4-7
North Carolina	1-6	3-8

ATLANTIC	Conf.	Overall
Clemson	7-1	10-1
NC State	5-2	7-4
Wake Forest	4-3	7-4
Louisville	4-4	7-4
Boston College	3-4	6-5
Florida State	3-5	4-6
Syracuse	2-5	4-7

## **OUICK FACTS**

Location: Blacksburg, Va. Founded: 1872
Enrollment: 31,000+
President: Dr. Tim Sands
Director of Athletics: Whit Babcock
Nickname: Hokies
Colors: Chicago Maroon & Burnt Orange
Stadium:Lane Stadium/Worsham Field
Head Coach: Justin Fuente – 2nd season
2016 Record:10-4 (Belk Bowl Champs)

# JUSTIN FUENTE @CoachFuente



**HEAD COACH - 2ND SEASON** 

2016 ACC COACH OF THE YEAR



## THE FUENTE FILE

Coaching Exp.: 17th	season, 2nd at Tech
Head Coach: 6th	season, 2nd at Tech
Record at Tech:	18-7
Record at Memphis: .	26-23
Overall Record:	44-30
Hometown:	Tulsa, Oklahoma
High School:	Union (1995)
College:	Murray State (1999)
Playing Exp: C	)klahoma (1995-96)
Mur	ray State (1997-98)
Family:	Wife - Jenny
Daughters - Cecilia	, Caroline, Charlotte

## COACHING HISTORY

Year	School	Position
2016-	Virginia Tech	Head Coach
2012-15	Memphis	Head Coach
2009-11	TCU	Co-Offensive
		Coordinator/QBs
2007-08	TCU	Running Backs
2004-06	Illinois State	Offensive
		Coordinator/QBs
2001-03	Illinois State	Quarterbacks

## BOWL GAMES/PLAYOFF COACHED (9 GAMES)

	(	/
2016	Belk	Virginia Tech
2015	Birmingham*	Memphis
2014	Miami Beach	Memphis
2011	Poinsettia	TCU
2010	Rose	TCU
2009	Fiesta	TCU
2008	Poinsettia	TCU
2007	Texas	TCU
2006	FCS Playoffs	Illinois St.

\*Joined VT prior to bowl game

- Fuente and his entire staff return for their second season at Virginia Tech after a remarkable debut campaign in Blacksburg
- The consensus 2016 ACC Coach of the Year, Fuente was also named the top first-year FBS head coach in the nation by the Football Writers Assocation of America, sharing that honor with USC's Clay
- Tech finished the 2016 season ranked No. 16 in both the AP Poll and the Coaches Poll, marking the highest final mark for the Hokies since 2010 (No. 16 AP, No. 15 Coaches).
- Virginia Tech, Penn State, Colorado, West Virginia and Western Michigan all finished in the AP Top 25 after getting zero votes in the AP Preseason Poll.
- Tech's 10 wins were the team's most since 2011 and the most ever by a first-year Virginia Tech head coach, surpassing the previous mark of nine wins by C.P. Miles in 1905.
- Fuente led Tech to its sixth ACC Coastal Division Title and its first since 2010, sending the Hokies to the ACC Championship Game where Tech lost a narrow 42-35 decision to eventual national champion Clemson.
- The Hokies did not lose consecutive games under Fuente in 2016 as the Hokies extended the nation's longest active bowl streak with their 24th straight appearance.
- Under Fuente, the Hokies also extending their winning streak against Virginia to 13 straight games.
- Virginia Tech's 35-24 victory over Arkansas in the Belk Bowl marked the largest comeback in school history. The Hokies were down 24-0 at halftime before scoring 35 unanswered points en route to victory, making Fuente the initial coach to guide the Hokies to a bowl victory in his debut season.
- The Hokies broke 10 offensive single-season records in 2016, most notably registering school marks for points (490), total first downs (330), TD passes (31), passing yards (3,660) and yards of total offense (6,223).
- Among ACC squads, only Clemson (26.9) averaged more first downs per game than Virginia Tech (23.6) in 2016.
- The Hokies also returned to their dominant defensive ways in Fuente's debut campaign as Tech ranked second in the nation in third-down defense (27.5%), while ranking fourth among Power Five squads in tackles for loss (113.0) and fifth in opponent completion percentage (50.1).
- Virginia Tech also experienced a special teams' resurgence as the Hokies returned to its Beamer Ball roots, blocking four kicks (three FGs, one punt), while registering TDs on a punt return and a blocked FG return.

#### PROMINENT QB PUPILS

Paxton Lynch (Memphis): D1-2016 (26th overall), Denver - Completed 555 of 856 (64.8%) of his passes for 6,807 yards with 50 TDs and 13 INTs in 2014-15.

Andy Dalton (TCU): D2-2011 (35th overall), Cincinnati – Two-time Pro Bowler completed 63.8 percent (408 of 639) of his passes for 5,613 yards with 50 TDs and 14 INTs at TCU (2009-10). In 93 career regular season starts, has thrown for 22,214 yards with 142 TDs and 81 INTs, leading the Bengals to five playoff berths.

Casey Pachall (TCU) - Completed 66.5 percent of his throws (228 of 343) with 25 TDs and seven INTs in 2011

## TAKING OVER A WINNING PROGRAM

Virginia Tech head coach Justin Fuente became the seventh head coach in FBS history to take over a program that had at least 23 consecutive winning seasons before taking the reins. Below

is the complete list and the wins for the new coach in his first season.				
<b>Years</b>	School	Prior Coaches	New Coach	Wins
36	Nebraska	Bob Devaney/Tom Osborne	Frank Solich	9
33*	Florida State	Bobby Bowden	Jimbo Fisher	10
25	Alabama	Bear Bryant	Ray Perkins	8
23	Oklahoma	Jim Mackenzie/Chuck Fairbanks/Barry Switzer	Gary Gibbs	7
23	Michigan	Bo Schembechler/Gary Moeller/Lloyd Carr	Rich Rodriguez	3
23	Florida	Six coaches during the span^	Will Muschamp	7
23	Virginia Tech	Frank Beamer	Justin Fuente	10

- Galen Hall, Gary Darnell, Steve Spurrier, Ron Zook, Charlie Strong, Urban Meyer
- Due to NCAA sanctions, the 2006 and 2007 seasons resulted in vacated wins, but were winning seasons before the penalties.

## MOST TECH COACHING WINS

OVER FIRST TWO SEASONS

Coach	Wins	Seasons
1. Justin Fuente	18	2016-
2. B.C. Cubbage	15	1921-22
3. C.P. Miles	14	1905-06
4. Charles Bernier	13	1917-18
<ol><li>Jimmy Sharpe</li></ol>	12	1974-75
Henry B. Redd	12	1932-33
Branch Bocock	12	1909-10
8. A.F. Gustafson	10	1926-27

## CARFFR/ACTIVE STARTS CHART

ONILE III / NOTI	IL U	711110 0	<i></i>
	<u>2017</u>	<b>Streak</b>	Career
Carroll, C.	1	-	2
Chung, K.	11	11	14
Cunningham, C.	1	-	3
Clark, J.	1	-	1
Gallo, E.	11	22	36
Holston, J.	1	1	1
Jackson, J.	11	11	11
Keene, D.	11	11	11
Kumah, E.	7	6	7
McMillian, T.	8	-	21
Murphy, H.	2	-	2
Nijman, Y.	8	-	22
Osterloh, P.	3	3	3
Peoples, S.	2	-	8
Pettit, C.	-	-	3
Pfaff, B.	11	11	11
Phillips, C.	11	13	43
Savoy, S.	10	10	10
Teller, W.	11	23	41

#### STARTED EVERY GAME IN 2017

· Chung, Gallo, Jackson, Keene, Pfaff, Phillips and Teller.

#### **LONGEST ACTIVE STREAKS**

- Teller 23
- Gallo 22
- Phillips 13

## TOP 20 CONSECUTIVE SCORING TEAMS

- Virginia Tech has scored in 294 straight games dating back to the 1995 season.
- The streak is the sixth-longest streak ever in the history of the NCAA by an FBS school & is now the fourth-longest active streak.

Rk.	School	Years (	Games
1.	Florida	1988-	371
2.	Michigan	1984-14	365
3.	BYU	1975-03	361
4.	TCU	1992-	318
5.	Air Force	1992-17	306
6.	Virginia Tech	1995-	294
7.	Tennessee	1994-17	289
8.	Georgia	1995-	285
9.	Ohio State^	1993-16	283
10.	Texas	1980-04	282
11.	Nebraska	1996-	282
12.	Washington State	1984-08	280
13.	Washington	1981-04	271
14.	Oregon	1985-07	267
15.	Boise State	1997-	262
16.	Georgia Tech	1997-	260
17.	Texas Tech	1997-	257
18.	Oklahoma	1998-	251
19.	Colorado	1988-08	242
20.	Kansas State	1996-15	234

**Bold** = active streak ^ = 13 games vacated by NCAA

#### JACKSON ALL-TIME AMONG VIRGINIA TECH FRESHMEN QB LEADERS

- QB Josh Jackson became only the fourth freshman to make four or more starts at quarterback for the Hokies since Frank Beamer's first season in 1987, joining Will Furrer, Michael Vick and Tyrod Taylor.
- Taylor started in five games in 2007 but he appeared in 11 of the Hokies 14 games that season.
- Along with breaking Tech's freshman QB records in passing yards and passing TDs, Jackson also holds the freshman mark with seven 200-yard passing games with eight.

Passing Yards			Passing TDs			Passer Rating		
Player	Year	Yards	Players	Year	TDs	<b>Players</b>	Year	Rating
1. Josh Jackson	2017	2600	1. Josh Jackson	2017	18	1. Michael Vick	1999	179.2
2. Michael Vick	1999	1840	2. Michael Vick	1999	12	2. Josh Jackson	2017	138.8
3. Will Furrer	1988	1384	<ol><li>Will Furrer</li></ol>	1988	6	<ol><li>Tyrod Taylor</li></ol>	2007	119.7
4. Todd Greenwood	1982	987	Todd Greenwood	1982	6	4. Todd Greenwood	1982	115.3
5. Tyrod Taylor	2007	927	<ol><li>Tyrod Taylor</li></ol>	2007	5	<ol><li>Will Furrer</li></ol>	1988	83.2

#### SAVOY'S SIZZLING FRESHMAN SEASON

- Freshman WR Sean Savoy has come in and made an immediate impact in the Virginia Tech receiving corps as he's hauled in 39 passes for 454 yards, good enough for a 11.6 yards per catch average.
- He earned ACC Rookie of the Week honors after setting career highs with nine catches and 139 receiving yards at Boston College (10/7), the most for a Virginia Tech true freshman since at least 1987.
- The Washington, D.C., native has allowed proved to be a key cog in the running game where he's averaging 5.0 yards per carry and has rushed for two TDs.

#### FRESHMAN WR RECEIVING TD LEADERS - SINCE 1987

Player	Year	TDs
1. Isaiah Ford	2014	6
2. Sean Savoy	2017	4
3. Eddie Royal	2004	3
Cam Phillips	2014	3
<ol><li>Jarrett Boykin</li></ol>	2008	2

#### **CAM PHILLIPS: ONE MAN RECORD-BREAKING CREW**

- Senior WR Cam Phillips became Virginia Tech's all-time leader in career receiving yards when he caught a 23-yard TD pass vs. Pitt (11/18), passing Isaiah Ford.
- He passed Ford in career receptions when he caught his 211th career pass vs. North Carolina (10/21).
- Phillips also holds the school record with 38 consecutive games with a reception.
- His 14 catches at East Carolina (9/16) set a new school record previously held by Donald Snell (vs. Cincinnati, 8/31/85) and Nick Cullen (vs. Southern Miss, 10/27/90) who both registered 13 receptions in a game.
- Phillips' three receiving touchdowns set a career high and were the most receiving TDs by a Virginia Tech player since Bucky Hodges also had three in a triple overtime game vs. Duke (10/24/15).
- Phillips is currently tied with Danny Coale and Ricky Scales with seven career 100-yard receiving

Career Receivi	ng Yards		Career Recepti	ions		Career Receiv	ing TDs	
Player	Years	Yards	Players	Years	Rec.	<b>Players</b>	Years	TDs
1. Cam Phillips	2014-	2,981	1. Cam Phillips	2014-	233	4. Andre Davis	1998-01	18
2. Isaiah Ford	2014-16	2,967	2. Isaiah Ford	2014-16	210	Ricky Scales	1972-74	18
3. Jarrett Boykin	2008-11	2,884	<ol><li>Jarrett Boykin</li></ol>	2008-11	184	Jarrett Boykin	2008-11	18
4. Danny Coale	2008-11	2,658	4. Danny Coale	2008-11	165	7. Cam Phillips	2014-	17
5. Ricky Scales	1972-74	2,272	5. Bucky Hodges	2014-16	133	8. Josh Morgan	2004-07	16

#### **Most Receiving Yards - ACC**

Player	Yards
1. Steve Ishmael, Syracuse	1160
<ol><li>Kelvin Harmon, NC State</li></ol>	972
3. Cam Phillips, Virginia Tech	918
4. Ervin Phillips, Syracuse	839
5. Olamide Zaccheaus, Virginia	794
Most Receiving TDs - ACC	

WOSE RECEIVING TOS - ACC	
Players	TDs
Dez Fitzpatrick, Louisville	8
2. Cam Phillips, Virginia Tech	7
3. Steve Ishmael, Syracuse	6
4. Olamide Zaccheaus, Virginia	5
5. Three tied with four	4

#### **Most Receiving YPG - ACC**

Players	YPG
1. Steve Ishmael, Syracuse	105.5
2. Kelvin Harmon, NC State	88.4
3. Cam Phillips, Virginia Tech	83.5
4. Ervin Phillips, Syracuse	76.3
5. Olamide Zaccheaus, Virginia	77.2

#### 100-Yard Receiving Games - ACC

No
7
6
5
3

#### **BREAKING DOWN JOSH JACKSON'S FIRST STARTS**

- R-freshman QB Josh Jackson put together some of the best stats for any first-year full-time starting QB and any Tech freshman signal caller.
- With Tech's 38-0 victory vs. Old Dominion (9/23), Jackson became the first Tech QB since Logan Thomas in 2011 to win his first four career starts.
- Before throwing his first career pick vs. ODU, Jackson's 99 straight passing attempts without an interception to start a career was the longest streak since Grant Noel's school record of 108 passes that were thrown in starts between 1999 and 2001.
- Jackson became the first Virginia Tech QB since Grant Noel in 2001 to not throw an interception in his first three career starts after the win over ECU (9/16).
- Jackson's 372 yards in the air at ECU were the most ever by a Hokie freshman in a game and the fifth most by any Virginia Tech quarterback since 1987.

#### TD TRAVON STEPPING UP IN THE RETURN GAME

- R-Junior RB Travon McMillian has come on as a threat in the return game where he's averaging 26.7 yards per return.
- McMillian collected 208 all-purpose yards at Georgia Tech (11/11) that featured a 70-yard kick return.
- The Woodbridge, Virginia native has logged five total touchdowns this season three receiving, two rushing.
- He's currently tied for 13th at Virginia Tech since 1987 with 23 total TDs.

#### **COLEMAN IS SLY AS FOX**

- Redshirt sophomore RB Coleman Fox has been sneaky good out of the backfield for the Hokies where he's averaging 5.9 yards per carry.
- Fox has led the Hokies in rushing three times this season vs. Old Dominion (9/23), vs. Clemson (9/30) and vs. North Carolina (10/21).
- The Salem, Virginia native caught four passes for 13 yards out of the backfield and posted five carries for 39 yards to lead the Hokies vs. Clemson (9/30).
- Fox's breakout game came vs. Old Dominion (9/23) where he rushed for 66 yards on 11 carries. He recorded his first career TD at East Carolina (9/16) on a five-yard run and set a career high with 20 receiving yards vs. North Carolina (10/21).

#### **JACKSON SHINES IN TECH DEBUT**

- Making his collegiate debut in a nationally televised primetime matchup against a ranked opponent in an NFL stadium, redshirt freshman QB Josh Jackson helped Virginia Tech retain the Black Diamond Trophy after accounting for 336 yards of total offense and two total TDs.
- Jackson, who threw for 253 yards and rushed for 101 yards, became the first Hokie QB since Logan Thomas in 2013 to pass for 200+ yards and rush for 100+ yards.
- Jackson's rushing total was the most for a Tech QB making his debut since 1987.
- It was the second-most rushing yards for a Hokie QB making his first career start since Al Clark rushed for 119 yards at Rutgers (8/30/97).

Most Rushing Yards	in First Career Game - QB
Player	Years
1. Josh Jackson	101 vs. WVU, 9/3/17
2. Michael Vick	54 vs. JMU, 9/4/99
3. Jerod Evans	46 vs. Liberty, 2016
4. Tyrod Taylor	44 at LSU, 9/8/07
5. Bryan Randall	30 vs. UConn, 9/1/01

Most Rushing Yards	in First Career Start - QBs
Players	Years
<ol> <li>Al Clark</li> </ol>	119 at Rutgers, 8/30/97
2. Josh Jackson	101 vs. WVU, 9/3/17
<ol><li>Nick Sorensen</li></ol>	65 vs. UAB, 11/1/97
4. Michael Vick	54 vs. JMU, 9/4/99
<ol><li>Jerod Evans</li></ol>	46 vs. Liberty, 9/3/16
Maurice DeShazo	46 vs. JMU 9/5/92

#### JACKSON JOINS NOTABLE COMPANY OF FRESHMAN QB STARTERS AT TECH

- Redshirt freshman QB Josh Jackson took the first offensive snap of the season for the Hokies on Sept.
   3 vs. West Virginia. It was the first snap of his collegiate career.
- Jackson was the ...
  - -The first true or redshirt freshman QB to start a game for the Hokies since Tyrod Taylor vs. Ohio (9/15/07).
  - -The first true or redshirt freshman QB to start a season opener for the Hokies since Michael Vick vs. James Madison (9/4/99).

#### OFFENSE HAS RECORD THREATENING DAY AT EAST CAROLINA

- The Virginia Tech's offense's 64-point output at East Carolina (9/16) threatened multiple school records.
- 64 points is the Hokies' third-highest point total since 1987 and the most since they scored 66 points vs. Appalachian State (9/3/2011).
- Tech's 41 second-half points vs. ECU tied for the most in program history. The Hokies also scored 41-points in the second half vs. West Virginia (10/12/00).
- Tech's 34 points in the third quarter was one point shy of matching the program record of 35 set in the second quarter at Rutgers (10/9/99) and in the first quarter vs. Arkansas State (8/25/02).
- The Hokies' 675 yards of total offense also tied the program single game record set at Pitt (9/11/93).

## TEAM RESULTS FOR OBS SINCE 1987

• Over the past 31 seasons, the Hokies have seen 21 men start a game at quarterback. Below are their results, ranked by wins (min. five starts).

Name	Years	Record	Pct.
Jackson, Josh	2017	8-3	.875
Taylor, Tyrod	2007-10	34-8	.810
Randall, Bryan	2002-04	26-12	.684
Thomas, Logan	2011-13	26-14	.650
Vick, Michael	1999-00	21-1	.955
Druckenmiller, Jim	1995-96	20-4	.833
DeShazo, Maurice	1992-94	19-14-1	.586
Glennon, Sean	2006-08	18-8	.692
Furrer, Will	1988-91	16-18-1	.486
Clark, Al	1997-98	12-7	.632
Vick, Marcus	2005	11-2	.846
Brewer, Michael	2014-15	11-9	.550
Noel, Grant	2001-02	10-4	.714
Evans, Jerod	2016	10-4	.714
Sorensen, Nick	1997-98	3-1	.750
Motley, Brenden	2015-	3-3	.500
Young, Cam	1988-89	3-3	.500
Meyer, Dave	1998-00	2-1	.667
Chapman, Erik	1987	2-9	.182
Wooten, Rodd	1989, 91	1-2	.333
Koel, Treg	1992	0-1	.000
Totals		256-127-2	.667

## CAREER 100-YARD RECEIVING GAMES

 After registering only two 100-yard receiving games in his three seasons, senior WR Cam Phillips has posted three in five games this season.

Player	Years	Gms
1. André Davis	1998-01	10
Jarrett Boykin	2008-11	10
3. Isaiah Ford	2014-16	8
4. Danny Coale	2008-11	7
Ricky Scales	1972-74	7
Cam Phillips	2014-	7
7. Marcus Davis	2009-12	6
8. Antonio Freeman	1991-94	5

## CAREER 200-YARD PASSING GAMES

 R-Freshman Josh Jackson has already broken the Virginia Tech freshmen record for 200+ yard passing games.

	Player	Years	Gms
	3. Jerod Evans	2016	12
	Will Furrer	1988-91	12
	<ol><li>Tyrod Taylor</li></ol>	2007-10	11
	6. Maurice DeShazo	1990-94	10
	7. Bryan Randall	2001-04	9
	8. Michael Vick	1999-00	8
	Sean Glennon	2004-08	8
	Michael Brewer	2014-15	8
ı	Josh Jackson	2017-	8

## NEFENSE

#### **#LPD SHOWS RED ZONE TOUGHNESS VS. PITT**

- Bud Foster's defense has been one of the best in the nation in the Red Zone this season and it was on full display on the final drive vs. Pitt (11/18).
- After DB Reggie Floyd made a game-saving tackle at Virginia Tech's one-and-a-half yard line with 1:02 to play, the Lunch Pail Defense went to work.
- LB Andrew Motuapuaka assisted on two tackles for no gain on the first two downs, CB Greg Stroman broke up a pass on third down and Floyd and DB Khalil Ladler combined on a TFL on the game's final play as the clock expired.

#### **#LPD FBS RANKS**

Scoring Defense		Third-Down Defense		Red Zone Scores		Red Zone Defense	
School	PPG	School	Pct.	School	No.	School	Pct.
1. Alabama	10.2	1. Michigan	24.7	1. Virginia Tech	16	1. Troy	.586
3. Wisconsin	13.1	2. Virginia Tech	25.0	TCU	16	2. TCU	.615
2. Clemson	13.9	Washington St.	25.0	UTSA	16	3. Virginia Tech	.667
4. Georgia	14.4	4. Texas	27.5	4. Troy	17	4. USC	.689
5. Washington	14.5	<ol><li>Clemson</li></ol>	27.6	Alabama	17	5. UTSA	.696
6. Virginia Tech	14.7						

#### **#LPD HOLDS ANOTHER FOE TO 10 POINTS OR LESS**

- With the Hokies' 24-3 victory over Duke (10/28), Tech improved to 98-1 when holding opponents to 10 points or fewer since Bud Foster took over as full-time defensive coordinator in 1996.
- Duke became the third ACC foe this season that the Lunch Pail Defense held to 10 points or fewer. Tech has accomplished that feat in back-to-back seasons for the first time since 2009-10.
- The #LPD has held its last three conference opponents to 10 points or less, the longest streak since 2006 when the Hokies did it in four-straight ACC contests.
- The win saw Tech hold an opponent to 10 points or less at Lane Stadium for the fourth time this season, the most since 2007.

#### PRODUCTIVITY IS PRONOUNCED "MOTUAPUAKA"

- R-Senior LB Andrew Motuapuaka, the player that DC Bud Foster says most epitomizes the values of the Lunch Pail Defense, continues to be arguably the most productive player on the Virginia Tech defense.
- His six career fumble recoveries are the most of any Virginia Tech player since at least 1987.
- Motuapuaka is one of only three Hokies since 1987 to register 25+ career tackles for loss, 10+ sacks and 5+ interceptions.
- He's also the only Tech player since 1987 to register five or more forced fumbles and 5+ fumble recoveries in a career.
- Against North Carolina, Motuapuaka led the Hokies with nine tackles to go along with 1.5 TFL, a pass breakup and his fifth career interception.

#### CAREER 25+ TFL, 10+ SACKS, 5+ INTS - SINCE 1987

Player (Years)	TFL	Sacks	INTs
Andrew Motuapuaka (2014- )	31.5	11.5	5
Xavier Adibi (2004-07)	30.0	11.0	8
Brandon Semones (1993-96)	25.5	13.0	5

#### **TECH'S 4-8 DEFENSE**

- R-Sophomore DT Tim Settle (No. 4) and r-junior DT Ricky Walker (No. 8) are arguably two of the biggest players to wear single digit uniform numbers and are one of the top defensive tackle tandems in
- Settle, who came to Tech weighing north of 360 pounds but has slimmed down to 335, leads all ACC defensive tackles with 10.5 tackles for loss and tied for ninth among all conference d-linemen in that category.
- Known as the "Bell Cow" of the Lunch Pail Defense, Walker had a breakout game vs. North Carolina (10/21) when he set a career-high with 1.5 sacks and had a 12-yard fumble return TD, the first of his
- Walker was awarded Frank Beamer's No. 25 vs. Duke (10/28) and he did not disappoint as he racked up four tackles, 1.0 TFL and a pass breakup.

#### **#LPD ACCEPTS THE CHALLENGE VS. UNC**

- The Tech defensive line was challenged by defensive coordinator Bud Foster and defensive line coach Charley Wiles to get to the QB vs. UNC (10/21). They answered in a big way.
- Led by defensive tackles Ricky Walker and Tim Settle, the Hokies set season highs with 13.0 tackles for loss and six sacks.
- Walker also had a 12-yard fumble return TD while DE Trevon Hill, who finished with six tackles and a sack, caused a fumble of his own.
- Overall, the Lunch Pail Defense scored two defensive TDs in the same game for the first time since at Boston College (10/18/08), a rare occurrence over the last 10 seasons.

## THE LUNCH PAIL D

#### \*BUD FOSTER'S DEFENSE BY THE **NUMBERS (SINCE 1996)**

- •98-1 when holding foes to 10 points or fewer
- •71 defensive TDs
- •50 different Hokies have scored defensive TDs
- •41 players selected in NFL Draft
- •43 games with three or more INTs
- •33 shutouts
- •9 players drafted in first or second rounds
- 3 players earned Super Bowl rings LB Cornell Brown, S Pierson Prioleau, S Kam Chancellor
- 3 Pro Bowlers S Kam Chancellor, CB Brandon Flowers, CB DeAngelo Hall

## CAREER/ACTIVE STARTS CHART

	2017	Streak	Career
Alexander, A.	2	-	15
Edmunds, Te.	10	-	31
Edmunds, Tr.	11	26	27
Floyd, R.	10	1	10
Hill, T.	11	12	13
Huelskamp, S.	-	-	2
Mihota, V.	11	11	25
Motuapuaka, A.	11	34	40
Reynolds, M.	11	11	26
Settle, T.	11	11	11
Shegog, A.	1	1	8
Stroman, G	11	11	27
Walker, R.	11	11	15

#### **STARTED EVERY GAME IN 2017**

Tr. Edmunds, Hill, Mihota, Motuapuaka Reynolds, Settle, Stroman and Walker.

#### LONGEST ACTIVE STREAKS

- Motuapuaka 34
- Edmunds, Tr. 26

## TECH AMONG FBS LEADERS

#### • 1996 - PRESENT

Rank	Category	No.
1st	Sacks	806.0
1st	Sack Yards	-5,541
1st	Interceptions	373
t-1st	INT Pct.	4.5
1st	Third-Down Pct.	31.2
1st	Completion Pct.	50.3
2nd	Pass Defense	188.4 ypg
1st	INT Return TDs	47
2nd	Passer Rating	106.5
2nd	Takeaways	595
3rd	TD/INT Ratio	0.78
3rd	Total Defense	305.5 ypg
5th	Rush Defense	117.1 ypg

• Why 1996? Bud Foster took over full-time duties as defensive coordinator in 1996. Since then, he has developed one of the top defenses in college football.

## #LPD = TDs

- 1987 - PRESENT

#### 93 Total TDs scored by the defense

60 pass interceptions

last Greg Stroman (24 yds) at Georgia Tech (11/11/17)

• 31 fumble returns

last Ricky Walker (12 yds) vs. North Carolina (10/21/17)

2 fumble recoveries

last Carl Bradley (in End Zone)

• 11 total safeties by the defense last vs. East Carolina (9/24/16)

at Rutgers (8/30/97)

## CAREER/ACTIVE STARTS CHART

	2017	Streak	Career
Bradburn (P, H)	11	11	11
Johnson, B. (K)	1	1	1
Slye, J. (K)	10	-	50
Taylor, C. (LS)	11	27	27

#### **STARTED EVERY GAME IN 2017**

- Bradburn
- Taylor

#### **LONGEST ACTIVE STREAKS**

■ Taylor: 27

## SPECIAL TEAM SCORES

■ 1987 - PRESENT

#### 59 Total TDs scored by special teams

- 23 punt returns

last Greg Stroman (91 yds) vs. North Carolina (10/21/17)

20 blocked punts

last Anthony Shegog (19 yds) at Purdue (9/19/15)

9 kickoff returns

last Demitri Knowles (93 yds) at North Carolina (10/6/12)

5 blocked field goals

last Adonis Alexander (75 yds) at Duke (11/5/16)

1 fumble recovery

last Tee Butler (in End Zone) vs. Syracuse (10/16/99)

1 fumble return

last Andrew Motuapuaka (on KO) vs. Western Michigan (9/27/14)

 11 total safeties on special teams last vs. Liberty (9/3/16)

## BLOCK PARTY

- Over the past 31 seasons, Tech special teams have blocked 72 punts, 45 field goal attempts and 28 point-after attempts for a total of 145 in 385 games - approx. 1 every 3.61 games.
- Tech has blocked 1 FGA this year, Tim Settle vs. ECU (9/16/17) on a 48-yard attempt, and 4 punts, Khalil Ladler against BC (10/7/17), Deon Newsome vs. UNC (10/21/17) and two against Pitt (11/19/17) in Anthony Shegog and Jovonn Quillen.

#### MIJITI-DEFENSIVE TO GAMES - SINCE 2000

Game	Date	TDs
vs. North Carolina	10/21/17	Ricky Walker 12-yd. FR; Reggie Floyd 69-yd. INT return
at Boston College	10/18/08	Brett Warren 36-yd. INT return; Victor "Macho" Harris 55-yd. INT return
vs. Western Michigan	9/11/04	Jason Lallis, 28-yd. fumble return; Brandon Flowers 38-yd. INT return
vs. Miami	11/3/03	DeAngelo Hall 28-yd. fumble return; Eric Green 51-yd. INT return
vs. Arkansas State	8/25/02	DeAngelo Hall, 69-yd. PR, 49-yd. INT return; Jason Lallis, 59-yd. FR

#### **FACYSON GETS PDs RECORD VS. PITT**

- R-Senior CB Brandon Facyson has quietly pieced together one of the most productive careers for a DB at Virginia Tech.
- Facyson's pass breakup on the first drive vs. Pitt (11/20) gave him 43 for his career, eclipsing Brandon Flowers and Antone Exum for the most in program history since 1987.
- After posting 13 PDs and five interceptions to earn third-team All-ACC honors as a true freshman in 2013, Facyson had five PDs in three games before suffering a season-ending injury.
- He earned a medical redshirt and had 10 pass breakups as a redshirt sophomore in 2015 and 11 in
- He's the only player on this year's roster that played in 2013 for a Hokies squad that went 8-5 overall and 5-3 in the ACC.

#### PASSES DEFENDED LEADERS - SINCE 1987

TAGGEG DET ENDED LEADENG ONTOE T				
Player	Years	PDs		
Brandon Facyson	2013-	44		
2. Brandon Flowers	2004-07	42		
Antone Exum	2010-13	42		
4. Tyronne Drakeford	1990-93	41		
<ol><li>William Yarborough</li></ol>	1992-95	40		

# **LUNCH PAIL DEFENSE**



- The famed Virginia Tech Lunch Pail has come to symbolize the blue-collar approach of the Hokies' defense under longtime defensive coordinator Bud Foster.
- In 1995, Foster served as co-defensive coordinator with Rod Sharpless, whose mother-in-law found the original Lunch Pail in Mercerville, New Jersey. The pail once belonged to a coal miner and after a record-setting defensive season, the Lunch Pail became an iconic part of Hokies' lore.
- The Pail travels wherever the Hokies go and its care is only entrusted to a defensive leader.
- Before the start of every season, a signed mission statement from the defense is placed in The Pail. Then every week, unit goals, team goals and keys to success are placed in The Pail, plus the turf from any road victories.
- Since 2007, The Pail has also contained the names of the 32 fallen Hokies taken in the April 16 tragedy.
- Darryl Tapp is the only player who has ever earned lifetime possession of an incarnation of The Pail from Foster.

#### FOSTER'S #LPD PITCHES SECOND SHUTOUT OF THE SEASON VS. ODU

- The Lunch Pail Defense is back among the top defenses in the nation and registered their second shutout of the season vs. Old Dominion (9/23).
- Tech's two donuts this season are the most since 2006 when the #LPD shutout four opponents.
- The last time the Hokies registered back-to-back shutouts at home was 2006 vs. Kent State (11/11/06) and vs. Virginia (11/25/06).
- This season marks the 10th multi-shutout campaign in the Bud Foster Era (since 1987).

#### MULTI-SHUTOUT SEASONS - SINCE 1987

Season	# of Shutouts	Final Record
1. 2006	4	10-3, 6-2 ACC
2001	4	8-4, 4-3 BIG EAST
3. 1998	3	9-3, 5-2 BIG EAST
4. 2017	2	TBD
2005	2	11-2, 7-1 ACC
*multipl	e, last two shute	out season was 2005

## Longest tenured FBS Assistants

**ACTIVE and CONTINUOUS** 

- Entering the 2017 season, only seven assistant coaches in the country have been at their schools since 1996, and Virginia Tech has two of them.
- \*Bud Foster (1987), Virginia Tech
- Jerry Brown (1993), Northwestern
- Odell Haggins (1994), Florida State Mo Latimore (1994), Kansas State
- Charley Wiles (1996), Virginia Tech Andy Hill (1996), Missouri Dale Pehrson (1996), Navy
- \* Tech's Foster, who became the Hokies' co-defensive coordinator in 1995, is also the nation's longest-tenured DC.

via of CoachingSearch.com's Chris Vannini

#### **EDMUNDS BROTHERS ANCHOR THE #LPD**

- · Of all the combinations of brothers that have come through Blacksburg, perhaps no set of brothers have had an impact quite like the Edmunds'. Terrell and Tremaine.
- Terrell was a consensus Honorable Mention All-ACC pick as a redshirt sophomore after tying for fourth in the conference with four interceptions and finishing with 89 total tackles. He made the move from rover to free safety in the spring.
- Tremaine earned multiple accolades this offseason, including Preseason All-ACC and Preseason Second-Team All-America honors by Sports Illustrated, after a breakout 2016 season that saw him finish with 106 tackles, 18.5 TFL and 4.5 sacks.

#### **#LPD GETS THE SHUTOUT VS. DELAWARE**

- Four team sacks, 12 TFL and two turnovers helped the Hokies notch the 32nd shutout of the Bud Foster Era vs. Delaware (9/9).
- The Blue Hens made two trips to the red zone and were turned away both times by the Lunch Pail Defense - first trip ended with a missed field goal that clanked off the right upright and an interception from S Terrell Edmunds ended the second threat.
- Foster's defense has registered shutouts in back-to-back seasons for the first time since 2011-12 when the Hokies pitched shutouts at Virginia (38-0, 11/26/11) and vs. Bowling Green (37-0, 9/22/12).

#### **MOTUAPUAKA AND STROMAN ARE IN RARE COMPANY**

- LB Andrew Motuapuaka and CB Greg Stroman have each scored three-plus defensive or special teams TDs in their Tech careers.
- Below is where they rank since 1987:

#### ALL-TIME RETURN TDs - SINCE 1987

1. DeAngelo Hall 7 (5 PR/1 FR/ 1 INT) 2. Greg Stroman 6 (1 FR/4 PR/1 INT) 3. Macho Harris 5 (4 INT/1 KOR) 4. Andrew Motuapuaka 4 (1 INT/3 FR) André Davis 4 (4 PR)

## SPECIAL TEAMS

#### THE HIDDEN SIDE OF BEAMERBALL

- The legs of K Joey Slye, K Brian Johnson and P Oscar Bradburn have proved to be critical in Virginia Tech's success this season as they've given their opponents little room to breathe when starting drives
- Only Oklahoma (64) and Auburn (59) have more touchbacks on kickoffs than Virginia Tech (54) and Arizona (54).
- The Hokies rank fourth among the Power Five with 245 kick return yards allowed and 11th with 36 opponent punt return yards.
- Overall, the Hokies rank first in the Power Five with 281 total opponent return yards.
- The Hokies are winning the hidden yardage battle when comparing drive start averages; opponents average drive start is 23.5 while the Hokies average drive start is just over the 35-yard line.

#### **BEAMERBALL POWER FIVE RANKS**

Touchbacks on Kickoffs		Total Opp. Returi	Total Opp. Return Yards		
School	TBs	School	Pct.	School	BK
<ol> <li>Oklahoma</li> </ol>	64	1. Virginia Tech	307	1. Illinois	6
2. Auburn	59	2. Illinois	345	2. Virginia Tech	5
3. Virginia Tech	54	<ol><li>South Carolina</li></ol>	401	Texas A&M	5
Arizona	54	<ol><li>Stanford</li></ol>	405	Florida State	5
<ol><li>Georgia</li></ol>	51	5. Utah	423	*Five others	5

#### STROMAN CLIMBING CHARTS FOR PUNT RETURNERS

- Senior PR Greg Stroman's 91-yard punt return for a touchdown vs. North Carolina (10/21) helped propel him further up in Virginia Tech's record book for punt returns.
- Stroman now sits behind Eddie Royal for first all-time in punt return yards and moved into a tie for second in punt return TDs with Andre Davis and Frank Loria.
- In Tech's history, only two men have ever returned more than 100 punts, John Ludlow (136, 1979-82) and Eddie Royal (111, 2004-07), while Royal is the only man to go over 900 yards in punt returns finishing his career with 1,296 punt return yards.

Career Punt Returns			Career Punt Ret	eer Punt Return Yards Career Punt Return TDs			urn TDs	
Player	Years	Ret.	Players	Years	Yds.	Players	Years	TDs.
1. John Ludlow	1979-82	136	1. Eddie Royal	2004-07	1,296	1. DeAngelo Hall	2001-03	5
2. Greg Stroman	2014-	124	2. Greg Stroman	2014-	1,095	2. Andre Davis	1998-01	4
3. Eddie Royal	2004-07	111	3. Andre Davis	1998-01	872	Frank Loria	1965-67	4
4. Billy Meyers	1984-87	90	4. DeAngelo Hall	2001-03	839	Greg Stroman	2014-	4
5. Angelo Harrison	1995-98	73	5. John Ludlow	1979-82	837	5. Eddie Royal	2004-07	3

## FOOTRALL HISTORY

## TECH IN OVERTIME (6-6)

<u>Date</u>	Opp.	<u>Tech</u>	Opp	Resul	t In
9/19/98	at Miami	27	20	W	OT
11/9/02	at Syracuse	42	50	L	3OT
11/15/03	at Temple	24	23	W	OT
1/3/12	vs. Michigan	20	23	L	OT
9/3/12	Ga. Tech	20	17	W	OT
11/17/12	at BC	30	23	W	OT
12/28/12	vs. Rutgers	13	10	W	OT
9/21/13	Marshall	29	21	W	3OT
11/16/13	Maryland	24	27	L	OT
11/22/14	at WF	3	6	L	2OT
10/24/15	Duke	43	45	L	4OT
11/21/15	UNC	27	30	L	OT

## POWER 5 LEADERS MOST WINS

#### 1996-Present

5.	Virginia Tech	205
4.	Alabama	207
3.	Oklahoma	212
2.	Florida State	212
1.	Ohio State	228

#### MOST 10-WIN SEASONS

#### 1999-Present

1. Oklahoma	15
2. Virginia Tech	12
2. Ohio State	12
2. Alabama	12
5. TCU	11



#### SLYE BECOMES TECH'S ALL-TIME LEADING SCORER

- Senior K Joey Slye surpassed K Shayne Graham once again as his 11-point performance at Boston College (10/7) made him Virginia Tech's career leader in points.
- His third field goal of the day at East Carolina gave him 69 for his career, breaking Virginia Tech's all-time mark of 68 that had been held by Shayne Graham since 1999.
- Slye has also scored in 42 consecutive games dating back to Nov. 1 of his freshman season, breaking Shayne Graham's record of 37 straight games set between 12/31/96 vs. Nebraska and 1/4/00 vs. Florida State.

Tech Career FG Leaders			Tech Career Scoring Leaders			
Name	ne Years FGs		s Name, pos.		Pts	
1. Joey Slye	2014-	78	1. Joey Slye, K	2014-	400	
2. Shayne Graham	1996-99	68	2. Shayne Graham, K	1996-99	371	
3. Brandon Pace	2003-06	58	3. Lee Suggs, RB	1999-02	336	

#### **OSCAR BRADBURN: THE PUNTER FROM DOWN UNDER**

- Freshman P Oscar Bradburn placed three punts inside the 20, had two punts of 50+ yards and drew three fair catches playing in his first American rules football game vs. West Virginia (9/3).
- A native of Sydney, Bradburn played Australian Rules Football for Sydney Swans Academy and trained at ProKick Australia, a facility in Melbourne that produced two of the three finalists for the 2016 Ray Guy Award.
- Tech's special teams and tight ends coach James Shibest, Bradburn's primary recruiter, is no stranger to working with Australian punters. While serving as special teams coach under Justin Fuente at Memphis, Shibest coached 2013 Ray Guy Award winner and Geelong, Australia native Tom Hornsey.

#### BEAMER'S RETIRED NO. 25 MAKES A RETURN TO THE FIELD

- Junior Tremaine Edmunds wore the No. 25 last week in the loss at Georgia Tech (11/11).
- Head coach Justin Fuente and the Hokies paid homage to Frank Beamer and Virginia Tech's legacy of excellence on special teams last season by selecting a special teams player of the week who will wear No. 25.
- With Coach Beamer's blessing, his retired No. 25 was worn by a player who exemplified the role special teams played during Virginia Tech's rise to national prominence.

2017 "25"	Game By Game
Opponent	Honoree
West Virginia	LB Anthony Shegog
Delaware	LS Colton Taylor
ECU	PR Greg Stroman
ODU	DB Deon Newsome
Clemson	S Terrell Edmunds
B. College	CB Greg Stroman
UNC	P Oscar Bradburn
Duke	DT Ricky Walker
Miami	LB Sean Huelskamp
Ga. Tech	LB Tremaine Edmunds
Pitt	LB Andrew Motuapuaka
Virginia	

#### **TURNOVER SUMMARY**

			Points		Points	TO	Points Off
Date 0	pponent	Takeaways	Off	Giveaways	Off	Margin	Margin
9/3 V	Vest Virginia	1	0	0	0	+1	0
9/9 D	elaware	2	3	1	0	+1 (+2)	+3 (+3)
9/16 E	ast Carolina	3	17	0	0	+3 (+5)	+17 (+20)
9/23 C	Old Dominion	1	7	1	0	0 (+5)	+7 (+27)
9/30 C	lemson	0	0	3	14	3 (+2)	14 (+13)
10/7B	Soston College	0	0	1	0	1 (+1)	0 (+13)
	lorth Carolina						
10/28D	)uke	2	3	0	0	+2 (+6)	+3 (+37)
	1iami						
11/11G	Georgia Tech	1	7	0	0	+1 (+6)	+7 (44)
11/18P	itt	2	10	1	0	+1 (+7)	+10 (54)
12/3 V	irginia						` ` `
T	otals	16	75	11	21	+7	+54

## TEAM NOTES

#### **HOKIES TOP TEAM OVER PAST 18 YEARS IN RIVALRY GAMES**

- Over the past 18 seasons, Virginia Tech has dominated its in-state FBS rival like no other major program.
- While not an exhaustive list, here is a look at how the Hokies 17-1 record vs. UVA stacks up over the past 18 years against some of the other national in-state rivalries.
- Asterisk denotes the inclusion of a game played this season.

1.	RECORD 17-1 (.941)	TEAM Virginia Tech	RIVAL Virginia	RIVALRY/TROPHY Commonwealth Cup	CURRENT WIN STREAK 13 Games	TEAM Virginia Tech
2.	15-4 (.789)*	Oklahoma	Oklahoma St.	Bedlam	3 Games	Oklahoma
	15-4 (.789)*	USC	UCLA	Victory Bell	3 Games	USC
4.	13-5 (.722)	Washington	Washington St.	Apple Cup	4 Games	Washington
5.	12-6 (.667)	Oregon	Oregon State	Civil War	1 Game	Oregon State
7.	12-7 (.632)*	Stanford	California	Big Game	8 Games	Stanford
6.	11-9 (.611)*	Florida State	Miami	(includes a bowl game)	1 Game	Miami
	11-7 (.611)	Clemson	South Carolina	The Palmetto Bowl	3 Games	Clemson
8.	10-9 (.526)*	Michigan St.	Michigan	Paul Bunyan	1 Game	Michigan St.
9.	9-9 (.500)	Auburn	Alabama	Iron Bowl	3 Games	Alabama
	9-9 (.500)	Miss. State	Ole Miss	Egg Bowl	1 Game	Miss. State
11.	8-10 (.444)	Florida	Florida State	Sunshine Showdown	4 Games	Florida State

#### **HOKIES IN THE RANKINGS**

- The Hokies have been ranked every week in every major college football poll this season.
- Tech has been either ranked or receiving votes in the AP Top 25 in every week since entering the 2016 ACC Championship game vs. Clemson at No. 19.

	Pre	2	3	4	5	6	7	8	9	10	11	12	13	14	15	F
AP	21	18	16	13	12	16	15	14	13	13	17	RV	24	-	-	-
Coaches	22	18	16	13	12	19	17	14	13	13	17	RV	25	-	-	-
CFP	-	-	-	-	-	-	-	-	-	13	17	NR	-	-	-	-

## THE DRIVE FOR 25

- On Dec. 12, 2016, the Virginia Tech Athletics Department announced the launching of a campaign entitled "Drive for 25," with the department seeking to increase membership in the Virginia Tech Athletic Fund (aka the "Hokie Club") to 25,000 members. That would make the Hokie Club the largest athletics fundraising group in the ACC.
- The impetus behind the Drive for 25 is to raise the financial resources needed to provide Virginia Tech student-athletes with the opportunities to continue their success in the classroom, in competition and in the community.
- The Hokie Club's primary role in providing opportunities for student-athletes comes through the raising of money for scholarships, but tuition, fees and cost of attendance increases continue to climb. The department projects the scholarship bill for 2016-17 to be around \$14.4 million, and the Hokie Club raised \$11.5 million for scholarships last year.
- Legendary head football coach Frank Beamer, who retired at the conclusion of the 2016 season, will be the spokesperson for the campaign. Beamer is a longtime member of the Hokie Club and has contributed extensively to both athletics and academics at the university over three decades.



### VIRGINIA TECH CELEBRATES **125** YEARS OF FOOTBALL

- The 2017 football season will mark the 125th year of Virginia Tech Football, with the first game being played on October 21,
- The Hokies' 59-7 victory over North Carolina (10/21) served as a fitting birthday present on the 125th anniversary of the first Virginia Tech football game.
- Virginia Tech has produced new in-game features showcasing fans and former student-athletes' favorite games and memories. Virginia Tech will also be recognizing a group of former student-athletes at each home game.

#### **FOOTBALL IS FAMILY AT VIRGINIA TECH**

• The Virginia Tech football program prides itself on the family atmosphere it instills. That atmosphere hasn't gone unnoticed as many sets of sons and brothers of former Hokies have followed in the footsteps of their fathers and older brothers and decided to play in Blacksburg. Since 1987, Tech has seen 25 sets of brothers (27 total) and seven fathers and their sons compete for the Hokies.

FATHER	SON
Eugene Chung (lettered 1988-91)	RT Kyle Chung
Myron Newsome (lettered 1995-96)	DB Deon Newsome
Cam Young (lettered 1988-89)	LB Trent Young
Rich Fox (lettered 1986-89)	RB Coleman Fox


#### **BROTHERS**

The Edmunds': Trey (lettered 2013-15), S Terrell Edmunds, LB Tremaine Edmunds The Kish's: OL Kevin Kish. OL Connor Kish

The Grimm's: Quality Control, Defense Cody Grimm (lettered 2006-09), LB Chad Grimm (lettered 2006)

## 25 STRAIGHT!: HOKIES EXTEND NATION'S LONGEST ACTIVE BOWL STREAK

- With its win over UNC, Virginia Tech extended college football's longest active streak of bowl berths to 25. Georgia is the next-closest team with 21 straight.
- Tech's 25-year bowl streak is now tied with Alabama (1959-83) for the third-longest in college football history.



#### ALL-TIME LONGEST **Seasons Started** School **Ended** Nebraska 35 1969 2003 2. Michigan 2007 33 1975 1959 3. Alabama 25 1983 Virginia Tech 25 1993 present 5. Florida State 24 1982 2005\* 22 6. Florida 1991 2012 Bowl appearance vacated by NCAA.



## LAST MEETING VIRGINIA

# RGINIA

10

LANE STADIUM • BLACKSBURG, VA. • NOVEMBER 26, 2016 • ATTENDANCE: 63,120

**BLACKSBURG** - Playing in his final game at Lane Stadium, Virginia Tech running back Sam Rogers rushed for a career-high 105 yards and scored two touchdowns, as the Hokies rolled to a 52-10 victory over rival Virginia on Saturday afternoon to claim the Commonwealth Cup yet again.

The Hokies closed the regular season with wins in five of their final six games, moving to 9-3 overall, 6-2 in the ACC. Tech beat Virginia (2-10, 1-7) for the 13th straight time and for the 17th time in the past 18 meetings. The Cavaliers closed the season with seven straight losses.

The Hokies already had clinched the ACC's Coastal Division crown for the sixth time by virtue of North Carolina's loss to NC State on Friday and thus had earned a spot in the ACC title game next Saturday. With their nine wins, the Hokies have registered their most wins in a season since recording 11 victories in 2011.

Rogers got the Hokies started with an 8-yard touchdown run late in the first quarter, and following another Tech score, he added a 32-yard touchdown run midway through the second quarter to push the lead to 21-0. Jerod Evans' 1-yard touchdown run right before halftime gave the Hokies a 28-point lead - their largest halftime lead in the series since 2001.

Things only got worse. Virginia went three-and-out on its first drive to start the second half, and then the Hokies scored on their first offensive play when Jerod Evans hit Bucky Hodges for a 42-yard touchdown. That sparked a 24-point quarter that put the game away.

Virginia turned the ball over three times in the game, one of which was returned for a touchdown, and amassed just 247 yards against the Hokies' defense. UVA played three quarterbacks who combined to complete just 13 of 36 for 139 yards, with a touchdown and two interceptions. Taguan Mizzell led the Cavaliers with 113 yards rushing.

Rogers' 100-yard performance as the first of his career, as the Hokies racked up a season-high 289 yards rushing and finished with a season-high 579 total yards.

#### **SCORING**

VIRGINIA TECH 10 0 3 21 24

VT (02:54 - 1st) Sam Rogers 8 yd Rush (Joey Slye Kick)

VT (10:40 - 2nd) Cam Phillips 39 yd Pass From Jerod Evans (Joey Slye Kick)

VT (07:06 - 2nd) Sam Rogers 32 yd Rush (Joey Slye Kick)

VT (02:45 - 2nd) Jerod Evans 1 vd Rush (Joey Slye Kick)

VT (13:22 - 3rd) Bucky Hodges 42 yd Pass From Jerod Evans (Joey Slye Kick)

VT (11:27 - 3rd) Joey Slye 24 yd Field Goal

VA (07:19 - 3rd) Sam Hayward 29 yd Field Goal

VT (06:49 - 3rd) Andrew Motuapuaka 70 yd Fumble Return (Joey Slye Kick)

VT (02:37 - 3rd) Travon McMillian 31 yd Pass From Brenden Motley (Joey Slye Kick)

VA (09:29 - 4th) Olamide Zaccheaus 39 yd Pass From Kurt Benkert (Sam Hayward Kick)

<b>TEAM STATS</b>	VA	VT
First downs	14	29
Rushing yds.	108	289
Passing yds.	139	290
Return yds.	28	95
Passes	13-36-2	18-30-0
Punts-avg.	10-42.3	4-33.5
Fumbles-lost	2-1	3-2
Penalties-yds.	4-31	3-35
Time of poss.	27:18	32:42

Toams Under Fuente	2017	Toch	Career
Teams Under Fuente Home	5-1	10-0	05-10
Road			
Neutral			
Grass			
Artificial Turf			
Won Coin Toss	5-1	7-4	20-16
Lost Coin Toss			
Fuente Teams' Record When			
Leading after the 1st quarter	6-0	. 12-1	28-10
Trailing after the 1st quarter	. 1-2	. 3-5	12-18
Tied after the 1st quarter	. 1-1	. 3-1	4-2
Leading at halftime	. 8-0	.16-0	36-4
Trailing at halftime	. 0-3	. 2-7	7-24
Tied at halftime	. 0-0	. 0-0	1-2
Leading after 3rd quarter	8-0	.16-0	40-2
Trailing after 3rd quarter	. 0-3	. 2-7	3-26
Tied after 3rd quarter	. 0-0	. 0-0	1-2
Leading with less than 2:00 to play	. 8-0	. 18-0	41-2
Trailing with less than 2:00 to play	. 0-3	. 0-7	1-27
Tied with less than 2:00 to play	. 0-0	. 0-0	2-1
Scores first	. 7-1	. 15-2	28-12
Opponent scores first			
Scores 20+ points	. 6-1	.16-4	40-15
Opponent scores 20+ points	2-3	. 6-7	14-28
Holds opponent to 20 points or less	. 6-0	.12-0	30-2
Game is decided by 3 points or less	. 0-0	. 3-0	5-3
Game is decided by 10 points or les			
Fuente Teams' Record When			
Less than 150 yards rushing	. 2-3	. 2-5	7-23
150+ yards rushing	. 6-1	.16-3	37-9
200+ yards passing	8-1	.16-5	33-15
300+ yards passing	3-0	. 4-2	15-7
300+ vards total offense	8-1	.17-5	42-18
400+ yards total offense	. 4-1	.12-3	30-8
500+ vards total offense	3-0	. 5-0	16-1
70+ total plays	7-2	.14-6	30-18
80+ total plays	. 3-0	. 6-1	17-5
Fuente Teams' Record When			
Allowing less than 150 yards rushing	g 6-1	. 13-1	34-13
150+ yards rushing	2-1	. 4-5	9-16
200+ yards passing	2-1	. 6-3	15-20
300+ yards passing	. 2-0	. 4-1	11-10
300+ yards total offense	3-1	. 8-5	21-25
400+ yards total offense	1-1	. 4-3	10-14
500+ yards total offense	. 1-0	. 2-1	6-6
70+ total plays	. 1-0	. 4-3	16-19
80+ total plays	. 1-0	. 2-1	10-6
Fuente Teams' Record When			
Committing fewer turnovers			
Committing more turnovers			
Turnovers are the same			
Having fewer penalty yards			
Having more penalty yards			
Penalty yards are even			
Leading time of possession			
Trailing time of possession			14-19
Fuente Teams' High & Low Wate			
Largest halftime lead			
Largest halftime deficit			
Highest number of plays			
Lowest number of plays			
Opponent highest number of plays.			
Opponent lowest number of plays			
Warmest Game Temperature	85°	85°	94°
Coldest Game Temperature	. 48°	37°	37
Fuente Teams' For		10.0	04.44
Day Games			
Night Games (5 p.m. kickoff or later)			
Games with temperature 49 or below			
Games with temperatures in 50s			
Games with temperatures in 60s			
Games with temperatures in 70s			
Games with temperatures in 80s	2-0	. 2-1	7-4
Games with temperatures in 90s		. 0-0	1-3

#### 2017 HONORS

#### **HC Justin Fuente**

Bobby Dodd Trophy Midseason Watch List

#### **DC Bud Foster**

- Athlon Sports Defensive Coordinator of the Week (10/23)
- Broyles Award Nominee (11/8)

#### QB Josh Jackson

- Manning Award Watch List
- Pro Football Focus National Team of the Week, QB (9/19)
- ACC Rookie of the Week (9/18)
- Athlon Sports Offensive Freshman of the Week (9/17)
- ACC Rookie of the Week (9/5)
- CBS Sports Freshman of the Week (9/5)

#### WR Cam Phillips

- Midseason All-ACC Team, ESPN.com
- HERO Sports CFB HERO of the Week (9/22)
- Pro Football Focus National Team of the Week, WR (9/19)
- ACC Receiver of the Week (9/18)
- ACC Receiver of the Week (9/5)
- Biletnikoff Award Watch List
- All-ACC Preseason Football Team

#### TE Dalton Keene

Pro Football Focus ACC Team of the Week, TE (10/10)

#### OL Eric Gallo

Pro Football Focus ACC Team of the Week, C (10/10)

#### **OL Braxton Pfaff**

Pro Football Focus ACC Team of the Week, OG (10/10)

#### P Oscar Bradburn

Ray Guy Award Watch List

#### **WR Sean Savoy**

- Orange Bowl-FWAA Courage Award (10/25)
- Pro Football Focus ACC Team of the Week, WR (10/10)
- ACC Rookie of the Week (10/9)

#### RB Travon McMillian

Pro Football Focus ACC Team of the Week, RB (10/10)

#### LB Andrew Motuapuaka

- Charlotte Touchdown Club Defender of the Nation Award Nominee
- ACC Linebacker of the Week (9/5)

#### Virginia Tech

- Athlon Sports Team of the Week (9/5)
- Joe Moore Award Midseason Honor Roll Offensive Line

#### LB Tremaine Edmunds

- Butkus Award Finalist
- Lott Impact Trophy Quarterfinalist
- Midseason All-ACC Team, ESPN.com
- Athlon Sports Preseason All-America 3rd Team
- Bednarik Award Watch List
- Nagurski Trophy Watch List
- All-ACC Preseason Football Team
- Sports Illustrated Preseason Second Team All-American

#### S Terrell Edmunds

ACC Defensive Back of the Week (10/30)

#### **DT Tim Settle**

- Bednarik Award Midseason Watch List
- Midseason All-ACC Team, ESPN.com
- Pro Football Focus ACC Team of the Week, DL (10/10)
- Piesman Trophy Watch List

#### DT Ricky Walker

- ACC Defensive Lineman of the Week (10/23)
- Pro Football Focus ACC Team of the Week, DL (10/10)

#### **DB Mook Reynolds**

Pro Football Focus ACC Team of the Week, DB (10/10)

#### **DB Reggie Floyd**

ACC Co-Defensive Back of the Week (10/23)

#### K Joey Slye

- Wuerffel Trophy Nominee
- All-State Good Works Team
- Groza Award Watch List

#### **CB Greg Stroman**

- ACC Specialist of the Week (10/23)
- Midseason All-ACC Team, ESPN.com
- Athlon Sports Preseason All-America 2nd Team
- Jim Thorpe Award Watch List
- Hornung Award Watch List

#### **OL Wyatt Teller**

All-ACC Preseason Football Team

## HOKIES ON CURRENT NEL ROSTERS - 15

T	Nick Becton (PS)	Kansas City
Т	Duane Brown	Seattle
S	Kam Chancellor	Seattle
S	Chuck Clark	Baltimore
RB	Trey Edmunds	New Orleans
DB	Antone Exum, Jr.	San Francisco
QB	Jerod Evans (PS)	Green Bay
WR	Isaiah Ford (IR)	Miami
CB	Kyle Fuller	Chicago
CB	Kendall Fuller	Washington
S	DeAngelo Hall	Washington
LB	Dadi Nicolas (PUP)	Kansas City
FB	Sam Rogers (PS)	LA Rams
QB	Tyrod Taylor	Buffalo
TE	Logan Thomas	Buffalo

\*As of Nov. 13 2017 IR - Injured Reserve PS - Practice Squad

PUP - Reserve/Physically unable to perform

## BRUCE ARIANS: TWO-TIME NFL COACH OF THE YEAR

Bruce Arians took a long and winding path before finally becoming an NFL head coach. This former Tech quarterback has a penchant for getting the best out of passers at the pro level with his notable pupils including Super Bowl champions Peyton Manning and Ben Roethlisberger, as well as the likes of Carson Palmer and Andrew Luck.

#### Quarterback - Virginia Tech (1972-74) Head Coach - Arizona Cardinals (2013-present)

- AP NFL Coach of the Year Indianapolis (2012)
- AP NFL Coach of the Year Arizona (2014)

## NTHER HNKIES IN NEI RNIES

OIIIFI IIOI/I	LJ IN NI L	IVULLI
Malcolm Blacken	Washington	Director of Player Development
Eugene Chung	Philadelphia	Assistant O-Line/Tight Ends/Run Game
Keith Gray	Philadelphia	Assistant Strength & Conditioning
Torrian Gray	Washington	Defensive Backs
Chad Grimm	Washington	Outside Linebackers
Jeff King	Chicago	Pro Scout
<b>Anthony Midget</b>	Houston	Assistant Secondary
Chris Peduzzi	Philadelphia	Head Athletic Trainer
Nick Rapone	Arizona	Defensive Backs
Johnny Shelton	Baltimore	Team Chaplain
Nick Sorensen	Seattle	Secondary

# LANE STADIUM

## A TRUE HOMEFIELD ADVANTAGE



## NO. 1

# Best Homefield Advantage in College Football (Rivals.com)

Lane Stadium doesn't blow people away by the brute strength of a massive stadium, but with knowledgeable fans that always reach a frenzied pitch at the right time, the Hokies make the most of their numbers.

Every good stadium has at least one end designed for deafening noise levels, and the enclosed South End Zone at Lane Stadium fits the bill perfectly. Holding more than 11,000 screaming Virginia Tech fans, the section amplifies noise and renders audibles useless. That's not to mention the isolation factor. With the nearest major airport nearly 45 minutes away, opponents' fans are never out in force at Lane Stadium.

## NO. 2

# Best College Football Town in America (USA Today Survey)

## NO. 2

## Scariest Venue for Opposing Teams (ESPN the Magazine)

The two loudest places I've ever seen a game are Lane Stadium and the Orange Bowl, but the Hokies' home crowd is a lot more consistent. The whole place rocks when they crank up "Enter Sandman." I remember watching a decent BC team go there on a Thursday night and completely melt down.

## NO. 2

# Best Entrances in College Footbal (Sports Illustrated)

This entrance is one of the purest slices of Americana you will ever experience.

## NO. 6

College Football Stadium & Tailgate Fans Should Visit Before They Die (Bleacher Report)

NO. 7

Loudest College Football Stadium (Bleacher Report)

## LANE STADIUM

## FAST FACTS

65,632
53rd in 2017
1965
April 1964
<b>ed</b> 2006
ted 2002
16 games
- 10/13/01)
2,057 feet
֡֜֜֜֜֜֜֜֜֜֜֜֜֜֜֜֜֜֜֜֜֜֜֜֜֜֜֜֜֜֜֜֜֜֜֜֜

## LANE STADIUM – HOME OF THE HOKIES

Rising high into the mountainous sky of the New River Valley, Virginia Tech's Lane Stadium enters its 53rd year of football competition in 2017. The Tech football team has enjoyed over two decades of success, going to 24 straight bowl games and winning 10 or more games eight straight seasons from 2004-11. A big part of that success is the home-field advantage the Hokies enjoy at Lane Stadium/Worsham Field.

Sitting at roughly 2,057 feet above sea level, the stadium is the second-highest among all FBS schools in the eastern United States, trailing only Appalachian State (3,300). Completed in 1965, Lane Stadium/Worsham Field has gone through numerous changes, renovations and additions. But through it all, it has always been regarded as one of the finest places to watch – and toughest places for opponents to play – a college football game.

## THE HOKIE STONE

Before each home football game, Virginia Tech football players and coaching staff enter Lane Stadium through a tunnel. On the stadium-side entrance to Worsham Field, they pass beneath a Hokie Stone, which they touch for good luck and is flanked by these words: "For those who have passed. For those to come ... Reach for Excellence.

## ENTER SANDMAN

The history behind Virginia Tech's use of Metallica's "Enter Sandman" started during the 2000 season. That summer, Tech added a new scoreboard to Lane Stadium and the athletics marketing team decided to use the song for an entrance video. The group considered "Welcome to the Jungle" by Guns N' Roses and "Sirius" by the Alan Parsons Project before settling on "Enter Sandman." As the song played on one chilly evening prior to team's entrance, members of the Marching Virginians began to jump up and down in rhythm in an effort to stay warm. The Lane Stadium crowd followed suit and the jumping hasn't stopped since.

## MILESTONE GAMES

	DATE	OPPONENT	RESULT
Inaugural Game & Win	10/2/65	William & Mary	W 9-7
First Televised Game	10/29/66	Florida State	W 23-21
First Night Game	11/25/82	Virginia	W 21-14
First Win Under Beamer	10/3/87	Navy	W 31-11
First ESPN Game	11/24/90	Virginia	W 38-13
Worsham Field Dedicated	9/5/92	James Madison	W 49-10
First BIG EAST Game	9/26/92	West Virginia	L 16-7
First BIG EAST Win	10/16/93	Temple	W 55-7
100th Win	9/22/94	West Virginia	W 34-6
First Thursday Night Game	9/22/94	West Virginia	W 34-6
Program's 1,000th Game	9/4/99	James Madison	W 47-0
First College Gameday			
Appearance	10/16/99	Syracuse	W 62-0
First ACC Game & Win	9/18/04	Duke	W 41-17
200th Win	10/13/12	Duke	W 41-20
Beamer's Final Home Win	10/9/15	N.C. State	W 28-13
Beamer's Final Home Game	11/21/15	North Carolina	L 30-27 OT
300th Game	11/20/16	Miami	W, 37-16
First Win Under Fuente	9/3/17	Liberty	W, 36-13

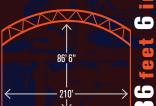
# VIRGINIA TECH PRACTICE FACILITY



737 jets can fit inside the building (nose to tail)

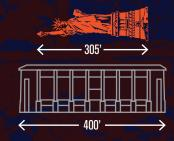


Over 86 feet from the field to the bottom of the truss—a must for the kicking game!



Square feet of glass and translucent panels, which is just over half an acre

The Statue of Liberty could easily fit inside the facility





**11,213**Square feet of

Square feet of Hokie Stone on the facade

of specially engineered steel were utilized





7,905,108

Cubic feet of space, enough room to fill

0LYMPIC POOLS 60,000

Square feet of precast concrete panels with the majority of weighing over

18°NO



Porticoes feature the same values as the eight pylons of Virginia Tech's War Memorial: Brotherhood, Honor, Leadership, Sacrifice, Service, Loyalty, Duty and Ut Prosim

# 2017 VIRGINIA TECH FOOTBALL ROSTERS

	114145	200							HLL		
#		POS	#	NAME	VL_	POS		WT 107	YR	Charlette N.C.	HS/LAST SCHOOL
2	Hendon Hooker	QB DB	36	Adonis Alexander	2	CB	6' 3" 5' 10"	197	Jr. ⊏-	Charlotte, N.C.	Independence
2	Tyree Rodgers Greg Stroman	CB	23	Rayshard Ashby	-	LB OL	6'3"	227 300	Fr.	Chesterfield, Va.	L.C. Bird High School
3	Tim Settle	DT	63 40	Daniel Bailey Emmanuel Belmar	0	DE	6' 2"	240	r-So. r-Fr.	Abingdon, Va. Suwanee, Ga.	Abingdon Collins Hill
5	Cam Phillips	WR	40	Cole Blaker	-	TE	6' 3"	230	Fr.	Narrows, Va.	Narrows
5	Ryan Willis	QB	91	Oscar Bradburn	_	Р	6' 1"	202	Fr.	Sydney, Australia	Sydney Secondary College
6	AJ Bush	QB	53	Aiden Brown	_	OL	6' 2"	273	Fr.	Silver Spring, Md.	Bullis School
6	Mook Reynolds	DB	43	Xavier Burke	_	DL	6'3"	282	r-So.	Lawrenceville, Va.	Brunswick
7	Devon Hunter	DB	6	AJ Bush	_	QB	6' 4"	225	r-Jr.	Atlanta, Ga.	Norcross/Iowa Western CC
8	Phil Patterson	WR	52	Austin Cannon	_	OL	6' 2"	314	r-Fr.	Mechanicsville, Va.	
8	Ricky Walker	DT	86	C.J. Carroll	1	WR	5' 8"	173	r-Jr.	Olney, Md.	Our Lady of Good Counsel
9	Drake Deluliis	TE	65	Matt Christ	-	OL	6'3"	273	r-So.	Sterling, Va.	Dominion
9	Khalil Ladler	DB	61	Kyle Chung	-	OL	6'3"	302	Sr.	Ponte Vedra Beach, Fla.	Ponte Vedra
11	Jack Click	QB	89	James Clark	-	WR	5' 10'	185	r-Sr.	New Smyrna Beach, Fla.	Ohio State
11	Houshun Gaines	DE	11	Jack Click	-	QB	6'3"	215	r-So.	Glen Allen, Va.	Deep Run/Fork Union
12	Henri Murphy	WR	87	Tre Coghill III	-	WR	5'11"	161	Fr.	Fredericksburg, Va.	Mountain View
13	Caleb Farley	WR	85	Chris Cunningham	1	TE	6' 2"	241	r-So.	Jacksonville, Fla.	Atlantic Coast
13	Jalen Holston	RB	39	Sean Daniel	-	WR	5' 9"	180	r-So.	Chesapeake, Va.	Oscar Smith
15	Sean Savoy	WR	17	Divine Deablo	1	DB	6' 3"	210	So.	Winston-Salem, N.C.	
16	Coleman Fox	RB	35	Zion Debose	-	DE	6' 1"	244	Fr.	Salisbury, N.C.	North Rowan
17	Divine Deablo	DB	9	Drake Deluliis	-	TE	6' 5"	235	Fr.	Charlotte, N.C.	Providence
17	Josh Jackson	QB	81	Samuel Denmark	-	WR	6' 0"	187	r-Fr.	Huger, S.C.	Hanahan
18	Raymon Minor	DE	60	Silas Dzansi	-	OL	6' 5"	305	Fr.	Woodbridge, Va.	C.D. Hylton
18	Chase Mummau	QB	22	Terrell Edmunds	2	S	6' 2"	220	r-Jr.	Danville, Va.	Dan River
19	Hezekiah Grimsley Deon Newsome	WR S	49	Tremaine Edmunds	2	LB CB	6' 5" 6' 2"	250 197	Jr. Sr.	Danville, Va.	Dan River
21	Reggie Floyd	S	31 13	Brandon Facyson Caleb Farley	-	WR	6' 2"	197	Sr. Fr.	Newnan, Ga. Hickory, N.C.	Northgate Maiden
22	Terrell Edmunds	S	21	Reggie Floyd	1	S	6' 0"	218	So.	Manassas, Va.	Stonewall Jackson
23	Rayshard Ashby	LB	16	Coleman Fox	_	RB	5'11"	200	r-So.	Salem, Va.	Salem
24	Anthony Shegog	LB	47	Darius Fullwood	_	DT	6' 3"	282	r-So.	College Park, Md.	Our Lady of Good Counsel
26	Jovonn Quillen	DB	11	Houshun Gaines	1	DE	6' 3"	245	r-So.	Rocky Mount, N.C.	
27	Justin Hairston	WR	64	Eric Gallo	3	С	6' 2"	300	Sr.	Richboro, Pa.	Council Rock South
27	Shawn Payne	СВ	45	TyJuan Garbutt	-	DE	6' 1"	221	Fr.	Fredericksburg, Va.	Riverbend
28	Bryce Watts	DB	59	J'Bril Glaze	-	DL	6' 1"	270	Fr.	Tampa, Fla.	Jefferson
29	Dalton Keene	TE	41	Jaylen Griffin	-	LB	6' 1"	238	Fr.	Rome, Ga.	Rome
29	Ishmiel Seisay	DB	48	Daniel Griffith	-	LB	6' 0"	230	r-Fr.	Suffolk, Va.	Nansemond-Suffolk Academy
30	Jordan Jefferson	WR	19	Hezekiah Grimsley	-	WR	6' 0"	172	Fr.	Williamsburg, Va.	Lafayette
31	Brandon Facyson	СВ	27	Justin Hairston	-	WR	6' 0"	176	Fr.	Manassas, Va.	Osbourn Park
32	Steven Peoples	RB	90	Casey Harman	-	TE	6' 3"	242	r-So.	Swords Creek, Va.	Honaker
33	Deshawn McCleas		89	Damon Hazelton	-	WR	6' 2"	215	r-Fr.	Baltimore, Md.	Ball State
34	Travon McMillian	RB DF	55	Jarrod Hewitt	-	DT DE	6' 1" 6' 3"	285	r-Fr.	Venice, Fla.	Venice
36	Zion Debose Adonis Alexander	CB		Trevon Hill	1 -		5'11"		r-So.	Virginia Beach, Va.	Salem Stockbridge
37	Devante Smith	DB	13 2	Jalen Holston Hendon Hooker	_	RB QB	6' 4"	219 216	Fr. Fr.	Stockbridge, Ga. Greensboro, N.C.	Dudley
38	Rico Kearney	LB	76	Jarrett Hopple	_	OL	6' 7"	305	r-Fr.	Suffolk, Va.	Nansemond River
39	Sean Daniel	WR	75	Zachariah Hoyt	_	OL	6' 4"	298	r-Fr.	Salem, Va.	Salem
39	Tyrone Thornton	DB	56	Sean Huelskamp	3	LB	6' 1"	225	r-Sr.	Centreville, Va.	Chantilly
40	Emmanuel Belmar	DE	7	Devon Hunter	-	DB	6' 0"	216	Fr.	Chesapeake, Va.	Indian River
40	Trey Skeens	RB	17	Josh Jackson	_	QB	6' 1"	215	r-Fr.	Ann Arbor, Mich.	Saline
41	Jaylen Griffin	LB	71	T.J. Jackson	-	T	6' 6"	320	r-Fr.	Cumberland, Va.	Cumberland County
41	John Jennings	DB	30	Jordan Jefferson	-	WR	5' 8"	180	r-Fr.	Goochland, Va.	Goochland
42	Cole Blaker	TE	41	John Jennings	-	DB	5'11"	172	Jr.	Clifton, Va.	Centreville
43	Xavier Burke	DL	93	Brian Johnson	-	K	6' 1"	180	r-Fr.	Washington, D.C.	Gonzaga
44	Dylan Rivers	LB	38	Rico Kearney	-	LB	6' 0"	230	Fr.	Jacksonville, Fla.	Mandarin
44	Terius Wheatley	RB	50	Patrick Kearns	-	OL	6' 5"	290	r-Fr.	Adairsville, Ga.	Darlington School
45	TyJuan Garbutt	DE	29	Dalton Keene	-	TE	6' 4"	240	Fr.	Littleton, Colo.	Chatfield
46	Joey Slye	K	68	Connor Kish	-	OL	6' 2"	295	r-So.	Oceanside, Calif.	El Camino
47	Darius Fullwood	DT	70	Kevin Kish	-	OL	6' 2"	292	r-So.	Oceanside, Calif.	El Camino
48	Daniel Griffith	LB	61	Joe Koshuta	-	DL	6' 1"	253	r-So.	Vienna, Va.	Madison
49	Tremaine Edmunds		83	Eric Kumah	1	WR	6' 2"	220	So.	Woodbridge, Va.	Forest Park
50 52	Patrick Kearns	OL	9	Khalil Ladler	-	DB	5' 11"	180	r-Fr.	Stone Mountain, Ga.	IMG Academy
53	Austin Cannon Aiden Brown	OL OL	33 34	Deshawn McClease Travon McMillian	2	RB RB	5' 9" 6' 0"	190 210	r-So. r-Jr.	Chesapeake, Va.	Oscar Smith C.D. Hylton
53	Trent Young	LB	99	Vinny Mihota	2	DE	6' 5"	270	r-Jr. r-Jr.	Woodbridge, Va. Fredericksburg, Va.	-
	Andrew Motuapuak		18	•	_	DE	6' 2"	245		Ashland, Va.	Benedictine
-	a.oo.aapuak		. 0	. aymon willion			0 2	2 10	. 51.	, wai	Donodiotino

15

## VIRGINIA TECH HOKIES.

54	Lecitus Smith	TE	#	NAME	VL	POS	нт	WT	YR	HOMETOWN	HS/LAST SCHOOL
55	Jarrod Hewitt	DT	77	Demetri Moore	-	OL	6' 6"	302	r-Jr.	Fairborn, Ohio	Huffman
56	Sean Huelskamp	LB	54	Andrew Motuapuaka	3	LB	6' 0"	236	r-Sr.	Virginia Beach, Va.	Salem
57	Wyatt Teller	G	18	Chase Mummau	-	QB	6' 2"	192	rFr.	Mechanicsville, Va.	Lee-Davis
58	Nathan Proctor	DE	12	Henri Murphy	-	WR	5' 10"	190	Jr.	Pine Bluff, Ark.	Dollarway/East Central CC
58	Zack Treser	LB	20	Deon Newsome	2	S	5' 11"	200	r-Sr.	Hampton, Va.	Hampton
59	J'Bril Glaze	DL	69	Yosuah Nijman	2	Т	6' 7"	320	Jr.	Maplewood, N.J.	Columbia/Fork Union
60	Silas Dzansi	OL	67	Parker Osterloh	2	T	6' 8"	325	r-Sr.	Williamsburg, Va.	Warhill
61	Kyle Chung	OL	8	Phil Patterson	-	WR	6' 2"	193	r-Fr.	Virginia Beach, Va.	Bayside
61	Joe Koshuta	DL	27	Shawn Payne	-	CB	6' 3"	189	r-Jr.	Chesterfield, Va.	L.Č. Bird
62	D'Andre Plantin	OL	32	Steven Peoples	2	RB	5' 9"	220	Jr.	Galax, Va.	Galax
63	Daniel Bailey	OL	80	Colt Pettit	1	TE	6' 3"	265	r-So.	Deshler, Ohio	Patrick Henry
64	Eric Gallo	С	74	Braxton Pfaff	1	OL	6' 5"	308	r-Jr.	Lynchburg, Va.	Liberty Christian Academy
65	Matt Christ	OL	5	Cam Phillips	3	WR	6' 0"	202	Sr.	Laurel, Md.	DeMatha
67	Parker Osterloh	Т	62	D'Andre Plantin	-	OL	6' 5"	301	r-So.	Norcross, Ga.	Norcross
68	Connor Kish	OL	98	Robert Porcher IV	-	DE	6' 1"	262	Fr.	Orlando, Fla.	Dr. Phillips
69	Yosuah Nijman	Т	58	Nathan Proctor	-	DE	6' 2"	224	Fr.	Indian Head, Md.	Lackey
70	Kevin Kish	OL	26	Jovonn Quillen	1	DB	6' 0"	187	So.	Hampton, Va.	Hampton
71	T.J. Jackson	Т	97	Austin Reeves	-	LS	6' 0"	207	Fr.	Huntersville, N.C.	Davidson Day School
74	Braxton Pfaff	OL	6	Mook Reynolds	2	DB	6' 0"	191	Jr.	Greensboro, N.C.	Northern Guilford
75	Zachariah Hoyt	OL	44	Dylan Rivers	-	LB	6' 1"	233	Fr.	Sherando, Va.	Sherando
76	Jarrett Hopple	OL	2	Tyree Rodgers	-	DB	6' 1"	185	r-Fr.	Camden, N.J.	Camden Catholic
77	Demetri Moore	OL	15	Sean Savoy	-	WR	5'9"	188	Fr.	Washington, D.C.	Woodrow Wilson
79	Tyrell Smith	OL	29	Ishmiel Seisay	-	DB	5' 9"	195	r-So.	Springfield, Va.	St. Stephen's & St. Agnes
80	Colt Pettit	TE	4	Tim Settle	1	DT	6'3"	335	r-So.	Manassas, Va.	Stonewall Jackson
81	Samuel Denmark	WR	24	Anthony Shegog	3	LB	6' 2"	230	r-Sr.	Stafford, Va.	North Stafford
83	Eric Kumah	WR	40	Trey Skeens	-	RB	5' 11"	215	r-So.	Wytheville, Va.	George Wythe
85	Chris Cunningham	TE	46	Joey Slye	3	K	5' 11"	213	Sr.	Stafford, Va.	North Stafford
86	C.J. Carroll	WR	37	Devante Smith	-	DB	6' 1"	202	Fr.	Manassas, Va.	Stonewall Jackson
87	Tre Coghill III	WR	54	Lecitus Smith	-	TE	6' 3"	276	Fr.	Fitzgerald, Ga.	Fitzgerald
87	Colton Taylor	LS	79	Tyrell Smith	1	OL	6'3"	301	r-So.	N. Brunswick, N.J.	Don Bosco Prep/Cushing
89	James Clark	WR	92	Jordan Stout	-	Р	6' 2"	182	Fr.	Honaker, Va.	Honaker
89	Damon Hazelton	WR	3	Greg Stroman	3	CB	6' 0"	181	Sr.	Bristow, Va.	Stonewall Jackson
90	Casey Harman	TE	87	Colton Taylor	1	LS	6' 1"	223	r-Sr.	Salem, Va.	Salem
91	Oscar Bradburn	Р	96	Jimmie Taylor	-	DT	6' 2"	256	r-Fr.	Jacksonville, N.C.	Southwest-Onslow
92	Jordan Stout	Р	57	Wyatt Teller	3	G	6' 5"	315	r-Sr.	Bealeton, Va.	Liberty
93	Brian Johnson	K	39	Tyrone Thornton	-	DB	5' 9"	197	r-So.	Boston, Mass.	Newton South
94	Trevon Hill	DE	58	Zack Treser	-	LB	6' 5"	222	r-So.	Blacksburg, Va.	Blacksburg
96	Jimmie Taylor	DT	8	Ricky Walker	2	DT	6' 2"	300	r-Jr.	Hampton, Va.	Bethel
97	Austin Reeves	LS	28	Bryce Watts	-	DB	6' 0"	167	Fr.	Toms River, N.J.	Toms River North
98	Robert Porcher IV	DE	44	Terius Wheatley	-	RB	6' 0"	192	Fr.	Ann Arbor, Mich.	Pioneer
99	Vinny Mihota	DE	5	Ryan Willis	-	QB	6' 4"	220	Jr.	Overland Park, Kan.	1 0
			53	Trent Young	1	LB	5' 10"	215	r-Jr.	Richmond, Va.	Douglas Freeman

# COACHING STAFF

## **SIDELINE**

Justin Fuente Head Coach
Bud Foster Assoc. Head Coach/Defensive Coordinator/Linebackers
Galen Scott Assistant Head Coach/Safeties
Vance Vice Offensive Line
James Shibest Special Teams Coordinator/Tight Ends
Holmon Wiggins Wide Receivers
Charley Wiles Defensive Line

## **PRESS BOX**

Zohn Burden	Running Backs
Brad Cornelsen	. Offensive Coordinator/Quarterbacks
Brian Mitchell	Cornerbacks

# PRONUNCIATION GUIDE

I NONONOIN
ZOHN Burden (Coach) ZONN
Matt CHRIST CRIST
Brad CORNELSEN (Coach) CORNELL-son
ZION DEBOSE ZEYE-in de-BOHZ
Drake DEIULIIS DUEL-ee-is (like Julius)
Silas DZANSIJAN-zee
Terrell Edmunds tuh-RELL
Brandon FACYSON .FAY-sin (rhymes with Jason)
HOUSHUN Gaines HOW-shun
J'BRIL Glazejuh-BRILL
HEZEKIAH Grimsley hez-eh-KEYE-uh
JARROD HewittJared
Sean HUELSKAMP HULES-camp
DEVON Hunter DEVIN
Joe KOSHUTAco-SHOOT-uh
Eric KUMAHCOO-muh
KHALIL Ladler kuh-LEAL
Travon McMILLIAN mick-MILL-en

TION COIDE
Vinny MIHOTA muh-HOE-ta
RAYMON Minor RAY-mahn
Andrew MOTUAPUAKA . mo-TOO-uh-poo-WAH-kuh
Chase MUMMAU MOO-ma
YOSUAH NIJMANYOSH-u-ah NYJ-man
Parker OSTERLOH OH-ster-low
Colt PETTIT PET-it
Braxton PFAFFFAFF
KALIL Pimpleton kuh-LEEL
JOVONN Quillen joe-VAHN
Sean SAVOY suh-VOY
Ish SEISAYSEE-say
Anthony SHEGOG shih-GOG
James SHIBEST (Coach) SHE-best
LECITUS Smith luh-SEE-tis
Zach TRESER TRESS-er
TERIUS Wheatley

#### Unofficial Depth Chart (as of 11/20/17)

#### FS

- 6 Reynolds
- 9 Ladler 5-11 180 R-Fr.

## **ROVER**

- 21 Floyd 6-0 · 218 · So.
- 7 Hunter 6-0 • 216 • Fr.

## **DEFENSE**

## **RCB**

- 31 Facyson 6-2 · 197 · r-Sr.
- 36 Alexander 6-3 • 197 • Jr.

## **WHIP**

- 20 Newsome 5-11 · 200 · r-Sr.
- 24 Shegog 6-2 230 r-Sr.

#### **MLB**

- 54 Motuapuaka 6-0 • 233 • r-Sr.
- 56 Huelskamp 6-1 • 225 • r-Sr.

## LOLB

- 49 Tr. Edmunds 6-5 • 250 • Jr.
- 44 Rivers 6-1 • 233 • Fr.

# LCB

- 3 Stroman 6-0 · 181 · Sr.
- 28 Watts 6-0 • 167 • Fr.

## **RDE**

- 94 Hill 6-3 · 245 · r-So
- 40 Belmar 6-2 • 240 • r-Fr.

#### NT

- 4 Settle 6-3 · 335 · r-So.
- 96 Taylor 6-2 • 256 • r-Fr.

## DT

- 8 Walker 6-2 · 300 · r-Jr.
- 55 Hewitt 6-1 • 285 • r-Fr.

#### LDE

- 99 Mihota 6-5 · 270 · r-Jr.
- 11 Gaines 6-3 • 245 • r-So.

## **OFFENSE**

## WR

- 5 Phillips 6-0 • 202 • Sr.
- 19 Grimsley 6-0 172 Fr.

## LT

- 69 Nijman 6-7 · 320 · Jr.
- 67 Osterloh 6-8 • 325 • r-Sr

### LG

- **57 Teller** 6-5 315 r-Sr.
- 77 Moore 6-6 • 302 • r-Jr.

## C

- 64 Gallo 6-2 · 300 · Sr.
- 75 Hoyt 6-4 • 298 • r-Fr.

## RG

- 74 Pfaff 6-5 · 308 · r-Jr.
- 62 Plantin

## RT

- 61 Chung 6-3 • 302 • r-Sr.
- 79 T. Smith

## WR

- 83 Kumah 6-2 • 220 • So.
- 89 Clark 5-10 • 185 • r-Sr.

#### WR

- 15 Savoy 5-9 • 188 • Fr.
- 86 Carroll 5-8 173 r-Jr.

#### RB

- 32 Peoples 5-9 · 220 · Jr.
- 34 McMillian 6-0 · 210 · r-Jr.

#### QB

- 17 J. Jackson 6-1 · 215 · r-Fr.
- 6 Bush 6-4 • 225 • r-Jr.

#### TE

- 29 Keene 6-4 • 240 • Fr.
  - -or
- 85 Cunningham 6-2 · 241 · r-So.

## **SPECIALISTS**

	K	P	KR	PR	KO	н	PS	KS
4	6 Slye 5-11 • 213 • Sr.		34 McMillian 6-0 · 210 · r-Jr.			91 Bradburn 6-1 • 202 • Fr.		87 Taylor 6-1 · 223 · r-Sr.
9	3 Johnson 6-1 • 180 • So.				93 Johnson 6-1 • 180 • So.			96 Reeves 6-0 • 207 • Fr.

#### VIRGINIA TECH STRATEGIC COMMUNICATIONS

Monday	Tuesday	Wednesday	Friday	Saturday	Sunday
Media Interviews 12:30 P.M. Cassell Media Center • Head Coach Justin Fuente	ACC Teleconference 11:50 A.M.  Coach Fuente	No availability  Thursday	Virginia Tech at UVA Postgame: Fuente, Foster, select players	No availability	No availability
		No availability			

- MONDAY - MEDIA LUNCHEON: Mondays, media members are invited to Cassell Coliseum to take part in a press conference with Coach Justin Fuente in the Cassell Media Center. A light lunch is served at 11:30 a.m. with interviews beginning at 12 p.m., with Coach Fuente starting at the podium. Coach Fuente will not be available pre-practice on Tuesday.

The press conference will be streamed and archived on the Virginia Tech Athletics Facebook page, Facebook.com/HokieSports. Highlights from the availability will be available on HokieSports.com.

Media may ONLY park in the softball/track lot without a visitor's pass. Tickets will be the responsibility of the offender.

• TUESDAY - MEDIA INTERVIEWS: Tuesdays, selected individuals will be available pre-practice. These interviews will take place in the Cassell Media Center at approximately 1 p.m.

The press conference will be streamed and archived on Periscope via the Virginia Tech football Twitter account, @VT\_Football. Highlights from the availability will be available on HokieSports.com.

Media may ONLY park in the softball/track lot without a visitor's pass. Tickets will be the responsibility of the offender

• WEDNESDAY - ACC TELECONFERENCE: The ACC football coaches will be featured on a weekly teleconference, beginning Wednesday, Aug. 30 and continuing each Wednesday until Nov. 15. The final teleconference will be on Tuesday, Nov. 21, due to the Thanksgiving holiday. Each coach will be available for 10 minutes, with Coach Justin Fuente scheduled to start at 11:50 a.m.

Members of the media can secure the number by contacting the ACC office at (336) 851-6062.

- ACC VIDEO CLIP SERVICE: ACC Advanced Media will utilize the ACC Video Clip Service (AVCS) to provide football highlights and press conference excerpts to broadcast media across the conference footprint. This service will provide video content to media outlets in a more timely fashion, in an easy to access and download format, at no cost. To register for the AVCS contact Scott McBurney, Assistant Commissioner/ACC Advanced Media, at smcburney@theacc.org or call 336.369.4646.
- WWW.HOKIESPORTS.COM: The official web site of Virginia Tech athletics is home to all the football knowledge you need. Schedules, results, rosters, bios, stats, general releases and game notes can be found here and are always up to date. The Gameday section (only available for home games) has live stats, radio and television coverage information and other pertinent information.
- HOKIESPORTS.COM/MEDIA: This media-only, password-protected web site is designed to make the media's job easier. Here you will find high-resolution, color head shots of every Tech football player and coach available to download, along with logos and other information.
- HOKIESPORTS.COM/MEDIA/CREDENTIALS: Tech's online site to request single-game press box or photo credentials. No email requests please!
- WWW.THEACC.COM: Updated standings, results, schedules, stats and notes are on the site each week during the season.
- WWW.COLLEGEPRESSBOX.COM: collegepressbox.com is the official media web site for ACC football. Access and download weekly game notes, quotes, stats, media guides and more for the conference and each of its 12 member schools. Login information will be distributed to accredited media or you can apply for a password by sending an e-mail to password@collegepressbox.com.

## JUST VIRGINIA TECH, PLEASE

- · While the full name of the school is Virginia Polytechnic Institute and State University, the school is commonly referred to as "Virginia Tech."
- Founded in 1872, as Virginia Agricultural and Mechanical College, the university changed its named to Virginia Polytechnic Institute in 1896.
- Fans of the athletic department, as well as media covering the Hokies, shortened the name to VPI, but it eventually became Virginia Tech.
- The "State University" was added in 1970 to bring the official title to what it is today.
- Those covering Hokie athletics are asked to refer to the university as simply "Virginia Tech."
- · Virginia Tech University, VPI and SU, VPI&SU, VT or VA Tech are not recognized names and should not be used.

## WHO TO CONTACT

#### STRATEGIC COMMUNICATIONS OFFICE

21 Beamer Way Room 460, Jamerson Athletic Center Blacksburg, Va. 24061 Office: (540) 231-6726 • Fax: (540) 231-6984

#### **Virginia Tech Football Contacts**

Requests for Coaches, Players Associate AD, Strategic Communications Pete Moris 540.231.9965 | morisvt@vt.edu

Requests for Credentials Associate Dir., Strategic Communications Peter Lona 540.231.3387 | lpeter@vt.edu

Requests for Photographs Director, Photography and Design Dave Knachel 540.231.1838 | dknachel@vt.edu

Requests for Virginia Tech Radio Assistant Director of Broadcast Services Andrew Allegretta 540.961.7604 ext. 5 | andrew.allegretta@img.com

## WHAT IS A HOKIE?

- That's the most frequently asked question regarding Virginia Tech athletics. The answer leads back to 1896 when Virginia Agricultural and Mechanical College changed its name to Virginia Polytechnic Institute.
- With the change came the necessity for writing a new cheer and a contest for such a purpose was held by the student body. Senior O.M. Stull won first prize for his "Old Hokie" yell which still is used today.
- Later, when asked if "Hokie" had any special meaning, Stull explained the words he used had no hidden or symbolic meaning, but had been thought up in an effort to get attention.
- Hokie soon became a nickname for all Tech teams and for those people loyal to Tech athletics.
- Following is the "Old Hokie" yell in its original

Hoki, Hoki, Hoki Hy! Tech! Tech! V.P.I.! Sola-Rex Sola-Rah Polytech-Vir-gin-i-a!! Rae, Ri, V.P.I.





## POSITION NOTES

#### **QUARTERBACKS**

#### **#17 JOSH JACKSON**

QB | 6-1 | 215 | R-Fr. | Ann Arbor, Mich. | Saline Had a four-yard TD run and tossed a game-winning 23yard TD pass to Cam Phillips vs. Pitt (11/18).

Leads all Power Five freshmen QBs with 2,600 passing yards and 18 TD passes. His 138.8 passer rating ranks second among freshman QBs and third in the ACC.

•Virginia Tech's all-time leader among freshman QBs in TD passes (18), passing yards (2,600) and 200+ yard passing games (8).

Registered a one-yard TD run at Miami (11/4).

\*Had a 26-yard TD pass and a six-yard TD run vs. Duke (10/28), his sixth-career multi-TD game.

•Tallied three touchdown passes, his fourth multi-TD pass game, vs. North Carolina (10/21).

Threw for 322 yards on 22 of 33 passing with a 53-yard TD pass at Boston College (10/7).

•Has registered eight 200+ yard passing games and two 300+ yard games.

Started his career with six consecutive 200+ yard passing games

\*Completed 29 of 44 passes for 251 yards, his fifth 200+ yard passing performance in as many games, vs. Clemson (9/30).

•Threw for 298 yards on 20 of 30 passing with three TD passes and 29 yards rushing vs. Old Dominion (9/23).

Threw 99 consecutive passes without an interception to start his career, the longest since Grant Noel's 108 straight pass attempts in starts between 1999-01.

Completed 24 of 31 passes for 372 yards and threw for five TDs at East Carolina (9/16).

•His five TD passes at ECU tied Bryan Randall (vs. Syracuse, 11/9/02) and Jerod Evans (vs. Boston College, 9/17/16) for the most in a single game in program history.

•His 372 yards in the air were the most by a Tech freshman signal caller and the fifth most for any Tech QB since 1987.

Threw for 222 yards on 16 of 28 passing with two TD passes vs. Delaware (9/9).

First Tech QB to win first four career starts since Logan Thomas (2011).

ACC Freshman of the Week (9/18).

\*ACC Freshman of the Week (9/5).

•CBS Sports Freshman of the Week (9/5).

•Finished with 235 passing yards and 101 rushing yards with two total TDs vs. West Virginia (9/3).

First QB to throw for 200+ yards and rush for 100+ yards in a game since Logan Thomas vs. Duke

(10/26/13).Rushing total vs. WVU was the most for a Tech QB in their first game since 1987 and the most in their first career start since 1997 (Al Clark vs. Rutgers, 119).

•The first true or redshirt freshman QB to start a game for the Hokies since Tyrod Taylor vs. Ohio (9/15/07).

•The first true or redshirt freshman QB to start a season opener for the Hokies since Michael Vick vs. James Madison on 9/4/99.

Older brother, Jeremy, played WR at Michigan.

Son of longtime college coach Fred Jackson, whose career included a stint at Michigan (1992-2014).

#### PASSING STATS

YEAR GP/GS EFFIC. CMP ATT PCT. YDS TD LNG INT 2017 11/11 138.86 200 334 59.9 2,600 18 70 7

#### **RUSHING STATS**

YPC LNG TD YEAR ATT YDS 2017 100 236 2.4 46 4

#### **CAREER HIGHS**

Completions	29 vs. Clemson, 9/30/17
Attempts	44 vs. Clemson, 9/30/17
Passing TDs	5 at East Carolina, 9/16/17
Passing Yards	372 at East Carolina, 9/16/17
Rushing Attempts	15 at Miami, 11/5/17
Rushing Yards	101 vs. West Virginia, 9/3/17
Rushing TDs	1, 3x; last at Miami, 11/5/17

#### FRESHMEN POWER FIVE LEADERS, PASSER RATING

OB TD/INT Yds Rating Team Pass W-L UGA 117-192 17/5 1,766 162.2 lake Fromm 10-1 Josh Jackson VT 200-334 18/7 2,600 138.9 8-3 Chazz Surratt UNC 107-183 8/3 1.342 131.2

FRESHMEN POWER FIVE LEADERS, PASSING YARDS

Quarterback Josh Jackson	Team VT	Yards 2,600	Comp % 59.8	<b>TDs</b> 18
Jake Fromm	UGA	1,766	60.9	17
James Blackman	r FSU	1,672	57.4	12

#### #6 AJ BUSH

QB | 6-4 | 225 | R-Jr. | Atlanta, Ga. | Norcross •Had two carries vs. Pitt (11/18).

•Had four carries for 11 yards at Georgia Tech (11/11). Completed five of seven passes for 70 yards with a 16-yard TD pass, the first of his career, vs. North Carolina

Rushed for 31 yards on four carries and completed a 13yard pass vs. Old Dominion (9/23).

Ran for 66 yards on five carries at East Carolina (9/16).

Played in 10 games at Iowa Western CC.

Passed for 602 yards and three touchdowns. Ran the ball for 265 yards and five scores.

Redshirted as a true freshman at Nebraska.

•Did not see action in two seasons.

Completed 139-of-259 passes for 2,101 yards and 16 touchdowns as a senior at Norcross HS.

Father, Alvin, played football at San Diego State.

#### **PASSING STATS**

YEAR GP/GS EFFIC. CMP ATT PCT. YDS TD LNG INT 5/0 169.24 7 11 63.6 99 2017 1 20 0

#### **RUSHING STATS**

YEAR	ATT	YDS	YPC	LNG	TD
2017	19	129	6.8	34	0

#### **CAREER HIGHS**

CAILLILIIGIIG	
Completions	5 vs. North Carolina, 10/21/17
Attempts	7 vs. North Carolina, 10/21/17
Passing TDs	1 vs. North Carolina, 10/21/17
Passing Yards	70 vs. North Carolina, 10/21/17
Rushing Attempts	5 at East Carolina, 9/16/17
Rushing Yards	66 at East Carolina, 9/16/17
Rushing TDs	

#### **#2 HENDON HOOKER**

QB | 6-4 | 216 | Fr. | Greensboro, N.C. | Dudley Passed for 6,027 yards and 55 touchdowns and rushed for 2,975 yards with 48 touchdowns.

•Three-time all-conference selection.

\*Two-time Associated Press All-State team.

\*All-State Player of the Year by NC Preps.

•Two-time state champion.

Named the 2016 championship game MVP after accounting for six TDs.

•Finished his career as Dudley's all-time leading passer.

#### PASSING STATS

YEAR	GP/GS	EFFIC.	CMP	ATT	PCT.	YDS	TD	LNG	INT
2017	0/0	0	0	0	.000	0	0	0	0

#### **RUSHING STATS**

YEAR	ATT	YDS	YPC	LNG	TD
2017	0	0	0	0	0

#### RUNNING BACKS

#### **#32 STEVEN PEOPLES**

RB | 5-9 | 220 | Jr. | Galax, Va. | Galax

DNP at Miami (11/4), at GT (11/11) and vs. Pitt (11/18) due to a foot injury.

Rushed for seven yards and caught a six-yard pass vs. Duke (10/28).

DNP vs. Clemson (9/30) and Boston College (10/7) due to a foot injury.

Caught three passes for 73 yards with two receiving TDs and rushed 13 times for 62 yards with a rushing TD vs. Old Dominion (9/23).

Carried the ball eight times for 26 yards and had a 1-yard TD run at East Carolina (9/16).

 Set career-highs with 13 carries and 39 rushing yards vs. West Virginia (9/3).

#### CARFFR STATS

YEAR	GP/GS	ATT	YDS	YPC	LNG	TD	REC	YDS	YPC	TD
2015	13/0	0	0	0	0	0	0	0	0	0
2016	14/6	16	60	3.8	7	1	2	40	20.0	1
2017	5/2	38	140	3.7	12	2	4	79	19.8	2
TOTALS	32/8	54	200	3.7	12	3	6	119	19.8	3

#### **CAREER HIGHS**

Rushes	13, 2x; last vs. Old Dominion, 9/23/17
Rushing Yards	62 vs. Old Dominion, 9/23/17
Rushing TDs	1, 3x; last vs. Old Dominion, 9/23/17
Receptions	3 vs. Old Dominion, 9/23/17
Receiving Yards	73 vs. Old Dominion, 9/23/17
Long Rush	12 vs. Old Dominion, 9/23/17

#### **#34 TRAVON McMILLIAN**

RB | 6-0 | 210 | r-Jr. | Woodbridge, Va. | C.D. Hylton Collected 208 all-purpose yards, including a career long 70-yard KO return, at Georgia Tech (11/11).

•Had 15 carries for 52 yards at Miami (11/4).

Caught a four-yard TD pass vs. North Carolina (10/21). One of only 13 players in school history to rush for more than 2,000 yards in a career.

Carried the ball 17 times for 88 yards and registered a 23-yard rushing TD at Boston College (10/7).

•Has recorded five career 100-yard rushing games.

Averaged 5.9 yards per carry vs. Old Dominion (9/23). \*Had 11 carries for 72 yards and posted a career-long 70 yard TD reception at East Carolina (9/16).

Registered his 20th career TD on a four-yard catch vs. Delaware (9/9).

Rushed for 34 yards on nine carries vs. West Virginia

2015 Third Team All-ACC (ACSMA) •2015 Honorable Mention All-ACC (Coaches)

#### CARFFR STATS

YEAR	GP/GS	ATT	YDS	YPC	LNG	TD	REC	YDS	YPC	TD
2015	13/7	200	1043	5.2	63	7	12	64	5.3	1
2016	14/7	145	671	4.6	69	7	11	114	10.4	3
2017	11/8	102	434	4.3	23	2	11	170	15.5	3
TOTALS	38/22	447	2148	4.8	69	16	34	348	10.2	7

#### **CAREER HIGHS**

Rushes	33 at Boston College, 10/31/15
Rushing Yards	142 vs. Duke, 10/24/15
Rushing TDs	1, 16x
Receptions	3, at Miami, 10/17/15
Receiving Yards	70 at East Carolina, 9/16/17
Long Rush	69 vs. Tennessee, 9/10/16

#### **#33 DESHAWN MCCLEASE**

RB | 5-9 | 220 | R-So. | Chesapeake, Va. | Oscar Smith •Had 14 carries for 70 yards (5.0 YPC) vs. Pitt (11/18).

•Had 15 carries for a career-high 75 yards to the lead the Hokies vs. Duke (10/28). •DNP vs. North Carolina (10/21) due to illness.

Rushed for 35 yards on nine carries vs. Old Dominion Ran the ball 11 times for 55 yards at East Carolina

\*Had eight carries and 51 rushing yards to go along with

a 12-yard TD run vs. West Virginia (9/3).

Played in one game in 2016 after suffering a season-ending shoulder injury.

Recorded eight rushes for 27 yards vs. Liberty (9/3/16). Redshirted as a true freshman.

#### **CAREER STATS**

YEAR	GP/GS	ATT	YDS	YPC	LNG	TD	REC	YDS	YPC	<u>TD</u>
2016	1/0	8	27	3.4	7	0	0	0	0	0
2017	10/0	77	335	4.4	23	3	8	57	7.1	0
TOTALS	11/0	85	362	4.3	23	3	8	57	7.1	0

#### **CAREER HIGHS**

Rushes	15 vs. Duke, 10/28/17
Rushing Yards	75 vs. Duke, 10/28/17
Rushing TDs	1, 3x; last vs. Duke, 10/28/17
Receptions	2 vs. Old Dominion, 9/23/17
Receiving Yards	23 vs. Old Dominion, 9/23/17
Long Rush	23 vs. Duke. 10/28/17

#### WIDE RECEIVERS

#### **#5 CAM PHILLIPS**

WR | 6-0 | 202 | Sr. | Laurel, Md. | DeMatha

 Caught eight passes for 117 yards and caught the game-winning 23-yard TD pass vs. Pitt (11/18).

Passed Isaiah Ford to become Tech's all-time leader in career receiving yards (2,981) on his TD catch vs. Pitt (11/18).

•Holds the program record with 38 consecutive games with a reception.

\*Collected 101 receiving yards on seven catches at Miami (11/4).

\*Has seven career 100-yard receiving games. VT is 6-1 in those games.

Registered five catches for 49 yards with an eight-yard

TD reception vs. North Carolina (10/21). Passed Isaiah Ford to become Tech's all-time leader in receptions (233) vs. UNC.

 Collected 74 receiving yards on seven catches vs. Clemson (9/30).

Caught seven passes for 106 yards, his fifth career 100yard receiving game, vs. Old Dominion (9/23).

Recorded 14 catches for 189 yards with three TD catches, his first career multi-TD game, at East Carolina

\*His 14 catches vs. East Carolina set a new VT singlegame record.

Had six catches for 90 yards and a 28-yard TD reception vs. Delaware (9/9).

•ACC Receiver of the Week (9/18).

•ACC Receiver of the Week (9/5).

Caught seven passes for 138 yards and had a 32-yard TD catch vs. West Virginia (9/3).

•2017 Preseason All-ACC Football Team

2017 Bilitnekoff Award Watch List

2016 Belk Bowl MVP

2016 ACC All-Bowl Team (ESPN)

•2016 Second Team All-ACC (Pro Football Focus)

•Made three tackles, blocked a kick and returned five punts with a long of 15 yards on special teams.

#### **CAREER STATS**

YEAR	GP/GS	REC	YDS	YPC	LNG	TD
2014	13/9	40	498	12.5	36	3
2015	13/10	49	582	11.9	60	2
2016	14/13	76	983	12.9	55	5
2017	11/11	68	918	13.5	45	7
TOTAL	S 51/43	233	2981	12.8	60	17

#### CARFER HIGHS

Receptions	14 at East Carolina, 9/16/17
Receiving Yards	189 at East Carolina, 9/16/17
Receiving TDs	3 at East Carolina, 9/16/17
Long Catch	60 at East Carolina, 9/26/15

#### VIRGINIA TECH RECORD BOOK

#### **Career Receiving Yards**

Player	Years	Yards
1. Cam Phillips	2014	2,981
2. Isaiah Ford	2014-	2,967
<ol><li>Jarrett Boykin</li></ol>	2008-11	2,884
4. Danny Coale	2008-11	2,658
5. Ricky Scales	1972-74	2,272

#### **Career Receptions**

Players	Years	Rec.
1. Cam Phillips	2014-	233
2. Isaiah Ford	2014-	210
<ol><li>Jarrett Boykin</li></ol>	2008-11	184
4. Danny Coale	2008-11	165
5. Bucky Hodges	2014-	133

#### Career TD Catches

**20** 

Players	Years	TDs
1. Isaiah Ford	2014-	24
2. Antonio Freeman	1991-94	22
<ol><li>Bucky Hodges</li></ol>	2014-	20
<ol><li>Jarrett Boykin</li></ol>	2008-11	18
Ricky Scales	1972-74	18
Andre Davis	1998-01	18
7 Cam Phillins	2014-	17

#### #86 C.J. CARROLL

WR | 5-8 | 173 | R-Jr. | Olney, Md. | Our Lady of Good Counsel •DNP at Boston College (10/7), vs. North Carolina (10/21) and vs. Duke (10/28) due to a foot injury. Caught three passes for 45 yards vs. Clemson (9/30). Posted his first career TD on a five-yard catch vs. Old

Dominion (9/23).

•Had 56 yards receiving on three receptions vs. Delaware (9/9).

Caught two passes for 13 yards vs. West Virginia (9/3) Appeared in 13 games, making one start as a redshirt sophomore in 2016.

·Was awarded a scholarship at the conclusion of the 2016 season.

#### CAREER STATS

YEAR	GP/GS	REC	YDS	YPC	LNG	TD
2015	2/0	0	0	0	0	0
2016	13/1	18	258	14.3	62	0
2017	5/1	10	124	12.4	35	1
TOTALS	5 20/2	28	382	13.6	62	1

#### CAREER HIGHS

Receptions	5 vs. Georgia Tech, 11/12/16
Receiving Yards	80 at Notre Dame, 11/19/16
Receiving TDs	1 vs. Old Dominion, 9/23/17
Long Catch	62 at Notre Dame, 11/19/16

#### **#15 SEAN SAVOY**

WR | 5-9 | 188 | Fr. | Washington, D.C. | Woodrow Wilson Registered a 14-yard rushing TD, his second of the season, at Georgia Tech (11/11).

•Had a 26-yard TD catch and collected 58 total yards vs. Duke (10/28).

Caught nine passes for 139 yards, both career highs, and hauled in a 53-yard TD pass at Boston College (10/7). •His 139 receiving yards were the most by a VT true

freshman since at least 1987.

•His 139 receiving yards vs. the Eagles marked his first career 100-yard receiving game.

ACC Rookie of the Week (10/9).

 Caught a 30-yard TD pass and had a six-yard TD run, his first multi-TD game, vs. Clemson (9/30).

•Had one carry for 11 yards and caught two passes for 28 yards vs. Old Dominion (9/23).

Racked up 30 yards receiving on four catches and registered his first career TD catch at East Carolina (9/16).

•Finished second on the team with 63 receiving yards on four catches vs. Delaware (9/9).

•Had four catches for 42 yards vs. West Virginia (9/3). Registered 949 receiving yards, 320 rushing yards and 22 total touchdowns as a senior.

Offensive MVP of the 2016 DCIAA championship game.

•Two-time All-Met selection.

#### CAREER STATS

 CADEED HIGHS	CAREER HIGHS	 11/10	0.0	TUT	11.0	 
 CAPEED HIGHS	CAREER HIGHS					
 CADEED HIGHS	CAREER HIGHS					
CADEED HIGHS	CAREER HIGHS	 				

YEAR GP/GS REC YDS YPC LNG TD

Receptions	9 at Boston College, 10/7/17
Receiving Yards	139 at Boston College, 10/7/17
Receiving TDs	1, 4x; last vs. Duke, 10/28/17

#### **#12 HENRI MURPHY**

WR | 5-10 | 190 | Jr. | Pine Bluff, Ark. | Dollarway \*Caught three passes for 40 yards at Boston College (10/7).

Registered three catches for 43 yards vs. Clemson (9/30). Caught one pass for 17 yards and had a 30-ayrd kick return

vs. Old Dominion (9/23).

Caught two passes for 29 yards at East Carolina (9/16).

Played in 13 games as a sophomore.

Carried the ball one time for three yards.

Caught three passes for 29 yards.

Returned 12 kicks for 321 yards with a long return of 47.

•Transferred to Virginia Tech from East Central Community College in Decatur, Mississippi.

•Two-time state champion and Gatorade male track and field athlete of the year in Arkansas at Dollarway HS.

#### RECEIVING

YEAR	GP/GS	REC	YDS	YPC	LNG	<u>TD</u>
2016	13/0	3	29	9.7	12	0
2017	5/2	9	129	14.3	26	0
TOTALS	18/2	12	158	13.2	26	0

#### KICK RETURNS

#### YEAR RET YDS YPR TD LNG 2016 321 47 12 26.8 0 2017 113 22.6 0 30 **TOTALS** 17 434 25.5 47

#### **CAREER HIGHS**

Receptions	3, 2x; last at Boston College, 10/7/17
Receiving Yards	43 vs. Clemson 9/30/17
Receiving TDs	
Kick Returns	5 vs. Clemson, 12/13/16
Kick Return Yards	108 vs. Clemson, 12/13/16
Long Return	47 vs. Arkansas, 12/29/16

#### **#83 ERIC KUMAH**

WR | 6-2 | 220 | So. | Woodbridge, Va. | Forest Park •Had 82 receiving yards on six catches at Georgia Tech (11/11).

 Caught two passes for 28 yards and hauled in his first career TD catch vs. North Carolina (10/21).

Set career highs with four catches and 53 receiving yards at Boston College (10/7).

Registered three catches for 17 yards vs. Clemson (9/30). •Tallied his first career reception vs. Old Dominion (9/23).

Appeared in 13 games as a true freshman.

Rated as a four-star recruit by ESPN Football Recruiting and ranked the No. 67 wide receiver in the country and the No. 8 player in the state as a high school senior.

#### RECEIVING

YEAR	GP/GS	REC	YDS	YPC	LNG	TD
2016	13/0	0	0	0	0	0
2017	11/7	22	243	11.0	26	1
TOTAL 9	3 24/7	22	243	11 0	26	1

#### **CAREER HIGHS**

Receptions	6 at Georgia Tech, 11/11/17
Receiving Yards	82 at Georgia Tech, 11/11/17
Receiving TDs	1 vs. North Carolina, 10/21/17

#### **#19 HEZEKIAH GRIMSLEY**

WR | 6-0 | 172 | Fr. | Williamsburg, Va. | Lafayette Notched his first career catch at East Carolina (9/16).

Earned all-state honors on offense, defense and special teams as a senior.

•2016 Virginia Gazette Football Player of the Year.

•2016 USA Today all-state second-team.

•Totaled 949 receiving yards and 12 touchdowns.

Returned six kickoffs for touchdowns.

## CAREER STATS

YEAR	GP/GS	REC	YDS	YPC	LNG	TD
2017	10/0	2	20	10.0	13	0

#### **CAREER HIGHS**

Receptions	1, 2x last vs. Old Dominion,	9/23/17
Receiving Yards	13 vs. Old Dominion,	9/23/17
Receiving TDs		

#### **#89 JAMES CLARK**

WR | 5-10 | 185 | r-Sr. | New Smyrna Beach,

Fla. | New Smyrna Beach

\*Tallied two catches for 22 yards vs. North Carolina (10/21).

Caught a career-long 34 yard pass at East Carolina (9/16).

Registered his first catch as a Hokie vs. Delaware (9/9). Returned three kicks for 93 yards including a 44-yard return vs. West Virginia (9/3).

Graduate transfer from Ohio State.

•Played in three games as a redshirt freshman for the CFP National Champions.

Played in all 13 games as a redshirt junior.

\*Also ran on the track team where he was a part of the second-fastest 4x100-meter relay team in school history.

#### RECEIVING

YEAR	GP/GS	REC	YDS	YPC	LNG	TD
2014	3/0	0	0	0	0	0
2015	12/0	0	0	0	0	0
2016	13/0	6	47	7.8	12	0
2017	8/1	7	83	11.9	34	

#### TOTALS 36/1 13 130 10.0 34 CAREER HIGHS Receptions 2 vs. North Carolina, 10/21/17 Receiving Yards 34 at East Carolina, 9/16/17

#### TIGHT ENDS

Receiving TDs

#### **#29 DALTON KEENE**

TE | 6-4 | 240 | Fr. | Littleton, Colo. | Chatfield

- •Had a catch for 40 yards vs. Duke (10/28).
- •Set career highs with four catches and 66 receiving yards at Boston College (10/7).
- •Tallied two catches vs. Clemson (9/30).
- Posted a 10-yard catch vs. Old Dominion (9/23).
- \*Caught his first career pass for 14 yards at ECU (9/16). \*Enrolled in January, went through spring drills and played in the spring game.
- •Father, Wesley, was a college roommate with VT defensive line coach and Keene's co-primary recruiter, Charley Wiles.

#### **CAREER STATS**

YEAR	GP/GS	REC	YDS	YPC	LNG	TD
2017	11/11	10	167	16.7	40	0

#### **CAREER HIGHS**

Receptions	4 at Boston College, 10/7/17
Receiving Yards	66 at Boston College, 10/7/17
Receiving TDs	

#### **#85 CHRIS CUNNINGHAM**

TE | 6-2 | 241 | R-So. | Jacksonville, Fla. | Atlantic Coast

Caught a 37 yard pass vs. Pitt (11/18).

- •Had four catches for 48 yards vs. Duke (10/28).
- Posted a 26-yard reception vs. Old Dominion (9/23). Caught a 39-yard pass, Tech's longest of the game, vs. West Virginia (9/3).
- CAREER STATS

YEAR	GP/GS	REC	YDS	YPC	LNG	TD
2016	12/2	6	48	8.0	13	4
2017	11/1	8	167	18.6	39	0
TOTALS	3 23/3	14	215	15.4	39	4

#### **CAREER HIGHS**

Receptions	3, vs. Duke, 10/28/17
Receiving Yards	48 vs. Duke, 10/28/17
Receiving TDs	1, 4x
Long Catch	39 vs. West Virginia, 9/3/17

#### OFFENSIVE LINE

#### #64 ERIC GALLO

C | 6-2 | 300 | Sr. | Richboro, Pa. | Council Rock South Started at center vs. Pitt (11/18), his 22nd consecutive start.

- •2017 Skelton Award winner, the Tech athletic department's highest academic honor.
- A finance major that has completed two internships with the Wadsworth group at Morgan Stanley.

#### **CAREER STATS**

YEAR	GP/GS
2014	3/0
2015	13/13
2016	13/12
2017	11/11
TOTALS	40/36

#### **#57 WYATT TELLER**

LG | 6-5 | 315 | R-Sr. | Bealeton, Va. | Liberty Started at left guard vs. Pitt (11/18), his 23rd consecutive start.

- 2017 Preseason All-ACC Football Team
- 2016 Honorable Mention All-ACC (Coaches, ACSMA)
- •2016 First Team All-ACC (Pro Football Focus)
- Ranks second on the offense behind WR Cam Phillips with 40 career starts.

#### **CAREER STATS**

YEAR	GP/GS
2014	13/6
2015	13/12
2016	14/12
2017	11/11
TOTALS	51/41

#### #69 YOSUAH NIJMAN

LT | 6-7 | 320 | Jr. | Maplewood, N.J. | Columbia DNP at Georgia Tech (11/11) and vs. Pitt (11/18) due to injury.

- DNP at Miami (11/4) due to injury, snapping a 22-game start streak at left tackle.
- \*Appeared in all 14 games at left tackle last season, making 14 starts.
- Studied abroad over the summer in Rwanda as part of the class UAP 3984: Sport, Policy and Society.

#### CAREER STATS

YEAR	GP/GS
2015	12/0
2016	14/14
2017	9/8
TOTALS	35/22

#### **#74 BRAXTON PFAFF**

OL | 6-5 | 308 | R-Jr. | Lynchburg, Va. | Liberty Christian Academy \*Has started in all 11 games this season Played in a career-high nine games last season.

CANLLIN	JIAIS
YEAR	GP/GS
2014	1/0
2015	2/0
2016	9/0
2017	11/11
TOTALS	23/11

CADEED STATS

#### #61 KYLE CHUNG

OL | 6-3 | 302 | Sr. | Ponte Vedra Beach, Fla. | Ponte Vedra

- •Has started in all 11 games this season
- Played in six games in 2016, making two starts.
- Started against Tennessee and Boston College.
- ·Has battled injuries most of his career.
- Father, Eugene, was an All-American offensive lineman at Virginia Tech and a first round NFL draft pick who now coaches with the Philadelphia Eagles.

#### **CAREER STATS**

YEAR	GP/GS
2014	1/0
2015	4/1
2016	6/2
2017	11/11
TOTALS	22/14

#### #67 PARKER OSTERLOH

LT | 6-8 | 325 | R-Sr. | Williamsburg, Va. | Warhill

- Started at LT vs. Pitt (11/18).
- •Made his first career start at LT at Miami (11/4).
- Has battled injuries his whole career.
- Redshirted as a true freshman.

#### CAREER STATS

YEAR	GP/GS
2014	5/0
2015	12/0
2016	9/0
2017	5/3
TOTALS	31/3

## **#52 AUSTIN CANNON**

LG | 6-2 | 314 | R-Fr. | Mechanicsville, Va. | Atlee Prepped at Fork Union Military Academy.

- First-team All-Metro and all-conference as a senior.
- •Won three state titles in track and field in the discus and

indoor and outdoor shotput.

#### **CAREER STATS**

YEAR	GP/GS
2017	3/0

#### **#75 ZACHARIAH HOYT**

C | 6-4 | 298 | R-Fr. | Salem, Va. | Salem

- Redshirted last season.
- Enrolled in the spring on 2016 and participated in spring practice
- Ranked as the No. 22 center nationally by 247Sports.
- Ranked as the No. 49 prospect overall in Virginia by 247Sports.

#### **CAREER STATS**

YEAR	GP/GS
2017	3/0

#### **#79 TYRELL SMITH**

OL | 6-3 | 301 | R-So. | North Brunswick, N.J. | Don Bosco Prep

- •Appeared in all 14 games as a redshirt freshman.
- •Was second string right tackle for most of the season.

#### **CAREER STATS**

YEAR	GP/GS
2016	14/0
2017	11/0
TOTALS	25/0

## DEFENSIVE LINE

#### **#99 VINNY MIHOTA**

DE | 6-5 | 270 | R-Jr. | Fredericksburg, Va. | Massaponax Posted three tackles and 0.5 TFL at Miami (11/4).

- •Had 0.5 sacks, two tackles and a QB hurry vs. Duke (10/28).
- •Was in on a half sack vs. North Carolina (10/21). •Had four tackles at Boston College (10/7).
- Posted four tackles, 2.0 TFL and 0.5 sacks vs. Delaware (9/9).
- •The lone returning starter on the defensive line for the Hokies.
- Sat out the spring after undergoing shoulder surgery at the conclusion of the 2016 season.
- \*Tallied six tackles and blocked a kick at Syracuse (10/15/16).
- •Had 2.0 sacks, 2.5 TFL and five tackles against vs. Miami (10/20/16).
- Collected four tackles and 0.5 TFL at Pitt (10/27/16).
- Recorded 10 tackles vs. Georgia Tech (11/12/16). \*Tallied two tackles and broke up two passes in the ACC Championship game vs. Clemson (12/3/16).

#### CAREER STATS

YEAR	GP/GS	UA	Α	TTL	TFL-YDS	SCK-YDS	PD	QBH
2015	12/1	4	8	12	2.5-9	1.0-5	0	0
2016	13/13	20	23	43	7.0-23	2.0-16	3	3
2017	11/11	10	14	24	3.5-16	1.5-10	0	2
TOTALS	36/25	34	45	79	13.0-48	4.5-31	3	5

#### CARFER HIGHS

Tackles	10 vs. Georgia Tech, 11/12/16
Sacks	2.0 vs. Miami, 10/20/16
Tackles for Loss	2.5 vs. Miami, 10/20/16
Forced Fumble	1 vs. North Carolina, 11/21/16

#### **#8 RICKY WALKER**

DT | 6-2 | 300 | R-Jr. | Hampton, Va. | Bethel Racked up two tackles and 1.0 sack at Miami (11/4). •Posted 1.0 TFL, four tackles and a pass breakup vs. Duke (10/28).

ACC Defensive Lineman of the Week (10/23) •Had a 12-yard fumble return TD and set a careerhigh with 1.5 sacks vs. North Carolina (10/21).

\*Tallied six tackles, 2.5 TFL and a QB hurry at Boston College (10/7). •Tied for second on the team with five tackles vs. Old

Dominion (9/23). •Had 0.5 TFL and hurried the QB three times at East

Carolina (9/16). Registered four tackles and 0.5 TFL vs. Delaware (9/3).

\*Had two tackles, 0.5 TFL and a QB hurry vs. West Virginia (9/3).

·Older brother, Rijo, was a four-year letterwinner at UVA and now serves as Team Operations Coordinator on the College Football Playoff committee.

#### CAREER STATS

YEAR	GP/GS	UA	Α	TTL	TFL-YDS	SCK-YDS	PD	QBH
2014	11/0	1	8	9	1.0-5	0.0-0	0	0
2016	14/4	10	18	28	6.5-25	1.5-14	4	4
2017	11/11	15	19	34	9.0-36	2.5-18	1	6
TOTALS	36/15	26	45	71	16.5-66	4.0-32	5	10

#### **CAREER HIGHS**

Tackles	6 at Boston College, 10/7/17
Sacks	1.5 vs. North Carolina, 10/21/17
Tackles for Loss	2.5, 2x; last at Boston College, 10/7/17
Forced Fumble	

#### #4 TIM SETTLE

DT | 6-3 | 335 | R-So. | Manassas, Va. | Stonewall Jackson Had three tackles, 1.5 TFL and 1.0 sack vs. Pitt (11/18).

- \*Tallied four tackles and 1.0 TFL at Miami (11/4). •Had five tackles, 1.0 sack and 3.5 TFL, a career high,
- vs. North Carolina (10/21). Posted five tackles and 2.0 TFL at Boston College
- (10/7).Racked up six tackles, 1.5 TFL and 1.0 sack vs. Clemson
- (9/30)\*Had three tackles and 0.5 TFL vs. Old Dominion (9/23).
- \*Tallied 1.0 TFL and a pass breakup vs. Delaware (9/9).
- Posted two tackles, a QB hurry and his first career sack vs. West Virginia (9/3).
- •2017 Piesman Trophy Watch List

#### CAREER STATS

YEAR	GP/GS	UA	Α	TTL	TFL-YDS	SCK-YDS	PD	QBH
2016	14/0	7	10	17	7.0-16	0.0-0	0	2
2017	11/11	18	14	32	12.0-36	4.0-16	1	2
TOTALS	25/11	25	24	49	19.0-52	4.0-16	1	4

#### **CAREER HIGHS**

Tackles	6 vs. Clemson, 9/30/17
Sacks	1, 2x; vs. Clemson, 9/30/17
Tackles for Loss	3.5 vs. North Carolina, 10/21/17
Forced Fumble	

#### #94 TREVON HILL

DE | 6-3 | 245 | R-So. | Virginia Beach, Va. | Salem

- \*Tallied three tackles and 1.0 sack vs. Pitt (11/18)
- •Two fumbles recovered tied for first in the ACC and ranks ninth in the FBS.
- \*Had five tackles, 0.5 sacks and recovered a fumble vs. Duke (10/28).
- Racked up six tackles, a sack and a forced fumble vs. North Carolina (10/21).
- \*Collected six tackles, 1.5 TFL and one sack vs. Clemson
- ·Had three tackles, a sack and matched his career-high with 2.0 TFL at East Carolina (9/16).
- Racked up three tackles, 1.5 TFL and recovered a fumble vs. Delaware (9/9).
- \*Tallied four tackles, two QB hurries and had his first career interception vs. West Virginia (9/3).
- Started at DE and registered four tackles in the Belk Bowl vs. Arkansas (12/29/16).

#### **CAREER STATS**

YEAR	GP/GS	UA	Α	TTL	TFL-YDS	SCK-YDS	PD	QBH
2016	14/2	17	20	37	6.0-20	2.5-11	0	4
2017	11/11	21	21	42	7.5-45	4.5-33	1	6
TOTALS	25/13	38	41	79	13.5-65	7.0-44	1	10

#### CVDEED HIGHS

CARLER HIGHS	
Tackles	6, 3x; vs. North Carolina, 10/21/17
Sacks	1.5 vs. Miami, 10/20/16
Tackles for Loss	2.0, 2x last at East Carolina, 9/16/17
Forced Fumble	

#### **#11 HOUSHUN GAINES**

DE | 6-3 | 245 | R-So. | Rocky Mount, N.C. | Nash Central •Racked up four tackles vs. Pitt (11/18).

- \*Tallied two tackles and 1.0 TFL at Georgia Tech (11/11).
- •Had 1.0 TFL, three tackles and one QB hurry vs. Duke

#### (10/28)

Posted two tackles and a sack vs. UNC (10/21).

•Tallied his first career pass breakup vs. ODU (9/23).

•Had two tackles vs. West Virginia (9/3).

Played in 12 games as a redshirt freshman.

Registered tackles against East Carolina, North Carolina, Miami, Virginia and Clemson in the ACC Championship

#### **CAREER STATS**

YEAR	GP/GS	UA	Α	TTL	TFL-YDS	SCK-YDS	PD	QBH
2016	12/0	0	5	5	0.5-1	0.5-1	0	0
2017	10/0	10	6	16	3.0-11	1.0-9	1	2
TOTALS	22/0	10	11	21	3.5-12	1.5-10	1	2

#### **CAREER HIGHS**

Tackles	3 vs. Duke, 10/28/17
Sacks	1.0 vs. North Carolina, 10/21/17
Tackles for Loss	1.0, 3x; last at Georgia Tech, 11/11/17
Forced Fumble	

#### **#47 DARIUS FULLWOOD**

DT | 6-3 | 282 | R-So. | College Park, Md. | Our Lady of Good Counsel Played in three games as a redshirt freshman.

#### CAREER STATS

YEAR	GP/GS	UA	Α	TTL	TFL-YDS	SCK-YDS	PD	QBH
2016	3/0	0	0	0	0.0-0	0.0-0	0	0
2017	10/0	0	0	0	0.0-0	0.0-0	0	0
TOTALS	13/0	0	0	0	0.0-0	0.0-0	0	0

#### #96 JIMMIE TAYLOR

DT | 6-3 | 256 | R-Fr. | Jacksonville, N.C. | Southwest-Onslow Had his first tackle of the season vs. Delaware (9/9).

Played in two games in 2016.

•Made a tackle in his collegiate debut vs. Liberty (9/3/16). •Made one tackle vs. Tennessee (9/10/16).

#### **CAREER STATS**

YEAR	GP/GS	UA	Α	TTL	TFL-YDS	SCK-YDS	PD	QBH
2016	2/0	0	2	2	0.5-1	0.0-0	0	0
2017	6/0	1	1	2	0.5-1	0.0-0	0	0
TOTALS	8/0	1	3	4	1.0-2	0.0-0	0	0

#### **CAREER HIGHS**

Tackles	1, 4x; last at East Carolina, 9/16/17
Sacks	
Tackles for Loss	0.5, 2x; last at East Carolina, 9/16/17
Forced Fumble	

#### #55 JARROD HEWITT

DT | 6-1 | 285 | R-Fr. | Venice, Fla. | Venice

Had 0.5 TFL vs. Duke (10/28).

Posted two tackles vs. North Carolina (10/21).

\*Tallied three tackles and 0.5 TFL vs. Old Dominion (9/23)

\*Had three tackles, 1.0 TFL and recovered a fumble at East Carolina (9/16).

Registered his first-career tackle vs. Delaware (9/9).

#### CAREER STATS

YEAR	GP/GS	UA	Α	TTL	TFL-YDS	SCK-YDS	PD	QBH
2017	9/0	6	7	13	2.0-4	0.0-0	0	1

#### **CAREER HIGHS**

Tackles	3, 2x last vs Old Dominion, 9/23/17
Sacks	
Tackles for Loss	1.0 at East Carolina, 9/16/17
Forced Fumble	

#### **#40 EMMANUEL BELMAR**

DE | 6-2 | 240 | R-Fr. | Suwanee, Ga. | Collins Hill \*Had his first career TFL vs. North Carolina (10/21). •Was in on tackles vs. Clemson (9/30) and Boston College (10/7).

#### **CAREER STATS**

YEAR	GP/GS	UA	Α	TTL	TFL-YDS	SCK-YDS	PD	QBH
2017	7/0	2	2	4	1.0-1	0.0-0	0	1

#### **CAREER HIGHS**

|--|

#### Sacks

Tackles for Loss	1.0 vs. North Carolina, 10/21/17
Forced Fumble	

#### LINEBACKERS

#### **#54 ANDREW MOTUAPUAKA**

LB | 6-0 | 236 | R-Sr. | Virginia Beach, Va. | Salem •Had seven tackles, 2.0 TFL and 1.0 sack vs. Pitt (11/18). \*Led the team with 12 total tackles and added 0.5 TFL at Georgia Tech (11/11).

•Tallied four tackles and 1.0 TFL at Miami (11/4).

Posted 1.0 TFL and six tackles vs. Duke (10/28).

\*Led the team with nine tackles, had 1.5 TFL and an interception vs. North Carolina (10/21).

•Ranks second on the team with 75 total tackles.

•Had six tackles, 0.5 TFL, a forced fumble and a pass breakup at Boston College (10/7).

Collected nine tackles vs. Clemson (9/30).

Racked up three tackles, a sack and pass breakup vs. Old Dominion (9/23).

Posted six tackles, 1.5 TFL and 0.5 sacks at East Carolina (9/16).

·Has six career fumble recoveries.

Credited with eight tackles and 0.5 TFL vs. Delaware

•ACC Linebacker of the Week (9/5)

Led the team with 12 tackles and posted a sack vs. West Virginia (9/3).

2016 Second Team All-ACC (Coaches) 2016 Third Team All-ACC (ACSMA)

#### **CAREER STATS**

YEAR	GP/GS	UA	Α	TTL	TFL-YDS	SCK-YDS	PD	QBH
2014	12/4	27	27	54	4.0-11	2.0-8	0	1
2015	11/11	41	32	73	11.5-49	4.0-39	4	4
2016	14/14	52	62	114	5.5-22	2.0-11	7	5
2017	11/11	40	42	82	10.5-26	3.5-15	5	6
TOTALS	48/40	160	163	323	31.5-108	11.5-73	16	16

#### **CAREER HIGHS**

Tackles	15 vs. Tennessee, 9/10/16
Tackles for Loss	2.5, 2x; last at Georgia Tech, 11/12/15
Sacks	2.0 at Wake Forest, 11/22/14
Interceptions	1, 5x
Pass Breakups	2, 2x; last vs. Miami, 10/20/16
Forced Fumble	2 vs. Pitt, 10/3/15
Fumble Recovery	1, 6x

#### **#49 TREMAINE EDMUNDS**

LB | 6-5 | 250 | Danville, Va. | Dan River

Posted seven tackles, 2.5 TFL, 1.0 sack vs. Pitt (11/18). \*Led the Hokies with nine tackles and tallied 1.0 sack, a forced fumble and a PBU at Miami (11/4).

Led the Hokies with 10 tackles and had a 1.0 TFL and a PBU vs. Duke (10/28).

\*Leads the team with 86 tackles (44 solo).

•Had eight tackles and 1.0 TFL vs. UNC (10/21).

Ranked second on the team with eight tackles at Boston College (10/7).

\*Led the team with six tackles and tallied 0.5 TFL vs. Old Dominion (9/23).

•Had six tackles and forced a fumble for the secondconsecutive game at East Carolina (9/16).

Set career-highs with 4.0 TFL and 1.5 sacks to go along with a forced fumble and 14 tackles vs Delaware (9/9).

\*Collected seven tackles vs. West Virginia (9/3).

2017 Butkus Award Semifinalist

2017 Preseason All-ACC Football Team

2017 Second Team Preseason All-American (SI)

2017 Nagurski Trophy Watch List

•2016 Second Team All-ACC (Coaches, AP, ACSMA) •Has two older brothers; Terrell is a redshirt junior safety for the Hokies while Trey played for Tech from 2013-15 and is currently with the New Orleans Saints.

#### **CAREER STATS**

7

YEAR	GP/GS	UA	Α	TTL	TFL-YDS	SCK-YDS	PD	QBH
2015	13/2	6	5	11	2.5-7	0.0-0	0	С
2016	14/14	56	50	106	18.5-68	4.5-27	4	9
2017	11/11	49	44	93	11.0-42	3.5-24	2	4
TOTALS	38/27	111	99	210	32.0-117	8.0-51	6	13

#### **CAREER HIGHS**

Tackles	16 at Syracuse, 10/15/16
Tackles for Loss	4.0 vs. Delaware, 9/9/17
Sacks	1.5 2x; last vs. Delaware, 9/9/17
Interceptions	1 vs. Arkansas, 12/29/16
Pass Breakups	1, 5x; last vs. Pitt, 11/18/17
Forced Fumble	1, 4x; at Miami 11/4/17
Fumble Recovery	1 vs. Liberty, 9/3/16

#### **#24 ANTHONY SHEGOG**

LB | 6-2 | 230 | R-Sr. | Stafford, Va. | North Stafford \*Had three tackles and blocked a punt vs. Pitt (11/18). Posted 11 tackles, 3.0 TFL and a forced fumble at Georgia Tech (11/11).

Tallied a pass breakup vs. Clemson (9/30).

•Had two tackles wearing Frank Beamer's No. 25 vs. West Virginia (9/3).

\*2016 All-Bowl Team (AP)

Recorded six tackles, an interception and a forced fumble in the Belk Bowl vs. Arkansas (12/29/16).

#### **CAREER STATS**

YEAR	GP/GS	UA	Α	TTL	TFL-YDS	SCK-YDS	PD	QBH
2014	6/0	1	2	3	0.0-0	0.0-0	0	0
2015	13/5	16	13	29	0.5-1	0.0-0	2	1
2016	14/2	9	13	22	3.0-14	1.5-9	3	1
2017	11/1	15	7	22	3.0-12	0.0-0	1	2
TOTALS	44/8	41	35	76	6.5-27	1.5-9	7	4

#### **CAREER HIGHS**

11 at Georgia Tech, 11/11/17
3.o at Georgia Tech, 11/11/17
1.0 vs. Arkansas, 12/29/16
1 vs. Arkansas, 12/29/16
1, 6x
1 vs. Arkansas, 12/29/16
1, 3x

#### DEFENSIVE BACKS

#### #3 GREG STROMAN

CB | 6-0 | 181 | Bristow, Va. | Stonewall Jackson Registered seven tackles, two PBUs and an INT vs. Pitt

Registered a 24-yard INT return TD at Georgia Tech (11/11).

·Had an interception and returned a punt for 20 yards at Miami (11/4).

•ACC Specialist of the Week (10/23)

 Collected 116 punt return yards on four returns. including a 91-yard punt return TD, vs. UNC (10/21).

•His 91-yard return was the third longest in program history and the second longest in Lane Stadium history. Broke up two passes at Boston College (10/7).

•Tallied a pass breakup and returned four punts for 55 yards vs. Clemson (9/30).

Had a tackle, two PBUs and returned four punts for 34 yards vs. Old Dominion (9/23).

\*Had a pass breakup and an interception wearing the No. 25 jersey at East Carolina (9/16).

Returned a punt 61 yards for a TD, his fourth-career non-offensive TD, vs. Delaware (9/9).

\*Had two tackles and a pass breakup vs. West Virginia (9/3).

2017 Hornung Award Watch List •2017 Jim Thorpe Award Watch List •2016 Second Team All-ACC (Coaches) 2016 Third Team All-ACC (ACSMA)

#### **CAREER STATS**

YEAR	GP/GS	UA	Α	TTL	TFL-YDS	SCK-YDS	INT	BU	PD
2014	13/1	2	1	3	0.0-0	0.0-0	0	1	1
2015	13/6	16	8	24	0.5-1	0.0-0	2	5	7
2016	11/9	7	6	13	0.0-0	0.0-0	3	10	13
2017	11/11	11	5	16	0.0-0	0.0-0	4	11	15
TOTALS	48/27	36	20	56	0.5-1	0.0-0	9	27	36

#### **PUNT RETURNS**

YEAR	RET	YDS	YPR	TD	LNG
2014	36	249	6.9	0	38
2015	31	241	7.8	1	67
2016	25	221	8.8	1	87

TOTALS	124	1095	8.8	4	91
2017	32	384	12.0	2	91

#### **CAREER HIGHS**

Tackles	5, 2x; last vs. UNC, 11/21/15
Tackles for Loss	0.5 vs. Ohio State, 9/7/15
Sacks	
Interceptions	2 vs. Liberty, 9/3/16
Pass Breakups	3 at North Carolina, 10/8/16
Punt Returns	7 vs. Boston College, 9/17/16
Punt Return Yards	132 vs. Tulsa, 12/26/15
Long Punt Return	91 vs. North Carolina, 10/21/17

#### **Tech Career Punt Returns**

Name	Years	Ret.		
1. John Ludlow	1979-82	136		
2. Greg Stroman	2014-	124		
3. Eddie Royal	2004-07	111		

#### **Tech Career Punt Return Yards**

<u>Name</u>	Years	Yds
1. Eddie Royal	2004-07	1,296
2. Greg Stroman	2014-	1,095
<ol><li>Andre Davis</li></ol>	1998-01	872

#### **Tech Career Punt Return TDs**

Name	Years	TDs
DeAngelo Hall	2001-03	5
2. Andre Davis	1998-01	4
Frank Loria	1965-67	4
Greg Stroman	2014-	4
<ol><li>Eddie Royal</li></ol>	2004-07	3

#### **VIRGINIA TECH NON-OFFENSIVE TD LEADERS**

<u>Nan</u>	ne	<u>TDs</u>
1.	DeAngelo Hall	7 (5 PR/1 FR/1 INT)
2.	Greg Stroman	6 (2 INT/ 4 PR)
3.	Macho Harris	5 (4 INT/1 KOR)
4.	Andrew Motuapuaka	4 (1 INT/3 FR)
	André Davis	4 (4 PR)

#### **#36 ADONIS ALEXANDER**

CB | 6-3 | 197 | Charlotte, N.C. | Independence DNP at Georgia Tech (11/11) due to injury.

\*Tallied three tackles, an INT and a forced a fumble at Miami (11/4).

\*Had a solo tackle and a PBU vs. Duke (10/28).

Registered his first career sack vs. Clemson (9/30).

•Had five tackles vs. Delaware (9/9).

•Matched his career-high with nine tackles, posted a TFL and broke up a career-best three passes vs. West Virginia (9/3).

#### **CAREER STATS**

YEAR	GP/GS	UA	Α	TTL	TFL-YDS	SCK-YDS	INT	BU	PD
2015	12/8	37	18	55	0.5-1	0.0-0	4	6	10
2016	13/5	31	13	44	2.0-5	0.0-0	2	7	9
2017	7/2	20	2	22	2.0-8	1.0-7	1	4	5
TOTALS	32/15	88	33	121	4.5-14	1.0-7	7	17	24

#### **CAREER HIGHS**

Tackles	9, 3x; last vs. West Virginia, 9/3/17
Tackles for Loss	1.0 3x; last vs. Clemson, 9/30/17
Sacks	1.0 vs. Clemson, 9/30/17
Interceptions	1, 7x
Pass Breakups	3 vs. West Virginia, 9/3/17
Forced Fumble	1 at Miami, 11/4/17
Fumble Recovery	

#### **#31 BRANDON FACYSON**

CB | 6-2 | 197 | Newnan, Ga. | Northgate

•Had two PBUs vs, Pitt (11/18).

Became Virginia Tech's leader in career PDs (44) passing Brandon Flowers and Antone Exum, Jr. vs. Pitt (11/18).

Posted three solo tackles and a TFL vs. Duke (10/28). •Had a tackle and a PBU at Boston College (10/7).

Posted four tackles, 1.0 TFL and a pass breakup vs. Old Dominion (9/23).

\*Tallied a tackle and a pass breakup vs. West Virginia (9/3). 2013 Third Team All-ACC

#### CAPEED STATS

YEAR	GP/GS	UA	Α	TTL	TFL-YDS	SCK-YDS	INT	BU	PD
2013	12/9	20	7	27	2.0-8	0.0-0	5	8	13
2014	3/3	5	1	6	0.0-0	0.0-0	0	5	5
2015	13/10	20	11	31	1.0-1	0.0-0	0	10	10

TOTALS	53/45	88	40	128	9.0-29	0.0-0	5	39	44
2017	11/9	11	5	16	2.0-5	0.0-0	0	5	5
2016	14/14	32	16	48	4.0-15	0.0-0	0	11	11

#### **CAREER HIGHS**

Tackles	10 vs. Arkansas, 12/29/16
Tackles for Loss	1.0, 8x
Sacks	
Interceptions	2 at East Carolina, 9/14/13
Pass Breakups	4 vs. NC State, 10/9/15
Forced Fumble	1, 3x
Fumble Recovery	1 at Georgia Tech, 9/26/13

#### **#22 TERRELL EDMUNDS**

S | 6-2 | 220 | R-Jr. | Danville, Va. | Dan River •Out for the season after undergoing shoulder surgery. \*Had three tackles, 0.5 TFL and a PBU at Georgia Tech (11/11)

Notched an interception and eight tackles vs. Duke (10/28). •Tallied eight tackles and 0.5 sacks vs. UNC (10/27).

•Had seven tackles at Boston College (10/7).

•Tied for the team lead with 10 tackles vs. Clemson (9/30).

Posted three tackles and a pass breakup at ECU (9/16).

•Had his first career sack, 1.5 TFL, eight tackles and returned an INT 55 yards vs. Delaware (9/9).

Recorded seven tackles and two PBUs vs. WVU (9/3).

•2016 Honorable Mention All-ACC (Coaches, ACSMA)

2016 All-ACC Team (ESPN.com)

•Moved from rover to free safety in the spring.

•Older brother, Trey, played for Tech from 2013-15 and is currently with the New Orleans Saints and younger brother, Tremaine, is a junior linebacker for the Hokies.

#### CAREER STATS

YEAR	GP/GS	UA	Α	TTL	TFL-YDS	SCK-YDS	INT	BU	PD
2015	13/8	16	18	34	1.5-2	0.0-0	0	7	7
2016	14/13	45	44	89	2.5-4	0.0-0	4	3	7
2017	10/10	29	30	59	2.5-16	1.5-15	2	4	6
TOTALS	37/31	90	92	182	6.5-22	1.5-15	6	14	20

#### **CAREER HIGHS**

Tackles	14 at Duke, 11/5/16
Tackles for Loss	1.5 vs. Delaware, 9/9/17
Sacks	1.0 vs. Delaware, 9/9/17
Interceptions	1, 6x
Pass Breakups	3 at Boston College, 10/31/15
Forced Fumble	
Fumble Recovery	1, 2x; last at North Carolina, 10/8/16

#### #6 MOOK REYNOLDS

DB | 6-0 | 191 | Jr. | Greensboro, N.C. | Northern Guilford Racked up six tackles, 2.5 TFL, a forced fumble and a PBU vs. Duke (10/28).

 Registered four tackles and 0.5 sacks vs. UNC (10/21). \*Led the team with nine tackles at Boston College (10/7).

•Had five tackles and 1.5 TFL vs. Clemson (9/30).

•Finished with five tackles and had a game-high three guarterback hurries vs. Old Dominion (9/23).

Led the team with 10 tackles and 2.5 TFL at East Carolina (9/16).

Had a sack and 11 tackles vs. Delaware (9/9).

•Registered six tackles and 0.5 TFL vs. WVU (9/3).

•2016 ACC All-Bowl Team (ESPN) •2016 Honorable Mention All-Bowl Team (AP)

#### **CAREER STATS**

YEAR	GP/GS	UA	Α	TTL	TFL-YDS	SCK-YDS	INT	BU	PD
2015	13/2	20	10	30	4.0-17	0.0-0	0	1	<u> 1</u>
2016	14/13	36	28	64	9.5-44	2.0-19	2	6	8
2017	11/11	44	26	70	9.0-35	1.5-12	0	1	1
TOTALS	38/26	100	64	164	22.5-96	3.5-31	2	8	10

#### **CAREER HIGHS**

Tackles	11 vs. Delaware, 9/9/17
Tackles for Loss	3.0 vs. Arkansas, 12/29/16
Sacks	2.0 vs. Arkansas, 12/29/16
Interceptions	1, 2x; last at Pitt, 10/27/16
Pass Breakups	2, 2x; last at Duke, 11/5/16
Forced Fumble	1, 2x; vs. Duke, 10/28/17

## #21 REGGIE FLOYD

ROV | 6-0 | 218 | So. | Manassas, Va. | Stonewall Jackson •Had a team high eight tackles, 1.5 TFL and one interception vs. Pitt (11/18). Racked up three tackles and returned an INT 37 yards at

Miami (11/4).

#### •ACC Co-Defensive Back of the Week (10/23)

\*Had seven tackles, 1.0 TFL and a 69-yard INT return for a TD, his first career score, vs. North Carolina (10/21).

•Had five tackles and a QB hurry at Boston College (10/7). •Tied for the team lead with 10 tackles vs. Clemson (9/30).

Posted four tackles, 0.5 TFL and forced a fumble vs. Old Dominion (9/23).

Racked up a career-high 10 tackles vs. Delaware (9/9). •Had five tackles and a PBU in his first career start vs. West Virginia (9/3).

#### **CAREER STATS**

YEAR	GP/GS	UA	Α	TTL	TFL-YDS	SCK-YDS	INT	BU	PD
2016	12/0	0	1	1	0.5-7	0.5-7	0	0	0
2017	11/10	35	26	61	3.0-9	0.0-0	3	1	4
TOTALS	23/10	35	27	62	3.5-16	0.5-7	3	1	4

#### **CAREER HIGHS**

Tackles	10, 2x; last vs. Clemson, 9/30/17
Tackles for Loss	1.5 vs. Pitt, 11/18/17
Sacks	0.5 vs. East Carolina, 9/24/16
Interceptions	1, 2x; at Miami, 11/4/17
Pass Breakups	1 vs. West Virginia, 9/3/17

#### **#20 DEON NEWSOME**

DB | 5-11 | 200 | R-Sr. | Hampton, Va. | Hampton \*Had two tackles and made his first career start vs. Pitt (11/18)

- Tackled the punter on special teams at Georgia Tech (11/11).
- Blocked a punt vs. North Carolina (10/21).
- Posted his first career pass breakup vs. Clemson (9/30).
- •Wore Frank Beamer's No. 25 vs. ODU (9/23).
- •Has played on special teams the last two seasons and will play a key role as a DB in 2017.
- •Had 19 carries for 93 yards and seven catches for 19 yards as a redshirt freshman.

#### **CAREER STATS**

YEAR	GP/GS	UA	Α	TTL	TFL-YDS	SCK-YDS	INT	BU	PD
2014	12/0	2	2	4	0.0-0	0.0-0	0	0	0
2015	6/0	1	0	1	0.0-0	0.0-0	0	0	0
2016	12/0	1	3	4	0.0-0	0.0-0	0	0	0
2017	11/1	5	3	8	0.0-0	0.0-0	0	1	1
TOTALS	41/1	9	8	17	0.0-0	0.0-0	0	1	

#### **CAREER HIGHS**

Tackles	2, 3x; last vs Pitt, 11/18/17
Tackles for Loss	
Interceptions	
Pass Breakups	1 vs. Clemson, 9/30/17
Forced Fumble	
Fumble Recovery	1 at North Carolina, 10/4/14

#### **#7 DEVON HUNTER**

ROV | 6-0 | 216 | Fr. | Chesapeake, Va. | Indian River Was in on a tackle vs. North Carolina (10/21).

A five-star recruit as rated by Scout and a four-star by ESPN and 247Sports.

Rated as the No. 1 safety in the state by Scout and the No. 3 player in the state by ESPN and 247Sports.

\*First-team All-Atlantic Conference and second-team All-5A South Region pick at defensive back.

Selected to play in the U.S. Army All-American Bowl.

#### CAREER STATS

YEAR	GP/GS	UA	Α	TTL	TFL-YDS	SCK-YDS	INT	BU	PD
2017	8/0	0	1	1	0.0-0	0.0-0	0	0	0

#### **CAREER HIGHS**

Tackles	1 vs. North Carolina, 10/21/17
Tackles for Loss	
Sacks	
Interceptions	
Pass Breakups	

#### **#9 KHALIL LADER**

ROV | 5-11 | 180 | R-Fr. | Stone Mountain, Ga. | IMG Academy •Made two tackles and had a 0.5 TFL on Virginia Tech's goal-line stand vs. Pitt (11/18).

Blocked a punt at Boston College (10/7).

Redshirted as a true freshman.

#### CARFER STATS

YEAR	GP/GS	UA	Α	TTL	TFL-YDS	SCK-YDS	INT	BU	PD
2017	11/0	1	2	3	2.0-2	0.0-0	0	0	0

#### **CAREER HIGHS**

<u>Tackles</u>	2 at East Carolina, 9/16/17
Tackles for Loss	1.5 at East Carolina, 9/16/17
Sacks	
Interceptions	
Pass Breakups	-

#### **#26 JOVONN QUILLEN**

CB | 6-0 | 187 | So. | Hampton, Va. | Hampton •Made three tackles on special teams and blocked a punt vs. Pitt (11/18)

\*Tallied a tackle and a PBU vs. North Carolina (10/21).

Appeared in 11 games as a true freshman.

•Made three tackles and recovered a fumble at Pitt (10/27).

#### CAREER STATS

YEAR	GP/GS	UA	Α	TTL	TFL-YDS	SCK-YDS	INT	BU	PD
2016	11/0	1	2	3	0.0-0	0.0-0	0	0	0
2017	9/0	3	2	5	0.0-0	0.0-0	0	1	1
TOTALS	20/0	4	4	8	0.0-0	0.0-0	0	1	1

#### CADEED HIGHS

CAILLIN III GII I	
Tackles	3 vs. Pitt, 11/18/17
Tackles for Loss	
Sacks	
Interceptions	
Passes Defended	1 vs. Duke, 10/28/17

#### **#28 BRYCE WATTS**

CB | 6-0 | 167 | So. | Toms River, N.J. | Toms River North Had a tackle vs. Duke (10/28) and at Georgia Tech

•Had two tackles at East Carolina (9/16).

•Was listed as the top cornerback in the state of New Jersey and the fifth-best cornerback in the east region by Scout.com.

2016 All-Group 5 first-team by NJ.com.

#### **CAREER STATS**

YEAR	GP/GS	UA	Α	TTL	TFL-YDS	SCK-YDS	INT	BU	PD
2017	11/0	4	1	5	0.0-0	0.0-0	0	1	1
TOTALS	11/0	4	1	5	0.0-0	0.0-0	0	1	1

#### **CAREER HIGHS**

Tackles	2 at East Carolina,
9/16/17	
Tackles for Loss	
Sacks	
Interceptions	
Passes Defended	1 vs Old Dominion, 9/23/17

#### SPECIALISTS

#### **#46 JOEY SLYE**

K | 5-11 | 213 | Stafford, Va. | North Stafford

DNP vs. Pitt (11/18), ending his games played streak at 50.

Booted his second 50-yard FG of the season at Miami

Ranks third in the nation in touchbacks with Austin Seibert of Oklahoma (50) and behind Auburn's Daniel Carlson (49).

•Has scored in 41 consecutive games, a program record. •Went 3 for 3 on FGs, 2 for 2 on PATs and broke Shayne Graham's career points record at Boston College (10/7). •Went 3 for 3 on FGs and 6 for 6 on PATs at East Carolina (9/16).

Broke Shayne Graham's career record at East Carolina with his 69th career FG.

Set a new career high with a 50-yard FG vs. Delaware (9/9).

2017 Lou Groza Award Watch List

2017 Wuerffel Trophy Nominee

2017 All-State Good Works Team

2016 First Team All-ACC (Coaches) 2016 Third Team All-ACC (ACSMA)

#### FIELD GOALS

YEAR	GP	M-A	PCT.	20-29	30-39	40-49	50+	LNG	BLKD
2014	13	20-28	71.4	10-10	6-8	4-6	0-4	49	2
2015	13	23-30	76.7	2-2	8-9	13-16	0-3	48	0
2016	13	20-27	74.1	12-12	7-8	1-6	0-1	47	1
2017	10	15-22	68.2	5-6	6-8	2-5	2-3	50	1
TOTALS	S 50	78-107	72.9	29-30	27-33	20-33	2-11	50	4

#### **EXTRA POINTS**

YEAR	M-A	POINTS
2014	33-34	93
2015	41-42	110
2016	58-59	118
2017	34-34	79
TOTALS	166-169	400

#### **CAREER HIGHS**

FG Made	6 at Pitt, 10/27/16
FG Attempted	6 at Pitt, 10/27/16
Longest FG	50 vs. Delaware, 9/9/17
Longest Attempt	67 vs. Duke, 10/24/15
PATs Made 7, 5x; last vs	. North Carolina, 10/21/17

## **VIRGINIA TECH RECORD BOOK**

Career Field Goals

Name	Years	FGs
1. Joey Slye	2014-	78
2. Shayne Graham	1996-99	68
3. Brandon Pace	2003-06	58

#### Career Points

Name	Years	Points
1. Joey Slye	2014-	400
<ol><li>Shayne Graham, K</li></ol>	1996-99	371
3. Lee Suggs, RB	1999-02	336

#### **#91 OSCAR BRADBURN**

P | 6-1 | 202 | Sydney, Australia | Sydney Secondary

Opponents have only 36 punt return yards this season, which ranks 11th in the Power Five.

•Placed four of his five punts inside the 10-yard line vs. Duke (10/28).

•Punted four balls I-20 and averaged 44.3 yards per punt vs. North Carolina (10/21).

•Placed three punts inside the 20 and averaged 43.9 yards per punt at Boston College (10/7).

Averaged 40+ yards per punt for the third-straight game at East Carolina (9/16).

Averaged 45.6 yards per punt and placed two punts inside the 20 yard line vs. Delaware (9/9).

•Placed three punts inside the 20-yard line and averaged 46.5 yards per punt playing in his first American rules football game vs. West Virginia (9/3).

\*Attended the Blackwattle Bay us of Sydney Secondary

•Played Australian Rules Football for Sydney Swans

•Trained at Pro Kick Australia, a training facility in Melbourne that produced two of the three finalists for the 2016 Ray Guy Award.

#### **CAREER STATS**

YEAR	GP	NO.	YDS	AVG	LNG	ТВ	FC	120	50+
2017	11	57	2.434	42.7	54	3	29	20	11

#### **CAREER HIGHS**

Punts	8 vs. West Virginia, 9/3/17
Punting Yards	372 vs. West Virginia, 9/3/17
Punting Average	46.5 vs. West Virginia, 9/3/17





# THE LAST TIME

# **TEAM**

Scored 90+ points	99, vs. Emory & Henry (11/22/19)
Scored 80-89 points	86, vs. Roanoke College (9/30/1905)
Scored 70-79 points	77, vs. Akron (10/14/95)
Scored 60-69 points	64, at ECU (9/16/17)
Scored 50-59 points	59, vs North Carolina (10/21/17)
Scored 40-49 points	49, vs. Boston College (9/17/16)
Back-to-back 40+ games	vs. BC (49), vs. ECU (54), 2016
Three straight 40+ games at NCSU	(41), vs. CMU (45), vs. WF (52), 2010
Four straight 40+ gamesNCSU (41)	, CMU (45), WF (52), Duke (44), 2010
Rushed for 500+ yards	500, at Pittsburgh (9/11/93)
Rushed for 400-499 yards	444, vs. Marshall (9/12/09)
Rushed for 300-399 yards	308, vs. Western Michigan (9/27/14)
Rushed for 200-299 yards	202, vs North Carolina (10/21/17)
Passed for 500+ yards	504, at Syracuse (11/09/02)
Passed for 400-499 yards	406, at Pittsburgh (10/27/16)
Passed for 300-399 yards	322, vs. Boston College (10/07/17)
Passed for 200-299 yards	218, vs. Pitt (11/18/17)
Rushed/Passed for 200+ yards	675, at ECU (9/16/17)
	287 rush, 388 pass
Had 600+ yards in total offense	675, at ECU (9/16/17)
Had 500-599 yards in total offense	582, vs. ODU (9/23/17)
Scored on first offensive play	vs. Appalachian State, 2011
	David Wilson, 20-yard run
Won on final offensive play	vs. Virginia (11/24/12)
	Cody Journell 29 yd FG
Lost on final offensive play	North Carolina (11/21/15)
	5-yd pass from Marquise Williams (OT)
Won in overtime	29-21, vs. Marshall (11/21/13)
	-27 (OT), vs. North Carolina (11/21/15)
Recorded a safety	vs. East Carolina (9/24/16)
Recorded two defensive TDs	vs North Carolina (10/21/17)
Zero punts in a game	vs. James Madison (9/11/10)
Zero sacks allowed in a game	vs. East Carolina (9/24/16)
Recorded a shutout	vs. Boston College (9/17/16)
Held opp. to 0 yards or less rushing	-15, vs. Florida State (11/08/12)
Blocked two kicks in a game	vs. Pitt (11/18/17)
Scored special teams TD	vs North Carolina (10/21/17)
Scored defensive & special teams TI	
Played an overtime game	vs. Duke [4 OT] (10/14/15)

## INDIVIDUAL

Rushed for 200+ yards	253, Darren Evans, vs. Maryland (11/06/08)
	157, J.C. Coleman, vs. Cincinnati (12/27/14)
	) yards NC State (10/02/10)
	(Darren Evans, 160 yds. & Tyrod Taylor, 121 yds.)
	00 yards at South Carolina (10/12/74)
Phil Rogers (1	120), Roscoe Coles (111) & George Heath (104)
Had 40+ carries	42, Cyrus Lawrence, vs. Memphis St. (10/03/81)
Had 30-39 carries 33	, Travon McMillian, at Boston College (10/31/15)
Had 20-29 carries	22, Jerod Evans, vs. Arkansas (12/29/16)
Had two players with 20+	
	Trey Edmunds (22) vs. Marshall (9/21/13)
Rushed for 6 TDs	Tommy Francisco, vs. VMI (11/24/66)
Rushed for 5 TDs	Lee Suggs, at UCF (11/11/00)
Rushed for 4 TDs	Trey Edmunds, at Miami (11/09/13)
Rushed for 3 TDs	David Wilson, vs. Appalachian State (9/03/11)
Rushed for 2 TDs	Jerod Evans vs. Arkansas (12/29/16)
Passed for 500+ yards	504, Bryan Randall, at Syracuse (11/09/02)
Passed for 300-499 yards	322, Josh Jackson at BC (10/07/17)
Passed for 200-299 yards	218, Josh Jackson vs.Pitt (11/18/17)
Two QBs each pass for 10	0+ yards vs. Appalachian State (9/03/11)
	(Logan Thomas, 149 yds. & Mark Leal, 113 yds.)

Passed for 5 TDs	Josh Jackson, at ECU (9/16/17)
Passed for 4 TDs	Jerod Evans, vs. Liberty (9/03/16)
	n Jackson, 202, vs North Carolina (10/21/17)
Passed for 2 TDs	Josh Jackson, vs. Delaware (9/09/17)
Two QBs with 2 TD passes	
Two QBs with 2 TD passes	vs. Appalachian State (9/03/11)
Had 50+ pass attempts	56, Michael Brewer, vs. East Carolina (9/13/14)
Had 40-49 pass attempts	44, Josh Jackson vs. Clemson (9/30/17)
Had 30-39 pass attempts	37, Josh Jackson, vs. Pitt (11/18/17)
	6, Josh Jackson, at Georgia Tech (11/11/17)
Had 30+ pass completions	
Had 20-29 pass completio	, , , , , , , , , , , , , , , , , , , ,
QB rush/pass for 100 yard	
	(101 rush, 214 pass)
Had 10+ receptions	14, Cam Phillips, at ECU (9/16/17)
Had 250+ yards receiving	279, Ernest Wilford, at Syracuse (11/09/02)
Had 200-249 yards receivi	, , , , , , , , , , , , , , , , , , ,
Had 100+ yards receiving	117, Cam Phillips, vs. Pitt (11/18/17)
Three players with 100+ re	• • • • • • • • • • • • • • • • • • • •
	I (143), Bucky Hodges (145), Cam Phillips (109)
Had 4 TD receptions	Ernest Wilford at Syracuse (11/09/02)
Had 3 TD receptions	Bucky Hodges, vs. Duke (4 OT) (10/24/15)
Had 2 TD receptions	Steven Peoples, vs. ODU (9/23/17)
Intercepted 3 passes	Kendall Fuller, vs. Duke (10/26/13)
Intercepted 2 passes	Greg Stroman, vs. Liberty (9/03/16)
Returned a KO for TD	Demitri Knowles, at North Carolina (10/06/12)
Returned punt for TD	Greg Stroman, vs North Carolina (10/21/17)
Returned an INT for TD	Greg Stroman, at Georgia Tech (11/11/17)
Returned a fumble for TD	Ricky Walker, vs North Carolina (10/21/17)
Returned blocked punt for	
Returned blocked FG for T	, ,
Returned blocked PAT for 2	
Blocked an extra point	Dadi Nicolas, vs. Miami (10/23/14)
Blocked a FG	Tim Settle, at ECU (9/16/17)
•	Quillen, Anthony Shegog vs. Pitt (11/18/17)
Scored a def. and special t	
	Arkansas St. (8/25/02) (49-yd. INT & 69-yd. PR) DeAngelo Hall
Returned two punts for TDs	vs. Syracuse (10/11/03) (58 & 60 yds.)
Successful 2-point convers	
Successial 2-point convers	Travon McMillian, rush
Made 6 FGs	Joey Slye, at Pittsburgh (10/27/16)
Made 5 FGs	Chris Kinzer, vs. Vanderbilt (11/15/86)
Made 4 FGs	Joey Slye, at Boston College (10/31/15)
Made 3 FGs	Joey Slye, at Boston College (10/07/17)
	1, Wayne Latimer, vs. Florida State (10/11/1975)
Kicked a 50-59 FG	50, Joey Slye, at Miami (11/04/17)
Kicked a 40-49 FG	47, Joey Slye, vs. Miami (10/20/16)
Kicked two 40+ yards FGs	
Kicked a 70+ punt	75, Michael Branthover, at Duke (10/29/11)
Kicked a 60-69 punt	60, Mitchell Ludwig, vs. Clemson (12/03/16)



# THE LAST TIME - OPPONENT

## T F A M

77, Alabama (10/27/73)
66, Washington & Lee (11/03/51)
52 ,Tulsa (12/26/15)
42, vs. Clemson (12/03/16)
748, Alabama (10/27/73)
461, Alabama (11/18/72)
309, vs. Georgia Tech (11/12/16)
261, at Georgia Tech (11/11/17)
55, vs. Pitt (11/18/17)
46, vs. Arkansas (12/29/16)
NEVER
450, at Syracuse (10/15/16)
85, vs. ODU (9/23/17)
34, vs. Georgia Tech (11/12/16)
833, Alabama (10/27/73)
NEVER
604, Syracuse (11/09/02)
592, vs. West Virginia (9/03/17)
Boston College [2] (10/18/08)
vs. Clemson (9/30/17)
Cincinnati (9/16/95)
Duke (9/16/06)
Alabama (8/31/13)
Alabama (8/31/13)

Rushed for 200+ yards	249, Duke Johnson, Miami (10/23/14)
Rushed for 150-199 yards	169, James Summers, East Carolina (9/26/15)
Rushed for 100-149 yards	106, Justin Crawford vs. WVU (9/03/17)
Two players rushed for 100 y	vards vs. Georgia Tech (11/12/16)
	Marcus Marshall (143) & Matthew Jordan (142)
Three players rushed for 100	• • • • • • • • • • • • • • • • • • • •
Had 40+ carries	44, Paul Palmer, Temple (10/18/86)
Had 35-39 carries	38, Derrick Knight, Boston College (11/22/03)
Rushed for 6 TDs	Willis McGahee, Miami (12/07/02)
Rushed for 5 TDs	NEVER
Rushed for 4 TDs	Chris Brantley, Rutgers (10/31/92)
Rushed for 3 TDs	James Connor, at Pittsburgh (10/27/16)
Rushed for 2 TDs Ta	Quan Marshall at Georgia Tech (11/11/17)
Passed for 500+ yards	NEVER
Passed for 400-499 yards	427, Shane Carden, East Carolina (9/13/14)
Passed for 300-399 yards	371, Will Grier vs. West Virginia (9/03/17)
Passed for 5 TDs	NEVER
Passed for 4 TDs	Thomas Sirk, Duke (4 OT) (10/29/11)
Passed for 3 TDs	Will Grier vs. West Virginia (9/03/17)
Had 50+ pass attempts	53, Will Grier vs. West Virginia (9/03/17)
Had 40-49 pass attempts	44, Dane Evans, Tulsa (12/26/15)
Had 30-39 pass attempts	30, Anthony Brown, at BC (10/07/17)
Had 30+ pass completions	31, Will Grier vs. West Virginia (9/03/17)
Had 20-29 pass comps	23, Deshaun Watson, vs. Clemson (12/03/16)
QB rush/pass for 100 yards	Eric Dungey, at Syracuse (10/15/16)
- Januar	311 yds passing, 109 yds rushing

Iwo players w/100+ ya	ds receiving at Syracuse (10/15/16)
	Ervin Phillips, 139 & Brisley Estime, 131
Had 4 TD receptions	Chris Brantley, Rutgers (10/31/92)
Had 3 TD receptions	Coby Fleener, Stanford (1/03/11)
Had 2 TD receptions	David Stills V, vs. West Virginia (9/03/17)
Intercepted 3 passes	Aaron Beasley, West Virginia (9/22/94)
Intercepted 2 passes	Cordrea Tankersley, vs. Clemson, 2016 (12/03/16)
Returned a KO for TD	Christion Jones, Alabama (8/31/13)
Returned punt for TD	William Likely, Maryland (11/16/13)
Returned an INT for TD	Dorian O'Daniel, vs. Clemson (9/30/17)
Returned/recovered a fu	mble for TD Alpha Jalloh, vs. Liberty (9/03/16)
Returned blocked punt t	for TD T.J. Lee, East Carolina (8/30/08)
Returned blocked FG for	r TD NEVER
Returned blocked PAT f	or 2 pts Nigel Bradham, Florida State (12/04/10)
Blocked an extra point	Richard Ash, Western Michigan (9/27/14)
Blocked a FG	Nasir Adderley, vs. Delaware (9/09/17)
Blocked a punt	Gabriel Terry, Miami (11/1/2012)
2-point conversion	at Pittsburgh (10/27/16)
	Nathan Peterman pass to James Conner
Made 6 FGs	NEVER
Made 5 FGs	Alex Henery, Nebraska (9/19/09)
Made 4 FGs	Will Snyderwine, Duke (9/19/09)
Made 3 FGs	Harrison Butker, vs. Georgia Tech (11/12/16)
Kicked a 60+ FG	NEVER
Kicked a 50-59 FG	51, Cole Murphy, at Syracuse (10/15/16)
Kicked two 50+ FGs	51 & 53, Ross Martin, Duke (10/26/13)
Kicked a 40-49 FG	40, Harrison Butker, vs. Georgia Tech (11/12/16)
Kicked a 70+ punt	76, Alex Henery, Nebraska (9/19/09)
Kicked a 60-69 punt	67, Nicholas Conte, vs. Virginia (11/26/16)

Lost two fumbles	at Miami (11/04/17)
Lost three fumbles	vs. Miami (10/23/14)
Lost four fumbles	vs. Liberty (9/03/16)
Lost five or more fumbles	5, vs. Tennessee (9/10/16)
Threw three interceptions	at Miami, Brenden Motley (10/17/15)
Threw four interceptions	Logan Thomas vs. Duke (10/26/13)
Threw five interceptions	Maurice DeShazo vs. Virginia (11/19/94)
Threw six or more interceptions	7, vs. Florida St. (10/10/59)

#### THE LAST TIME AN OPPONENT

THE LAST HIML AN OPP	ONLINI
Lost two fumbles	at ECU (9/16/17)
Lost three fumbles	North Carolina (OT) (11/21/15)
Lost four fumbles	Arkansas St. (8/25/02)
Lost five or more fumbles	5, Clemson (9/14/85)
Threw three interceptions	at Miami (11/04/17)
Threw four interceptions	Duke (10/26/13)
Threw five interceptions	Georgia Tech (11/1/07)
Threw six or more interceptions	6, Rutgers (11/21/98)



Had 11+ receptions 13, Gary Jennings Jr., vs. West Virginia (9/03/17)

Had 200-249 yards receiving 224, Cam Worthy, East Carolina (9/13/14)

104, Jester Weah, vs. Pitt (11/18/17)

Had 250+ yards receiving

Had 100+ yards receiving

2017 STATISTICS
OVERALL: 8-3

**ACC**: 4-3

HOME: 5-1

AWAY: 2-2

NEUTRAL: 1-0

SCI	HEDULI	E & RESULTS								
DATE	VT (RANK)	OPPONENT (RANK)	TV	LOCATION	TIME/RESULT	ATTEND.	TOP RUSHER	TOP PASSER	TOP RECEIVER	TOP TACKLER
Sept. 3	#21/22	vs. (22/20) West Virginia	ABC	FedExField, Landover, Md.	W, 31-24	67,489	Josh Jackson (11-101-1)	Josh Jackson (15-26-235-1)	Cam Phillips (7-138-1)	Andrew Motuapuaka (12)
Sept. 9	#18/18	Delaware	ACC NETWORK EXTRA	Blacksburg, Va.	W, 27-0	65,526	Jalen Holston (8-32-0)	Josh Jackson (16-28-222-2)	Cam Phillips (6-90-1)	Tremaine Edmunds (14)
Sept. 16	#16/16	at East Carolina	CBS SN	Greenville, N.C.	W, 64-17	43,776	Travon McMillian (11-72-0)	Josh Jackson (24-31-372-5)	Cam Phillips (14-189-3)	Mook Reynolds (10)
Sept. 23	#13/13	Old Dominion	ACC NETWORK EXTRA	Blacksburg, Va.	W, 38-0	65,632	Coleman Fox (11-66-0)	Josh Jackson (20-30-298-3)	Cam Phillips (7-108-0)	Tremaine Edmunds (6)
Sept. 30	#12/12	(2/2) Clemson*	ABC	Blacksburg, Va.	L, 17-31	65,632	Coleman Fox (5-39-0)	Josh Jackson (29-44-251-1)	Cam Phillips (7-74-1)	Terrell Edmunds/Reggie Floyd (10)
Oct. 7	#16/19	at Boston College*	ESPN2	Chestnut Hill, Mass.	W, 23-10	32,057	Travon McMillian (17-89-1)	Josh Jackson (22-33-322-1)	Sam Savoy (9-139-1)	Mook Reynolds (9)
Oct. 21	#14/14	North Carolina* (HC)	ESPN2	Blacksburg, Va.	W, 59-7	65,632	Coleman Fox (7-59-0)	Josh Jackson (10-20-132-3)	Cam Phillips (5-49-1)	Andrew Motuapuaka (9)
Oct. 28	#13/13	Duke*	ACC NETWORK	Blacksburg, Va.	W, 24-3	60,914	Deshawn McClease (15-75-1)	Josh Jackson (13-27-200-1)	Cam Phillips (4-35-1)	Tremaine Edmunds (10)
Nov. 4	#13/13/13	at (9/6/10) Miami*	ABC	Miami Gardens, Fla.	L, 10-28	63,932	Travon McMillian (15-52-0)	Josh Jackson (20-32-197-0)	Cam Phillips (7-101-0)	Tremaine Edmunds (9)
Nov. 11	#17/17/17	at Georgia Tech*	ACC NETWORK	Atlanta, Ga.	L, 22-28	47,909	Sean Savoy (3-32-1)	Josh Jackson (14-26-153-0)	Eric Kumah (6-82-0)	Andrew Motuapuaka (12)
Nov. 18		Pitt*	ACC NETWORK	Blacksburg, Va.	W, 20-14	58,948	Deshawn McClease (14-70-0)	Josh Jackson (17-37-218-1)	Cam Phillips (8-117-1)	Reggie Floyd (8)
Nov. 24	#24/25	at Virginia*	ESPN	Charlottesville, Va.	8 PM					

Rankings listed (AP/USA Today/CFP Ranking) HC - Homecoming \*- ACC Game

TEAM STATISTICS	HOKIES	OPPONENT
SCORING	335	162
Points Per Game	30.5	14.7
Points Off Turnovers	74	21
FIRST DOWNS	237	167
Rushing	96	74
Passing	123	78
Penalty	18	15
RUSHING YARDAGE	1804	1412
Yards gained rushing	2037	1771
Yards lost rushing	233	359
Rushing Attempts	481	410
Average Per Rush	3.8	3.4
Average Per Game	164.0	128.4
TDs Rushing	17	6
PASSING YARDAGE	2700	2060
Comp-Att-Int	208-349-7	136-292-13
Average Per Pass	7.7	7.1
Average Per Catch	13.0	15.1
Average Per Game	245.5	187.3
TDs Passing	19	14
TOTAL OFFENSE	4504	3472
Total Plays	830	702
Average Per Play	5.4	4.9
Average Per Game	409.5	315.6
KICK RETURNS: #-Yards	20-508	14-265
PUNT RETURNS: #-Yards	36-400	10-42
INT RETURNS: #-Yards	13-267	7-96
KICK RETURN AVERAGE	25.4	18.9
PUNT RETURN AVERAGE	11.1	4.2
INT RETURN AVERAGE	20.5	13.7
FUMBLES-LOST	10-4	17-5
PENALTIES-Yards	51-463	74-556
Average Per Game	42.1	50.5
PUNTS-Yards	57-2434	82-3349
Average Per Punt	42.7	40.8
Net punt average	40.9	35.2
KICKOFFS-Yards	68-4367	37-2349
Average Per Kick	64.2	63.5
Net kick average	40.5	39.6
TIME OF POSSESSION/Game	31:45	28:14
3RD-DOWN Conversions	69/175	40/160
3rd-Down Pct	39%	25%
4TH-DOWN Conversions	8/20	9/19
4th-Down Pct	40%	47%
SACKS BY-Yards	25-164	21-126
MISC YARDS	0	31
TOUCHDOWNS SCORED	41	21
FIELD GOALS-ATTEMPTS	17-24	5-11
ON-SIDE KICKS	0-1	0-0
	(39-47) 83%	(16-24) 67%
RED-ZONE SCORES		(11-24) 46%
RED-ZONE SCORES	(25-47) 53%	
RED-ZONE TOUCHDOWNS	(25-47) 53%	
RED-ZONE TOUCHDOWNS PAT-ATTEMPTS	(38-38) 100%	(21-21) 100%
RED-ZONE TOUCHDOWNS		(21-21) 100% 187674 4/46918

SCORE BY QUARTERS									
1ST	2ND	3RD	4TH	TOTAL					
58	103	103	71	335					
44	38	31	49	162					
	<b>1ST</b> 58	<b>1ST 2ND</b> 58 103	1ST         2ND         3RD           58         103         103	1ST         2ND         3RD         4TH           58         103         103         71					

RUSHING NAME	GP	ATT	GAIN	LOSS	NET	AVG	TD	LONG	AVG/G
Travon McMillian	11	102	443	9	434	4.3	2	23	39.5
Deshawn McClease	10	77	339	4	335	4.4	3	23	33.5
Josh Jackson	11	100	377	141	236	2.4	4	46	21.5
Coleman Fox	8	39	229	6	223	5.7	1	35	27.9
Jalen Holston	10	63	210	13	197	3.1	3	14	19.7
Steven Peoples	5	38	144	4	140	3.7	2	12	28.0
AJ Bush	5	19	135	6	129	6.8	0	34	25.8
Sean Savoy	11	23	133	18	115	5.0	2	17	10.5
Kalil Pimpleton	5	1	4	0	4	4.0	0	4	0.8
Henri Murphy	5	1	3	0	3	3.0	0	3	0.6
James Clark	8	3	11	9	2	0.7	0	8	0.2
Hezekiah Grimsley	10	1	1	0	1	1.0	0	1	0.1
C.J. Carroll	5	5	8	9	-1	-0.2	0	5	-0.2
TEAM	11	9	0	14	-14	-1.6	0	0	-1.3
TOTAL	11	481	2037	233	1804	3.8	17	46	164.0
OPPONENTS	11	410	1771	359	1412	3.4	6	69	128.4

PASSING								
NAME	GP	EFFIC	ATT-CMP-INT	PCT	YDS	TD	LONG	AVG/G
Josh Jackson	11	138.86	200-334-7	59.9	2600	18	70	236.4
AJ Bush	5	169.24	7-11-0	63.6	99	1	20	19.8
TEAM	11	0.00	0-2-0	0.0	0	0	0	0.0
Cam Phillips	11	0.00	0-1-0	0.0	0	0	0	0.0
Oscar Bradburn	11	108.40	1-1-0	100.0	1	0	1	0.1
C.J. Carroll	5	0.00	0-0-0	0.0	0	0	0	0.0
TOTAL	11	138.54	208-349-7	59.6	2700	19	70	245.5
OPPONENTS	11	112.75	136-292-13	46.6	2060	14	80	187.3

RECEIVING							
NAME	GP	NO.	YDS	AVG	TD	LONG	AVG/G
Cam Phillips	11	68	918	13.5	7	45	83.5
Sean Savoy	11	39	454	11.6	4	53	41.3
Eric Kumah	11	22	243	11.0	1	26	22.1
Travon McMillian	11	11	170	15.5	3	70	15.5
Dalton Keene	11	10	167	16.7	0	40	15.2
C.J. Carroll	5	10	124	12.4	1	35	24.8
Henri Murphy	5	9	129	14.3	0	26	25.8
Chris Cunningham	11	8	167	20.9	0	39	15.2
Deshawn McClease	10	8	57	7.1	0	24	5.7
James Clark	8	7	83	11.9	0	34	10.4
Coleman Fox	8	5	33	6.6	0	20	4.1
Steven Peoples	5	4	79	19.8	2	43	15.8
Phil Patterson	3	2	29	14.5	0	18	9.7
Samuel Denmark	3	2	28	14.0	1	16	9.3
Hezekiah Grimsley	10	2	20	10.0	0	13	2.0
Jalen Holston	10	1	-1	-1.0	0	0	-0.1
TOTAL	11	208	2700	13.0	19	70	245.5
OPPONENTS	11	136	2060	15.1	14	80	187.3

<i>ii fuuil</i>	HLI	L U	A IVI		IV U	ΙΕυ	_		
2017 STATISTIC	S								
PUNT RETURNS NAME		NO.	,	/DS	Δ	VG	TE	)	LONG
Greg Stroman		32		384		2.0		2	91
C.J. Carroll		2		4		2.0	(	)	3
Bryce Watts		1		5		5.0	(	)	
Deon Newsome		1		7		7.0	(	)	(
TOTAL		36		400	1	1.1		2	9
OPPONENTS		10		42		4.2		)	2
KICKOFF RETURNS		NO		/DC		vc			1.000
NAME		<b>NO.</b>		/DS		VG	TE		LONG
Travon McMillian				240		26.7		)	7
Henri Murphy		5		113		22.6		)	3
James Clark		5		130		6.0		)	4
Jovonn Quillen		11		25		25.0		)	2
TOTAL		20		508		25.4		0	7
OPPONENTS		14		265	1	8.9	(	0	3
INTERCEPTIONS NAME		NO.	,	/DS	Δ	VG	TE	)	LONG
Greg Stroman		4		47		1.8		1	2
Reggie Floyd		3		106		35.3		1	6
Terrell Edmunds		2		70		35.0		) )	5
Andrew Motuapuaka		1		18		8.0		)	1
Divine Deablo	-	1		0		0.0		)	
Trevon Hill		1		8		8.0		)	
Adonis Alexander		1		18	1	8.0		)	1
TOTAL		13		267		20.5		<u>2</u>	6
OPPONENTS		7		96		3.7		1	4
				30		3.1		<u>'</u>	
FUMBLE RETURNS NAME		NO.	١	/DS	Δ	VG	TE	)	LONG
Ricky Walker		1		12	1	2.0		1	1:
TOTAL		1		12	1	2.0		1	1
OPPONENTS		2		37	1	8.5	(	0	3
PUNTING NAME	NO.	YDS	AVC	LONG	; TE	s FC	: 120	50+	BLKI
Oscar Bradburn	57	2434	42.7	54				11	DLNI
TOTAL	57 57	2434	42.7	54				11	
OPPONENTS	82	3349	40.8	58				15	
OFF ONENTS	02	3343	40.0	- 30	, ,	) 3(	, 13		
KICKOFFS NAME	NO.	YDS	5 AV	/G	тв	ОВ	RETN	NET	YDLI
Joey Slye	59	3804	1 64	.5	51	0	180	39.8	2
Brian Johnson	9	563	3 62	2.6	3	1	77	45.7	1
Total	68	4367			54	1	265	40.5	2
Opponents	37	2349			15	2	508	39.6	2
FIELD GOALS FIELD GOAL SEQUENCE BY		РСТ	01-19	20-29	30-39	40-49	50-99	LG	BL
TO TO						70 73			

FIELD GOALS									
FIELD GOAL SEQUEN	CE BY PLAYER	}							
NAME	FGM-FGA	PCT	01-19	20-29	30-39	40-49	50-99	LG	BLK
Joey Slye	15-22	68.2	0-0	5-6	6-8	2-5	2-3	50	1
Brian Johnson	2-2	100.0	0-0	1-1	1-1	0-0	0-0	30	0

FIELD GOAL SEQUENCE BY GAME FG SEQUENCE	VIRGINIA TECH	OPPONENTS
West Virginia	(25),38,32	(34)
Delaware	(50),[46],51,(24)	28
East Carolina	(25),(34),(37)	(35),[47]
Old Dominion	27,(31)	-
Clemson	(43),45	(23),41
Boston College	(34),(29),(26)	40,(32)
North Carolina	47,(37)	-
Duke	(34)	(31)
Miami	(50)	-
Georgia Tech	(41)	43
Pitt	(30),(27)	33
Virginia		

Numbers in (parentheses) indicate field goal was made. Numbers in [brackets] indicate field goal was blocked.

		181	
	Ю		

NAME	TD	FGS	KICK	RUSH	RCV	PASS	DXP	SAF	POINTS
Joey Slye	0	15-22	34-34	0-0	0	0-0	0	0	79
Cam Phillips	7	0-0	0-0	0-0	0	0-0	0	0	42
Sean Savoy	6	0-0	0-0	0-0	0	0-0	0	0	36
Travon McMillian	5	0-0	0-0	0-0	0	0-0	0	0	30
Josh Jackson	4	0-0	0-0	0-0	0	0-3	0	0	24
Steven Peoples	4	0-0	0-0	0-0	0	0-0	0	0	24
Deshawn McClease	3	0-0	0-0	0-0	0	0-0	0	0	18
Greg Stroman	3	0-0	0-0	0-0	0	0-0	0	0	18
Jalen Holston	3	0-0	0-0	0-0	0	0-0	0	0	18
Brian Johnson	0	2-2	4-4	0-0	0	0-0	0	0	10
C.J. Carroll	1	0-0	0-0	0-0	0	0-0	0	0	6
Ricky Walker	1	0-0	0-0	0-0	0	0-0	0	0	6
Reggie Floyd	1	0-0	0-0	0-0	0	0-0	0	0	6
Samuel Denmark	1	0-0	0-0	0-0	0	0-0	0	0	6
Eric Kumah	1	0-0	0-0	0-0	0	0-0	0	0	6
Coleman Fox	1	0-0	0-0	0-0	0	0-0	0	0	6
TOTAL	41	17-24	38-38	0-0	0	0-3	0	0	335
OPPONENTS	21	5-11	21-21	0-0	0	0-0	0	0	162

NAME	G	RUSH	REC	PR	KOR	IR	TOT	AVG/G
Cam Phillips	11	0	918	0	0	0	918	83.5
Travon McMillian	11	434	170	0	240	0	844	76.7
Sean Savoy	11	115	454	0	0	0	569	51.7
Greg Stroman	11	0	0	384	0	47	431	39.2
Deshawn McClease	10	335	57	0	0	0	392	39.2
Coleman Fox	8	223	33	0	0	0	256	32.0
Henri Murphy	5	3	129	0	113	0	245	49.0
Eric Kumah	11	0	243	0	0	0	243	22.1
Josh Jackson	11	236	0	0	0	0	236	21.5
Steven Peoples	5	140	79	0	0	0	219	43.8
James Clark	8	2	83	0	130	0	215	26.9
Jalen Holston	10	197	-1	0	0	0	196	19.6
Dalton Keene	11	0	167	0	0	0	167	15.2
Chris Cunningham	11	0	167	0	0	0	167	15.2
AJ Bush	5	129	0	0	0	0	129	25.8
C.J. Carroll	5	-1	124	4	0	0	127	25.4
Reggie Floyd	11	0	0	0	0	106	106	9.6
Terrell Edmunds	10	0	0	0	0	70	70	7.0
Phil Patterson	3	0	29	0	0	0	29	9.7
Samuel Denmark	3	0	28	0	0	0	28	9.3
Jovonn Quillen	9	0	0	0	25	0	25	2.8
Hezekiah Grimsley	10	1	20	0	0	0	21	2.1
Andrew Motuapuaka	11	0	0	0	0	18	18	1.6
Adonis Alexander	7	0	0	0	0	18	18	2.6
Trevon Hill	11	0	0	0	0	8	8	0.7
Deon Newsome	11	0	0	7	0	0	7	0.6
Bryce Watts	11	0	0	5	0	0	5	0.5
Kalil Pimpleton	5	4	0	0	0	0	4	0.8
TEAM	11	-14	0	0	0	0	-14	-1.3
TOTAL	11	1804	2700	400	508	267	5679	516.3
OPPONENTS	11	1412	2060	42	265	96	3875	352.3

TOTAL OFFENSE NAME	G	PLAYS	RUSH	PASS	TOTAL	AVG/G
Josh Jackson	11	434	236	2600	2836	257.8
Travon McMillian	11	102	434	0	434	39.5
Deshawn McClease	10	77	335	0	335	33.5
AJ Bush	5	30	129	99	228	45.6
Coleman Fox	8	39	223	0	223	27.9
Jalen Holston	10	63	197	0	197	19.7
Steven Peoples	5	38	140	0	140	28.0
Sean Savoy	11	23	115	0	115	10.5
Kalil Pimpleton	5	1	4	0	4	0.8
Henri Murphy	5	1	3	0	3	0.6
James Clark	8	3	2	0	2	0.2
Hezekiah Grimsley	10	1	1	0	1	0.1
Oscar Bradburn	11	1	0	1	1	0.1
C.J. Carroll	5	5	-1	0	-1	-0.2
TEAM	11	11	-14	0	-14	-1.3
TOTAL	11	830	1804	2700	4504	409.5
OPPONENTS	11	702	1412	2060	3472	315.6

#### **2017 DEFENSIVE STATISTICS TACKLES** SACKS **PASS DEF** BLKD TFL/YDS NO-YARDS QBH SAFETY GP-GS SOLO TOTAL INT-YDS BRUP FR-YDS FF KICK NO. NAME AST 49 Tremaine Edmunds 11-11 49 44 93 11.0-42 3.5-24 4 3 1-0 25 Andrew Motuapuaka 11-11 40 42 82 10.5-26 3.5-15 1-18 4 6 Mook Reynolds 11-11 44 26 70 9.0-35 1.5-12 4 21 Reggie Floyd 11-10 35 26 61 3.0-9 3-106 2 22 29 30 59 2.5-16 1.5-15 2-70 Terrell Edmunds 10-10 94 Trevon Hill 11-11 21 21 42 7.5-45 4.5-33 1-8 6 2-0 1 Ricky Walker 11-11 19 34 9.0-36 2.5-18 6 1-12 8 15 32 1 Tim Settle 11-11 18 14 12.0-36 4.0-16 1 99 Vinny Mihota 11-11 10 14 24 3.5-16 1.5-10 2 24 7 22 2 Anthony Shegog 11-1 15 3.0-12 1 1 1 1-18 36 Adonis Alexander 7-2 20 2 22 2.0-8 1.0-7 4 1 3 Greg Stroman 11-11 11 5 16 4-47 11 11 10-0 10 6 16 3.0-11 1.0-9 2 31 Brandon Facyson 11-9 5 16 2.0-5 5 55 13 2.0-4 1-0 Jarrod Hewitt 6 7D 0.5-5 1-0 3 Divine Deablo 4-0 6 8 1.5-6 20 11-1 3 Deon Newsome 5 8 1 Sean Huelskamp 56 2 7 11-0 5 1 28 Bryce Watts 11-0 4 1 5 1 2 26 Jovonn Quillen 9-0 3 5 1 1 1.0-1 4D Emmanuel Belmar 9-0 2 2 4 2 9D Khalil Ladler 11-0 3 4 2.0-2 43 Xavier Burke 6-0 3 3 0.5-1 96 6-0 Jimmie Taylor 29 Dalton Keene 11-10 2 2 46 10-0 2 Joey Slye 1 Travon McMillian 34 2 11-9 2 Devon Hunter 8-0 1 67 5-3 Parker Osterloh 17 Josh Jackson 11-11 9 Drake Deluliis 2-0 69 Yosuah Nijman 9-8 18 Raymon Minor 3-0 0.5-1 40 Trey Skeens 5-0 4R Dylan Rivers 5-0 TOTAL 11-0 366 296 662 86-313 25-164 13-267 42 42 5-12 10 5

RUSHING TACKLES	TOTAL
Tremaine Edmunds	79
Andrew Motuapuaka	66
Reggie Floyd	45
Mook Reynolds	41
Terrell Edmunds	38
Trevon Hill	36
Ricky Walker	29
Tim Settle	27
Vinny Mihota	19
Anthony Shegog	15
Jarrod Hewitt	12
Houshun Gaines	12
Brandon Facyson	9
Adonis Alexander	8
Greg Stroman	7
Emmanuel Belmar	4
Khalil Ladler	3
Xavier Burke	3
Deon Newsome	3
Sean Huelskamp	3 2 2
Divine Deablo	2
Jimmie Taylor	
Dalton Keene	1
Dylan Rivers	1
Bryce Watts	1
Trey Skeens	1
Raymon Minor	1
Devon Hunter	1
TOTALS	469

**OPPONENTS** 

11-0

448

NAME	TOTAL
Mook Reynolds	25
Terrell Edmunds	17
Reggie Floyd	15
Adonis Alexander	12
Greg Stroman	9
Andrew Motuapuaka	9
Tremaine Edmunds	9
Brandon Facyson	6
Divine Deablo	4
Houshun Gaines	3
Ricky Walker	2
Anthony Shegog	2 2 2
Vinny Mihota	2
Deon Newsome	1
Trevon Hill	1
Drake Deluliis	1
Jarrod Hewitt	1
TOTALS	119

444

892

61.0-214

SPECIAL TEAN	/IS TA		S PUNT
Jovonn Quillen	5	3	2
Bryce Watts	4	1	3
Deon Newsome	4	3	1
Sean Huelskamp	4	2	2
Anthony Shegog	4	1	3
Joey Slye	2	2	0
Andrew Motuapuaka	2	0	2
Terrell Edmunds	2	2	0
Divine Deablo	1	0	1
Brandon Facyson	1	0	1
TOTALS	29	14	15

## HOKIES ON COIN FLIPS Virginia Tech is 6-5 in coin tosses this season.

21-126

7-96

39

36

4-37

GAME	FLIP	SCORE
West Virginia	WON	W, 31-24
Delaware	WON	W, 27-0
East Carolina	WON	W, 64-17
Old Dominion	LOST	W, 38-0
Clemson	LOST	L, 17-31
Boston College	WON	W, 23-10
North Carolina	LOST	W, 59-7
Duke	WON	W, 24-3
Miami	LOST	L, 10-28
Georgia Tech	WON	L, 22-28
Pitt	LOST	W, 20-14
Virginia		

HOKIES ON O GAME	PENING OFFENSI 1ST HALF	IVE DRIVES 2ND HALF
West Virginia	Punt	Punt
Delaware	Punt	Punt
East Carolina	TOUCHDOWN	TOUCHDOWN
Old Dominion	Missed FG	TOUCHDOWN
Clemson	Punt	Fumble
Boston College	INTERCEPTION	FIELD GOAL
North Carolina	Missed FG	TOUCHDOWN
Duke	Downs	Downs
Miami	Punt	TOUCHDOWN
Georgia Tech	FIELD GOAL	Punt
Pitt	TOUCHDOWN	Punt
Virginia		

4

1

HOKIES ON OP	ENING DEFENSIV	E SERIES 2ND HALF
West Virginia	Punt	FIELD GOAL
Delaware	Punt	INTERCEPTION
East Carolina	TOUCHDOWN	Punt
Old Dominion	Downs	Punt
Clemson	FIELD GOAL	Punt
Boston College	Punt	Punt
North Carolina	Punt	INTERCEPTION
Duke	Punt	Punt
Miami	Downs	INTERCEPTION
Georgia Tech	Punt	TOUCHDOWN
Pitt	Punt	Punt
Virginia		

#### **BIG PLAYS** (MORE THAN 20 YARDS)

20-1 YDS	YARD TYPE	PLUS PLAYS PLAYER(S)	OPPONENT
*91	PR	Greg Stroman	North Carolina
70	KR	Travon McMillian	Georgia Tech
*70	Pass	Travon McMillian from Josh Jackson	East Carolina
*69	INT	Reggie Floyd	North Carolina
*61	PR	Greg Stroman	Delaware
55	INT	Terrell Edmunds	Delaware
*53	Pass	Sean Savoy from Josh Jackson	Boston College
46	Rush	Josh Jackson	West Virginia
46	Pass	Sean Savoy from Josh Jackson	Boston College
*45	Pass	Cam Phillips from Josh Jackson	East Carolina
44	KR	James Clark	West Virginia
43	PR	Greg Stroman	Clemson
*43	Pass	Steven Peoples from Josh Jackson	Old Dominion
40	Pass	Dalton Keene from Josh Jackson	Duke
39	Pass	Chris Cunningham from Josh Jackson	West Virginia
38	Pass	Sean Savoy from Josh Jackson	Delaware
37	INT	Reggie Floyd	Miami
37	Pass	Chris Cunningham from Josh Jackson	Pitt
36	Pass	Cam Phillips from Josh Jackson	Pitt
35	Rush	Coleman Fox	North Carolina
35	Pass	C.J. Carroll from Josh Jackson	Clemson
34	Rush	AJ Bush	East Carolina
34	Pass	James Clark from Josh Jackson	East Carolina
33	Pass	Dalton Keene from Josh Jackson	North Carolina
32	Pass	Cam Phillips from Josh Jackson	Miami
*32	Pass	Cam Phillips from Josh Jackson	West Virginia
*31	Pass	Cam Phillips from Josh Jackson	East Carolina
31	KR	Travon McMillian	Duke
*30	Pass	Sean Savoy from Josh Jackson	Clemson
30	KR	Henri Murphy	Old Dominion
29	Pass	C.J. Carroll from Josh Jackson	Delaware
29	Pass	Cam Phillips from Josh Jackson	Old Dominion
29	KR	Travon McMillian	Miami
29	Pass	Dalton Keene from Josh Jackson	Boston College
*28	Pass	Cam Phillips from Josh Jackson	Delaware
28	Pass	Cam Phillips from Josh Jackson	West Virginia
28	Pass	Cam Phillips from Josh Jackson	West Virginia
27	Pass	Travon McMillian from Josh Jackson	Duke
27	Pass	Cam Phillips from Josh Jackson	Miami
27	Pass	Travon McMillian from Josh Jackson	Georgia Tech
*26	Pass	Sean Savoy from Josh Jackson	Duke
26	Pass	Eric Kumah from Josh Jackson	Georgia Tech
26	Pass	Chris Cunningham from Josh Jackson	Old Dominion
26	Pass	Henri Murphy from Josh Jackson	Boston College
25	KR	Jovonn Quillen	Pitt
25	KR	Travon McMillian	Miami
25	KR	James Clark	West Virginia
24	KR	James Clark	West Virginia
24	Pass	Deshawn McClease from Josh Jackson	Old Dominion
24	Rush	AJ Bush	East Carolina
*24	INT	Greg Stroman+Greg Stroman	Georgia Tech
24	KR	Henri Murphy	Clemson
23	Rush	Deshawn McClease	Duke
23	Pass	Sean Savoy from Josh Jackson	North Carolina
	. 400	22 23.07 200 2000011	

YDS	TYPE	PLAYER(S)	OPPONENT
23	Pass	Eric Kumah from Josh Jackson	Boston College
*23	Rush	Travon McMillian	Boston College
*23	Pass	Cam Phillips from Josh Jackson	Pitt
23	Pass	Cam Phillips from Josh Jackson	Old Dominion
23	Pass	Cam Phillips from Josh Jackson	Old Dominion
22	KR	Henri Murphy	Clemson
22	Pass	C.J. Carroll from Josh Jackson	Delaware
22	Pass	Cam Phillips from Josh Jackson	Delaware
22	Pass	Cam Phillips from Josh Jackson	West Virginia
22	Pass	Sean Savoy from Josh Jackson	West Virginia
21	Pass	Chris Cunningham from Josh Jackson	Duke
21	Pass	Cam Phillips from Josh Jackson	Clemson
21	KR	Henri Murphy	Clemson
21	Rush	Coleman Fox	Old Dominion
21	Pass	Chris Cunningham from Josh Jackson	Duke
21	KR	James Clark	East Carolina
20	Pass	Henri Murphy from Josh Jackson	Clemson
20	KR	Travon McMillian	Duke
20	PR	Greg Stroman	Miami
20	Pass	Dalton Keene from Josh Jackson	Boston College
20	Pass	Coleman Fox from AJ Bush	North Carolina
* touc	hdown si	cored on play	

#### **VT LONG PLAYS BY THE NUMBERS**

LONG PLAYS BY YARDS	NO.	TD
100+	0	0
90-99	1	1
80-89	0	0
70-79	2	1
60-69	2	2
50-59	2	1
40-49	7	2
30-39	16	3
20-29	45	5

LONG PLAYS BY TYPE	NO.	TD
Rushing	7	1
Passing	46	10
Punt returns	4	2
Kick returns	14	0
Interceptions	4	2
Fumble returns	0	0
Other	0	0
TOTAL	75	15

#### 20-YARD PLUS BY PLAYER

PLAYER	NO.	TD	R	P	KR	PR	IR	FR
Cam Phillips	16	5	0	16	0	0	0	0
Travon McMillian	9	2	1	3	5	0	0	0
Sean Savoy	7	3	0	7	0	0	0	0
Henri Murphy	6	0	0	2	4	0	0	0
Chris Cunningham	5	0	0	5	0	0	0	0
James Clark	5	0	0	1	4	0	0	0
Greg Stroman	5	3	0	0	0	4	1	0
Dalton Keene	4	0	0	4	0	0	0	0
C.J. Carroll	3	0	0	3	0	0	0	0
Coleman Fox	3	0	2	1	0	0	0	0
Reggie Floyd	2	1	0	0	0	0	2	0
AJ Bush	2	0	2	0	0	0	0	0
Deshawn McClease	2	0	1	1	0	0	0	0
Eric Kumah	2	0	0	2	0	0	0	0
Steven Peoples	1	1	0	1	0	0	0	0
Terrell Edmunds	1	0	0	0	0	0	1	0
Jovonn Quillen	1	0	0	0	1	0	0	0
Josh Jackson	1	0	1	0	0	0	0	0
TOTAL	75	15	7	46	14	4	4	0

#### **VIRGINIA TECH'S LONGEST PLAYS OF THE YEAR**

Rushing	46	Josh Jackson vs West Virginia (9/3/2017)
Rushing TD	23	Travon McMillian vs Boston College (10/7/2017)
Passing	70	Travon McMillian from Josh Jackson vs. East Carolina (9/16/2017)
Passing TD	70	Travon McMillian from Josh Jackson vs. East Carolina (9/16/2017)
Punt Return	91	Greg Stroman vs North Carolina (10/21/2017)
Kick Return	70	Travon McMillian vs Georgia Tech (11/11/2017)
INT Return	69	Reggie Floyd vs North Carolina (10/21/2017)
Fumble Return	12	Ricky Walker vs North Carolina (10/21/2017)
Punt	54	Oscar Bradburn vs West Virginia (9/3/2017)
Field Goal	50	Joey Slye vs Miami (11/4/2017)
		Joey Slye vs Delaware (9/9/2017)

#### MONEY PLAYS (PLAYS RESULTING IN A 1ST DOWN OR TD)

RUSHERS	1ST	TD	NO.	ATT
Josh Jackson	20	4	23	80
Travon McMillian	19	2	20	102
Deshawn McClease	16	3	18	77
Coleman Fox	11	1	12	39
Jalen Holston	9	3	12	63
Sean Savoy	9	2	10	23
Steven Peoples	6	2	8	38
AJ Bush	5	0	5	19
James Clark	1	0	1	3
TOTALS	96	17	109	460
1st DOWN TOTALS	24	6	29	225
2nd DOWN TOTALS	41	8	47	164
3rd DOWN TOTALS	26	2	28	63
4th DOWN TOTALS	5	1	5	8

RECEIVERS	1ST	TD	NO.	ATT
Cam Phillips	43	7	43	68
Sean Savoy	17	4	18	39
Eric Kumah	16	1	17	22
Travon McMillian	5	3	7	11
Dalton Keene	7	0	7	10
Chris Cunningham	6	0	6	8
Henri Murphy	6	0	6	9
C.J. Carroll	5	1	6	10
James Clark	4	0	4	7
Steven Peoples	4	2	4	4
Deshawn McClease	3	0	3	8
Samuel Denmark	2	1	2	2
Phil Patterson	2	0	2	2 2 5
Coleman Fox	2	0	2	5
Hezekiah Grimsley	1	0	1	2
TOTALS	123	19	128	208
1st DOWN TOTALS	44	6	44	74
2nd DOWN TOTALS	37	7	40	71
3rd DOWN TOTALS	39	5	41	57
4th DOWN TOTALS	3	1	3	6

## **DRIVE START AVERAGES**

	но	KIES	OPPONENTS		
OBTAINED	#	AVG	#	AVG	
Kickoff	37	27.4	69	25.3	
Punt	82	33.3	57	21.4	
Field goal	6	23.7	7	36.0	
Fumble	5	78.6	4	46.5	
Interception	13	60.1	7	52.9	
Downs	9	26.6	11	29.0	
All drives	152	34.8	155	26.4	

## **SUPERLATIVES**

MOST BY A HO Rushes	17	Travon McMillian at Boston College (Oct 07, 2017)
Yards Rushing	101	Josh Jackson vs West Virginia (Sep 03, 2017)
TD Rushes	1	Travon McMillian vs West Virginia (Sep 03, 2017)
		Deshawn McClease vs West Virginia (Sep 03, 2017)
		Josh Jackson vs West Virginia (Sep 03, 2017)
		Jalen Holston at East Carolina (Sep 16, 2017)
		Coleman Fox at East Carolina (Sep 16, 2017)
		Steven Peoples at East Carolina (Sep 16, 2017)
		Deshawn McClease vs Old Dominion (Sep 23, 2017)
-		Steven Peoples vs Old Dominion (Sep 23, 2017)
		Sean Savoy vs Clemson (Sep 30, 2017)
		Travon McMillian at Boston College (Oct 07, 2017)
		Jalen Holston vs North Carolina (Oct 21, 2017)
		Josh Jackson vs Duke (Oct 28, 2017)
		Deshawn McClease vs Duke (Oct 28, 2017)
		Josh Jackson at Miami (Nov 04, 2017)
		Sean Savoy at Georgia Tech (Nov 11, 2017)
		Jalen Holston at Georgia Tech (Nov 11, 2017)
		Josh Jackson vs Pitt (Nov 18, 2017)
Long Rush	46	Josh Jackson vs West Virginia (Sep 03, 2017)
Pass attempts	44	Josh Jackson vs Clemson (Sep 30, 2017)
Pass completions	29	Josh Jackson vs Clemson (Sep 30, 2017)
Yards Passing	372	Josh Jackson at East Carolina (Sep 16, 2017)
TD Passes	5	Josh Jackson at East Carolina (Sep 16, 2017)
Long Pass	70	Josh Jackson at East Carolina (Sep 16, 2017)
Receptions	14	Cam Phillips at East Carolina (Sep 16, 2017)
Yards Receiving	189	Cam Phillips at East Carolina (Sep 16, 2017)
TD Receptions	3	Cam Phillips at East Carolina (Sep 16, 2017)  Cam Phillips at East Carolina (Sep 16, 2017)
Long Reception	70	Travon McMillian at East Carolina (Sep 16, 2017)
Field Goals	3	Joey Slye at East Carolina (Sep 16, 2017)
l leiu Goals		Joey Slye at Boston College (Oct 07, 2017)
Long Field Goal	50	Joey Slye vs Delaware (Sep 09, 2017)
Long Field Goal	30	Joey Slye at Miami (Nov 04, 2017)
Punts	8	Oscar Bradburn vs West Virginia (Sep 03, 2017)
Punting Avg	46.5	Oscar Bradburn vs West Virginia (Sep 03, 2017)  Oscar Bradburn vs West Virginia (Sep 03, 2017)
Long Punt	54	Oscar Bradburn vs West Virginia (Sep 03, 2017)  Oscar Bradburn vs West Virginia (Sep 03, 2017)
Punts inside 20	4	Oscar Bradburn vs West Virginia (Oct 21, 2017)  Oscar Bradburn vs North Carolina (Oct 21, 2017)
Turits iriside 20	- 4	Oscar Bradburn vs North Garolina (Oct 21, 2017)
Long Punt Return	91	Greg Stroman vs North Carolina (Oct 21, 2017)
Long Kickoff Return	70	Travon McMillian at Georgia Tech (Nov 11, 2017)
Tackles	14	Tremaine Edmunds vs Delaware (Sep 09, 2017)
Sacks	1.5	Tremaine Edmunds vs Delaware (Sep 09, 2017)  Tremaine Edmunds vs Delaware (Sep 09, 2017)
Jacks	1.0	Ricky Walker vs North Carolina (Oct 21, 2017)
Tackles For Loss	4.0	Tremaine Edmunds vs Delaware (Sep 09, 2017)
Interceptions	1	Trevon Hill vs West Virginia (Sep 03, 2017)
interceptions		Terrell Edmunds vs Delaware (Sep 09, 2017)
		Greg Stroman at East Carolina (Sep 16, 2017)
		Divine Deablo vs Old Dominion (Sep 23, 2017)
		Andrew Motuapuaka vs North Carolina (Oct 21, 2017)
		Reggie Floyd vs North Carolina (Oct 21, 2017)
		Terrell Edmunds vs Duke (Oct 28, 2017)
		Adonis Alexander at Miami (Nov 04, 2017)
		Reggie Floyd at Miami (Nov 04, 2017)
		Greg Stroman at Miami (Nov 04, 2017)
		Greg Stroman at Georgia Tech (Nov 11, 2017)
		Reggie Floyd vs Pitt (Nov 18, 2017)
		Greg Stroman vs Pitt (Nov 18, 2017)

#### **VIRGINIA TECH GAME HIGHS**

VIRGINIA IECE	1 GAN	IE HIGHS
Rushes	62	at East Carolina (Sep 16, 2017)
Yards Rushing	287	at East Carolina (Sep 16, 2017)
Yards Per Rush	5.2	vs West Virginia (Sep 03, 2017)
TD Rushes	3	vs West Virginia (Sep 03, 2017)
		at East Carolina (Sep 16, 2017)
Pass attempts	45	vs Clemson (Sep 30, 2017)
Pass completions	30	vs Clemson (Sep 30, 2017)
Yards Passing	388	at East Carolina (Sep 16, 2017)
Yards Per Pass	11.8	at East Carolina (Sep 16, 2017)
TD Passes	5	at East Carolina (Sep 16, 2017)
Total Plays	95	at East Carolina (Sep 16, 2017)
Total Offense	675	at East Carolina (Sep 16, 2017)
Yards Per Play	7.1	at East Carolina (Sep 16, 2017)
Points	64	at East Carolina (Sep 16, 2017)
Sacks By	6	vs North Carolina (Oct 21, 2017)
First Downs	34	at East Carolina (Sep 16, 2017)
Penalties	9	at Boston College (Oct 07, 2017)
Penalty Yards	69	at East Carolina (Sep 16, 2017)
Turnovers	4	at Miami (Nov 04, 2017)
Interceptions By	3	at Miami (Nov 04, 2017)
Punts	8	vs West Virginia (Sep 03, 2017)
Punting Avg	46.5	vs West Virginia (Sep 03, 2017)
Long Punt	54	vs West Virginia (Sep 03, 2017)

MOST	RY	ΔΝ	OPPO	NENT.	

Rushes	22	Marshall, T., at Georgia Tech (Nov 11, 2017)
		Benson, K., at Georgia Tech (Nov 11, 2017)
Yards Rushing	106	Crawford, J, vs West Virginia (Sep 03, 2017)
TD Rushes	2	Marshall, T., at Georgia Tech (Nov 11, 2017)
Long Rush	69	Cottrell, N., at Georgia Tech (Nov 11, 2017)
Pass attempts	53	Grier, Will, vs West Virginia (Sep 03, 2017)
Pass completions	31	Grier, Will, vs West Virginia (Sep 03, 2017)
Yards Passing	371	Grier, Will, vs West Virginia (Sep 03, 2017)
TD Passes	3	Grier, Will, vs West Virginia (Sep 03, 2017)
Long Pass	80	Marshall, T., at Georgia Tech (Nov 11, 2017)
Receptions	13	Jennings Jr., G, vs West Virginia (Sep 03, 2017)
Yards Receiving	189	Jennings Jr., G, vs West Virginia (Sep 03, 2017)
TD Receptions	2	Sills V, David, vs West Virginia (Sep 03, 2017)
Long Reception	80	Jeune, R., at Georgia Tech (Nov 11, 2017)
Field Goals	1	Molina, Mike, vs West Virginia (Sep 03, 2017)
		VERITY, Jake, at East Carolina (Sep 16, 2017)
		AL. SPENCE, vs Clemson (Sep 30, 2017)
		Lichtenberg,C, at Boston College (Oct 07, 2017)
		Parker, A, vs Duke (Oct 28, 2017)
Long Field Goal	35	VERITY, Jake, at East Carolina (Sep 16, 2017)
Punts	10	Nick Pritchard, vs Delaware (Sep 09, 2017)
		CATE, Bailey, vs Old Dominion (Sep 23, 2017)
		Sheldon, T, vs North Carolina (Oct 21, 2017)
Punting Avg	49.8	Winslow, R., vs Pitt (Nov 18, 2017)
Long Punt	58	Sheldon, T, vs North Carolina (Oct 21, 2017)
Punts inside 20	3	CATE, Bailey, vs Old Dominion (Sep 23, 2017)
Long Punt Return	21	Stewart, B., at Georgia Tech (Nov 11, 2017)
Long Kickoff Return	33	Wilson, S, vs Duke (Oct 28, 2017)
Tackles	14	Allen,Z, at Boston College (Oct 07, 2017)
Sacks	3.0	Landry,H, at Boston College (Oct 07, 2017)
Tackles For Loss	3.0	Allen,Z, at Boston College (Oct 07, 2017)
		Landry,H, at Boston College (Oct 07, 2017)
Interceptions	1	CARTER, Sean, vs Old Dominion (Sep 23, 2017)
		O'DANIEL, vs Clemson (Sep 30, 2017)
		A. BRYANT, vs Clemson (Sep 30, 2017)
		Yiadom,I, at Boston College (Oct 07, 2017)
		Johnson, J, at Miami (Nov 04, 2017)
		Redwine, S, at Miami (Nov 04, 2017)
		Maddox, A., vs Pitt (Nov 18, 2017)
		<u> </u>

#### **OPPONENT GAME HIGHS**

Rushes	57	at Georgia Tech (Nov 11, 2017)
Yards Rushing	261	at Georgia Tech (Nov 11, 2017)
Yards Per Rush	6.3	vs West Virginia (Sep 03, 2017)
TD Rushes	2	vs Clemson (Sep 30, 2017)
		at Miami (Nov 04, 2017)
		at Georgia Tech (Nov 11, 2017)
Pass attempts	54	vs West Virginia (Sep 03, 2017)
Pass completions	31	vs West Virginia (Sep 03, 2017)
Yards Passing	371	vs West Virginia (Sep 03, 2017)
Yards Per Pass	17.5	at Georgia Tech (Nov 11, 2017)
TD Passes	3	vs West Virginia (Sep 03, 2017)
Total Plays	89	vs West Virginia (Sep 03, 2017)
Total Offense	592	vs West Virginia (Sep 03, 2017)
Yards Per Play	7.4	at Miami (Nov 04, 2017)
Points	31	vs Clemson (Sep 30, 2017)
Sacks By	5	at Boston College (Oct 07, 2017)
First Downs	29	vs West Virginia (Sep 03, 2017)
Penalties	14	vs North Carolina (Oct 21, 2017)
Penalty Yards	100	vs North Carolina (Oct 21, 2017)
Turnovers	3	at East Carolina (Sep 16, 2017)
		vs North Carolina (Oct 21, 2017)
		at Miami (Nov 04, 2017)
Interceptions By	2	vs Clemson (Sep 30, 2017)
		at Miami (Nov 04, 2017)
Punts	11	vs North Carolina (Oct 21, 2017)
Punting Avg	46.2	vs Pitt (Nov 18, 2017)
Long Punt	58	vs North Carolina (Oct 21, 2017)
Punts inside 20	3	vs Old Dominion (Sep 23, 2017)
Long Punt Return	21	at Georgia Tech (Nov 11, 2017)

## **VIRGINIA TECH MISCELLANEOUS STATS**

	WN CONVERSIO		OVERALL	1CT OTD	OND OTD	ann orn	ATU OTD
DATE	OPPONENT	SCORE	OVERALL	1ST QTR	2ND QTR	3RD QTR	4TH QTR
Sept. 3	vs West Virginia	W 31-24	3-15 20.0%	0-4 0.0%	2-5 40.0%	1-3 33.3%	0-3 0.0%
Sept. 9	Delaware	W 27-0	3-11 27.3%	1-3 33.3%	0-3 0.0%	0-2 0.0%	2-3 66.7%
Sept. 16	at East Carolina	W 64-17	9-15 60.0%	4-5 80.0%	1-4 25.0%	2-2 100.0%	2-4 50.0%
Sept. 23	Old Dominion	W 38-0	11-18 61.1%	3-6 50.0%	2-3 66.7%	4-5 80.0%	2-4 50.0%
Sept. 30	Clemson	L 17-31	4-15 26.7%	1-5 20.0%	1-3 33.3%	0-3 0.0%	2-4 50.0%
Oct. 7	at Boston College	W 23-10	8-20 40.0%	0-2 0.0%	6-8 75.0%	2-5 40.0%	0-5 0.0%
Oct. 21	North Carolina	W 59-7	8-17 47.1%	2-5 40.0%	3-4 75.0%	1-3 33.3%	2-5 40.0%
Oct. 28	Duke	W 24-3	6-16 37.5%	1-3 33.3%	0-4 0.0%	2-5 40.0%	3-4 75.0%
Nov. 4	at Miami	L 10-28	3-14 21.4%	1-3 33.3%	0-3 0.0%	2-5 40.0%	0-3 0.0%
Nov. 11	at Georgia Tech	L 22-28	4-15 26.7%	1-3 33.3%	0-3 0.0%	3-5 60.0%	0-4 0.0%
Nov. 18	Pitt	W 20-14	10-19 52.6%	4-6 66.7%	3-6 50.0%	1-3 33.3%	2-4 50.0%
Nov. 24	at Virginia						
	Virginia Tech		69-175 39.4%	18-45 40.0%	18-46 39.1%	18-41 43.9%	15-43 34.9%
	Opponents		40-160 25.0%	16-46 34.8%	8-41 19.5%	11-39 28.2%	5-34 14.7%

4TH-DO	WN CONVERSIO	NS					
DATE	OPPONENT	SCORE	OVERALL	1ST QTR	2ND QTR	3RD QTR	4TH QTR
Sept. 3	vs West Virginia	W 31-24	1-1 100.0%	1-1 100.0%	0-0 0.0%	0-0 0.0%	0-0 0.0%
Sept. 9	Delaware	W 27-0	0-0 0.0%	0-0 0.0%	0-0 0.0%	0-0 0.0%	0-0 0.0%
Sept. 16	at East Carolina	W 64-17	1-1 100.0%	0-0 0.0%	0-0 0.0%	0-0 0.0%	1-1 100.0%
Sept. 23	Old Dominion	W 38-0	0-0 0.0%	0-0 0.0%	0-0 0.0%	0-0 0.0%	0-0 0.0%
Sept. 30	Clemson	L 17-31	3-5 60.0%	0-0 0.0%	0-0 0.0%	1-3 33.3%	2-2 100.0%
Oct. 7	at Boston College	W 23-10	0-1 0.0%	0-0 0.0%	0-0 0.0%	0-0 0.0%	0-1 0.0%
Oct. 21	North Carolina	W 59-7	0-1 0.0%	0-0 0.0%	0-0 0.0%	0-0 0.0%	0-1 0.0%
Oct. 28	Duke	W 24-3	1-4 25.0%	0-1 0.0%	0-1 0.0%	1-2 50.0%	0-0 0.0%
Nov. 4	at Miami	L 10-28	0-2 0.0%	0-0 0.0%	0-0 0.0%	0-2 0.0%	0-0 0.0%
Nov. 11	at Georgia Tech	L 22-28	2-4 50.0%	0-0 0.0%	0-1 0.0%	0-0 0.0%	2-3 66.7%
Nov. 18	Pitt	W 20-14	0-1 0.0%	0-0 0.0%	0-0 0.0%	0-1 0.0%	0-0 0.0%
Nov. 24	at Virginia						
	Virginia Tech		8-20 40.0%	1-2 50.0%	0-2 0.0%	2-8 25.0%	5-8 62.5%
	Opponents		9-19 47.4%	0-3 0.0%	3-5 60.0%	2-2 100.0%	4-9 44.4%

TIME O	F POSSESSION OPPONENT	SCORE	OVERALL	1ST QTR	2ND QTR	3RD QTR	4TH QTR
Sept. 3	vs West Virginia	W 31-24	31:00	7:24	6:32	7:22	9:42
Sept. 9	Delaware	W 27-0	23:13	2:33	7:13	4:39	8:48
Sept. 16	at East Carolina	W 64-17	39:13	8:18	11:57	9:56	9:02
Sept. 23	Old Dominion	W 38-0	38:15	9:03	7:02	10:00	12:10
Sept. 30	Clemson	L 17-31	29:16	8:28	7:20	5:52	7:36
Oct. 7	at Boston College	W 23-10	34:03	6:00	9:21	10:47	7:55
Oct. 21	North Carolina	W 59-7	29:45	6:38	6:34	5:17	11:16
Oct. 28	Duke	W 24-3	33:29	9:02	5:16	10:03	9:08
Nov. 4	at Miami	L 10-28	32:57	8:46	7:51	8:58	7:22
Nov. 11	at Georgia Tech	L 22-28	26:14	6:28	4:21	7:40	7:45
Nov. 18	Pitt	W 20-14	31:53	9:17	7:00	6:42	8:54
Nov. 24	at Virginia						
	Virginia Tech	Total	349:18	81:57	80:27	87:16	99:38
		Avg.	31:45	7:27	7:18	7:56	9:03
	Opponents	Total	310:35	83:03	84:33	77:44	65:15
		Avg.	28:14	7:33	7:41	7:04	5:55

	ZONE STAT															
VIRGINI	IA TECH INSIDE (	OPP	ONENT R	RED-ZONE TIMES	TIMES	TOTAL		RUSH	PASS	FGS		1	FAILED TO	SCORE INS	IDE RZ	
DATE	OPPONENT	_sc	ORE	IN RZ	SCORED	PTS	TDS	TDS	TDS	MADE	FGA	DOWNS	INT	FUMB	HALF	GAME
Sept. 3	vs West Virginia	W	31-24	6	4	24	3	3	0	1	2	0	0	0	0	0
Sept. 9	Delaware	W	27-0	2	2	10	1	0	1	1	0	0	0	0	0	0
Sept. 16	at East Carolina	W	64-17	8	8	44	5	3	2	3	0	0	0	0	0	0
Sept. 23	Old Dominion	W	38-0	6	5	31	4	2	2	1	1	0	0	0	0	0
Sept. 30	Clemson	L	17-31	2	1	7	1	1	0	0	0	1	0	0	0	0
Oct. 7	at Boston College	W	23-10	4	3	9	0	0	0	3	0	1	0	0	0	0
Oct. 21	North Carolina	W	59-7	6	6	38	5	1	4	1	0	0	0	0	0	0
Oct. 28	Duke	W	24-3	3	3	17	2	2	0	1	0	0	0	0	0	0
Nov. 4	at Miami	L	10-28	4	2	10	1	1	0	1	0	0	1	1	0	0
Nov. 11	at Georgia Tech	L	22-28	3	2	13	2	2	0	0	0	1	0	0	0	0
Nov. 18	Pitt	W	20-14	3	3	13	1	1	0	2	0	0	0	0	0	0
Nov. 24	at Virginia															
	Totals 39 of 47 (83	3.0%)		47	39	216	25	16	9	14	3	3	1	1	0	0

OPPON	ENT INSIDE VIRG	AINIA	TECH R	ED-ZONE TIMES	TIMES	TOTAL		RUSH	PASS	FGS			FAILED TO	SCORE INS	SIDE RZ	
DATE	OPPONENT	SC	ORE	IN RZ	SCORED	PTS	TDS	TDS	TDS	MADE	FGA	DOWNS	INT	FUMB	HALF	GAME
Sept. 3	vs West Virginia	W	31-24	4	3	17	2	0	2	1	0	0	0	0	1	0
Sept. 9	Delaware	W	27-0	2	0	0	0	0	0	0	1	0	1	0	0	0
Sept. 16	at East Carolina	W	64-17	2	2	10	1	0	1	1	0	0	0	0	0	0
Sept. 23	Old Dominion	W	38-0	0	0	0	0	0	0	0	0	0	0	0	0	0
Sept. 30	Clemson	L	17-31	3	3	17	2	2	0	1	0	0	0	0	0	0
Oct. 7	at Boston College	W	23-10	1	1	3	0	0	0	1	0	0	0	0	0	0
Oct. 21	North Carolina	W	59-7	0	0	0	0	0	0	0	0	0	0	0	0	0
Oct. 28	Duke	W	24-3	2	1	3	0	0	0	1	0	1	0	0	0	0
Nov. 4	at Miami	L	10-28	3	2	14	2	1	1	0	0	1	0	0	0	0
Nov. 11	at Georgia Tech	L	22-28	3	2	14	2	2	0	0	1	0	0	0	0	0
Nov. 18	Pitt	W	20-14	4	2	14	2	0	2	0	1	1	0	0	0	0
Nov. 24	at Virginia															
	Totals 16 of 24 (66	.7%)		24	16	92	11	5	6	5	3	3	1	0	1	0

#### **SCORING DRIVES**

VIF	RGINIA TECH OPPONENT	SCORING SCORING PLAY	PLAYS-YDSTOP
1	West Virginia	FG Slye, Joey 25	12-58-4:46
2	West Virginia	Jackson, J 5 Rush (Slye, Joey)	8-47-2:55
3	West Virginia	McClease, D 12 Rush (Slye, Joey)	4-71-1:28
3	West Virginia	Phillips, C 32 Pass From Jackson, J (Slye, Joey)	1-32-0:08
4	West Virginia	McMillian, T 3 Rush (Slye, Joey)	6-82-2:23
1	Delaware	Stroman, G 61 Punt Return (Slye, Joey)	-
2	Delaware	FG Slye, Joey 50	8-40-3:25
2	Delaware	McMillian, T 4 Pass From Jackson, J (Slye, Joey)	6-80-1:39
4	Delaware	Phillips, C 28 Pass From Jackson, J (Slye, Joey)	6-66-2:32
4	Delaware	FG Slye, Joey 24	4-3-1:19
1	East Carolina	Peoples, S 1 Rush (Slye, Joey)	12-84-4:09
2	East Carolina	Phillips, C 10 Pass From Jackson, J (Slye, Joey)	13-79-4:23
2	East Carolina	FG Slye, Joey 25	11-56-3:25
2	East Carolina	FG Slye, Joey 34	13-62-5:40
	East Carolina	FG Slye, Joey 37	4-8-1:03
3	East Carolina	Phillips, C 31 Pass From Jackson, J (pass failed)	6-75-2:07
3	East Carolina	McMillian, T 70 Pass From Jackson, J (Slye, Joey)	1-70-0:10
3	East Carolina	Phillips, C 45 Pass From Jackson, J (Slye, Joey)	6-70-2:13
3	East Carolina	Savoy, S 9 Pass From Jackson, J (Slye, Joey)	4-32-1:37
3	East Carolina	Holston, J 1 Rush (Slye, Joey)	7-62-3:49
4	East Carolina	Fox, C 5 Rush (Johnson, B)	2-34-0:51
1	Old Dominion	FG Slye, Joey 31	7-35-2:29
	Old Dominion	Peoples, S 17 Pass From Jackson, J (Slye, Joey)	2-41-0:36
2	Old Dominion	Peoples, S 1 Rush (Slye, Joey)	11-79-3:04
3	Old Dominion	Peoples, S 43 Pass From Jackson, J (Slye, Joey)	3-70-1:06
3	Old Dominion	Carroll, C.J. 5 Pass From Jackson, J (Slye, Joey)	11-59-4:36
4	Old Dominion	McClease, D 5 Rush (Slye, Joey)	9-64-4:03
2	Clemson	FG Slye, Joey 43	10-52-4:37
4	Clemson	Savoy, S 2 Rush (Slye, Joey)	1-2-0:04
4	Clemson	Savoy, S 30 Pass From Jackson, J (Slye, Joey)	11-72-3:42
1	Boston College	Savoy, S 53 Pass From Jackson, J (Slye, Joey)	4-77-1:22
2	Boston College	FG Slye, Joey 34	11-50-4:12
2	Boston College	McMillian, T 23 Rush (Slye, Joey)	11-68-3:55
3	Boston College	FG Slye, Joey 29	8-64-4:16
4	Boston College	FG Slye, Joey 26	6-26-2:46
1	North Carolina	Walker, R 12 Fumble Return (Slye, Joey)	-
1	North Carolina	Stroman, G 91 Punt Return (Slye, Joey)	
2	North Carolina	McMillian, T 4 Pass From Jackson, J (Slye, Joey)	12-55-4:54
2	North Carolina	Floyd, R 69 Interception Return (Slye, Joey)	
2	North Carolina	Kumah, E 8 Pass From Jackson, J (Slye, Joey)	6-70-1:15
3	North Carolina	Phillips, C 8 Pass From Jackson, J (Slye, Joey)	3-15-0:56
3	North Carolina	FG Slye, Joey 37	4-1-1:09
3	North Carolina	Denmark, S 16 Pass From Bush, AJ (Slye, Joey)	4-70-1:23
4	North Carolina	Holston, J 1 Rush (Johnson, B)	14-75-7:04
1	Duke	McClease, D 4 Rush (Slye, Joey)	9-71-3:58
2	Duke	FG Slye, Joey 34	4-2-0:36
2	Duke	Savoy, S 26 Pass From Jackson, J (Slye, Joey)	3-42-0:15
3	Duke	Jackson, J 6 Rush (Slye, Joey)	8-43-4:23
2	Miami	FG Slye, Joey 50	10-41-5:06
3	Miami	Jackson, J 1 Rush (Slye, Joey)	5-17-2:16
1	Georgia Tech	FG Slye, Joey 41	8-38-3:20
2	Georgia Tech	Savoy, S 14 Rush (pass failed)	1-29-0:17
3	Georgia Tech	Holston, J 8 Rush (Slye, Joey)	12-74-5:02
4	Georgia Tech	Stroman, G 24 Interception Return (pass failed)	12-74-0:02
1	Pitt	Jackson, J 4 Rush (Johnson, B)	10.75.000
2	Pitt	FG Johnson, B 30	10-75-3:38 12-61-5:27
4	Pitt	FG Johnson, B 27	10-65-4:39
4	Pitt	Phillips, C 23 Pass From Jackson, J (Johnson, B)	5-40-1:43
Tot		Timps, C 25 Fass From Jackson, J (Johnson, D)	379-2754-148:11
	rage Scoring Drive		7.2 plays-52.0 yds.
AVC	age acoing bille		1.4 plays-32.0 yds.

58 Total Scores (17 Run, 19 Pass, 17 FG, 2 S.T., 0 Safety, 3 Defense)

10 First Quarter Scores (3 Run, 1 Pass, 3 FG, 3 S.T., 0 Safety, 1 Defense)

20 Second Quarter Scores (4 Run, 6 Pass, 9 FG, 1 S.T., 0 Safety, 1 Defense)

16 Third Quarter Scores (5 Run, 9 Pass, 2 FG, 0 S.T., 0 Safety, 0 Defense)

12 Fourth Quarter Scores (5 Run, 3 Pass, 3 FG, 1 S.T., 0 Safety, 1 Defense)

0 Overtime Scores (0 Run, 0 Pass, 0 FG, 0 S.T., 0 Safety, 0 Defense)

Most plays in a scoring drive:	14 plays - vs. North Carolina (14-75-7:04 TD)
Longest scoring drive:	84 yards - vs. East Carolina (12-84-4:09 TD)
Longest TOP scoring drive:	7:04 - vs. North Carolina (14-75-7:04 TD)
Average TOP on offensive scoring drives:	2:47

OP	PONENT SCO	RING SCORING PLAY	PLAYS-YDSTOP
2	West Virginia	Sills V, David 11 Pass From Grier, Will (Molina, Mike)	10-86-4:34
3	West Virginia	FG Molina, Mike 34	7-58-2:33
3	West Virginia	Sills V, David 10 Pass From Grier, Will (Molina, Mike)	8-79-2:49
4	West Virginia	Jennings Jr., G 60 Pass From Grier, Will (Molina, Mike)	2-73-0:29
1	East Carolina	GRAYSON, Davon 9 Pass From MINSHEW, Grdnr (VERITY, Jake)	7-75-2:07
1	East Carolina	BROWN, Trevon 76 Pass From MINSHEW, Grdnr (VERITY, Jake)	2-75-0:49
1	East Carolina	FG VERITY, Jake 35	10-63-3:46
1	Clemson	FG AL. SPENCE 23	10-47-3:34
1	Clemson	FEASTER 60 Pass From K. BRYANT (AL. SPENCE)	3-66-1:20
2	Clemson	FULLER 1 Rush (AL. SPENCE)	6-75-1:51
3	Clemson	FEASTER 1 Rush (AL. SPENCE)	10-51-5:43
4	Clemson	O'DANIEL 22 Interception Return (AL. SPENCE)	-
1	Boston College	FG Lichtenberg,C 32	9-60-3:02
4	Boston College	Brown,A 25 Pass From Smith,J (Lichtenberg,C)	3-75-1:02
4	North Carolina	Ratliff, A 43 Pass From Surratt, C (Jones, F)	8-70-3:56
2	Duke	FG Parker, A 31	12-80-5:42
2	Miami	Berrios, B 8 Pass From Rosier, M (Badgley, M)	9-87-4:42
2	Miami	Homer, T 64 Rush (Badgley, M)	2-69-1:05
3	Miami	Herndon, C 43 Pass From Rosier, M (Badgley, M)	2-61-0:59
4	Miami	Rosier, M 13 Rush (Badgley, M)	3-56-1:04
1	Georgia Tech	Marshall, T. 3 Rush (King, B.)	8-80-4:48
2	Georgia Tech	Marshall, T. 1 Rush (King, B.)	11-79-6:00
3	Georgia Tech	Stewart, B. 60 Pass From Marshall, T. (King, B.)	3-52-1:23
4	Georgia Tech	Jeune, R. 80 Pass From Marshall, T. (King, B.)	2-83-0:52
1	Pitt	Araujo-Lopes, R 13 Pass From DiNucci, B. (Kessman, A.)	9-68-3:54
4	Pitt	Bossory, N. 15 Pass From Winslow, R. (Kessman, A.)	7-73-3:14
Tota	als		163-1741-71:18
Aver	age Scoring Drive	6	5 plays-69.6 vds.

26 Total Scores (6 Run, 14 Pass, 5 FG, 0 S.T., 0 Safety, 1 Defense) 8 First Quarter Scores (1 Run, 4 Pass, 3 FG, 0 S.T., 0 Safety, 0 Defense)

6 Second Quarter Scores (3 Run, 2 Pass, 1 FG, 0 S.T., 0 Safety, 0 Defense)

5 Third Quarter Scores (1 Run, 3 Pass, 1 FG, 0 S.T., 0 Safety, 0 Defense)

7 Fourth Quarter Scores (1 Run, 5 Pass, 0 FG, 1 S.T., 0 Safety, 1 Defense)

0 Overtime Scores (0 Run, 0 Pass, 0 FG, 0 S.T., 0 Safety, 0 Defense)

Most plays in a scoring drive:	12 plays - vs. Duke (12-80-5:42 FG)
Longest scoring drive:	87 yards - vs. Miami (9-87-4:42 TD)
Longest TOP scoring drive:	6:00 - vs. Georgia Tech (11-79-6:00 TD)
Average TOP on offensive scoring drives:	2:51

<b>OFFENSI</b>	VE GAI	ME-B	Y-GA	ME									
PASSING #17 JACKSON, J	AT	т с	ОМР	INT	РСТ	YAI	RDS	TD	LONG	SA	СК	YDS	EFFIC
West Virginia	20	6	15	0	57.7		235	1	39		1	2	146.3
Delaware	28		16	0	57.1		222	2	38		1	5	147.3
East Carolina	3		24	0	77.4		372	5	70		1	11	231.4
Old Dominion	30		20	11	66.7		298	3	43		1	3	176.4
Clemson	44		29	2	65.9		251	11	35		1	6	112.2
Boston College	33		22	1	66.7		322	1	53		5	35	152.6
North Carolina	2'		10	0	50.0		200	<u>3</u>	33 40		1	<u>3</u> 5	154.9
Duke Miami	3:		20	2	48.1 62.5		197	0	32		4	25	122.6 101.7
Georgia Tech	20		14	0	53.8		153	0	27		2	16	103.3
Pitt	3'		17	1	45.9		218	1	37		2	7	99.0
TOTALS	334		200	7	59.9	2	2600	18	70		20	118	138.9
#6Q BUSH, AJ	AT	г с	ОМР	INT	РСТ	YAI	RDS	TD	LONG	SA	СК	YDS	EFFIC
East Carolina	:	2	1	0	50.0		16	0	16		0	0	117.2
Old Dominion	:	2	1	0	50.0		13	0	13		0	0	104.6
North Carolina		7	5	0	71.4		70	1	20		0	0	202.6
TOTALS	1	1	7	0	63.6		99	11	20		0	0	169.2
#91 BRADBURN, O	AT	г с	ОМР	INT	PCT	YA	RDS	TD	LONG	SA	СК	YDS	EFFIC
Clemson		<u> </u>	1	0	100.0		1	0	1		0	0	108.4
TOTALS	•	1	1	0	100.0		1	0	1		0	0	108.4
#TM TEAM	AT	г с	ОМР	INT	PCT	YA	RDS	TD	LONG	SA	СК	YDS	EFFIC
Delaware	·		0	0	0.0		0	0	0		0	0	0.0
Duke			0	0	0.0		0	0	0		0	0	0.0
TOTALS		2	0	0	0.0		0	0	0		0	0	0.0
#5 PHILLIPS, C	AT		OMP	INT	PCT	YA	RDS	TD	LONG	SA	-	YDS	EFFIC
West Virginia TOTALS		<u>1</u> 1	0	0	0.0		0	0 <b>0</b>	0		0	0 <b>0</b>	0.0
IUIALS		<u> </u>	U		0.0		U	- 0			<u> </u>	U	0.0
RUSHING PLAYER	NO-YDS/TD	WVU	DEL	ECU	ODU	CU	ВС	UNC	DUKE	MIAMI	GT	PITT	UVA
McMillian, T RB	102-434/2	9-34/1	5-15/0	11-72/0	7-41/0	6-29/0	17-88/1	11-45/0	10-29/0	15-52/0	10-29/0	1-0/0	UVA
McClease, D RB	77-335/3	8-51/1	3-7/0	11-55/0	9-35/1	3-9/0	4-2/0	DNP	15-75/1	9-29/0	1-2/0	14-70/0	
Jackson, J QB		11-101/1	8-19/0	35/0	10-29/0	9-13/0	143/0	5-19/0	7-20/1	15-12/1	81/0	10-32/1	
Fox, C RB	39-223/1	DNP	DNP	8-34/1	11-66/0	5-39/0	5-14/0	7-58/0	2-11/0	DNP	-	1-1/0	
Holston, J RB	63-197/3	-	8-32/0	10-39/1	DNP	-	5-9/0	11-15/1	7-18/0	-	10-32/1	12-52/0	
Peoples, S RB	38-140/2	13-39/0	2-6/0	8-26/1	13-62/1	DNP	DNP	DNP	2-7/0	DNP	DNP	DNP	
Bush, AJ QB	19-129/0	DNP	DNP	5-66/0	4-31/0	DNP	DNP	4-19/0	DNP	DNP	4-11/0	2-2/0	
Savoy, S WR	23-115/2	3-6/0	-	1-1/0	1-11/0	2-8/1	31/0	3-19/0	3-30/0	4-9/0	3-32/1	-	
Pimpleton, K WR	1-4/0	DNP	-	-	-	DNP	-	1-4/0	DNP	DNP	DNP	DNP	
Murphy, H WR	1-3/0	DNP	DNP	-	-			1-3/0	DNP	DNP	DNP	DNP	
Clark, J WR	3-2/0	1-3/0	-	21/0	DNP	DNP	DNP	-	-	-	-	-	
Grimsley, H WR	1-1/0	DNP	1.0/0	1 E/O	-	0.0/0	-	1-1/0	-	- DND	- DND	- DND	
Carroll, C.J. WR TEAM	51/0 914/0	-	1-2/0 1-0/0	1-5/0 25/0	24/0	38/0	DNP -	DNP 22/0	DNP 23/0	DNP -	DNP -	DNP -	
TEAM	914/0		1-0/0	25/0	24/0			22/0	23/0				
RECEIVING PLAYER	NO-YDS/TD	WVU	DEL	ECU	ODU	CU	ВС	UNC	DUKE	MIAMI	GT	PITT	UVA
Phillips, C WR	68-918/7	7-138/1	6-90/1	14-189/3	7-106/0	7-74/0	1-11/0	5-49/1	4-35/0	7-101/0	2-8/0	8-117/1	
Savoy, S WR	39-454/4	4-42/0	4-63/0	4-30/1	2-28/0	4-35/1	9-139/1	1-23/0	2-28/1	4-39/0	3-20/0	2-7/0	
Kumah, E WR	22-243/1	-	-	-	1-5/0	3-17/0	4-53/0	2-23/1	1-16/0	2-22/0	6-82/0	3-25/0	
McMillian, T RB	11-170/3	1-3/0	1-4/1	1-70/1	-	2-7/0	1-13/0	1-4/1	1-27/0	12/0	2-44/0	-	
Cunningham, C TE	8-167/0	1-39/0	-		1-26/0	-	-		3-48/0	2-17/0	-	1-37/0	
Keene, D TE	10-167/0			1-14/0	1-10/0	2-4/0	4-66/0	1-33/0	1-40/0				
Murphy, H WR	9-129/0	DNP	DNP	2-29/0	1-17/0	3-43/0	3-40/0	-	DNP	DNP	DNP	DNP	
Carroll, C.J. WR	10-124/1	2-13/0	3-56/0	1 0 1 / 0	2-10/1	3-45/0	DNP	DNP	DNP	DNP	DNP	DNP	
Clark, J WR	7-83/0	-	1-8/0	1-34/0	DNP	DNP	DNP	2-22/0	1 6/0	2-16/0	- DNID	1-3/0	
Peoples, S RB McClease, D RB	4-79/2 8-57/0	-	1-1/0	1-15/0	3-73/2 2-23/0	DNP	DNP -	DNP DNP	1-6/0	DNP 2-4/0	DNP -	DNP -	
Fox, C RB	5-33/0	DNP	DNP	1-15/0	2-23/0	2-14/0 4-13/0		1-20/0		2-4/0 DNP			
Patterson, P WR	2-29/0	DNP	DNP	DNP	DNP	4-13/0 DNP	DNP	1-20/0	DNP	DNP		2-29/0	
Denmark, S WR	2-29/0	DNP	DNP	- DINP	DINP -	DNP	DNP	2-28/1	DNP	DNP	DNP	2-29/0 DNP	
Grimsley, H WR	2-20/0	DNP	- DINF	1-7/0	1-13/0	DINF -	- INI	- 20/1	- INI	- DINF	- IVI	- DINF	
Holston, J RB	11/0	- DINF	-	-	DNP	-	-	-	-	-	11/0	-	







## **DEFENSIVE GAME-BY-GAME**

TOTAL TACKLES PLAYER	UA-A	тот	WVU	DEL	ECU	ODU	CU	вс	UNC	DUKE	MIAMI	GT	PITT	UVA
Edmunds, Tr LB	49-44	93	5-2	6-8	3-3	2-4	2-7	6-2	4-4	2-8	8-1	6-3	5-2	OVA
Motuapuaka, A LB	40-42	82	9-3	1-7	3-3	2-1	5-4	2-4	2-7	2-4	3-1	7-5	4-3	
Reynolds, M DB	44-26	70	5-1	5-6	6-4	4-1	2-3	4-5	2-2	4-2	3-0	5-1	4-1	
Floyd, R DB	35-26	61	4-1	5-5	0-1	1-3	6-4	2-3	4-3	3-3	3-0	2-0	5-3	
Edmunds, Te	29-30	59	6-1	4-4	3-0	1-1	2-8	3-4	3-5	4-4	2-1	1-2	DNP	
Hill, T DE	21-21	42	2-2	1-2	2-1	1-0	4-2	1-4	1-5	2-3	2-0	3-1	2-1	
Walker, R DT	15-19	34	1-1	2-2	0-1	1-4	1-3	3-3	1-3	3-1	1-1	2-0	- 0.1	
Settle, T DT Mihota, V DL	18-14 10-14	32 24	2-0 1-0	1-0	1-0 0-1	1-2 1-1	1-5 1-1	3-2 1-3	2-3 0-1	0-1 0-2	4-0 2-1	1-0 2-1	2-1 1-0	
Alexander, A CB	20-2	22	9-0	3-2	DNP	DNP	2-0	2-0	-	1-0	3-0	DNP	DNP	
Shegog, A LB	15-7	22	1-1		2-0	-	-	0-1	2-0	0-1	-	8-3	2-1	
Gaines, H DE	10-6	16	1-1	-	1-0	-	DNP	0-1	2-0	1-2	1-0	2-0	2-2	
Facyson, B CB	11-5	16	0-1	-	0-1	2-2	2-1	1-0	1-0	3-0	1-0	1-0	-	
Stroman, G DB	11-5	16	0-2	1-0	1-0	0-1	-	0-1	0-1	1-0	-	1-0	7-0	
Hewitt, J DT	6-7	13	-	0-1	1-2	1-2	DNP	-	2-0	0-1	0-1	2-0	DNP	
Newsome, D DB	5-3	8	-	1-0	0-1	-	0-1	-	1-0	-	-	2-0	1-1	
Deablo, D DB	6-2	8	6-0	0-1	0-1	-	DNP	DNP	DNP	DNP	DNP	DNP	DNP	
Huelskamp, S LB Quillen, J DB	5-2 3-2	7 	DNP	DNP	3-0		-	0-2 0-1	1-0	-	-	1-0	1-0 2-1	
Watts, B DB	4-1	5	DINP -	DINP -	1-1	1-0		U-1	1-0	1-0		1-0	2-1	
Ladler, K DB	1-3	4			1-1	1-0				-		-	0-2	
Belmar, E DL	2-2	4	-		-		0-1	0-1	1-0	-	1-0	DNP	DNP	
Burke, X DL	0-3	3	DNP	DNP	0-1	-	DNP	0-1	0-1	-	-	DNP	DNP	
McMillian, T	2-0	2	-	-	-	-	-	-	-	-	2-0	-	-	
Slye, Joey	1-1	2	-	-	1-0	-	-	0-1	-	-	-	-	DNP	
Taylor, J DE	1-1	2	-	1-0	0-1	-	DNP	DNP	-	DNP	DNP	-	DNP	
Keene, D	0-2	2	-	-	-	-	-	0-1	0-1	-	-	-	-	
Rivers, D LB	0-1	1	DNP	DNP	-	DNP	DNP		0-1	DNP	DNP			
Minor, R DL	0-1	1	DNP	-	0-1	- DND	DNP	DNP	DNP	DNP	DNP	DNP	DNP	
Hunter, D DB Jackson, J	0-1 1-0	1			-	DNP -	DNP -		0-1		1-0	-	DNP -	
Nijman, Y	0-1	1						0-1			DNP	DNP		
Deluliis, D	0-1	1	DNP	DNP	DNP	DNP	DNP	0-1	DNP	DNP	DNP	DNP		
Osterloh, P	1-0	1	DNP	DNP	DNP	DNP	DNP	DNP	-	-	1-0	-		
Skeens, T	0-1	1	_	0-1	DNP	DNP	_	DNP	_	DNP	DNP	-	DNP	
				0 1	DIVI	DINI	-	DINE	_	DINE	DINI	_	DIN	
				0 1	DINI	DIVI	-	DINP		DINE	DIVI		DIVI	
SACKS														IIVA
PLAYER	UA-A	тот	wvu	DEL	ECU	ODU	CU	ВС	UNC	DUKE	MIAMI	GT	PITT	UVA
PLAYER Hill, T DE	<b>UA-A</b> 4-1	<b>TOT</b> 4.5	WVU -				<b>CU</b> 1.0-7		<b>UNC</b> 1.0-11				<b>PITT</b> 1.0-2	UVA
PLAYER Hill, T DE Settle, T DT	UA-A	тот	WVU	DEL -	<b>ECU</b> 1.0-9	ODU -	CU	BC -	UNC	<b>DUKE</b> 0.5-4	MIAMI -	GT -	PITT	UVA
PLAYER Hill, T DE	<b>UA-A</b> 4-1 3-2	<b>TOT</b> 4.5 4.0	<b>WVU</b> - 1.0-4	DEL - -	<b>ECU</b> 1.0-9	ODU - -	<b>CU</b> 1.0-7 1.0-1	BC - -	UNC 1.0-11 1.0-10	<b>DUKE</b> 0.5-4	MIAMI - -	<b>GT</b> - -	<b>PITT</b> 1.0-2 1.0-1	UVA
PLAYER Hill, T DE Settle, T DT Motuapuaka, A LB	<b>UA-A</b> 4-1 3-2 3-1	<b>TOT</b> 4.5 4.0 3.5	1.0-4 1.0-2	<b>DEL</b>	<b>ECU</b> 1.0-9	ODU - - 1.0-1	CU 1.0-7 1.0-1	BC - -	UNC 1.0-11 1.0-10	<b>DUKE</b> 0.5-4 -	MIAMI - -	<b>GT</b> - -	PITT 1.0-2 1.0-1 1.0-7	UVA
PLAYER Hill, T DE Settle, T DT Motuapuaka, A LB Edmunds, Tr LB Walker, R DT Edmunds, Te	UA-A 4-1 3-2 3-1 3-1 2-1 1-1	4.5 4.0 3.5 3.5 2.5 1.5	1.0-4 1.0-2	DEL 1.5-19 - 1.0-9	ECU 1.0-9 - 0.5-5	ODU - - - 1.0-1	CU 1.0-7 1.0-1	BC - - -	UNC 1.0-11 1.0-10 - - 1.5-10 0.5-6	DUKE 0.5-4 - - -	MIAMI - - - 1.0-4	GT - - -	PITT 1.0-2 1.0-1 1.0-7	UVA
PLAYER Hill, T DE Settle, T DT Motuapuaka, A LB Edmunds, Tr LB Walker, R DT Edmunds, Te Mihota, V DL	UA-A 4-1 3-2 3-1 3-1 2-1 1-1 0-3	4.5 4.0 3.5 3.5 2.5 1.5	1.0-4 1.0-2	1.5-19 - 1.0-9 0.5-2	ECU 1.0-9 - 0.5-5	ODU - - - 1.0-1 -	CU 1.0-7 1.0-1 -	BC	UNC 1.0-11 1.0-10 - - 1.5-10 0.5-6 0.5-5	0.5-4 - - -	MIAMI 1.0-4 1.0-8	GT	PITT 1.0-2 1.0-1 1.0-7 1.0-1	UVA
PLAYER Hill, T DE Settle, T DT Motuapuaka, A LB Edmunds, Tr LB Walker, R DT Edmunds, Te Mihota, V DL Reynolds, M DB	UA-A 4-1 3-2 3-1 3-1 2-1 1-1 0-3 0-3	4.5 4.0 3.5 3.5 2.5 1.5 1.5	1.0-4 1.0-2 -	DEL 1.5-19 - 1.0-9 0.5-2 1.0-7	ECU 1.0-9 - 0.5-5 - - -	ODU 1.0-1	CU 1.0-7 1.0-1 - - - -	BC	1.0-11 1.0-10 - 1.5-10 0.5-6 0.5-5 0.5-5	0.5-4 - - - - 0.5-3	MIAMI 1.0-4 1.0-8	GT	PITT 1.0-2 1.0-1 1.0-7 1.0-1 - DNP -	UVA
PLAYER Hill, T DE Settle, T DT Motuapuaka, A LB Edmunds, Tr LB Walker, R DT Edmunds, Te Mihota, V DL Reynolds, M DB Alexander, A CB	UA-A 4-1 3-2 3-1 3-1 2-1 1-1 0-3 0-3 1-0	TOT 4.5 4.0 3.5 3.5 2.5 1.5 1.5 1.0	1.0-4 1.0-2 - - - -	1.5-19 - 1.0-9 0.5-2 1.0-7	ECU 1.0-9 - 0.5-5 -	ODU 1.0-1	CU 1.0-7 1.0-1 - - - - - - 1.0-7	BC	1.0-11 1.0-10 - 1.5-10 0.5-6 0.5-5	DUKE 0.5-4 0.5-3	1.0-4 1.0-8	GT DNP	PITT 1.0-2 1.0-1 1.0-7 1.0-1 - DNP	UVA
PLAYER Hill, T DE Settle, T DT Motuapuaka, A LB Edmunds, Tr LB Walker, R DT Edmunds, Te Mihota, V DL Reynolds, M DB Alexander, A CB Gaines, H DE	UA-A 4-1 3-2 3-1 3-1 2-1 1-1 0-3 0-3 1-0 1-0	TOT 4.5 4.0 3.5 3.5 2.5 1.5 1.5 1.0 1.0	1.0-4 1.0-2 - - - -	DEL 1.5-19 - 1.0-9 0.5-2 1.0-7	ECU 1.0-9 - 0.5-5 - - - - - DNP	ODU	CU 1.0-7 1.0-1 - - - - - 1.0-7 DNP	BC	1.0-11 1.0-10 - 1.5-10 0.5-6 0.5-5 - 1.0-9	0.5-4 - - - - - 0.5-3	MIAMI 1.0-4 1.0-8	GT	PITT 1.0-2 1.0-1 1.0-7 1.0-1 - DNP - DNP -	UVA
PLAYER Hill, T DE Settle, T DT Motuapuaka, A LB Edmunds, Tr LB Walker, R DT Edmunds, Te Mihota, V DL Reynolds, M DB Alexander, A CB	UA-A 4-1 3-2 3-1 3-1 2-1 1-1 0-3 0-3 1-0	TOT 4.5 4.0 3.5 3.5 2.5 1.5 1.5 1.0	1.0-4 1.0-2 - - - -	1.5-19 - 1.0-9 0.5-2 1.0-7	ECU 1.0-9 - 0.5-5 - - -	ODU 1.0-1	CU 1.0-7 1.0-1 - - - - - - 1.0-7	BC	1.0-11 1.0-10 - 1.5-10 0.5-6 0.5-5	DUKE 0.5-4 0.5-3	1.0-4 1.0-8	GT DNP	PITT 1.0-2 1.0-1 1.0-7 1.0-1 - DNP -	UVA
PLAYER Hill, T DE Settle, T DT Motuapuaka, A LB Edmunds, Tr LB Walker, R DT Edmunds, Te Mihota, V DL Reynolds, M DB Alexander, A CB Gaines, H DE	UA-A 4-1 3-2 3-1 3-1 2-1 1-1 0-3 0-3 1-0 1-0	TOT 4.5 4.0 3.5 3.5 2.5 1.5 1.5 1.0 1.0	1.0-4 1.0-2 - - - -	DEL 1.5-19 - 1.0-9 0.5-2 1.0-7	ECU 1.0-9 - 0.5-5 - - - - - DNP	ODU	CU 1.0-7 1.0-1 - - - - - 1.0-7 DNP	BC	1.0-11 1.0-10 - 1.5-10 0.5-6 0.5-5 - 1.0-9	0.5-4 - - - - - 0.5-3	MIAMI 1.0-4 1.0-8	GT	PITT 1.0-2 1.0-1 1.0-7 1.0-1 - DNP - DNP -	UVA
PLAYER Hill, T DE Settle, T DT Motuapuaka, A LB Edmunds, Tr LB Walker, R DT Edmunds, Te Mihota, V DL Reynolds, M DB Alexander, A CB Gaines, H DE Deablo, D DB  TACKLES FOR LOSS PLAYER	UA-A 4-1 3-2 3-1 3-1 2-1 1-1 0-3 0-3 1-0 1-0 0-1	TOT 4.5 4.0 3.5 3.5 2.5 1.5 1.5 1.0 0.5	WVU	DEL 1.5-19 - 1.0-9 0.5-2 1.0-7 DEL	ECU 1.0-9 - 0.5-5 - - - - - DNP	ODU	CU 1.0-7 1.0-1 1.0-7 DNP DNP	BC DNP	1.0-11 1.0-10 - - 1.5-10 0.5-6 0.5-5 - 1.0-9 DNP	0.5-4 - - - - - 0.5-3	MIAMI	GT	PITT  1.0-2  1.0-1  1.0-7  1.0-1  -  DNP  DNP  DNP  PITT	UVA
PLAYER Hill, T DE Settle, T DT Motuapuaka, A LB Edmunds, Tr LB Walker, R DT Edmunds, Te Mihota, V DL Reynolds, M DB Alexander, A CB Gaines, H DE Deablo, D DB  TACKLES FOR LOSS PLAYER Settle, T DT	UA-A 4-1 3-2 3-1 3-1 2-1 1-1 0-3 0-3 1-0 1-0 0-1  UA-A 9-6	TOT 4.5 4.0 3.5 3.5 2.5 1.5 1.5 1.0 0.5	WVU	DEL 1.5-19 - 1.0-9 0.5-2 1.0-7 DEL 1.0-1	ECU 1.0-9 - 0.5-5 DNP - 0.5-5  ECU	ODU 1.0-1 DNP ODU 0.5-1	CU 1.0-7 1.0-1 1.0-7 DNP DNP CU 1.5-5	BC	UNC 1.0-11 1.0-10 - 1.5-10 0.5-6 0.5-5 0.5-5 0.5-5 UNC 3.5-17	DUKE 0.5-4 0.5-3 DNP	MIAMI	GT	PITT 1.0-2 1.0-1 1.0-7 1.0-1 - DNP - DNP - DNP - DNP - T DNP - DNP - T	
PLAYER Hill, T DE Settle, T DT Motuapuaka, A LB Edmunds, Tr LB Walker, R DT Edmunds, Te Mihota, V DL Reynolds, M DB Alexander, A CB Gaines, H DE Deablo, D DB  TACKLES FOR LOSS PLAYER Settle, T DT Edmunds, Tr LB	UA-A 4-1 3-2 3-1 3-1 2-1 1-1 0-3 0-3 1-0 0-1  UA-A 9-6 9-4	TOT  4.5  4.0  3.5  3.5  2.5  1.5  1.5  1.0  0.5  TOT  12.0  11.0	WVU - 1.0-4 1.0-2	DEL 1.5-19 1.0-9 0.5-2 1.0-7	ECU 1.0-9 - 0.5-5 DNP - 0.5-5  ECU	ODU 1.0-1	CU 1.0-7 1.0-1 1.0-7 DNP DNP CU 1.5-5	BC	UNC 1.0-11 1.0-10 1.5-10 0.5-6 0.5-5 - 1.0-9 DNP  UNC 3.5-17 1.0-2	0.5-4	MIAMI	GT	PITT 1.0-2 1.0-1 1.0-7 1.0-1 - DNP DNP - DNP - T DNP - 1.5-2 2.5-6	
PLAYER Hill, T DE Settle, T DT Motuapuaka, A LB Edmunds, Tr LB Walker, R DT Edmunds, Te Mihota, V DL Reynolds, M DB Alexander, A CB Gaines, H DE Deablo, D DB  TACKLES FOR LOSS PLAYER Settle, T DT Edmunds, Tr LB Motuapuaka, A LB	UA-A 4-1 3-2 3-1 3-1 2-1 1-1 0-3 0-3 1-0 0-1 UA-A 9-6 9-4 7-7	TOT  4.5  4.0  3.5  3.5  2.5  1.5  1.0  1.0  0.5  TOT  12.0  11.0  10.5	WVU  1.0-4 1.0-2	DEL 1.5-19 1.0-9 0.5-2 1.0-7 DEL 1.0-1 4.0-26 0.5-1	ECU 1.0-9 - 0.5-5 DNP - 0.5-5  ECU - 1.5-6	ODU	CU 1.0-7 1.0-1 1.0-7 DNP DNP  CU 1.5-5	BC	UNC 1.0-11 1.0-10 1.5-10 0.5-6 0.5-5 0.5-5 - 1.0-9 DNP  UNC 3.5-17 1.0-2 1.5-1	0.5-4 0.5-3 DNP  DUKE - 1.0-2 1.0-1	MIAMI	GT	PITT 1.0-2 1.0-1 1.0-7 1.0-1	
PLAYER Hill, T DE Settle, T DT Motuapuaka, A LB Edmunds, Tr LB Walker, R DT Edmunds, Te Mihota, V DL Reynolds, M DB Alexander, A CB Gaines, H DE Deablo, D DB  TACKLES FOR LOSS PLAYER Settle, T DT Edmunds, Tr LB Motuapuaka, A LB Walker, R DT	UA-A 4-1 3-2 3-1 3-1 2-1 1-1 0-3 0-3 1-0 1-0 0-1  UA-A 9-6 9-4 7-7 6-6	TOT  4.5  4.0  3.5  3.5  2.5  1.5  1.0  1.0  0.5  TOT  12.0  11.0  9.0	WVU  1.0-4 1.0-2	DEL  1.5-19  1.0-9  0.5-2  1.0-7  -  DEL  1.0-1  4.0-26  0.5-1  0.5-1	ECU 1.0-9 - 0.5-5 DNP - 0.5-5  ECU - 1.5-6 0.5-1	ODU	CU 1.0-7 1.0-1 1.0-7 DNP DNP  CU 1.5-5	BC	UNC 1.0-11 1.0-10 1.5-10 0.5-6 0.5-5 0.5-5 - 1.0-9 DNP  UNC 3.5-17 1.0-2 1.5-10	DUKE  0.5-4  0.5-3 DNP  DUKE  1.0-2 1.0-1 1.0-3	MIAMI	GT	PITT 1.0-2 1.0-1 1.0-7 1.0-1 - DNP - DNP - DNP - DNP - 2 2.5-6 2.0-9	
PLAYER Hill, T DE Settle, T DT Motuapuaka, A LB Edmunds, Tr LB Walker, R DT Edmunds, Te Mihota, V DL Reynolds, M DB Alexander, A CB Gaines, H DE Deablo, D DB  TACKLES FOR LOSS PLAYER Settle, T DT Edmunds, Tr LB Motuapuaka, A LB Walker, R DT Reynolds, M DB	UA-A 4-1 3-2 3-1 3-1 2-1 1-1 0-3 0-3 1-0 1-0 0-1  UA-A 9-6 9-4 7-7 6-6 6-6	TOT  4.5  4.0  3.5  3.5  2.5  1.5  1.5  1.0  0.5  TOT  12.0  11.0  9.0  9.0	WVU  1.0-4 1.0-2	DEL 1.5-19 1.0-9 0.5-2 1.0-7 DEL 1.0-1 4.0-26 0.5-1 0.5-1 1.0-7	ECU 1.0-9 - 0.5-5 DNP - 0.5-5  ECU - 1.5-6 0.5-1 2.5-3	ODU 1.0-1	CU 1.0-7 1.0-1 1.0-7 DNP DNP  CU 1.5-5 1.0-7	BC	UNC 1.0-11 1.0-10 - 1.5-10 0.5-6 0.5-5 0.5-5 - 1.0-9 DNP  UNC 3.5-17 1.0-2 1.5-1 1.5-1 0.5-5	DUKE  0.5-4  0.5-3  DNP  DUKE  - 1.0-2 1.0-1 1.0-3 2.5-8	MIAMI	GT	PITT 1.0-2 1.0-1 1.0-7 1.0-1 - DNP - DNP - DNP - DNP - 2 2.5-6 2.0-9	
PLAYER Hill, T DE Settle, T DT Motuapuaka, A LB Edmunds, Tr LB Walker, R DT Edmunds, Te Mihota, V DL Reynolds, M DB Alexander, A CB Gaines, H DE Deablo, D DB  TACKLES FOR LOSS PLAYER Settle, T DT Edmunds, Tr LB Motuapuaka, A LB Walker, R DT Reynolds, M DB Hill, T DE	UA-A 4-1 3-2 3-1 3-1 2-1 1-1 0-3 0-3 1-0 1-0 0-1  UA-A 9-6 9-4 7-7 6-6 6-6 6-6 6-3	TOT  4.5  4.0  3.5  3.5  2.5  1.5  1.5  1.0  0.5  TOT  12.0  11.0  10.5  9.0  9.0  7.5	wvu	DEL 1.0-9 0.5-2 1.0-7	ECU 1.0-9 - 0.5-5 DNP - 0.5-5  ECU - 1.5-6 0.5-1 2.5-3 2.0-11	ODU	CU 1.0-7 1.0-1 1.0-7 1.0-7 DNP DNP CU 1.5-5 - 1.0-7 1.5-11	BC	UNC 1.0-11 1.0-10 1.5-10 0.5-6 0.5-5 0.5-5 - 1.0-9 DNP  UNC 3.5-17 1.0-2 1.5-1 1.5-10 0.5-5 1.0-11	DUKE  0.5-4  0.5-3  - DNP  DUKE  - 1.0-2 1.0-1 1.0-3 2.5-8 0.5-4	MIAMI	GT	PITT 1.0-2 1.0-1 1.0-7 1.0-1 - DNP DNP - DNP DNP DNP	
PLAYER Hill, T DE Settle, T DT Motuapuaka, A LB Edmunds, Tr LB Walker, R DT Edmunds, Te Mihota, V DL Reynolds, M DB Alexander, A CB Gaines, H DE Deablo, D DB  TACKLES FOR LOSS PLAYER Settle, T DT Edmunds, Tr LB Motuapuaka, A LB Walker, R DT Reynolds, M DB Hill, T DE Mihota, V DL	UA-A 4-1 3-2 3-1 3-1 2-1 1-1 0-3 0-3 1-0 0-1  UA-A 9-6 9-4 7-7 6-6 6-6 6-3 1-5	TOT  4.5  4.0  3.5  3.5  2.5  1.5  1.5  1.0  0.5  TOT  12.0  11.0  10.5  9.0  9.0  7.5  3.5	WVU  1.0-4 1.0-2	DEL 1.5-19 1.0-9 0.5-2 1.0-7 DEL 1.0-1 4.0-26 0.5-1 0.5-1 1.0-7	ECU 1.0-9 - 0.5-5 DNP - 0.5-5  ECU - 1.5-6 0.5-1 2.5-3	ODU 1.0-1	CU 1.0-7 1.0-1 1.0-7 DNP DNP  CU 1.5-5 1.0-7	BC	UNC 1.0-11 1.0-10 - 1.5-10 0.5-6 0.5-5 0.5-5 - 1.0-9 DNP  UNC 3.5-17 1.0-2 1.5-1 1.5-1 0.5-5	DUKE  0.5-4  0.5-3  DNP  DUKE  - 1.0-2 1.0-1 1.0-3 2.5-8	MIAMI	GT	PITT 1.0-2 1.0-1 1.0-7 1.0-1 - DNP - DNP - DNP - DNP - 2 2.5-6 2.0-9	
PLAYER Hill, T DE Settle, T DT Motuapuaka, A LB Edmunds, Tr LB Walker, R DT Edmunds, Te Mihota, V DL Reynolds, M DB Alexander, A CB Gaines, H DE Deablo, D DB  TACKLES FOR LOSS PLAYER Settle, T DT Edmunds, Tr LB Motuapuaka, A LB Walker, R DT Reynolds, M DB Hill, T DE	UA-A 4-1 3-2 3-1 3-1 2-1 1-1 0-3 0-3 1-0 0-1  UA-A 9-6 9-4 7-7 6-6 6-6 6-3 1-5 3-0	TOT  4.5  4.0  3.5  3.5  2.5  1.5  1.0  1.0  0.5  TOT  12.0  11.0  10.5  9.0  9.0  7.5  3.5  3.0	wvu 1.0-4 1.0-2	DEL 1.5-19 1.0-9 0.5-2 1.0-7	ECU 1.0-9 - 0.5-5 DNP - 0.5-5  ECU - 1.5-6 0.5-1 2.5-3 2.0-11	ODU	CU 1.0-7 1.0-1 1.0-7 DNP DNP  CU 1.5-5 1.0-7 1.5-11	BC	UNC 1.0-11 1.0-10 1.5-10 0.5-6 0.5-5 0.5-5 - 1.0-9 DNP  UNC 3.5-17 1.0-2 1.5-1 1.5-10 0.5-5 1.0-11 0.5-5	DUKE  0.5-4  0.5-3  - DNP  DUKE  1.0-2 1.0-1 1.0-3 2.5-8 0.5-4 0.5-3	MIAMI	GT	PITT 1.0-2 1.0-1 1.0-7 1.0-1 - DNP DNP - DNP DNP 1.5-2 2.5-6 2.0-9 - 1.0-2	
PLAYER Hill, T DE Settle, T DT Motuapuaka, A LB Edmunds, Tr LB Walker, R DT Edmunds, Te Mihota, V DL Reynolds, M DB Alexander, A CB Gaines, H DE Deablo, D DB  TACKLES FOR LOSS PLAYER Settle, T DT Edmunds, Tr LB Motuapuaka, A LB Walker, R DT Reynolds, M DB Hill, T DE Mihota, V DL Shegog, A LB	UA-A 4-1 3-2 3-1 3-1 2-1 1-1 0-3 0-3 1-0 0-1  UA-A 9-6 9-4 7-7 6-6 6-6 6-3 1-5	TOT  4.5  4.0  3.5  3.5  2.5  1.5  1.5  1.0  0.5  TOT  12.0  11.0  10.5  9.0  9.0  7.5  3.5	WVU  1.0-4 1.0-2	DEL 1.5-19 1.0-9 0.5-2 1.0-7 DEL 1.0-1 4.0-26 0.5-1 0.5-1 1.0-7 1.5-6 2.0-7	ECU 1.0-9 - 0.5-5 DNP - 0.5-5  ECU - 1.5-6 0.5-1 2.5-3 2.0-11	ODU	CU 1.0-7 1.0-1 1.0-7 DNP DNP  CU 1.5-5 1.0-7 1.5-11	BC	UNC 1.0-11 1.0-10 1.5-10 0.5-6 0.5-5 - 1.0-9 DNP  UNC 3.5-17 1.0-2 1.5-1 1.5-10 0.5-5 1.0-11 0.5-5	DUKE  0.5-4  0.5-3  - DNP  DUKE  - 1.0-2 1.0-1 1.0-3 2.5-8 0.5-4 0.5-3	MIAMI	GT	PITT 1.0-2 1.0-1 1.0-7 1.0-1	
PLAYER Hill, T DE Settle, T DT Motuapuaka, A LB Edmunds, Tr LB Walker, R DT Edmunds, Te Mihota, V DL Reynolds, M DB Alexander, A CB Gaines, H DE Deablo, D DB  TACKLES FOR LOSS PLAYER Settle, T DT Edmunds, Tr LB Motuapuaka, A LB Walker, R DT Reynolds, M DB Hill, T DE Mihota, V DL Shegog, A LB Gaines, H DE Floyd, R DB Edmunds, Te	UA-A 4-1 3-2 3-1 3-1 2-1 1-1 0-3 0-3 1-0 1-0 0-1  UA-A 9-6 9-4 7-7 6-6 6-6 6-3 1-5 3-0 3-0 1-4	TOT  4.5  4.0  3.5  3.5  2.5  1.5  1.0  1.0  0.5  TOT  12.0  11.0  10.5  9.0  9.0  7.5  3.5  3.0  3.0	WVU  1.0-4 1.0-2	DEL  1.5-19  1.0-9  0.5-2  1.0-7  -  DEL  1.0-1  4.0-26  0.5-1  0.5-1  1.0-7  1.5-6  2.0-7	ECU 1.0-9 - 0.5-5	ODU	CU 1.0-7 1.0-1 1.0-7 1.0-7 DNP DNP  CU 1.5-5 1.0-7 1.5-11 - DNP	BC	UNC 1.0-11 1.0-10 1.5-10 0.5-6 0.5-5 0.5-5 - 1.0-9 DNP  UNC 3.5-17 1.0-2 1.5-1 1.5-10 0.5-5 1.0-11 0.5-5 1.0-11 0.5-5	DUKE  0.5-4  0.5-3  DNP  DUKE  - 1.0-2 1.0-1 1.0-3 2.5-8 0.5-4 0.5-3 - 1.0-1	MIAMI  1.0-4  1.0-8	GT	PITT 1.0-2 1.0-1 1.0-7 1.0-1 - DNP DNP - DNP DNP - 1.5-2 2.5-6 2.0-9 - 1.0-2 - 1.5-5 DNP	
PLAYER Hill, T DE Settle, T DT Motuapuaka, A LB Edmunds, Tr LB Walker, R DT Edmunds, Te Mihota, V DL Reynolds, M DB Alexander, A CB Gaines, H DE Deablo, D DB  TACKLES FOR LOSS PLAYER Settle, T DT Edmunds, Tr LB Motuapuaka, A LB Walker, R DT Reynolds, M DB Hill, T DE Mihota, V DL Shegog, A LB Gaines, H DE Floyd, R DB Edmunds, Te Hewitt, J DT	UA-A 4-1 3-2 3-1 3-1 2-1 1-1 0-3 0-3 1-0 0-1  UA-A 9-6 9-4 7-7 6-6 6-3 1-5 3-0 3-0 1-4 1-3	TOT  4.5  4.0  3.5  3.5  2.5  1.5  1.5  1.0  0.5  TOT  12.0  11.0  9.0  9.0  7.5  3.5  3.0  3.0  3.0	WVU  1.0-4 1.0-2	DEL 1.5-19 1.0-9 0.5-2 1.0-7 DEL 1.0-1 4.0-26 0.5-1 1.0-7 1.5-6 2.0-7	ECU 1.0-9 - 0.5-5 DNP - 0.5-5  ECU - 1.5-6 0.5-1 2.5-3 2.0-11	ODU	CU 1.0-7 1.0-1 1.0-7 DNP DNP  CU 1.5-5 1.0-7 1.5-11 - DNP	BC	UNC 1.0-11 1.0-10 1.5-10 0.5-6 0.5-5 0.5-5 - 1.0-9 DNP  UNC 3.5-17 1.0-2 1.5-10 0.5-5 1.0-11 0.5-5 1.0-11 0.5-5 1.0-9 1.0-9	DUKE  0.5-4  0.5-3  DNP  DUKE  1.0-2 1.0-1 1.0-3 2.5-8 0.5-4 0.5-3 - 1.0-1	MIAMI	GT	PITT 1.0-2 1.0-1 1.0-7 1.0-1 - DNP DNP - DNP - 1.5-2 2.5-6 2.0-9 - 1.0-2 1.5-5	
PLAYER Hill, T DE Settle, T DT Motuapuaka, A LB Edmunds, Tr LB Walker, R DT Edmunds, Te Mihota, V DL Reynolds, M DB Alexander, A CB Gaines, H DE Deablo, D DB  TACKLES FOR LOSS PLAYER Settle, T DT Edmunds, Tr LB Motuapuaka, A LB Walker, R DT Reynolds, M DB Hill, T DE Mihota, V DL Shegog, A LB Gaines, H DE Floyd, R DB Eloyd, R DB Eloyd, R DB Hewitt, J DT Ladler, K DB	UA-A 4-1 3-2 3-1 3-1 2-1 1-1 0-3 0-3 1-0 0-1  UA-A 9-6 9-4 7-7 6-6 6-3 1-5 3-0 3-0 1-4 1-3 1-2 1-2	TOT  4.5  4.0  3.5  3.5  2.5  1.5  1.5  1.0  0.5  TOT  12.0  11.0  10.5  9.0  9.0  7.5  3.5  3.0  3.0  3.0  2.5  2.0  2.0	WVU  1.0-4 1.0-2	DEL 1.5-19 1.0-9 0.5-2 1.0-7	ECU 1.0-9 - 0.5-5 DNP - 0.5-5  ECU - 1.5-6 0.5-1 2.5-3 2.0-11	ODU	CU 1.0-7 1.0-1 1.0-7 DNP DNP  CU 1.5-5 1.0-7 1.5-11 - DNP - DNP	BC	UNC 1.0-11 1.0-10 1.5-10 0.5-6 0.5-5 0.5-5 - 1.0-9 DNP  UNC 3.5-17 1.0-2 1.5-10 0.5-5 1.0-11 0.5-5 - 1.0-9 1.0-2 0.5-6	DUKE  0.5-4  0.5-3  - DNP  DUKE  - 1.0-2 1.0-1 1.0-3 2.5-8 0.5-4 0.5-3 0.5-1	MIAMI	GT	PITT 1.0-2 1.0-1 1.0-7 1.0-1 - DNP DNP - DNP DNP - 1.5-2 2.5-6 2.0-9 - 1.0-2 - 1.5-5 DNP	
PLAYER Hill, T DE Settle, T DT Motuapuaka, A LB Edmunds, Tr LB Walker, R DT Edmunds, Te Mihota, V DL Reynolds, M DB Alexander, A CB Gaines, H DE Deablo, D DB  TACKLES FOR LOSS PLAYER Settle, T DT Edmunds, Tr LB Motuapuaka, A LB Walker, R DT Reynolds, M DB Hill, T DE Mihota, V DL Shegog, A LB Gaines, H DE Floyd, R DB Edmunds, Te Hewitt, J DT Ladler, K DB Facyson, B CB	UA-A 4-1 3-2 3-1 3-1 2-1 1-1 0-3 0-3 1-0 1-0 0-1  UA-A 9-6 9-4 7-7-7 6-6 6-6 6-3 1-5 3-0 3-0 1-4 1-3 1-2 2-0	TOT  4.5  4.0  3.5  3.5  2.5  1.5  1.0  1.0  0.5  TOT  12.0  11.0  10.5  9.0  9.0  7.5  3.5  3.0  3.0  3.0  2.5  2.0  2.0  2.0	wvu -1.0-4 1.0-2	DEL  1.5-19  1.0-9  0.5-2  1.0-7  -  DEL  1.0-1  4.0-26  0.5-1  0.5-1  1.0-7  1.5-6  2.0-7  -  1.5-9  -  1.5-9  -  -  -  -  -  -  -  -  -  -  -  -	ECU 1.0-9 - 0.5-5	ODU	CU 1.0-7 1.0-1 1.0-7 DNP DNP  CU 1.5-5 - 1.0-7 1.5-11 - DNP - DNP - DNP	BC	UNC 1.0-11 1.0-10 1.5-10 0.5-6 0.5-5 0.5-5 - 1.0-9 DNP  UNC 3.5-17 1.0-2 1.5-1 1.5-10 0.5-5 1.0-11 0.5-5 - 1.0-9 1.0-2 0.5-6	DUKE  0.5-4  0.5-3 DNP  DUKE  1.0-2 1.0-1 1.0-3 2.5-8 0.5-4 0.5-3 - 1.0-1 - 0.5-1 - 1.0-4	MIAMI	GT	PITT 1.0-2 1.0-1 1.0-7 1.0-1	
PLAYER Hill, T DE Settle, T DT Motuapuaka, A LB Edmunds, Tr LB Walker, R DT Edmunds, Te Mihota, V DL Reynolds, M DB Alexander, A CB Gaines, H DE Deablo, D DB  TACKLES FOR LOSS PLAYER Settle, T DT Edmunds, Tr LB Motuapuaka, A LB Walker, R DT Reynolds, M DB Hill, T DE Mihota, V DL Shegog, A LB Gaines, H DE Floyd, R DB Edmunds, Te Hewitt, J DT Ladler, K DB Facyson, B CB Alexander, A CB	UA-A 4-1 3-2 3-1 3-1 2-1 1-1 0-3 0-3 1-0 1-0 0-1  UA-A 9-6 9-4 7-7 6-6 6-3 1-5 3-0 3-0 1-4 1-3 1-2 2-0 2-0	TOT  4.5  4.0  3.5  3.5  1.5  1.5  1.0  0.5  TOT  12.0  11.0  10.5  9.0  9.0  7.5  3.0  3.0  3.0  2.5  2.0  2.0  2.0	wvu	DEL 1.5-19 1.0-9 0.5-2 1.0-7 DEL 1.0-1 4.0-26 0.5-1 0.5-1 1.0-7 1.5-6 2.0-7 1.5-9	ECU 1.0-9 - 0.5-5	ODU	CU 1.0-7 1.0-1	BC	UNC 1.0-11 1.0-10	DUKE  0.5-4  0.5-3  DNP  DUKE  - 1.0-2 1.0-1 1.0-3 2.5-8 0.5-4 0.5-3 - 1.0-1 0.5-1 - 1.0-4	MIAMI	GT	PITT 1.0-2 1.0-1 1.0-7 1.0-1 - DNP DNP - DNP - 1.5-2 2.5-6 2.0-9 - 1.0-2 - 1.5-5 DNP DNP DNP DNP DNP DNP DNP	
PLAYER Hill, T DE Settle, T DT Motuapuaka, A LB Edmunds, Tr LB Walker, R DT Edmunds, Te Mihota, V DL Reynolds, M DB Alexander, A CB Gaines, H DE Deablo, D DB  TACKLES FOR LOSS PLAYER Settle, T DT Edmunds, Tr LB Motuapuaka, A LB Walker, R DT Reynolds, M DB Hill, T DE Mihota, V DL Shegog, A LB Gaines, H DE Floyd, R DB Edmunds, Te Hewitt, J DT Ladler, K DB Facyson, B CB Alexander, A CB Deablo, D DB	UA-A 4-1 3-2 3-1 3-1 2-1 1-1 0-3 0-3 1-0 1-0 0-1  UA-A 9-6 9-4 7-7 6-6 6-3 1-5 3-0 3-0 1-4 1-3 1-2 1-2 2-0 2-0 1-1	TOT  4.5  4.0  3.5  3.5  1.5  1.5  1.5  1.0  0.5  TOT  12.0  11.0  10.5  9.0  9.0  7.5  3.5  3.0  3.0  2.5  2.0  2.0  2.0  1.5	WVU  1.0-4 1.0-2	DEL 1.0-9 0.5-2 1.0-7 1.0-1 4.0-26 0.5-1 0.5-1 1.0-7 1.5-6 2.0-7 1.5-9	ECU 1.0-9 - 0.5-5	ODU	CU 1.0-7 1.0-1 1.0-7 DNP DNP  CU 1.5-5 - 1.0-7 1.5-11 - DNP - DNP - DNP	BC	UNC 1.0-11 1.0-10 1.5-10 0.5-6 0.5-5 - 1.0-9 DNP  UNC 3.5-17 1.0-2 1.5-1 1.5-10 0.5-5 1.0-9 1.0-11 0.5-5 1.0-9 DNP	DUKE  0.5-4  0.5-3  DNP  DUKE  - 1.0-2 1.0-1 1.0-3 2.5-8 0.5-4 0.5-3 - 1.0-1 0.5-1 - DNP	MIAMI	GT	PITT 1.0-2 1.0-1 1.0-7 1.0-1 - DNP DNP - DNP DNP 1.5-2 2.5-6 2.0-9 - 1.0-2 - 1.5-5 DNP DNP DNP DNP DNP DNP DNP DNP DNP	
PLAYER Hill, T DE Settle, T DT Motuapuaka, A LB Edmunds, Tr LB Walker, R DT Edmunds, Te Mihota, V DL Reynolds, M DB Alexander, A CB Gaines, H DE Deablo, D DB  TACKLES FOR LOSS PLAYER Settle, T DT Edmunds, Tr LB Motuapuaka, A LB Walker, R DT Reynolds, M DB Hill, T DE Mihota, V DL Shegog, A LB Gaines, H DE Floyd, R DB Edmunds, Te Hewitt, J DT Ladler, K DB Facyson, B CB Alexander, A CB Deablo, D DB Belmar, E DL	UA-A 4-1 3-2 3-1 3-1 2-1 1-1 0-3 0-3 1-0 0-1  UA-A 9-6 9-4 7-7 6-6 6-6 6-3 1-5 3-0 3-0 1-4 1-3 1-2 1-2 2-0 2-0 1-1	TOT  4.5  4.0  3.5  3.5  2.5  1.5  1.5  1.0  0.5   TOT  12.0  11.0  10.5  9.0  9.0  7.5  3.5  3.0  3.0  2.5  2.0  2.0  2.0  2.0  1.5  1.0	WVU  1.0-4 1.0-2 1.0-4 1.0-2 1.0-2 0.5-2 0.5-2 1.0-1 1.0-1	DEL 1.5-19 1.0-9 0.5-2 1.0-7	ECU 1.0-9 - 0.5-5	ODU	CU 1.0-7 1.0-1 1.0-7 DNP DNP  CU 1.5-5 1.0-7 1.5-11 - DNP - DNP - 1.0-7 DNP - DNP DNP	BC	UNC 1.0-11 1.0-10	DUKE  0.5-4  0.5-3  - DNP  DUKE  - 1.0-2 1.0-1 1.0-3 2.5-8 0.5-4 0.5-3 - 1.0-1 0.5-1 - DNP	MIAMI	GT	PITT 1.0-2 1.0-1 1.0-7 1.0-1	
PLAYER Hill, T DE Settle, T DT Motuapuaka, A LB Edmunds, Tr LB Walker, R DT Edmunds, Te Mihota, V DL Reynolds, M DB Alexander, A CB Gaines, H DE Deablo, D DB  TACKLES FOR LOSS PLAYER Settle, T DT Edmunds, Tr LB Motuapuaka, A LB Walker, R DT Reynolds, M DB Hill, T DE Mihota, V DL Shegog, A LB Gaines, H DE Floyd, R DB Edmunds, Te Hewitt, J DT Ladler, K DB Facyson, B CB Alexander, A CB Deablo, D DB Belmar, E DL Burke, X DL	UA-A 4-1 3-2 3-1 3-1 2-1 1-1 0-3 0-3 1-0 0-1  UA-A 9-6 9-4 7-7 6-6 6-6 6-3 1-5 3-0 3-0 1-4 1-3 1-2 2-0 2-0 1-1 1-0 0-1	TOT  4.5  4.0  3.5  3.5  2.5  1.5  1.5  1.0  0.5   TOT  12.0  11.0  10.5  9.0  7.5  3.5  3.0  3.0  3.0  2.5  2.0  2.0  2.0  2.0  2.0  2.0  5.5	WVU  1.0-4 1.0-2  WVU 1.0-4 1.0-2 0.5-2 0.5-2 1.0-1 1.0-1 DNP	DEL 1.5-19 1.0-9 0.5-2 1.0-7	ECU 1.0-9 0.5-5 1.5-6 0.5-1 2.5-3 2.0-11 1.0-1 1.5-1 DNP 0.5-5	ODU	CU 1.0-7 1.0-1 1.0-7 DNP DNP  CU 1.5-5 1.0-7 1.5-11 - DNP - DNP - 1.0-7 DNP - DNP	BC	UNC 1.0-11 1.0-10 1.5-10 0.5-6 0.5-5 0.5-5 - 1.0-9 DNP  UNC 3.5-17 1.0-2 1.5-1 1.5-10 0.5-5 1.0-11 0.5-5 1.0-9 1.0-2 0.5-6 DNP	DUKE  0.5-4  0.5-3  DNP  DUKE  - 1.0-2 1.0-1 1.0-3 2.5-8 0.5-4 0.5-3 - 1.0-1 - 0.5-1 - DNP	MIAMI	GT	PITT 1.0-2 1.0-1 1.0-7 1.0-1	
PLAYER Hill, T DE Settle, T DT Motuapuaka, A LB Edmunds, Tr LB Walker, R DT Edmunds, Te Mihota, V DL Reynolds, M DB Alexander, A CB Gaines, H DE Deablo, D DB  TACKLES FOR LOSS PLAYER Settle, T DT Edmunds, Tr LB Motuapuaka, A LB Walker, R DT Reynolds, M DB Hill, T DE Mihota, V DL Shegog, A LB Gaines, H DE Floyd, R DB Edmunds, Te Hewitt, J DT Ladler, K DB Facyson, B CB Alexander, A CB Deablo, D DB Belmar, E DL	UA-A 4-1 3-2 3-1 3-1 2-1 1-1 0-3 0-3 1-0 0-1  UA-A 9-6 9-4 7-7 6-6 6-6 6-3 1-5 3-0 3-0 1-4 1-3 1-2 1-2 2-0 2-0 1-1	TOT  4.5  4.0  3.5  3.5  2.5  1.5  1.5  1.0  0.5   TOT  12.0  11.0  10.5  9.0  9.0  7.5  3.5  3.0  3.0  2.5  2.0  2.0  2.0  2.0  1.5  1.0	WVU  1.0-4 1.0-2 1.0-4 1.0-2 1.0-2 0.5-2 0.5-2 1.0-1 1.0-1	DEL 1.5-19 1.0-9 0.5-2 1.0-7	ECU 1.0-9 - 0.5-5	ODU	CU 1.0-7 1.0-1 1.0-7 DNP DNP  CU 1.5-5 1.0-7 1.5-11 - DNP - DNP - 1.0-7 DNP - DNP DNP	BC	UNC 1.0-11 1.0-10 1.5-10 0.5-6 0.5-5 - 1.0-9 DNP  UNC 3.5-17 1.0-2 1.5-1 1.5-10 0.5-5 1.0-9 1.0-11 0.5-5 1.0-9 DNP	DUKE  0.5-4  0.5-3  - DNP  DUKE  - 1.0-2 1.0-1 1.0-3 2.5-8 0.5-4 0.5-3 - 1.0-1 0.5-1 - DNP	MIAMI	GT	PITT 1.0-2 1.0-1 1.0-7 1.0-1	

INTERCEPTION RE	NO-YDS	WVU	DEL	ECU	ODU	CU	вс	UNC	DUKE	MIAMI	GT	PITT	UVA
Stroman, G	4-47	-	-	1-10	-	-	-	-	-	1-1	1-24	1-12	
Floyd, R	3-106	-	-	-	-	-	-	1-69	-	1-37	-	1-0	
Edmunds, Te	2-70	-	1-55	-	-	-	-	-	1-15	_	-	DNP	
Motuapuaka, A	1-18	-	-	-	-	-	-	1-18	-	-	-	-	
Hill, T	1-8	1-8	-	-	-	-	-	-	-	-	-	-	
Deablo, D	1-0	-	-	-	1-0	DNP	DNP	DNP	DNP	DNP	DNP	DNP	
Alexander, A	1-18	-	-	DNP	DNP	-	-	-	-	1-18	DNP	DNP	
FUMBLES FORCE													
PLAYER	NO-YDS	WVU	DEL	ECU	ODU	CU	ВС	UNC	DUKE	MIAMI	GT	PITT	UVA
Edmunds, Tr	3	-	1	1	-	-	-	-	-	1	-	-	
Alexander, A	1_	-	-	DNP	DNP	-	-	-	-	1	DNP	DNP	
Motuapuaka, A	1	-	-	-	-	-	111	-	-	-	-	-	
Shegog, A	1	-	-	-	-	-	-	-	-	-	11	-	
Floyd, R	1_	-	-	-	1	-	-	-	-	-	-	-	
Reynolds, M	1	-	-	-	-	-	-	-	1	-	-	-	
Hill, T	1	-	-	-	-	-	-	1	-	-	-	-	
Ladler, K	1_	-	-	1	-	-	-	-	-	-	-	-	
FUMBLES RECOV PLAYER	ERED NO-YDS	WVU	DEL	ECU	ODU	CU	вс	UNC	DUKE	MIAMI	GТ	PITT	UVA
Hill. T	2	-	1	-				-	1	IVIIAIVII			OVA
Walker, R	1	_	-					1	-		_	_	
Hewitt. J	1	_	_	1	_	DNP	_		_		_	DNP	
Motuapuaka, A	1	-	-	1	-	-	-	-	-	-	-	-	
FUMBLE RETURNS	S												
PLAYER	NO-YDS	WVU	DEL	ECU	ODU	CU	ВС	UNC	DUKE	MIAMI	GT	PITT	UVA
Walker, R	1-12	-	-	-	-	-	-	1-12	-	-	-	-	
<b>SPECIAL</b>	. TEAM	S GA	ME-E	BY-GA	ME								
PUNT RETURNS	NO VEC	******	551		0011	011			BUILE			DITT	
PLAYER	NO-YDS	WVU	DEL	ECU	ODU	CU	BC	UNC	DUKE	MIAMI	GT	PITT	UVA
Stroman, G	32-384	1-5	2-58	2-7	4-34	4-55	5-31	4-116	5-40	1-20	2-4	2-14	
Newsome, D	1-7	-	-	-	-	-	-	1-7	-	-	-	-	
Watts, B	1-5	-	-	-	-	-	- DND	1-5	- DND	- DND	- DND	- DND	
Carroll, C.J.	2-4	-	1-1	1-3	-	-	DNP	DNP	DNP	DNP	DNP	DNP	
KICK RETURNS	NO VEC	******	551		0011	011			BUILE			DITT	
PLAYER	NO-YDS	WVU	DEL	ECU	ODU	CU	BC	UNC	DUKE	MIAMI	GT	PITT	UVA
McMillian, T	9-240	- 0.00	-	- 0.07	- DND	- DND	- DND	-	2-51	2-54	5-135	-	
Clark, J	5-130	3-93	- DND	2-37	DNP	DNP	DNP	-	- DND	- DND	- DND	- DND	
Murphy, H	5-113	DNP	DNP	-	1-30	4-83	-	-	DNP	DNP	DNP	DNP	
Quillen, J	1-25	DNP	DNP	-	-	-	-	-	-		-	1-25	
FIELD GOALS	EC ECA (10)	M0///	DE:	F6!!	OD!	611	DC.	unc	DUVE	B41 A B41	CT.	DITT	113/4
PLAYER	FG-FGA (LG)	WVU	2-4 (50)	3-3 (37)	ODU	1-2 (43)	ВС	UNC	DUKE	MIAMI	GT	PITT	UVA
Slve I	3-7 (50)	1-3 (25)			1-2 (31)		3-3 (34)	1-2 (37)	1-1 (34)	1-1 (50)	1-1 (41)	_	

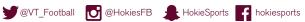
PLAYER	FG-FGA (LG)	WVU	DEL	ECU	ODU	CU	ВС	UNC	DUKE	MIAMI	GT	PITT	UVA
Slye, J	3-7 (50)	1-3 (25)	2-4 (50)	3-3 (37)	1-2 (31)	1-2 (43)	3-3 (34)	1-2 (37)	1-1 (34)	1-1 (50)	1-1 (41)	-	
Johnson, B	2-2 (30)	-	-		-		-		-		-	2-2 (3)	

PUNTING Player	NO-YDS-AVG	wvu	DEL	ECU	ODU	CU	вс	UNC	DUKE	MIAMI	GT	PITT	UVA
Bradburn, O	13-600-46.2	8-372-46.5	5-228-45.6	2-92-46.0	4-144-36.0	5-215-43.0	7-307-43.9	4-177-44.3	5-196-39.2	6-238-39.7	5-199-39.8	6-266-44.3	

## **STARTING LINEUPS**

OFFENSE	TE	LT	LG	С	RG	RT	WR	WR	QB	RB	WR	TE	PK	P
vs West Virginia	D. Keene	Y. Nijman	W. Teller	E. Gallo	B. Pfaff	K. Chung	C. Phillips	E. Kumah	J. Jackson	S. Peoples	C.J. Carroll	-	J. Slye	O. Bradburn
Delaware	D. Keene	Y. Nijman	W. Teller	E. Gallo	B. Pfaff	K. Chung	C. Phillips	S. Savoy	J. Jackson	T. McMillian	-	C. Cunningham	J. Slye	O. Bradburn
at East Carolina	D. Keene	Y. Nijman	W. Teller	E. Gallo	B. Pfaff	K. Chung	C. Phillips	S. Savoy	J. Jackson	T. McMillian	J. Clark	-	J. Slye	O. Bradburn
Old Dominion	D. Keene	Y. Nijman	W. Teller	E. Gallo	B. Pfaff	K. Chung	C. Phillips	S. Savoy	J. Jackson	T. McMillian	H. Murphy	-	J. Slye	O. Bradburn
Clemson	D. Keene	Y. Nijman	W. Teller	E. Gallo	B. Pfaff	K. Chung	C. Phillips	S. Savoy	J. Jackson	T. McMillian	H. Murphy	-	J. Slye	O. Bradburn
at Boston College	D. Keene	Y. Nijman	W. Teller	E. Gallo	B. Pfaff	K. Chung	C. Phillips	S. Savoy	J. Jackson	T. McMillian	E. Kumah	-	J. Slye	O. Bradburn
North Carolina	D. Keene	Y. Nijman	W. Teller	E. Gallo	B. Pfaff	K. Chung	C. Phillips	S. Savoy	J. Jackson	T. McMillian	E. Kumah	-	J. Slye	O. Bradburn
Duke	D. Keene	Y. Nijman	W. Teller	E. Gallo	B. Pfaff	K. Chung	C. Phillips	S. Savoy	J. Jackson	S. Peoples	E. Kumah	-	J. Slye	O. Bradburn
at Miami	D. Keene	P. Osterloh	W. Teller	E. Gallo	B. Pfaff	K. Chung	C. Phillips	S. Savoy	J. Jackson	T. McMillian	E. Kumah	-	J. Slye	O. Bradburn
at Georgia Tech	D. Keene	P. Osterloh	W. Teller	E. Gallo	B. Pfaff	K. Chung	C. Phillips	S. Savoy	J. Jackson	T. McMillian	E. Kumah	-	J. Slye	O. Bradburn
Pitt	D. Keene	P. Osterloh	W. Teller	E. Gallo	B. Pfaff	K. Chung	C. Phillips	S. Savoy	J. Jackson	J. Holston	E. Kumah	-	B. Johnson	O. Bradburn
at Virginia														

DEFENSE	LCB	DT	WHIP	NT	ROV	FS	RCB	LOLB	MLB	RDE	LDE
vs West Virginia	G. Stroman	T. Settle	M. Reynolds	R. Walker	R. Floyd	Te. Edmunds	A. Alexander	Tr. Edmunds	A. Motuapuaka	T. Hill	V. Mihota
Delaware	G. Stroman	T. Settle	M. Reynolds	R. Walker	R. Floyd	Te. Edmunds	A. Alexander	Tr. Edmunds	A. Motuapuaka	T. Hill	V. Mihota
at East Carolina	G. Stroman	T. Settle	M. Reynolds	R. Walker	R. Floyd	Te. Edmunds	B. Facyson	Tr. Edmunds	A. Motuapuaka	T. Hill	V. Mihota
Old Dominion	G. Stroman	T. Settle	M. Reynolds	R. Walker	R. Floyd	Te. Edmunds	B. Facyson	Tr. Edmunds	A. Motuapuaka	T. Hill	V. Mihota
Clemson	G. Stroman	T. Settle	M. Reynolds	R. Walker	R. Floyd	Te. Edmunds	B. Facyson	Tr. Edmunds	A. Motuapuaka	T. Hill	V. Mihota
at Boston College	G. Stroman	T. Settle	M. Reynolds	R. Walker	R. Floyd	Te. Edmunds	B. Facyson	Tr. Edmunds	A. Motuapuaka	T. Hill	V. Mihota
North Carolina	G. Stroman	T. Settle	M. Reynolds	R. Walker	R. Floyd	Te. Edmunds	B. Facyson	Tr. Edmunds	A. Motuapuaka	T. Hill	V. Mihota
Duke	G. Stroman	T. Settle	M. Reynolds	R. Walker	R. Floyd	Te. Edmunds	B. Facyson	Tr. Edmunds	A. Motuapuaka	T. Hill	V. Mihota
at Miami	G. Stroman	T. Settle	M. Reynolds	R. Walker	R. Floyd	Te. Edmunds	B. Facyson	Tr. Edmunds	A. Motuapuaka	T. Hill	V. Mihota
at Georgia Tech	G. Stroman	T. Settle	M. Reynolds	R. Walker	A. Shegog	Te. Edmunds	B. Facyson	Tr. Edmunds	A. Motuapuaka	T. Hill	V. Mihota
Pitt	G. Stroman	R. Walker	D. Newsome	T. Settle	R. Floyd	M. Reynolds	B. Facyson	Tr. Edmunds	A. Motuapuaka	T. Hill	V. Mihota
at Virginia											



## **PARTICIPATION GAME-BY-GAME**

PARTICIPATION NO. PLAYER	GP/GS	WVU	DEL	ECU	ODU	CU	вс	UNC	DUKE	MIAMI	GT	PITT	UVA
36 Alexander, A	7/2	START	START			XXX	XXX	XXX	XXX	XXX			
23 Ashby, R	11/-	XXX	XXX	XXX	XXX	XXX	XXX	XXX	XXX	XXX	XXX	XXX	
1D Beckett, T	2/-	XXX	XXX										
4D Belmar, E	9/-	XXX	XXX	XXX	XXX	XXX	XXX	XXX	XXX	XXX			
91 Bradburn, O	11/-	XXX	XXX	XXX	XXX	XXX	XXX	XXX	XXX	XXX	XXX	XXX	
43 Burke, X	6/-			XXX	XXX		XXX	XXX	XXX	XXX			
6Q Bush, AJ	5/-			XXX	XXX			XXX			XXX	XXX	
52 Cannon, A	3/-	OTA DT		XXX	XXX	 VVV				XXX			
86 Carroll, C.J. 61 Chung, K	5/1 11/11	START START	START	START	START	START	START	START	START	START	START	START	
89 Clark, J	8/1	XXX	XXX	START	SIARI	SIARI 	SIARI 	XXX	XXX	XXX	XXX	XXX	
1Q Click, J	1/-			XXX									
85 Cunningham, C	11/2	START	START	XXX	XXX	XXX							
39 Daniel, S	4/-			XXX	XXX		XXX	XXX					
7D Deablo, D	4/-	XXX	XXX	XXX	XXX								
9 Deluliis, D	2/-						XXX					XXX	
81 Denmark, S	3/-			XXX	XXX			XXX					
22 Edmunds, Te	10/10	START	START	START	START	START	START	START	START	START	START		
49 Edmunds, Tr	11/11	START	START	START	START	START	START	START	START	START	START	START	
31 Facyson, B 21 Floyd, R	11/9 11/10	XXX START	XXX START	START START	START	START START							
16 Fox, C	8/-			XXX	XXX	XXX	XXX	XXX	XXX		XXX	XXX	
47 Fullwood, D	10/-	XXX	XXX	XXX	XXX	XXX	XXX	XXX		XXX	XXX	XXX	
11 Gaines, H	10/-	XXX	XXX	XXX	XXX		XXX	XXX	XXX	XXX	XXX	XXX	
64 Gallo, E	11/11	START	START	START	START	START	START	START	START	START	START	START	
48 Griffith, D	9/-			XXX	XXX	XXX							
19 Grimsley, H	10/-		XXX	XXX	XXX	XXX	XXX	XXX	XXX	XXX	XXX	XXX	
55 Hewitt, J	9/-	XXX	XXX	XXX	XXX		XXX	XXX	XXX	XXX	XXX		
94 Hill, T	11/11	START	START	START	START	START	START	START	START	START	START	START	
13 Holston, J	10/1	XXX	XXX	XXX		XXX	XXX	XXX	XXX	XXX	XXX	START	
75 Hoyt, Z	3/-			XXX	XXX			XXX					
56 Huelskamp, S	11/- 8/-	XXX	XXX	XXX	XXX	XXX	XXX	XXX	XXX	XXX	XXX	XXX	
7 Hunter, D 17 Jackson, J	11/11	START	XXX START	XXX START	START	START	START	START	START	START	START	START	
71 Jackson, T.J.	2/-			XXX				XXX			JIARI	SIARI	
93 Johnson, B	4/-			XXX				XXX			XXX	XXX	
29 Keene, D	11/10	XXX	START	START	START	START	START	START	START	START	START	START	
83 Kumah, E	11/6	XXX	XXX	XXX	XXX	XXX	START	START	START	START	START	START	
9D Ladler, K	11/-	XXX	XXX	XXX	XXX	XXX	XXX	XXX	XXX	XXX	XXX	XXX	
33 McClease, D	10/-	XXX	XXX	XXX	XXX	XXX	XXX		XXX	XXX	XXX	XXX	
34 McMillian, T	11/9	START	START	START	START	START	START	START	XXX	START	START	XXX	
99 Mihota, V	11/11	START	START	START	START	START	START	START	START	START	START	START	
18 Minor, R 77 Moore, D	3/- 2/-		XXX	XXX	XXX							***	
54 Motuapuaka, A	11/11	START	START	XXX START	START	START	START	START	START	START	START	START	
12 Murphy, H	5/2			XXX	START	START	XXX	XXX			JIARI	SIARI	
20 Newsome, D	11/1	XXX	XXX	XXX	XXX	XXX	XXX	XXX	XXX	XXX	XXX	START	
69 Nijman, Y	9/8	START	START	START	START	START	START	START	START			XXX	
67 Osterloh, P	5/3							XXX	XXX	START	START	START	
8W Patterson, P	3/-							XXX			XXX	XXX	
27 Payne, S	1/-			XXX									
32 Peoples, S	5/1	XXX	XXX	XXX	XXX				START				
80 Pettit, C	10/-	XXX	XXX		XXX	XXX	XXX	XXX	XXX	XXX	XXX	XXX	
74 Pfaff, B	11/11	START	START	START	START	START	START	START	START	START	START	START	
5 Phillips, C 88 Pimpleton, K	11/11 5/-	START	START	START XXX	START	START	START XXX	START XXX	START	START	START	START	
62 Plantin, D	5/-	XXX	XXX	XXX	XXX			XXX				•••	
26 Quillen, J	9/-			XXX	XXX	XXX							
6 Reynolds, M	11/11	START	START	START	START	START	START	START	START	START	START	START	
4R Rivers, D	5/-			XXX			XXX	XXX			XXX	XXX	
2 Rodgers, T	6/-			XXX	XXX	XXX	XXX	XXX		XXX			
15 Savoy, S	11/11	START	START	START	START	START	START	START	START	START	START	START	
2D Seisay, I	1/-				XXX								
4S Settle, T	11/11	START	START	START	START	START	START	START	START	START	START	START	
25 Shegog, A	11/1	XXX	XXX	XXX	XXX	XXX	XXX	XXX	XXX	XXX	START	XXX	
40 Skeens, T	5/-	XXX	XXX			XXX		XXX			XXX		
46 Slye, Joey	10/-	XXX	XXX	XXX	XXX	XXX	XXX	XXX	XXX	XXX	XXX	XXX	
79 Smith, T 3 Stroman, G	11/-	XXX START	XXX START	XXX START	START	XXX START	XXX START	XXX START	START	START	XXX START	START	
87 Taylor, C	11/-	XXX	XXX	XXX	XXX	XXX	XXX	XXX	XXX	XXX	XXX	XXX	
96 Taylor, J	6/-	XXX	XXX	XXX	XXX		^^^	XXX		^^^	XXX	7///	
57 Teller, W	11/11	START	START	START	START	START	START	START	START	START	START	START	
8 Walker, R	11/11	START	START	START	START	START	START	START	START	START	START	START	
28 Watts, B	11/-	XXX	XXX	XXX	XXX	XXX	XXX	XXX	XXX	XXX	XXX	XXX	
44 Wheatley, T	1/-										XXX		
Starts indicated by START: XXX - Played	- Nid Not Play												

Starts indicated by START; XXX - Played; ... - Did Not Play

#### **VIRGINIA TECH TEAM STATISTICS** PASSING PUNT RETURN TOT RUSHING REVEIVING KICK RETURN DATE OPPONENT NO. YDS TD LG NO. YDS TD LG CMP-ATT-INT YDS TD LG NO YDS TD LG NO YDS TD LG OFF Sept. 3 vs West Virginia 46 15 15-27-0 39 3 Sept. 9 Delaware 16-29-0 Sept. 16 at East Carolina 34 25 25-33-0 5 70 2 Sept. 23 Old Dominion 21-32-1 Sept. 30 Clemson 19 30 30-45-2 35 4 Oct. 7 at Boston College 22-33-1 Oct. 21 North Carolina 15-27-0 Oct. 28 Duke 13-28-0 Nov. 4 at Miami 20-32-2 Nov. 11 at Georgia Tech 14-26-0 0 27 Nov. 18 17-37-1 at Virginia Nov. 24 17 46 208 2700 19 70 208-349-7 2700 19 70 20 508 Totals 69 136 2060 14 80 136-292-13 2060 14 80 14 265 Opponent

Games: 11 Avg/rush: 3.8 Avg/catch: 13.0 Pass effic: 138.54 KR avg: 25.4 PR avg: 11.1

All purpose avg/game: 516.3 Total offense avg/gm: 409.5

			1	ACKLES		SACKS	FUI	MBLE	PAS	S DEFEN	SE	BLKD	PA	T ATTEMP	TS		
DATE	OPPONENT	SOLO	AST	TOTAL	TFL-YDS	NO-YDS	FF	FR-YDS	INT-YDS	QBH	BRK	KICK	KICK	RUN	RCV	SAF	PTS
Sept. 3	vs West Virginia	52	16	68	5.0-12	2.0-6	0	0-0	1-8	7	9	0	4-4	0	0	0	31
Sept. 9	Delaware	32	42	74	12.0-58	4.0-37	1	1-0	1-55	5	2	0	3-3	0	0	0	27
Sept. 16	at East Carolina	29	24	53	11.0-31	2.0-19	2	2-0	1-10	8	4	1	7-7	0	0	0	64
Sept. 23	Old Dominion	18	22	40	4.0-7	1.0-1	1	0-0	1-0	5	6	0	5-5	0	0	0	38
Sept. 30	Clemson	28	40	68	5.0-30	3.0-15	0	0-0	0-0	1	3	0	2-2	0	0	0	17
Oct. 7	at Boston College	28	42	70	5.0-10	0.0-0	1	0-0	0-0	2	4	1	2-2	0	0	0	23
Oct. 21	North Carolina	29	38	67	13.0-69	6.0-56	1	1-12	2-87	2	2	1	8-8	0	0	0	59
Oct. 28	Duke	27	32	59	9.0-27	1.0-7	1	1-0	1-15	7	4	0	3-3	0	0	0	24
Nov. 4	at Miami	38	6	44	6.0-20	2.0-12	2	0-0	3-56	1	1	0	1-1	0	0	0	10
Nov. 11	at Georgia Tech	47	16	63	7.0-24	0.0-0	1	0-0	1-24	1	2	0	1-1	0	0	0	22
Nov. 18	Pitt	38	18	56	9.0-25	4.0-11	0	0-0	2-12	3	4	2	2-2	0	0	0	20
Nov. 24	at Virginia																
	Totals	366	296	662	86.0-313	25.0-164	10	5-12	13-267	42	42	5	38-38	0	0	0	335
	Opponent	448	444	892	61.0-214	21.0-126	4	4-37	7-96	36	39	1	21-21	0	0	0	162

			PUNTING						FIEL		KICKOFFS							
DATE	OPPONENT	NO	YDS	AVG	LG	BLKD	TB	FC	50+	120	ATT-MADE	LG	BLKD	NO	YDS	AVG	TB	OB
Sept. 3	vs West Virginia	8	372	46.5	54	0	1	3	2	3	3-1	25	0	6	390	65.0	6	0
Sept. 9	Delaware	5	228	45.6	49	0	0	4	0	2	4-2	50	1	6	390	65.0	6	0
Sept. 16	at East Carolina	2	92	46.0	51	0	1	0	1	0	3-3	37	0	12	767	63.9	10	0
Sept. 23	Old Dominion	4	144	36.0	41	0	0	1	0	1	2-1	31	0	7	455	65.0	7	0
Sept. 30	Clemson	5	215	43.0	51	0	1	3	3	0	2-1	43	0	3	195	65.0	3	0
Oct. 7	at Boston College	7	307	43.9	51	0	0	5	2	3	3-3	34	0	6	390	65.0	4	0
Oct. 21	North Carolina	4	177	44.2	53	0	0	2	1	4	2-1	37	0	10	635	63.5	7	0
Oct. 28	Duke	5	196	39.2	49	0	0	1	0	4	1-1	34	0	5	323	64.6	4	0
Nov. 4	at Miami	6	238	39.7	45	0	0	6	0	1	1-1	50	0	3	195	65.0	3	0
Nov. 11	at Georgia Tech	5	199	39.8	51	0	0	2	1	1	1-1	41	0	5	306	61.2	1	0
Nov. 18	Pitt	6	266	44.3	53	0	0	2	1	1	2-2	30	0	5	321	64.2	3	1
Nov. 24	at Virginia																	
	Totals	57	2434	42.7	54	0	3	29	11	20	24-17	50	1	68	4367	64.2	54	1
	Opponent	82	3349	40.8	58	4	3	30	15	13	11-5	35	1	37	2349	63.5	15	2

#### **OPPONENT TEAM STATISTICS** RUSHING REVEIVING KICK RETURN PUNT RETURN TOT **PASSING** LG CMP-ATT-INT YDS TD LG TD LG NO YDS TD DATE OPPONENT NO. YDS NO. YDS TD LG NO YDS TD LG OFF Sept. 3 vs West Virginia 42 31 31-54-1 3 60 0 -3 Sept. 9 Delaware 8-17-1 Sept. 16 at East Carolina 9 11 11-30-1 2 76 2 Sept. 23 8-26-1 Old Dominion Sept. 30 Clemson 24 12 12-21-0 60 1 Oct. 7 at Boston College 14-33-0 Oct. 21 43 3 North Carolina 8-22-2 Oct. 28 Duke 10-24-1 Nov. 4 at Miami 11-23-3 Nov. 11 at Georgia Tech 2-8-1 Nov. 18 Pitt 20-33-2 at Virginia Nov. 24 Opponent totals 69 136 2060 14 80 136-292-13 2060 14 80 14 265 17 46 208 2700 19 70 208-349-7 2700 19 70 20 508 Virginia Tech

Games: 11 Avg/rush: 3.4 Avg/catch: 15.1 Pass effic: 112.75 KR avg: 18.9 PR avg: 4.2

All purpose avg/game: 352.3 Total offense avg/gm: 315.6

			1	ACKLES		SACKS	FU	MBLE	PAS	S DEFEN	SE	BLKD	PA	T ATTEMP	TS		
DATE	OPPONENT	SOLO	AST	TOTAL	TFL-YDS	NO-YDS	FF	FR-YDS	INT-YDS	QBH	BRK	KICK	KICK	RUN	RCV	SAF	PTS
Sept. 3	vs West Virginia	41	32	73	8.0-12	1.0-2	0	0-0	0-0	3	4	0	3-3	0	0	0	24
Sept. 9	Delaware	27	30	57	2.0-6	1.0-5	1	1-0	0-0	7	1	1	0-0	0	0	0	0
Sept. 16	at East Carolina	47	68	115	5.0-24	1.0-11	0	0-0	0-0	3	3	0	2-2	0	0	0	17
Sept. 23	Old Dominion	41	66	107	5.0-10	1.0-3	0	0-0	1-0	2	3	0	0-0	0	0	0	0
Sept. 30	Clemson	34	56	90	8.0-32	2.0-14	1	1-0	2-22	6	4	0	4-4	0	0	0	31
Oct. 7	at Boston College	52	38	90	9.0-46	5.0-35	0	0-0	1-9	2	4	0	1-1	0	0	0	10
Oct. 21	North Carolina	38	38	76	6.0-12	1.0-3	0	0-0	0-0	1	4	0	1-1	0	0	0	7
Oct. 28	Duke	37	44	81	2.0-6	1.0-5	0	0-0	0-0	2	6	0	0-0	0	0	0	3
Nov. 4	at Miami	52	22	74	8.0-37	4.0-25	2	2-37	2-65	4	1	0	4-4	0	0	0	28
Nov. 11	at Georgia Tech	42	16	58	6.0-22	2.0-16	0	0-0	0-0	3	3	0	4-4	0	0	0	28
Nov. 18	Pitt	37	34	71	2.0-7	2.0-7	0	0-0	1-0	3	5	0	2-2	0	0	0	14
Nov. 24	at Virginia																
	Opponent totals	448	444	892	61.0-214	21.0-126	4	4-37	7-96	36	39	1	21-21	0	0	0	162
	Virginia Tech	366	296	662	86.0-313	25.0-164	10	5-12	13-267	42	42	5	38-38	0	0	0	335

0 0 0 0 0 0	TB 1 0 0 0 0 0 0	FC 3 4 2 4 3 2	50+ 2 0 1 1 2	3 2 1 3 1	3-1 4-2 2-1 0-0 2-1	25 50 35 0 23	0 1 1 0 0	NO 6 6 4 1 6	390 390 260 65	65.0 65.0 65.0 65.0	<b>TB</b> 6 6 2 0	0 0 0 0
0 0 0 0	0 0	4 2 4 3	0 1 1	2	4-2 2-1 0-0	50 35 0	1 1 0	6 4 1	390 260 65	65.0 65.0	6	0
0 0 0 1	0 0	2 4 3	1	1	2-1 0-0	35 0		4	260 65	65.0	2	0
0 0	0	4	1 1 2	1 3 1	0-0	0		1	65			
0	0	3	2	3 1				1		65.0	0	0
1			2	1	2-1	23	0	6	0.00			
	0	2	- 4				•	0	374	62.3	1	1
				1	2-1	32	0	3	195	65.0	3	0
1	0	4	4	2	0-0	0	0	2	130	65.0	2	0
0	0	1	0	0	1-1	31	0	2	129	64.5	0	0
0	1	2	1	1	0-0	0	0	5	322	64.4	3	0
0	0	0	1	1	1-0	0	0	5	311	62.2	0	0
2	1	1	2	1	1-0	0	0	3	195	65.0	2	0
4	3	30	15	13	11-5	35	1	37	2349	63.5	15	2
0	3	29	11	20	24-17	50	1	68	4367	64.2	54	1
	2	0 0 2 1 4 3	0 0 0 2 1 1 4 3 30	0 0 0 1 2 1 1 2 4 3 30 15	0 0 0 1 1 2 1 1 2 1 4 3 30 15 13	0 0 0 1 1 1-0 2 1 1 2 1 1-0 4 3 30 15 13 11-5	0 0 0 1 1 1 1-0 0 2 1 1 2 1 1-0 0 4 3 30 15 13 11-5 35	0 0 0 1 1 1 1-0 0 0 2 1 1 2 1 1-0 0 0 4 3 30 15 13 11-5 35 1	0 0 0 1 1 1 1-0 0 5 2 1 1 2 1 1-0 0 0 3 4 3 30 15 13 11-5 35 1 37	0 0 0 1 1 1 1-0 0 0 5 311 2 1 1 2 1 1-0 0 0 3 195 4 3 30 15 13 11-5 35 1 37 2349	0     0     0     1     1     1-0     0     0     5     311     62.2       2     1     1     2     1     1-0     0     0     3     195     65.0           4       3       30       15       13       11-5       35       1       37       2349       63.5	0     0     0     1     1     1-0     0     0     5     311     62.2     0       2     1     1     2     1     1-0     0     0     3     195     65.0     2   4 3 30 15 13 11-5 35 1 37 2349 63.5 15

	National	Conference				Conference	
Statistic	Rank	Rank	Value	National Leader	Value	Leader	Value
3rd Down Conversion Pct (129 ranked)	74		0.394	Army West Point	0.529	Clemson	0.467
3rd Down Conversion Pct Defense (129 ranked)	2		0.250	Michigan	0.247	Virginia Tech	0.250
4th Down Conversion Pct (129 ranked)	105		0.400	Alabama	1.000	Clemson	0.833
4th Down Conversion Pct Defense (129 ranked)	52	6	0.474	San Diego St.	0.083	Duke	0.300
Blocked Kicks (61 ranked)	2	1	5	Northern III.	6	Florida St. NC State Virginia Tech	5 5 5
Blocked Kicks Allowed (129 ranked)	31	1	1	30 teams tied	0	Clemson Virginia Tech NC State	1 1 1
Blocked Punts (18 ranked)	1	1	4	5 teams tied	4	Virginia Tech	4
Blocked Punts Allowed (129 ranked)	1	1	0	72 teams tied	0	4 teams tied	0
Completion Percentage (129 ranked)	57	6	0.596	Oklahoma	0.715	Clemson	0.668
Defensive TDs (40 ranked)	14	2	3	Texas	6	Duke	4
Fewest Penalties (129 ranked)	21	4	51	Boston College	37	Boston College	37
Fewest Penalties Per Game (128 ranked)	20	4	4.64	Minnesota	3.45	Boston College	3.70
Fewest Penalty Yards (129 ranked)	27	4	463	Boston College	291	Boston College	_
Fewest Penalty Yards Per Game (129 ranked)	24		42.09	Boston College	29.10	Boston College	
First Downs Defense (129 ranked)	8		167	Mississippi St.	144	Virginia Tech	167
First Downs Offense (129 ranked)	43		237	Ohio St.	308	Louisville	300
Fumbles Lost (129 ranked)	13		4	lowa St.	0	Miami (FL)	2
Fumbles Recovered (128 ranked)	88		5	Western Mich.	16		10
· · · · · · · · · · · · · · · · · · ·						Miami (FL) Virginia Tech	18.93
Kickoff Return Defense (129 ranked)	28		18.93	New Mexico	14.75	-	
Kickoff Returns (129 ranked)	9		25.40	Wyoming	29.58	Virginia	27.24
Net Punting (129 ranked)	18		40.91	Texas	44.22	Syracuse	41.64
Passes Had Intercepted (129 ranked)	38	6	7	Alabama San Diego St.	2 2	Georgia Tech	4
Passes Intercepted (127 ranked)	21	4	13	Fla. Atlantic	18	Miami (FL)	17
Passing Offense (129 ranked)	53	7	245.5	Oklahoma St.	383.1	Louisville	319.2
Passing Yards Allowed (129 ranked)	22	4	187.3	Michigan	144.4	Duke	173.4
Passing Yards per Completion (129 ranked)	42	5	12.98	Navy	24.45	Georgia Tech	21.68
Punt Return Defense (129 ranked)	23	3	4.20	Ohio St.	1.00	Syracuse	2.67
Punt Returns (129 ranked)	27	6	11.11	Washington	20.00	Pittsburgh	15.90
Red Zone Defense (129 ranked)	3	1	0.667	Troy	0.586	Virginia Tech	0.667
Red Zone Offense (129 ranked)	77	9	0.830	Arizona St. Georgia	0.976 0.976	Wake Forest	0.936
Rushing Defense (129 ranked)	24	2	128.4	Wisconsin	79.4	Clemson	116.5
Rushing Offense (129 ranked)	65	9	164.0	Army West Point	368.1	Georgia Tech	319.3
Sacks Allowed (129 ranked)	59	6	1.91	Army West Point	0.09	NC State	1.09
Scoring Defense (129 ranked)	6	2	14.7	Alabama	10.0		100
Scoring Offense (129 ranked)	53	5	30.5	UCF	10.2 48.2	Clemson Louisville	13.9 38.5
Tackles for Loss Allowed (129 ranked)	51	4	5.55	Missouri	2.73	Miami (FL)	4.90
Team Passing Efficiency (129 ranked)	46	4	138.54	Oklahoma	201.58	Wake Forest	160.87
Team Passing Efficiency Defense (129 ranked)	18	4	112.75	Alabama	93.79	Boston College	95.82
Team Sacks (128 ranked)	43	5	2.27	Miami (FL)	3.80	Miami (FL)	3.80
Team Tackles for Loss (129 ranked)	13	4	7.8	South Fla.	9.1	Miami (FL)	9.0
Time of Possession (129 ranked)	27	5	31:45	Navy	36:29	Georgia Tech	33:52
Total Defense (129 ranked)	17	2	315.6	Alabama	244.1	Clemson	290.2
Total Offense (129 ranked)	57		409.5	Oklahoma	588.7	Louisville	560.4
Turnover Margin (129 ranked)	20	2	0.64	Miami (FL) UCF	1.60	Miami (FL)	1.60
Turnovers Gained (129 ranked)	42	4	18	Central Mich.	29	Miami (FL)	27
Turnovers Lost (129 ranked)	21		11	LSU Alabama	7 7	Wake Forest	8
							1







## VIRGINIA TECH HOKIES

Statistic	Player	National Rank	Conference Rank	Value	National Leader	Value	Conference Leader	Value
All Purpose (200 ranked)	Cam Phillips Travon McMillian	156 194	19 24	83.45 76.73	Rashaad Penny, San Diego St.	223.82	Nyheim Hines, NC State	140.91
Blocked Kicks (2 ranked)					Justin Lawler, SMU	3	Brian Burns, Florida St. Mike Ramsay, Duke	2 2
Combined Kick Returns (200 ranked)	Greg Stroman Travon McMillian	69 128	10 12	384 240	Michael Walker, Boston College	973	Michael Walker, Boston College	973
Completion Percentage (103 ranked)	Josh Jackson	53	5	0.599	Baker Mayfield, Oklahoma	0.708	Kelly Bryant, Clemson	0.662
Completions Per Game (100 ranked)	Josh Jackson	49	8	18.18	Luke Falk, Washington St.	29.09	Eric Dungey, Syracuse	25.00
Field Goal Percentage (103 ranked)	Joey Slye	79	7	0.682	Eddy Pineiro, Florida	0.941	Blanton Creque, Louisville	0.857
Field Goals Per Game (134 ranked)	Joey Slye	23	2	1.50	Matt Gay, Utah	2.27	Cole Murphy, Syracuse	1.82
Forced Fumbles (55 ranked)	Tremaine Edmunds	26	2	0.27	Dante Sawyer, South Carolina	0.50	James Hearns, Louisville	0.36
Fumbles Recovered (18 ranked)	Trevon Hill	18	1	2	Brian Keyes, UNLV	4	7 players tied	2
Interceptions Per Game (127 ranked)	Greg Stroman Reggie Floyd Terrell Edmunds	29 73 127	4 10 18	0.4 0.3 0.2	Joshua Jackson, Iowa	0.6	Lukas Denis, Boston College	0.5
Kickoff Return TDs (13 ranked)					Tony Pollard, Memphis Marcus Green, LaMonroe Isaiah Harper, Old Dominion	3 3 3	Anthony Ratliff-Williams, North Carolina	2
Kickoff Returns (105 ranked)					Tony Pollard, Memphis	40.7	Joe Reed, Virginia	28.6
Passes Defended (42 ranked)	Greg Stroman	15	3	1.4	Joshua Jackson, Iowa	2.2	Juan Thornhill, Virginia	1.5
Passing Efficiency (103 ranked)	Josh Jackson	42	4	138.9	Baker Mayfield, Oklahoma	199.3	John Wolford, Wake Forest	163.5
Passing TDs (151 ranked)	Josh Jackson	31	5	18	Drew Lock, Missouri	38	Kurt Benkert, Virginia	25
Passing Yards (130 ranked)	Josh Jackson	33	6	2,600	Mason Rudolph, Oklahoma St.	4,115	Lamar Jackson, Louisville	3,273
Passing Yards Per Game (130 ranked)	Josh Jackson	39	7	236.4	Mason Rudolph, Oklahoma St.	374.1	Lamar Jackson, Louisville	297.5
Passing Yards per Completion (103 ranked)	Josh Jackson	32	4	13.00	Baker Mayfield, Oklahoma	16.38	Lamar Jackson, Louisville	14.48
Points Responsible For (192 ranked)	Josh Jackson Joey Slye	43 139	7 16	132 79	Mason Rudolph, Oklahoma St.	246	Lamar Jackson, Louisville	242
Points Responsible For Per Game (200 ranked)	Josh Jackson Joey Slye	47 125	7 15	12.0 7.9	Mason Rudolph, Oklahoma St.	22.4	Lamar Jackson, Louisville	22.0
Punt Return TDs (10 ranked)	Greg Stroman	2	1	2	Dante Pettis, Washington	4	Quadree Henderson, Pittsburgh Greg Stroman, Virginia Tech	2 2
Punt Returns (45 ranked)	Greg Stroman	13	5	12.0	Dante Pettis, Washington	20.5	Michael Walker, Boston College	14.2
Punting (104 ranked)	Oscar Bradburn	41	8	42.7	Michael Dickson, Texas	48.0	A.J. Cole, NC State	44.7
Receiving TDs (194 ranked)	Cam Phillips Sean Savoy Travon McMillian	39 136 194	5 15 25	7 4 3	David Sills, West Virginia	18	Greg Dortch, Wake Forest	9
Receiving Yards (200 ranked)	Cam Phillips	22	3	918	Michael Gallup, Colorado St.	1,345	Steve Ishmael, Syracuse	1,160
Receiving Yards Per Game (199 ranked)	Cam Phillips	29	3	83.5	James Washington, Oklahoma St.	119.7	Steve Ishmael, Syracuse	105.5
Receptions Per Game (198 ranked)	Cam Phillips Sean Savoy	19 164	4 18	6.2 3.5	Trey Quinn, SMU	9.1	Steve Ishmael, Syracuse	8.5
Rush Yards Per Carry (162 ranked)					Khalil Tate, Arizona	10.60	Lamar Jackson, Louisville	6.77
Rushing TDs (189 ranked)	Josh Jackson	189	26	4	Devin Singletary, Fla. Atlantic	24	Lamar Jackson, Louisville Taquon Marshall, Georgia Tech	17 17
Rushing Yards (200 ranked)	Travon McMillian	198	24	434	Rashaad Penny, San Diego St.	1,824	Lamar Jackson, Louisville	1,287
Rushing Yards Per Game (200 ranked)					Bryce Love, Stanford	172.3	Lamar Jackson, Louisville	117.0
Sacks (60 ranked)					Joe Ostman, Central Mich. Ja'Von Rolland-Jones, Arkansas St.	1.22 1.22	Bradley Chubb, NC State	0.91
Scoring (194 ranked)	Joey Slye	48	6	7.9	Devin Singletary, Fla. Atlantic	13.6	Taquon Marshall, Georgia Tech	10.4
Solo Tackles (45 ranked)					Joe Dineen Jr., Kansas	7.6	Parris Bennett, Syracuse	5.4
Tackles For Loss (34 ranked)					Sutton Smith, Northern III.	2.5	Bradley Chubb, NC State	2.2
Total Interceptions (53 ranked)	Greg Stroman Reggie Floyd	10 53	2 9	4 3	Joshua Jackson, Iowa	7	Lukas Denis, Boston College	5
Total Offense (200 ranked)	Josh Jackson	38	6	257.8	Lamar Jackson, Louisville	414.5	Lamar Jackson, Louisville	414.5
Total Points Scored (136 ranked)	Joey Slye	67	8	79	Devin Singletary, Fla. Atlantic	150	Lamar Jackson, Louisville Taquon Marshall, Georgia Tech	102 102
Total Tackles (497 ranked)	Tremaine Edmunds Andrew Motuapuaka Mook Reynolds Terrell Edmunds Reggie Floyd	49 119 224 289 339	5 16 28 33 39	8.5 7.5 6.4 5.9 5.5	Frank Ginda, San Jose St.	13.6	Micah Kiser, Virginia	10.5
Total Touchdowns (150 ranked)	Cam Phillips	150	18	7	Devin Singletary, Fla. Atlantic	25	Lamar Jackson, Louisville Taquon Marshall, Georgia Tech	17 17
Yards per Pass Attempt (103 ranked)	Josh Jackson	39	4	7.78	Baker Mayfield, Oklahoma	11.60	John Wolford, Wake Forest	8.91
Yards per Reception (200 ranked)	Cam Phillips	173	14	13.50	Byron Pringle, Kansas St.	25.18	Ricky Jeune, Georgia Tech	22.04