VIRGINIA TECH 2017 FOOTBALL

AMERICA'S LONGEST ACTIVE BOWL STREAK - 25 STRAIGHT | 11 CONFERENCE TITLES | HOME OF THE #LPD - 802.0 SACKS & 371 INTS LEAD FBS SINCE 1996 | 100% GRADUATION RATE OF SENIORS SINCE

7-3, 3-3 ACC





4-6,2-4 ACC

| | Date | Saturday, Nov. 18 12:20 PM Blacksburg, Va. |
|---|----------------|--|
| 묘 | Time | 12:20 PM |
| Z | Location | Blacksburg, Va. |
| | Venue | Lane Stadium |
| | Capacity | 65,632 |
| | Series Record. | Virginia Tech, 9-7 |
| | Last Meeting | 65,632 Virginia Tech, 9-7 10/27/16 |
| | | |

HOKIES CELEBRATE SENIOR DAY VS. PITT

- Virginia Tech hosts Pitt on Saturday as the Hokies will honor 17 seniors in pregame ceremonies.
- VT is coming off a 28-22 loss at GT (11/11), while Pitt teams categories. suffered a 34-31 home loss on Thursday vs. UNC (11/9). VT's Greg Str.
- VT posted a 39-36 win at Pitt (10/27/16), while the Panthers registered a 17-13 win in Blacksburg (10/3/15) in the last two meetings between the two squads.
- Tech is 14-3 under Justin Fuente against unranked foes.
- Since VT joined the ACC in 2004, the Hokies are 61-11 at home against unranked ACC opponents.
- Both VT and Pitt defeated Duke and lost to GT.

THE #LPD DEFENDS LANE STADIUM

Among Power Five schools, only Penn State (7.8 ppg) is allowing fewer points at home than VT (8.2 ppg). Penn State DC Brent Pry served as a graduate assistant under VT DC Bud Foster from 1995-97.

P5 LEADERS - HOME SCORING DEFENSE. 2017

| | Teams | PPG | Record | 10 Pts or Les | | |
|----|---------------|------|--------|---------------|--|--|
| 1. | Penn State | 7.8 | 6-0 | 3 games | | |
| 2. | Virginia Tech | 8.2 | 4-1 | 4 games | | |
| 3. | Clemson | 9.0 | 6-0 | 4 games | | |
| 4. | Alabama | 10.3 | 6-0 | 5 games | | |
| 5. | Washington | 11.2 | 5-0 | 3 games | | |
| | | | | | | |

- Since joining the ACC in 2004, Tech is 67-6 when holding foes to 21 points or less at Lane Stadium, including wins in 19 of its last 21 ACC home games.
- Pitt has lost five straight games when scoring 21 points or fewer, including an 0-4 mark in 2017.
- Tech is 9-2 at Lane Stadium under Fuente and is seeking to register five home wins for a second straight season.

THE #LPD LEADS USA FROM #SACKSBURG

- Since 1996, no FBS team owns more sacks than Virginia Tech (802.0).
- The #LPD leads the ACC and is sixth in the country in scoring defense (14.8 ppg).
- Since Bud Foster took over sole duties as Tech's DC in 1996, only Alabama (16.2) and Ohio State (16.6) have allowed fewer PPG than Virginia Tech (17.6).

FBS LEADERS - SCORING DEFENSE, 2017

| | Teams | PPG | Record |
|----|---------------|------|--------|
| 1. | Alabama | 11.2 | 10-0 |
| 2. | Washington | 13.0 | 8-2 |
| 3. | Wisconsin | 13.4 | 9-0 |
| 4. | Penn State | 13.9 | 8-2 |
| 5. | Georgia | 14.5 | 8-1 |
| 6. | Virginia Tech | 14.8 | 7-3 |

- Since joining the ACC in 2004, Tech is 22-3 at home when registering 4.0 or more sacks, including a 4-0 mark under under Fuente.
- VT leads the ACC in pass def, (174.0 ypg), is second in total def. (310.6) and third in rush def. (136.6).

BEAMER BALL LIVES HERE!

- Tech's tradition of special teams excellence is alive and well as Tech leads or is tied for the ACC lead in five special teams categories.
- VT's Greg Stroman and Pitt's Quadree Henderson are the only two ACC players with two punt return TDs in 2017.
- Stroman and Henderson both own four career PR TDs.
- Only Oklahoma (62) and Auburn (54) have more touchbacks on kickoffs than Virginia Tech (51) & Arizona (51).

ACC LEADERS - VT'S SPECIAL TEAMS RANKINGS

| Stat | ACC Rank | Total |
|-------------------|----------|-------|
| KO/PR Yds Allowed | 1st | 281 |
| KO Yds Allowed | 1st | 245 |
| Touchbacks - KOs | 1st | 51 |
| Opp, KO Returns | T1st | 13 |
| Punt Return TDs | T1st | 2 |
| Net Punting | 2nd | 40.6 |
| PR Yds Allowed | 3rd | 36 |

YOU GO, G-STRO!

- With a 24-yard INT return TD at Georgia Tech (11/11), CB Greg Stroman now has six career return TDs (four PRs, 1 INT, 1 FR), needing one more to tie CB DeAngelo Hall (7) for the VT record.
- Stroman is tied for second in VT history with four career punt return TDs only Hall (5) has more.
- Stroman's four PR TDs have come over his last 22 games. He's averaged a TD once every 14.8 returns over that span.
- Only Washington's Dante Pettis owns more punt return yards (412) and TDs (2) this season than Stroman. Three of the top five players on the below list hail from the ACC.

P5 LEADERS - PUNT RETURN YARDS

| | Player | Team | Yards | TDs | Avg. |
|----|------------------|----------------|-------|-----|------|
| 1. | Dante Pettis | Washington | 412 | 4 | 21.7 |
| 2. | Greg Stroman | Virginia Tech | 370 | 2 | 12.3 |
| 3. | Michael Walker | Boston College | 356 | 0 | 14.2 |
| 4. | Ray-Ray McCloud | Clemson | 288 | 1 | 13.7 |
| 5. | DeAndre Tompkins | Penn State | 269 | 1 | 14.9 |
| | | | | | |

• Stroman (1,081) needs 216 more punt return yards to overtake Eddie Royal (1,296) for the all-time lead in Tech history.

MORE KEY SCORING STATS ON VT, PITT

- Dating back to 1996, Tech is 77-3 at Lane Stadium when scoring 30 points or more, including a 21-2 mark vs. ACC foes and a 7-0 record under Fuente.
- VT is 13-1 under Fuente when scoring 30+ points.
- Pitt has lost six straight games when permitting 30+points and eight of its last 10 such games.

CAM PHILLIPS ON VERGE OF ANOTHER VT RECORD

- WR Cam Phillips is VT's all-time leading receiver with history with 225 catches and has a catch in a VT-record 37 straight games.
- Phillips owns 2,864 receiving yards to rank third in VT history, needing 103 more to overtake WR Isaiah Ford (2,967) for the school record.
- Tech is 5-1 when Phillips registers a 100-yard rec. game.

VT RECORD BOOK - CAREER RECEIVING YARDS

| Player | Yards | Recs | TDs | Years |
|-------------------|--------|------|-----|------------|
| 1. Isaiah Ford | 2,967* | 210 | 24* | 2014-16 |
| 2. Jarrett Boykin | 2,884 | 184 | 18 | 2008-11 |
| 3. Cam Phillips | 2,864 | 225* | 16 | 2014-pres. |
| *VT career record | | | | |

THIRD-DOWN DOMINANCE BY THE #LPD

- Only Michigan (23.7%), WSU (25.0) and Syracuse (22.0) are holding foes to a lower third-down conversion rate than VT (24.8).
- Only Georgia Tech (148) has permitted fewer first downs than Virginia Tech (151). Those 151 first downs allowed are the seventh-lowest mark among P5 squads.
- The #LPD has allowed 65 passing first downs. Among P5 teams, only Mississippi State (52) and Michigan (56) have allowed fewer.

P5 LEADERS - THIRD-DOWN DEFENSE, 2017

| | Team | % | Atts-Conv | Record |
|----|----------------|------|-----------|--------|
| 1. | Michigan | 23.7 | 32-135 | 8-2 |
| 2. | Washington St. | 25.0 | 37-148 | 9-2 |
| 3. | Syracuse | 25.4 | 34-134 | 4-6 |
| 4. | Virginia Tech | 25.7 | 38-148 | 7-3 |
| 5. | Georgia Tech | 27.1 | 32-118 | 5-4 |

OB JOSH JACKSON = TOP FROSH OB IN USA

- QB Josh Jackson's 17 TD passes and 2,382 passing yards are the most ever by a VT freshman and are the most of any FBS freshman.
- Jackson's 143.8 rating is second among FBS freshmen behind only Georgia QB Jake Fromm (163.4) and ranks third in the ACC.

FRESHMEN POWER FIVE LEADERS, PASSING YARDS

| Quarterback Josh Jackson | | Yards 2,382 | Comp % 61.6 | Rating 143.8 | TDs 17 |
|-----------------------------|-----|----------------|----------------|-----------------|-----------|
| Jake Fromm | UGA | 1,643 | 60.7 | 163.4 | 16 |
| J. Blackmon | FSU | 1.493 | 56.3 | 121.6 | 9 |

- Jackson ranks sixth in the ACC in total offense (258.6 ypg).
- WR Cam Phillips is fifth in the ACC in receiving ypg (80.1) and receptions (60).
- Tech is tied for second in the ACC with NC State, owning a +6 (16 takes/10 gives) turnover differential.

#LPD BEST IN THE USA IN RED ZONE

- The #LPD leads the nation in fewest Red Zone scores allowed (14 9 TDs, 5 FGs).
- VT leads the ACC in Red Zone defense (70.0 opp. scoring pct.) and trails only TCU (68.2%) among Power Five squads.
- VT has permitted five rushing TDs in the Red Zone. Only Wisconsin (3), TCU (4), Clemson (4) and Miami (4) have allowed fewer among Power Flve squads.
- Tech is tied with Alabama, TCU and Washington for fifth among P5 programs with six overall rushing TDs allowed.

P5 LEADERS - RED ZONE SCORÉS ALLOWED, 2017 Team Scores (TDs/FGs) Pct.

| | ieam | Scores (IDS/FGS) | PCt. | Irips |
|----|-----------------|------------------|------|-------|
| 1. | Virginia Tech | 14 (9/5) | 70.0 | 20 |
| 2. | TCŪ | 15 (10/5) | 68.2 | 22 |
| 3. | Mississippi St. | 16 (10/6) | 76.2 | 21 |
| 4. | Duke | 16 (12/4) | 84.2 | 19 |
| _ | 41.1 (0.1 | | | |

5. Alabama/Georgia/Washington tied with 17

THE COACHING MATCHUP

| Virginia Tech | School | Pitt |
|----------------------|---------------------|----------------------|
| Justin Fuente | Coach | Pat Narduzzi |
| Murray State (1999) | Alma Mater | Rhode Island (1990) |
| 17-7 (Second Season) | Record at School | 20-16 (Third Season) |
| 43-30 (Sixth Season) | Overall Record | 20-16 (Third Season) |
| 1-0 | Record vs. Opponent | |
| 1-0 | Record vs. Coach | 0-1 |

| Justin Fuente | At Tech | Career |
|--------------------------|---------|--------|
| vs. ACC | | 9-5 |
| at home | | 24-12 |
| at home vs. ACC | | 5-2 |
| In the state of Virginia | | 9-2 |
| In home finales | | 4-1 |

VIRGINIA TECH VS. PITT: INSIDE THE SERIES

- Saturday will be the 17th game in the all-time series between the Hokies and the Panthers.
- The two programs have met in every season the past five years and Pitt has won six of the last eight
- Virginia Tech enters Saturday's game not ranked in the AP Top 25 for the first time since last season vs. Virginia (11/26/16).
- When unranked, the Hokies are 3-2 all-time vs. Pitt.
- Tech has dropped its last two meetings with the Panthers when unranked, their last win was a 34-17 victory in Blacksburg (10/26/96).
- Saturday marks the first time Tech will play Pitt in its final home game of the season.
- The Hokies are 8-2 over their last 10 season finales at Lane Stadium.
- Head coach Justin Fuente is currently on his longest losing streak since dropping three straight games in 2015.

Games Played - in the series: 16 Series Started: 1993

Overall Record: 9-7 Home: 5-2 Away: 4-5 Last 10 meetings: 4-6 (below) Neutral: 0-0 *ACC: 2-2

| Date | Ranked VT/Opp | Location | Score |
|--------------------|---------------|-------------------|----------|
| Thu., Oct 27, 2016 | 25 / - | Pittsburgh, Pa. * | W, 39-36 |
| Sat., Oct 3, 2015 | -/- | Blacksburg, Va. * | L, 13-17 |
| Thu., Oct 16, 2014 | - / - | Pittsburgh, Pa. * | L, 16-21 |
| Sat., Oct 12, 2013 | 24 / - | Blacksburg, Va. * | W, 19-9 |
| Sat., Sep 15, 2012 | 13 / - | Pittsburgh, Pa. | L, 17-35 |
| Sat., Nov 8, 2003 | 5 / 25 | Pittsburgh, Pa. | L, 28-31 |
| Sat., Nov 2, 2002 | 3 / - | Blacksburg, Va. | L, 21-28 |
| Sat., Nov 3, 2001 | 12 / - | Pittsburgh, Pa. | L, 7-38 |
| Sat., Oct 28, 2000 | 2 / - | Blacksburg, Va. | W, 37-34 |
| Sat., Oct 30, 1999 | 3 / - | Pittsburgh, Pa. | W, 30-17 |

| | Tech | Opponent |
|----------------------------|-----------|-----------|
| Total Points (Average) | 445 (28) | 364 (23) |
| Most Points Scored | 63 (1993) | 38 (2001) |
| Fewest Points Scored | 7 (2001) | 7 (1998) |
| Shutouts By | - | - |
| Largest Margin of Victory | 42 (1993) | 31 (2001) |
| Smallest Margin of Victory | 3 (2000) | 3 (2003) |

Tech's Top performances - last 10 matchups

Pass Yards: 406, Jerod Evans (2016) Completions: 26, Michael Brewer (2014) Rush Atts: 30, Kevin Jones (2003) Rush Yards: 245, Kevin Jones (2003) Receptions: 10, Isaiah Ford (2016) Rec. Yards: 145, Bucky Hodges (2016) Tackles: 17, Ben Taylor (2001) Sacks: 3 (2x), last Eric Green (2000) INTs: 1, multiple (last Mook Reynolds, 2016) BrUps: 3 (3x), last, Kyle Fuller (2013)

VIRGINIA TECH-PITT CONNECTIONS

• Pitt wide receivers coach Kevin Sherman is a native of the New River Valley (Radford) and coached receivers at Virginia Tech from 2006-12.

• Sheman mentored some of Tech's all-time great wideouts including Jarrett Boykin, Danny Coale, Eddie

Royal and Josh Morgan. During Sherman's seven-year tenure in Blacksburg, Virginia Tech went bowling each season (including four BCS bids), captured three ACC titles and compiled a 70-25 record (.737).

 Pitt director of recruiting Mark Diethorn graduated from Virginia Tech in 2007 with a bachelor's degree in business information technology and operations management.



BROADCAST INFORMATION

| Television | ACC Network |
|---------------------------|-------------------|
| Play-by-Play | Brock Bowling |
| Analyst | Renaldo Wynn |
| National Radio | SiriusXM |
| Sirius | 112 |
| $XM.\dots\dots\dots\dots$ | 194 |
| Internet | 956 |
| Local Radio Virginia | Tech IMG Sports |
| Play-by-Play | Jon Laaser |
| Analyst | Mike Burnop |
| Sideline | Andrew Allegretta |
| In Stadium Broadcast | 105.3 FM |
| Digital Hokie | Sports & TuneIn |
| (VTfeed; free on download | aded apps) |

2017 SCHEDULE

| l | DATE | OPP. (TV) TIME | /RESULT |
|---|--------|--------------------------|------------|
| l | 9/3 | vs. West Virginia (ABC) | W, 31-24 |
| l | 9/9 | Delaware (ACCN) | W, 27-0 |
| l | 9/16 | at East Carolina (CBSSN) | W, 64-17 |
| l | 9/23 | Old Dominion (ACCN) | W, 38-0 |
| l | 9/30 | Clemson* (ABC) | L, 31-17 |
| l | 10/7 | at BC* (ESPN2) | W, 23-10 |
| l | 10/21 | North Carolina* (ESPN2) | W, 59-7 |
| l | 10/28 | Duke* (ACCN) | W, 24-3 |
| l | 11/4 | at Miami* (ABC) | L, 28-10 |
| l | 11/11 | at Georgia Tech* (ACCN) | L, 28-22 |
| l | 11/18 | Pitt* (ACCN) | 12:20 p.m. |
| l | 11/24 | at Virginia* | TBA |
| l | *ACC (| Game | |

ACC STANDINGS

| COASTAL | Conf. | Overall |
|----------------|-------|---------|
| Miami | 6-0 | 9-0 |
| Georgia Tech | 4-3 | 5-4 |
| Virginia Tech | 3-3 | 7-3 |
| Virginia | 3-3 | 6-4 |
| Pitt | 2-4 | 4-6 |
| Duke | 1-5 | 4-6 |
| North Carolina | 1-6 | 2-8 |

| ATLANTIC | Conf. | Overall |
|----------------|-------|---------|
| Clemson | 7-1 | 9-1 |
| NC State | 5-1 | 7-3 |
| Wake Forest | 3-3 | 6-4 |
| Louisville | 3-4 | 6-4 |
| Boston College | 3-4 | 5-5 |
| Florida State | 3-5 | 3-6 |
| Syracuse | 2-4 | 4-6 |

QUICK FACTS

| Location: Blacksburg, Va. Founded: 1872 |
|---|
| Enrollment: 31,000+ |
| President: Dr. Tim Sands |
| Director of Athletics: Whit Babcock |
| Nickname: Hokies |
| Colors: Chicago Maroon & Burnt Orange |
| Stadium:Lane Stadium/Worsham Field |
| Head Coach: Justin Fuente – 2nd season |
| 2016 Record:10-4 (Belk Bowl Champs) |

JUSTIN FUENTE @CoachFuente



HEAD COACH - 2ND SEASON

2016 ACC COACH OF THE YEAR



THE FUENTE FILE

| Coaching Exp.: 17th | season, 2nd at Tech |
|---------------------------|------------------------|
| Head Coach: 6th | season, 2nd at Tech |
| Record at Tech: | 17-7 |
| Record at Memphis: | 26-23 |
| Overall Record: | 43-30 |
| Hometown: | Tulsa, Oklahoma |
| High School: | Union (1995) |
| College: | Murray State (1999) |
| Playing Exp: | Oklahoma (1995-96) |
| Mu | rray State (1997-98) |
| Family: | Wife - Jenny |
| Daughters - Cecili | a, Caroline, Charlotte |

COACHING HISTORY

| Year | School | Position |
|---------|----------------|-----------------|
| 2016- | Virginia Tech | Head Coach |
| 2012-15 | Memphis | Head Coach |
| 2009-11 | TCU | Co-Offensive |
| | | Coordinator/QBs |
| 2007-08 | TCU | Running Backs |
| 2004-06 | Illinois State | Offensive |
| | | Coordinator/QBs |
| 2001-03 | Illinois State | Quarterbacks |

BOWL GAMES/PLAYOFF COACHED (9 GAMES)

| 2016 | Belk | Virginia Tech |
|------|--------------|---------------|
| 2015 | Birmingham* | Memphis |
| 2014 | Miami Beach | Memphis |
| 2011 | Poinsettia | TCU |
| 2010 | Rose | TCU |
| 2009 | Fiesta | TCU |
| 2008 | Poinsettia | TCU |
| 2007 | Texas | TCU |
| 2006 | FCS Playoffs | Illinois St. |
| | */ ' | |

*Joined VT prior to bowl game

- Fuente and his entire staff return for their second season at Virginia Tech after a remarkable debut campaign in Blacksburg
- The consensus 2016 ACC Coach of the Year, Fuente was also named the top first-year FBS head coach in the nation by the Football Writers Assocation of America, sharing that honor with USC's Clay
- Tech finished the 2016 season ranked No. 16 in both the AP Poll and the Coaches Poll, marking the highest final mark for the Hokies since 2010 (No. 16 AP, No. 15 Coaches).
- Virginia Tech, Penn State, Colorado, West Virginia and Western Michigan all finished in the AP Top 25 after getting zero votes in the AP Preseason Poll.
- Tech's 10 wins were the team's most since 2011 and the most ever by a first-year Virginia Tech head coach, surpassing the previous mark of nine wins by C.P. Miles in 1905.
- Fuente led Tech to its sixth ACC Coastal Division Title and its first since 2010, sending the Hokies to the ACC Championship Game where Tech lost a narrow 42-35 decision to eventual national champion Clemson.
- The Hokies did not lose consecutive games under Fuente in 2016 as the Hokies extended the nation's longest active bowl streak with their 24th straight appearance.
- Under Fuente, the Hokies also extending their winning streak against Virginia to 13 straight games.
- Virginia Tech's 35-24 victory over Arkansas in the Belk Bowl marked the largest comeback in school history. The Hokies were down 24-0 at halftime before scoring 35 unanswered points en route to victory, making Fuente the initial coach to guide the Hokies to a bowl victory in his debut season.
- The Hokies broke 10 offensive single-season records in 2016, most notably registering school marks for points (490), total first downs (330), TD passes (31), passing yards (3,660) and yards of total offense (6,223).
- Among ACC squads, only Clemson (26.9) averaged more first downs per game than Virginia Tech (23.6) in 2016.
- The Hokies also returned to their dominant defensive ways in Fuente's debut campaign as Tech ranked second in the nation in third-down defense (27.5%), while ranking fourth among Power Five squads in tackles for loss (113.0) and fifth in opponent completion percentage (50.1).
- Virginia Tech also experienced a special teams' resurgence as the Hokies returned to its Beamer Ball roots, blocking four kicks (three FGs, one punt), while registering TDs on a punt return and a blocked FG return.

PROMINENT QB PUPILS

Paxton Lynch (Memphis): D1-2016 (26th overall), Denver - Completed 555 of 856 (64.8%) of his passes for 6,807 yards with 50 TDs and 13 INTs in 2014-15.

Andy Dalton (TCU): D2-2011 (35th overall), Cincinnati – Two-time Pro Bowler completed 63.8 percent (408 of 639) of his passes for 5,613 yards with 50 TDs and 14 INTs at TCU (2009-10). In 93 career regular season starts, has thrown for 22,214 yards with 142 TDs and 81 INTs, leading the Bengals to five playoff berths.

Casey Pachall (TCU) - Completed 66.5 percent of his throws (228 of 343) with 25 TDs and seven INTs in 2011

TAKING OVER A WINNING PROGRAM

Virginia Tech head coach Justin Fuente became the seventh head coach in FBS history to take over a program that had at least 23 consecutive winning seasons before taking the reins. Below

| is the co | implete list and the | wins for the new coach in his first season. | | |
|--------------|----------------------|---|----------------------|------|
| Years | School | Prior Coaches | New Coach | Wins |
| 36 | Nebraska | Bob Devaney/Tom Osborne | Frank Solich | 9 |
| 33* | Florida State | Bobby Bowden | Jimbo Fisher | 10 |
| 25 | Alabama | Bear Bryant | Ray Perkins | 8 |
| 23 | Oklahoma | Jim Mackenzie/Chuck Fairbanks/Barry Switzer | Gary Gibbs | 7 |
| 23 | Michigan | Bo Schembechler/Gary Moeller/Lloyd Carr | Rich Rodriguez | 3 |
| 23 | Florida | Six coaches during the span^ | Will Muschamp | 7 |
| 23 | Virginia Tech | Frank Beamer | Justin Fuente | 10 |
| | | | | |

- Galen Hall, Gary Darnell, Steve Spurrier, Ron Zook, Charlie Strong, Urban Meyer
- Due to NCAA sanctions, the 2006 and 2007 seasons resulted in vacated wins, but were winning seasons before the penalties.

MOST TECH COACHING WINS

OVER FIRST TWO SEASONS

| Coach | Wins | Seasons |
|--------------------------------|------|---------|
| 1. Justin Fuente | 17 | 2016- |
| 2. B.C. Cubbage | 15 | 1921-22 |
| 3. C.P. Miles | 14 | 1905-06 |
| 4. Charles Bernier | 13 | 1917-18 |
| Jimmy Sharpe | 12 | 1974-75 |
| Henry B. Redd | 12 | 1932-33 |
| Branch Bocock | 12 | 1909-10 |
| 8. A.F. Gustafson | 10 | 1926-27 |

CAREER/ACTIVE STARTS CHART

| | 2017 | Streak | Career |
|----------------|------|--------|--------|
| Carroll, C. | 1 | - | 2 |
| Chung, K. | 10 | 10 | 13 |
| Cunningham, C. | 1 | - | 3 |
| Clark, J. | 1 | - | 1 |
| Gallo, E. | 10 | 21 | 35 |
| Jackson, J. | 10 | 10 | 10 |
| Keene, D. | 10 | 10 | 10 |
| Kumah, E. | 6 | 5 | 6 |
| McMillian, T. | 8 | 2 | 21 |
| Murphy, H. | 2 | - | 2 |
| Nijman, Y. | 8 | - | 22 |
| Osterloh, P. | 2 | 2 | 2 |
| Peoples, S. | 2 | - | 8 |
| Pettit, C. | - | - | 3 |
| Pfaff, B. | 10 | 10 | 10 |
| Phillips, C. | 10 | 12 | 42 |
| Savoy, S. | 9 | 9 | 9 |
| Teller, W. | 10 | 22 | 40 |

STARTED EVERY GAME IN 2017

· Chung, Gallo, Jackson, Keene, Pfaff, Phillips and Teller.

LONGEST ACTIVE STREAKS

- Teller 22
- Gallo 21
- Phillips 12

TOP 20 CONSECUTIVE SCORING TEAMS

- Virginia Tech has scored in 293 straight games dating back to the 1995 season.
- The streak is the sixth-longest streak ever in the history of the NCAA by an FBS school & is now the fourth-longest active streak.

| Rk. | School | Years (| ames |
|-----|--------------------|---------|------|
| 1. | Florida | 1988- | 370 |
| 2. | Michigan | 1984-14 | 365 |
| 3. | BYU | 1975-03 | 361 |
| 4. | TCU | 1992- | 317 |
| 5. | Air Force | 1992-17 | 306 |
| 6. | Virginia Tech | 1995- | 293 |
| 7. | Tennessee | 1994-17 | 289 |
| 8. | Georgia | 1995- | 285 |
| 9. | Ohio State^ | 1993-16 | 283 |
| 10. | Texas | 1980-04 | 282 |
| 11. | Nebraska | 1996- | 281 |
| 12. | Washington State | 1984-08 | 280 |
| 13. | Washington | 1981-04 | 271 |
| 14. | Oregon | 1985-07 | 267 |
| 15. | Boise State | 1997- | 261 |
| 16. | Georgia Tech | 1997- | 259 |
| 17. | Texas Tech | 1997- | 256 |
| 18. | Oklahoma | 1998- | 250 |
| 19. | Colorado | 1988-08 | 242 |
| 20. | Kansas State | 1996-15 | 234 |
| | | | |

Bold = active streak ^ = 13 games vacated by NCAA

OFFENSE

JACKSON ALL-TIME AMONG VIRGINIA TECH FRESHMEN QB LEADERS

- QB Josh Jackson became only the fourth freshman to make four or more starts at quarterback for the Hokies since Frank Beamer's first season in 1987, joining Will Furrer, Michael Vick and Tyrod Taylor.
- Taylor started in five games in 2007 but he appeared in 11 of the Hokies 14 games that season.
- Along with breaking Tech's freshman QB records in passing yards and passing TDs, Jackson also holds the freshman mark with seven 200-yard passing games.

| Passing Yards | | | Passing TDs | | | Passer Rating | | |
|-------------------|------|-------|-------------------------------|------|-----|--------------------------------|------|--------|
| Player | Year | Yards | <u>Players</u> | Year | TDs | Players | Year | Rating |
| 1. Josh Jackson | 2017 | 2382 | 1. Josh Jackson | 2017 | 17 | 1. Michael Vick | 1999 | 179.2 |
| 2. Michael Vick | 1999 | 1840 | 2. Michael Vick | 1999 | 12 | 2. Josh Jackson | 2017 | 143.8 |
| 3. Will Furrer | 1988 | 1384 | Will Furrer | 1988 | 6 | Tyrod Taylor | 2007 | 119.7 |
| 4. Todd Greenwood | 1982 | 987 | Todd Greenwood | 1982 | 6 | 4. Todd Greenwood | 1982 | 115.3 |
| 5. Tyrod Taylor | 2007 | 927 | 5. Tyrod Taylor | 2007 | 5 | 5. Will Furrer | 1988 | 83.2 |

SAVOY'S SIZZLING FRESHMAN SEASON

- Freshman WR Sean Savoy has come in and made an immediate impact in the Virginia Tech receiving corps as he's hauled in 37 passes for 447 yards, good enough for a 12.1 yards per catch average.
- He earned ACC Rookie of the Week honors after setting career highs with nine catches and 139 receiving yards at Boston College (10/7), the most for a Virginia Tech true freshman since at least 1987.
- The Washington, D.C., native has allowed proved to be a key cog in the running game where he's averaging 5.0 yards per carry and has rushed for two TDs.

FRESHMAN WR RECEIVING TD LEADERS - SINCE 1987

| Player | Year | TDs |
|----------------------------------|------|-----|
| 1. Isaiah Ford | 2014 | 6 |
| 2. Sean Savoy | 2017 | 4 |
| 3. Eddie Royal | 2004 | 3 |
| Cam Phillips | 2014 | 3 |
| Jarrett Boykin | 2008 | 2 |

CAM PHILLIPS: ONE MAN RECORD-BREAKING CREW

- Senior WR Cam Phillips became Virginia Tech's all-time leader in receptions when he caught his 211th career pass vs. North Carolina (10/21), passing Isaiah Ford.
- Phillips also holds the school record with 37 consecutive games with a reception.
- His 14 catches at East Carolina (9/16) set a new school record previously held by Donald Snell (vs. Cincinnati, 8/31/85) and Nick Cullen (vs. Southern Miss, 10/27/90) who both registered 13 receptions
- · Phillips' three receiving touchdowns set a career high and were the most receiving TDs by a Virginia Tech player since Bucky Hodges also had three in a triple overtime game vs. Duke (10/24/15).
- Phillips finished with 14 receptions for 189 yards and three touchdown catches.
- Phillips is currently tied with Antonio Freeman for seventh all-time with five career 100-yard receiving

| Career Receiving Yards | | Career Receptions | | Career Receiving TDs | | | | |
|------------------------|---------|-------------------|-------------------|-----------------------------|------|----------------|---------|-----|
| Player | Years | Yards | Players | Years | Rec. | Players | Years | TDs |
| 1. Isaiah Ford | 2014-16 | 2,967 | 1. Cam Phillips | 2014- | 225 | 4. Andre Davis | 1998-01 | 18 |
| 2. Jarrett Boykin | 2008-11 | 2,884 | 2. Isaiah Ford | 2014-16 | 210 | Ricky Scales | 1972-74 | 18 |
| 3. Cam Phillips | 2014- | 2,864 | 3. Jarrett Boykin | 2008-11 | 184 | Jarrett Boykin | 2008-11 | 18 |
| 4. Danny Coale | 2008-11 | 2,658 | 4. Danny Coale | 2008-11 | 165 | 7. Josh Morgan | 2004-07 | 16 |
| 5. Ricky Scales | 1972-74 | 2,272 | 5. Bucky Hodges | 2014-16 | 133 | Cam Phillips | 2014- | 16 |

| Most Receiving Yards - ACC | | Most Receiving YPG - ACC | |
|--------------------------------|-------|--------------------------------|-------|
| Player | Yards | Players | YPG |
| 1. Steve Ishmael, Syracuse | 1131 | 1. Steve Ishmael, Syracuse | 113.1 |
| 2. Kelvin Harmon, NC State | 867 | 2. Greg Dortch, Wake Forest | 90.2 |
| 3. Ervin Phillips, Syracuse | 826 | 3. Kelvin Harmon, NC State | 86.7 |
| 4. Cam Phillips, Virginia Tech | 801 | 4. Ervin Phillips, Syracuse | 82.6 |
| 5. Olamide Zaccheaus, Virginia | 727 | 5. Cam Phillips, Virginia Tech | 88.1 |
| Most Receiving TDs - ACC | | 100-Yard Receiving Games - ACC | |
| Players | TDs | Players | No. |
| Greg Dortch, Wake Forest | 9 | 1. Steve Ishmael, Syracuse | 7 |
| 2. Dez Fitzpatrick, Louisville | 7 | 2. Kelvin Harmon, NC State | 5 |
| 3. Cam Phillips, Virginia Tech | 6 | 3. Cam Phillips, Virginia Tech | 4 |
| Steve Ishmael, Syracuse | 6 | 4. Greg Dortch, Wake Forest | 3 |
| 5. Three tied with four | 4 | Jaylen Smith, Louisville | 3 |

BREAKING DOWN JOSH JACKSON'S FIRST STARTS

- R-freshman QB Josh Jackson put together some of the best stats for any first-year full-time starting QB and any Tech freshman signal caller.
- With Tech's 38-0 victory vs. Old Dominion (9/23), Jackson became the first Tech QB since Logan Thomas in 2011 to win his first four career starts.
- Before throwing his first career pick vs. ODU, Jackson's 99 straight passing attempts without an interception to start a career was the longest streak since Grant Noel's school record of 108 passes that were thrown in starts between 1999 and 2001.
- Jackson became the first Virginia Tech QB since Grant Noel in 2001 to not throw an interception in his first three career starts after the win over ECU (9/16).
- Jackson's 372 yards in the air at ECU were the most ever by a Hokie freshman in a game and the fifth most by any Virginia Tech quarterback since 1987.

TD TRAVON STEPPING UP IN THE RETURN GAME

- R-Junior RB Travon McMillian has come on as a threat in the return game where he's averaging 26.7 yards per return.
- McMillian collected 208 all-purpose yards at Georgia Tech (11/11) that featured a 70-yard kick return.
- The Woodbridge, Virginia native has logged five total touchdowns this season three receiving, two rushing.
- He's currently tied for 13th at Virginia Tech since 1987 with 23 total TDs.

COLEMAN IS SLY AS FOX

- Redshirt sophomore RB Coleman Fox has been sneaky good out of the backfield for the Hokies where he's averaging 5.9 yards per carry.
- Fox has led the Hokies in rushing three times this season vs. Old Dominion (9/23), vs. Clemson (9/30) and vs. North Carolina (10/21).
- The Salem, Virginia native caught four passes for 13 yards out of the backfield and posted five carries for 39 yards to lead the Hokies vs. Clemson (9/30).
- Fox's breakout game came vs. Old Dominion (9/23) where he rushed for 66 yards on 11 carries. He recorded his first career TD at East Carolina (9/16) on a five-yard run and set a career high with 20 receiving yards vs. North Carolina (10/21).

JACKSON SHINES IN TECH DEBUT

- Making his collegiate debut in a nationally televised primetime matchup against a ranked opponent in an NFL stadium, redshirt freshman QB Josh Jackson helped Virginia Tech retain the Black Diamond Trophy after accounting for 336 yards of total offense and two total TDs.
- Jackson, who threw for 253 yards and rushed for 101 yards, became the first Hokie QB since Logan Thomas in 2013 to pass for 200+ yards and rush for 100+ yards.
- Jackson's rushing total was the most for a Tech QB making his debut since 1987.
- It was the second-most rushing yards for a Hokie QB making his first career start since Al Clark rushed for 119 yards at Rutgers (8/30/97).

| Most Rushing Yards in First Career Game - QBs | | | | | | |
|---|----------------------|--|--|--|--|--|
| Player | Years | | | | | |
| 1. Josh Jackson | 101 vs. WVU, 9/3/17 | | | | | |
| 2. Michael Vick | 54 vs. JMU, 9/4/99 | | | | | |
| 3. Jerod Evans | 46 vs. Liberty, 2016 | | | | | |
| 4. Tyrod Taylor | 44 at LSU, 9/8/07 | | | | | |
| 5. Bryan Randall | 30 vs. UConn, 9/1/01 | | | | | |

| Most Rushing Yards in First Career Start - QBs | | | | | | |
|--|-------------------------|--|--|--|--|--|
| Players | Years | | | | | |
| Al Clark | 119 at Rutgers, 8/30/97 | | | | | |
| 2. Josh Jackson | 101 vs. WVU, 9/3/17 | | | | | |
| Nick Sorensen | 65 vs. UAB, 11/1/97 | | | | | |
| 4. Michael Vick | 54 vs. JMU, 9/4/99 | | | | | |
| Jerod Evans | 46 vs. Liberty, 9/3/16 | | | | | |
| Maurice DeShazo | 46 vs. JMU 9/5/92 | | | | | |
| | | | | | | |

JACKSON JOINS NOTABLE COMPANY OF FRESHMAN QB STARTERS AT TECH

- Redshirt freshman QB Josh Jackson took the first offensive snap of the season for the Hokies on Sept.
 3 vs. West Virginia. It was the first snap of his collegiate career.
- Jackson was the...
 - -The first true or redshirt freshman QB to start a game for the Hokies since Tyrod Taylor vs. Ohio (9/15/07).
 - -The first true or redshirt freshman QB to start a season opener for the Hokies since Michael Vick vs. James Madison (9/4/99).

OFFENSE HAS RECORD THREATENING DAY AT EAST CAROLINA

- The Virginia Tech's offense's 64-point output at East Carolina (9/16) threatened multiple school records.
- 64 points is the Hokies' third-highest point total since 1987 and the most since they scored 66 points vs. Appalachian State (9/3/2011).
- Tech's 41 second-half points vs. ECU tied for the most in program history. The Hokies also scored 41-points in the second half vs. West Virginia (10/12/00).
- Tech's 34 points in the third quarter was one point shy of matching the program record of 35 set in the second quarter at Rutgers (10/9/99) and in the first quarter vs. Arkansas State (8/25/02).
- The Hokies' 675 yards of total offense also tied the program single game record set at Pitt (9/11/93).

TEAM RESULTS FOR OBS SINCE 1987

• Over the past 31 seasons, the Hokies have seen 21 men start a game at quarterback. Below are their results, ranked by wins (min. five starts).

| Name | Years | Record | Pct. |
|--------------------|----------|-----------|------|
| Jackson, Josh | 2017 | 7-3 | .875 |
| Taylor, Tyrod | 2007-10 | 34-8 | .810 |
| Randall, Bryan | 2002-04 | 26-12 | .684 |
| Thomas, Logan | 2011-13 | 26-14 | .650 |
| Vick, Michael | 1999-00 | 21-1 | .955 |
| Druckenmiller, Jim | 1995-96 | 20-4 | .833 |
| DeShazo, Maurice | 1992-94 | 19-14-1 | .586 |
| Glennon, Sean | 2006-08 | 18-8 | .692 |
| Furrer, Will | 1988-91 | 16-18-1 | .486 |
| Clark, Al | 1997-98 | 12-7 | .632 |
| Vick, Marcus | 2005 | 11-2 | .846 |
| Brewer, Michael | 2014-15 | 11-9 | .550 |
| Noel, Grant | 2001-02 | 10-4 | .714 |
| Evans, Jerod | 2016 | 10-4 | .714 |
| Sorensen, Nick | 1997-98 | 3-1 | .750 |
| Motley, Brenden | 2015- | 3-3 | .500 |
| Young, Cam | 1988-89 | 3-3 | .500 |
| Meyer, Dave | 1998-00 | 2-1 | .667 |
| Chapman, Erik | 1987 | 2-9 | .182 |
| Wooten, Rodd | 1989, 91 | 1-2 | .333 |
| Koel, Treg | 1992 | 0-1 | .000 |
| Totals | | 255-127-2 | .667 |

CAREER 100-YARD RECEIVING GAMES

 After registering only two 100-yard receiving games in his three seasons, senior WR Cam Phillips has posted three in five games this season.

| Player | Years | <u>Gms</u> |
|--------------------|---------|------------|
| 1. André Davis | 1998-01 | 10 |
| Jarrett Boykin | 2008-11 | 10 |
| 3. Isaiah Ford | 2014-16 | 8 |
| 4. Danny Coale | 2008-11 | 7 |
| Ricky Scales | 1972-74 | 7 |
| 6. Marcus Davis | 2009-12 | 6 |
| Cam Phillips | 2014- | 6 |
| 8. Antonio Freeman | 1991-94 | 5 |

CAREER 200-YARD PASSING GAMES

 R-Freshman Josh Jackson has already broken the Virginia Tech freshmen record for 200+ yard passing games.

| ı | <u>Player</u> | Years | <u>Gms</u> |
|---|--------------------------------|---------|------------|
| | 3. Jerod Evans | 2016 | 12 |
| | Will Furrer | 1988-91 | 12 |
| | Tyrod Taylor | 2007-10 | 11 |
| | 6. Maurice DeShazo | 1990-94 | 10 |
| | 7. Bryan Randall | 2001-04 | 9 |
| | 8. Michael Vick | 1999-00 | 8 |
| | Sean Glennon | 2004-08 | 8 |
| | Michael Brewer | 2014-15 | 8 |
| | 11. Josh Jackson | 2017- | 7 |
| | | | |

#LPD HOLDS ANOTHER FOE TO 10 POINTS OR LESS

- With the Hokies' 24-3 victory over Duke (10/28), Tech improved to 98-1 when holding opponents to 10 points or fewer since Bud Foster took over as full-time defensive coordinator in 1996.
- Duke became the third ACC foe this season that the Lunch Pail held to 10 points or fewer. Tech has accomplished that feat in back-to-back seasons for the first time since 2009-10.
- The #LPD has held its last three conference opponents to 10 points or less, the longest streak since 2006 when the Hokies did it in four-straight ACC contests.
- The win saw Tech hold an opponent to 10 points or less at Lane Stadium for the fourth time this season, the most since 2007.

#LPD FBS RANKS

| Scoring Defense | | Third-Down Defense | | Red Zone Scores | |
|------------------|------|----------------------|------|------------------|-----|
| School | PPG | School | Pct. | School | No. |
| 1. Alabama | 11.2 | 1. Michigan | 23.7 | 1. Virginia Tech | 14 |
| 2. Washington | 13.0 | 2. Washington St. | 25.0 | 2. TCU | 15 |
| 3. Wisconsin | 13.4 | 3. Syracuse | 25.4 | UTSA | 15 |
| 4. Penn State | 13.9 | 4. Virginia Tech | 25.7 | 4. Army | 16 |
| 5. Georgia | 14.5 | 5. Northern Illinois | 26.9 | Mississippi St. | 16 |
| 6. Virginia Tech | 14.8 | | | | |

PRODUCTIVITY IS PRONOUNCED "MOTUAPUAKA"

- R-Senior LB Andrew Motuapuaka, the player that DC Bud Foster says most epitomizes the values of the Lunch Pail Defense, continues to be arguably the most productive player on the Virginia Tech
- His six career fumble recoveries are the most of any Virginia Tech player since at least 1987.
- Motuapuaka is one of only three Hokies since 1987 to register 25+ career tackles for loss, 10+ sacks and 5+ interceptions.
- He's also the only Tech player since 1987 to register five or more forced fumbles and 5+ fumble recoveries in a career.
- Against North Carolina, Motuapuaka led the Hokies with nine tackles to go along with 1.5 TFL, a pass breakup and his fifth career interception.

CAREER 25+ TFL, 10+ SACKS, 5+ INTS - SINCE 1987

| Player (Years) | TFL | Sacks | INTs |
|----------------------------|------|-------|------|
| Andrew Motuapuaka (2014-) | 29.5 | 10.5 | 5 |
| Xavier Adibi (2004-07) | 30.0 | 11.0 | 8 |
| Brandon Semones (1993-96) | 25.5 | 13.0 | 5 |

TECH'S 4-8 DEFENSE

- R-Sophomore DT Tim Settle (No. 4) and r-junior DT Ricky Walker (No. 8) are arguably two of the biggest players to wear single digit uniform numbers and are one of the top defensive tackle tandems in
- Settle, who came to Tech weighing north of 360 pounds but has slimmed down to 335, leads all ACC defensive tackles with 10.5 tackles for loss and tied for ninth among all conference d-linemen in that
- Known as the "Bell Cow" of the Lunch Pail Defense, Walker had a breakout game vs. North Carolina (10/21) when he set a career-high with 1.5 sacks and had a 12-yard fumble return TD, the first of his
- Walker was awarded Frank Beamer's No. 25 vs. Duke (10/28) and he did not disappoint as he racked up four tackles, 1.0 TFL and a pass breakup.

#LPD ACCEPTS THE CHALLENGE VS. UNC

- The Tech defensive line was challenged by defensive coordinator Bud Foster and defensive line coach Charley Wiles to get to the QB vs. UNC (10/21). They answered in a big way.
- Led by defensive tackles Ricky Walker and Tim Settle, the Hokies set season highs with 13.0 tackles for loss and six sacks.
- Walker also had a 12-yard fumble return TD while DE Trevon Hill, who finished with six tackles and a sack, caused a fumble of his own.
- Overall, the Lunch Pail Defense scored two defensive TDs in the same game for the first time since at Boston College (10/18/08), a rare occurrence over the last 10 seasons.

MULTI-DEFENSIVE TD GAMES - SINCE 2000

| Game | Date | TDs |
|----------------------|----------|---|
| vs. North Carolina | 10/21/17 | Ricky Walker 12-yd. FR; Reggie Floyd 69-yd. INT return |
| at Boston College | 10/18/08 | Brett Warren 36-yd. INT return; Victor "Macho" Harris 55-yd. INT return |
| vs. Western Michigan | 9/11/04 | Jason Lallis, 28-yd. fumble return; Brandon Flowers 38-yd. INT return |
| vs. Miami | 11/3/03 | DeAngelo Hall 28-yd. fumble return; Eric Green 51-yd. INT return |
| vs. Arkansas State | 8/25/02 | DeAngelo Hall, 69-yd. PR, 49-yd. INT return; Jason Lallis, 59-yd. FR |

THE LUNCH PAIL D

*BUD FOSTER'S DEFENSE BY THE NUMBERS (SINCE 1996)

- •98-1 when holding foes to 10 points or fewer
- •71 defensive TDs
- •50 different Hokies have scored defensive TDs
- 41 players selected in NFL Draft
- •43 games with three or more INTs
- •33 shutouts
- •9 players drafted in first or second rounds
- 3 players earned Super Bowl rings LB Cornell Brown, S Pierson Prioleau, S Kam Chancellor
- 3 Pro Bowlers S Kam Chancellor, CB Brandon Flowers, CB DeAngelo Hall

CAREER/ACTIVE STARTS CHART

| | 2017 | Streak | Career |
|----------------|------|--------|--------|
| Alexander, A. | 2 | - | 15 |
| Edmunds, Te. | 10 | 14 | 31 |
| Edmunds, Tr. | 10 | 25 | 26 |
| Floyd, R. | 9 | - | 9 |
| Hill, T. | 10 | 11 | 12 |
| Huelskamp, S. | - | - | 2 |
| Mihota, V. | 10 | 10 | 24 |
| Motuapuaka, A. | 10 | 33 | 39 |
| Reynolds, M. | 10 | 10 | 25 |
| Settle, T. | 10 | 10 | 10 |
| Shegog, A. | 1 | 1 | 8 |
| Stroman, G | 10 | 10 | 26 |
| Walker, R. | 10 | 10 | 14 |
| | | | |

STARTED EVERY GAME IN 2017

• Te. Edmonds, Tr. Edmunds, Hill, Mihota, Motuapuaka, Reynolds, Settle, Stroman and Walker.

LONGEST ACTIVE STREAKS

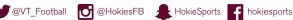
- Motuapuaka 33
- Edmunds, Tr. 25

TECH AMONG FBS LEADERS

• 1996 - PRESENT

| Rank | Category | No. |
|------|-----------------|-----------|
| 1st | Sacks | 802.0 |
| 1st | Sack Yards | -5,530 |
| 1st | Interceptions | 371 |
| 2nd | INT Pct. | 4.5 |
| 1st | Third-Down Pct. | 31.2 |
| 1st | Completion Pct. | 50.3 |
| 1st | Pass Defense | 187.9 ypg |
| 1st | INT Return TDs | 47 |
| 2nd | Passer Rating | 106.3 |
| 2nd | Takeaways | 593 |
| 3rd | TD/INT Ratio | 0.78 |
| 3rd | Total Defense | 305.2 ypg |
| 5th | Rush Defense | 117.3 ypg |

• Why 1996? Bud Foster took over full-time duties as defensive coordinator in 1996. Since then, he has developed one of the top defenses in college football.



#LPD = TDs

- 1987 - PRESENT

93 Total TDs scored by the defense

60 pass interceptions

last Greg Stroman (24 yds) at Georgia Tech (11/11/17)

• 31 fumble returns

last Ricky Walker (12 yds) vs. North Carolina (10/21/17)

• 2 fumble recoveries last Carl Bradley (in End Zone)

• 11 total safeties by the defense last vs. East Carolina (9/24/16)

at Rutgers (8/30/97)

CAREER/ACTIVE STARTS CHART

| | 2017 | Streak | Career |
|-----------------|------|--------|--------|
| Bradburn (P, H) | 10 | 10 | 10 |
| Slye, J. (K) | 10 | 50 | 50 |
| Taylor, C. (LS) | 10 | 26 | 26 |

STARTED EVERY GAME IN 2017

- Bradburn
- Slye
- Taylor

LONGEST ACTIVE STREAKS

■ Slye: 50

SPFCIAL TFAM SCORFS

■ 1987 - PRESENT

59 Total TDs scored by special teams

23 punt returns

last Greg Stroman (91 yds) vs. North Carolina (10/21/17)

20 blocked punts

last Anthony Shegog (19 yds) at Purdue (9/19/15)

9 kickoff returns

last Demitri Knowles (93 yds) at North Carolina (10/6/12)

• 5 blocked field goals

last Adonis Alexander (75 yds) at Duke (11/5/16)

1 fumble recovery

last Tee Butler (in End Zone) vs. Svracuse (10/16/99)

1 fumble return

last Andrew Motuapuaka (on KO) vs. Western Michigan (9/27/14)

 11 total safeties on special teams last vs. Liberty (9/3/16)

BLOCK PARTY

- Over the past 31 seasons, Tech special teams have blocked 70 punts, 45 field goal attempts and 28 point-after attempts for a total of 143 in 383 games - approx. 1 every 2.68 games.
- Tech has blocked I FGA this year, Tim Settle vs. ECU (9/16/17) on a 48-yard attempt, and 2 punts, Khalil Ladler against BC (10/7/17) and Deon Newsome vs. UNC (10/21/17).
- Tech blocked **3** FGAs in 2016, the most since the team blocked three in 2004.

FACYSON CLOSES IN ON PDs RECORD

- R-Senior CB Brandon Facyson has quietly pieced together one of the most productive careers for a DB at Virginia Tech.
- Facyson looks to register double-digit passes defended for the third-consecutive season and also break Brandon Flowers' record of 42 career PDs since 1987.
- After posting 13 PDs and five interceptions to earn third-team All-ACC honors as a true freshman in 2013, Facyson had five PDs in three games before suffering a season-ending injury.
- He earned a medical redshirt and had 10 pass breakups as a redshirt sophomore in 2015 and 11 in
- He's the only player on this year's roster that played in 2013 for a Hokies squad that went 8-5 overall and 5-3 in the ACC.

PASSES DEFENDED LEADERS - SINCE 1987

| Years | PDs |
|---------|---|
| 2004-07 | 42 |
| 2010-13 | 42 |
| 2013- | 42 |
| 1990-93 | 41 |
| 1992-95 | 40 |
| | 2004-07 2010-13 2013- 1990-93 |

LUNCH PAIL DEFENS



- The famed Virginia Tech Lunch Pail has come to symbolize the blue-collar approach of the Hokies' defense under longtime defensive coordinator Bud Foster.
- In 1995, Foster served as co-defensive coordinator with Rod Sharpless, whose mother-in-law found the original Lunch Pail in Mercerville, New Jersey. The pail once belonged to a coal miner and after a record-setting defensive season, the Lunch Pail became an iconic part of Hokies' lore.
- The Pail travels wherever the Hokies go and its care is only entrusted to a defensive leader.
- Before the start of every season, a signed mission statement from the defense is placed in The Pail. Then every week, unit goals, team goals and keys to success are placed in The Pail, plus the turf from any road victories.
- Since 2007, The Pail has also contained the names of the 32 fallen Hokies taken in the April 16 tragedy.
- Darryl Tapp is the only player who has ever earned lifetime possession of an incarnation of The Pail from Foster.

FOSTER'S #LPD PITCHES SECOND SHUTOUT OF THE SEASON VS. ODU

- The Lunch Pail Defense is back among the top defenses in the nation and registered their second shutout of the season vs. Old Dominion (9/23).
- Tech's two donuts this season are the most since 2006 when the #LPD shutout four opponents.
- The last time the Hokies registered back-to-back shutouts at home was 2006 vs. Kent State (11/11/06) and vs. Virginia (11/25/06).
- This season marks the 10th multi-shutout campaign in the Bud Foster Era (since 1987).

MULTI-SHUTOUT SEASONS - SINCE 1987

| Season | # of Shutouts | Final Record |
|---------|-------------------|----------------------|
| 1. 2006 | 4 | 10-3, 6-2 ACC |
| 2001 | 4 | 8-4, 4-3 BIG EAST |
| 3. 1998 | 3 | 9-3, 5-2 BIG EAST |
| 4. 2017 | 2 | TBD |
| 2005 | 2 | 11-2, 7-1 ACC |
| *multip | ole, last two shu | tout season was 2005 |

EDMUNDS BROTHERS TURN IN BIG DAY VS. THE BLUE HENS

- Junior LB Tremaine Edmunds led the Hokies' Lunch Pail Defense in a 27-0 shutout of Delaware on Saturday with a game-high 14 tackles, 4.0 tackles for loss, 1.5 sacks and a forced fumble.
- · Edmunds' four tackles behind the line of scrimmage set a new career high and totaled 26 yards for loss.
- His 1.5 sacks matched his personal best and 1.5 of his 4.0 TFL came on third down.
- Edmunds' second career forced fumble came at 10:18 in the fourth quarter and led to a 24-yard field by Joey Slye that made it 27-0.

ACTIVE and CONTINUOUS • Entering the 2017 season, only seven

LONGEST TENURED FBS ASSISTANTS

- assistant coaches in the country have been at their schools since 1996, and Virginia Tech has two of them.
- *Bud Foster (1987), Virginia Tech
- Jerry Brown (1993), Northwestern
- Odell Haggins (1994), Florida State 3. Mo Latimore (1994), Kansas State
- Charley Wiles (1996), Virginia Tech Andy Hill (1996), Missouri Dale Pehrson (1996), Navy
- * Tech's Foster, who became the Hokies' co-defensive coordinator in 1995, is also the nation's longest-tenured DC.

via of CoachingSearch.com's Chris Vannini

- After leading the team with four interceptions in 2016, r-junior S Terrell Edmunds notched his first pick of 2017 vs. Delaware (9/9) and returned it 55 yards.
- Edmunds also posted his first career sack against the Blue Hens.

• It was the longest interception return of his career and it was one of the longest in program history over the last 10 years.

EDMUNDS BROTHERS ANCHOR THE #LPD

- Of all the combinations of brothers that have come through Blacksburg, perhaps no set of brothers have had an impact quite like the Edmunds', Terrell and Tremaine.
- Terrell was a consensus Honorable Mention All-ACC pick as a redshirt sophomore after tying for fourth in the conference with four interceptions and finishing with 89 total tackles. He made the move from rover to free safety in the spring.
- Tremaine earned multiple accolades this offseason, including Preseason All-ACC and Preseason Second-Team All-America honors by Sports Illustrated, after a breakout 2016 season that saw him finish with 106 tackles, 18.5 TFL and 4.5 sacks.

#LPD GETS THE SHUTOUT VS. DELAWARE

- Four team sacks, 12 TFL and two turnovers helped the Hokies notch the 32nd shutout of the Bud Foster Era vs. Delaware (9/9).
- The Blue Hens made two trips to the red zone and were turned away both times by the Lunch Pail Defense - first trip ended with a missed field goal that clanked off the right upright and an interception from S Terrell Edmunds ended the second threat.
- Foster's defense has registered shutouts in back-to-back seasons for the first time since 2011-12 when the Hokies pitched shutouts at Virginia (38-0, 11/26/11) and vs. Bowling Green (37-0, 9/22/12).

MOTUAPUAKA AND STROMAN ARE IN RARE COMPANY

- LB Andrew Motuapuaka and CB Greg Stroman have each scored three-plus defensive or special teams TDs in their Tech careers.
- Below is where they rank since 1987:

| 1. DeAngelo Hall | 7 (5 PR/1 FR/ 1 INT) |
|----------------------|----------------------|
| 2. Greg Stroman | 5 (1 FR/4 PR) |
| 3. Macho Harris | 5 (4 INT/1 KOR) |
| 4. Andrew Motuapuaka | 4 (1 INT/3 FR) |
| André Davis | 4 (4 PR) |

--- SPECIAL TEAMS

THE HIDDEN SIDE OF BEAMERBALL

- The legs of K Joey Slye and P Oscar Bradburn have proved to be critical in Virginia Tech's success this season as they've given their opponents little room to breathe when starting drives offensively.
- Only Oklahoma (58) and Auburn (54) have more touchbacks on kickoffs than Virginia Tech (51) and Arizona (51) as Slye has pinned foes back to their own 25-yard line 86.4 percent of the time.
- The Hokies rank fourth among the Power Five with 245 kick return yards allowed and 11th with 36 opponent punt return yards.
- Overall, the Hokies rank first in the Power Five with 281 total opponent return yards.
- The Hokies are winning the hidden yardage battle when comparing drive start averages; opponents average drive start is 23.3 while the Hokies average drive start is just over the 35-yard line.

BEAMERBALL P5 RANKS

| Touchbacks on Kickoffs | | Total Opp. Return Yards | | |
|------------------------|-----|------------------------------|------|--|
| School | TBs | School | Pct. | |
| 1. Oklahoma | 62 | 1. Virginia Tech | 281 | |
| 2. Auburn | 54 | Vanderbilt | 328 | |
| 3. Arizona | 51 | Illinois | 330 | |
| Virginia Tech | 51 | 4. Utah | 336 | |
| 5. Florida Atlantic | 47 | Oklahoma | 357 | |

OPPONENT DRIVE START AVG.

| No. | AVG |
|-----|----------|
| 64 | 25.3 |
| 51 | 20.9 |
| 115 | 23.3 |
| | 64 51 |

STROMAN CLIMBING CHARTS FOR PUNT RETURNERS

- Senior PR Greg Stroman's 91-yard punt return for a touchdown vs. North Carolina (10/21) helped propel him further up in Virginia Tech's record book for punt returns.
- Stroman now sits behind Eddie Royal for first all-time in punt return yards and moved into a tie for second in punt return TDs with Andre Davis and Frank Loria.
- In Tech's history, only two men have ever returned more than 100 punts, John Ludlow (136, 1979-82) and Eddie Royal (111, 2004-07), while Royal is the only man to go over 900 yards in punt returns finishing his career with 1,296 punt return yards.

| Career Punt Returns | | | Career Punt Return Yards | | | Career Punt Return TDs | | |
|---------------------|---------|------|--------------------------|---------|-------|------------------------|---------|------|
| Player | Years | Ret. | Players | Years | Yds. | Players | Years | TDs. |
| 1. John Ludlow | 1979-82 | 136 | 1. Eddie Royal | 2004-07 | 1,296 | 1. DeAngelo Hall | 2001-03 | 5 |
| 2. Greg Stroman | 2014- | 122 | 2. Greg Stroman | 2014- | 1,081 | 2. Andre Davis | 1998-01 | 4 |
| 3. Eddie Royal | 2004-07 | 111 | 3. Andre Davis | 1998-01 | 872 | Frank Loria | 1965-67 | 4 |
| 4. Billy Meyers | 1984-87 | 90 | 4. DeAngelo Hall | 2001-03 | 839 | Greg Stroman | 2014- | 4 |
| 5. Angelo Harrison | 1995-98 | 73 | 5. John Ludlow | 1979-82 | 837 | 5. Eddie Royal | 2004-07 | 3 |

FOOTBALL HISTORY

| All-Time Tech Record (1892-; 124 seasons) Overall |
|---|
| Lane Stadium (1965-; 53rd season) 219-82-6 |
| On the road 203-219-14 Neutral sites 153-132-19 Televised games 216-105 Overtime games 6-6 When ranked 164-58-1 Opponent ranked 53-90-1 Both teams ranked 35-28 VT ranked higher 23-11 Opponent ranked higher 12-17 * - includes forfeit by Temple during 1986 season |
| Tech Opp. Total points accord (Ava.) 05 700 (01) 17 800 (14) |

| | IECII | <u>орр.</u> |
|------------------------------|---------------|--------------|
| Total points scored (Ave.) . | . 25,729 (21) | .17,892 (14) |
| Most Points Scored | | |
| Shutouts By (last) | | |
| Largest Margin of Victory | .99 (1919) | .71 (1973) |
| Smallest Margin of Victory. | .1 (2014) | .1 (2004) |
| | | |

TECH IN OVERTIME (6-6)

| <u>Date</u> | Opp. | <u>Tech</u> | Opp | Result | <u>l In</u> |
|-------------|--------------|-------------|-----|--------|-------------|
| 9/19/98 | at Miami | 27 | 20 | W | OT |
| 11/9/02 | at Syracuse | 42 | 50 | L | 3OT |
| 11/15/03 | at Temple | 24 | 23 | W | OT |
| 1/3/12 | vs. Michigan | 20 | 23 | L | OT |
| 9/3/12 | Ga. Tech | 20 | 17 | W | OT |
| 11/17/12 | at BC | 30 | 23 | W | OT |
| 12/28/12 | vs. Rutgers | 13 | 10 | W | OT |
| 9/21/13 | Marshall | 29 | 21 | W | 3OT |
| 11/16/13 | Maryland | 24 | 27 | L | OT |
| 11/22/14 | at WF | 3 | 6 | L | 2OT |
| 10/24/15 | Duke | 43 | 45 | L | 4OT |
| 11/21/15 | UNC | 27 | 30 | L | OT |

POWER 5 LEADERS MOST WINS

1996-Present

| 5. Virginia Tech 204 |
|----------------------|
| 4. Alabama 206 |
| 2. Oklahoma 211 |
| 2. Florida State 211 |
| 1. Ohio State 227 |

MOST 10-WIN SEASONS

1999-Present

| 14 |
|----|
| 12 |
| 12 |
| 12 |
| 11 |
| |





SLYE BECOMES TECH'S ALL-TIME LEADING SCORER

- Senior K Joey Slye surpassed K Shayne Graham once again as his 11-point performance at Boston College (10/7) made him Virginia Tech's career leader in points.
- His third field goal of the day at East Carolina gave him 69 for his career, breaking Virginia Tech's all-time mark of 68 that had been held by Shayne Graham since 1999.
- Slye has also scored in 42 consecutive games dating back to Nov. 1 of his freshman season, breaking Shayne Graham's record of 37 straight games set between 12/31/96 vs. Nebraska and 1/4/00 vs. Florida State.

| Tech Career FG Lea | aders | | Tech Career Scoring | Leaders | |
|--------------------|---------|-----|---------------------|---------|-----|
| Name | Years | FGs | Name, pos. | Years | Pts |
| 1. Joey Slye | 2014- | 78 | 1. Joey Slye, K | 2014- | 400 |
| 2. Shayne Graham | 1996-99 | 68 | 2. Shayne Graham, K | 1996-99 | 371 |
| 3. Brandon Pace | 2003-06 | 58 | 3. Lee Suggs, RB | 1999-02 | 336 |

OSCAR BRADBURN: THE PUNTER FROM DOWN UNDER

- Freshman P Oscar Bradburn placed three punts inside the 20, had two punts of 50+ yards and drew three fair catches playing in his first American rules football game vs. West Virginia (9/3).
- A native of Sydney, Bradburn played Australian Rules Football for Sydney Swans Academy and trained at ProKick Australia, a facility in Melbourne that produced two of the three finalists for the 2016 Ray Guy Award.
- Tech's special teams and tight ends coach James Shibest, Bradburn's primary recruiter, is no stranger to working with Australian punters. While serving as special teams coach under Justin Fuente at Memphis, Shibest coached 2013 Ray Guy Award winner and Geelong, Australia native Tom Hornsey.

BEAMER'S RETIRED NO. 25 MAKES A RETURN TO THE FIELD

- Junior Tremaine Edmunds wore the No. 25 last week in the loss at Georgia Tech (11/11).
- Head coach Justin Fuente and the Hokies paid homage to Frank Beamer and Virginia Tech's legacy of excellence on special teams last season by selecting a special teams player of the week who will wear No. 25.
- With Coach Beamer's blessing, his retired No. 25 was worn by a player who exemplified the role special teams played during Virginia Tech's rise to national prominence.

| 2017 "25" | Game By Game |
|---------------|---------------------|
| Opponent | Honoree |
| West Virginia | LB Anthony Shegog |
| Delaware | LS Colton Taylor |
| ECU | PR Greg Stroman |
| ODU | DB Deon Newsome |
| Clemson | S Terrell Edmunds |
| B. College | CB Greg Stroman |
| UNC | P Oscar Bradburn |
| Duke | DT Ricky Walker |
| Miami | LB Sean Huelskamp |
| Ga. Tech | LB Tremaine Edmunds |
| Pitt | |
| Virginia | |

TURNOVER SUMMARY

| | | | Points | | Points | ТО | Points Off |
|-------|----------------|-----------|--------|-----------|--------|---------|------------|
| Date | Opponent | Takeaways | Off | Giveaways | Off | Margin | Margin |
| 9/3 | West Virginia | 1 | 0 | 0 | 0 | +1 | 0 |
| 9/9 | Delaware | | 3 | 1 | 0 | +1 (+2) | +3 (+3) |
| 9/16 | East Carolina | | 17 | 0 | 0 | +3 (+5) | +17 (+20) |
| 9/23 | Old Dominion | | 7 | 1 | 0 | 0 (+5) | +7 (+27) |
| 9/30 | Clemson | | 0 | 3 | 14 | 3 (+2) | 14 (+13) |
| 10/7 | Boston College | | 0 | 1 | 0 | 1 (+1) | 0 (+13) |
| 10/21 | North Carolina | | 21 | 0 | 0 | +3 (+4) | +21 (+34) |
| 10/28 | Duke | 2 | 3 | 0 | 0 | +2 (+6) | +3 (+37) |
| 11/4 | Miami | | 7 | 4 | 7 | 1 (+5) | 0 (+37) |
| 11/11 | Georgia Tech | | 7 | 0 | 0 | +1 (+6) | +7 (44) |
| 11/18 | Pitt | | | | | | |
| 12/3 | Virginia | | | | | | |
| | Totals | 16 | 65 | 10 | 21 | +6 | +44 |

TEAM NOTES

HOKIES TO HONOR 17 SENIORS PREGAME VS. PITT

| No. | Player, | Pos. |
|-----|--------------------|-------|
| 3 | Greg Stroman | CB/PR |
| 5 | Cam Phillips | WR |
| 11 | Jack Click | QB |
| 20 | Deon Newsome | DB |
| 24 | Anthony Shegog | LB |
| 31 | Brandon Facyson | CB |
| 39 | Tyrone Thornton | DB |
| 46 | Joey Slye | K |
| 53 | Trent Young | LB |
| 54 | Andrew Moutuapuaka | LB |
| 56 | Sean Huelskamp | LB |
| 57 | Wyatt Teller | OL |
| 64 | Eric Gallo | С |
| 67 | Parker Osterloh | OL |
| 80 | Colt Pettit | TE |
| 87 | Colton Taylor | LS |
| 89 | James Clark | WR |



HOKIES IN THE RANKINGS

- The Hokies have been ranked every week in every major college football poll this season.
- Tech has been either ranked or receiving votes in the AP Top 25 in every week since entering the 2016 ACC Championship game vs. Clemson at No. 19.

| | Pre | 2 | 3 | 4 | 5 | 6 | 7 | 8 | 9 | 10 | 11 | 12 | 13 | 14 | 15 | F |
|---------|-----|----|----|----|----|----|----|----|----|----|----|----|----|----|----|---|
| AP | 21 | 18 | 16 | 13 | 12 | 16 | 15 | 14 | 13 | 13 | 17 | RV | - | - | - | - |
| Coaches | 22 | 18 | 16 | 13 | 12 | 19 | 17 | 14 | 13 | 13 | 17 | RV | - | - | - | - |
| CFP | - | - | - | - | - | - | - | - | - | 13 | 17 | - | - | - | - | - |

THE DRIVE FOR 25

- On Dec. 12, 2016, the Virginia Tech Athletics Department announced the launching of a campaign entitled "Drive for 25," with the department seeking to increase membership in the Virginia Tech Athletic Fund (aka the "Hokie Club") to 25,000 members. That would make the Hokie Club the largest athletics fundraising group in the ACC.
- The impetus behind the Drive for 25 is to raise the financial resources needed to provide Virginia Tech student-athletes with the opportunities to continue their success in the classroom, in competition and in the community.
- The Hokie Club's primary role in providing opportunities for student-athletes comes through the raising of money for scholarships, but tuition, fees and cost of attendance increases continue to climb. The department projects the scholarship bill for 2016-17 to be around \$14.4 million, and the Hokie Club raised \$11.5 million for scholarships last year.
- Legendary head football coach Frank Beamer, who retired at the conclusion of the 2016 season, will be the spokesperson for the campaign. Beamer is a longtime member of the Hokie Club and has contributed extensively to both athletics and academics at the university over three decades.



VIRGINIA TECH CELEBRATES **125** YEARS OF FOOTBALL

- The 2017 football season will mark the 125th year of Virginia Tech Football, with the first game being played on October 21,
- The Hokies' 59-7 victory over North Carolina (10/21) served as a fitting birthday present on the 125th anniversary of the first Virginia Tech football game.
- Virginia Tech has produced new in-game features showcasing fans and former student-athletes' favorite games and memories. Virginia Tech will also be recognizing a group of former student-athletes at each home game.

FOOTBALL IS FAMILY AT VIRGINIA TECH

• The Virginia Tech football program prides itself on the family atmosphere it instills. That atmosphere hasn't gone unnoticed as many sets of sons and brothers of former Hokies have followed in the footsteps of their fathers and older brothers and decided to play in Blacksburg. Since 1987, Tech has seen 25 sets of brothers (27 total) and seven fathers and their sons compete for the Hokies.

| FATHER | SON |
|----------------------------------|-----------------|
| Eugene Chung (lettered 1988-91) | RT Kyle Chung |
| Myron Newsome (lettered 1995-96) | DB Deon Newsome |
| Cam Young (lettered 1988-89) | LB Trent Young |
| Rich Fox (lettered 1986-89) | RB Coleman Fox |


BROTHERS

The Edmunds': Trey (lettered 2013-15), S Terrell Edmunds, LB Tremaine Edmunds The Kish's: OL Kevin Kish. OL Connor Kish

The Grimm's: Quality Control, Defense Cody Grimm (lettered 2006-09), LB Chad Grimm (lettered 2006)

25 STRAIGHT!: HOKIES EXTEND NATION'S LONGEST ACTIVE BOWL STREAK

- With its win over UNC, Virginia Tech extended college football's longest active streak of bowl berths to 25. Georgia is the next-closest team with 21 straight.
- Tech's 25-year bowl streak is now tied with Alabama (1959-83) for the third-longest in college football history.



ALL-TIME LONGEST **Seasons Started** School **Ended** Nebraska 35 1969 2003 2. Michigan 2007 33 1975 1959 3. Alabama 25 1983 Virginia Tech 25 1993 present 5. Florida State 24 1982 2005* 22 6. Florida 1991 2012 Bowl appearance vacated by NCAA.





LAST MEETING

²⁵VIRGINIA TECH

HEINZ FIELD • PITTSBURGH, PA. • OCTOBER 27, 2016 • ATTENDANCE: 40,254

PITTSBURGH – Virginia Tech kicker Joey Slye tied a school and ACC record with six field goals and Jerod Evans threw for 406 yards and two touchdowns, lifting the Hokies to a 39-36 victory over Pittsburgh in an ACC game at Heinz Field on Thursday night.

With the win, the Hokies moved to 6-2 overall, 4-1 in the ACC and stayed in position with North Carolina in the battle for the Coastal Division crown. The Hokies also won in Pittsburgh for the first time since 1999 and won at Heinz Field for the first time.

"I'm awfully proud of our guys for the way they played," Tech coach Justin Fuente said of his team. "Obviously, it wasn't perfect, but we played a really good football team – a good football team in all three phases of the game. Every time we got a stop, or every time we gained yards, they were hard earned. Our kids did a great job battling through the ups and downs and ebbs and flows of the ball game. We found a way to get the job done, and I'm awfully proud of kids. It was a great team effort."

Pittsburgh (5-3, 2-2 ACC) tied the game at 29 on a 5-yard touchdown run by offensive lineman Brian O'Neill and two-point conversion pass from Nathan Peterman to James Conner with 13:25 left in the game. But the Hokies took a 32-29 lead on Slye's sixth field goal, which came with 9:39 to go, and then Evans threw a 16-yard touchdown pass to Isaiah Ford with 7:20 remaining, giving the Hokies a 39-29 lead.

The touchdown reception capped a string in which Tech scored on six straight possessions. The Panthers scored on a touchdown pass from Nathan Peterman to Jester Weah with a little more than 2 minutes left, but the Hokies got a first down on the ensuing possession and ran out the clock.

Tech finished with 556 yards of offense. Evans completed 24 of 40, and Ford, Bucky Hodges and Cam Phillips all finished with more than 100 yards receiving – marking the first time in school history that three players have caught more than 100 yards worth of passes in a single game.

Pittsburgh's James Conner rushed for 141 yards and three touchdowns. The Panthers finished with 458 yards.

SCORING

| VIRGINIA TECH | 6 | 10 | 13 | 10 | - | 39 |
|---------------|---|----|----|----|---|----|
| PITT | 0 | 14 | 7 | 15 | - | 36 |

VT (11:05 - 1st) - Joey Slye 31 yd Field Goal VT (08:05 - 1st) - Joey Slye 21 yd Field Goal

VT (13:08 - 2nd) - Joey Slye 21 yd Field Goal

PITT (04:14 - 2nd) - Conner, J. 6 yd Rush (Blewitt, C. Kick)

VT (02:00 - 2nd) - Chris Cunningham 11 yd Pass From Jerod Evans (Joey Slye Kick)

PITT (00:14 - 2nd) - Conner, J. 1 yd Rush (Blewitt, C. Kick)

PITT (11:27 - 3rd) - Conner, J. 1 yd Rush (Blewitt, C. Kick)

VT (07:00 - 3rd) - Joey Slye 26 yd Field Goal

VT (02:44 - 3rd) - Joey Slye 37 yd Field Goal

VT (00:07 - 3rd) - Marshawn Williams 2 yd Rush (Joey Slye Kick)

PITT (13:25 - 4th) - O'Neill, B. 5 yd Rush (Conner, J. Pass)

VT (09:39 - 4th) - Joey Slye 22 yd Field Goal

VT (07:20 - 4th) - Isaiah Ford 16 yd Pass From Jerod Evans (Joey Slye Kick)

PITT (11:27 - 3rd) - Conner, J. 1 yd Rush (Blewitt, C. Kick)

| TEAM STATS | VT | PITT |
|-------------------|---------|---------|
| First downs | 29 | 17 |
| Rushing yds. | 39-150 | 32-180 |
| Passing yds. | 406 | 278 |
| Return yds. | 64 | 57 |
| Passes | 24-43-0 | 14-23-1 |
| Punts-avg. | 3-31.5 | 6-39.8 |
| Fumbles-lost | 1-0 | 3-1 |
| Penalties-yds. | 4-35 | 9-63 |
| Time of poss. | 33:17 | 26:43 |

| Teams Under Fuente | 2017 | Tech | Career |
|---|-------------|------|--------|
| Teams Under Fuente Home | 4-1 | 9-2 | 24-12 |
| Road | 2-2 | 6-3 | 16-16 |
| Neutral | | | |
| Grass | 6-3 | 14-4 | 19-4 |
| Artificial Turf | 1-0 | 2-3 | 24-22 |
| Won Coin Toss | 5-1 | 7-4 | 20-16 |
| Lost Coin Toss | 2-2 | 9-3 | 23-14 |
| Fuente Teams' Record When | | | |
| Leading after the 1st quarter | 6-0 | 12-1 | 28-10 |
| Trailing after the 1st quarter | 1-2 | 3-5 | 12-18 |
| Tied after the 1st quarter | 0-1 | 2-1 | 3-2 |
| Leading at halftime | 7-0 | 15-0 | 35-4 |
| Trailing at halftime | 0-3 | 2-7 | 7-24 |
| Tied at halftime | | | |
| Leading after 3rd quarter | 7-0 | 15-0 | 39-2 |
| Trailing after 3rd quarter | | | |
| Tied after 3rd quarter | 0-0 | 0-0 | 1-2 |
| Leading with less than 2:00 to play | | | |
| Trailing with less than 2:00 to play. | 0-3 | 0-7 | 1-27 |
| Tied with less than 2:00 to play | 0-0 | 0-0 | 2-1 |
| Scores first | 6-1 | 14-2 | 27-12 |
| Opponent scores first | | | |
| Scores 20+ points | 6-1 | 16-4 | 40-15 |
| Opponent scores 20+ points | 2-3 | 6-7 | 14-28 |
| Holds opponent to 20 points or less | 5 . 5-0 | 11-0 | 29-2 |
| Game is decided by 3 points or less | . 0-0 | 3-0 | 5-3 |
| Game is decided by 10 points or les | ss 1-1 | 1-3 | 7-13 |
| Fuente Teams' Record When | | | |
| Less than 150 yards rushing | 2-3 | 2-5 | 7-23 |
| 150+ yards rushing | | | |
| 200+ yards passing | | | |
| 300+ yards passing | | | |
| 300+ yards total offense | 7-1 | 16-5 | 41-18 |
| 400+ yards total offense | | | |
| 500+ yards total offense | 3-0 | 5-0 | 16-1 |
| 70+ total plays | | | |
| 80+ total plays | 3-0 | 6-1 | 17-5 |
| Fuente Teams' Record When | - 4 | 40.4 | 00.40 |
| Allowing less than 150 yards rushing | | | |
| 150+ yards rushing | | | |
| 200+ yards passing | 2-1 | 6-3 | 15-20 |
| 300+ yards passing | | | |
| 300+ yards total offense | 2-1 | /-5 | 20-25 |
| 400+ yards total offense | 1.0 | 4-3 | 10-14 |
| 500+ yards total offense | 1.0 | 2-1 | 16.10 |
| 70+ total plays | 1.0 | 4-3 | 16-19 |
| 80+ total plays | 1-0 | 2-1 | 10-6 |
| | | 10.1 | 07.0 |
| Committing fewer turnovers | | | |
| Committing more turnovers Turnovers are the same | | | |
| | | | |
| Having fewer penalty yards Having more penalty yards | | | |
| | | | |
| Penalty yards are even Leading time of possession | | | |
| Trailing time of possession | :0-1 n_n | 2-5 | 14-10 |
| Fuente Teams' High & Low Water | | | 14-19 |
| Largest halftime lead | | | 56 |
| Largest halftime deficit | | | |
| Highest number of plays | | | |
| Lowest number of plays | | | |
| Opponent highest number of plays. | | | |
| Opponent lowest number of plays. | 50 | 50 | 50 |
| Warmest Game Temperature | 050 | 050 | 0.40 |
| Coldest Game Temperature | 00 40° | 270 | 270 |
| Fuente Teams' For | 40 | 37 | 37 |
| | 1-1 | 11-0 | 00-14 |
| Day Games | | | |
| Night Games (5 p.m. kickoff or later) | | | |
| Games with temperature 49 or below | | | |
| Games with temperatures in 50s | | | |
| Games with temperatures in 70s | | | |
| Games with temperatures in 70s Games with temperatures in 80s | | | |
| Games with temperatures in 80s Games with temperatures in 90s | | | |
| · | 0-0 | | 1-3 |

2017 HONORS

HC Justin Fuente

Bobby Dodd Trophy Midseason Watch List

DC Bud Foster

- Athlon Sports Defensive Coordinator of the Week (10/23)
- Broyles Award Nominee (11/8)

QB Josh Jackson

- Manning Award Watch List
- Pro Football Focus National Team of the Week, QB (9/19)
- ACC Rookie of the Week (9/18)
- Athlon Sports Offensive Freshman of the Week (9/17)
- ACC Rookie of the Week (9/5)
- CBS Sports Freshman of the Week (9/5)

WR Cam Phillips

- Midseason All-ACC Team, ESPN.com
- HERO Sports CFB HERO of the Week (9/22)
- Pro Football Focus National Team of the Week, WR (9/19)
- ACC Receiver of the Week (9/18)
- ACC Receiver of the Week (9/5)
- Biletnikoff Award Watch List
- All-ACC Preseason Football Team

TE Dalton Keene

Pro Football Focus ACC Team of the Week, TE (10/10)

OL Eric Gallo

Pro Football Focus ACC Team of the Week, C (10/10)

OL Braxton Pfaff

Pro Football Focus ACC Team of the Week, OG (10/10)

P Oscar Bradburn

Ray Guy Award Watch List

WR Sean Savoy

- Orange Bowl-FWAA Courage Award (10/25)
- Pro Football Focus ACC Team of the Week, WR (10/10)
- ACC Rookie of the Week (10/9)

RB Travon McMillian

Pro Football Focus ACC Team of the Week, RB (10/10)

LB Andrew Motuapuaka

- Charlotte Touchdown Club Defender of the Nation Award Nominee
- ACC Linebacker of the Week (9/5)

Virginia Tech

- Athlon Sports Team of the Week (9/5)
- Joe Moore Award Midseason Honor Roll Offensive Line

LB Tremaine Edmunds

- Butkus Award Semifinalist
- Lott Impact Trophy Quarterfinalist
- Midseason All-ACC Team, ESPN.com
- Athlon Sports Preseason All-America 3rd Team
- Bednarik Award Watch List
- Nagurski Trophy Watch List
- All-ACC Preseason Football Team
- Sports Illustrated Preseason Second Team All-American

S Terrell Edmunds

ACC Defensive Back of the Week (10/30)

DT Tim Settle

- Bednarik Award Midseason Watch List
- Midseason All-ACC Team, ESPN.com
- Pro Football Focus ACC Team of the Week, DL (10/10)
- Piesman Trophy Watch List

DT Ricky Walker

- ACC Defensive Lineman of the Week (10/23)
- Pro Football Focus ACC Team of the Week, DL (10/10)

DB Mook Reynolds

Pro Football Focus ACC Team of the Week, DB (10/10)

DB Reggie Floyd

ACC Co-Defensive Back of the Week (10/23)

K Joey Slye

- Wuerffel Trophy Nominee
- All-State Good Works Team
- Groza Award Watch List

CB Greg Stroman

- ACC Specialist of the Week (10/23)
- Midseason All-ACC Team, ESPN.com
- Athlon Sports Preseason All-America 2nd Team
- Jim Thorpe Award Watch List
- Hornung Award Watch List

OL Wyatt Teller

All-ACC Preseason Football Team

HOKIES ON CURRENT NFL ROSTERS - 15

| Т | Nick Becton (PS) | Kansas City |
|----|--------------------|---------------|
| Т | Duane Brown | Seattle |
| S | Kam Chancellor | Seattle |
| S | Chuck Clark | Baltimore |
| RB | Trey Edmunds | New Orleans |
| DB | Antone Exum, Jr. | San Francisco |
| QB | Jerod Evans (PS) | Green Bay |
| WR | Isaiah Ford (IR) | Miami |
| CB | Kyle Fuller | Chicago |
| CB | Kendall Fuller | Washington |
| S | DeAngelo Hall | Washington |
| LB | Dadi Nicolas (PUP) | Kansas City |
| FB | Sam Rogers (PS) | LA Rams |
| QB | Tyrod Taylor | Buffalo |
| TE | Logan Thomas | Buffalo |

*As of Nov. 13 2017 IR - Injured Reserve PS - Practice Squad

PUP - Reserve/Physically unable to perform

BRUCE ARIANS: TWO-TIME NFL COACH OF THE YEAR

Bruce Arians took a long and winding path before finally becoming an NFL head coach. This former Tech quarterback has a penchant for getting the best out of passers at the pro level with his notable pupils including Super Bowl champions Peyton Manning and Ben Roethlisberger, as well as the likes of Carson Palmer and Andrew Luck.

Quarterback - Virginia Tech (1972-74) Head Coach - Arizona Cardinals (2013-present)

- AP NFL Coach of the Year Indianapolis (2012)
- AP NFL Coach of the Year Arizona (2014)

NTHER HNKIES IN NEI RNIES

| OIIIFI IIOII | LJ III III L | NOLLS |
|-----------------------|--------------|--------------------------------------|
| Malcolm Blacken | Washington | Director of Player Development |
| Eugene Chung | Philadelphia | Assistant O-Line/Tight Ends/Run Game |
| Keith Gray | Philadelphia | Assistant Strength & Conditioning |
| Torrian Gray | Washington | Defensive Backs |
| Chad Grimm | Washington | Outside Linebackers |
| Jeff King | Chicago | Pro Scout |
| Anthony Midget | Houston | Assistant Secondary |
| Chris Peduzzi | Philadelphia | Head Athletic Trainer |
| Nick Rapone | Arizona | Defensive Backs |
| Johnny Shelton | Baltimore | Team Chaplain |
| Nick Sorensen | Seattle | Secondary |

LANE STADIUM

A TRUE HOMEFIELD ADVANTAGE



NO. 1

Best Homefield Advantage in College Football (Rivals.com)

Lane Stadium doesn't blow people away by the brute strength of a massive stadium, but with knowledgeable fans that always reach a frenzied pitch at the right time, the Hokies make the most of their numbers.

Every good stadium has at least one end designed for deafening noise levels, and the enclosed South End Zone at Lane Stadium fits the bill perfectly. Holding more than 11,000 screaming Virginia Tech fans, the section amplifies noise and renders audibles useless. That's not to mention the isolation factor. With the nearest major airport nearly 45 minutes away, opponents' fans are never out in force at Lane Stadium.

NO. 2

Best College Football Town in America (USA Today Survey)

NO. 2

Scariest Venue for Opposing Teams (ESPN the Magazine)

The two loudest places I've ever seen a game are Lane Stadium and the Orange Bowl, but the Hokies' home crowd is a lot more consistent. The whole place rocks when they crank up "Enter Sandman." I remember watching a decent BC team go there on a Thursday night and completely melt down.

NO. 2

Best Entrances in College Footbal (Sports Illustrated)

This entrance is one of the purest slices of Americana you will ever experience.

NO. 6

College Football Stadium & Tailgate Fans Should Visit Before They Die (Bleacher Report)

NO. 7

Loudest College Football Stadium (Bleacher Report)

LANE STADIUM

FAST FACTS

| 65,632 |
|---------------------------------------|
| 53rd in 2017 |
| 1965 |
| April 1964 |
| ed 2006 |
| ted 2002 |
| 16 games |
| - 10/13/01) |
| 2,057 feet |
| ֡֜֜֜֜֜֜֜֜֜֜֜֜֜֜֜֜֜֜֜֜֜֜֜֜֜֜֜֜֜֜֜֜֜֜֜֜ |

LANE STADIUM – HOME OF THE HOKIES

Rising high into the mountainous sky of the New River Valley, Virginia Tech's Lane Stadium enters its 53rd year of football competition in 2017. The Tech football team has enjoyed over two decades of success, going to 24 straight bowl games and winning 10 or more games eight straight seasons from 2004-11. A big part of that success is the home-field advantage the Hokies enjoy at Lane Stadium/Worsham Field.

Sitting at roughly 2,057 feet above sea level, the stadium is the second-highest among all FBS schools in the eastern United States, trailing only Appalachian State (3,300). Completed in 1965, Lane Stadium/Worsham Field has gone through numerous changes, renovations and additions. But through it all, it has always been regarded as one of the finest places to watch – and toughest places for opponents to play – a college football game.

THE HOKIE STONE

Before each home football game, Virginia Tech football players and coaching staff enter Lane Stadium through a tunnel. On the stadium-side entrance to Worsham Field, they pass beneath a Hokie Stone, which they touch for good luck and is flanked by these words: "For those who have passed. For those to come ... Reach for Excellence.

ENTER SANDMAN

The history behind Virginia Tech's use of Metallica's "Enter Sandman" started during the 2000 season. That summer, Tech added a new scoreboard to Lane Stadium and the athletics marketing team decided to use the song for an entrance video. The group considered "Welcome to the Jungle" by Guns N' Roses and "Sirius" by the Alan Parsons Project before settling on "Enter Sandman." As the song played on one chilly evening prior to team's entrance, members of the Marching Virginians began to jump up and down in rhythm in an effort to stay warm. The Lane Stadium crowd followed suit and the jumping hasn't stopped since.

MILESTONE GAMES

| | DATE | OPPONENT | RESULT |
|---------------------------|----------|----------------|------------|
| Inaugural Game & Win | 10/2/65 | William & Mary | W 9-7 |
| First Televised Game | 10/29/66 | Florida State | W 23-21 |
| First Night Game | 11/25/82 | Virginia | W 21-14 |
| First Win Under Beamer | 10/3/87 | Navy | W 31-11 |
| First ESPN Game | 11/24/90 | Virginia | W 38-13 |
| Worsham Field Dedicated | 9/5/92 | James Madison | W 49-10 |
| First BIG EAST Game | 9/26/92 | West Virginia | L 16-7 |
| First BIG EAST Win | 10/16/93 | Temple | W 55-7 |
| 100th Win | 9/22/94 | West Virginia | W 34-6 |
| First Thursday Night Game | 9/22/94 | West Virginia | W 34-6 |
| Program's 1,000th Game | 9/4/99 | James Madison | W 47-0 |
| First College Gameday | | | |
| Appearance | 10/16/99 | Syracuse | W 62-0 |
| First ACC Game & Win | 9/18/04 | Duke | W 41-17 |
| 200th Win | 10/13/12 | Duke | W 41-20 |
| Beamer's Final Home Win | 10/9/15 | N.C. State | W 28-13 |
| Beamer's Final Home Game | 11/21/15 | North Carolina | L 30-27 OT |
| 300th Game | 11/20/16 | Miami | W, 37-16 |
| First Win Under Fuente | 9/3/17 | Liberty | W, 36-13 |

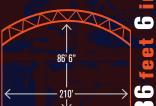
VIRGINIA TECH PRACTICE FACILITY



737 jets can fit inside the building (nose to tail)

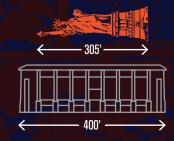


Over 86 feet from the field to the bottom of the truss—a must for the kicking game!



Square feet of glass and translucent panels, which is just over half an acre

The Statue of Liberty could easily fit inside the facility





11,213Square feet of

Square feet of Hokie Stone on the facade

of specially engineered steel were utilized





7,905,108

Cubic feet of space, enough room to fill

0LYMPIC POOLS 60,000

Square feet of precast concrete panels with the majority of weighing over

18°NO



Porticoes feature the same values as the eight pylons of Virginia Tech's War Memorial: Brotherhood, Honor, Leadership, Sacrifice, Service, Loyalty, Duty and Ut Prosim

2017 VIRGINIA TECH FOOTBALL ROSTERS

| ZUIT VINUINIA ILCII IUUI DALL NUJILNJ | | | | | | | | | | | |
|---------------------------------------|-------------------------------|----------|----------|----------------------------------|--------|----------|-----------------|------------|----------------|------------------------------------|------------------------------------|
| # | | POS | # | NAME | VL_ | POS | | WT 107 | YR | Charlette N.C. | HS/LAST SCHOOL |
| 2 | Hendon Hooker | QB DB | 36 | Adonis Alexander | 2 | CB | 6' 3" 5' 10" | 197 | Jr. ⊏- | Charlotte, N.C. | Independence |
| 2 | Tyree Rodgers Greg Stroman | CB | 23 | Rayshard Ashby | - | LB OL | 6'3" | 227 300 | Fr. | Chesterfield, Va. | L.C. Bird High School |
| 3 | Tim Settle | DT | 63 40 | Daniel Bailey Emmanuel Belmar | 0 | DE | 6' 2" | 240 | r-So. r-Fr. | Abingdon, Va. Suwanee, Ga. | Abingdon Collins Hill |
| 5 | Cam Phillips | WR | 40 | Cole Blaker | - | TE | 6' 3" | 230 | Fr. | Narrows, Va. | Narrows |
| 5 | Ryan Willis | QB | 91 | Oscar Bradburn | _ | Р | 6' 1" | 202 | Fr. | Sydney, Australia | Sydney Secondary College |
| 6 | AJ Bush | QB | 53 | Aiden Brown | _ | OL | 6' 2" | 273 | Fr. | Silver Spring, Md. | Bullis School |
| 6 | Mook Reynolds | DB | 43 | Xavier Burke | _ | DL | 6' 3" | 282 | r-So. | Lawrenceville, Va. | Brunswick |
| 7 | Devon Hunter | DB | 6 | AJ Bush | _ | QB | 6' 4" | 225 | r-Jr. | Atlanta, Ga. | Norcross/Iowa Western CC |
| 8 | Phil Patterson | WR | 52 | Austin Cannon | _ | OL | 6' 2" | 314 | r-Fr. | Mechanicsville, Va. | |
| 8 | Ricky Walker | DT | 86 | C.J. Carroll | 1 | WR | 5' 8" | 173 | r-Jr. | Olney, Md. | Our Lady of Good Counsel |
| 9 | Drake Deluliis | TE | 65 | Matt Christ | - | OL | 6' 3" | 273 | r-So. | Sterling, Va. | Dominion |
| 9 | Khalil Ladler | DB | 61 | Kyle Chung | - | OL | 6'3" | 302 | Sr. | Ponte Vedra Beach, Fla. | Ponte Vedra |
| 11 | Jack Click | QB | 89 | James Clark | - | WR | 5' 10' | 185 | r-Sr. | New Smyrna Beach, Fla. | |
| 11 | Houshun Gaines | DE | 11 | Jack Click | - | QB | 6'3" | 215 | r-So. | Glen Allen, Va. | Deep Run/Fork Union |
| 12 | Henri Murphy | WR | 87 | Tre Coghill III | - | WR | 5'11" | 161 | Fr. | Fredericksburg, Va. | Mountain View |
| 13 | Caleb Farley | WR | 85 | Chris Cunningham | 1 | TE | 6' 2" | 241 | r-So. | Jacksonville, Fla. | Atlantic Coast |
| 13 | Jalen Holston | RB | 39 | Sean Daniel | - | WR | 5' 9" | 180 | r-So. | Chesapeake, Va. | Oscar Smith |
| 15 | Sean Savoy | WR | 17 | Divine Deablo | 1 | DB | 6' 3" | 210 | So. | Winston-Salem, N.C. | Mount Tabor |
| 16 | Coleman Fox | RB | 35 | Zion Debose | - | DE | 6' 1" | 244 | Fr. | Salisbury, N.C. | North Rowan |
| 17 | Divine Deablo | DB | 9 | Drake Deluliis | - | TE | 6' 5" | 235 | Fr. | Charlotte, N.C. | Providence |
| 17 | Josh Jackson | QB | 81 | Samuel Denmark | - | WR | 6' 0" | 187 | r-Fr. | Huger, S.C. | Hanahan |
| 18 | Raymon Minor | DE | 60 | Silas Dzansi | - | OL | 6' 5" | 305 | Fr. | Woodbridge, Va. | C.D. Hylton |
| 18 | Chase Mummau | QB | 22 | Terrell Edmunds | 2 | S | 6' 2" | 220 | r-Jr. | Danville, Va. | Dan River |
| 19 | Hezekiah Grimsley | | 49 | Tremaine Edmunds | 2 | LB | 6' 5" | 250 | Jr. | Danville, Va. | Dan River |
| 20 | Deon Newsome | S | 31 | Brandon Facyson | 3 | CB | 6' 2" | 197 | Sr. | Newnan, Ga. | Northgate |
| 21 | Reggie Floyd | S | 13 | Caleb Farley | - | WR | 6' 2" | 192 | Fr. | Hickory, N.C. | Maiden |
| 22 | Terrell Edmunds | S | 21 | Reggie Floyd | 1 | S | 6' 0" | 218 | So. | Manassas, Va. | Stonewall Jackson |
| 23 | Rayshard Ashby | LB LB | 16 | Coleman Fox | - | RB | 5'11" | 200 | r-So. | Salem, Va. | Salem |
| 26 | Anthony Shegog Jovonn Quillen | DB | 47 | Darius Fullwood | - 1 | DT DE | 6' 3" 6' 3" | 282 245 | r-So. | College Park, Md. | Our Lady of Good Counsel |
| 27 | Justin Hairston | WR | 11 64 | Houshun Gaines Eric Gallo | 3 | C | 6' 2" | 300 | r-So. Sr. | Rocky Mount, N.C. Richboro, Pa. | Nash Central Council Rock South |
| 27 | Shawn Payne | CB | 45 | TyJuan Garbutt | - | DE | 6'1" | 221 | Fr. | Fredericksburg, Va. | |
| 28 | Bryce Watts | DB | 59 | J'Bril Glaze | _ | DL | 6'1" | 270 | Fr. | Tampa, Fla. | Jefferson |
| 29 | Dalton Keene | TE | 41 | Jaylen Griffin | _ | LB | 6' 1" | 238 | Fr. | Rome, Ga. | Rome |
| 29 | Ishmiel Seisay | DB | 48 | Daniel Griffith | _ | LB | 6' 0" | 230 | r-Fr. | Suffolk, Va. | Nansemond-Suffolk Academy |
| 30 | Jordan Jefferson | WR | 19 | Hezekiah Grimsley | _ | WR | 6' 0" | 172 | Fr. | Williamsburg, Va. | Lafayette |
| 31 | Brandon Facyson | СВ | 27 | Justin Hairston | - | WR | 6' 0" | 176 | Fr. | Manassas, Va. | Osbourn Park |
| 32 | Steven Peoples | RB | 90 | Casey Harman | - | TE | 6'3" | 242 | r-So. | Swords Creek, Va. | Honaker |
| 33 | Deshawn McCleas | seRB | 89 | Damon Hazelton | - | WR | 6' 2" | 215 | r-Fr. | Baltimore, Md. | Ball State |
| 34 | Travon McMillian | RB | 55 | Jarrod Hewitt | - | DT | 6' 1" | 285 | r-Fr. | Venice, Fla. | Venice |
| 35 | Zion Debose | DE | 94 | Trevon Hill | 1 | DE | 6' 3" | 245 | r-So. | Virginia Beach, Va. | Salem |
| 36 | Adonis Alexander | CB | 13 | Jalen Holston | - | RB | 5'11" | | Fr. | Stockbridge, Ga. | Stockbridge |
| 37 | Devante Smith | DB | 2 | Hendon Hooker | - | QB | 6' 4" | 216 | Fr. | Greensboro, N.C. | Dudley |
| 38 | Rico Kearney | LB | 76 | Jarrett Hopple | - | OL | 6' 7" | 305 | r-Fr. | Suffolk, Va. | Nansemond River |
| 39 | Sean Daniel | WR | 75 | Zachariah Hoyt | - | OL | 6' 4" | 298 | r-Fr. | Salem, Va. | Salem |
| 39 | Tyrone Thornton | DB | 56 | Sean Huelskamp | 3 | LB | 6' 1" | 225 | r-Sr. | Centreville, Va. | Chantilly |
| 40 | Emmanuel Belmar | DE | 7 | Devon Hunter | - | DB | 6' 0" | 216 | Fr. | Chesapeake, Va. | Indian River |
| 40 | Trey Skeens | RB | 17 | Josh Jackson | - | QB T | 6' 1" | 215 | r-Fr. | Ann Arbor, Mich. | Saline |
| 41 | Jaylen Griffin | LB DB | 71 30 | T.J. Jackson Jordan Jefferson | - | T WR | 6' 6" 5' 8" | 320 180 | r-Fr. r-Fr. | Cumberland, Va. Goochland, Va. | Cumberland County Goochland |
| 42 | John Jennings Cole Blaker | TE | 41 | John Jennings | - | DB | 5'11" | 172 | r-rr. Jr. | Clifton, Va. | Centreville |
| 43 | Xavier Burke | DL | 93 | Brian Johnson | _ | K | 6' 1" | 180 | r-Fr. | Washington, D.C. | Gonzaga |
| 44 | Dylan Rivers | LB | 38 | Rico Kearney | _ | LB | 6'0" | 230 | Fr. | Jacksonville, Fla. | Mandarin |
| 44 | Terius Wheatley | RB | 50 | Patrick Kearns | _ | OL | 6' 5" | 290 | r-Fr. | Adairsville, Ga. | Darlington School |
| 45 | TyJuan Garbutt | DE | 29 | Dalton Keene | _ | TE | 6' 4" | 240 | Fr. | Littleton, Colo. | Chatfield |
| 46 | Joey Slye | K | 68 | Connor Kish | - | OL | 6' 2" | 295 | r-So. | Oceanside, Calif. | El Camino |
| 47 | Darius Fullwood | DT | 70 | Kevin Kish | - | OL | 6' 2" | 292 | r-So. | Oceanside, Calif. | El Camino |
| 48 | Daniel Griffith | LB | 61 | Joe Koshuta | - | DL | 6' 1" | 253 | r-So. | Vienna, Va. | Madison |
| 49 | Tremaine Edmunds | s LB | 83 | Eric Kumah | 1 | WR | 6' 2" | 220 | So. | Woodbridge, Va. | Forest Park |
| 50 | Patrick Kearns | OL | 9 | Khalil Ladler | - | DB | 5' 11" | 180 | r-Fr. | Stone Mountain, Ga. | IMG Academy |
| 52 | Austin Cannon | OL | 33 | | - | RB | 5' 9" | 190 | r-So. | Chesapeake, Va. | Oscar Smith |
| 53 | Aiden Brown | OL | 34 | Travon McMillian | 2 | RB | 6' 0" | 210 | r-Jr. | Woodbridge, Va. | C.D. Hylton |
| 53 | Trent Young | LB | 99 | Vinny Mihota | 2 | DE | 6' 5" | 270 | r-Jr. | Fredericksburg, Va. | |
| 54 | Andrew Motuapuak | a LB | 18 | Raymon Minor | - | DE | 6' 2" | 245 | r-Jr. | Ashland, Va. | Benedictine |

15

VIRGINIA TECH HOKIES.

| 54 | Lecitus Smith | TE | # | NAME | VL | POS | нт | WT | YR | HOMETOWN | HS/LAST SCHOOL |
|----|-------------------|----|----|-------------------|----|-----|--------|-----|-------|---------------------|---------------------------|
| 55 | Jarrod Hewitt | DT | 77 | Demetri Moore | - | OL | 6' 6" | 302 | r-Jr. | Fairborn, Ohio | Huffman |
| 56 | Sean Huelskamp | LB | 54 | Andrew Motuapuaka | 3 | LB | 6' 0" | 236 | r-Sr. | Virginia Beach, Va. | Salem |
| 57 | Wyatt Teller | G | 18 | Chase Mummau | - | QB | 6' 2" | 192 | rFr. | Mechanicsville, Va. | Lee-Davis |
| 58 | Nathan Proctor | DE | 12 | Henri Murphy | - | WR | 5' 10" | 190 | Jr. | Pine Bluff, Ark. | Dollarway/East Central CC |
| 58 | Zack Treser | LB | 20 | Deon Newsome | 2 | S | 5' 11" | 200 | r-Sr. | Hampton, Va. | Hampton |
| 59 | J'Bril Glaze | DL | 69 | Yosuah Nijman | 2 | T | 6' 7" | 320 | Jr. | Maplewood, N.J. | Columbia/Fork Union |
| 60 | Silas Dzansi | OL | 67 | Parker Osterloh | 2 | T | 6' 8" | 325 | r-Sr. | Williamsburg, Va. | Warhill |
| 61 | Kyle Chung | OL | 8 | Phil Patterson | - | WR | 6' 2" | 193 | r-Fr. | Virginia Beach, Va. | Bayside |
| 61 | Joe Koshuta | DL | 27 | Shawn Payne | - | CB | 6' 3" | 189 | r-Jr. | Chesterfield, Va. | L.C. Bird |
| 62 | D'Andre Plantin | OL | 32 | Steven Peoples | 2 | RB | 5' 9" | 220 | Jr. | Galax, Va. | Galax |
| 63 | Daniel Bailey | OL | 80 | Colt Pettit | 1 | TE | 6' 3" | 265 | r-So. | Deshler, Ohio | Patrick Henry |
| 64 | Eric Gallo | С | 74 | Braxton Pfaff | 1 | OL | 6' 5" | 308 | r-Jr. | Lynchburg, Va. | Liberty Christian Academy |
| 65 | Matt Christ | OL | 5 | Cam Phillips | 3 | WR | 6' 0" | 202 | Sr. | Laurel, Md. | DeMatha |
| 67 | Parker Osterloh | T | 62 | D'Andre Plantin | - | OL | 6' 5" | 301 | r-So. | Norcross, Ga. | Norcross |
| 68 | Connor Kish | OL | 98 | Robert Porcher IV | - | DE | 6' 1" | 262 | Fr. | Orlando, Fla. | Dr. Phillips |
| 69 | Yosuah Nijman | T | 58 | Nathan Proctor | - | DE | 6' 2" | 224 | Fr. | Indian Head, Md. | Lackey |
| 70 | Kevin Kish | OL | 26 | Jovonn Quillen | 1 | DB | 6' 0" | 187 | So. | Hampton, Va. | Hampton |
| 71 | T.J. Jackson | T | 97 | Austin Reeves | - | LS | 6' 0" | 207 | Fr. | Huntersville, N.C. | Davidson Day School |
| 74 | Braxton Pfaff | OL | 6 | Mook Reynolds | 2 | DB | 6' 0" | 191 | Jr. | Greensboro, N.C. | Northern Guilford |
| 75 | Zachariah Hoyt | OL | 44 | Dylan Rivers | - | LB | 6' 1" | 233 | Fr. | Sherando, Va. | Sherando |
| 76 | Jarrett Hopple | OL | 2 | Tyree Rodgers | - | DB | 6' 1" | 185 | r-Fr. | Camden, N.J. | Camden Catholic |
| 77 | Demetri Moore | OL | 15 | Sean Savoy | - | WR | 5' 9" | 188 | Fr. | Washington, D.C. | Woodrow Wilson |
| 79 | Tyrell Smith | OL | 29 | Ishmiel Seisay | - | DB | 5' 9" | 195 | r-So. | Springfield, Va. | St. Stephen's & St. Agnes |
| 80 | Colt Pettit | TE | 4 | Tim Settle | 1 | DT | 6'3" | 335 | r-So. | Manassas, Va. | Stonewall Jackson |
| 81 | Samuel Denmark | WR | 24 | Anthony Shegog | 3 | LB | 6' 2" | 230 | r-Sr. | Stafford, Va. | North Stafford |
| 83 | Eric Kumah | WR | 40 | Trey Skeens | - | RB | 5' 11" | 215 | r-So. | Wytheville, Va. | George Wythe |
| 85 | Chris Cunningham | | 46 | Joey Slye | 3 | K | 5' 11" | 213 | Sr. | Stafford, Va. | North Stafford |
| 86 | C.J. Carroll | WR | 37 | Devante Smith | - | DB | 6' 1" | 202 | Fr. | Manassas, Va. | Stonewall Jackson |
| 87 | Tre Coghill III | WR | 54 | Lecitus Smith | - | TE | 6' 3" | 276 | Fr. | Fitzgerald, Ga. | Fitzgerald |
| 87 | Colton Taylor | LS | 79 | Tyrell Smith | 1 | OL | 6' 3" | 301 | r-So. | N. Brunswick, N.J. | Don Bosco Prep/Cushing |
| 89 | James Clark | WR | 92 | Jordan Stout | - | P | 6' 2" | 182 | Fr. | Honaker, Va. | Honaker |
| 89 | Damon Hazelton | WR | 3 | Greg Stroman | 3 | CB | 6' 0" | 181 | Sr. | Bristow, Va. | Stonewall Jackson |
| 90 | Casey Harman | TE | 87 | Colton Taylor | 1 | LS | 6' 1" | 223 | r-Sr. | Salem, Va. | Salem |
| 91 | Oscar Bradburn | Р | 96 | Jimmie Taylor | - | DT | 6' 2" | 256 | r-Fr. | Jacksonville, N.C. | Southwest-Onslow |
| 92 | Jordan Stout | Р | 57 | Wyatt Teller | 3 | G | 6' 5" | 315 | r-Sr. | Bealeton, Va. | Liberty |
| 93 | Brian Johnson | K | 39 | Tyrone Thornton | - | DB | 5' 9" | 197 | r-So. | Boston, Mass. | Newton South |
| 94 | Trevon Hill | DE | 58 | Zack Treser | - | LB | 6' 5" | 222 | r-So. | Blacksburg, Va. | Blacksburg |
| 96 | Jimmie Taylor | DT | 8 | Ricky Walker | 2 | DT | 6' 2" | 300 | r-Jr. | Hampton, Va. | Bethel |
| 97 | Austin Reeves | LS | 28 | Bryce Watts | - | DB | 6' 0" | 167 | Fr. | Toms River, N.J. | Toms River North |
| 98 | Robert Porcher IV | DE | 44 | Terius Wheatley | - | RB | 6' 0" | 192 | Fr. | Ann Arbor, Mich. | Pioneer |
| 99 | Vinny Mihota | DE | 5 | Ryan Willis | - | QB | 6' 4" | 220 | Jr. | Overland Park, Kan. | 1 0 |
| | | | 53 | Trent Young | 1 | LB | 5' 10" | 215 | r-Jr. | Richmond, Va. | Douglas Freeman |
| | | | | | | | | | | | |

COACHING STAFF

SIDELINE

| Justin Fuente Head Coach |
|--|
| Bud Foster Assoc. Head Coach/Defensive Coordinator/Linebackers |
| Galen Scott Assistant Head Coach/Safeties |
| Vance Vice Offensive Line |
| James Shibest Special Teams Coordinator/Tight Ends |
| Holmon Wiggins Wide Receivers |
| Charley Wiles Defensive Line |
| |

PRESS BOX

| Zohn Burden | Running Backs |
|----------------|--------------------------------------|
| Brad Cornelsen | . Offensive Coordinator/Quarterbacks |
| Brian Mitchell | Cornerbacks |

PRONUNCIATION GUIDE

| i nononom |
|--|
| ZOHN Burden (Coach) ZONN |
| Matt CHRIST CRIST |
| Brad CORNELSEN (Coach) CORNELL-son |
| ZION DEBOSE ZEYE-in de-BOHZ |
| Drake DEIULIIS DUEL-ee-is (like Julius) |
| Silas DZANSIJAN-zee |
| Terrell Edmundstuh-RELL |
| Brandon FACYSON .FAY-sin (rhymes with Jason) |
| HOUSHUN Gaines HOW-shun |
| J'BRIL Glazejuh-BRILL |
| HEZEKIAH Grimsley hez-eh-KEYE-uh |
| JARROD HewittJared |
| Sean HUELSKAMP HULES-camp |
| DEVON Hunter DEVIN |
| Joe KOSHUTAco-SHOOT-uh |
| Eric KUMAHCOO-muh |
| KHALIL Ladler kuh-LEAL |
| Travon McMILLIAN mick-MILL-en |

| TION COIDE |
|---|
| Vinny MIHOTA muh-HOE-ta |
| RAYMON Minor RAY-mahn |
| Andrew MOTUAPUAKA . mo-TOO-uh-poo-WAH-kuh |
| Chase MUMMAU MOO-ma |
| YOSUAH NIJMANYOSH-u-ah NYJ-man |
| Parker OSTERLOH OH-ster-low |
| Colt PETTIT PET-it |
| Braxton PFAFFFAFF |
| KALIL Pimpleton kuh-LEEL |
| JOVONN Quillen joe-VAHN |
| Sean SAVOY suh-VOY |
| Ish SEISAYSEE-say |
| Anthony SHEGOG shih-GOG |
| James SHIBEST (Coach) SHE-best |
| LECITUS Smith luh-SEE-tis |
| Zach TRESER TRESS-er |
| TERIUS Wheatley |
| |

Unofficial Depth Chart (as of 11/13/17)

FS

22 Te. Edmunds 6-2 • 220 • r-Jr.

9 Ladler 5-11 • 180 • R-Fr.

ROVER

21 Floyd 6-0 · 218 · So.

7 Hunter 6-0 • 216 • Fr.

DEFENSE

RCB

31 Facyson 6-2 • 197 • r-Sr.

36 Alexander 6-3 • 197 • Jr.

WHIP

Reynolds
6-0 · 191 · Jr.

20 Newsome 5-11 • 200 • r-Sr.

MLB

54 Motuapuaka 6-0 • 233 • r-Sr.

56 Huelskamp 6-1 • 225 • r-Sr.

LOLB

49 Tr. Edmunds 6-5 • 250 • Jr.

24 Shegog 6-2 • 230 • r-Sr.

LCB

3 Stroman 6-0 · 181 · Sr.

28 Watts 6-0 • 167 • Fr.

RDE

94 Hill 6-3 · 245 · r-So

40 Belmar 6-2 • 240 • r-Fr.

NT

4 Settle 6-3 · 335 · r-So.

96 Taylor 6-2 • 256 • r-Fr.

DT

8 Walker 6-2 · 300 · r-Jr.

55 Hewitt 6-1 • 285 • r-Fr.

LDE

99 Mihota 6-5 · 270 · r-Jr.

11 Gaines 6-3 • 245 • r-So.

OFFENSE

WR

5 Phillips 6-0 • 202 • Sr.

19 Grimsley 6-0 • 172 • Fr.

LT

6-7 · 320 · Jr.

67 Osterloh 6-8 • 325 • r-Sr

LG

57 Teller 6-5 • 315 • r-Sr.

77 Moore 6-6 • 302 • r-Jr.

C

64 Gallo 6-2 · 300 · Sr.

75 Hoyt 6-4 • 298 • r-Fr.

RG

74 Pfaff 6-5 · 308 · r-Jr.

62 Plantin

RT

61 Chung 6-3 • 302 • r-Sr.

79 T. Smith 6-3 • 301 • r-So.

WR

83 Kumah 6-2 • 220 • So.

89 Clark 5-10 • 185 • r-Sr.

WR

86 Carroll 5-8 • 173 • r-Jr.

15 Savoy 5-9 • 188 • Fr.

RB

32 Peoples 5-9 · 220 · Jr.

34 McMillian 6-0 · 210 · r-Jr.

QB

17 J. Jackson 6-1 · 215 · r-Fr.

6 Bush 6-4 • 225 • r-Jr.

TE

29 Keene 6-4 · 240 · Fr.

-or-

85 Cunningham 6-2 · 241 · r-So.

SPECIALISTS

| | K | P | KR | PR | КО | Н | PS | KS |
|---|-------------------------------------|---|-----------------------------------|----|-------------------------------|--------------------------------|----|--------------------------------|
| 4 | 6 Slye 5-11 • 213 • Sr. | | 34 McMillian 6-0 · 210 · r-Jr. | | | 91 Bradburn 6-1 • 202 • Fr. | | 87 Taylor 6-1 · 223 · r-Sr. |
| 9 | 3 Johnson 6-1 • 180 • So. | I | | | 93 Johnson 6-1 • 180 • So. | | | 96 Reeves 6-0 • 207 • Fr. |
| | | | | | | | | |
| | | | | | | | | |

VIRGINIA TECH STRATEGIC COMMUNICATIONS

| Monday | Tuesday | Wednesday | Thursday | Saturday | Sunday |
|--|--|---|--|---|-----------------|
| Media Interviews 12 P.M. Cassell Media Center • Head Coach Justin Fuente | Media Interviews 1 P.M. Cassell Media Center | ACC Teleconference 11:50 A.M. Coach Fuente | No availability Friday No availability | Virginia Tech vs. Pitt • Postgame: Fuente, Foster, select players | No availability |

- MONDAY - MEDIA LUNCHEON: Mondays, media members are invited to Cassell Coliseum to take part in a press conference with Coach Justin Fuente in the Cassell Media Center. A light lunch is served at 11:30 a.m. with interviews beginning at 12 p.m., with Coach Fuente starting at the podium. Coach Fuente will not be available pre-practice on Tuesday.

The press conference will be streamed and archived on the Virginia Tech Athletics Facebook page, Facebook.com/HokieSports. Highlights from the availability will be available on HokieSports.com.

Media may ONLY park in the softball/track lot without a visitor's pass. Tickets will be the responsibility of the offender.

• TUESDAY - MEDIA INTERVIEWS: Tuesdays, selected individuals will be available pre-practice. These interviews will take place in the Cassell Media Center at approximately 1 p.m.

The press conference will be streamed and archived on Periscope via the Virginia Tech football Twitter account, @VT_Football. Highlights from the availability will be available on HokieSports.com.

Media may ONLY park in the softball/track lot without a visitor's pass. Tickets will be the responsibility of the offender

• WEDNESDAY - ACC TELECONFERENCE: The ACC football coaches will be featured on a weekly teleconference, beginning Wednesday, Aug. 30 and continuing each Wednesday until Nov. 15. The final teleconference will be on Tuesday, Nov. 21, due to the Thanksgiving holiday. Each coach will be available for 10 minutes, with Coach Justin Fuente scheduled to start at 11:50 a.m.

Members of the media can secure the number by contacting the ACC office at (336) 851-6062.

- ACC VIDEO CLIP SERVICE: ACC Advanced Media will utilize the ACC Video Clip Service (AVCS) to provide football highlights and press conference excerpts to broadcast media across the conference footprint. This service will provide video content to media outlets in a more timely fashion, in an easy to access and download format, at no cost. To register for the AVCS contact Scott McBurney, Assistant Commissioner/ACC Advanced Media, at smcburney@theacc.org or call 336.369.4646.
- WWW.HOKIESPORTS.COM: The official web site of Virginia Tech athletics is home to all the football knowledge you need. Schedules, results, rosters, bios, stats, general releases and game notes can be found here and are always up to date. The Gameday section (only available for home games) has live stats, radio and television coverage information and other pertinent information.
- HOKIESPORTS.COM/MEDIA: This media-only, password-protected web site is designed to make the media's job easier. Here you will find high-resolution, color head shots of every Tech football player and coach available to download, along with logos and other information.
- HOKIESPORTS.COM/MEDIA/CREDENTIALS: Tech's online site to request single-game press box or photo credentials. No email requests please!
- WWW.THEACC.COM: Updated standings, results, schedules, stats and notes are on the site each week during the season.
- WWW.COLLEGEPRESSBOX.COM: collegepressbox.com is the official media web site for ACC football. Access and download weekly game notes, quotes, stats, media guides and more for the conference and each of its 12 member schools. Login information will be distributed to accredited media or you can apply for a password by sending an e-mail to password@collegepressbox.com.

JUST VIRGINIA TECH, PLEASE

- · While the full name of the school is Virginia Polytechnic Institute and State University, the school is commonly referred to as "Virginia Tech."
- Founded in 1872, as Virginia Agricultural and Mechanical College, the university changed its named to Virginia Polytechnic Institute in 1896.
- Fans of the athletic department, as well as media covering the Hokies, shortened the name to VPI, but it eventually became Virginia Tech.
- The "State University" was added in 1970 to bring the official title to what it is today.
- Those covering Hokie athletics are asked to refer to the university as simply "Virginia Tech."
- · Virginia Tech University, VPI and SU, VPI&SU, VT or VA Tech are not recognized names and should not be used.

WHO TO CONTACT

STRATEGIC COMMUNICATIONS OFFICE

21 Beamer Way Room 460, Jamerson Athletic Center Blacksburg, Va. 24061 Office: (540) 231-6726 • Fax: (540) 231-6984

Virginia Tech Football Contacts

Requests for Coaches, Players Associate AD, Strategic Communications Pete Moris 540.231.9965 | morisvt@vt.edu

Requests for Credentials Associate Dir., Strategic Communications Peter Long 540.231.3387 | lpeter@vt.edu

Requests for Photographs Director, Photography and Design Dave Knachel 540.231.1838 | dknachel@vt.edu

Requests for Virginia Tech Radio Assistant Director of Broadcast Services Andrew Allegretta 540.961.7604 ext. 5 | andrew.allegretta@img.com

WHAT IS A HOKIE?

- That's the most frequently asked question regarding Virginia Tech athletics. The answer leads back to 1896 when Virginia Agricultural and Mechanical College changed its name to Virginia Polytechnic Institute.
- With the change came the necessity for writing a new cheer and a contest for such a purpose was held by the student body. Senior O.M. Stull won first prize for his "Old Hokie" yell which still is used today.
- Later, when asked if "Hokie" had any special meaning, Stull explained the words he used had no hidden or symbolic meaning, but had been thought up in an effort to get attention.
- Hokie soon became a nickname for all Tech teams and for those people loyal to Tech athletics.
- Following is the "Old Hokie" yell in its original

Hoki, Hoki, Hoki Hy! Tech! Tech! V.P.I.! Sola-Rex Sola-Rah Polytech-Vir-gin-i-a!! Rae, Ri, V.P.I.





POSITION NOTES

QUARTERBACKS

#17 JOSH JACKSON

QB | 6-1 | 215 | R-Fr. | Ann Arbor, Mich. | Saline Leads all Power Five freshmen QBs with 2,382 passing yards and 17 TD passes. His 143.8 passer rating ranks second among freshman QBs and third in the ACC.

Virginia Tech's all-time leader among freshman QBs in TD passes (17), passing yards (2,382) and 200+ yard passing games (7).

Registered a one-yard TD run at Miami (11/4).

•Had a 26-yard TD pass and a six-yard TD run vs. Duke (10/28), his sixth-career multi-TD game.

*Tallied three touchdown passes, his fourth multi-TD pass

game, vs. North Carolina (10/21). Threw for 322 yards on 22 of 33 passing with a 53-yard

TD pass at Boston College (10/7). *Has registered seven 200+ yard passing games and

two 300+ yard games. Started his career with six consecutive 200+ yard passing games

Completed 29 of 44 passes for 251 yards, his fifth 200+ yard passing performance in as many games, vs. Clemson (9/30).

•Threw for 298 yards on 20 of 30 passing with three TD passes and 29 yards rushing vs. Old Dominion (9/23).

*Threw 99 consecutive passes without an interception to start his career, the longest since Grant Noel's 108 straight pass attempts in starts between 1999-01.

Completed 24 of 31 passes for 372 yards and threw for five TDs at East Carolina (9/16).

•His five TD passes at ECU tied Bryan Randall (vs. Syracuse, 11/9/02) and Jerod Evans (vs. Boston College, 9/17/16) for the most in a single game in program history.

His 372 yards in the air were the most by a Tech freshman signal caller and the fifth most for any Tech QB

Threw for 222 yards on 16 of 28 passing with two TD passes vs. Delaware (9/9).

First Tech QB to win first four career starts since Logan Thomas (2011).

ACC Freshman of the Week (9/18).

*ACC Freshman of the Week (9/5).

•CBS Sports Freshman of the Week (9/5).

*Finished with 235 passing yards and 101 rushing yards with two total TDs vs. West Virginia (9/3).

First QB to throw for 200+ yards and rush for 100+ yards in a game since Logan Thomas vs. Duke (10/26/13).

Rushing total vs. WVU was the most for a Tech QB in their first game since 1987 and the most in their first career start since 1997 (Al Clark vs. Rutgers, 119).

The first true or redshirt freshman QB to start a game for the Hokies since Tyrod Taylor vs. Ohio (9/15/07).

•The first true or redshirt freshman QB to start a season opener for the Hokies since Michael Vick vs. James Madison on 9/4/99.

Older brother, Jeremy, played WR at Michigan. Son of longtime college coach Fred Jackson, whose career included a stint at Michigan (1992-2014).

PASSING STATS

YEAR GP/GS EFFIC. CMP ATT PCT. YDS TD LNG INT 2017 10/10 143.83 183 297 61.6 2,382 17 70 6

RUSHING STATS

YPC LNG TD YEAR ATT YDS 2017 90 204 2.3 46 3

CAREER HIGHS

| Completions | 29 vs. Clemson, 9/30/17 |
|------------------|-------------------------------|
| Attempts | 44 vs. Clemson, 9/30/17 |
| Passing TDs | 5 at East Carolina, 9/16/17 |
| Passing Yards | 372 at East Carolina, 9/16/17 |
| Rushing Attempts | 15 at Miami, 11/5/17 |
| Rushing Yards | 101 vs. West Virginia, 9/3/17 |
| Rushing TDs | 1, 3x; last at Miami, 11/5/17 |

FRESHMEN POWER FIVE LEADERS, PASSER RATING

| QB | Team | Pass | TD/INT | Yds | Rating | W-L |
|--------------|------|---------|--------|-------|--------|-----|
| Jake Fromm | UGA | 108-178 | 16/4 | 1,459 | 163.4 | 9-1 |
| Josh Jackson | VT | 183-297 | 17/6 | 2,382 | 143.8 | 7-3 |
| Cole Kelly | ARK | 87-151 | 8/4 | 1,038 | 127.9 | 2-3 |

FRESHMEN POWER FIVE LEADERS. PASSING YARDS

Quarterback Yards Comp % TDs Team Josh Jackson VT 2,382 61.6 17 UGA 1.643 lake Fromm 60.7 16 James Blackman FSU 9 1.493 56.3

#6 AJ BUSH

QB | 6-4 | 225 | R-Jr. | Atlanta, Ga. | Norcross

•Had four carries for 11 yards at Georgia Tech (11/11). *Completed five of seven passes for 70 yards with a 16-yard TD pass, the first of his career, vs. North Carolina (10/21)

Rushed for 31 yards on four carries and completed a 13yard pass vs. Old Dominion (9/23).

Ran for 66 yards on five carries at East Carolina (9/16).

•Played in 10 games at Iowa Western CC.

Passed for 602 yards and three touchdowns.

Ran the ball for 265 yards and five scores.

Redshirted as a true freshman at Nebraska.

•Did not see action in two seasons.

Completed 139-of-259 passes for 2,101 yards and 16 touchdowns as a senior at Norcross HS.

Father, Alvin, played football at San Diego State.

PASSING STATS

YEAR GP/GS EFFIC. CMP ATT PCT. YDS TD LNG INT 4/0 169.24 7 11 63.6 1 20 0 99

RUSHING STATS

YEAR ATT YDS YPC LNG TD 2017 17 127 7.5 34

CAREER HIGHS

| Completions | 5 vs. North Carolina, 10/21/17 |
|------------------|---------------------------------|
| Attempts | 7 vs. North Carolina, 10/21/17 |
| Passing TDs | 1 vs. North Carolina, 10/21/17 |
| Passing Yards | 70 vs. North Carolina, 10/21/17 |
| Rushing Attempts | 5 at East Carolina, 9/16/17 |
| Rushing Yards | 66 at East Carolina, 9/16/17 |
| Rushing TDs | |

#2 HENDON HOOKER

QB | 6-4 | 216 | Fr. | Greensboro, N.C. | Dudley

Passed for 6,027 yards and 55 touchdowns and rushed for 2,975 yards with 48 touchdowns.

•Three-time all-conference selection.

*Two-time Associated Press All-State team.

*All-State Player of the Year by NC Preps.

•Two-time state champion.

Named the 2016 championship game MVP after accounting for six TDs.

•Finished his career as Dudley's all-time leading passer.

PASSING STATS

| YEAR | GP/GS | EFFIC. | CMP | ATT | PCT. | YDS | TD | LNG | INT |
|------|-------|--------|-----|-----|------|-----|----|-----|-----|
| 2017 | 0/0 | 0 | 0 | 0 | .000 | 0 | 0 | 0 | 0 |

RUSHING STATS

| YEAR | ATT | YDS | YPC | LNG | TD |
|------|-----|-----|-----|-----|----|
| 2017 | 0 | 0 | 0 | 0 | 0 |

CAREER HIGHS

| Completions | |
|------------------|--|
| Attempts | |
| Passing TDs | |
| Passing Yards | |
| Rushing Attempts | |
| Rushing Yards | |
| Rushing TDs | |

RUNNING BACKS

#32 STEVEN PEOPLES

RB | 5-9 | 220 | Jr. | Galax, Va. | Galax

DNP vs. Miami (11/4) and at GT (11/11) due to a foot injury.

Rushed for seven yards and caught a six-yard pass vs. Duke (10/28).

DNP vs. Clemson (9/30) and Boston College (10/7)

due to a foot injury.

Caught three passes for 73 yards with two receiving TDs and rushed 13 times for 62 yards with a rushing TD vs. Old Dominion (9/23).

Carried the ball eight times for 26 yards and had a 1-yard TD run at East Carolina (9/16).

•Set career-highs with 13 carries and 39 rushing yards vs. West Virginia (9/3).

CARFFR STATS

| YEAR | GP/GS | ATT | YDS | YPC | LNG | TD | REC | YDS | YPC | TD |
|--------|-------|-----|-----|-----|-----|----|-----|-----|------|----|
| 2015 | 13/0 | 0 | 0 | 0 | 0 | 0 | 0 | 0 | 0 | 0 |
| 2016 | 14/6 | 16 | 60 | 3.8 | 7 | 1 | 2 | 40 | 20.0 | _1 |
| 2017 | 5/2 | 38 | 140 | 3.7 | 12 | 2 | 4 | 79 | 19.8 | 2 |
| TOTALS | 32/8 | 54 | 200 | 3.7 | 12 | 3 | 6 | 119 | 19.8 | 3 |

CAREER HIGHS

| Rushes | 13, 2x; last vs. Old Dominion, 9/23/17 |
|-----------------|--|
| Rushing Yards | 62 vs. Old Dominion, 9/23/17 |
| Rushing TDs | 1, 3x; last vs. Old Dominion, 9/23/17 |
| Receptions | 3 vs. Old Dominion, 9/23/17 |
| Receiving Yards | 73 vs. Old Dominion, 9/23/17 |
| Long Rush | 12 vs. Old Dominion, 9/23/17 |

#34 TRAVON McMILLIAN

RB | 6-0 | 210 | r-Jr. | Woodbridge, Va. | C.D. Hylton *Collected 208 all-purpose yards, including a career long 70-yard KO return, at Georgia Tech (11/11).

•Had 15 carries for 52 yards at Miami (11/4).

Caught a four-yard TD pass vs. North Carolina (10/21).

One of only 13 players in school history to rush for more than 2,000 yards in a career.

Carried the ball 17 times for 88 yards and registered a 23-yard rushing TD at Boston College (10/7).

•Has recorded five career 100-yard rushing games. Averaged 5.9 yards per carry vs. Old Dominion (9/23).

•Had 11 carries for 72 yards and posted a career-long 70 yard TD reception at East Carolina (9/16). Registered his 20th career TD on a four-yard catch vs.

Delaware (9/9) Rushed for 34 yards on nine carries vs. West Virginia

•2015 Third Team All-ACC (ACSMA)

•2015 Honorable Mention All-ACC (Coaches)

CARFFR STATS

| YEAR | GP/GS | ATT | YDS | YPC | LNG | TD | REC | YDS | YPC | TD |
|--------|-------|-----|------|-----|-----|----|-----|-----|------|----|
| 2015 | 13/7 | 200 | 1043 | 5.2 | 63 | 7 | 12 | 64 | 5.3 | 1 |
| 2016 | 14/7 | 145 | 671 | 4.6 | 69 | 7 | 11 | 114 | 10.4 | 3 |
| 2017 | 10/8 | 101 | 434 | 4.3 | 23 | 2 | 11 | 170 | 15.5 | 3 |
| TOTALS | 37/22 | 446 | 2148 | 4.8 | 69 | 16 | 34 | 348 | 10.2 | 7 |

CAREER HIGHS

| Rushes | 33 at Boston College, 10/31/15 |
|-----------------|--------------------------------|
| Rushing Yards | 142 vs. Duke, 10/24/15 |
| Rushing TDs | 1, 16x |
| Receptions | 3, at Miami, 10/17/15 |
| Receiving Yards | 70 at East Carolina, 9/16/17 |
| Long Rush | 69 vs. Tennessee, 9/10/16 |

#33 DESHAWN MCCLEASE

RB | 5-9 | 220 | R-So. | Chesapeake, Va. | Oscar Smith •Had 15 carries for a career-high 75 yards to the lead the Hokies vs. Duke (10/28).

•DNP vs. North Carolina (10/21) due to illness. Rushed for 35 yards on nine carries vs. Old Dominion

Ran the ball 11 times for 55 yards at East Carolina

•Had eight carries and 51 rushing yards to go along with

a 12-yard TD run vs. West Virginia (9/3). Played in one game in 2016 after suffering a season-ending shoulder injury.

Recorded eight rushes for 27 yards vs. Liberty (9/3/16). Redshirted as a true freshman.

CAREER STATS

| YEAR | GP/GS | ATT | YDS | YPC | LNG | TD | REC | YDS | YPC | TD |
|--------|-------|-----|-----|-----|-----|----|-----|-----|-----|----|
| 2016 | 1/0 | 8 | 27 | 3.4 | 7 | 0 | 0 | 0 | 0 | 0 |
| 2017 | 9/0 | 63 | 262 | 4.2 | 23 | 3 | 8 | 57 | 7.1 | 0 |
| TOTALS | 10/0 | 71 | 292 | 4.1 | 23 | 3 | 8 | 57 | 7.1 | 0 |

CAREER HIGHS

| Rushes | 15 vs. Duke, 10/28/17 |
|-----------------|--------------------------------|
| Rushing Yards | 75 vs. Duke, 10/28/17 |
| Rushing TDs | 1, 3x; last vs. Duke, 10/28/17 |
| Receptions | 2 vs. Old Dominion, 9/23/17 |
| Receiving Yards | 23 vs. Old Dominion, 9/23/17 |
| Long Rush | 23 vs. Duke, 10/28/17 |

WIDE RECEIVERS

#5 CAM PHILLIPS

WR | 6-0 | 202 | Sr. | Laurel, Md. | DeMatha

*Holds the program record with 37 consecutive games with a reception.

*Collected 101 receiving yards on seven catches at Miami (11/4).

•Has six career 100-yard receiving games. VT is 5-1 in those games.

Registered five catches for 49 yards with an eight-yard TD reception vs. North Carolina (10/21).

Passed Isaiah Ford to become Tech's all-time leader in receptions (212) vs. UNC.

 Collected 74 receiving yards on seven catches vs. Clemson (9/30).

*Caught seven passes for 106 yards, his fifth career 100yard receiving game, vs. Old Dominion (9/23).

Recorded 14 catches for 189 yards with three TD catches, his first career multi-TD game, at East Carolina (9/16).

•His 14 catches vs. East Carolina set a new VT singlegame record.

Had six catches for 90 yards and a 28-yard TD reception vs. Delaware (9/9).

•ACC Receiver of the Week (9/18).

•ACC Receiver of the Week (9/5).

Caught seven passes for 138 yards and had a 32-yard TD catch vs. West Virginia (9/3).

•2017 Preseason All-ACC Football Team

2017 Bilitnekoff Award Watch List

2016 Belk Bowl MVP

2016 ACC All-Bowl Team (ESPN)

•2016 Second Team All-ACC (Pro Football Focus) •Made three tackles, blocked a kick and returned five punts with a long of 15 yards on special teams.

CAREER STATS

| YEAR | GP/GS | REC | YDS | YPC | LNG | <u>TD</u> |
|-------|---------|-----|------|------|-----|-----------|
| 2014 | 13/9 | 40 | 498 | 12.5 | 36 | 3 |
| 2015 | 13/10 | 49 | 582 | 11.9 | 60 | 2 |
| 2016 | 14/13 | 76 | 983 | 12.9 | 55 | 5 |
| 2017 | 10/10 | 60 | 801 | 13.4 | 45 | 6 |
| TOTAL | S 50/42 | 225 | 2864 | 12.7 | 60 | 16 |

CAREER HIGHS

| Receptions | 14 at East Carolina, 9/16/17 |
|-----------------|-------------------------------|
| Receiving Yards | 189 at East Carolina, 9/16/17 |
| Receiving TDs | 3 at East Carolina, 9/16/17 |
| Long Catch | 60 at East Carolina,, 9/26/15 |
| Eong Outon | oo at Last Carolina,, 6/20/10 |

VIRGINIA TECH RECORD BOOK

Career Receiving Yards

| Player | rears | rarus |
|----------------------------------|---------|-------|
| 1. Isaiah Ford | 2014- | 2,967 |
| Jarrett Boykin | 2008-11 | 2,884 |
| 3. Cam Phillips | 2014 | 2,864 |
| 4. Danny Coale | 2008-11 | 2,658 |
| Ricky Scales | 1972-74 | 2,272 |

Career Receptions

| Players | Years | Rec. |
|----------------------------------|---------|------|
| 1. Cam Phillips | 2014- | 225 |
| 2. Isaiah Ford | 2014- | 210 |
| Jarrett Boykin | 2008-11 | 184 |
| 4. Danny Coale | 2008-11 | 165 |
| 5 Bucky Hodges | 2014- | 133 |

Career TD Catches

| Players | Years | Rec. |
|--------------------------------|---------|------|
| 7. Josh Morgan | 2004-07 | 16 |
| Cam Phillips | 2014- | 16 |
| 8. Sidney Snell | 1978-80 | 15 |
| Marcus Davis | 2009-12 | 13 |
| 10. Eddie Royal | 2004-07 | 12 |

#86 C.J. CARROLL

WR | 5-8 | 173 | R-Jr. | Olney, Md. | Our Lady of Good Counsel •DNP at Boston College (10/7), vs. North Carolina (10/21) and vs. Duke (10/28) due to a foot injury. Caught three passes for 45 yards vs. Clemson (9/30). Posted his first career TD on a five-yard catch vs. Old Dominion (9/23).

*Had 56 yards receiving on three receptions vs. Delaware (9/9).

Caught two passes for 13 yards vs. West Virginia (9/3) Appeared in 13 games, making one start as a redshirt sophomore in 2016.

•Was awarded a scholarship at the conclusion of the 2016 season

CAREER STATS

| YEAR | GP/GS | REC | YDS | YPC | LNG | TD |
|--------|--------|-----|-----|------|-----|----|
| 2015 | 2/0 | 0 | 0 | 0 | 0 | 0 |
| 2016 | 13/1 | 18 | 258 | 14.3 | 62 | 0 |
| 2017 | 5/1 | 10 | 124 | 12.4 | 35 | 1 |
| TOTALS | 3 20/2 | 28 | 382 | 13.6 | 62 | 1 |

CAREER HIGHS

| Receptions | 5 vs. Georgia Tech, 11/12/16 |
|-----------------|------------------------------|
| Receiving Yards | 80 at Notre Dame, 11/19/16 |
| Receiving TDs | 1 vs. Old Dominion, 9/23/17 |
| Long Catch | 62 at Notre Dame, 11/19/16 |
| | |

#15 SEAN SAVOY

WR | 5-9 | 188 | Fr. | Washington, D.C. | Woodrow Wilson Registered a 14-yard rushing TD, his second of the season, at Georgia Tech (11/11).

•Had a 26-yard TD catch and collected 58 total yards vs. Duke (10/28).

 Caught nine passes for 139 yards, both career highs, and hauled in a 53-yard TD pass at Boston College (10/7). •His 139 receiving yards were the most by a VT true freshman since at least 1987.

•His 139 receiving yards vs. the Eagles marked his first career 100-yard receiving game.

ACC Rookie of the Week (10/9).

Caught a 30-yard TD pass and had a six-yard TD run, his first multi-TD game, vs. Clemson (9/30).

*Had one carry for 11 yards and caught two passes for 28 yards vs. Old Dominion (9/23).

Racked up 30 yards receiving on four catches and registered his first career TD catch at East Carolina (9/16).

Finished second on the team with 63 receiving yards on four catches vs. Delaware (9/9).

Had four catches for 42 yards vs. West Virginia (9/3).

Registered 949 receiving yards, 320 rushing yards and 22 total touchdowns as a senior.

Offensive MVP of the 2016 DCIAA championship game. •Two-time All-Met selection.

CAREER STATS

| YEAR | GP/GS | REC | YDS | YPC | LNG | TD |
|------|-------|-----|-----|------|-----|----|
| 2017 | 10/9 | 37 | 447 | 12.1 | 53 | 4 |
| | | | | | | |

CAREER HIGHS

| Receptions | 9 at Boston College, 10/7/17 |
|-----------------|--------------------------------|
| Receiving Yards | 139 at Boston College, 10/7/17 |
| Receiving TDs | 1, 4x; last vs. Duke, 10/28/17 |
| | |

#12 HENRI MURPHY

WR | 5-10 | 190 | Jr. | Pine Bluff, Ark. | Dollarway

Caught three passes for 40 yards at Boston College (10/7). Registered three catches for 43 yards vs. Clemson (9/30).

Caught one pass for 17 yards and had a 30-ayrd kick return vs. Old Dominion (9/23).

Caught two passes for 29 yards at East Carolina (9/16).

Played in 13 games as a sophomore.

·Carried the ball one time for three yards.

Caught three passes for 29 yards.

Returned 12 kicks for 321 yards with a long return of 47.

*Transferred to Virginia Tech from East Central Community College in Decatur, Mississippi.

•Two-time state champion and Gatorade male track and field athlete of the year in Arkansas at Dollarway HS.

RECEIVING

| YEAR | GP/GS | REC | YDS | YPC | LNG | TD |
|--------|-------|-----|-----|------|-----|----|
| 2016 | 13/0 | 3 | 29 | 9.7 | 12 | 0 |
| 2017 | 5/2 | 9 | 129 | 14.3 | 26 | 0 |
| TOTALS | 18/2 | 12 | 158 | 13.2 | 26 | 0 |

KICK RETURNS

| YEAR | RET | YDS | YPR | TD | LNG |
|--------|-----|-----|------|----|-----|
| 2016 | 12 | 321 | 26.8 | 0 | 47 |
| 2017 | 5 | 113 | 22.6 | 0 | 30 |
| TOTALS | 17 | 434 | 25.5 | 0 | 47 |
| | | | | | |

CAREER HIGHS

| Receptions | 3, 2x; last at Boston College, 10/7/17 |
|--------------------------|--|
| Receiving Yards | 43 vs. Clemson 9/30/17 |
| Receiving TDs | |
| Kick Returns | 5 vs. Clemson, 12/13/16 |
| Kick Return Yards | 108 vs. Clemson, 12/13/16 |
| Long Return | 47 vs. Arkansas, 12/29/16 |

#83 ERIC KUMAH

WR | 6-2 | 220 | So. | Woodbridge, Va. | Forest Park •Had 82 receiving yards on six catches at Georgia Tech (11/11).

Caught two passes for 28 yards and hauled in his first career TD catch vs. North Carolina (10/21).

•Set career highs with four catches and 53 receiving yards at Boston College (10/7).

Registered three catches for 17 yards vs. Clemson (9/30). •Tallied his first career reception vs. Old Dominion (9/23).

Appeared in 13 games as a true freshman.

Rated as a four-star recruit by ESPN Football Recruiting and ranked the No. 67 wide receiver in the country and the No. 8 player in the state as a high school senior.

RECEIVING

| YEAR | GP/GS | REC | YDS | YPC | LNG | TD |
|--------|--------|-----|-----|------|-----|----|
| 2016 | 13/0 | 0 | 0 | 0 | 0 | 0 |
| 2017 | 10/6 | 19 | 218 | 11.5 | 26 | 1 |
| TOTALS | 5 23/6 | 19 | 218 | 11.5 | 26 | 1 |

CAREER HIGHS

| Receptions | 6 at Georgia Tech, 11/11/17 |
|-----------------|--------------------------------|
| Receiving Yards | 82 at Georgia Tech, 11/11/17 |
| Receiving TDs | 1 vs. North Carolina, 10/21/17 |

#19 HEZEKIAH GRIMSLEY

WR | 6-0 | 172 | Fr. | Williamsburg, Va. | Lafayette

 Notched his first career catch at East Carolina (9/16). Earned all-state honors on offense, defense and special teams as a senior.

•2016 Virginia Gazette Football Player of the Year.

•2016 USA Today all-state second-team.

•Totaled 949 receiving yards and 12 touchdowns. Returned six kickoffs for touchdowns.

CAREER STATS YEAR GP/GS REC YDS YPC LNG TD 2017 9/0 2 20 10.0 13

CAREER HIGHS

| Receptions | 1, 2x last vs. Old Dominion, 9/23/17 |
|-----------------|--------------------------------------|
| Receiving Yards | 13 vs. Old Dominion, 9/23/17 |
| Receiving TDs | |

#89 JAMES CLARK

WR | 5-10 | 185 | r-Sr. | New Smyrna Beach, Fla. | New Smyrna Beach *Tallied two catches for 22 yards vs. North Carolina (10/21).

Caught a career-long 34 yard pass at East Carolina (9/16).

Registered his first catch as a Hokie vs. Delaware (9/9). Returned three kicks for 93 yards including a 44-yard return vs. West Virginia (9/3).

Graduate transfer from Ohio State.

•Played in three games as a redshirt freshman for the CFP National Champions.

Played in all 13 games as a redshirt junior.

Also ran on the track team where he was a part of the second-fastest 4x100-meter relay team in school history.

| YEAR | GP/GS | REC | YDS | YPC | LNG | TD |
|-------|--------|-----|-----|------|-----|----|
| 2014 | 3/0 | 0 | 0 | 0 | 0 | 0 |
| 2015 | 12/0 | 0 | 0 | 0 | 0 | 0 |
| 2016 | 13/0 | 6 | 47 | 7.8 | 12 | 0 |
| 2017 | 7/1 | 6 | 80 | 13.3 | 34 | 0 |
| TOTAL | 5 35/1 | 12 | 127 | 10.6 | 34 | 0 |

CAREER HIGHS

| Receptions | 2 vs. North Carolina, 10/21/17 |
|-----------------|--------------------------------|
| Receiving Yards | 34 at East Carolina, 9/16/17 |
| Receiving TDs | |

TIGHT ENDS

#29 DALTON KEENE

TE | 6-4 | 240 | Fr. | Littleton, Colo. | Chatfield

- •Had a catch for 40 yards vs. Duke (10/28).
- •Set career highs with four catches and 66 receiving yards at Boston College (10/7).
- *Tallied two catches vs. Clemson (9/30).
- Posted a 10-yard catch vs. Old Dominion (9/23).
- •Caught his first career pass for 14 yards at ECÚ (9/16).
- •Enrolled in January, went through spring drills and played in the spring game.
- •Father, Wesley, was a college roommate with VT defensive line coach and Keene's co-primary recruiter, Charley Wiles.

CAREER STATS

| YEAR | GP/GS | REC | YDS | YPC | LNG | TD |
|------|-------|-----|-----|------|-----|----|
| 2017 | 10/10 | 10 | 167 | 16.7 | 40 | 0 |

CAREER HIGHS

| Receptions | 4 at Boston College, 10/7/17 |
|-----------------|-------------------------------|
| Receiving Yards | 66 at Boston College, 10/7/17 |
| Receiving TDs | |

#85 CHRIS CUNNINGHAM

TE | 6-2 | 241 | R-So. | Jacksonville, Fla. | Atlantic Coast

*Had four catches for 48 yards vs. Duke (10/28).

*Posted a 26-yard reception vs. Old Dominion (9/23).

*Caught a 39-yard pass, Tech's longest of the game, vs.

West Virginia (9/3). CAREER STATS

| YEAR | GP/GS | REC | YDS | YPC | LNG | TD |
|--------|--------|-----|-----|------|-----|----|
| 2016 | 12/2 | 6 | 48 | 8.0 | 13 | 4 |
| 2017 | 10/1 | 7 | 130 | 18.6 | 39 | 0 |
| TOTALS | 5 22/3 | 13 | 178 | 13.7 | 39 | 4 |

CAREER HIGHS

| Receptions | 3, vs. Duke, 10/28/17 |
|-----------------|------------------------------|
| Receiving Yards | 48 vs. Duke, 10/28/17 |
| Receiving TDs | 1, 4x |
| Long Catch | 39 vs. West Virginia, 9/3/17 |

OFFENSIVE LINE

#64 ERIC GALLO

C | 6-2 | 300 | Sr. | Richboro, Pa. | Council Rock South *Started at center at Georgia Tech (11/11), his 21st consecutive start.

•2017 Skelton Award winner, the Tech athletic

department's highest academic honor.

 A finance major that has completed two internships with the Wadsworth group at Morgan Stanley.

CAREER STATS

| YEAR | GP/GS |
|--------|-------|
| 2014 | 3/0 |
| 2015 | 13/13 |
| 2016 | 13/12 |
| 2017 | 10/10 |
| TOTALS | 39/35 |

#57 WYATT TELLER

LG | 6-5 | 315 | R-Sr. | Bealeton, Va. | Liberty *Started at left guard at Georgia Tech (11/11), his 22nd consecutive start.

•2017 Preseason All-ACC Football Team

*2016 Honorable Mention All-ACC (Coaches, ACSMA)

2016 First Team All-ACC (Pro Football Focus)

•Ranks second on the offense behind WR Cam Phillips with 40 career starts.

CAREER STATS

| YEAR | GP/GS |
|--------|-------|
| 2014 | 13/6 |
| 2015 | 13/12 |
| 2016 | 14/12 |
| 2017 | 10/10 |
| TOTALS | 50/40 |

#69 YOSUAH NIJMAN

LT | 6-7 | 320 | Jr. | Maplewood, N.J. | Columbia

•DNP at Georgia Tech (11/11) due to injury.

•DNP at Miami (11/4) due to injury, snapping a 22-game start streak at left tackle.

Appeared in all 14 games at left tackle last season, making 14 starts.

Studied abroad over the summer in Rwanda as part of the class UAP 3984: Sport, Policy and Society.

CARFER STATS

| YEAR | GP/GS |
|--------|-------|
| 2015 | 12/0 |
| 2016 | 14/14 |
| 2017 | 8/8 |
| TOTALS | 34/2 |

#74 BRAXTON PFAFF

OL | 6-5 | 308 | R-Jr. | Lynchburg, Va. | Liberty Christian Academy

Has started in all 10 games this season

•Played in a career-high nine games last season.

CAREER STATS

| YEAR | GP/GS |
|--------|-------|
| 2014 | 1/0 |
| 2015 | 2/0 |
| 2016 | 9/0 |
| 2017 | 10/10 |
| TOTALS | 22/10 |

#61 KYLE CHUNG

OL | 6-3 | 302 | Sr. | Ponte Vedra Beach, Fla. | Ponte Vedra

•Has started in all 10 games this season

Played in six games in 2016, making two starts.

Started against Tennessee and Boston College.

•Has battled injuries most of his career.

•Father, Eugene, was an All-American offensive lineman at Virginia Tech and a first round NFL draft pick who now coaches with the Philadelphia Eagles.

CAREER STATS

| YEAR | GP/GS |
|--------|-------|
| 2014 | 1/0 |
| 2015 | 4/1 |
| 2016 | 6/2 |
| 2017 | 10/10 |
| TOTALS | 21/13 |

#67 PARKER OSTERLOH

LT | 6-8 | 325 | R-Sr. | Williamsburg, Va. | Warhill

Started at LT at Georgia Tech (11/11).

•Made his first career start at LT at Miami (11/4).

·Has battled injuries his whole career.

Redshirted as a true freshman.

CAREER STATS

| YEAR | GP/GS |
|--------|-------|
| 2014 | 5/0 |
| 2015 | 12/0 |
| 2016 | 9/0 |
| 2017 | 4/2 |
| TOTALS | 30/2 |

#52 AUSTIN CANNON

LG | 6-2 | 314 | R-Fr. | Mechanicsville, Va. | Atlee

•Prepped at Fork Union Military Academy.

First-team All-Metro and all-conference as a senior.
 Won three state titles in track and field in the discus and indoor and outdoor shotput.

CAREER STATS

| YEAR | GP/GS |
|------|-------|
| 2017 | 3/0 |

#75 ZACHARIAH HOYT

C | 6-4 | 298 | R-Fr. | Salem, Va. | Salem

Redshirted last season

•Enrolled in the spring on 2016 and participated in spring practice.

Ranked as the No. 22 center nationally by 247Sports.
Ranked as the No. 49 prospect overall in Virginia by 247Sports.

CAREER STATS

| YEAR | GP/GS |
|------|-------|
| 2017 | 3/0 |

#79 TYRELL SMITH

OL | 6-3 | 301 | R-So. | North Brunswick, N.J. | Don Bosco Prep

Appeared in all 14 games as a redshirt freshman.

•Was second string right tackle for most of the season.

CAREER STATS

| YEAR | GP/GS |
|--------|-------|
| 2016 | 14/0 |
| 2017 | 10/0 |
| TOTALS | 24/0 |

DEFENSIVE LINE

#99 VINNY MIHOTA

DE | 6-5 | 270 | R-Jr. | Fredericksburg, Va. | Massaponax

- Posted three tackles and 0.5 TFL at Miami (11/4).
 Had 0.5 sacks, two tackles and a QB hurry vs. Duke (10/28).
- *Was in on a half sack vs. North Carolina (10/21).
- •Had four tackles at Boston College (10/7).
- •Posted four tackles, 2.0 TFL and 0.5 sacks vs. Delaware (9/9).
- •The lone returning starter on the defensive line for the Hokies.
- Sat out the spring after undergoing shoulder surgery at the conclusion of the 2016 season.
- Tallied six tackles and blocked a kick at Syracuse (10/15/16)
- "Had 2.0 sacks, 2.5 TFL and five tackles against vs. Miami (10/20/16).
- •Collected four tackles and 0.5 TFL at Pitt (10/27/16).
- •Recorded 10 tackles vs. Georgia Tech (11/12/16).
- *Tallied two tackles and broke up two passes in the ACC Championship game vs. Clemson (12/3/16).

CAREER STATS

| YEAR | GP/GS | UA | Α | TTL | TFL-YDS | SCK-YDS | PD | QBH |
|--------|-------|----|----|-----|---------|---------|----|-----|
| 2015 | 12/1 | 4 | 8 | 12 | 2.5-9 | 1.0-5 | 0 | 0 |
| 2016 | 13/13 | 20 | 23 | 43 | 7.0-23 | 2.0-16 | 3 | 3 |
| 2017 | 10/10 | 9 | 14 | 23 | 3.5-16 | 1.5-10 | 0 | 1 |
| TOTALS | 35/24 | 33 | 45 | 78 | 13.0-48 | 4.5-31 | 3 | 4 |

CAREER HIGHS

| Tackles | 10 vs. Georgia Tech, 11/12/16 |
|------------------|--------------------------------|
| Sacks | 2.0 vs. Miami, 10/20/16 |
| Tackles for Loss | 2.5 vs. Miami, 10/20/16 |
| Forced Fumble | 1 vs. North Carolina, 11/21/16 |

#8 RICKY WALKER

DT | 6-2 | 300 | R-Jr. | Hampton, Va. | Bethel *Racked up two tackles and 1.0 sack at Miami (11/4). *Posted 1.0 TFL, four tackles and a pass breakup vs. Duke (10/28)

*ACC Defensive Lineman of the Week (10/23)
*Had a 12-yard fumble return TD and set a career-

high with 1.5 sacks vs. North Carolina (10/21).

*Tallied six tackles, 2.5 TFL and a QB hurry at Boston College (10/7).

*Tied for second on the team with five tackles vs. Old Dominion (9/23).

•Had 0.5 TFL and hurried the QB three times at East •Had 0.5 TFL and hurried the QB three times at East Carolina (9/16).

 Registered four tackles and 0.5 TFL vs. Delaware (9/3).
 Had two tackles, 0.5 TFL and a QB hurry vs. West Virginia (9/3).

•Older brother, Rijo, was a four-year letterwinner at UVA and now serves as Team Operations Coordinator on the College Football Playoff committee.

CADEED STATS

| CARL | CARLER SIAIS | | | | | | | | |
|--------|--------------|----|----|-----|---------|---------|----|-----|--|
| YEAR | GP/GS | UA | Α | TTL | TFL-YDS | SCK-YDS | PD | QBH | |
| 2014 | 11/0 | 1 | 8 | 9 | 1.0-5 | 0.0-0 | 0 | 0 | |
| 2016 | 14/4 | 10 | 18 | 28 | 6.5-25 | 1.5-14 | 4 | 4 | |
| 2017 | 10/10 | 15 | 19 | 34 | 9.0-36 | 2.5-18 | 1 | 6 | |
| TOTALS | 35/14 | 26 | 45 | 71 | 16 5-66 | 4 0-32 | 5 | 10 | |

CAREER HIGHS

| Tackles | 6 at Boston College, 10/7/17 |
|------------------|--|
| Sacks | 1.5 vs. North Carolina, 10/21/17 |
| Tackles for Loss | 2.5, 2x; last at Boston College, 10/7/17 |
| Forced Fumble | |

#4 TIM SETTLE

DT | 6-3 | 335 | R-<u>So. | Manassas, Va. | Stonewall Jackson</u> •Tallied four tackles and 1.0 TFL at Miami (11/4).

•Had five tackles, 1.0 sack and 3.5 TFL, a career high, vs. North Carolina (10/21).

Posted five tackles and 2.0 TFL at Boston College (10/7).

Racked up six tackles, 1.5 TFL and 1.0 sack vs. Clemson

(9/30)*Had three tackles and 0.5 TFL vs. Old Dominion (9/23).

*Tallied 1.0 TFL and a pass breakup vs. Delaware (9/9). Posted two tackles, a QB hurry and his first career sack vs. West Virginia (9/3).

2017 Piesman Trophy Watch List

CAREER STATS

| YEAR | GP/GS | UA | Α | TTL | TFL-YDS | SCK-YDS | PD | QBH |
|--------|-------|----|----|-----|---------|---------|----|-----|
| 2016 | 14/0 | 7 | 10 | 17 | 7.0-16 | 0.0-0 | 0 | 2 |
| 2017 | 10/10 | 16 | 13 | 29 | 10.5-34 | 3.0-15 | 1 | 2 |
| TOTALS | 24/10 | 23 | 23 | 46 | 17.5-50 | 3.0-15 | 1 | 4 |

CAREER HIGHS

| Tackles | 6 vs. Clemson, 9/30/17 |
|------------------|----------------------------------|
| Sacks | 1, 2x; vs. Clemson, 9/30/17 |
| Tackles for Loss | 3.5 vs. North Carolina, 10/21/17 |
| Forced Fumble | |

#94 TREVON HILL

DE | 6-3 | 245 | R-So. | Virginia Beach, Va. | Salem •Two fumbles recovered - tied for first in the ACC and ranks ninth in the FBS.

*Had five tackles, 0.5 sacks and recovered a fumble vs. Duke (10/28).

•Racked up six tackles, a sack and a forced fumble vs. North Carolina (10/21).

*Collected six tackles, 1.5 TFL and one sack vs. Clemson (9/30)

·Had three tackles, a sack and matched his career-high with 2.0 TFL at East Carolina (9/16).

•Racked up three tackles, 1.5 TFL and recovered a fumble vs. Delaware (9/9).

*Tallied four tackles, two QB hurries and had his first career interception vs. West Virginia (9/3).

 Started at DE and registered four tackles in the Belk Bowl vs. Arkansas (12/29/16).

CAREER STATS

| YEAR | GP/GS | UA | Α | TTL | TFL-YDS | SCK-YDS | PD | QBH |
|--------|-------|----|----|-----|---------|---------|----|-----|
| 2016 | 14/2 | 17 | 20 | 37 | 6.0-20 | 2.5-11 | 0 | 4 |
| 2017 | 10/10 | 19 | 20 | 39 | 6.5-43 | 3.5-31 | 1 | 6 |
| TOTALS | 24/12 | 36 | 40 | 76 | 12.5-63 | 6.0-42 | 1 | 10 |

CAREER HIGHS

| Tackles | 6, 3x; vs. North Carolina, 10/21/17 |
|------------------|--|
| Sacks | 1.5 vs. Miami, 10/20/16 |
| Tackles for Loss | 2.0, 2x last at East Carolina, 9/16/17 |
| Forced Fumble | |

#11 HOUSHUN GAINES

DE | 6-3 | 245 | R-So. | Rocky Mount, N.C. | Nash Central *Tallied two tackles and 1.0 TFL at Georgia Tech (11/11). *Had 1.0 TFL, three tackles and one QB hurry vs. Duke

Posted two tackles and a sack vs. UNC (10/21).

*Tallied his first career pass breakup vs. ODU (9/23).

•Had two tackles vs. West Virginia (9/3).

Played in 12 games as a redshirt freshman.

Registered tackles against East Carolina, North Carolina, Miami, Virginia and Clemson in the ACC Championship game.

CAREER STATS

| YEAR | GP/GS | UA | Α | TTL | TFL-YDS | SCK-YDS | PD | QBH |
|--------|-------|----|---|-----|---------|---------|----|-----|
| 2016 | 12/0 | 0 | 5 | 5 | 0.5-1 | 0.5-1 | 0 | 0 |
| 2017 | 9/0 | 8 | 4 | 12 | 3.0-11 | 1.0-9 | 1 | 2 |
| TOTALS | 21/0 | 8 | 9 | 17 | 3.5-12 | 1.5-10 | 1 | 2 |

CARFER HIGHS

| Tackles | 3 vs. Duke, 10/28/17 |
|------------------|---|
| Sacks | 1.0 vs. North Carolina, 10/21/17 |
| Tackles for Loss | 1.0, 3x; last at Georgia Tech, 11/11/17 |
| Forced Fumble | |

#47 DARIUS FULLWOOD

DT | 6-3 | 282 | R-So. | College Park, Md. | Our Lady of Good Counsel Played in three games as a redshirt freshman.

CAREER STATS

| YEAR | GP/GS | UA | Α | TTL | TFL-YDS | SCK-YDS | PD | QBH |
|--------|-------|----|---|-----|---------|---------|----|-----|
| 2016 | 3/0 | 0 | 0 | 0 | 0.0-0 | 0.0-0 | 0 | 0 |
| 2017 | 9/0 | 0 | 0 | 0 | 0.0-0 | 0.0-0 | 0 | 0 |
| TOTALS | 12/0 | 0 | 0 | 0 | 0.0-0 | 0.0-0 | 0 | 0 |

#96 JIMMIE TAYLOR

DT | 6-3 | 256 | R-Fr. | Jacksonville, N.C. | Southwest-Onslow *Had his first tackle of the season vs. Delaware (9/9).

Played in two games in 2016.

•Made a tackle in his collegiate debut vs. Liberty (9/3/16). •Made one tackle vs. Tennessee (9/10/16).

CAREER STATS

| YEAR | GP/GS | UA | Α | TTL | TFL-YDS | SCK-YDS | PD | QBH |
|--------|-------|----|---|-----|---------|---------|----|-----|
| 2016 | 2/0 | 0 | 2 | 2 | 0.5-1 | 0.0-0 | 0 | 0 |
| 2017 | 6/0 | 1 | 1 | 2 | 0.5-1 | 0.0-0 | 0 | 0 |
| TOTALS | 8/0 | 1 | 3 | 4 | 1.0-2 | 0.0-0 | 0 | 0 |

CAREER HIGHS

| Tackles | 1, 4x; last at East Carolina, 9/16/17 |
|------------------|---|
| Sacks | |
| Tackles for Loss | 0.5, 2x; last at East Carolina, 9/16/17 |
| Forced Fumble | |

#55 JARROD HEWITT

DT | 6-1 | 285 | R-Fr. | Venice, Fla. | Venice

•Had 0.5 TFL vs. Duke (10/28).

Posted two tackles vs. North Carolina (10/21). *Tallied three tackles and 0.5 TFL vs. Old Dominion

*Had three tackles, 1.0 TFL and recovered a fumble at

East Carolina (9/16). Registered his first-career tackle vs. Delaware (9/9).

CARFER STATS

| YEAR | GP/GS | UA | Α | TTL | TFL-YDS | SCK-YDS | PD | QBH |
|------|-------|----|---|-----|---------|---------|----|-----|
| 2017 | 9/0 | 6 | 7 | 13 | 2.0-4 | 0.0-0 | 0 | 1 |
| | | | | | | | | |

CAREER HIGHS

| Tackles | 3, 2x last vs Old Dominion, 9/23/17 |
|------------------|-------------------------------------|
| Sacks | |
| Tackles for Loss | 1.0 at East Carolina, 9/16/17 |
| Forced Fumble | |

#40 EMMANUEL BELMAR

DE | 6-2 | 240 | R-Fr. | Suwanee, Ga. | Collins Hill Had his first career TFL vs. North Carolina (10/21). •Was in on tackles vs. Clemson (9/30) and Boston College (10/7).

CARFER STATS

| YEAR | GP/GS | UA | Α | TTL | TFL-YDS | SCK-YDS | PD | QBH |
|------|-------|----|---|-----|---------|---------|----|-----|
| 2017 | 7/0 | 2 | 2 | 4 | 1.0-1 | 0.0-0 | 0 | 1 |

CAREER HIGHS

| 1, 4x; last at Miami, 11/4/17 |
|----------------------------------|
| |
| 1.0 vs. North Carolina, 10/21/17 |
| |
| |

LINEBACKERS

#54 ANDREW MOTUAPUAKA

LB | 6-0 | 236 | R-Sr. | Virginia Beach, Va. | Salem Led the team with 12 total tackles and added 0.5 TFL at Georgia Tech (11/11).

*Tallied four tackles and 1.0 TFL at Miami (11/4).

Posted 1.0 TFL and six tackles vs. Duke (10/28).

Led the team with nine tackles, had 1.5 TFL and an interception vs. North Carolina (10/21).

Ranks second on the team with 75 total tackles.

•Had six tackles, 0.5 TFL, a forced fumble and a pass breakup at Boston College (10/7).

Collected nine tackles vs. Clemson (9/30).

•Racked up three tackles, a sack and pass breakup vs. Old Dominion (9/23).

•Posted six tackles, 1.5 TFL and 0.5 sacks at East Carolina (9/16).

·Has six career fumble recoveries.

Credited with eight tackles and 0.5 TFL vs. Delaware

•ACC Linebacker of the Week (9/5)

Led the team with 12 tackles and posted a sack vs. West Virginia (9/3).

2016 Second Team All-ACC (Coaches)

-2016 Third Team All-ACC (ACSMA)

CAREER STATS

| YEAR | GP/GS | UA | Α | TTL | TFL-YDS | SCK-YDS | PD | QBH |
|--------|-------|-----|-----|-----|---------|---------|----|-----|
| 2014 | 12/4 | 27 | 27 | 54 | 4.0-11 | 2.0-8 | 0 | 1 |
| 2015 | 11/11 | 41 | 32 | 73 | 11.5-49 | 4.0-39 | 4 | 4 |
| 2016 | 14/14 | 52 | 62 | 114 | 5.5-22 | 2.0-11 | 7 | 5 |
| 2017 | 10/10 | 36 | 39 | 75 | 8.5-17 | 2.5-8 | 5 | 6 |
| TOTALS | 47/39 | 156 | 160 | 316 | 29.5-99 | 10.5-66 | 16 | 16 |

CAREER HIGHS

| 15 vs. Tennessee, 9/10/16 |
|---|
| 2.5, 2x; last at Georgia Tech, 11/12/15 |
| 2.0 at Wake Forest, 11/22/14 |
| 1, 5x |
| 2, 2x; last vs. Miami, 10/20/16 |
| 2 vs. Pitt, 10/3/15 |
| 1, 6x |
| |

#49 TREMAINE EDMUNDS

LB | 6-5 | 250 | Danville, Va. | Dan River

•Led the Hokies with nine tackles and tallied 1.0 sack, a forced fumble and a PBU at Miami (11/4).

Led the Hokies with 10 tackles and had a 1.0 TFL and a PBU vs. Duke (10/28).

Leads the team with 86 tackles (44 solo).

•Had eight tackles and 1.0 TFL vs. UNC (10/21).

Ranked second on the team with eight tackles at Boston College (10/7).

*Led the team with six tackles and tallied 0.5 TFL vs. Old Dominion (9/23).

•Had six tackles and forced a fumble for the secondconsecutive game at East Carolina (9/16).

*Set career-highs with 4.0 TFL and 1.5 sacks to go along with a forced fumble and 14 tackles vs Delaware (9/9).

*Collected seven tackles vs. West Virginia (9/3).

2017 Butkus Award Semifinalist

•2017 Preseason All-ACC Football Team

2017 Second Team Preseason All-American (SI)

2017 Nagurski Trophy Watch List

•2016 Second Team All-ACC (Coaches, AP, ACSMA) •Has two older brothers; Terrell is a redshirt junior safety for the Hokies while Trey played for Tech from 2013-15 and is currently with the New Orleans Saints.

CAREER STATS

| YEAR | GP/GS | UA | Α | TTL | TFL-YDS | SCK-YDS | PD | QBH |
|--------|-------|-----|----|-----|----------|---------|----|-----|
| 2015 | 13/2 | 6 | 5 | 11 | 2.5-7 | 0.0-0 | 0 | 0 |
| 2016 | 14/14 | 56 | 50 | 106 | 18.5-68 | 4.5-27 | 4 | 9 |
| 2017 | 10/10 | 44 | 42 | 86 | 8.5-36 | 2.5-23 | 2 | 2 |
| TOTALS | 37/26 | 106 | 97 | 203 | 29.5-111 | 7.0-50 | 6 | 11 |

CAREER HIGHS

| ···· | |
|------------------|------------------------------------|
| Tackles | 16 at Syracuse, 10/15/16 |
| Tackles for Loss | 4.0 vs. Delaware, 9/9/17 |
| Sacks | 1.5 2x; last vs. Delaware, 9/9/17 |
| Interceptions | 1 vs. Arkansas, 12/29/16 |
| Pass Breakups | 1, 3x; last vs. Arkansas, 12/29/16 |
| Forced Fumble | 1, 4x; at Miami 11/4/17 |
| Fumble Recovery | 1 vs. Liberty, 9/3/16 |

#24 ANTHONY SHEGOG

LB | 6-2 | 230 | R-Sr. | Stafford, Va. | North Stafford Posted 11 tackles, 3.0 TFL and a forced fumble at Georgia Tech (11/11).

*Tallied a pass breakup vs. Clemson (9/30).

•Had two tackles wearing Frank Beamer's No. 25 vs. West Virginia (9/3).

*2016 All-Bowl Team (AP)

•Recorded six tackles, an interception and a forced fumble in the Belk Bowl vs. Arkansas (12/29/16).

VIRGINIA TECH HOKIES

CAREER STATS

| YEAR | GP/GS | UA | Α | TTL | TFL-YDS | SCK-YDS | PD | QBH |
|--------|-------|----|----|-----|---------|---------|----|-----|
| 2014 | 6/0 | 1 | 2 | 3 | 0.0-0 | 0.0-0 | 0 | 0 |
| 2015 | 13/5 | 16 | 13 | 29 | 0.5-1 | 0.0-0 | 2 | 1 |
| 2016 | 14/2 | 9 | 13 | 22 | 3.0-14 | 1.5-9 | 3 | 1 |
| 2017 | 10/1 | 13 | 6 | 19 | 3.0-0 | 0.0-0 | 1 | 2 |
| TOTALS | 43/8 | 39 | 34 | 73 | 6.5-15 | 1.5-9 | 7 | 4 |

CAREER HIGHS

| Tackles | 11 at Georgia Tech, 11/11/17 |
|------------------|-------------------------------|
| Tackles for Loss | 3.o at Georgia Tech, 11/11/17 |
| Sacks | 1.0 vs. Arkansas, 12/29/16 |
| Interceptions | 1 vs. Arkansas, 12/29/16 |
| Pass Breakups | 1, 6x |
| Forced Fumble | 1 vs. Arkansas, 12/29/16 |
| Fumble Recovery | 1, 3x |
| | |

DEFENSIVE BACKS

#3 GREG STROMAN

CB | 6-0 | 181 | Bristow, Va. | Stonewall Jackson Registered a 24-yard INT return TD at Georgia Tech (11/11).

"Had an interception and returned a punt for 20 yards at Miami (11/4).

-ACC Specialist of the Week (10/23)

"Collected 116 punt return yards on four returns, including a 91-yard punt return TD, vs. UNC (10/21).

•His 91-yard return was the third longest in program history and the second longest in Lane Stadium history.
•Broke up two passes at Boston College (10/7).

•Tallied a pass breakup and returned four punts for 55 yards vs. Clemson (9/30).

*Had a tackle, two PBUs and returned four punts for 34 yards vs. Old Dominion (9/23).

*Had a pass breakup and an interception wearing the No. 25 jersey at East Carolina (9/16).

•Returned a punt 61 yards for a TD, his fourth-career non-offensive TD, vs. Delaware (9/9).

 Had two tackles and a pass breakup vs. West Virginia (9/3).

*2017 Hornung Award Watch List *2017 Jim Thorpe Award Watch List *2016 Second Team All-ACC (Coaches) *2016 Third Team All-ACC (ACSMA)

CAREER STATS

| YEAR | GP/GS | UA | Α | TTL | TFL-YDS | SCK-YDS | INT | BU | <u>PD</u> |
|--------|-------|----|----|-----|---------|---------|-----|----|-----------|
| 2014 | 13/1 | 2 | 1 | 3 | 0.0-0 | 0.0-0 | 0 | 1 | 1 |
| 2015 | 13/6 | 16 | 8 | 24 | 0.5-1 | 0.0-0 | 2 | 5 | 7 |
| 2016 | 11/9 | 7 | 6 | 13 | 0.0-0 | 0.0-0 | 3 | 10 | 13 |
| 2017 | 10/10 | 4 | 5 | 9 | 0.0-0 | 0.0-0 | 3 | 9 | 12 |
| TOTALS | 47/26 | 29 | 20 | 49 | 0.5-1 | 0.0-0 | 8 | 25 | 33 |

KICK RETURNS

| YEAR | RET | YDS | YPR | TD | LNG |
|--------|-----|-----|------|----|-----|
| 2014 | 1 | 18 | 18.0 | 0 | 18 |
| 2015 | 0 | 0 | 0.0 | 0 | 0 |
| 2016 | 22 | 460 | 20.9 | 0 | 37 |
| 2017 | 0 | 0 | 0 | 0 | 0 |
| TOTALS | 23 | 478 | 20.8 | 0 | 37 |

PUNT RETURNS

| YEAR | RET | YDS | YPR | TD | LNG |
|--------|-----|------|------|----|-----|
| 2014 | 36 | 249 | 6.9 | 0 | 38 |
| 2015 | 31 | 241 | 7.8 | 1 | 67 |
| 2016 | 25 | 221 | 8.8 | 1 | 87 |
| 2017 | 30 | 370 | 12.3 | 2 | 91 |
| TOTALS | 122 | 1081 | 8.9 | 4 | 91 |

CAREER HIGHS

| Tackles | 5, 2x; last vs. UNC, 11/21/15 |
|-------------------|---------------------------------|
| Tackles for Loss | 0.5 vs. Ohio State, 9/7/15 |
| Sacks | |
| Interceptions | 2 vs. Liberty, 9/3/16 |
| Pass Breakups | 3 at North Carolina, 10/8/16 |
| Punt Returns | 7 vs. Boston College, 9/17/16 |
| Punt Return Yards | 132 vs. Tulsa, 12/26/15 |
| Long Punt Return | 91 vs. North Carolina, 10/21/17 |

Tech Career Punt Returns

| Name | Years | Ret. |
|-------------------------------|---------|------|
| 1. John Ludlow | 1979-82 | 136 |
| 2. Greg Stroman | 2014- | 120 |
| Eddie Royal | 2004-07 | 111 |

Tech Career Punt Return Yards

| Name | Years | Yds |
|-----------------|---------|-------|
| 1. Eddie Royal | 2004-07 | 1,296 |
| 2. Greg Stroman | 2014- | 1,077 |
| 3. Andre Davis | 1998-01 | 872 |

Tech Career Punt Return TDs

| Name | Years | TDs |
|----------------|---------|-----|
| DeAngelo Hall | 2001-03 | 5 |
| 2. Andre Davis | 1998-01 | 4 |
| Frank Loria | 1965-67 | 4 |
| Greg Stroman | 2014- | 4 |
| 3. Eddie Royal | 2004-07 | 3 |

VIRGINIA TECH NON-OFFENSIVE TD LEADERS

| Nan | ne | <u>TDs</u> |
|-----|-------------------|---------------------|
| 1. | DeAngelo Hall | 7 (5 PR/1 FR/1 INT) |
| 2. | Greg Stroman | 6 (2 INT/ 4 PR) |
| 3. | Macho Harris | 5 (4 INT/1 KOR) |
| 4. | Andrew Motuapuaka | 4 (1 INT/3 FR) |
| | André Davis | 4 (4 PR) |

#36 ADONIS ALEXANDER

CB | 6-3 | 197 | Charlotte, N.C. | Independence

•DNP at Georgia Tech (11/11) due to injury. •Tallied three tackles, an INT and a forced a fumble at

Miami (11/4).

*Had a solo tackle and a PBU vs. Duke (10/28).
*Registered his first career sack vs. Clemson (9/30).

*Had five tackles vs. Delaware (9/9).

•Matched his career-high with nine tackles, posted a TFL and broke up a career-best three passes vs. West Virginia (9/3).

CAREER STATS

| YEAR | GP/GS | UA | Α | TTL | TFL-YDS | SCK-YDS | INT | BU | PD |
|--------|-------|----|----|-----|---------|---------|-----|----|----|
| 2015 | 12/8 | 37 | 18 | 55 | 0.5-1 | 0.0-0 | 4 | 6 | 10 |
| 2016 | 13/5 | 31 | 13 | 44 | 2.0-5 | 0.0-0 | 2 | 7 | 9 |
| 2017 | 7/2 | 20 | 2 | 22 | 2.0-8 | 1.0-7 | 1 | 4 | 5 |
| TOTALS | 32/15 | 88 | 33 | 121 | 4.5-14 | 1.0-7 | 7 | 17 | 24 |

CAREER HIGHS

| Tackles | 9, 3x; last vs. West Virginia, 9/3/17 |
|------------------|---------------------------------------|
| Tackles for Loss | 1.0 3x; last vs. Clemson, 9/30/17 |
| Sacks | 1.0 vs. Clemson, 9/30/17 |
| Interceptions | 1, 7x |
| Pass Breakups | 3 vs. West Virginia, 9/3/17 |
| Forced Fumble | 1 at Miami, 11/4/17 |
| Fumble Recovery | |

#31 BRANDON FACYSON

CB | 6-2 | 197 | Newnan, Ga. | Northgate

Posted three solo tackles and a TFL vs. Duke (10/28). Had a tackle and a PBU at Boston College (10/7).

 Posted four tackles, 1.0 TFL and a pass breakup vs. Old Dominion (9/23).

•Tallied a tackle and a pass breakup vs. West Virginia (9/3).
•2013 Third Team All-ACC

CAREER STATS

| YEAR | GP/GS | UA | Α | TIL | TFL-YDS | SCK-YDS | INI | BU | PD |
|--------|-------|----|----|-----|---------|---------|-----|----|----|
| 2013 | 12/9 | 20 | 7 | 27 | 2.0-8 | 0.0-0 | 5 | 8 | 13 |
| 2014 | 3/3 | 5 | 1 | 6 | 0.0-0 | 0.0-0 | 0 | 5 | 5 |
| 2015 | 13/10 | 20 | 11 | 31 | 1.0-1 | 0.0-0 | 0 | 10 | 10 |
| 2016 | 14/14 | 32 | 16 | 48 | 4.0-15 | 0.0-0 | 0 | 11 | 11 |
| 2017 | 10/8 | 11 | 5 | 16 | 2.0-5 | 0.0-0 | 0 | 3 | 3 |
| TOTALS | 52/44 | 88 | 40 | 128 | 9.0-29 | 0.0-0 | 5 | 37 | 42 |
| | | | | | | | | | |

CAREER HIGHS

| <u>Tackles</u> | 10 vs. Arkansas, 12/29/16 |
|------------------|-----------------------------|
| Tackles for Loss | 1.0, 8x |
| Sacks | |
| Interceptions | 2 at East Carolina, 9/14/13 |
| Pass Breakups | 4 vs. NC State, 10/9/15 |
| Forced Fumble | 1, 3x |
| Fumble Recovery | 1 at Georgia Tech, 9/26/13 |
| | |

#22 TERRELL EDMUNDS

S | 6-2 | 220 | R-Jr. | Danville, Va. | Dan River *Had three tackles, 0.5 TFL and a PBU at Georgia Tech (11/11).

Notched an interception and eight tackles vs. Duke (10/28).

*Tallied eight tackles and 0.5 sacks vs. UNC (10/27).

•Had seven tackles at Boston College (10/7).

•Tied for the team lead with 10 tackles vs. Clemson (9/30). •Posted three tackles and a pass breakup at ECU (9/16). •Had his first career sack, 1.5 TFL, eight tackles and returned an INT 55 yards vs. Delaware (9/9).

•Recorded seven tackles and two PBUs vs. WVU (9/3).

*2016 Honorable Mention All-ACC (Coaches, ACSMA)
*2016 All-ACC Team (ESPN.com)

•Moved from rover to free safety in the spring.

•Older brother, Trey, played for Tech from 2013-15 and is currently with the New Orleans Saints and younger brother, Tremaine, is a junior linebacker for the Hokies.

CAREER STATS

| YEAR | GP/GS | UA | Α | TTL | TFL-YDS | SCK-YDS | INT | BU | <u>PD</u> |
|--------|-------|----|----|-----|---------|---------|-----|----|-----------|
| 2015 | 13/8 | 16 | 18 | 34 | 1.5-2 | 0.0-0 | 0 | 7 | 7 |
| 2016 | 14/13 | 45 | 44 | 89 | 2.5-4 | 0.0-0 | 4 | 3 | 7 |
| 2017 | 10/10 | 29 | 30 | 59 | 2.5-16 | 1.5-15 | 2 | 4 | 6 |
| TOTALS | 37/31 | 90 | 92 | 182 | 6.5-22 | 1.5-15 | 6 | 14 | 20 |

CAREER HIGHS

| Tackles | 14 at Duke, 11/5/16 |
|------------------|--|
| Tackles for Loss | 1.5 vs. Delaware, 9/9/17 |
| Sacks | 1.0 vs. Delaware, 9/9/17 |
| Interceptions | 1, 6x |
| Pass Breakups | 3 at Boston College, 10/31/15 |
| Forced Fumble | |
| Fumble Recovery | 1, 2x; last at North Carolina, 10/8/16 |

#6 MOOK REYNOLDS

DB | 6-0 | 191 | Jr. | Greensboro, N.C. | Northern Guilford Racked up six tackles, 2.5 TFL, a forced fumble and a PBU vs. Duke (10/28).

Registered four tackles and 0.5 sacks vs. UNC (10/21).

*Led the team with nine tackles at Boston College (10/7). *Had five tackles and 1.5 TFL vs. Clemson (9/30).

•Finished with five tackles and had a game-high three quarterback hurries vs. Old Dominion (9/23).

Led the team with 10 tackles and 2.5 TFL at East Carolina (9/16).

•Had a sack and 11 tackles vs. Delaware (9/9).

Registered six tackles and 0.5 TFL vs. WVU (9/3).

-2016 ACC All-Bowl Team (ESPN)

•2016 Honorable Mention All-Bowl Team (AP)

CAREER STATS

| YEAR | GP/GS | UA | Α | TTL | TFL-YDS | SCK-YDS | INT | BU | PD |
|--------|-------|----|----|-----|---------|---------|-----|----|----|
| 2015 | 13/2 | 20 | 10 | 30 | 4.0-17 | 0.0-0 | 0 | 1 | 1 |
| 2016 | 14/13 | 36 | 28 | 64 | 9.5-44 | 2.0-19 | 2 | 6 | 8 |
| 2017 | 10/10 | 40 | 25 | 65 | 9.0-35 | 1.5-12 | 0 | 1 | 1 |
| TOTALS | 37/25 | 96 | 63 | 159 | 22.5-96 | 3.5-31 | 2 | 8 | 10 |

CAREER HIGHS

| Tackles | 11 vs. Delaware, 9/9/17 |
|------------------|-------------------------------|
| Tackles for Loss | 3.0 vs. Arkansas, 12/29/16 |
| Sacks | 2.0 vs. Arkansas, 12/29/16 |
| Interceptions | 1, 2x; last at Pitt, 10/27/16 |
| Pass Breakups | 2, 2x; last at Duke, 11/5/16 |
| Forced Fumble | 1, 2x; vs. Duke, 10/28/17 |
| Fumble Recovery | 1, 2x; last at ECU, 9/26/15 |
| | |

#21 REGGIE FLOYD

ROV | 6-0 | 218 | So. | Manassas, Va. | Stonewall Jackson Racked up three tackles and returned an INT 37 yards at Miami (11/4).

•ACC Co-Defensive Back of the Week (10/23)

•Had seven tackles, 1.0 TFL and a 69-yard INT return for a TD, his first career score, vs. North Carolina (10/21).

•Had five tackles and a QB hurry at Boston College (10/7).
•Tied for the team lead with 10 tackles vs. Clemson

•Posted four tackles, 0.5 TFL and forced a fumble vs. Old Dominion (9/23).

Racked up a career-high 10 tackles vs. Delaware (9/9).

Had five tackles and a PBU in his first career start vs.
 West Virginia (9/3).

CAREER STATS

| YEAR | GP/GS | UA | Α | TTL | TFL-YDS | SCK-YDS | INT | BU | PD |
|--------|-------|----|----|-----|---------|---------|-----|----|----|
| 2016 | 12/0 | 0 | 1 | 1 | 0.5-7 | 0.5-7 | 0 | 0 | 0 |
| 2017 | 10/9 | 30 | 23 | 53 | 1.5-4 | 0.0-0 | 2 | 1 | 3 |
| TOTALS | 22/9 | 30 | 24 | 54 | 2.0-11 | 0.5-7 | 2 | 1 | 3 |

CAREER HIGHS

| <u>Tackles</u> | 10, 2x; last vs. Clemson, 9/30/17 |
|------------------|-----------------------------------|
| Tackles for Loss | 1.0 vs. North Carolina, 10/21/17 |
| Sacks | 0.5 vs. East Carolina, 9/24/16 |
| Interceptions | 1, 2x; at Miami, 11/4/17 |
| Pass Breakups | 1 vs. West Virginia, 9/3/17 |

#20 DEON NEWSOME

DB | 5-11 | 200 | R-Sr. | Hampton, Va. | Hampton •Tackled the punter on special teams at Georgia Tech (11/11).

- Blocked a punt vs. North Carolina (10/21).
- Posted his first career pass breakup vs. Clemson (9/30).
- •Wore Frank Beamer's No. 25 vs. ODU (9/23). •Has played on special teams the last two seasons and
- will play a key role as a DB in 2017.
- *Had 19 carries for 93 yards and seven catches for 19 yards as a redshirt freshman.

CAREER STATS

| YEAR | GP/GS | UA | Α | TTL | TFL-YDS | SCK-YDS | INT | BU | PD |
|--------|-------|----|---|-----|---------|---------|-----|----|----|
| 2014 | 12/0 | 2 | 2 | 4 | 0.0-0 | 0.0-0 | 0 | 0 | 0 |
| 2015 | 6/0 | 1 | 0 | 1 | 0.0-0 | 0.0-0 | 0 | 0 | 0 |
| 2016 | 12/0 | 1 | 3 | 4 | 0.0-0 | 0.0-0 | 0 | 0 | 0 |
| 2017 | 10/0 | 4 | 2 | 6 | 0.0-0 | 0.0-0 | 0 | 1 | 1 |
| TOTALS | 40/0 | 8 | 7 | 15 | 0.0-0 | 0.0-0 | 0 | 1 | _1 |

CAREER HIGHS

| Tackles | 2, 2x; last at Georgia Tech, 11/11/17 |
|------------------|---------------------------------------|
| Tackles for Loss | |
| Interceptions | |
| Pass Breakups | 1 vs. Clemson, 9/30/17 |
| Forced Fumble | |
| Fumble Recovery | 1 at North Carolina, 10/4/14 |
| | |

#7 DEVON HUNTER

ROV | 6-0 | 216 | Fr. | Chesapeake, Va. | Indian River *Was in on a tackle vs. North Carolina (10/21).

- A five-star recruit as rated by Scout and a four-star by ESPN and 247Sports.
- Rated as the No. 1 safety in the state by Scout and the No. 3 player in the state by ESPN and 247Sports. First-team All-Atlantic Conference and second-team All-
- 5A South Region pick at defensive back. *Selected to play in the U.S. Army All-American Bowl.

CAREER STATS

| YEAR | GP/GS | UA | Α | TTL | TFL-YDS | SCK-YDS | INT | BU | PD |
|------|-------|----|---|-----|---------|---------|-----|----|----|
| 2017 | 8/0 | 0 | 1 | 1 | 0.0-0 | 0.0-0 | 0 | 0 | 0 |
| | | | | | | | | | |

0 4 DEED

| CAREER HIGHS | |
|------------------|--------------------------------|
| Tackles | 1 vs. North Carolina, 10/21/17 |
| Tackles for Loss | |
| Sacks | |
| Interceptions | |
| Pass Breakups | |

#9 KHALIL LADER

ROV | 5-11 | 180 | R-Fr. | Stone Mountain, Ga. | IMG Academy Blocked a punt at Boston College (10/7). Redshirted as a true freshman.

| YEAR | GP/GS | UA | Α | TTL | TFL-YDS | SCK-YDS | INT | BU | PD |
|------|-------|----|---|-----|---------|---------|-----|----|----|
| 2017 | 10/0 | 1 | 1 | 2 | 1.5-1 | 0.0-0 | 0 | 0 | 0 |

CAREER HIGHS

CAREER STATS

| Tackles | 2 at East Carolina, 9/16/17 |
|------------------|-------------------------------|
| Tackles for Loss | 1.5 at East Carolina, 9/16/17 |
| Sacks | |
| Interceptions | |
| Pass Breakups | |

#26 JOVONN QUILLEN

| CB | 6-0 | 187 | So. | Hampton, | Va. | Hampton | | |
|--|-----|-----|-----|----------|-----|---------|--|--|
| •Tallied a tackle and a PBLLvs. North Carolina (10/21) | | | | | | | | |

Appeared in 11 games as a true freshman. Made three tackles and recovered a fumble at Pitt (10/27)

CAREER STATS

| YEAR | GP/GS | UA | Α | TTL | TFL-YDS | SCK-YDS | INT | BU | PD |
|--------|-------|----|---|-----|---------|---------|-----|----|----|
| 2016 | 11/0 | 1 | 2 | 3 | 0.0-0 | 0.0-0 | 0 | 0 | 0 |
| 2017 | 8/0 | 1 | 1 | 2 | 0.0-0 | 0.0-0 | 0 | 1 | 1 |
| TOTALS | 19/0 | 2 | 3 | 5 | 0.0-0 | 0.0-0 | 0 | 1 | 1 |

| CAREER HIGHS | |
|-------------------|--------------------------------|
| Tackles | 1, 5x; last vs. Duke, 10/28/17 |
| Tackles for Loss | |
| Sacks | |
| Interceptions | |
| Passes Defended | 1 vs. Duke, 10/28/17 |
| . acces = c.onaca | o. Duko, 10/20/1 |

#28 BRYCE WATTS

CB | 6-0 | 167 | So. | Toms River, N.J. | Toms River North Had a tackle vs. Duke (10/28) and at Georgia Tech (11/11).

- Had two tackles at East Carolina (9/16).
- •Was listed as the top cornerback in the state of New Jersey and the fifth-best cornerback in the east region by Scout.com.
- •2016 All-Group 5 first-team by NJ.com.

CAREER STATS

| YEAR | GP/GS | UA | Α | TTL | TFL-YDS | SCK-YDS | INT | BU | PD |
|--------|-------|----|---|-----|---------|---------|-----|----|----|
| 2017 | 10/0 | 4 | 1 | 5 | 0.0-0 | 0.0-0 | 0 | 1 | 1 |
| TOTALS | 10/0 | 4 | 1 | 5 | 0.0-0 | 0.0-0 | 0 | 1 | 1 |

CARFER HIGHS

| CARLLE IIIGIIS | |
|------------------|----------------------------|
| Tackles | 2 at East Carolina, |
| 9/16/17 | |
| Tackles for Loss | |
| Sacks | |
| Interceptions | |
| Passes Defended | 1 vs Old Dominion, 9/23/17 |
| | |

SPECIALISTS

#46 JOEY SLYE

K | 5-11 | 213 | Stafford, Va. | North Stafford Booted his second 50-yard FG of the season at Miami

Ranks third in the nation in touchbacks with Austin Seibert of Oklahoma (50) and behind Auburn's Daniel Carlson (49).

•Has scored in 41 consecutive games, a program record. •Went 3 for 3 on FGs, 2 for 2 on PATs and broke Shayne Graham's career points record at Boston College (10/7). •Went 3 for 3 on FGs and 6 for 6 on PATs at East Carolina (9/16).

Broke Shayne Graham's career record at East Carolina with his 69th career FG.

Set a new career high with a 50-yard FG vs. Delaware (9/9)

2017 Lou Groza Award Watch List

2017 Wuerffel Trophy Nominee

•2017 All-State Good Works Team •2016 First Team All-ACC (Coaches)

•2016 Third Team All-ACC (ACSMA)

FIELD GOALS

| YEAR | GP | M-A | PCT. | 20-29 | 30-39 | 40-49 | 50+ | LNG | BLKD |
|--------|------|--------|------|-------|-------|-------|------|-----|------|
| 2014 | 13 | 20-28 | 71.4 | 10-10 | 6-8 | 4-6 | 0-4 | 49 | 2 |
| 2015 | 13 | 23-30 | 76.7 | 2-2 | 8-9 | 13-16 | 0-3 | 48 | 0 |
| 2016 | 13 | 20-27 | 74.1 | 12-12 | 7-8 | 1-6 | 0-1 | 47 | 1 |
| 2017 | 10 | 15-22 | 68.2 | 5-6 | 6-8 | 2-5 | 2-3 | 50 | 1 |
| TOTAL! | S 50 | 78-107 | 72.9 | 29-30 | 27-33 | 20-33 | 2-11 | 50 | 4 |

EXTRA POINTS

| YEAR | M-A | POINTS |
|--------|---------|--------|
| 2014 | 33-34 | 93 |
| 2015 | 41-42 | 110 |
| 2016 | 58-59 | 118 |
| 2017 | 34-34 | 79 |
| TOTALS | 166-169 | 400 |

CAREER HIGHS

3. Brandon Pace

| FG Made | 6 at Pitt, 10/27/16 |
|-------------------------|---------------------------|
| FG Attempted | 6 at Pitt, 10/27/16 |
| Longest FG | 50 vs. Delaware, 9/9/17 |
| Longest Attempt | 67 vs. Duke, 10/24/15 |
| PATs Made 7 5x: last vs | s North Carolina 10/21/17 |

2003-06

FGs 78

58

VIRGINIA TECH RECORD BOOK

| Career Field Goals | | |
|--------------------|---------|--|
| Name | Years | |
| 1. Joey Slye | 2014- | |
| 2. Shayne Graham | 1996-99 | |

Career Points Points Name Years 1. Joey Slye **2014-** 1996-99 400 2. Shayne Graham, K 371 3. Lee Suggs, RB

#91 OSCAR BRADBURN

P | 6-1 | 202 | Sydney, Australia | Sydney Secondary Opponents have only 36 punt return yards this season, which ranks 11th in the Power Five.

•Placed four of his five punts inside the 10-yard line vs. Duke (10/28).

Punted four balls I-20 and averaged 44.3 yards per punt vs. North Carolina (10/21).

Placed three punts inside the 20 and averaged 43.9 yards per punt at Boston College (10/7).

Averaged 40+ yards per punt for the third-straight game at East Carolina (9/16).

Averaged 45.6 yards per punt and placed two punts inside the 20 yard line vs. Delaware (9/9).

Placed three punts inside the 20-yard line and averaged 46.5 yards per punt playing in his first American rules football game vs. West Virginia (9/3).

*Attended the Blackwattle Bay us of Sydney Secondary College.

Played Australian Rules Football for Sydney Swans Academy

 Trained at Pro Kick Australia, a training facility in Melbourne that produced two of the three finalists for the 2016 Ray Guy Award.

CARFFR STATS

| YEAR | GP | NO. | YDS | AVG | LNG | TB | FC | 120 | 50+ |
|------|----|-----|-------|------|-----|----|----|-----|-----|
| 2017 | 10 | 51 | 2.168 | 42.5 | 54 | 3 | 27 | 19 | 10 |

CAREER HIGHS

| Punts | 8 vs. West Virginia, 9/3/17 |
|-----------------|--------------------------------|
| Punting Yards | 372 vs. West Virginia, 9/3/17 |
| Punting Average | 46.5 vs. West Virginia, 9/3/17 |

THE LAST TIME

TEAM

| Scored 90+ points | 99, vs. Emory & Henry (11/22/19) |
|--------------------------------------|---|
| Scored 80-89 points | 86, vs. Roanoke College (9/30/1905) |
| Scored 70-79 points | 77, vs. Akron (10/14/95) |
| Scored 60-69 points | 64, at ECU (9/16/17) |
| Scored 50-59 points | 59, vs North Carolina (10/21/17) |
| Scored 40-49 points | 49, vs. Boston College (9/17/16) |
| Back-to-back 40+ games | vs. BC (49), vs. ECU (54), 2016 |
| Three straight 40+ games at NCSU | (41), vs. CMU (45), vs. WF (52), 2010 |
| Four straight 40+ gamesNCSU (41) | , CMU (45), WF (52), Duke (44), 2010 |
| Rushed for 500+ yards | 500, at Pittsburgh (9/11/93) |
| Rushed for 400-499 yards | 444, vs. Marshall (9/12/09) |
| Rushed for 300-399 yards | 308, vs. Western Michigan (9/27/14) |
| Rushed for 200-299 yards | 202, vs North Carolina (10/21/17) |
| Passed for 500+ yards | 504, at Syracuse (11/09/02) |
| Passed for 400-499 yards | 406, at Pittsburgh (10/27/16) |
| Passed for 300-399 yards | 322, vs. Boston College (10/07/17) |
| Passed for 200-299 yards | 200, vs. Duke (10/28/17) |
| Rushed/Passed for 200+ yards | 675, at ECU (9/16/17) |
| | 287 rush, 388 pass |
| Had 600+ yards in total offense | 675, at ECU (9/16/17) |
| Had 500-599 yards in total offense | 582, vs. ODU (9/23/17) |
| Scored on first offensive play | vs. Appalachian State, 2011 |
| | David Wilson, 20-yard run |
| Won on final offensive play | vs. Virginia (11/24/12) |
| | Cody Journell 29 yd FG |
| Lost on final offensive play | North Carolina (11/21/15) |
| | 5-yd pass from Marquise Williams (OT) |
| Won in overtime | 29-21, vs. Marshall (11/21/13) |
| Lost in overtime 30 | -27 (OT), vs. North Carolina (11/21/15) |
| Recorded a safety | vs. East Carolina (9/24/16) |
| Recorded two defensive TDs | vs North Carolina (10/21/17) |
| Zero punts in a game | vs. James Madison (9/11/10) |
| Zero sacks allowed in a game | vs. East Carolina (9/24/16) |
| Recorded a shutout | vs. Boston College (9/17/16) |
| Held opp. to 0 yards or less rushing | -15, vs. Florida State (11/08/12) |
| Blocked two kicks in a game | vs. East Carolina (9/24/16) |
| Scored special teams TD | vs North Carolina (10/21/17) |
| Scored defensive & special teams TI | vs North Carolina (10/21/17) |
| • | , |
| Played an overtime game | vs. Duke [4 OT] (10/14/15) |

INDIVIDUAL

| INDITION | |
|-----------------------------|--|
| Rushed for 200+ yards | 253, Darren Evans, vs. Maryland (11/06/08) |
| | 157, J.C. Coleman, vs. Cincinnati (12/27/14) |
| Two players rushed for 100 | yards NC State (10/02/10) |
| (1 | Darren Evans, 160 yds. & Tyrod Taylor, 121 yds.) |
| Three players rushed for 10 | 0 yards at South Carolina (10/12/74) |
| Phil Rogers (1: | 20), Roscoe Coles (111) & George Heath (104) |
| Had 40+ carries 4 | 12, Cyrus Lawrence, vs. Memphis St. (10/03/81) |
| Had 30-39 carries 33, | Travon McMillian, at Boston College (10/31/15) |
| Had 20-29 carries | 22, Jerod Evans, vs. Arkansas (12/29/16) |
| Had two players with 20+ c | carries Logan Thomas (23) & |
| | Trey Edmunds (22) vs. Marshall (9/21/13) |
| Rushed for 6 TDs | Tommy Francisco, vs. VMI (11/24/66) |
| Rushed for 5 TDs | Lee Suggs, at UCF (11/11/00) |
| Rushed for 4 TDs | Trey Edmunds, at Miami (11/09/13) |
| Rushed for 3 TDs | David Wilson, vs. Appalachian State (9/03/11) |
| Rushed for 2 TDs | Jerod Evans vs. Arkansas (12/29/16) |
| Passed for 500+ yards | 504, Bryan Randall, at Syracuse (11/09/02) |
| Passed for 300-499 yards | 322, Josh Jackson at BC (10/07/17) |
| Passed for 200-299 yards | 251, Josh Jackson vs. Clemson (9/30/17) |
| Two QBs each pass for 100 | 0+ yards vs. Appalachian State (9/03/11) |
| | (Logan Thomas, 149 vds. & Mark Leal, 113 vds.) |

| Passed for 5 TDs | Josh Jackson, at ECU (9/16/17) |
|-------------------------------------|--|
| Passed for 4 TDs | Jerod Evans, vs. Liberty (9/03/16) |
| | n Jackson, 202, vs North Carolina (10/21/17) |
| Passed for 2 TDs | Josh Jackson, vs. Delaware (9/09/17) |
| Two QBs with 2 TD passes | |
| Two QBs with 2 TD passes | vs. Appalachian State (9/03/11) |
| Had 50+ pass attempts | 56, Michael Brewer, vs. East Carolina (9/13/14) |
| Had 40-49 pass attempts | 44, Josh Jackson vs. Clemson (9/30/17) |
| Had 30-39 pass attempts | 32, Josh Jackson, at Miami (11/04/17) |
| | 26, Josh Jackson, at Georgia Tech (11/11/17) |
| Had 30+ pass completions | |
| Had 20-29 pass completion | , |
| QB rush/pass for 100 yard | |
| , , , , , , , , , , , , , , , , , , | (101 rush, 214 pass) |
| Had 10+ receptions | 14, Cam Phillips, at ECU (9/16/17) |
| Had 250+ yards receiving | 279, Ernest Wilford, at Syracuse (11/09/02) |
| Had 200-249 yards receiving | |
| Had 100+ yards receiving | 101, Cam Phillips, at Miami (11/04/17) |
| Three players with 100+ re | |
| | d (143), Bucky Hodges (145), Cam Phillips (109) |
| Had 4 TD receptions | Ernest Wilford at Syracuse (11/09/02) |
| Had 3 TD receptions | Bucky Hodges, vs. Duke (4 OT) (10/24/15) |
| Had 2 TD receptions | Steven Peoples, vs. ODU (9/23/17) |
| Intercepted 3 passes | Kendall Fuller, vs. Duke (10/26/13) |
| Intercepted 2 passes | Greg Stroman, vs. Liberty (9/03/16) |
| Returned a KO for TD | Demitri Knowles, at North Carolina (10/06/12) |
| Returned punt for TD | Greg Stroman, vs North Carolina (10/21/17) |
| Returned an INT for TD | Greg Stroman, at Georgia Tech (11/11/17) |
| Returned a fumble for TD | Ricky Walker, vs North Carolina (10/21/17) |
| Returned blocked punt for | |
| Returned blocked FG for T | ` , |
| Returned blocked PAT for S | |
| Blocked an extra point | Dadi Nicolas, vs. Miami (10/23/14) |
| Blocked a FG | Tim Settle, at ECU (9/16/17) |
| | eon Newsome, vs North Carolina (10/21/17) |
| Scored a def. and special t | |
| | Arkansas St. (8/25/02) (49-yd. INT & 69-yd. PR) DeAngelo Hall |
| Returned two punts for TD | vs. Syracuse (10/11/03) (58 & 60 yds.) |
| Successful 2-point convers | |
| Successial 2-point convers | Travon McMillian, rush |
| Made 6 FGs | Joey Slye, at Pittsburgh (10/27/16) |
| Made 5 FGs | Chris Kinzer, vs. Vanderbilt (11/15/86) |
| Made 4 FGs | Joey Slye, at Boston College (10/31/15) |
| Made 3 FGs | Joey Slye, at Boston College (10/07/17) |
| | 1, Wayne Latimer, vs. Florida State (10/11/1975) |
| Kicked a 50-59 FG | 50, Joey Slye, at Miami (11/04/17) |
| Kicked a 40-49 FG | 47, Joey Slye, vs. Miami (10/20/16) |
| Kicked two 40+ yards FGs | |
| Kicked a 70+ punt | 75, Michael Branthover, at Duke (10/29/11) |
| Kicked a 60-69 punt | 60, Mitchell Ludwig, vs. Clemson (12/03/16) |



THE LAST TIME - OPPONENT

TFAM

| ILAW | |
|-------------------------------------|----------------------------------|
| Scored 70+ points | 77, Alabama (10/27/73) |
| Scored 60-69 points | 66, Washington & Lee (11/03/51) |
| Scored 50-59 points | 52 ,Tulsa (12/26/15) |
| Scored 40-49 points | 42, vs. Clemson (12/03/16) |
| | |
| Rushed for 500+ yards | 748, Alabama (10/27/73) |
| Rushed for 400-499 yards | 461, Alabama (11/18/72) |
| Rushed for 300-399 yards | 309, vs. Georgia Tech (11/12/16) |
| Rushed for 200-299 yards | 261, at Georgia Tech (11/11/17) |
| Had 50-99 yards rushing | 54, vs North Carolina (10/21/17) |
| Had FEWER than 50 yards rushing | 46, vs. Arkansas (12/29/16) |
| | |
| Passed for 500+ yards | NEVER |
| Passed for 400-499 yards | 450, at Syracuse (10/15/16) |
| Had 50-99 yards passing | 85, vs. ODU (9/23/17) |
| Had FEWER than 50 yards passing | 34, vs. Georgia Tech (11/12/16) |
| | |
| Had 800+ yards in total offense | 833, Alabama (10/27/73) |
| Had 700-799 yards in total offense | NEVER |
| Had 600-699 yards in total offense | 604, Syracuse (11/09/02) |
| Had 500-599 yards in total offense | 592, vs. West Virginia (9/03/17) |
| Recorded a safety | Boston College [2] (10/18/08) |
| Recorded a defensive TD | vs. Clemson (9/30/17) |
| Shut out Tech | Cincinnati (9/16/95) |
| Blocked two kicks in a game | Duke (9/16/06) |
| Scored a special teams TD | Alabama (8/31/13) |
| Scored defensive & special teams TD | Alabama (8/31/13) |
| | |

| Rushed for 200+ yards | 249, Duke Johnson, Miami (10/23/14) |
|------------------------------|---|
| Rushed for 150-199 yards | 169, James Summers, East Carolina (9/26/15) |
| Rushed for 100-149 yards | 106, Justin Crawford vs. WVU (9/03/17) |
| Two players rushed for 100 y | yards vs. Georgia Tech (11/12/16) |
| | Marcus Marshall (143) & Matthew Jordan (142) |
| Three players rushed for 100 | yards NEVER |
| Had 40+ carries | 44, Paul Palmer, Temple (10/18/86) |
| Had 35-39 carries | 38, Derrick Knight, Boston College (11/22/03) |
| Rushed for 6 TDs | Willis McGahee, Miami (12/07/02) |
| Rushed for 5 TDs | NEVER |
| Rushed for 4 TDs | Chris Brantley, Rutgers (10/31/92) |
| Rushed for 3 TDs | James Connor, at Pittsburgh (10/27/16) |
| Rushed for 2 TDs Ta | Quan Marshall at Georgia Tech (11/11/17) |
| Passed for 500+ yards | NEVER |
| Passed for 400-499 yards | 427, Shane Carden, East Carolina (9/13/14) |
| Passed for 300-399 yards | 371, Will Grier vs. West Virginia (9/03/17) |
| Passed for 5 TDs | NEVER |
| Passed for 4 TDs | Thomas Sirk, Duke (4 OT) (10/29/11) |
| Passed for 3 TDs | Will Grier vs. West Virginia (9/03/17) |
| Had 50+ pass attempts | 53, Will Grier vs. West Virginia (9/03/17) |
| Had 40-49 pass attempts | 44, Dane Evans, Tulsa (12/26/15) |
| Had 30-39 pass attempts | 30, Anthony Brown, at BC (10/07/17) |
| Had 30+ pass completions | 31, Will Grier vs. West Virginia (9/03/17) |
| Had 20-29 pass comps | 23, Deshaun Watson, vs. Clemson (12/03/16) |
| QB rush/pass for 100 yards | Eric Dungey, at Syracuse (10/15/16) |
| - | 311 yds passing, 109 yds rushing |

Had 11+ receptions 13, Gary Jennings Jr., vs. West Virginia (9/03/17) Had 250+ yards receiving Had 200-249 yards receiving 224, Cam Worthy, East Carolina (9/13/14) Had 100+ yards receiving 107, Trevon Brown, at ECU (9/16/17)

| ino playoro in roo i yarac | at eyeace (10, 10, 10) |
|----------------------------|---|
| | Ervin Phillips, 139 & Brisley Estime, 131 |
| Had 4 TD receptions | Chris Brantley, Rutgers (10/31/92) |
| Had 3 TD receptions | Coby Fleener, Stanford (1/03/11) |
| Had 2 TD receptions | David Stills V, vs. West Virginia (9/03/17) |
| Intercepted 3 passes | Aaron Beasley, West Virginia (9/22/94) |
| Intercepted 2 passes C | ordrea Tankersley, vs. Clemson, 2016 (12/03/16) |
| | |
| Returned a KO for TD | Christion Jones, Alabama (8/31/13) |
| Returned punt for TD | William Likely, Maryland (11/16/13) |
| Returned an INT for TD | Dorian O'Daniel, vs. Clemson (9/30/17) |
| Returned/recovered a fuml | ole for TD Alpha Jalloh, vs. Liberty (9/03/16) |
| Returned blocked punt for | TD T.J. Lee, East Carolina (8/30/08) |
| Returned blocked FG for T | D NEVER |
| Returned blocked PAT for | 2 pts Nigel Bradham, Florida State (12/04/10) |
| Blocked an extra point | Richard Ash, Western Michigan (9/27/14) |
| Blocked a FG | Nasir Adderley, vs. Delaware (9/09/17) |
| Blocked a punt | Gabriel Terry, Miami (11/1/2012) |
| 2-point conversion | at Pittsburgh (10/27/16) |
| | Nathan Peterman pass to James Conner |
| Made 6 FGs | NEVER |
| Made 5 FGs | Alex Henery, Nebraska (9/19/09) |
| | |

at Syracuse (10/15/16)

Will Snyderwine, Duke (9/19/09)

NEVER

Harrison Butker, vs. Georgia Tech (11/12/16)

51, Cole Murphy, at Syracuse (10/15/16)

67, Nicholas Conte, vs. Virginia (11/26/16)

51 & 53, Ross Martin, Duke (10/26/13) 40, Harrison Butker, vs. Georgia Tech (11/12/16)

76, Alex Henery, Nebraska (9/19/09)

Made 4 FGs

Made 3 FGs

Kicked a 60+ FG

Kicked a 50-59 FG

Kicked a 40-49 FG

Kicked a 70+ punt Kicked a 60-69 punt


Kicked two 50+ FGs

Two players w/100+ yards receiving

| Lost two fumbles | at Miami (11/04/17) |
|---------------------------------|---|
| Lost three fumbles | vs. Miami (10/23/14) |
| Lost four fumbles | vs. Liberty (9/03/16) |
| Lost five or more fumbles | 5, vs. Tennessee (9/10/16) |
| Threw three interceptions | at Miami, Brenden Motley (10/17/15) |
| Threw four interceptions | Logan Thomas vs. Duke (10/26/13) |
| Threw five interceptions | Maurice DeShazo vs. Virginia (11/19/94) |
| Threw six or more interceptions | 7, vs. Florida St. (10/10/59) |

THE LAST TIME AN ADDONENT

| THE LAST TIME AN OPPO | JINEINI |
|---------------------------------|--------------------------------|
| Lost two fumbles | at ECU (9/16/17) |
| Lost three fumbles | North Carolina (OT) (11/21/15) |
| Lost four fumbles | Arkansas St. (8/25/02) |
| Lost five or more fumbles | 5, Clemson (9/14/85) |
| Threw three interceptions | at Miami (11/04/17) |
| Threw four interceptions | Duke (10/26/13) |
| Threw five interceptions | Georgia Tech (11/1/07) |
| Threw six or more interceptions | 6, Rutgers (11/21/98) |



2017 STATISTICS
OVERALL: 7-3

ACC: 3-3

HOME: 4-1

AWAY: 2-2

NEUTRAL: 1-0

| SCI | HEDULI | E & RESULTS | | | | | | | | |
|----------|-----------|---------------------------|-------------------|---------------------------|-------------|---------|----------------------------|----------------------------|-------------------------|-----------------------------------|
| DATE | VT (RANK) | OPPONENT (RANK) | TV | LOCATION | TIME/RESULT | ATTEND. | TOP RUSHER | TOP PASSER | TOP RECEIVER | TOP TACKLER |
| Sept. 3 | #21/22 | vs. (22/20) West Virginia | ABC | FedExField, Landover, Md. | W, 31-24 | 67,489 | Josh Jackson (11-101-1) | Josh Jackson (15-26-235-1) | Cam Phillips (7-138-1) | Andrew Motuapuaka (12) |
| Sept. 9 | #18/18 | Delaware | ACC NETWORK EXTRA | Blacksburg, Va. | W, 27-0 | 65,526 | Jalen Holston (8-32-0) | Josh Jackson (16-28-222-2) | Cam Phillips (6-90-1) | Tremaine Edmunds (14) |
| Sept. 16 | #16/16 | at East Carolina | CBS SN | Greenville, N.C. | W, 64-17 | 43,776 | Travon McMillian (11-72-0) | Josh Jackson (24-31-372-5) | Cam Phillips (14-189-3) | Mook Reynolds (10) |
| Sept. 23 | #13/13 | Old Dominion | ACC NETWORK EXTRA | Blacksburg, Va. | W, 38-0 | 65,632 | Coleman Fox (11-66-0) | Josh Jackson (20-30-298-3) | Cam Phillips (7-108-0) | Tremaine Edmunds (6) |
| Sept. 30 | #12/12 | (2/2) Clemson* | ABC | Blacksburg, Va. | L, 17-31 | 65,632 | Coleman Fox (5-39-0) | Josh Jackson (29-44-251-1) | Cam Phillips (7-74-1) | Terrell Edmunds/Reggie Floyd (10) |
| Oct. 7 | #16/19 | at Boston College* | ESPN2 | Chestnut Hill, Mass. | W, 23-10 | 32,057 | Travon McMillian (17-89-1) | Josh Jackson (22-33-322-1) | Sam Savoy (9-139-1) | Mook Reynolds (9) |
| Oct. 21 | #14/14 | North Carolina* (HC) | ESPN2 | Blacksburg, Va. | W, 59-7 | 65,632 | Coleman Fox (7-59-0) | Josh Jackson (10-20-132-3) | Cam Phillips (5-49-1) | Andrew Motuapuaka (9) |
| Oct. 28 | #13/13 | Duke* | ACC NETWORK | Blacksburg, Va. | W, 24-3 | 60,914 | Deshawn McClease (15-75-1) | Josh Jackson (13-27-200-1) | Cam Phillips (4-35-1) | Tremaine Edmunds (10) |
| Nov. 4 | #13/13/13 | at (9/6/10) Miami* | ABC | Miami Gardens, Fla. | L, 10-28 | 63,932 | Travon McMillian (15-52-0) | Josh Jackson (20-32-197-0) | Cam Phillips (7-101-0) | Tremaine Edmunds (9) |
| Nov. 11 | #17/17/17 | at Georgia Tech* | ACC NETWORK | Atlanta, Ga. | L, 22-28 | 47,909 | Sean Savoy (3-32-1) | Josh Jackson (14-26-153-0) | Eric Kumah (6-82-0) | Andrew Motuapuaka (12) |
| Nov. 18 | | Pitt* | ACC NETWORK | Blacksburg, Va. | 12:20 PM | | | | | |
| Nov. 24 | | at Virginia* | TBA | Charlottesville, Va. | TBA | | | | | |

Rankings listed (AP/USA Today/CFP Ranking) HC - Homecoming *- ACC Game

| TEAM STATISTICS | HOKIES | OPPONENT |
|--|-----------------------------------|-----------------------------------|
| SCORING | 315 | 148 |
| Points Per Game | 31.5 | 14.8 |
| Points Off Turnovers | 64 | 21 |
| FIRST DOWNS | 219 | 151 |
| Rushing | 89 | 71 |
| Passing | 112 | 65 |
| Penalty | 18 | 15 |
| RUSHING YARDAGE | 1647 | 1357 |
| Yards gained rushing | 1873 | 1688 |
| Yards lost rushing | 226 | 331 |
| Rushing Attempts | 441 | 380 |
| Average Per Rush | 3.7 | 3.6 |
| Average Per Game | 164.7 | 135.7 |
| TDs Rushing | 16 | 6 |
| PASSING YARDAGE | 2482 | 1749 |
| Comp-Att-Int | 191-312-6 | 116-259-11 |
| Average Per Pass | 8.0 | 6.8 |
| Average Per Catch | 13.0 | 15.1 |
| Average Per Game | 248.2 | 174.9 |
| TDs Passing | 18 | 12 |
| TOTAL OFFENSE | 4129 | 3106 |
| Total Plays | 753 | 639 |
| Average Per Play | 5.5 | 4.9 |
| Average Per Game | 412.9 | 310.6 |
| KICK RETURNS: #-Yards | 19-483 | 13-245 |
| PUNT RETURNS: #-Yards | 34-386 | 6-36 |
| INT RETURNS: #-Yards | 11-255 | 6-96 |
| KICK RETURN AVERAGE | 25.4 | 18.8 |
| PUNT RETURN AVERAGE | 11.4 | 6.0 |
| INT RETURN AVERAGE | 23.2 | 16.0 |
| FUMBLES-LOST | 10-4 | 17-5 |
| PENALTIES-Yards | 47-438 | 73-551 |
| Average Per Game | 43.8 | 55.1 |
| PUNTS-Yards | 51-2168 | 76-3072 |
| Average Per Punt | 42.5 | 40.4 |
| Net punt average | 40.6 | 34.8 |
| KICKOFFS-Yards | 63-4046 | 34-2154 |
| Average Per Kick | 64.2 | 63.4 |
| Net kick average TIME OF POSSESSION/Game | 40.1 | 39.6 |
| 3RD-DOWN Conversions | 31:45 | 28:15 |
| | 59/156 38% | 38/148 26% |
| 3rd-Down Pct 4TH-DOWN Conversions | 8/19 | 7/16 |
| 4th-Down Pct | 42% | 44% |
| SACKS BY-Yards | 21-153 | 19-119 |
| MISC YARDS | 21-193 | 31 |
| TOUCHDOWNS SCORED | 39 | 19 |
| FIELD GOALS-ATTEMPTS | 15-22 | 5-10 |
| ON-SIDE KICKS | 0-1 | 0-0 |
| | (36-44) 82% | (14-20) 70% |
| RED-ZONE SCORES | (24-44) 55% | (9-20) 45% |
| RED-ZONE SCORES | | |
| RED-ZONE TOUCHDOWNS | (36-36) 100% | (19-19) 100% |
| RED-ZONE TOUCHDOWNS PAT-ATTEMPTS | (36-36) 100% | (19-19) 100% 187674 |
| RED-ZONE TOUCHDOWNS | (36-36) 100% 320336 5/64067 | (19-19) 100% 187674 4/46918 |

| SCORE BY QUARTERS | | | | | | | | | | | | |
|-------------------|-----|-----|-----|-----|-------|--|--|--|--|--|--|--|
| | 1ST | 2ND | 3RD | 4TH | TOTAL | | | | | | | |
| Virginia Tech | 51 | 100 | 103 | 61 | 315 | | | | | | | |
| Opponents | 37 | 38 | 31 | 42 | 1/18 | | | | | | | |

| RUSHING | | | | | | | | | |
|-------------------|----|-----|------|------|------|------|----|------|-------|
| NAME | GP | ATT | GAIN | LOSS | NET | AVG | TD | LONG | AVG/G |
| Travon McMillian | 10 | 101 | 443 | 9 | 434 | 4.3 | 2 | 23 | 43.4 |
| Deshawn McClease | 9 | 63 | 269 | 4 | 265 | 4.2 | 3 | 23 | 29.4 |
| Coleman Fox | 7 | 38 | 228 | 6 | 222 | 5.8 | 1 | 35 | 31.7 |
| Josh Jackson | 10 | 90 | 338 | 134 | 204 | 2.3 | 3 | 46 | 20.4 |
| Jalen Holston | 9 | 51 | 158 | 13 | 145 | 2.8 | 3 | 10 | 16.1 |
| Steven Peoples | 5 | 38 | 144 | 4 | 140 | 3.7 | 2 | 12 | 28.0 |
| AJ Bush | 4 | 17 | 133 | 6 | 127 | 7.5 | 0 | 34 | 31.8 |
| Sean Savoy | 10 | 23 | 133 | 18 | 115 | 5.0 | 2 | 17 | 11.5 |
| Kalil Pimpleton | 5 | 1 | 4 | 0 | 4 | 4.0 | 0 | 4 | 0.8 |
| Henri Murphy | 5 | 1 | 3 | 0 | 3 | 3.0 | 0 | 3 | 0.6 |
| James Clark | 7 | 3 | 11 | 9 | 2 | 0.7 | 0 | 8 | 0.3 |
| Hezekiah Grimsley | 9 | 1 | 1 | 0 | 1 | 1.0 | 0 | 1 | 0.1 |
| C.J. Carroll | 5 | 5 | 8 | 9 | -1 | -0.2 | 0 | 5 | -0.2 |
| TEAM | 10 | 9 | 0 | 14 | -14 | -1.6 | 0 | 0 | -1.4 |
| TOTAL | 10 | 441 | 1873 | 226 | 1647 | 3.7 | 16 | 46 | 164.7 |
| OPPONENTS | 10 | 380 | 1688 | 331 | 1357 | 3.6 | 6 | 69 | 135.7 |

| PASSING | | | | | | | | |
|----------------|----|--------|-------------|-------|------|----|------|-------|
| NAME | GP | EFFIC | ATT-CMP-INT | PCT | YDS | TD | LONG | AVG/G |
| Josh Jackson | 10 | 143.83 | 183-297-6 | 61.6 | 2382 | 17 | 70 | 238.2 |
| AJ Bush | 4 | 169.24 | 7-11-0 | 63.6 | 99 | 1 | 20 | 24.8 |
| TEAM | 10 | 0.00 | 0-2-0 | 0.0 | 0 | 0 | 0 | 0.0 |
| Cam Phillips | 10 | 0.00 | 0-1-0 | 0.0 | 0 | 0 | 0 | 0.0 |
| Oscar Bradburn | 10 | 108.40 | 1-1-0 | 100.0 | 1 | 0 | 1 | 0.1 |
| C.J. Carroll | 5 | 0.00 | 0-0-0 | 0.0 | 0 | 0 | 0 | 0.0 |
| TOTAL | 10 | 143.23 | 191-312-6 | 61.2 | 2482 | 18 | 70 | 248.2 |
| OPPONENTS | 10 | 108.31 | 116-259-11 | 44.8 | 1749 | 12 | 80 | 174.9 |

| GP | NO. | YDS | AVG | TD | LONG | AVG/G |
|----|---|---|--|--|---|---|
| 10 | 60 | 801 | 13.4 | 6 | 45 | 80.1 |
| 10 | 37 | 447 | 12.1 | 4 | 53 | 44.7 |
| 10 | 19 | 218 | 11.5 | 1 | 26 | 21.8 |
| 10 | 11 | 170 | 15.5 | 3 | 70 | 17.0 |
| 10 | 10 | 167 | 16.7 | 0 | 40 | 16.7 |
| 5 | 10 | 124 | 12.4 | 1 | 35 | 24.8 |
| 5 | 9 | 129 | 14.3 | 0 | 26 | 25.8 |
| 9 | 8 | 57 | 7.1 | 0 | 24 | 6.3 |
| 10 | 7 | 130 | 18.6 | 0 | 39 | 13.0 |
| 7 | 6 | 80 | 13.3 | 0 | 34 | 11.4 |
| 7 | 5 | 33 | 6.6 | 0 | 20 | 4.7 |
| 5 | 4 | 79 | 19.8 | 2 | 43 | 15.8 |
| 3 | 2 | 28 | 14.0 | 1 | 16 | 9.3 |
| 9 | 2 | 20 | 10.0 | 0 | 13 | 2.2 |
| 9 | 1 | -1 | -1.0 | 0 | 0 | -0.1 |
| 10 | 191 | 2482 | 13.0 | 18 | 70 | 248.2 |
| 10 | 116 | 1749 | 15.1 | 12 | 80 | 174.9 |
| | 10 10 10 10 5 5 9 10 7 7 7 5 3 9 | 10 60 10 37 10 19 10 11 10 10 5 10 5 9 9 8 10 7 7 6 7 5 5 4 3 2 9 2 9 1 | 10 60 801 10 37 447 10 19 218 10 11 170 10 10 167 5 10 124 5 9 129 9 8 57 10 7 130 7 6 80 7 5 33 5 4 79 3 2 28 9 2 20 9 1 -1 10 191 2482 | 10 60 801 13.4 10 37 447 12.1 10 19 218 11.5 10 11 170 15.5 10 10 167 16.7 5 10 124 12.4 5 9 129 14.3 9 8 57 7.1 10 7 130 18.6 7 6 80 13.3 7 5 33 6.6 5 4 79 19.8 3 2 28 14.0 9 2 20 10.0 9 1 -1 -1.0 10 191 2482 13.0 | 10 60 801 13.4 6 10 37 447 12.1 4 10 19 218 11.5 1 10 11 170 15.5 3 10 10 167 16.7 0 5 10 124 12.4 1 5 9 129 14.3 0 9 8 57 7.1 0 10 7 130 18.6 0 7 6 80 13.3 0 7 5 33 6.6 0 5 4 79 19.8 2 3 2 28 14.0 1 9 2 20 10.0 0 9 1 -1 -1.0 0 10 191 2482 13.0 18 | 10 60 801 13.4 6 45 10 37 447 12.1 4 53 10 19 218 11.5 1 26 10 11 170 15.5 3 70 10 10 167 16.7 0 40 5 10 124 12.4 1 35 5 9 129 14.3 0 26 9 8 57 7.1 0 24 10 7 130 18.6 0 39 7 6 80 13.3 0 34 7 5 33 6.6 0 20 5 4 79 19.8 2 43 3 2 28 14.0 1 16 9 2 20 10.0 0 13 9 1 -1 -1.0 |

| | | | | | | | _ | | | |
|-------------------|-----|------|--------|----|----|------|----|------|------|------|
| 2017 STATISTICS | , | | | | | | | | | |
| PUNT RETURNS | | | | | | | | | | |
| NAME | | NO. | YD: | 5 | | AVG | | TD |) | LONG |
| Greg Stroman | | 30 | 37 | 0 | | 12.3 | | 2 | 2 | 91 |
| C.J. Carroll | | 2 | | 4 | | 2.0 | | C |) | 3 |
| Bryce Watts | | 1 | | 5 | | 5.0 | | C |) | 5 |
| Deon Newsome | | 1 | | 7 | | 7.0 | | C |) | 0 |
| TOTAL | | 34 | 38 | 6 | | 11.4 | | 2 | 2 | 91 |
| OPPONENTS | | 6 | 3 | 6 | | 6.0 | | C |) | 21 |
| KICKOFF RETURNS | | | | _ | | | | | | |
| NAME | | NO. | YD: | | | AVG | | TD | | LONG |
| Travon McMillian | | 9 | 24 | | | 26.7 | | C | | 70 |
| James Clark | | 5 | 13 | | | 26.0 | | C | | 44 |
| Henri Murphy | | 5 | 11: | | | 22.6 | | C | | 30 |
| TOTAL | | 19 | 48 | | | 25.4 | | C | | 70 |
| OPPONENTS | | 13 | 24 | 5 | | 18.8 | | |) | 33 |
| INTERCEPTIONS | | | | | | | | | | |
| NAME | | NO. | YD: | | | AVG | | TD | | LONG |
| Greg Stroman | | 3 | 3 | | | 11.7 | | 1 | | 24 |
| Reggie Floyd | | 2 | 10 | | | 53.0 | | 1 | | 69 |
| Terrell Edmunds | | 2 | 7 | | | 35.0 | | C | | 55 |
| Divine Deablo | | 1 | | 00 | | 0.0 | | C | | 0 |
| Andrew Motuapuaka | | 11 | 18 | 8 | | 18.0 | | C | | 18 |
| Trevon Hill | | 11 | | В | | 8.0 | | C |) | 8 |
| Adonis Alexander | | 11 | 18 | 8 | | 18.0 | | C | | 18 |
| TOTAL | | 11 | 25 | 5 | | 23.2 | | 2 | 2 | 69 |
| OPPONENTS | | 6 | 9 | 6 | | 16.0 | | 1 | | 45 |
| FUMBLE RETURNS | | | | | | | | | | |
| NAME | | NO. | YD: | | | AVG | | TD | | LONG |
| Ricky Walker | | 1 | 1: | | | 12.0 | | 1 | | 12 |
| TOTAL | | 1 | 1: | | | 12.0 | | 1 | | 12 |
| OPPONENTS | | 2 | 3 | 7 | | 18.5 | | |) | 35 |
| PUNTING | | | | | | _ | | | | |
| NAME | NO. | YDS | AVG LC | | | | FC | I20 | | BLKD |
| Oscar Bradburn | 51 | 2168 | 42.5 | 54 | | 3 | 27 | 19 | 10 | 0 |
| TOTAL | 51 | 2168 | 42.5 | 54 | | 3 | 27 | 19 | 10 | 0 |
| OPPONENTS | 76 | 3072 | 40.4 | 58 | | 2 | 29 | 12 | 13 | 2 |
| KICKOFFS | | | | | | | | | | |
| NAME | NO. | YDS | | | ТВ | OB | | RETN | NET | YDLN |
| Joey Slye | 59 | 3804 | 64.5 | | 51 | 0 | | 180 | 39.8 | 25 |
| Brian Johnson | 4 | 242 | 60.5 | | 0 | 0 | | 57 | 46.3 | 18 |
| Total | 63 | 4046 | 64.2 | | 51 | 0 | | 245 | 40.1 | 24 |
| Opponents | 34 | 2154 | 63.4 | | 13 | 2 | | 483 | 39.6 | 25 |
| | | | | | | | | | | |

| FIELD GOALS FIELD GOAL SEQUENCE | | | | | | | | | |
|---------------------------------|---------|------|-------|-------|-------|-------|-------|----|-----|
| NAME | FGM-FGA | PCT | 01-19 | 20-29 | 30-39 | 40-49 | 50-99 | LG | BLK |
| Joey Slye | 15-22 | 68.2 | 0-0 | 5-6 | 6-8 | 2-5 | 2-3 | 50 | 1 |

| FIELD GOAL SEQUENCE BY GAME FG SEQUENCE | VIRGINIA TECH | OPPONENTS |
|--|-------------------|-----------|
| West Virginia | (25),38,32 | (34) |
| Delaware | (50),[46],51,(24) | 28 |
| East Carolina | (25),(34),(37) | (35),[47] |
| Old Dominion | 27,(31) | |
| Clemson | (43),45 | (23),41 |
| Boston College | (34),(29),(26) | 40,(32) |
| North Carolina | 47,(37) | |
| Duke | (34) | (31) |
| Miami | (50) | |
| Georgia Tech | (41) | 43 |
| Pitt | | |
| Virginia | | |

Numbers in (parentheses) indicate field goal was made. Numbers in [brackets] indicate field goal was blocked.

SCORING

| | | | | | PAI | | | | |
|------------------|----|-------|-------|------|-----|------|-----|-----|--------|
| NAME | TD | FGS | KICK | RUSH | RCV | PASS | DXP | SAF | POINTS |
| Joey Slye | 0 | 15-22 | 34-34 | 0-0 | 0 | 0-0 | 0 | 0 | 79 |
| Cam Phillips | 6 | 0-0 | 0-0 | 0-0 | 0 | 0-0 | 0 | 0 | 36 |
| Sean Savoy | 6 | 0-0 | 0-0 | 0-0 | 0 | 0-0 | 0 | 0 | 36 |
| Travon McMillian | 5 | 0-0 | 0-0 | 0-0 | 0 | 0-0 | 0 | 0 | 30 |
| Steven Peoples | 4 | 0-0 | 0-0 | 0-0 | 0 | 0-0 | 0 | 0 | 24 |
| Jalen Holston | 3 | 0-0 | 0-0 | 0-0 | 0 | 0-0 | 0 | 0 | 18 |
| Greg Stroman | 3 | 0-0 | 0-0 | 0-0 | 0 | 0-0 | 0 | 0 | 18 |
| Deshawn McClease | 3 | 0-0 | 0-0 | 0-0 | 0 | 0-0 | 0 | 0 | 18 |
| Josh Jackson | 3 | 0-0 | 0-0 | 0-0 | 0 | 0-3 | 0 | 0 | 18 |
| Samuel Denmark | 1 | 0-0 | 0-0 | 0-0 | 0 | 0-0 | 0 | 0 | 6 |
| Coleman Fox | 1 | 0-0 | 0-0 | 0-0 | 0 | 0-0 | 0 | 0 | 6 |
| Eric Kumah | 1 | 0-0 | 0-0 | 0-0 | 0 | 0-0 | 0 | 0 | 6 |
| C.J. Carroll | 1 | 0-0 | 0-0 | 0-0 | 0 | 0-0 | 0 | 0 | 6 |
| Reggie Floyd | 1 | 0-0 | 0-0 | 0-0 | 0 | 0-0 | 0 | 0 | 6 |
| Ricky Walker | 1 | 0-0 | 0-0 | 0-0 | 0 | 0-0 | 0 | 0 | 6 |
| Brian Johnson | 0 | 0-0 | 2-2 | 0-0 | 0 | 0-0 | 0 | 0 | 2 |
| TOTAL | 39 | 15-22 | 36-36 | 0-0 | 0 | 0-3 | 0 | 0 | 315 |
| OPPONENTS | 19 | 5-10 | 19-19 | 0-0 | 0 | 0-0 | 0 | 0 | 148 |
| | | | | | | | | | |

| ALL-PURPOSE | _ | DUCH | DEC | DD. | KOD | ID. | тот | AVC (C |
|-------------------|----|------|------|-----|-----|-----------|------|--------|
| NAME | G | RUSH | REC | PR | KOR | <u>IR</u> | | AVG/G |
| Travon McMillian | 10 | 434 | 170 | 0 | 240 | 0 | 844 | 84.4 |
| Cam Phillips | 10 | 0 | 801 | 0 | 0 | 0 | 801 | 80.1 |
| Sean Savoy | 10 | 115 | 447 | 0 | 0 | 0 | 562 | 56.2 |
| Greg Stroman | 10 | 0 | 0 | 370 | 0 | 35 | 405 | 40.5 |
| Deshawn McClease | 9 | 265 | 57 | 0 | 0 | 0 | 322 | 35.8 |
| Coleman Fox | 7 | 222 | 33 | 0 | 0 | 0 | 255 | 36.4 |
| Henri Murphy | 5 | 3 | 129 | 0 | 113 | 0 | 245 | 49.0 |
| Steven Peoples | 5 | 140 | 79 | 0 | 0 | 0 | 219 | 43.8 |
| Eric Kumah | 10 | 0 | 218 | 0 | 0 | 0 | 218 | 21.8 |
| James Clark | 7 | 2 | 80 | 0 | 130 | 0 | 212 | 30.3 |
| Josh Jackson | 10 | 204 | 0 | 0 | 0 | 0 | 204 | 20.4 |
| Dalton Keene | 10 | 0 | 167 | 0 | 0 | 0 | 167 | 16.7 |
| Jalen Holston | 9 | 145 | -1 | 0 | 0 | 0 | 144 | 16.0 |
| Chris Cunningham | 10 | 0 | 130 | 0 | 0 | 0 | 130 | 13.0 |
| AJ Bush | 4 | 127 | 0 | 0 | 0 | 0 | 127 | 31.8 |
| C.J. Carroll | 5 | -1 | 124 | 4 | 0 | 0 | 127 | 25.4 |
| Reggie Floyd | 10 | 0 | 0 | 0 | 0 | 106 | 106 | 10.6 |
| Terrell Edmunds | 10 | 0 | 0 | 0 | 0 | 70 | 70 | 7.0 |
| Samuel Denmark | 3 | 0 | 28 | 0 | 0 | 0 | 28 | 9.3 |
| Hezekiah Grimsley | 9 | 1 | 20 | 0 | 0 | 0 | 21 | 2.3 |
| Andrew Motuapuaka | 10 | 0 | 0 | 0 | 0 | 18 | 18 | 1.8 |
| Adonis Alexander | 7 | 0 | 0 | 0 | 0 | 18 | 18 | 2.6 |
| Trevon Hill | 10 | 0 | 0 | 0 | 0 | 8 | 8 | 0.8 |
| Deon Newsome | 10 | 0 | 0 | 7 | 0 | 0 | 7 | 0.7 |
| Bryce Watts | 10 | 0 | 0 | 5 | 0 | 0 | 5 | 0.5 |
| Kalil Pimpleton | 5 | 4 | 0 | 0 | 0 | 0 | 4 | 0.8 |
| TEAM | 10 | -14 | 0 | 0 | 0 | 0 | -14 | -1.4 |
| TOTAL | 10 | 1647 | 2482 | 386 | 483 | 255 | 5253 | 525.3 |
| OPPONENTS | 10 | 1357 | 1749 | 36 | 245 | 96 | 3483 | 348.3 |

| TOTAL OFFENSE NAME | G | PLAYS | RUSH | PASS | TOTAL | AVG/G |
|-----------------------|----|-------|------|------|-------|-------|
| | | | | | | |
| Josh Jackson | 10 | 387 | 204 | 2382 | 2586 | 258.6 |
| Travon McMillian | 10 | 101 | 434 | 0 | 434 | 43.4 |
| Deshawn McClease | 9 | 63 | 265 | 0 | 265 | 29.4 |
| AJ Bush | 4 | 28 | 127 | 99 | 226 | 56.5 |
| Coleman Fox | 7 | 38 | 222 | 0 | 222 | 31.7 |
| Jalen Holston | 9 | 51 | 145 | 0 | 145 | 16.1 |
| Steven Peoples | 5 | 38 | 140 | 0 | 140 | 28.0 |
| Sean Savoy | 10 | 23 | 115 | 0 | 115 | 11.5 |
| Kalil Pimpleton | 5 | 1 | 4 | 0 | 4 | 0.8 |
| Henri Murphy | 5 | 1 | 3 | 0 | 3 | 0.6 |
| James Clark | 7 | 3 | 2 | 0 | 2 | 0.3 |
| Oscar Bradburn | 10 | 1 | 0 | 1 | 1 | 0.1 |
| Hezekiah Grimsley | 9 | 1 | 1 | 0 | 1 | 0.1 |
| C.J. Carroll | 5 | 5 | -1 | 0 | -1 | -0.2 |
| TEAM | 10 | 11 | -14 | 0 | -14 | -1.4 |
| TOTAL | 10 | 753 | 1647 | 2482 | 4129 | 412.9 |
| OPPONENTS | 10 | 639 | 1357 | 1749 | 3106 | 310.6 |
| | | | | | | |

2017 DEFENSIVE STATISTICS TACKLES SACKS **PASS DEF** BLKD TFL/YDS INT-YDS QBH SAFETY NO. GP-GS SOLO TOTAL NO-YARDS BRUP FR-YDS FF KICK NAME AST 49 Tremaine Edmunds 10-10 44 42 86 8.5-36 2.5-23 2 3 1-18 1-0 54 Andrew Motuapuaka 10-10 36 39 75 8.5-17 2.5-8 4 6 Mook Reynolds 10-10 40 25 65 9.0-35 1.5-12 4 1 22 Terrell Edmunds 10-10 29 30 59 2.5-16 1.5-15 2-70 Reggie Floyd 21 30 23 53 1.5-4 2-106 10-9 2 3.5-31 94 Trevon Hill 10-10 19 20 39 6.5-43 1-8 6 2-0 1 2.5-18 Ricky Walker 10-10 19 34 9.0-36 6 1-12 8 15 29 3.0-15 Tim Settle 10-10 16 13 10.5-34 1 2 1 99 Vinny Mihota 10-10 9 14 23 3.5-16 1.5-10 1 1-18 36 20 2 22 4 Adonis Alexander 7-2 2.0-8 1.0-7 1 24 Anthony Shegog 10-1 13 6 19 3.0-12 1 2 1 31 Brandon Facyson 10-8 11 5 16 2.0-5 3 55 Jarrod Hewitt 9-0 6 13 2.0-4 1-0 11 Houshun Gaines 9-0 8 12 3.0-11 1.0-9 2 10-10 5 3-35 9 Greg Stroman 7D 1.5-6 0.5-5 Divine Deablo 4-0 6 8 1-0 3 25 10-0 2 Sean Huelskamp 4 6 20 10-0 4 2 6 Deon Newsome 1 28 Bryce Watts 10-0 4 1 5 1 1 0-1 4D 2 2 2 Emmanuel Belmar 9-0 4 43 Xavier Burke 6-0 3 3 0.5-1 1 96 Jimmie Taylor 6-0 2 0.5-1 34 Travon McMillian 10-9 2 2 46 10-0 Joey Slye 1.5-1 9D Khalil Ladler 10-0 1 1 29 Dalton Keene 10-9 2 26 Jovonn Quillen 2 8-0 8-0 Devon Hunter 1 67 Parker Osterloh 4-2 17 Josh Jackson 10-10 Drake Deluliis 1-0 69 Yosuah Nijman 8-8 18 Raymon Minor 3-0 0.5-1 4R Dylan Rivers 4-0 40 Trey Skeens 5-0 77-288 11-255 TOTAL 10-0 328 278 606 21-153 38 39 5-12 10 3 **OPPONENTS** 10-0 821 6-96 34 33 411 410 59.0-207 19-119 4-37 4 1

| RUSHING TACKLES NAME | TOTAL |
|----------------------|----------------------------|
| Tremaine Edmunds | 74 |
| Andrew Motuapuaka | 61 |
| Reggie Floyd | 39 |
| Mook Reynolds | 39 |
| Terrell Edmunds | 38 |
| Trevon Hill | 34 |
| Ricky Walker | 29 |
| Tim Settle | 25 |
| Vinny Mihota | 18 |
| Anthony Shegog | 15 |
| Jarrod Hewitt | 12 |
| Brandon Facyson | 9 |
| Houshun Gaines | 9 |
| Adonis Alexander | 8 |
| Greg Stroman | 5 |
| Emmanuel Belmar | 4 |
| Xavier Burke | 3 |
| Sean Huelskamp | 3 |
| Jimmie Taylor | 2 |
| Divine Deablo | 3 3 2 2 2 2 |
| Deon Newsome | 2 |
| Dalton Keene | 1 |
| Raymon Minor | 1 |
| Khalil Ladler | 1 |
| Devon Hunter | 1 |
| Bryce Watts | 1 |
| Dylan Rivers | 1 |
| Trey Skeens | 1 |
| TOTALS | 438 |

| PASSING TACKLES | TOTAL |
|-------------------|-------|
| | 22 |
| Mook Reynolds | |
| Terrell Edmunds | 17 |
| Reggie Floyd | 13 |
| Adonis Alexander | 12 |
| Andrew Motuapuaka | 9 |
| Tremaine Edmunds | 8 |
| Brandon Facyson | 6 |
| Greg Stroman | 4 |
| Divine Deablo | 4 |
| Houshun Gaines | 2 |
| Ricky Walker | 2 |
| Vinny Mihota | 2 |
| Trevon Hill | 1 |
| Drake Deluliis | 1 |
| Jarrod Hewitt | 1 |
| TOTALS | 104 |

| SPECIAL TEAN | IS TA | | ES PUNT |
|-------------------|-------|----|------------|
| Deon Newsome | 4 | 3 | 1 |
| Bryce Watts | 4 | 1 | 3 |
| Sean Huelskamp | 3 | 2 | 1 |
| Anthony Shegog | 3 | 1 | 2 |
| Terrell Edmunds | 2 | 2 | 0 |
| Joey Slye | 2 | 2 | 0 |
| Jovonn Quillen | 2 | 2 | 0 |
| Andrew Motuapuaka | 1 | 0 | 1 |
| Divine Deablo | 1 | 0 | 1 |
| Brandon Facyson | 1 | 0 | 1 |
| TOTALS | 23 | 13 | 10 |

HOKIES ON COIN FLIPSVirginia Tech is 6-4 in coin tosses this season.

| GAME | FLIP | SCORE |
|----------------|------|----------|
| West Virginia | WON | W, 31-24 |
| Delaware | WON | W, 27-0 |
| East Carolina | WON | W, 64-17 |
| Old Dominion | LOST | W, 38-0 |
| Clemson | LOST | L, 17-31 |
| Boston College | WON | W, 23-10 |
| North Carolina | LOST | W, 59-7 |
| Duke | WON | W, 24-3 |
| Miami | LOST | L, 10-28 |
| Georgia Tech | WON | L, 22-28 |
| Pitt | | |
| Virginia | | |

| GAME | PENING OFFENSI 1ST HALF | 2ND HALF |
|----------------|----------------------------|------------|
| West Virginia | Punt | Punt |
| Delaware | Punt | Punt |
| East Carolina | TOUCHDOWN | TOUCHDOWN |
| Old Dominion | Missed FG | TOUCHDOWN |
| Clemson | Punt | Fumble |
| Boston College | INTERCEPTION | FIELD GOAL |
| North Carolina | Missed FG | TOUCHDOWN |
| Duke | Downs | Downs |
| Miami | Punt | TOUCHDOWN |
| Georgia Tech | FIELD GOAL | Punt |
| Pitt | | |
| Virginia | | |

| GAME | 1ST HALF | 2ND HALF |
|----------------|------------|--------------|
| West Virginia | Punt | FIELD GOAL |
| Delaware | Punt | INTERCEPTION |
| East Carolina | TOUCHDOWN | Punt |
| Old Dominion | Downs | Punt |
| Clemson | FIELD GOAL | Punt |
| Boston College | Punt | Punt |
| North Carolina | Punt | INTERCEPTION |
| Duke | Punt | Punt |
| Miami | Downs | INTERCEPTION |
| Georgia Tech | Punt | TOUCHDOWN |
| Pitt | | |
| Virginia | | |

BIG PLAYS (MORE THAN 20 YARDS)

| 20-1 YDS | ARD TYPE | PLUS PLAYS PLAYER(S) | OPPONENT |
|-------------|-------------|------------------------------------|----------------|
| *91 | PR | Greg Stroman | North Carolina |
| 70 | KR | Travon McMillian | Georgia Tech |
| *70 | Pass | Travon McMillian from Josh Jackson | East Carolina |
| *69 | INT | Reggie Floyd | North Carolina |
| *61 | PR | Greg Stroman | Delaware |
| 55 | INT | Terrell Edmunds | Delaware |
| *53 | Pass | Sean Savoy from Josh Jackson | Boston College |
| 46 | Pass | Sean Savoy from Josh Jackson | Boston College |
| 46 | Rush | Josh Jackson | West Virginia |
| *45 | Pass | Cam Phillips from Josh Jackson | East Carolina |
| 44 | KR | James Clark | West Virginia |
| *43 | Pass | Steven Peoples from Josh Jackson | Old Dominion |
| 43 | PR | Greg Stroman | Clemson |
| 40 | Pass | Dalton Keene from Josh Jackson | Duke |
| 39 | Pass | Chris Cunningham from Josh Jackson | West Virginia |
| 38 | Pass | Sean Savoy from Josh Jackson | Delaware |
| 37 | INT | Reggie Floyd | Miami |
| 35 | Rush | Coleman Fox | North Carolina |
| 35 | Pass | C.J. Carroll from Josh Jackson | Clemson |
| 34 | Pass | James Clark from Josh Jackson | East Carolina |
| 34 | Rush | AJ Bush | East Carolina |
| 33 | Pass | Dalton Keene from Josh Jackson | North Carolina |
| *32 | Pass | Cam Phillips from Josh Jackson | West Virginia |
| 32 | Pass | Cam Phillips from Josh Jackson | Miami |
| *31 | Pass | Cam Phillips from Josh Jackson | East Carolina |
| 31 | KR | Travon McMillian | Duke |
| *30 | Pass | Sean Savoy from Josh Jackson | Clemson |
| 30 | KR | Henri Murphy | Old Dominion |
| 29 | Pass | C.J. Carroll from Josh Jackson | Delaware |
| 29 | Pass | Cam Phillips from Josh Jackson | Old Dominion |
| 29 | KR | Travon McMillian | Miami |
| 29 | Pass | Dalton Keene from Josh Jackson | Boston College |
| 28 | Pass | Cam Phillips from Josh Jackson | West Virginia |
| 28 | Pass | Cam Phillips from Josh Jackson | West Virginia |
| *28 | Pass | Cam Phillips from Josh Jackson | Delaware |
| 27 | Pass | Travon McMillian from Josh Jackson | Georgia Tech |
| 27 | Pass | Cam Phillips from Josh Jackson | Miami |
| 27 | Pass | Travon McMillian from Josh Jackson | Duke |
| *26 | Pass | Sean Savoy from Josh Jackson | Duke |
| 26 | Pass | Chris Cunningham from Josh Jackson | Old Dominion |
| 26 | Pass | Eric Kumah from Josh Jackson | Georgia Tech |
| 26 | Pass | Henri Murphy from Josh Jackson | Boston College |
| 25 | KR | Travon McMillian | Miami |
| 25 | KR | James Clark | West Virginia |
| 24 | KR | James Clark | West Virginia |
| 24 | KR | Henri Murphy | Clemson |
| 24 | Rush | AJ Bush | East Carolina |
| *24 | INT | Greg Stroman | Georgia Tech |
| 24 | Pass | Deshawn McClease from Josh Jackson | Old Dominion |
| 23 | Rush | Deshawn McClease | Duke |
| 23 | Pass | Cam Phillips from Josh Jackson | Old Dominion |
| 23 | Pass | Eric Kumah from Josh Jackson | Boston College |
| *23 | Rush | Travon McMillian | Boston College |
| | Pass | | North Carolina |
| 23 | rass | Sean Savoy from Josh Jackson | INUTUI CATUINA |

| YDS | TYPE | PLAYER(S) | OPPONENT |
|--------|----------|------------------------------------|----------------|
| 23 | Pass | Cam Phillips from Josh Jackson | Old Dominion |
| 22 | KR | Henri Murphy | Clemson |
| 22 | Pass | C.J. Carroll from Josh Jackson | Delaware |
| 22 | Pass | Sean Savoy from Josh Jackson | West Virginia |
| 22 | Pass | Cam Phillips from Josh Jackson | West Virginia |
| 22 | Pass | Cam Phillips from Josh Jackson | Delaware |
| 21 | Pass | Cam Phillips from Josh Jackson | Clemson |
| 21 | Pass | Chris Cunningham from Josh Jackson | Duke |
| 21 | Pass | Chris Cunningham from Josh Jackson | Duke |
| 21 | KR | Henri Murphy | Clemson |
| 21 | KR | James Clark | East Carolina |
| 21 | Rush | Coleman Fox | Old Dominion |
| 20 | Pass | Henri Murphy from Josh Jackson | Clemson |
| 20 | KR | Travon McMillian | Duke |
| 20 | PR | Greg Stroman | Miami |
| 20 | Pass | Dalton Keene from Josh Jackson | Boston College |
| 20 | Pass | Coleman Fox from AJ Bush | North Carolina |
| * touc | hdown so | cored on play | |

VT LONG PLAYS BY THE NUMBERS

| NO. | TD |
|-----|--------------------------------------|
| 0 | 0 |
| 1 | 1 |
| 0 | 0 |
| 2 | 1 |
| 2 | 2 |
| 2 | 1 |
| 7 | 2 |
| 14 | 3 |
| 43 | 4 |
| | 0 1 0 2 2 2 2 7 |

| TD |
|----|
| 1 |
| 9 |
| 2 |
| 0 |
| 2 |
| 0 |
| 0 |
| 14 |
| |

20-YARD PLUS BY PLAYER

| PLAYER | NO. | TD | R | Р | KR | PR | IR | FR |
|------------------|-----|----|---|----|----|----|----|----|
| Cam Phillips | 14 | 4 | 0 | 14 | 0 | 0 | 0 | 0 |
| Travon McMillian | 9 | 2 | 1 | 3 | 5 | 0 | 0 | 0 |
| Sean Savoy | 7 | 3 | 0 | 7 | 0 | 0 | 0 | 0 |
| Henri Murphy | 6 | 0 | 0 | 2 | 4 | 0 | 0 | 0 |
| James Clark | 5 | 0 | 0 | 1 | 4 | 0 | 0 | 0 |
| Greg Stroman | 5 | 3 | 0 | 0 | 0 | 4 | 1 | 0 |
| Chris Cunningham | 4 | 0 | 0 | 4 | 0 | 0 | 0 | 0 |
| Dalton Keene | 4 | 0 | 0 | 4 | 0 | 0 | 0 | 0 |
| C.J. Carroll | 3 | 0 | 0 | 3 | 0 | 0 | 0 | 0 |
| Coleman Fox | 3 | 0 | 2 | 1 | 0 | 0 | 0 | 0 |
| Reggie Floyd | 2 | 1 | 0 | 0 | 0 | 0 | 2 | 0 |
| AJ Bush | 2 | 0 | 2 | 0 | 0 | 0 | 0 | 0 |
| Eric Kumah | 2 | 0 | 0 | 2 | 0 | 0 | 0 | 0 |
| Deshawn McClease | 2 | 0 | 1 | 1 | 0 | 0 | 0 | 0 |
| Steven Peoples | 1 | 1 | 0 | 1 | 0 | 0 | 0 | 0 |
| Josh Jackson | 1 | 0 | 1 | 0 | 0 | 0 | 0 | 0 |
| Terrell Edmunds | 1 | 0 | 0 | 0 | 0 | 0 | 1 | 0 |
| TOTAL | 71 | 14 | 7 | 43 | 13 | 4 | 4 | 0 |

VIRGINIA TECH'S LONGEST PLAYS OF THE YEAR

| Rushing | 46 | Josh Jackson vs West Virginia (9/3/2017) |
|---------------|----|--|
| Rushing TD | 23 | Travon McMillian vs Boston College (10/7/2017) |
| Passing | 70 | Travon McMillian from Josh Jackson vs. East Carolina (9/16/2017) |
| Passing TD | 70 | Travon McMillian from Josh Jackson vs. East Carolina (9/16/2017) |
| Punt Return | 91 | Greg Stroman vs North Carolina (10/21/2017) |
| Kick Return | 70 | Travon McMillian vs Georgia Tech (11/11/2017) |
| INT Return | 69 | Reggie Floyd vs North Carolina (10/21/2017) |
| Fumble Return | 12 | Ricky Walker vs North Carolina (10/21/2017) |
| Punt | 54 | Oscar Bradburn vs West Virginia (9/3/2017) |
| Field Goal | 50 | Joey Slye vs Miami (11/4/2017) |
| | | loev Sive ve Delaware (9/9/2017) |

MONEY PLAYS (PLAYS RESULTING IN A 1ST DOWN OR TD)

| RUSHERS | 1ST | TD | NO. | ATT |
|------------------|-----|----|-----|-----|
| Josh Jackson | 19 | 3 | 21 | 72 |
| Travon McMillian | 19 | 2 | 20 | 101 |
| Deshawn McClease | 12 | 3 | 14 | 63 |
| Coleman Fox | 11 | 1 | 12 | 38 |
| Jalen Holston | 7 | 3 | 10 | 51 |
| Sean Savoy | 9 | 2 | 10 | 23 |
| Steven Peoples | 6 | 2 | 8 | 38 |
| AJ Bush | 5 | 0 | 5 | 17 |
| James Clark | 1 | 0 | 1 | 3 |
| TOTALS | 89 | 16 | 101 | 422 |
| 1st DOWN TOTALS | 23 | 6 | 28 | 209 |
| 2nd DOWN TOTALS | 37 | 7 | 42 | 147 |
| 3rd DOWN TOTALS | 24 | 2 | 26 | 58 |
| 4th DOWN TOTALS | 5 | 1 | 5 | 8 |

| | / | | | |
|-------------------|-----|----|-----|-------------|
| RECEIVERS | 1ST | TD | NO. | ATT |
| Cam Phillips | 38 | 6 | 38 | 60 |
| Sean Savoy | 17 | 4 | 18 | 37 |
| Eric Kumah | 13 | 1 | 14 | 19 |
| Travon McMillian | 5 | 3 | 7 | 11 |
| Dalton Keene | 7 | 0 | 7 | 10 |
| Henri Murphy | 6 | 0 | 6 | 9 |
| C.J. Carroll | 5 | 1 | 6 | 10 |
| Chris Cunningham | 5 | 0 | 5 | 7 |
| James Clark | 4 | 0 | 4 | 6 |
| Steven Peoples | 4 | 2 | 4 | 4 |
| Deshawn McClease | 3 | 0 | 3 | 8 |
| Coleman Fox | 2 | 0 | 2 | 5 2 2 |
| Samuel Denmark | 2 | 1 | 2 | 2 |
| Hezekiah Grimsley | 1 | 0 | 1 | 2 |
| TOTALS | 112 | 18 | 117 | 191 |
| | | | | |
| 1st DOWN TOTALS | 44 | 6 | 44 | 73 |
| | | | | |
| 2nd DOWN TOTALS | 34 | 7 | 37 | 64 |
| | | | | |
| 3rd DOWN TOTALS | 31 | 4 | 33 | 48 |
| | | | | |
| 4th DOWN TOTALS | 3 | 1 | 3 | 6 |

| DRIVE STAF | RT AVERA | GES | | | | |
|--------------|----------|------|-----------|------|--|--|
| | но | KIES | OPPONENTS | | | |
| OBTAINED | # | AVG | # | AVG | | |
| Kickoff | 34 | 27.6 | 64 | 25.3 | | |
| Punt | 76 | 34.2 | 51 | 20.9 | | |
| Field goal | 5 | 24.4 | 7 | 36.0 | | |
| Fumble | 5 | 78.6 | 4 | 46.5 | | |
| Interception | 11 | 63.3 | 6 | 53.0 | | |
| Downs | 8 | 29.4 | 10 | 29.2 | | |
| All drives | 139 | 35.9 | 142 | 26.3 | | |

SUPERLATIVES

| Rushes Yards Rushing | 17 | Travon McMillian at Boston College (Oct 07, 2017) Josh Jackson vs West Virginia (Sep 03, 2017) |
|-------------------------|------|---|
| TD Rushes | 1 | Travon McMillian vs West Virginia (Sep 03, 2017) |
| TD Tracines | | Deshawn McClease vs West Virginia (Sep 03, 2017) |
| | | Josh Jackson vs West Virginia (Sep 03, 2017) |
| | | Jalen Holston at East Carolina (Sep 16, 2017) |
| | | Coleman Fox at East Carolina (Sep 16, 2017) |
| | | Steven Peoples at East Carolina (Sep 16, 2017) |
| | | Deshawn McClease vs Old Dominion (Sep 23, 2017) |
| | | Steven Peoples vs Old Dominion (Sep 23, 2017) |
| | | Sean Savoy vs Clemson (Sep 30, 2017) |
| | | |
| | | Travon McMillian at Boston College (Oct 07, 2017) |
| | | Jalen Holston vs North Carolina (Oct 21, 2017) |
| | | Josh Jackson vs Duke (Oct 28, 2017) |
| | | Deshawn McClease vs Duke (Oct 28, 2017) Josh Jackson at Miami (Nov 04, 2017) |
| | | Jalen Holston at Georgia Tech (Nov 11, 2017) |
| | | Sean Savoy at Georgia Tech (Nov 11, 2017) |
| Long Rush | 46 | Josh Jackson vs West Virginia (Sep 03, 2017) |
| Pass attempts | 44 | Josh Jackson vs Viest Virginia (Sep 03, 2017) Josh Jackson vs Clemson (Sep 30, 2017) |
| Pass completions | 29 | Josh Jackson vs Clemson (Sep 30, 2017) |
| Yards Passing | 372 | Josh Jackson at East Carolina (Sep 16, 2017) |
| TD Passes | 5 | Josh Jackson at East Carolina (Sep 16, 2017) |
| Long Pass | 70 | Josh Jackson at East Carolina (Sep 16, 2017) |
| Receptions | 14 | Cam Phillips at East Carolina (Sep 16, 2017) |
| Yards Receiving | 189 | Cam Phillips at East Carolina (Sep 16, 2017) |
| TD Receptions | 3 | Cam Phillips at East Carolina (Sep 16, 2017) |
| Long Reception | 70 | Travon McMillian at East Carolina (Sep 16, 2017) |
| Field Goals | 3 | Joey Slye at East Carolina (Sep 16, 2017) |
| . 1014 404.0 | | Joey Slye at Boston College (Oct 07, 2017) |
| Long Field Goal | 50 | Joey Slye vs Delaware (Sep 09, 2017) |
| | | Joey Slye at Miami (Nov 04, 2017) |
| Punts | 8 | Oscar Bradburn vs West Virginia (Sep 03, 2017) |
| Punting Avg | 46.5 | Oscar Bradburn vs West Virginia (Sep 03, 2017) |
| Long Punt | 54 | Oscar Bradburn vs West Virginia (Sep 03, 2017) |
| Punts inside 20 | 4 | Oscar Bradburn vs North Carolina (Oct 21, 2017) |
| | | Oscar Bradburn vs Duke (Oct 28, 2017) |
| Long Punt Return | 91 | Greg Stroman vs North Carolina (Oct 21, 2017) |
| Long Kickoff Return | 70 | Travon McMillian at Georgia Tech (Nov 11, 2017) |
| Tackles | 14 | Tremaine Edmunds vs Delaware (Sep 09, 2017) |
| Sacks | 1.5 | Tremaine Edmunds vs Delaware (Sep 09, 2017) |
| | | Ricky Walker vs North Carolina (Oct 21, 2017) |
| Tackles For Loss | 4.0 | Tremaine Edmunds vs Delaware (Sep 09, 2017) |
| Interceptions | 1 | Trevon Hill vs West Virginia (Sep 03, 2017) |
| • | | Terrell Edmunds vs Delaware (Sep 09, 2017) |
| | | Greg Stroman at East Carolina (Sep 16, 2017) |
| | | Divine Deablo vs Old Dominion (Sep 23, 2017) |
| | | Andrew Motuapuaka vs North Carolina (Oct 21, 2017) |
| | | Reggie Floyd vs North Carolina (Oct 21, 2017) |
| | | Terrell Edmunds vs Duke (Oct 28, 2017) |
| | | Adonis Alexander at Miami (Nov 04, 2017) |
| | | Reggie Floyd at Miami (Nov 04, 2017) |
| | | Greg Stroman at Miami (Nov 04, 2017) |
| | | Greg Stroman at Georgia Tech (Nov 11, 2017) |

| ٧ | IRGINIA | TECH | GAME | HIG | iHS |
|---|---------|-------------|-------------|-----|-----|
| | | | | | |

| VIRGINIA TECH | I GAN | IE HIGHS |
|----------------------|-------|----------------------------------|
| Rushes | 62 | at East Carolina (Sep 16, 2017) |
| Yards Rushing | 287 | at East Carolina (Sep 16, 2017) |
| Yards Per Rush | 5.2 | vs West Virginia (Sep 03, 2017) |
| TD Rushes | 3 | vs West Virginia (Sep 03, 2017) |
| | | at East Carolina (Sep 16, 2017) |
| Pass attempts | 45 | vs Clemson (Sep 30, 2017) |
| Pass completions | 30 | vs Clemson (Sep 30, 2017) |
| Yards Passing | 388 | at East Carolina (Sep 16, 2017) |
| Yards Per Pass | 11.8 | at East Carolina (Sep 16, 2017) |
| TD Passes | 5 | at East Carolina (Sep 16, 2017) |
| Total Plays | 95 | at East Carolina (Sep 16, 2017) |
| Total Offense | 675 | at East Carolina (Sep 16, 2017) |
| Yards Per Play | 7.1 | at East Carolina (Sep 16, 2017) |
| Points | 64 | at East Carolina (Sep 16, 2017) |
| Sacks By | 6 | vs North Carolina (Oct 21, 2017) |
| First Downs | 34 | at East Carolina (Sep 16, 2017) |
| Penalties | 9 | at Boston College (Oct 07, 2017) |
| Penalty Yards | 69 | at East Carolina (Sep 16, 2017) |
| Turnovers | 4 | at Miami (Nov 04, 2017) |
| Interceptions By | 3 | at Miami (Nov 04, 2017) |
| Punts | 8 | vs West Virginia (Sep 03, 2017) |
| Punting Avg | 46.5 | vs West Virginia (Sep 03, 2017) |
| Long Punt | 54 | vs West Virginia (Sep 03, 2017) |
| Punts inside 20 | 4 | vs North Carolina (Oct 21, 2017) |
| | | vs Duke (Oct 28, 2017) |
| Long Punt Return | 91 | vs North Carolina (Oct 21, 2017) |
| | | |

| MACT | DV | ΛN | OPPONENT. | |
|------|----|----|-----------|--|
| | | | | |

| Rushes | 22 | Benson, K., at Georgia Tech (Nov 11, 2017) |
|---------------------|------|--|
| | | Marshall, T., at Georgia Tech (Nov 11, 2017) |
| Yards Rushing | 106 | Crawford, J, vs West Virginia (Sep 03, 2017) |
| TD Rushes | 2 | Marshall, T., at Georgia Tech (Nov 11, 2017) |
| Long Rush | 69 | Cottrell, N., at Georgia Tech (Nov 11, 2017) |
| Pass attempts | 53 | Grier, Will, vs West Virginia (Sep 03, 2017) |
| Pass completions | 31 | Grier, Will, vs West Virginia (Sep 03, 2017) |
| Yards Passing | 371 | Grier, Will, vs West Virginia (Sep 03, 2017) |
| TD Passes | 3 | Grier, Will, vs West Virginia (Sep 03, 2017) |
| Long Pass | 80 | Marshall, T., at Georgia Tech (Nov 11, 2017) |
| Receptions | 13 | Jennings Jr., G, vs West Virginia (Sep 03, 2017) |
| Yards Receiving | 189 | Jennings Jr., G, vs West Virginia (Sep 03, 2017) |
| TD Receptions | 2 | Sills V, David, vs West Virginia (Sep 03, 2017) |
| Long Reception | 80 | Jeune, R., at Georgia Tech (Nov 11, 2017) |
| Field Goals | 1 | Molina, Mike, vs West Virginia (Sep 03, 2017) |
| | | VERITY, Jake, at East Carolina (Sep 16, 2017) |
| | | AL. SPENCE, vs Clemson (Sep 30, 2017) |
| | | Lichtenberg,C, at Boston College (Oct 07, 2017) |
| | | Parker, A, vs Duke (Oct 28, 2017) |
| Long Field Goal | 35 | VERITY, Jake, at East Carolina (Sep 16, 2017) |
| Punts | 10 | Nick Pritchard, vs Delaware (Sep 09, 2017) |
| | | CATE, Bailey, vs Old Dominion (Sep 23, 2017) |
| | | Sheldon, T, vs North Carolina (Oct 21, 2017) |
| Punting Avg | 48.2 | Sheldon, T, vs North Carolina (Oct 21, 2017) |
| Long Punt | 58 | Sheldon, T, vs North Carolina (Oct 21, 2017) |
| Punts inside 20 | 3 | CATE, Bailey, vs Old Dominion (Sep 23, 2017) |
| Long Punt Return | 21 | Stewart, B., at Georgia Tech (Nov 11, 2017) |
| Long Kickoff Return | 33 | Wilson, S, vs Duke (Oct 28, 2017) |
| Tackles | 14 | Allen,Z, at Boston College (Oct 07, 2017) |
| Sacks | 3.0 | Landry,H, at Boston College (Oct 07, 2017) |
| Tackles For Loss | 3.0 | Allen,Z, at Boston College (Oct 07, 2017) |
| | | Landry,H, at Boston College (Oct 07, 2017) |
| Interceptions | 1 | CARTER, Sean, vs Old Dominion (Sep 23, 2017) |
| | | O'DANIEL, vs Clemson (Sep 30, 2017) |
| | | A. BRYANT, vs Clemson (Sep 30, 2017) |
| | | Yiadom,I, at Boston College (Oct 07, 2017) |
| | | Johnson, J, at Miami (Nov 04, 2017) |
| | | Redwine, S, at Miami (Nov 04, 2017) |
| | | Johnson, J, at Miami (Nov 04, 2017) |
| | | Redwine, S, at Miami (Nov 04, 2017) |
| | | |

OPPONENT GAME HIGHS Rushes 57 at Georgia Tech (Nov 11, 2017)

| Rushes | 57 | at Georgia Tech (Nov 11, 2017) |
|------------------|------|----------------------------------|
| Yards Rushing | 261 | at Georgia Tech (Nov 11, 2017) |
| Yards Per Rush | 6.3 | vs West Virginia (Sep 03, 2017) |
| TD Rushes | 2 | vs Clemson (Sep 30, 2017) |
| | | at Miami (Nov 04, 2017) |
| | | at Georgia Tech (Nov 11, 2017) |
| Pass attempts | 54 | vs West Virginia (Sep 03, 2017) |
| Pass completions | 31 | vs West Virginia (Sep 03, 2017) |
| Yards Passing | 371 | vs West Virginia (Sep 03, 2017) |
| Yards Per Pass | 17.5 | at Georgia Tech (Nov 11, 2017) |
| TD Passes | 3 | vs West Virginia (Sep 03, 2017) |
| Total Plays | 89 | vs West Virginia (Sep 03, 2017) |
| Total Offense | 592 | vs West Virginia (Sep 03, 2017) |
| Yards Per Play | 7.4 | at Miami (Nov 04, 2017) |
| Points | 31 | vs Clemson (Sep 30, 2017) |
| Sacks By | 5 | at Boston College (Oct 07, 2017) |
| First Downs | 29 | vs West Virginia (Sep 03, 2017) |
| Penalties | 14 | vs North Carolina (Oct 21, 2017) |
| Penalty Yards | 100 | vs North Carolina (Oct 21, 2017) |
| Turnovers | 3 | at East Carolina (Sep 16, 2017) |
| | | vs North Carolina (Oct 21, 2017) |
| | | at Miami (Nov 04, 2017) |
| Interceptions By | 2 | vs Clemson (Sep 30, 2017) |
| | | at Miami (Nov 04, 2017) |
| Punts | 11 | vs North Carolina (Oct 21, 2017) |
| Punting Avg | 45.0 | at Georgia Tech (Nov 11, 2017) |
| Long Punt | 58 | vs North Carolina (Oct 21, 2017) |
| Punts inside 20 | 3 | vs Old Dominion (Sep 23, 2017) |
| Long Punt Return | 21 | at Georgia Tech (Nov 11, 2017) |
| | | |

| | Totals 36 of 44 (81 | | 44 | 36 | 203 | 24 | 15 | 9 | 12 | 3 | 3 | 1 | 1 | 0 | | |
|--------------------|-------------------------------|-------------------|---------|--------------------------|--------|----------|----------------|------|------------------------|--------|-------|----------------------|----------|------------------------|----------|--|
| Nov. 18 Nov. 24 | Pitt at Virginia | | | | | | | | | | | | | | | |
| Nov. 11 | at Georgia Tech | L 22-28 | 3 | 2 | 13 | 2 | 2 | 0 | 0 | 0 | 1 | 0 | 0 | 0 | | |
| Nov. 4 | at Miami | L 10-28 | 4 | 2 | 10 | 1 | 11 | 0 | 11 | 0 | 0 | 11 | 1 | 0 | | |
| Oct. 28 | Duke | W 24-3 | 3 | 3 | 17 | 2 | 2 | 0 | 1 | 0 | 0 | 0 | 0 | 0 | | |
| Oct. 21 | North Carolina | W 59-7 | 6 | 6 | 38 | 5 | 1 | 4 | 1 | 0 | 0 | 0 | 0 | 0 | | |
| Oct. 7 | at Boston College | W 23-10 | 4 | 3 | 9 | 0 | 0 | 0 | 3 | 0 | 1 | 0 | 0 | 0 | | |
| Sept. 30 | Clemson | L 17-31 | 2 | 1 | 7 | 1 | 1 | 0 | 0 | 0 | 1 | 0 | 0 | 0 | | |
| Sept. 23 | Old Dominion | W 38-0 | 6 | 5 | 31 | 4 | 2 | 2 | 1 | 1 | 0 | 0 | 0 | 0 | | |
| Sept. 16 | at East Carolina | W 64-17 | 8 | 8 | 44 | 5 | 3 | 2 | 3 | 0 | 0 | 0 | 0 | 0 | | |
| Sept. 9 | Delaware | W 27-0 | 2 | 2 | 10 | 1 | 0 | 1 | 1 | 0 | 0 | 0 | 0 | 0 | | |
| Sept. 3 | vs West Virginia | W 31-24 | 6 | 4 | 24 | 3 | 3 | 0 | 1 | 2 | 0 | 0 | 0 | 0 | GAIII | |
| DATE | OPPONENT | SCORE | | SCORED | PTS | TDS | TDS | TDS | MADE | FGA | DOWNS | INT | FUMB | HALF | GAM | |
| VIICUIN | A ILCII INSIDE C | PFONENT K | TIMES | TIMES | TOTAL | | RUSH | PASS | FGS | | | FAILED TO | SCORE IN | ISIDE RZ | | |
| VIRGIN | A TECH INSIDE O | DPONENT P | FD-ZONE | | | | | | | | | | | | | |
| RED | ZONE STAT | S | | | | | | | | | | | | | | |
| DED | ZONE OTAT | - | | | | | | | | | | | | | | |
| | | Avg. | | | 28:14 | | 7 | :44 | | 7:39 | | | 6:56 | | 5: | |
| | Opponents | Total | | | 282:28 | | 77 | | | 76:33 | | | 9:26 | | 59:0 | |
| | Onnononte | Avg. | | | 31:44 | | | :16 | | 7:20 | | | 8:03 | | 9:0 | |
| | virginia lecii | | | | | | | | | | | | | | | |
| 10V. Z4 | Virginia Tech | Total | | | 317:25 | | 72 | ·4n | | 73:27 | | 0/ | 0:34 | | 90:4 | |
| Nov. 24 | at Virginia | | | | | | | | | | | | | | | |
| Nov. 18 | Pitt | | | | 20.17 | | - 0. | 0 | | | | | | | , | |
| Nov. 11 | at Georgia Tech | L 22-28 | | | 26:14 | | | :28 | | 4:21 | | | 7:40 | | 7:4 | |
| Nov. 4 | at Miami | L 10-28 | | | 32:57 | | | :46 | | 7:51 | | | 3:58 | | 7:2 | |
| Oct. 28 | Duke | W 24-3 | | | 33:29 | | | :02 | | 5:16 | | | 0:03 | | 9:0 | |
| Oct. 21 | North Carolina | W 59-7 | | | 29:45 | | | :38 | | 6:34 | | | 5:17 | | 11:1 | |
| Oct. 7 | at Boston College | W 23-10 | | | 34:03 | | | :00 | | 9:21 | | | 0:47 | | 7:5 | |
| Sept. 23 | Clemson | L 17-31 | | | 29:16 | | | :28 | | 7:20 | | | 5:52 | | 7:3 | |
| Sept. 23 | Old Dominion | W 38-0 | | | 38:15 | | | :03 | | 7:02 | | | 0:00 | | 12:1 | |
| Sept. 16 | at East Carolina | W 64-17 | | | 39:13 | | 8:18 | | 11:57 | | 9:56 | | | 9:0 | | |
| Sept. 9 | Delaware | W 27-0 | | | 23:13 | | 2:33 | | 7:13 | | | 4 | 4:39 | | 8:4 | |
| Sept. 3 | vs West Virginia | W 31-24 | | | 31:00 | | 7 | :24 | | 6:32 | | | 7:22 | | 9:4 | |
| DATE | OPPONENT | SCORE | | 0 | VERALL | | 1ST Q | TR | 2 | ND QTR | | 3RD (| QTR | | 4TH QT | |
| TIME O | F POSSESSION | | | | | | | | | | | | | | | |
| | | | | | | | | | | | | | | | | |
| | Opponents | | | 7-16 43.89 | 6 | 0-3 | 0.0% | | 3-5 60.0% | 6 | 2- | 2 100.0% | | 2-6 33.3% | | |
| | Virginia Tech | | | 8-19 42.19 | | | 50.0% | | 0-2 0.0% | | | 7 28.6% | | 5-8 62.5 | | |
| Nov. 24 | at Virginia | | | | | | | | | | | | | | | |
| Nov. 18 | Pitt | | | | | | | | | | | | | | | |
| Nov. 11 | at Georgia Tech | L 22-28 | | 2-4 50.09 | 70 | 0-0 0.0% | | | 0-1 0.0% | | 0- | 0.0% | | 2-3 66.7% | | |
| Nov. 4 | at Miami | L 10-28 | | 0-2 0.0% | /_ | | 0.0% | | 0-0 0.0% | | | 2 0.0% | | 0-0 0.09 | | |
| Oct. 28 | Duke | W 24-3 | | 1-4 25.09 | /0 | | 0.0% | | 0-1 0.0% | | | | | 0-0 0.09 | | |
| | North Carolina | | | 0-1 0.0% | | | 0.0% | | 0-0 0.0% | | | 0.0% | | 0-1 0.09 | | |
| Oct. 7 | at Boston College | | | | | | | | | | | | | | | |
| Oct. 7 | | W 23-10 | | 0-1 0.0% | ru | | 0.0% | | 0-0 0.0% | | | 0 0.0% | | 0-1 0.09 | | |
| Sept. 30 | Clemson | L 17-31 | | 3-5 60.09 | /n | | 0.0% | | 0-0 0.0% | | | 3 33.3% | | 2-2 100 | | |
| Sept. 10 | Old Dominion | W 38-0 | | 0-0 0.0% | | | 0.0% | | 0-0 0.0% | | | 0 0.0% | | 0-0 0.09 | | |
| Sept. 16 | at East Carolina | W 64-17 | | 1-1 100.0 |)% | | 0.0% | | 0-0 0.0% | | | 0 0.0% | | 1-1 100 | | |
| Sept. 9 | Delaware | W 27-0 | | 0-0 0.0% | | | 0.0% | | 0-0 0.0% | | | 0 0.0% | | 0-0 0.09 | | |
| Sept. 3 | vs West Virginia | W 31-24 | | 1-1 100.0 |)% | | 100.0% | | 0-0 0.0% | | | 0 0.0% | | 0-0 0.09 | | |
| ATH-DO DATE | WN CONVERSIO OPPONENT | SCORE | | OVERALL | | 1ST | QTR | | 2ND QTR | | 38 | D QTR | | 4TH QTR | • | |
| ATH DO | WN CONVEDE | NC | | | | | | | | | | | | | | |
| | Opponents | | 38 | -148 25.79 | 70 | 15-44 | 34.1% | | 8-38 21.1% | 0 | 10-3 | 6 27.8% | | 5-30 16.7 | 70 | |
| | Virginia Tech | | | -156 37.89 | | | 35.9% | | 15-40 37.5% | | | 8 44.7% | | 13-39 33.3 | | |
| Nov. 24 | at Virginia | | | 450 07 00 | , | 44.00 | 05.00/ | | 45 40 07 50 | , | 47.0 | 0 44 70/ | | 40.00.00.0 | 201 | |
| Nov. 18 | Pitt | | | | | | | | | | | | | | | |
| Nov. 11 | at Georgia Tech | L 22-28 | | 4-15 26.79 | /0 | 1-3 | 33.3% | | 0-3 0.0% | | 3- | -5 60.0% | | 0-4 0.09 | 70 | |
| Nov. 4 | at Miami | L 10-28 | | 3-14 21.49 | | | 33.3% | | 0-3 0.0% | | | 5 40.0% | | 0-3 0.09 | | |
| | Duke | | | 6-16 37.59 | | | 33.3% | | | | | 5 40.0% | | 3-4 75.0 | | |
| Oct. 21 | North Carolina | | | 8-17 47.19 | | | 40.0% | | 0-4 0.0% | 0 | | | | | | |
| Oct. 7 Oct. 21 | at Boston College | W 23-10 W 59-7 | | 8-20 40.09 | | | 0.0% | | 6-8 75.0% 3-4 75.0% | | | -5 40.0% -3 33.3% | | 0-5 0.09 2-5 40.0 | | |
| Sept. 30 | Clemson | | | | | | | | | | | | | | | |
| Sept. 23 | | | | 1-18 61.19 4-15 26.79 | | | 50.0% 20.0% | | 2-3 66.7% 1-3 33.3% | | | -5 80.0% -3 0.0% | | 2-4 50.0 | | |
| Sept. 16 | at East Carolina Old Dominion | | 1 | | | | | | | | | | | 2-4 50.0 | | |
| Sept. 9 | Delaware | W 64-17 | | 3-11 27.39 9-15 60.09 | | | 80.0% | | 1-4 25.0% | | | 2 100.0% | | 2-3 66.7% 2-4 50.0% | | |
| Cont O | vs West Virginia | W 31-24 W 27-0 | | | | | 33.3% | | 0-3 0.0% | 70 | | 2 0.0% | | | | |
| sept. s | | \\\\ O1 O4 | | 3-15 20.09 | 4- | 0.4 | 0.0% | | 2-5 40.09 | 4 | - 1 | 3 33.3% | | 0-3 0.09 | 1/- | |
| DATE Sept. 3 | OPPONENT | SCORE | | OVERALL | | | QTR | | 2ND QTR | | 0.0 | D QTR | | 4TH QTR | <u> </u> | |

| OPPON | ENT INSIDE V | IRGINIA TECH R | RED-ZONE TIMES | |
|-------|--------------|----------------|-------------------|---|
| | | | | ı |

| | | | | | IVIAL | | | | . 45 | | | I AILLE TO GOOKE INGIDE RE | | | | |
|----------|---------------------|------|-------|-------|--------|-----|-----|-----|------|------|-----|----------------------------|-----|------|------|------|
| DATE | OPPONENT | SC | ORE | IN RZ | SCORED | PTS | TDS | TDS | TDS | MADE | FGA | DOWNS | INT | FUMB | HALF | GAME |
| Sept. 3 | vs West Virginia | W | 31-24 | 4 | 3 | 17 | 2 | 0 | 2 | 1 | 0 | 0 | 0 | 0 | 1 | 0 |
| Sept. 9 | Delaware | W | 27-0 | 2 | 0 | 0 | 0 | 0 | 0 | 0 | 1 | 0 | 1 | 0 | 0 | 0 |
| Sept. 16 | at East Carolina | W | 64-17 | 2 | 2 | 10 | 1 | 0 | 1 | 1 | 0 | 0 | 0 | 0 | 0 | 0 |
| Sept. 23 | Old Dominion | W | 38-0 | 0 | 0 | 0 | 0 | 0 | 0 | 0 | 0 | 0 | 0 | 0 | 0 | 0 |
| Sept. 30 | Clemson | L | 17-31 | 3 | 3 | 17 | 2 | 2 | 0 | 1 | 0 | 0 | 0 | 0 | 0 | 0 |
| Oct. 7 | at Boston College | W | 23-10 | 1 | 1 | 3 | 0 | 0 | 0 | 1 | 0 | 0 | 0 | 0 | 0 | 0 |
| Oct. 21 | North Carolina | W | 59-7 | 0 | 0 | 0 | 0 | 0 | 0 | 0 | 0 | 0 | 0 | 0 | 0 | 0 |
| Oct. 28 | Duke | W | 24-3 | 2 | 1 | 3 | 0 | 0 | 0 | 1 | 0 | 1 | 0 | 0 | 0 | 0 |
| Nov. 4 | at Miami | L | 10-28 | 3 | 2 | 14 | 2 | 1 | 1 | 0 | 0 | 1 | 0 | 0 | 0 | 0 |
| Nov. 11 | at Georgia Tech | L | 22-28 | 3 | 2 | 14 | 2 | 2 | 0 | 0 | 1 | 0 | 0 | 0 | 0 | 0 |
| Nov. 18 | Pitt | | | | | | | | | | | | | | | |
| Nov. 24 | at Virginia | | | | | | | | | | | | | | | |
| | Totals 14 of 20 (70 | .0%) | | 20 | 14 | 78 | 9 | 5 | 4 | 5 | 2 | 2 | 1 | 0 | 1 | 0 |

SCORING DRIVES

| VIR | GINIA TECH | SCORING SCORING PLAY | PLAYS-YDSTOP |
|------------------|-------------------|--|---------------------|
| 1 | West Virginia | FG Slye, Joey 25 | 12-58-4:46 |
| 2 | West Virginia | Jackson, J 5 Rush (Slye, Joey) | 8-47-2:55 |
| 3 | West Virginia | McClease, D 12 Rush (Slye, Joey) | 4-71-1:28 |
| 3 | West Virginia | Phillips, C 32 Pass From Jackson, J (Slye, Joey) | 1-32-0:08 |
| 4 | West Virginia | McMillian, T 3 Rush (Slye, Joey) | 6-82-2:23 |
| 1 | Delaware | Stroman, G 61 Punt Return (Slye, Joey) | - |
| 2 | Delaware | FG Slye, Joey 50 | 8-40-3:25 |
| 2 | Delaware | McMillian, T 4 Pass From Jackson, J (Slye, Joey) | 6-80-1:39 |
| 4 | Delaware | Phillips, C 28 Pass From Jackson, J (Slye, Joey) | 6-66-2:32 |
| 4 | Delaware | FG Slye, Joey 24 | 4-3-1:19 |
| 1 | East Carolina | Peoples, S 1 Rush (Slye, Joey) | 12-84-4:09 |
| 2 | East Carolina | Phillips, C 10 Pass From Jackson, J (Slye, Joey) | 13-79-4:23 |
| 2 2 | East Carolina | FG Slye, Joey 25 | 11-56-3:25 |
| 2 | East Carolina | FG Slye, Joey 34 | 13-62-5:40 |
| 2 3 3 3 | East Carolina | FG Slye, Joey 37 | 4-8-1:03 |
| 3 | East Carolina | Phillips, C 31 Pass From Jackson, J (pass failed) | 6-75-2:07 |
| 3 | East Carolina | McMillian, T 70 Pass From Jackson, J (Slye, Joey) | 1-70-0:10 |
| 3 | East Carolina | Phillips, C 45 Pass From Jackson, J (Slye, Joey) | 6-70-2:13 |
| 3 | East Carolina | Savoy, S 9 Pass From Jackson, J (Slye, Joey) | 4-32-1:37 |
| 3 | East Carolina | Holston, J 1 Rush (Slye, Joey) | 7-62-3:49 |
| 4 | East Carolina | Fox, C 5 Rush (Johnson, B) | 2-34-0:51 |
| 1 | Old Dominion | FG Slye, Joey 31 | 7-35-2:29 |
| 2 | Old Dominion | Peoples, S 17 Pass From Jackson, J (Slye, Joey) | 2-41-0:36 |
| 2 | Old Dominion | Peoples, S 1 Rush (Slye, Joey) | 11-79-3:04 |
| 3 | Old Dominion | Peoples, S 43 Pass From Jackson, J (Slye, Joey) | 3-70-1:06 |
| 3 | Old Dominion | Carroll, C.J. 5 Pass From Jackson, J (Slye, Joey) | 11-59-4:36 |
| 4 | Old Dominion | McClease, D 5 Rush (Slye, Joey) | 9-64-4:03 |
| 2 | Clemson | FG Slye, Joey 43 | 10-52-4:37 |
| 4 | Clemson | Savoy, S 2 Rush (Slye, Joey) | 1-2-0:04 |
| 4 | Clemson | Savoy, S 30 Pass From Jackson, J (Slye, Joey) | 11-72-3:42 |
| 1 | Boston College | Savoy, S 53 Pass From Jackson, J (Slye, Joey) | 4-77-1:22 |
| 2 | Boston College | FG Slye, Joey 34 | 11-50-4:12 |
| 2 | Boston College | McMillian, T 23 Rush (Slye, Joey) | 11-68-3:55 |
| 3 | Boston College | FG Slye, Joey 29 | 8-64-4:16 |
| 4 | Boston College | FG Slye, Joey 26 | 6-26-2:46 |
| 1 | North Carolina | Walker, R 12 Fumble Return (Slye, Joey) | - |
| 1 | North Carolina | Stroman, G 91 Punt Return (Slye, Joey) | - |
| | North Carolina | McMillian, T 4 Pass From Jackson, J (Slye, Joey) | 12-55-4:54 |
| 2 | North Carolina | Floyd, R 69 Interception Return (Slye, Joey) | - |
| 2 2 2 | North Carolina | Kumah, E 8 Pass From Jackson, J (Slye, Joey) | 6-70-1:15 |
| 3 | North Carolina | Phillips, C 8 Pass From Jackson, J (Slye, Joey) | 3-15-0:56 |
| 3 | North Carolina | FG Slye, Joey 37 | 4-1-1:09 |
| 3 | North Carolina | Denmark, S 16 Pass From Bush, AJ (Slye, Joey) | 4-70-1:23 |
| 4 | North Carolina | Holston, J 1 Rush (Johnson, B) | 14-75-7:04 |
| 1 | Duke | McClease, D 4 Rush (Slye, Joey) | 9-71-3:58 |
| 2 | Duke | FG Slye, Joey 34 | 4-2-0:36 |
| 2 2 3 | Duke | Savoy, S 26 Pass From Jackson, J (Slye, Joey) | 3-42-0:15 |
| 3 | Duke | Jackson, J 6 Rush (Slye, Joey) | 8-43-4:23 |
| 2 | Miami | FG Slye, Joey 50 | 10-41-5:06 |
| 3 | Miami | Jackson, J 1 Rush (Slye, Joey) | 5-17-2:16 |
| 1 | Georgia Tech | FG Slye, Joey 41 | 8-38-3:20 |
| 2 | Georgia Tech | Savoy, S 14 Rush (pass failed) | 1-29-0:17 |
| 3 | Georgia Tech | Holston, J 8 Rush (Slye, Joey) | 12-74-5:02 |
| 4 | Georgia Tech | Stroman, G 24 Interception Return (pass failed) | |
| Tota | | , and the second | 342-2513-132:44 |
| | age Scoring Drive | | 7.0 plays-51.3 yds. |

54 Total Scores (16 Run, 18 Pass, 15 FG, 2 S.T., 0 Safety, 3 Defense)

9 First Quarter Scores (2 Run, 1 Pass, 3 FG, 3 S.T., 0 Safety, 1 Defense) 19 Second Quarter Scores (4 Run, 6 Pass, 8 FG, 1 S.T., 0 Safety, 1 Defense)

16 Third Quarter Scores (5 Run, 9 Pass, 2 FG, 0 S.T., 0 Safety, 0 Defense)

10 Fourth Quarter Scores (5 Run, 2 Pass, 2 FG, 1 S.T., 0 Safety, 1 Defense)

0 Overtime Scores (0 Run, 0 Pass, 0 FG, 0 S.T., 0 Safety, 0 Defense)

| Most plays in a scoring drive: | 14 plays - vs. North Carolina (14-75-7:04 TD) |
|--|---|
| Longest scoring drive: | 84 yards - vs. East Carolina (12-84-4:09 TD) |
| Longest TOP scoring drive: | 7:04 - vs. North Carolina (14-75-7:04 TD) |
| Average TOP on offensive scoring drives: | 2:42 |

| OP | PONENT SCO | ORING SCORING PLAY | PLAYS-YDSTOP |
|------|-------------------|--|---------------------|
| 2 | West Virginia | Sills V, David 11 Pass From Grier, Will (Molina, Mike) | 10-86-4:34 |
| 3 | West Virginia | FG Molina, Mike 34 | 7-58-2:33 |
| 3 | West Virginia | Sills V, David 10 Pass From Grier, Will (Molina, Mike) | 8-79-2:49 |
| 4 | West Virginia | Jennings Jr., G 60 Pass From Grier, Will (Molina, Mike) | 2-73-0:29 |
| 1 | East Carolina | GRAYSON, Davon 9 Pass From MINSHEW, Grdnr (VERITY, Jake) | 7-75-2:07 |
| 1 | East Carolina | BROWN, Trevon 76 Pass From MINSHEW, Grdnr (VERITY, Jake) | 2-75-0:49 |
| 1 | East Carolina | FG VERITY, Jake 35 | 10-63-3:46 |
| 1 | Clemson | FG AL. SPENCE 23 | 10-47-3:34 |
| 1 | Clemson | FEASTER 60 Pass From K. BRYANT (AL. SPENCE) | 3-66-1:20 |
| 2 | Clemson | FULLER 1 Rush (AL. SPENCE) | 6-75-1:51 |
| 3 | Clemson | FEASTER 1 Rush (AL. SPENCE) | 10-51-5:43 |
| 4 | Clemson | O'DANIEL 22 Interception Return (AL. SPENCE) | - |
| 1 | Boston College | FG Lichtenberg,C 32 | 9-60-3:02 |
| 4 | Boston College | Brown,A 25 Pass From Smith,J (Lichtenberg,C) | 3-75-1:02 |
| 4 | North Carolina | Ratliff, A 43 Pass From Surratt, C (Jones, F) | 8-70-3:56 |
| 2 | Duke | FG Parker, A 31 | 12-80-5:42 |
| 2 | Miami | Berrios, B 8 Pass From Rosier, M (Badgley, M) | 9-87-4:42 |
| 2 | Miami | Homer, T 64 Rush (Badgley, M) | 2-69-1:05 |
| 3 | Miami | Herndon, C 43 Pass From Rosier, M (Badgley, M) | 2-61-0:59 |
| 4 | Miami | Rosier, M 13 Rush (Badgley, M) | 3-56-1:04 |
| 1 | Georgia Tech | Marshall, T. 3 Rush (King, B.) | 8-80-4:48 |
| 2 | Georgia Tech | Marshall, T. 1 Rush (King, B.) | 11-79-6:00 |
| 3 | Georgia Tech | Stewart, B. 60 Pass From Marshall, T. (King, B.) | 3-52-1:23 |
| 4 | Georgia Tech | Jeune, R. 80 Pass From Marshall, T. (King, B.) | 2-83-0:52 |
| Tota | als | | 147-1600-64:10 |
| Aver | age Scoring Drive | 6 | 6.4 plays-69.6 yds. |

24 Total Scores (6 Run, 12 Pass, 5 FG, 0 S.T., 0 Safety, 1 Defense)

7 First Quarter Scores (1 Run, 3 Pass, 3 FG, 0 S.T., 0 Safety, 0 Defense)

6 Second Quarter Scores (3 Run, 2 Pass, 1 FG, 0 S.T., 0 Safety, 0 Defense)

5 Third Quarter Scores (1 Run, 3 Pass, 1 FG, 0 S.T., 0 Safety, 0 Defense)

6 Fourth Quarter Scores (1 Run, 4 Pass, 0 FG, 1 S.T., 0 Safety, 1 Defense)

0 Overtime Scores (0 Run, 0 Pass, 0 FG, 0 S.T., 0 Safety, 0 Defense)

| Most plays in a scoring drive: | 12 plays - vs. Duke (12-80-5:42 FG) |
|--|---|
| Longest scoring drive: | 87 yards - vs. Miami (9-87-4:42 TD) |
| Longest TOP scoring drive: | 6:00 - vs. Georgia Tech (11-79-6:00 TD) |
| Average TOP on offensive scoring drives: | 2:47 |

OFFENSIVE GAME-RY-GAME

| OFFENSI | | | | | | | | | | | | | |
|--|--|--|---|--|--|--|---|---|--|---|--|---------|----------------|
| PASSING | | _ | | | | | | | | | ••• | | |
| #17 JACKSON, J | AT | | OMP | INT | PCT | YAI | RDS | TD | LONG | SA | | YDS | EFFIC |
| West Virginia | | 6 | 15 | 0 | 57.7 | | 235 | 1 2 | 39 | | 1 | 2 | 146.3 |
| Delaware East Carolina | 3 | 1 | 16 24 | 0 | 57.1 77.4 | | 372 | 5 | 38 70 | | 1 | 5 11 | 147.3 231.4 |
| Old Dominion | | 30 | 20 | 1 | 66.7 | | 298 | 3 | 43 | | 1 | 3 | 176.4 |
| Clemson | | 4 | 29 | 2 | 65.9 | | 251 | 1 | 35 | | 1 | 6 | 112.2 |
| Boston College | | 3 | 22 | 1 | 66.7 | | 322 | 1 | 53 | | 5 | 35 | 152.6 |
| North Carolina | | 10 | 10 | 0 | 50.0 | | 132 | 3 | 33 | | 1 | 3 | 154.9 |
| Duke | 2 | .7 | 13 | 0 | 48.1 | | 200 | 1 | 40 | | 1 | 5 | 122.6 |
| Miami | 3 | 2 | 20 | 2 | 62.5 | | 197 | 0 | 32 | | 4 | 25 | 101.7 |
| Georgia Tech | 2 | :6 | 14 | 0 | 53.8 | | 153 | 0 | 27 | | 2 | 16 | 103.3 |
| TOTALS | 29 | 7 | 183 | 6 | 61.6 | 2 | 2382 | 17 | 70 | | 18 | 111 | 143.8 |
| #6Q BUSH, AJ | AT | т с | ОМР | INT | РСТ | YAI | RDS | TD | LONG | SA | СК | YDS | EFFIC |
| East Carolina | | 2 | 1 | 0 | 50.0 | | 16 | 0 | 16 | | 0 | 0 | 117.2 |
| Old Dominion | | 2 | 1 | 0 | 50.0 | | 13 | 0 | 13 | | 0 | 0 | 104.6 |
| North Carolina | | 7 | 5 | 0 | 71.4 | | 70 | 1 | 20 | | 0 | 0 | 202.6 |
| TOTALS | 1 | 1 | 7 | 0 | 63.6 | | 99 | 1 | 20 | | 0 | 0 | 169.2 |
| #91 BRADBURN, O | AT | | ОМР | INT | PCT | YAI | RDS | TD | LONG | SA | | YDS | EFFIC |
| Clemson | | 1 | 1 | 0 | 100.0 | | 1 | 0 | 1_ | | 0 | 0 | 108.4 |
| TOTALS | | 1 | 1 | 0 | 100.0 | | 1 | 0 | 1 | | 0 | 0 | 108.4 |
| #TM TEAM | АТ | | ОМР | INT | PCT | YAI | RDS | TD | LONG | SA | | YDS | EFFIC |
| Delaware | | 1 | 0 | 0 | 0.0 | | 0 | 0 | 0 | | 0 | 0 | 0.0 |
| Duke | | 1 | 0 | 0 | 0.0 | | 0 | 0 | 0 | | 0 | 0 | 0.0 |
| TOTALS | | 2 | 0 | 0 | 0.0 | | 0 | 0 | 0 | | 0 | 0 | 0.0 |
| #5 PHILLIPS, C | AT | т с | ОМР | INT | РСТ | YAI | RDS | TD | LONG | SA | СК | YDS | EFFIC |
| West Virginia | | 1 | 0 | 0 | 0.0 | | 0 | 0 | 0 | | 0 | 0 | 0.0 |
| TOTALS | | 1 | 0 | 0 | 0.0 | | 0 | 0 | 0 | | 0 | 0 | 0.0 |
| RUSHING | | | | | | | | | | | | | |
| PLAYER | NO-YDS/TD | WVU | DEL | ECU | ODU | CU | BC | UNC | DUKE | MIAMI | GT | PITT | UVA |
| McMillian, T RB McClease, D RB | 101-434/2 63-265/3 | 9-34/1 8-51/1 | 5-15/0 3-7/0 | 11-72/0 11-55/0 | 7-41/0 9-35/1 | 6-29/0 3-9/0 | 17-88/1 4-2/0 | 11-45/0 DNP | 10-29/0 15-75/1 | 15-52/0 9-29/0 | 10-29/0 1-2/0 | | |
| Fox, C RB | 38-222/1 | DNP | DNP | 8-34/1 | 11-66/0 | 5-39/0 | 5-14/0 | 7-58/0 | 2-11/0 | DNP | 1-2/0 | | |
| Jackson, J QB | 90-204/3 | 11-101/1 | 8-19/0 | 35/0 | 10-29/0 | 9-13/0 | 143/0 | 5-19/0 | 7-20/1 | 15-12/1 | 81/0 | | |
| Holston, J RB | 51-145/3 | - | 8-32/0 | 10-39/1 | | 0 10/0 | | 0 10/0 | | 10 12/1 | | | |
| Peoples, S RB | | | | | DNP | _ | 5-9/0 | 11-15/1 | 7-18/0 | - | 10-32/1 | | |
| Bush, AJ QB | 38-140/2 | 13-39/0 | | | DNP 13-62/1 | | 5-9/0 DNP | 11-15/1 DNP | 7-18/0 2-7/0 | | 10-32/1 DNP | | |
| | 38-140/2 17-127/0 | 13-39/0 DNP | 2-6/0 | 8-26/1 | 13-62/1 | DNP | DNP | DNP | 2-7/0 | DNP | DNP | | |
| Savoy, S WR | 38-140/2 17-127/0 23-115/2 | 13-39/0 DNP 3-6/0 | | | | | | | | | | | |
| Pimpleton, K WR | 17-127/0 | DNP | 2-6/0 DNP | 8-26/1 5-66/0 | 13-62/1 4-31/0 | DNP DNP | DNP DNP | DNP 4-19/0 | 2-7/0 DNP | DNP DNP | DNP 4-11/0 | | |
| | 17-127/0 23-115/2 | DNP 3-6/0 | 2-6/0 DNP | 8-26/1 5-66/0 1-1/0 | 13-62/1 4-31/0 1-11/0 | DNP DNP 2-8/1 | DNP DNP 31/0 | DNP 4-19/0 3-19/0 | 2-7/0 DNP 3-30/0 | DNP DNP 4-9/0 | DNP 4-11/0 3-32/1 | | |
| Pimpleton, K WR Murphy, H WR Clark, J WR | 17-127/0 23-115/2 1-4/0 1-3/0 3-2/0 | DNP 3-6/0 DNP DNP 1-3/0 | 2-6/0 DNP - | 8-26/1 5-66/0 1-1/0 | 13-62/1 4-31/0 1-11/0 | DNP DNP 2-8/1 DNP | DNP DNP 31/0 | DNP 4-19/0 3-19/0 1-4/0 | 2-7/0 DNP 3-30/0 DNP | DNP DNP 4-9/0 DNP | DNP 4-11/0 3-32/1 DNP | | |
| Pimpleton, K WR Murphy, H WR Clark, J WR Grimsley, H WR | 17-127/0 23-115/2 1-4/0 1-3/0 3-2/0 1-1/0 | DNP 3-6/0 DNP DNP | 2-6/0 DNP - - DNP | 8-26/1 5-66/0 1-1/0 - - 21/0 | 13-62/1 4-31/0 1-11/0 - | DNP DNP 2-8/1 DNP - DNP | DNP DNP 31/0 - - DNP | DNP 4-19/0 3-19/0 1-4/0 1-3/0 | 2-7/0 DNP 3-30/0 DNP DNP | DNP DNP 4-9/0 DNP DNP | DNP 4-11/0 3-32/1 DNP DNP | | |
| Pimpleton, K WR Murphy, H WR Clark, J WR Grimsley, H WR Carroll, C.J. WR | 17-127/0 23-115/2 1-4/0 1-3/0 3-2/0 1-1/0 51/0 | DNP 3-6/0 DNP DNP 1-3/0 DNP | 2-6/0 DNP - - - DNP - - 1-2/0 | 8-26/1 5-66/0 1-1/0 - - 21/0 - 1-5/0 | 13-62/1 4-31/0 1-11/0 - - DNP - | DNP DNP 2-8/1 DNP - DNP - 38/0 | DNP DNP 31/0 - DNP - DNP DNP | DNP 4-19/0 3-19/0 1-4/0 1-3/0 - 1-1/0 DNP | 2-7/0 DNP 3-30/0 DNP DNP - - DNP | DNP DNP 4-9/0 DNP DNP DNP | DNP 4-11/0 3-32/1 DNP DNP - | | |
| Pimpleton, K WR Murphy, H WR Clark, J WR Grimsley, H WR | 17-127/0 23-115/2 1-4/0 1-3/0 3-2/0 1-1/0 | DNP 3-6/0 DNP DNP 1-3/0 DNP | 2-6/0 DNP - - DNP | 8-26/1 5-66/0 1-1/0 - - 21/0 | 13-62/1 4-31/0 1-11/0 - - DNP | DNP DNP 2-8/1 DNP - DNP | DNP DNP 31/0 - - DNP | DNP 4-19/0 3-19/0 1-4/0 1-3/0 | 2-7/0 DNP 3-30/0 DNP DNP | DNP DNP 4-9/0 DNP DNP | DNP 4-11/0 3-32/1 DNP DNP | | |
| Pimpleton, K WR Murphy, H WR Clark, J WR Grimsley, H WR Carroll, C.J. WR TEAM RECEIVING | 17-127/0 23-115/2 1-4/0 1-3/0 3-2/0 1-1/0 51/0 914/0 | DNP 3-6/0 DNP DNP 1-3/0 DNP | 2-6/0 DNP - - - DNP - - 1-2/0 1-0/0 | 8-26/1 5-66/0 1-1/0 - 21/0 - 1-5/0 25/0 | 13-62/1 4-31/0 1-11/0 - - DNP - - 24/0 | DNP DNP 2-8/1 DNP - DNP - 38/0 | DNP DNP 31/0 - DNP - DNP - | DNP 4-19/0 3-19/0 1-4/0 1-3/0 - 1-1/0 DNP 22/0 | 2-7/0 DNP 3-30/0 DNP DNP - - DNP DNP 23/0 | DNP DNP 4-9/0 DNP DNP DNP | DNP 4-11/0 3-32/1 DNP DNP - - DNP | PITT | LIVA |
| Pimpleton, K WR Murphy, H WR Clark, J WR Grimsley, H WR Carroll, C.J. WR TEAM RECEIVING PLAYER | 17-127/0 23-115/2 1-4/0 1-3/0 3-2/0 1-1/0 51/0 914/0 NO-YDS/TD | DNP 3-6/0 DNP DNP 1-3/0 DNP | 2-6/0 DNP - - DNP - 1-2/0 1-0/0 | 8-26/1 5-66/0 1-1/0 - 21/0 - 1-5/0 25/0 | 13-62/1 4-31/0 1-11/0 - - - - - - - - - - - - - - - - - - - | DNP DNP 2-8/1 DNP - DNP - 38/0 - | DNP DNP 31/0 - DNP - DNP - DNP - BC | DNP 4-19/0 3-19/0 1-4/0 1-3/0 - 1-1/0 DNP 22/0 | 2-7/0 DNP 3-30/0 DNP DNP - - DNP 23/0 | DNP DNP 4-9/0 DNP DNP DNP - DNP - MIAMI | DNP 4-11/0 3-32/1 DNP DNP - - DNP | PITT | UVA |
| Pimpleton, K WR Murphy, H WR Clark, J WR Grimsley, H WR Carroll, C.J. WR TEAM RECEIVING PLAYER Phillips, C WR | 17-127/0 23-115/2 1-4/0 1-3/0 3-2/0 1-1/0 51/0 914/0 NO-YDS/TD 60-801/6 | DNP 3-6/0 DNP DNP 1-3/0 DNP | 2-6/0 DNP DNP 1-2/0 1-0/0 DEL 6-90/1 | 8-26/1 5-66/0 1-1/0 - 21/0 - 1-5/0 25/0 ECU 14-189/3 | 13-62/1 4-31/0 1-11/0 - - DNP - 24/0 ODU 7-106/0 | DNP DNP 2-8/1 DNP - DNP - 38/0 - CU 7-74/0 | DNP DNP 31/0 - DNP - DNP - DNP - DNP - DNP - DNP - | DNP 4-19/0 3-19/0 1-4/0 1-3/0 - 1-1/0 DNP 22/0 UNC 5-49/1 | 2-7/0 DNP 3-30/0 DNP DNP DNP DNP 23/0 DUKE 4-35/0 | DNP DNP 4-9/0 DNP DNP DNP DNP DNP TOTAL | DNP 4-11/0 3-32/1 DNP DNP DNP | PITT | UVA |
| Pimpleton, K WR Murphy, H WR Clark, J WR Grimsley, H WR Carroll, C.J. WR TEAM RECEIVING PLAYER | 17-127/0 23-115/2 1-4/0 1-3/0 3-2/0 1-1/0 51/0 914/0 NO-YDS/TD | DNP 3-6/0 DNP DNP 1-3/0 DNP | 2-6/0 DNP - - DNP - 1-2/0 1-0/0 | 8-26/1 5-66/0 1-1/0 - 21/0 - 1-5/0 25/0 | 13-62/1 4-31/0 1-11/0 - - - - - - - - - - - - - - - - - - - | DNP DNP 2-8/1 DNP - DNP - 38/0 - | DNP DNP 31/0 - DNP - DNP - DNP - BC | DNP 4-19/0 3-19/0 1-4/0 1-3/0 - 1-1/0 DNP 22/0 | 2-7/0 DNP 3-30/0 DNP DNP - - DNP 23/0 | DNP DNP 4-9/0 DNP DNP DNP - DNP - MIAMI | DNP 4-11/0 3-32/1 DNP DNP - - DNP | PITT | UVA |
| Pimpleton, K WR Murphy, H WR Clark, J WR Grimsley, H WR Carroll, C.J. WR TEAM RECEIVING PLAYER Phillips, C WR Savoy, S WR | 17-127/0 23-115/2 1-4/0 1-3/0 3-2/0 1-1/0 51/0 914/0 NO-YDS/TD 60-801/6 37-447/4 | DNP 3-6/0 DNP DNP 1-3/0 DNP | 2-6/0 DNP DNP 1-2/0 1-0/0 DEL 6-90/1 | 8-26/1 5-66/0 1-1/0 - 21/0 - 1-5/0 25/0 ECU 14-189/3 4-30/1 | 13-62/1 4-31/0 1-11/0 - - - DNP - - 24/0 ODU 7-106/0 2-28/0 | DNP DNP 2-8/1 DNP - DNP - 38/0 - CU 7-74/0 4-35/1 | DNP DNP 31/0 DNP - DNP DNP DNP DNP | DNP 4-19/0 3-19/0 1-4/0 1-3/0 - 1-1/0 DNP 22/0 UNC 5-49/1 1-23/0 | 2-7/0 DNP 3-30/0 DNP DNP DNP DNP 23/0 DUKE 4-35/0 2-28/1 | DNP DNP 4-9/0 DNP DNP DNP DNP DNP DNP - 4-39/0 | DNP 4-11/0 3-32/1 DNP DNP DNP | PITT | UVA |
| Pimpleton, K WR Murphy, H WR Clark, J WR Grimsley, H WR Carroll, C.J. WR TEAM RECEIVING PLAYER Phillips, C WR Savoy, S WR Kumah, E WR | 17-127/0 23-115/2 1-4/0 1-3/0 3-2/0 1-1/0 51/0 914/0 NO-YDS/TD 60-801/6 37-447/4 19-218/1 | DNP 3-6/0 DNP DNP 1-3/0 DNP | 2-6/0 DNP DNP - 1-2/0 1-0/0 DEL 6-90/1 4-63/0 | 8-26/1 5-66/0 1-1/0 - 2-1/0 - 1-5/0 25/0 ECU 14-189/3 4-30/1 | 13-62/1 4-31/0 1-11/0 - - - DNP - - 24/0 ODU 7-106/0 2-28/0 | DNP DNP 2-8/1 DNP - DNP - 38/0 - CU 7-74/0 4-35/1 3-17/0 | DNP DNP 31/0 DNP - DNP DNP DNP - 4-53/0 | DNP 4-19/0 3-19/0 1-4/0 1-3/0 - 1-1/0 DNP 22/0 UNC 5-49/1 1-23/0 2-23/1 | 2-7/0 DNP 3-30/0 DNP DNP DNP 23/0 DUKE 4-35/0 2-28/1 1-16/0 | DNP DNP 4-9/0 DNP DNP DNP | DNP 4-11/0 3-32/1 DNP DNP DNP - GT 2-8/0 3-20/0 6-82/0 | PITT | UVA |
| Pimpleton, K WR Murphy, H WR Clark, J WR Grimsley, H WR Carroll, C.J. WR TEAM RECEIVING PLAYER Phillips, C WR Savoy, S WR Kumah, E WR McMillian, T RB Keene, D TE Cunningham, C TE | 17-127/0 23-115/2 1-4/0 1-3/0 3-2/0 1-1/0 5-1/0 9-14/0 NO-YDS/TD 60-801/6 37-447/4 19-218/1 11-170/3 10-167/0 7-130/0 | DNP 3-6/0 DNP DNP 1-3/0 DNP | 2-6/0 DNP | 8-26/1 5-66/0 1-1/0 21/0 - 1-5/0 25/0 ECU 14-189/3 4-30/1 - 1-70/1 1-14/0 | 13-62/1 4-31/0 1-11/0 | DNP DNP 2-8/1 DNP - DNP - 38/0 - CU 7-74/0 4-35/1 3-17/0 2-7/0 2-4/0 | DNP DNP 31/0 DNP - DNP - DNP DNP - 1-11/0 9-139/1 4-53/0 1-13/0 4-66/0 | DNP 4-19/0 3-19/0 1-4/0 1-3/0 - 1-1/0 DNP 22/0 UNC 5-49/1 1-23/0 2-23/1 1-4/1 | 2-7/0 DNP 3-30/0 DNP DNP DNP DNP 23/0 DUKE 4-35/0 2-28/1 1-16/0 1-27/0 1-40/0 3-48/0 | DNP DNP 4-9/0 DNP DNP DNP DNP | DNP 4-11/0 3-32/1 DNP DNP DNP | PITT | UVA |
| Pimpleton, K WR Murphy, H WR Clark, J WR Grimsley, H WR Carroll, C.J. WR TEAM RECEIVING PLAYER Phillips, C WR Savoy, S WR Kumah, E WR McMillian, T RB Keene, D TE Cunningham, C TE Murphy, H WR | 17-127/0 23-115/2 1-4/0 1-3/0 3-2/0 1-1/0 5-1/0 9-14/0 NO-YDS/TD 60-801/6 37-447/4 19-218/1 11-170/3 10-167/0 7-130/0 9-129/0 | DNP 3-6/0 DNP DNP 1-3/0 DNP | 2-6/0 DNP DNP - 1-2/0 1-0/0 DEL 6-90/1 4-63/0 - 1-4/1 - DNP | 8-26/1 5-66/0 1-1/0 21/0 - 1-5/0 25/0 ECU 14-189/3 4-30/1 - 1-70/1 1-14/0 - 2-29/0 | 13-62/1 4-31/0 1-11/0 | DNP DNP 2-8/1 DNP DNP 38/0 CU 7-74/0 4-35/1 3-17/0 2-4/0 3-43/0 | DNP DNP 31/0 DNP - DNP DNP 1-11/0 9-139/1 4-53/0 1-13/0 4-66/0 - 3-40/0 | DNP 4-19/0 3-19/0 1-4/0 1-3/0 | 2-7/0 DNP 3-30/0 DNP DNP DNP DNP 23/0 DUKE 4-35/0 2-28/1 1-16/0 1-27/0 1-40/0 3-48/0 DNP | DNP DNP 4-9/0 DNP DNP DNP | DNP 4-11/0 3-32/1 DNP DNP DNP | PITT | UVA |
| Pimpleton, K WR Murphy, H WR Clark, J WR Grimsley, H WR Carroll, C.J. WR TEAM RECEIVING PLAYER Phillips, C WR Savoy, S WR Kumah, E WR McMillian, T RB Keene, D TE Cunningham, C TE Murphy, H WR Carroll, C.J. WR | 17-127/0 23-115/2 1-4/0 1-3/0 3-2/0 1-1/0 51/0 914/0 NO-YDS/TD 60-801/6 37-447/4 19-218/1 11-170/3 10-167/0 7-130/0 9-129/0 10-124/1 | DNP 3-6/0 DNP DNP 1-3/0 DNP | 2-6/0 DNP DNP - 1-2/0 1-0/0 DEL 6-90/1 4-63/0 - 1-4/1 - DNP 3-56/0 | 8-26/1 5-66/0 1-1/0 - 2-1/0 - 1-5/0 25/0 ECU 14-189/3 4-30/1 - 1-70/1 1-14/0 2-29/0 | 13-62/1 4-31/0 1-11/0 | DNP DNP 2-8/1 DNP | DNP DNP 31/0 DNP - DNP - DNP DNP 3-40/0 DNP | DNP 4-19/0 3-19/0 1-4/0 1-3/0 - 1-1/0 DNP 22/0 UNC 5-49/1 1-23/0 2-23/1 1-4/1 1-33/0 - DNP | 2-7/0 DNP 3-30/0 DNP DNP DNP DNP 23/0 DUKE 4-35/0 2-28/1 1-16/0 1-27/0 1-40/0 3-48/0 DNP DNP | DNP DNP 4-9/0 DNP DNP DNP | DNP 4-11/0 3-32/1 DNP DNP DNP | PITT | UVA |
| Pimpleton, K WR Murphy, H WR Clark, J WR Grimsley, H WR Carroll, C.J. WR TEAM RECEIVING PLAYER Phillips, C WR Savoy, S WR Kumah, E WR McMillian, T RB Keene, D TE Cunningham, C TE Murphy, H WR Carroll, C.J. WR Clark, J WR | 17-127/0 23-115/2 1-4/0 1-3/0 3-2/0 1-1/0 51/0 914/0 NO-YDS/TD 60-801/6 37-447/4 19-218/1 11-170/3 10-167/0 7-130/0 9-129/0 10-124/1 6-80/0 | DNP 3-6/0 DNP DNP 1-3/0 DNP | 2-6/0 DNP DNP - 1-2/0 1-0/0 DEL 6-90/1 4-63/0 - 1-4/1 - DNP | 8-26/1 5-66/0 1-1/0 21/0 - 1-5/0 25/0 ECU 14-189/3 4-30/1 - 1-70/1 1-14/0 - 2-29/0 | 13-62/1 4-31/0 1-11/0 | DNP DNP 2-8/1 DNP | DNP DNP 31/0 DNP - DNP DNP 1-11/0 9-139/1 4-53/0 1-13/0 4-66/0 - 3-40/0 DNP DNP | DNP 4-19/0 3-19/0 1-4/0 1-3/0 - 1-1/0 DNP 22/0 UNC 5-49/1 1-23/0 2-23/1 1-4/1 1-33/0 - DNP 2-22/0 | 2-7/0 DNP 3-30/0 DNP DNP DNP 23/0 DUKE 4-35/0 2-28/1 1-16/0 1-27/0 1-40/0 3-48/0 DNP DNP DNP | DNP DNP 4-9/0 DNP DNP DNP DNP DNP DNP MIAMI 7-101/0 4-39/0 2-22/0 12/0 2-17/0 DNP DNP DNP DNP | DNP 4-11/0 3-32/1 DNP DNP DNP 2-8/0 3-20/0 6-82/0 2-44/0 DNP DNP | PITT | UVA |
| Pimpleton, K WR Murphy, H WR Clark, J WR Grimsley, H WR Carroll, C.J. WR TEAM RECEIVING PLAYER Phillips, C WR Savoy, S WR Kumah, E WR McMillian, T RB Keene, D TE Cunningham, C TE Murphy, H WR Carroll, C.J. WR Clark, J WR Peoples, S RB | NO-YDS/TD 60-801/6 7-130/0 9-14/0 NO-YDS/TD 60-801/6 37-447/4 19-218/1 11-170/3 10-167/0 9-129/0 10-124/1 6-80/0 4-79/2 | DNP 3-6/0 DNP DNP 1-3/0 DNP 1-3/0 DNP | 2-6/0 DNP DNP - 1-2/0 1-0/0 DEL 6-90/1 4-63/0 - 1-4/1 - DNP 3-56/0 1-8/0 | 8-26/1 5-66/0 1-1/0 - 21/0 - 1-5/0 25/0 ECU 14-189/3 4-30/1 - 1-70/1 1-14/0 - 2-29/0 1-34/0 | 13-62/1 4-31/0 1-11/0 DNP - 24/0 ODU 7-106/0 2-28/0 1-5/0 - 1-10/0 1-26/0 1-17/0 2-10/1 DNP 3-73/2 | DNP DNP 2-8/1 DNP | DNP DNP 31/0 DNP DNP DNP 1-11/0 9-139/1 4-53/0 1-13/0 4-66/0 3-40/0 DNP DNP DNP | DNP 4-19/0 3-19/0 1-4/0 1-3/0 - 1-1/0 DNP 22/0 UNC 5-49/1 1-23/0 2-23/1 1-4/1 1-33/0 - DNP 2-22/0 DNP | 2-7/0 DNP 3-30/0 DNP DNP DNP DNP 23/0 DUKE 4-35/0 2-28/1 1-16/0 1-27/0 1-40/0 3-48/0 DNP DNP | DNP DNP 4-9/0 DNP DNP DNP DNP DNP DNP | DNP 4-11/0 3-32/1 DNP | PITT | UVA |
| Pimpleton, K WR Murphy, H WR Clark, J WR Grimsley, H WR Carroll, C.J. WR TEAM RECEIVING PLAYER Phillips, C WR Savoy, S WR Kumah, E WR McMillian, T RB Keene, D TE Cunningham, C TE Murphy, H WR Carroll, C.J. WR Clark, J WR Peoples, S RB McClease, D RB | 17-127/0 23-115/2 1-4/0 1-3/0 3-2/0 1-1/0 5-1/0 9-14/0 NO-YDS/TD 60-801/6 37-447/4 19-218/1 11-170/3 10-167/0 7-130/0 9-129/0 10-124/1 6-80/0 4-79/2 8-57/0 | DNP 3-6/0 DNP DNP 1-3/0 DNP | 2-6/0 DNP DNP - 1-2/0 1-0/0 DEL 6-90/1 4-63/0 - 1-4/1 - DNP 3-56/0 1-8/0 1-1/0 | 8-26/1 5-66/0 1-1/0 21/0 - 1-5/0 25/0 ECU 14-189/3 4-30/1 - 1-70/1 1-14/0 - 2-29/0 - 1-34/0 - 1-15/0 | 13-62/1 4-31/0 1-11/0 | DNP DNP 2-8/1 DNP DNP 38/0 CU 7-74/0 4-35/1 3-17/0 2-7/0 2-4/0 3-43/0 DNP DNP DNP 2-14/0 | DNP DNP 31/0 | DNP 4-19/0 3-19/0 1-4/0 1-3/0 1-10 DNP 22/0 UNC 5-49/1 1-23/0 2-23/1 1-4/1 1-33/0 - DNP DNP 2-22/0 DNP DNP | 2-7/0 DNP 3-30/0 DNP DNP DNP DNP 23/0 DUKE 4-35/0 2-28/1 1-16/0 1-27/0 1-40/0 3-48/0 DNP DNP DNP | DNP DNP 4-9/0 DNP DNP DNP DNP DNP DNP DNP DNP 2-17/0 DNP DNP DNP DNP DNP DNP 2-16/0 DNP 2-4/0 | DNP 4-11/0 3-32/1 DNP DNP | PITT | UVA |
| Pimpleton, K WR Murphy, H WR Clark, J WR Grimsley, H WR Carroll, C.J. WR TEAM RECEIVING PLAYER Phillips, C WR Savoy, S WR Kumah, E WR McMillian, T RB Keene, D TE Cunningham, C TE Murphy, H WR Carroll, C.J. WR Clark, J WR Peoples, S RB McClease, D RB Fox, C RB | 17-127/0 23-115/2 1-4/0 1-3/0 3-2/0 1-1/0 51/0 914/0 NO-YDS/TD 60-801/6 37-447/4 19-218/1 11-170/3 10-167/0 7-130/0 9-129/0 10-124/1 6-80/0 4-79/2 8-57/0 5-33/0 | DNP 3-6/0 DNP DNP 1-3/0 DNP | 2-6/0 DNP DNP - 1-2/0 1-0/0 DEL 6-90/1 4-63/0 - 1-4/1 - DNP 3-56/0 1-8/0 DNP | 8-26/1 5-66/0 1-1/0 21/0 - 1-5/0 25/0 ECU 14-189/3 4-30/1 - 1-70/1 1-14/0 - 2-29/0 - 1-34/0 - 1-15/0 | 13-62/1 4-31/0 1-11/0 | DNP DNP 2-8/1 DNP | DNP DNP 31/0 | DNP 4-19/0 3-19/0 1-4/0 1-3/0 | 2-7/0 DNP 3-30/0 DNP DNP DNP DNP 23/0 DUKE 4-35/0 2-28/1 1-16/0 1-27/0 1-40/0 3-48/0 DNP DNP - 1-6/0 - 1-6/0 | DNP DNP 4-9/0 DNP 2-16/0 DNP 2-4/0 DNP | DNP 4-11/0 3-32/1 DNP DNP DNP | PITT | UVA |
| Pimpleton, K WR Murphy, H WR Clark, J WR Grimsley, H WR Carroll, C.J. WR TEAM RECEIVING PLAYER Phillips, C WR Savoy, S WR Kumah, E WR McMillian, T RB Keene, D TE Cunningham, C TE Murphy, H WR Carroll, C.J. WR Clark, J WR Peoples, S RB McClease, D RB Fox, C RB Denmark, S WR | 17-127/0 23-115/2 1-4/0 1-3/0 3-2/0 1-1/0 51/0 914/0 NO-YDS/TD 60-801/6 37-447/4 19-218/1 11-170/3 10-167/0 7-130/0 9-129/0 10-124/1 6-80/0 4-79/2 8-57/0 5-33/0 2-28/1 | DNP 3-6/0 DNP DNP 1-3/0 DNP | 2-6/0 DNP DNP - 1-2/0 1-0/0 DEL 6-90/1 4-63/0 - 1-4/1 - DNP 3-56/0 1-8/0 - 1-1/0 DNP DNP | 8-26/1 5-66/0 1-1/0 - 2-1/0 - 1-5/0 25/0 ECU 14-189/3 4-30/1 - 1-70/1 1-14/0 - 2-29/0 - 1-34/0 - 1-15/0 | 13-62/1 4-31/0 1-11/0 | DNP DNP 2-8/1 DNP | DNP DNP 31/0 DNP DNP DNP BC 1-11/0 9-139/1 4-53/0 1-13/0 4-66/0 DNP DNP DNP DNP DNP DNP DNP | DNP 4-19/0 3-19/0 1-4/0 1-3/0 | 2-7/0 DNP 3-30/0 DNP DNP DNP DNP 23/0 DUKE 4-35/0 2-28/1 1-16/0 1-27/0 1-40/0 3-48/0 DNP DNP DNP | DNP DNP 4-9/0 DNP DNP DNP | DNP 4-11/0 3-32/1 DNP DNP | PITT | UVA |
| Pimpleton, K WR Murphy, H WR Clark, J WR Grimsley, H WR Carroll, C.J. WR TEAM RECEIVING PLAYER Phillips, C WR Savoy, S WR Kumah, E WR McMillian, T RB Keene, D TE Cunningham, C TE Murphy, H WR Carroll, C.J. WR Clark, J WR Peoples, S RB McClease, D RB Fox, C RB | 17-127/0 23-115/2 1-4/0 1-3/0 3-2/0 1-1/0 51/0 914/0 NO-YDS/TD 60-801/6 37-447/4 19-218/1 11-170/3 10-167/0 7-130/0 9-129/0 10-124/1 6-80/0 4-79/2 8-57/0 5-33/0 | DNP 3-6/0 DNP DNP 1-3/0 DNP | 2-6/0 DNP DNP - 1-2/0 1-0/0 DEL 6-90/1 4-63/0 - 1-4/1 - DNP 3-56/0 1-8/0 DNP | 8-26/1 5-66/0 1-1/0 21/0 - 1-5/0 25/0 ECU 14-189/3 4-30/1 - 1-70/1 1-14/0 - 2-29/0 - 1-34/0 - 1-15/0 | 13-62/1 4-31/0 1-11/0 | DNP DNP 2-8/1 DNP | DNP DNP 31/0 | DNP 4-19/0 3-19/0 1-4/0 1-3/0 | 2-7/0 DNP 3-30/0 DNP DNP DNP DNP 23/0 DUKE 4-35/0 2-28/1 1-16/0 1-27/0 1-40/0 3-48/0 DNP DNP - 1-6/0 - 1-6/0 | DNP DNP 4-9/0 DNP 2-16/0 DNP 2-4/0 DNP | DNP 4-11/0 3-32/1 DNP DNP DNP | PITT | UVA |







DEFENSIVE GAME-BY-GAME

| TOTAL TACKLES | 114.4 | TOT | 14/1/11 | DEL | ECH | ODII | CII | BC. | LING | DUVE | BALA BAL | CT | DITT | UVA |
|--|---|--|--|--|---|--|---|---------------------------------------|--|---|--|---|------|-----|
| PLAYER Edmunds, Tr LB | UA-A 44-42 | TOT 86 | WVU 5-2 | DEL 6-8 | 3-3 | ODU 2-4 | 2-7 | BC 6-2 | UNC 4-4 | 2-8 | MIAMI 8-1 | GT 6-3 | PITT | UVA |
| Motuapuaka, A LB | 36-39 | 75 | 9-3 | 1-7 | 3-3 | 2-4 | 5-4 | 2-4 | 2-7 | 2-6 | 3-1 | 7-5 | | |
| Reynolds, M DB | 40-25 | 65 | 5-1 | 5-6 | 6-4 | 4-1 | 2-3 | 4-5 | 2-7 | 4-2 | 3-0 | 5-1 | | |
| Edmunds, Te | 29-30 | 59 | 6-1 | 4-4 | 3-0 | 1-1 | 2-8 | 3-4 | 3-5 | 4-4 | 2-1 | 1-2 | | |
| Floyd, R DB | 30-23 | 53 | 4-1 | 5-5 | 0-1 | 1-3 | 6-4 | 2-3 | 4-3 | 3-3 | 3-0 | 2-0 | | |
| Hill, T DE | 19-20 | 39 | 2-2 | 1-2 | 2-1 | 1-0 | 4-2 | 1-4 | 1-5 | 2-3 | 2-0 | 3-1 | | |
| Walker, R DT | 15-19 | 34 | 1-1 | 2-2 | 0-1 | 1-4 | 1-3 | 3-3 | 1-3 | 3-1 | 1-1 | 2-0 | | |
| Settle, T DT | 16-13 | 29 | 2-0 | 1-0 | 1-0 | 1-2 | 1-5 | 3-2 | 2-3 | 0-1 | 4-0 | 1-0 | | |
| Mihota, V DL | 9-14 | 23 | 1-0 | 1-3 | 0-1 | 1-1 | 1-1 | 1-3 | 0-1 | 0-2 | 2-1 | 2-1 | | |
| Alexander, A CB | 20-2 | 22 | 9-0 | 3-2 | DNP | DNP | 2-0 | 2-0 | _ | 1-0 | 3-0 | DNP | | |
| Shegog, A LB | 13-6 | 19 | 1-1 | - | 2-0 | - | - | 0-1 | 2-0 | 0-1 | - | 8-3 | | |
| Facyson, B CB | 11-5 | 16 | 0-1 | _ | 0-1 | 2-2 | 2-1 | 1-0 | 1-0 | 3-0 | 1-0 | 1-0 | | |
| Hewitt, J DT | 6-7 | 13 | - | 0-1 | 1-2 | 1-2 | DNP | - | 2-0 | 0-1 | 0-1 | 2-0 | | |
| Gaines, H DE | 8-4 | 12 | 1-1 | _ | 1-0 | - | DNP | 0-1 | 2-0 | 1-2 | 1-0 | 2-0 | | |
| Stroman, G DB | 4-5 | 9 | 0-2 | 1-0 | 1-0 | 0-1 | - | 0-1 | 0-1 | 1-0 | - | 1-0 | | |
| Deablo, D DB | 6-2 | 8 | 6-0 | 0-1 | 0-1 | - | DNP | DNP | DNP | DNP | DNP | DNP | | |
| Newsome, D DB | 4-2 | 6 | - | 1-0 | 0-1 | - | 0-1 | - | 1-0 | - | - | 2-0 | | |
| Huelskamp, S LB | 4-2 | 6 | - | - | 3-0 | - | - | 0-2 | - | - | - | 1-0 | | |
| Watts, B DB | 4-1 | 5 | - | - | 1-1 | 1-0 | - | - | - | 1-0 | - | 1-0 | | |
| Belmar, E DL | 2-2 | 4 | - | | - | - | 0-1 | 0-1 | 1-0 | - | 1-0 | DNP | | |
| Burke, X DL | 0-3 | 3 | DNP | DNP | 0-1 | - | DNP | 0-1 | 0-1 | - | - | DNP | | |
| Keene, D | 0-2 | 2 | - | - | - | - | - | 0-1 | 0-1 | - | - | - | | |
| Slye, Joey | 1-1 | 2 | - | - | 1-0 | - | - | 0-1 | - | - | - | - | | |
| Ladler, K DB | 1-1 | 2 | - | - | 1-1 | - | - | - | - | - | - | - | | |
| Taylor, J DE | 1-1 | 2 | - | 1-0 | 0-1 | - | DNP | DNP | | DNP | DNP | - | | |
| McMillian, T | 2-0 | 2 | - | - | - | - | - | - | - | - | 2-0 | - | | |
| Quillen, J DB | 1-1 | 2 | DNP | DNP | - | - | - | 0-1 | 1-0 | - | | - | | |
| Rivers, D LB | 0-1 | 1 | DNP | DNP | - | DNP | DNP | - | 0-1 | DNP | DNP | - | | |
| Hunter, D DB | 0-1 | 1 | - | - | - | DNP | DNP | | 0-1 | - | | | | |
| Nijman, Y | 0-1 | 1 | - | - | - | - | - | 0-1 | | - | DNP | DNP | | |
| Jackson, J | 1-0 | 1 | - DND | - | - | - | - DND | - DND | - DND | - DND | 1-0 | - DND | | |
| | • • | | DNP | - | 0-1 | - | DNP | DNP | DNP | DNP | DNP | DNP | | |
| Minor, R DL | 0-1 | 1 | | DAID | DND | | | | | | | | | |
| Minor, R DL Deluliis, D | 0-1 | 1 | DNP | DNP | DNP | DNP | DNP | 0-1 | DNP | DNP | DNP | DNP | | |
| Minor, R DL Deluliis, D Osterloh, P | 0-1 1-0 | 1 | DNP DNP | DNP | DNP | DNP | DNP | DNP | - | - | 1-0 | - | | |
| Minor, R DL Deluliis, D | 0-1 | 1 | DNP | | | | | | | | | | | |
| Minor, R DL Deluliis, D Osterloh, P | 0-1 1-0 | 1 | DNP DNP | DNP | DNP | DNP | DNP | DNP | - | - | 1-0 | - | | |
| Minor, R DL Deluliis, D Osterloh, P Skeens, T SACKS PLAYER | 0-1 1-0 0-1 | 1 1 1 | DNP DNP | DNP 0-1 DEL | DNP DNP | DNP DNP | DNP - | DNP DNP | UNC | DNP DUKE | 1-0 | - GT | PITT | UVA |
| Minor, R DL Deluliis, D Osterloh, P Skeens, T SACKS PLAYER Hill, T DE | 0-1 1-0 0-1 UA-A 3-1 | 1 1 1 TOT 3.5 | DNP DNP - WVU | DNP 0-1 | DNP DNP | DNP DNP | DNP - CU 1.0-7 | DNP DNP | - - UNC 1.0-11 | - DNP | 1-0 DNP | - | PITT | UVA |
| Minor, R DL Deluliis, D Osterloh, P Skeens, T SACKS PLAYER Hill, T DE Settle, T DT | 0-1 1-0 0-1 UA-A 3-1 2-2 | 1 1 1 TOT 3.5 3.0 | DNP DNP - - - 1.0-4 | DNP 0-1 DEL | DNP DNP | DNP DNP | CU 1.0-7 1.0-1 | DNP DNP BC | UNC 1.0-11 1.0-10 | DNP DUKE | 1-0 DNP MIAMI | - GT | PITT | UVA |
| Minor, R DL Deluliis, D Osterloh, P Skeens, T SACKS PLAYER Hill, T DE Settle, T DT Walker, R DT | 0-1 1-0 0-1 UA-A 3-1 2-2 2-1 | 1 1 1 TOT 3.5 3.0 2.5 | DNP DNP - - - 1.0-4 | DNP 0-1 DEL - | DNP DNP ECU 1.0-9 | DNP DNP ODU | CU 1.0-7 1.0-1 | DNP DNP BC - | - - UNC 1.0-11 | DNP DUKE 0.5-4 | 1-0 DNP MIAMI | - GT - - | PITT | UVA |
| Minor, R DL Deluliis, D Osterloh, P Skeens, T SACKS PLAYER Hill, T DE Settle, T DT Walker, R DT Motuapuaka, A LB | 0-1 1-0 0-1 UA-A 3-1 2-2 2-1 2-1 | 1 1 1 1 TOT 3.5 3.0 2.5 2.5 | DNP DNP - - 1.0-4 | DNP 0-1 DEL | DNP DNP ECU 1.0-9 | DNP DNP ODU 1.0-1 | CU 1.0-7 1.0-1 | DNP DNP BC - - | UNC 1.0-11 1.0-10 1.5-10 | DNP DUKE 0.5-4 - | 1-0 DNP MIAMI 1.0-8 | - - GT - - - | PITT | UVA |
| Minor, R DL Deluliis, D Osterloh, P Skeens, T SACKS PLAYER Hill, T DE Settle, T DT Walker, R DT Motuapuaka, A LB Edmunds, Tr LB | 0-1 1-0 0-1 UA-A 3-1 2-2 2-1 2-1 2-1 | 1 1 1 1 TOT 3.5 3.0 2.5 2.5 2.5 | DNP DNP | DNP 0-1 DEL - - - 1.5-19 | DNP DNP 1.0-9 - 0.5-5 | DNP DNP ODU 1.0-1 | CU 1.0-7 1.0-1 | BC | UNC 1.0-11 1.0-10 1.5-10 | DNP DUKE 0.5-4 | 1-0 DNP MIAMI - - 1.0-8 - 1.0-4 | - - GT - - - | PITT | UVA |
| Minor, R DL Deluliis, D Osterloh, P Skeens, T SACKS PLAYER Hill, T DE Settle, T DT Walker, R DT Motuapuaka, A LB Edmunds, Tr LB Edmunds, Te | 0-1 1-0 0-1 UA-A 3-1 2-2 2-1 2-1 2-1 1-1 | 1 1 1 1 TOT 3.5 3.0 2.5 2.5 2.5 1.5 | DNP DNP 1.0-4 - 1.0-2 - | DNP 0-1 DEL 1.5-19 1.0-9 | DNP DNP 1.0-9 - - 0.5-5 | DNP DNP ODU 1.0-1 | CU 1.0-7 1.0-1 | BC | UNC 1.0-11 1.0-10 1.5-10 - 0.5-6 | DNP DUKE 0.5-4 | 1-0 DNP MIAMI 1.0-8 - 1.0-4 | - - - - - - - - | PITT | UVA |
| Minor, R DL Deluliis, D Osterloh, P Skeens, T SACKS PLAYER Hill, T DE Settle, T DT Walker, R DT Motuapuaka, A LB Edmunds, Tr LB Edmunds, Te Mihota, V DL | 0-1 1-0 0-1 UA-A 3-1 2-2 2-1 2-1 2-1 1-1 0-3 | 1 1 1 1 3.5 3.0 2.5 2.5 2.5 1.5 | DNP DNP | DNP 0-1 DEL 1.5-19 1.0-9 0.5-2 | DNP DNP 1.0-9 - - 0.5-5 | DNP DNP ODU 1.0-1 | CU 1.0-7 1.0-1 | BC | UNC 1.0-11 1.0-10 1.5-10 - 0.5-6 0.5-5 | DNP DUKE 0.5-4 0.5-3 | 1-0 DNP MIAMI 1.0-8 - 1.0-4 - | - - - - - - - - - | PITT | UVA |
| Minor, R DL Deluliis, D Osterloh, P Skeens, T SACKS PLAYER Hill, T DE Settle, T DT Walker, R DT Motuapuaka, A LB Edmunds, Tr LB Edmunds, Te Mihota, V DL Reynolds, M DB | 0-1 1-0 0-1 UA-A 3-1 2-2 2-1 2-1 2-1 1-1 0-3 0-3 | 1 1 1 3.5 3.0 2.5 2.5 2.5 1.5 1.5 | DNP DNP | DNP 0-1 DEL 1.5-19 1.0-9 0.5-2 1.0-7 | DNP DNP 1.0-9 - 0.5-5 | DNP DNP ODU 1.0-1 | CU 1.0-7 1.0-1 | BC | UNC 1.0-11 1.0-10 1.5-10 - 0.5-6 | DNP DUKE 0.5-4 0.5-3 | 1-0 DNP MIAMI 1.0-8 - 1.0-4 | - - - - - - - - - | PITT | UVA |
| Minor, R DL Deluliis, D Osterloh, P Skeens, T SACKS PLAYER Hill, T DE Settle, T DT Walker, R DT Motuapuaka, A LB Edmunds, Tr LB Edmunds, Tr LB Edmunds, V DL Reynolds, M DB Alexander, A CB | 0-1 1-0 0-1 UA-A 3-1 2-2 2-1 2-1 2-1 1-1 0-3 0-3 1-0 | 1 1 1 3.5 3.0 2.5 2.5 2.5 1.5 1.5 1.5 | DNP DNP - WVU - 1.0-4 - 1.0-2 | DNP 0-1 DEL 1.5-19 1.0-9 0.5-2 1.0-7 | DNP DNP 1.0-9 - 0.5-5 - - - DNP | DNP DNP ODU 1.0-1 DNP | CU 1.0-7 1.0-1 1.0-7 | BC | UNC 1.0-11 1.0-10 1.5-10 - 0.5-6 0.5-5 | DNP DUKE 0.5-4 0.5-3 | 1-0 DNP MIAMI 1.0-8 - 1.0-4 | - - - - - - - - - | PITT | UVA |
| Minor, R DL Deluliis, D Osterloh, P Skeens, T SACKS PLAYER Hill, T DE Settle, T DT Walker, R DT Motuapuaka, A LB Edmunds, Tr LB Edmunds, Te Mihota, V DL Reynolds, M DB Alexander, A CB Gaines, H DE | 0-1 1-0 0-1 UA-A 3-1 2-2 2-1 2-1 2-1 1-1 0-3 0-3 1-0 | 1 1 1 3.5 3.0 2.5 2.5 2.5 1.5 1.5 1.0 | DNP DNP - WVU - 1.0-4 - 1.0-2 | DNP 0-1 DEL 1.5-19 1.0-9 0.5-2 1.0-7 | DNP DNP 1.0-9 - - 0.5-5 - - - DNP | DNP DNP ODU 1.0-1 DNP - DNP | CU 1.0-7 1.0-1 - - - - 1.0-7 DNP | BC | UNC 1.0-11 1.0-10 1.5-10 - 0.5-6 0.5-5 0.5-5 - 1.0-9 | DNP DUKE 0.5-4 0.5-3 | 1-0 DNP MIAMI 1.0-8 - 1.0-4 | - GT | PITT | UVA |
| Minor, R DL Deluliis, D Osterloh, P Skeens, T SACKS PLAYER Hill, T DE Settle, T DT Walker, R DT Motuapuaka, A LB Edmunds, Tr LB Edmunds, Tr LB Edmunds, V DL Reynolds, M DB Alexander, A CB | 0-1 1-0 0-1 UA-A 3-1 2-2 2-1 2-1 2-1 1-1 0-3 0-3 1-0 | 1 1 1 3.5 3.0 2.5 2.5 2.5 1.5 1.5 1.5 | DNP DNP - WVU - 1.0-4 - 1.0-2 | DNP 0-1 DEL 1.5-19 1.0-9 0.5-2 1.0-7 | DNP DNP 1.0-9 - 0.5-5 - - - DNP | DNP DNP ODU 1.0-1 DNP | CU 1.0-7 1.0-1 1.0-7 | BC | UNC 1.0-11 1.0-10 1.5-10 - 0.5-6 0.5-5 | DNP DUKE 0.5-4 0.5-3 | 1-0 DNP MIAMI 1.0-8 - 1.0-4 | - - - - - - - - - | PITT | UVA |
| Minor, R DL Deluliis, D Osterloh, P Skeens, T SACKS PLAYER Hill, T DE Settle, T DT Walker, R DT Motuapuaka, A LB Edmunds, Tr LB Edmunds, Te Mihota, V DL Reynolds, M DB Alexander, A CB Gaines, H DE Deablo, D DB | 0-1 1-0 0-1 UA-A 3-1 2-2 2-1 2-1 2-1 1-1 0-3 0-3 1-0 | 1 1 1 3.5 3.0 2.5 2.5 2.5 1.5 1.5 1.0 | DNP DNP - WVU - 1.0-4 - 1.0-2 | DNP 0-1 DEL 1.5-19 1.0-9 0.5-2 1.0-7 | DNP DNP 1.0-9 - - 0.5-5 - - - DNP | DNP DNP ODU 1.0-1 DNP - DNP | CU 1.0-7 1.0-1 - - - - 1.0-7 DNP | BC | UNC 1.0-11 1.0-10 1.5-10 - 0.5-6 0.5-5 0.5-5 - 1.0-9 | DNP DUKE 0.5-4 0.5-3 | 1-0 DNP MIAMI 1.0-8 - 1.0-4 | - GT | PITT | UVA |
| Minor, R DL Deluliis, D Osterloh, P Skeens, T SACKS PLAYER Hill, T DE Settle, T DT Walker, R DT Motuapuaka, A LB Edmunds, Tr LB Edmunds, Te Mihota, V DL Reynolds, M DB Alexander, A CB Gaines, H DE | 0-1 1-0 0-1 UA-A 3-1 2-2 2-1 2-1 2-1 1-1 0-3 0-3 1-0 | 1 1 1 3.5 3.0 2.5 2.5 2.5 1.5 1.5 1.0 | DNP DNP - WVU - 1.0-4 - 1.0-2 | DNP 0-1 DEL 1.5-19 1.0-9 0.5-2 1.0-7 | DNP DNP 1.0-9 - - 0.5-5 - - - DNP | DNP DNP ODU 1.0-1 DNP - DNP | CU 1.0-7 1.0-1 - - - - 1.0-7 DNP | BC | UNC 1.0-11 1.0-10 1.5-10 - 0.5-6 0.5-5 0.5-5 - 1.0-9 | DNP DUKE 0.5-4 0.5-3 | 1-0 DNP MIAMI 1.0-8 - 1.0-4 | - GT | PITT | UVA |
| Minor, R DL Deluliis, D Osterloh, P Skeens, T SACKS PLAYER Hill, T DE Settle, T DT Walker, R DT Motuapuaka, A LB Edmunds, Tr LB Edmunds, Tr LB Edmunds, To DL Reynolds, M DB Alexander, A CB Gaines, H DE Deablo, D DB TACKLES FOR LOSS | 0-1 1-0 0-1 UA-A 3-1 2-2 2-1 2-1 2-1 1-1 0-3 0-3 1-0 1-0 | 1 1 1 3.5 3.0 2.5 2.5 2.5 1.5 1.5 1.0 1.0 | DNP DNP - WVU - 1.0-4 1.0-2 | DNP 0-1 DEL 1.5-19 1.0-9 0.5-2 1.0-7 | DNP DNP 1.0-9 - 0.5-5 - - DNP - 0.5-5 | DNP DNP | CU 1.0-7 1.0-1 - - - 1.0-7 DNP | BC DNP | UNC 1.0-11 1.0-10 1.5-10 - 0.5-6 0.5-5 0.5-5 0.5-6 DNP | DNP DUKE 0.5-4 0.5-3 - DNP | 1-0 DNP MIAMI - 1.0-8 - 1.0-4 DNP | - GT | | |
| Minor, R DL Deluliis, D Osterloh, P Skeens, T SACKS PLAYER Hill, T DE Settle, T DT Walker, R DT Motuapuaka, A LB Edmunds, Tr LB Edmunds, Te Mihota, V DL Reynolds, M DB Alexander, A CB Gaines, H DE Deablo, D DB TACKLES FOR LOSS PLAYER | 0-1 1-0 0-1 UA-A 3-1 2-2 2-1 2-1 1-1 0-3 0-3 1-0 0-1 | 1 1 1 3.5 3.0 2.5 2.5 2.5 1.5 1.5 1.0 1.0 | DNP DNP - WVU - 1.0-4 - 1.0-2 | DNP 0-1 DEL 1.5-19 1.0-9 0.5-2 1.0-7 DEL | DNP DNP 1.0-9 - 0.5-5 - - DNP - 0.5-5 | DNP DNP ODU 1.0-1 DNP - ODU - ODU | CU 1.0-7 1.0-1 1.0-7 DNP DNP CU | DNP DNP BC DNP DNP | UNC 1.0-11 1.0-10 1.5-10 - 0.5-6 0.5-5 0.5-5 - 1.0-9 DNP | DUKE 0.5-4 0.5-3 - DNP | 1-0 DNP MIAMI 1.0-8 - 1.0-4 DNP | - GT | | |
| Minor, R DL Deluliis, D Osterloh, P Skeens, T SACKS PLAYER Hill, T DE Settle, T DT Walker, R DT Motuapuaka, A LB Edmunds, Tr LB Edmunds, Te Mihota, V DL Reynolds, M DB Alexander, A CB Gaines, H DE Deablo, D DB TACKLES FOR LOSS PLAYER Settle, T DT | 0-1 1-0 0-1 UA-A 3-1 2-2 2-1 2-1 1-1 0-3 0-3 1-0 0-1 UA-A 8-5 | 1 1 1 3.5 3.0 2.5 2.5 2.5 1.5 1.0 1.0 0.5 | DNP DNP - WVU - 1.0-4 | DNP 0-1 DEL 1.5-19 1.0-9 0.5-2 1.0-7 DEL 1.0-1 | DNP DNP ECU 1.0-9 - 0.5-5 DNP - 0.5-5 ECU | DNP DNP ODU 1.0-1 DNP - ODU - ODU | CU 1.0-7 1.0-1 1.0-7 DNP DNP CU | DNP DNP BC | UNC 1.0-11 1.0-10 1.5-10 0.5-6 0.5-5 0.5-5 0.5-5 UNC - 1.0-9 UNC 3.5-17 | DUKE 0.5-4 0.5-3 DNP | 1-0 DNP MIAMI 1.0-8 - 1.0-4 DNP MIAMI 1.0-1 | - GT | | |
| Minor, R DL Deluliis, D Osterloh, P Skeens, T SACKS PLAYER Hill, T DE Settle, T DT Walker, R DT Motuapuaka, A LB Edmunds, Tr LB Edmunds, Tr LB Edmunds, T ACB Gaines, H DE Deablo, D DB TACKLES FOR LOSS PLAYER Settle, T DT Walker, R DT | 0-1 1-0 0-1 UA-A 3-1 2-2 2-1 2-1 1-1 0-3 0-3 1-0 1-0 0-1 UA-A 8-5 6-6 | 1 1 1 3.5 3.0 2.5 2.5 1.5 1.5 1.0 0.5 | DNP DNP - 1.0-4 0.5-2 | DNP 0-1 DEL 1.5-19 1.0-9 0.5-2 1.0-7 DEL 1.0-1 0.5-1 | DNP DNP ECU 1.0-9 - 0.5-5 DNP - 0.5-5 ECU - 0.5-1 | DNP DNP ODU 1.0-1 DNP ODU | CU 1.0-7 1.0-1 1.0-7 DNP DNP CU 1.5-5 | DNP DNP BC | UNC 1.0-11 1.0-10 1.5-10 - 0.5-6 0.5-5 0.5-5 0.5-5 UNC 3.5-17 1.5-10 | DUKE 0.5-4 0.5-3 - DNP DUKE - 1.0-3 | 1-0 DNP MIAMI 1.0-8 - 1.0-4 DNP MIAMI 1.0-1 1.5-8 | - GT | | |
| Minor, R DL Deluliis, D Osterloh, P Skeens, T SACKS PLAYER Hill, T DE Settle, T DT Motuapuaka, A LB Edmunds, Tr LB Edmunds, Te Mihota, V DL Reynolds, M DB Alexander, A CB Gaines, H DE Deablo, D DB TACKLES FOR LOSS PLAYER Settle, T DT Walker, R DT Reynolds, M DB Alexander, A CB Gaines, H DE Deablo, D DB | 0-1 1-0 0-1 UA-A 3-1 2-2 2-1 2-1 1-1 0-3 0-3 1-0 0-1 UA-A 8-5 6-6 6-6 7-3 5-7 | 1 1 1 3.5 3.0 2.5 2.5 2.5 1.5 1.0 1.0 0.5 | DNP DNP - WVU - 1.0-4 | DNP 0-1 DEL 1.5-19 1.0-9 0.5-2 1.0-7 DEL 1.0-1 0.5-1 1.0-7 | DNP DNP ECU 1.0-9 - 0.5-5 0.5-5 ECU - 0.5-1 2.5-3 | DNP DNP ODU 1.0-1 DNP ODU | CU 1.0-7 1.0-1 1.0-7 DNP DNP CU 1.5-5 - 1.0-7 | DNP DNP BC | UNC 1.0-11 1.0-10 1.5-10 - 0.5-6 0.5-5 0.5-5 - 1.0-9 DNP UNC 3.5-17 1.5-10 0.5-5 | DUKE 0.5-4 0.5-3 DNP DUKE - 1.0-3 2.5-8 | 1-0 DNP MIAMI 1.0-8 1.0-4 DNP MIAMI 1.0-1 1.5-8 1.0-3 | - GT | | |
| Minor, R DL Deluliis, D Osterloh, P Skeens, T SACKS PLAYER Hill, T DE Settle, T DT Walker, R DT Motuapuaka, A LB Edmunds, Tr LB Edmunds, Te Mihota, V DL Reynolds, M DB Alexander, A CB Gaines, H DE Deablo, D DB TACKLES FOR LOSS PLAYER Settle, T DT Walker, R DT Reynolds, M DB Alexander, A CB Gaines, H DE Deablo, D DB | 0-1 1-0 0-1 UA-A 3-1 2-2 2-1 2-1 1-1 0-3 0-3 1-0 0-1 UA-A 8-5 6-6 6-6 7-3 5-7 | 1 1 1 3.5 3.0 2.5 2.5 2.5 1.5 1.0 1.0 0.5 TOT 10.5 9.0 9.0 8.5 8.5 6.5 | DNP DNP - WVU - 1.0-4 | DNP 0-1 DEL 1.5-19 1.0-9 0.5-2 1.0-7 DEL 1.0-1 0.5-1 1.0-7 4.0-26 0.5-1 1.5-6 | DNP DNP 1.0-9 - 0.5-5 - DNP 0.5-5 - DNP - 0.5-5 | DNP DNP ODU 1.0-1 DNP - ODU | CU 1.0-7 1.0-1 1.0-7 DNP DNP CU 1.5-5 - 1.0-7 | DNP DNP BC | UNC 1.0-11 1.0-10 1.5-10 - 0.5-6 0.5-5 0.5-5 - 1.0-9 DNP UNC 3.5-17 1.5-10 0.5-5 1.0-2 | DUKE 0.5-4 0.5-3 - DNP DUKE - 1.0-3 2.5-8 1.0-2 1.0-1 0.5-4 | 1-0 DNP MIAMI - 1.0-8 - 1.0-4 DNP MIAMI 1.0-1 1.5-8 1.0-3 1.0-4 | GT | | |
| Minor, R DL Deluliis, D Osterloh, P Skeens, T SACKS PLAYER Hill, T DE Settle, T DT Walker, R DT Motuapuaka, A LB Edmunds, Tr LB Edmunds, Tr LB Edmunds, T DE Reynolds, M DB Alexander, A CB Gaines, H DE Deablo, D DB TACKLES FOR LOSS PLAYER Settle, T DT Walker, R DT Reynolds, M DB Alexander, A CB Gaines, H DE Deablo, D DB | 0-1 1-0 0-1 1-0 0-1 UA-A 3-1 2-2 2-1 2-1 1-1 0-3 0-3 1-0 0-1 UA-A 8-5 6-6 6-6 7-3 5-7 5-3 1-5 | 1 1 1 1 1 1 1 1 1 1 1 1 1 1 1 1 1 1 1 | DNP DNP - WVU - 1.0-4 | DNP 0-1 DEL 1.5-19 1.0-9 0.5-2 1.0-7 | DNP DNP 1.0-9 - 0.5-5 - DNP - 0.5-5 ECU - 0.5-1 2.5-3 - 1.5-6 | DNP DNP ODU 1.0-1 DNP ODU | CU 1.0-7 1.0-1 1.0-7 DNP DNP DNP 1.5-5 - 1.0-7 1.5-11 | DNP DNP BC | UNC 1.0-11 1.0-10 1.5-10 0.5-6 0.5-5 0.5-5 0.5-5 - 1.0-9 DNP UNC 3.5-17 1.5-10 0.5-5 1.0-2 1.5-1 1.0-11 0.5-5 | DNP DUKE 0.5-4 0.5-3 - DNP DUKE - 1.0-3 2.5-8 1.0-2 1.0-1 0.5-4 0.5-3 | 1-0 DNP MIAMI - 1.0-8 - 1.0-4 DNP MIAMI 1.0-1 1.5-8 1.0-3 1.0-4 1.0-3 | GT | | |
| Minor, R DL Deluliis, D Osterloh, P Skeens, T SACKS PLAYER Hill, T DE Settle, T DT Walker, R DT Motuapuaka, A LB Edmunds, Tr LB Edmunds, Te Mihota, V DL Reynolds, M DB Alexander, A CB Gaines, H DE Deablo, D DB TACKLES FOR LOSS PLAYER Settle, T DT Walker, R DT Reynolds, M DB Edmunds, Tr LB Hill, T DE Motuapuaka, A LB Hill, T DE Mihota, V DL Reynolds, M DB Hearnder, A CB Gaines, H DE Deablo, D DB | 0-1 1-0 0-1 1-0 0-1 UA-A 3-1 2-2 2-1 2-1 1-1 0-3 0-3 1-0 1-0 0-1 UA-A 8-5 6-6 6-6 7-3 5-7 5-3 1-5 3-0 | 1 1 1 1 1 1 1 1 1 1 1 1 1 1 1 1 1 1 1 | DNP DNP - WVU - 1.0-4 | DNP 0-1 DEL 1.5-19 1.0-9 0.5-2 1.0-7 DEL 1.0-1 0.5-1 1.0-7 4.0-26 0.5-1 1.5-6 2.0-7 | DNP DNP 1.0-9 - 0.5-5 - DNP - 0.5-5 ECU - 0.5-1 2.5-3 - 1.5-6 2.0-11 | DNP DNP 1.0-1 DNP | CU 1.0-7 1.0-1 1.0-7 DNP DNP CU 1.5-5 - 1.0-7 | DNP DNP BC | UNC 1.0-11 1.0-10 1.5-10 0.5-6 0.5-5 0.5-5 - 1.0-9 DNP UNC 3.5-17 1.5-10 0.5-5 1.0-2 1.5-1 1.0-11 | DUKE 0.5-4 0.5-3 DNP DUKE 0.5-3 2.5-8 1.0-2 1.0-1 0.5-3 1.0-1 | 1-0 DNP MIAMI 1.0-8 - 1.0-4 DNP MIAMI 1.0-1 1.5-8 1.0-3 1.0-4 1.0-3 - 0.5-1 | GT | | |
| Minor, R DL Deluliis, D Osterloh, P Skeens, T SACKS PLAYER Hill, T DE Settle, T DT Walker, R DT Motuapuaka, A LB Edmunds, Tr LB Edmunds, Tr LB Reynolds, M DB Alexander, A CB Gaines, H DE Deablo, D DB TACKLES FOR LOSS PLAYER Settle, T DT Walker, R DT Reynolds, M DB Hill, T DE Motuapuaka, A LB Hill, T DE Motuapuaka, A LB Hill, T DE Motuapuaka, A LB Hill, T DE Mihota, V DL Gaines, H DE Shegog, A LB | 0-1 1-0 0-1 1-0 0-1 UA-A 3-1 2-2 2-1 2-1 1-1 0-3 0-3 1-0 1-0 0-1 UA-A 8-5 6-6 6-6 7-3 5-7 5-3 1-5 3-0 3-0 | 1 1 1 1 1 1 1 1 1 1 1 1 1 1 1 1 1 1 1 | DNP DNP WVU 1.0-4 WVU 1.0-4 0.5-2 0.5-2 1.0-2 | DNP 0-1 DEL - 1.5-19 1.0-9 0.5-2 1.0-7 DEL 1.0-1 0.5-1 1.0-7 4.0-26 0.5-1 1.5-6 2.0-7 | DNP DNP 1.0-9 - 0.5-5 DNP - 0.5-5 ECU - 0.5-1 2.5-3 - 1.5-6 2.0-11 | DNP DNP ODU 1.0-1 DNP ODU | CU 1.0-7 1.0-1 1.0-7 DNP DNP DNP 1.5-5 - 1.0-7 1.5-11 | DNP DNP BC | UNC 1.0-11 1.0-10 1.5-10 0.5-6 0.5-5 0.5-5 - 1.0-9 DNP UNC 3.5-17 1.5-10 0.5-5 1.0-2 1.5-1 1.0-11 0.5-5 1.0-9 | DNP DUKE 0.5-4 0.5-3 - DNP DUKE - 1.0-3 2.5-8 1.0-2 1.0-1 0.5-4 0.5-3 | 1-0 DNP MIAMI - 1.0-8 - 1.0-4 DNP MIAMI 1.0-1 1.5-8 1.0-3 1.0-4 | GT | | |
| Minor, R DL Deluliis, D Osterloh, P Skeens, T SACKS PLAYER Hill, T DE Settle, T DT Walker, R DT Motuapuaka, A LB Edmunds, Tr LB Edmunds, Te Mihota, V DL Reynolds, M DB Alexander, A CB Gaines, H DE Deablo, D DB TACKLES FOR LOSS PLAYER Settle, T DT Walker, R DT Reynolds, M DB Hill, T DE Mihota, V DL Reynolds, M DB Hill, T DE Motuapuaka, A LB Hill, T DE Mihota, V DL Gaines, H DE Sedmunds, Tr LB Motuapuaka, A LB Hill, T DE Mihota, V DL Gaines, H DE Shegog, A LB Edmunds, Te | 0-1 1-0 0-1 1-0 0-1 UA-A 3-1 2-2 2-1 2-1 1-1 0-3 0-3 1-0 1-0 0-1 UA-A 8-5 6-6 6-6 7-3 5-7 5-3 1-5 3-0 3-0 1-3 | 1 1 1 1 1 1 1 1 1 1 1 1 1 1 1 1 1 1 1 | DNP DNP WVU 1.0-4 | DNP 0-1 DEL 1.5-19 1.0-9 0.5-2 1.0-7 | DNP DNP 1.0-9 - 0.5-5 - DNP - 0.5-5 ECU - 0.5-1 2.5-3 - 1.5-6 2.0-11 | DNP DNP ODU 1.0-1 DNP ODU | CU 1.0-7 1.0-1 1.0-7 DNP DNP CU 1.5-5 - 1.0-7 - 1.5-11 - DNP | DNP DNP BC | UNC 1.0-11 1.0-10 1.5-10 - 0.5-6 0.5-5 0.5-5 - 1.0-9 DNP UNC 3.5-17 1.5-10 0.5-5 1.0-2 1.5-1 1.0-11 0.5-5 1.0-9 - 0.5-6 | DNP DUKE 0.5-4 0.5-3 - DNP DUKE 1.0-3 2.5-8 1.0-2 1.0-1 0.5-4 0.5-3 1.0-1 | 1-0 DNP MIAMI - 1.0-8 - 1.0-4 DNP MIAMI 1.0-1 1.5-8 1.0-3 1.0-4 1.0-3 - 0.5-1 | GT | | |
| Minor, R DL Deluliis, D Osterloh, P Skeens, T SACKS PLAYER Hill, T DE Settle, T DT Walker, R DT Motuapuaka, A LB Edmunds, Tr LB Edmunds, Tr LB Edmunds, Te Mihota, V DL Reynolds, M DB Alexander, A CB Gaines, H DE Deablo, D DB TACKLES FOR LOSS PLAYER Settle, T DT Walker, R DT Reynolds, M DB Edmunds, Tr LB Edmunds, The LB Edmunds, The LB Edmunds, The LB Edmunds, The LB Motuapuaka, A LB Hill, T DE Mihota, V DL Gaines, H DE Shegog, A LB Edmunds, Te Facyson, B CB | 0-1 1-0 0-1 1-0 0-1 UA-A 3-1 2-2 2-1 2-1 2-1 1-1 0-3 0-3 1-0 0-1 UA-A 8-5 6-6 6-6 7-3 5-7 5-3 1-5 3-0 3-0 1-3 2-0 | 1 1 1 1 1 1 1 1 1 1 1 1 1 1 1 1 1 1 1 | DNP DNP WVU 1.0-4 1.0-2 | DNP 0-1 DEL 1.5-19 1.0-9 0.5-2 1.0-7 DEL 1.0-1 0.5-1 1.0-7 4.0-26 0.5-1 1.5-6 2.0-7 1.5-9 | DNP DNP 1.0-9 - 0.5-5 DNP 0.5-5 ECU - 0.5-1 2.5-3 1.5-6 2.0-11 | DNP DNP ODU 1.0-1 DNP | CU 1.0-7 1.0-1 1.0-7 DNP DNP CU 1.5-5 - 1.0-7 1.0-7 DNP DNP | DNP DNP BC | UNC 1.0-11 1.0-10 1.5-10 0.5-6 0.5-5 0.5-5 1.0-9 DNP UNC 3.5-17 1.5-10 0.5-5 1.0-2 1.5-1 1.0-11 0.5-5 1.0-9 0.5-6 0.5-6 | DNP DUKE 0.5-4 0.5-3 - DNP DUKE - 1.0-3 1.0-1 0.5-4 0.5-3 1.0-1 | 1-0 DNP MIAMI - 1.0-8 - 1.0-4 DNP MIAMI 1.0-1 1.5-8 1.0-3 1.0-4 1.0-3 0.5-1 | GT | | |
| Minor, R DL Deluliis, D Osterloh, P Skeens, T SACKS PLAYER Hill, T DE Settle, T DT Walker, R DT Motuapuaka, A LB Edmunds, Tr LB Edmunds, Tr LB Edmunds, To DE Settle, T DT Walker, R DT Motuapuaka, A LB Edmunds, Tr LB Edmunds, Tr LB Edmunds, Tr LB Edmunds, Tr LB Edmunds, To DE Reynolds, M DB Alexander, A CB Gaines, H DE Deablo, D DB TACKLES FOR LOSS PLAYER Settle, T DT Walker, R DT Reynolds, M DB Edmunds, Tr LB Motuapuaka, A LB Hill, T DE Mihota, V DL Gaines, H DE Shegog, A LB Edmunds, Te Facyson, B CB Alexander, A CB | 0-1 1-0 0-1 1-0 0-1 UA-A 3-1 2-2 2-1 2-1 1-1 0-3 0-3 1-0 1-0 0-1 UA-A 8-5 6-6 6-6 7-3 5-7 5-3 1-5 3-0 3-0 1-3 2-0 2-0 | 1 1 1 1 1 1 1 1 1 1 1 1 1 1 1 1 1 1 1 | DNP DNP 1.0-4 1.0-2 | DNP 0-1 DEL 1.5-19 1.0-9 0.5-2 1.0-7 DEL 1.0-1 0.5-1 1.0-7 4.0-26 0.5-1 1.5-6 2.0-7 1.5-9 | DNP DNP ECU 1.0-9 - 0.5-5 DNP - 0.5-5 ECU - 0.5-1 2.5-3 - 1.5-6 2.0-11 - DNP - DNP | DNP DNP 1.0-1 DNP ODU 0.5-1 1.0-1 | DNP | DNP DNP BC | UNC 1.0-11 1.0-10 1.5-10 | DNP DUKE 0.5-4 0.5-3 DNP DUKE 1.0-3 2.5-8 1.0-2 1.0-1 0.5-3 1.0-1 | 1-0 DNP MIAMI - 1.0-8 - 1.0-4 DNP MIAMI 1.0-1 1.5-8 1.0-3 1.0-4 1.0-3 0.5-1 | GT | | |
| Minor, R DL Deluliis, D Osterloh, P Skeens, T SACKS PLAYER Hill, T DE Settle, T DT Walker, R DT Motuapuaka, A LB Edmunds, Tr LB Edmunds, Tr LB Edmunds, To DE Reynolds, M DB Alexander, A CB Gaines, H DE Deablo, D DB TACKLES FOR LOSS PLAYER Settle, T DT Walker, R DT Reynolds, M DB Edmunds, Tr LB Hill, T DE Motuapuaka, A LB Edmunds, Tr LB Motuapuaka, A LB Hill, T DE Mihota, V DL Gaines, H DE Shegog, A LB Edmunds, Te Facyson, B CB Alexander, A CB Hewitt, J DT | 0-1 1-0 0-1 1-0 0-1 UA-A 3-1 2-2 2-1 2-1 1-1 0-3 0-3 1-0 1-0 0-1 UA-A 8-5 6-6 6-6 7-3 5-7 5-3 1-5 3-0 3-0 1-3 2-0 2-0 1-2 | 1 1 1 1 1 1 1 1 1 1 1 1 1 1 1 1 1 1 1 | DNP DNP WVU 1.0-4 1.0-2 | DNP 0-1 DEL 1.5-19 1.0-9 0.5-2 1.0-7 DEL 1.0-1 0.5-1 1.0-7 4.0-26 0.5-1 1.5-6 2.0-7 1.5-9 | DNP DNP 1.0-9 - 0.5-5 - DNP 0.5-5 ECU - 0.5-1 2.5-3 - 1.5-6 2.0-11 - DNP | DNP DNP 1.0-1 DNP ODU 0.5-0 1.0-1 | CU 1.0-7 1.0-1 1.0-7 DNP DNP CU 1.5-5 - 1.0-7 1.0-7 DNP DNP | DNP DNP BC | UNC 1.0-11 1.0-10 1.5-10 - 0.5-6 0.5-5 0.5-5 1.0-9 DNP UNC 3.5-17 1.5-10 0.5-5 1.0-2 1.5-1 1.0-11 0.5-5 1.0-9 - 0.5-6 | DNP DUKE 0.5-4 0.5-3 - DNP DUKE 1.0-3 2.5-8 1.0-2 1.0-1 0.5-4 0.5-3 1.0-1 | 1-0 DNP MIAMI - 1.0-8 - 1.0-4 DNP MIAMI 1.0-1 1.5-8 1.0-3 1.0-4 1.0-3 0.5-1 | GT | | |
| Minor, R DL Deluliis, D Osterloh, P Skeens, T SACKS PLAYER Hill, T DE Settle, T DT Walker, R DT Motuapuaka, A LB Edmunds, Tr LB Edmunds, Tr LB Edmunds, To DE Reynolds, M DB Alexander, A CB Gaines, H DE Deablo, D DB TACKLES FOR LOSS PLAYER Settle, T DT Walker, R DT Reynolds, M DB Edmunds, Tr LB Motuapuaka, A LB Hill, T DE Motuapuaka, A LB Hill, T DE Mihota, V DL Gaines, H DE Shegog, A LB Edmunds, Tr Facyson, B CB Alexander, A CB Hewitt, J DT Ladler, K DB | 0-1 1-0 0-1 1-0 0-1 UA-A 3-1 2-2 2-1 2-1 1-1 0-3 0-3 1-0 1-0 0-1 UA-A 8-5 6-6 6-6 7-3 5-7 5-3 1-5 3-0 3-0 1-3 2-0 2-0 1-2 1-1 | 1 1 1 1 1 1 1 1 1 1 1 1 1 1 1 1 1 1 1 | DNP DNP WVU 1.0-4 1.0-2 | DNP 0-1 DEL 1.5-19 1.0-9 0.5-2 1.0-7 DEL 1.0-1 0.5-1 1.0-7 4.0-26 0.5-1 1.5-6 2.0-7 1.5-9 | DNP DNP DNP ECU 1.0-9 0.5-5 DNP - 0.5-5 ECU - 0.5-1 2.5-3 - 1.5-6 2.0-11 DNP 1.0-1 1.5-1 | DNP DNP ODU 1.0-1 DNP DNP DNP | CU 1.0-7 1.0-1 1.0-7 DNP DNP CU 1.5-5 - 1.0-7 1.5-11 - DNP 1.0-7 DNP | DNP DNP BC | UNC 1.0-11 1.0-10 1.5-10 - 0.5-6 0.5-5 0.5-5 - 1.0-9 DNP UNC 3.5-17 1.5-10 0.5-5 1.0-2 1.5-1 1.0-11 0.5-5 | DNP DUKE 0.5-4 0.5-3 DNP DUKE 1.0-3 2.5-8 1.0-2 1.0-1 0.5-3 1.0-1 | 1-0 DNP MIAMI - 1.0-8 - 1.0-4 DNP MIAMI 1.0-1 1.5-8 1.0-3 1.0-4 1.0-3 0.5-1 | GT | | |
| Minor, R DL Deluliis, D Osterloh, P Skeens, T SACKS PLAYER Hill, T DE Settle, T DT Walker, R DT Motuapuaka, A LB Edmunds, Tr LB Edmunds, Te Mihota, V DL Reynolds, M DB Alexander, A CB Gaines, H DE Deablo, D DB TACKLES FOR LOSS PLAYER Settle, T DT Walker, R DT Reynolds, M DB Hill, T DE Mihota, V DL Caines, H DE Deablo, D DB TACKLES FOR LOSS PLAYER Settle, T DT Walker, R DT Reynolds, M DB Edmunds, Tr LB Motuapuaka, A LB Hill, T DE Mihota, V DL Gaines, H DE Shegog, A LB Edmunds, Te Facyson, B CB Alexander, A CB Hewitt, J DT Ladler, K DB Floyd, R DB | 0-1 1-0 0-1 1-0 0-1 UA-A 3-1 2-2 2-1 2-1 1-1 0-3 0-3 1-0 1-0 0-1 UA-A 8-5 6-6 6-6 7-3 5-7 5-3 1-5 3-0 3-0 1-3 2-0 2-0 1-2 1-1 0-3 | 1 1 1 1 1 1 1 1 1 1 1 1 1 1 1 1 1 1 1 | DNP DNP 1.0-4 | DNP 0-1 DEL - 1.5-19 1.0-9 0.5-2 1.0-7 1.0-1 0.5-1 1.0-7 4.0-26 0.5-1 1.5-6 2.0-7 1.5-9 | DNP DNP 1.0-9 0.5-5 DNP - 0.5-5 ECU - 0.5-1 2.5-3 - 1.5-6 2.0-11 DNP 1.0-1 1.5-1 | DNP DNP 1.0-1 DNP ODU 0.5-0 1.0-1 | CU 1.0-7 1.0-1 1.0-7 DNP DNP CU 1.5-5 - 1.0-7 - 1.5-11 - DNP 1.0-7 DNP | DNP DNP BC | UNC 1.0-11 1.0-10 1.5-10 | DNP DUKE 0.5-4 0.5-3 - DNP DUKE 1.0-3 2.5-8 1.0-1 0.5-4 0.5-3 1.0-1 1.0-4 - 0.5-1 | 1-0 DNP MIAMI - 1.0-8 - 1.0-4 DNP MIAMI 1.0-1 1.5-8 1.0-3 1.0-4 1.0-3 | GT | | |
| Minor, R DL Deluliis, D Osterloh, P Skeens, T SACKS PLAYER Hill, T DE Settle, T DT Walker, R DT Motuapuaka, A LB Edmunds, Tr LB Edmunds, Tr LB Edmunds, T DE Settle, T DT Walker, R DT Motuapuaka, A LB Edmunds, Tr LB Edmunds, T DE Mihota, V DL Reynolds, M DB Edmunds, Tr LB Motuapuaka, A LB Hill, T DE Mihota, V DL Gaines, H DE Shegog, A LB Edmunds, Te Edmunds, Te Facyson, B CB Alexander, A CB Hewitt, J DT Ladler, K DB Floyd, R DB Deablo, D DB | 0-1 1-0 0-1 1-0 0-1 UA-A 3-1 2-2 2-1 2-1 2-1 1-1 0-3 0-3 1-0 0-1 UA-A 8-5 6-6 6-6 7-3 5-7 5-3 1-5 3-0 3-0 1-3 2-0 2-0 1-2 1-1 0-3 1-1 | 1 1 1 1 1 1 1 1 1 1 1 1 1 1 1 1 1 1 1 | DNP DNP WVU 1.0-4 1.0-2 | DNP 0-1 DEL 1.5-19 1.0-9 0.5-2 1.0-7 DEL 1.0-1 0.5-1 1.0-7 4.0-26 0.5-1 1.5-6 2.0-7 1.5-9 | DNP DNP DNP ECU 1.0-9 0.5-5 DNP - 0.5-5 ECU - 0.5-1 2.5-3 - 1.5-6 2.0-11 DNP 1.0-1 1.5-1 - 0.5-5 | DNP DNP DNP 1.0-1 DNP | CU 1.0-7 1.0-1 1.0-7 DNP DNP CU 1.5-5 - 1.0-7 1.5-11 - DNP 1.0-7 DNP | DNP DNP BC | UNC 1.0-11 1.0-10 1.5-10 | DNP DUKE 0.5-4 0.5-3 - DNP DUKE - 1.0-3 1.0-1 0.5-4 0.5-3 1.0-1 1.0-4 0.5-1 | 1-0 DNP MIAMI - 1.0-8 - 1.0-4 DNP MIAMI 1.0-1 1.5-8 1.0-3 1.0-4 1.0-3 0.5-1 | GT | | |
| Minor, R DL Deluliis, D Osterloh, P Skeens, T SACKS PLAYER Hill, T DE Settle, T DT Walker, R DT Motuapuaka, A LB Edmunds, Tr LB Edmunds, Te Mihota, V DL Reynolds, M DB Alexander, A CB Gaines, H DE Deablo, D DB TACKLES FOR LOSS PLAYER Settle, T DT Walker, R DT Reynolds, M DB Alexander, A CB Gaines, H DE Deablo, D DB Edmunds, Tr LB Motuapuaka, A LB Edmunds, Tr LB Motuapuaka, A LB Hill, T DE Mihota, V DL Gaines, H DE Shegog, A LB Edmunds, Te Facyson, B CB Alexander, A CB Hewitt, J DT Ladler, K DB Floyd, R DB Deablo, D DB Belmar, E DL | 0-1 1-0 0-1 1-0 0-1 UA-A 3-1 2-2 2-1 2-1 2-1 1-1 0-3 0-3 1-0 1-0 0-1 UA-A 8-5 6-6 6-6 7-3 5-7 5-3 1-5 3-0 3-0 1-3 2-0 2-0 1-2 1-1 0-3 1-1 | 1 1 1 1 1 1 1 1 1 1 1 1 1 1 1 1 1 1 1 | DNP DNP 1.0-4 1.0-2 | DNP 0-1 DEL 1.5-19 1.0-9 0.5-2 1.0-7 DEL 1.0-1 0.5-1 1.5-6 2.0-7 4.0-26 0.5-1 1.5-6 | DNP DNP 1.0-9 0.5-5 DNP - 0.5-5 ECU - 1.5-6 2.0-11 DNP 1.0-1 1.5-1 - 0.5-5 | DNP DNP DNP 1.0-1 DNP 0.5-0 1.0-1 | CU 1.0-7 1.0-1 | DNP DNP BC | UNC 1.0-11 1.0-10 1.5-10 | DUKE 0.5-4 0.5-3 2.5-8 1.0-1 0.5-3 1.0-1 | 1-0 DNP MIAMI - 1.0-8 - 1.0-4 DNP MIAMI 1.0-1 1.5-8 1.0-3 1.0-4 1.0-3 | GT | | |
| Minor, R DL Deluliis, D Osterloh, P Skeens, T SACKS PLAYER Hill, T DE Settle, T DT Walker, R DT Motuapuaka, A LB Edmunds, Tr LB Edmunds, Tr LB Edmunds, To DE Settle, T DT Walker, R DT Motuapuaka, A LB Edmunds, Tr LB Edmunds, Tr LB Edmunds, To DE Deablo, D DB TACKLES FOR LOSS PLAYER Settle, T DT Walker, R DT Reynolds, M DB Edmunds, Tr LB Motuapuaka, A LB Hill, T DE Mihota, V DL Gaines, H DE Shegog, A LB Edmunds, To LB Edmunds, To LB Hill, T DE Mihota, V DL Gaines, H DE Shegog, A LB Edmunds, Te Facyson, B CB Alexander, A CB Hewitt, J DT Ladler, K DB Floyd, R DB Deablo, D DB Belmar, E DL Burke, X DL | 0-1 1-0 0-1 1-0 0-1 UA-A 3-1 2-2 2-1 2-1 2-1 1-1 0-3 0-3 1-0 1-0 0-1 UA-A 8-5 6-6 6-6 7-3 5-7 5-3 1-5 3-0 3-0 1-3 2-0 2-0 1-2 1-1 0-3 1-1 1-0 0-1 | 1 1 1 1 1 1 1 1 1 1 1 1 1 1 1 1 1 1 1 | DNP DNP WVU 1.0-4 1.0-2 1.0-1 DNP | DNP 0-1 DEL - 1.5-19 1.0-9 0.5-2 1.0-7 | DNP DNP DNP 1.0-9 - 0.5-5 - DNP - 0.5-5 ECU - 0.5-1 2.5-3 - 1.5-6 2.0-11 DNP 1.0-1 1.5-1 - 0.5-5 | DNP DNP 1.0-1 DNP OBU 0.5-1 0.5-0 1.0-1 1.0-1 DNP 0.5-2 | CU 1.0-7 1.0-1 1.0-7 DNP DNP CU 1.5-5 - 1.0-7 1.5-11 - DNP DNP - DNP | DNP DNP BC DNP BC 2.0-5 2.5-4 DNP DNP | UNC 1.0-11 1.0-10 1.5-10 0.5-6 0.5-5 0.5-5 - 1.0-9 DNP UNC 3.5-17 1.5-10 0.5-5 1.0-2 1.5-1 1.0-11 0.5-5 0.5-6 0.5-6 0.5-6 0.5-6 1.0-2 DNP 1.0-1 | DNP DUKE 0.5-4 0.5-3 - DNP DUKE - 1.0-3 1.0-1 0.5-4 0.5-3 1.0-1 - 1.0-4 0.5-1 DNP | 1-0 DNP MIAMI - 1.0-8 - 1.0-4 DNP MIAMI 1.0-1 1.5-8 1.0-3 1.0-4 1.0-3 0.5-1 DNP | GT | | |
| Minor, R DL Deluliis, D Osterloh, P Skeens, T SACKS PLAYER Hill, T DE Settle, T DT Walker, R DT Motuapuaka, A LB Edmunds, Tr LB Edmunds, Te Mihota, V DL Reynolds, M DB Alexander, A CB Gaines, H DE Deablo, D DB TACKLES FOR LOSS PLAYER Settle, T DT Walker, R DT Reynolds, M DB Alexander, A CB Gaines, H DE Deablo, D DB Edmunds, Tr LB Motuapuaka, A LB Edmunds, Tr LB Motuapuaka, A LB Hill, T DE Mihota, V DL Gaines, H DE Shegog, A LB Edmunds, Te Facyson, B CB Alexander, A CB Hewitt, J DT Ladler, K DB Floyd, R DB Deablo, D DB Belmar, E DL | 0-1 1-0 0-1 1-0 0-1 UA-A 3-1 2-2 2-1 2-1 2-1 1-1 0-3 0-3 1-0 1-0 0-1 UA-A 8-5 6-6 6-6 7-3 5-7 5-3 1-5 3-0 3-0 1-3 2-0 2-0 1-2 1-1 0-3 1-1 | 1 1 1 1 1 1 1 1 1 1 1 1 1 1 1 1 1 1 1 | DNP DNP 1.0-4 1.0-2 | DNP 0-1 DEL 1.5-19 1.0-9 0.5-2 1.0-7 DEL 1.0-1 0.5-1 1.5-6 2.0-7 4.0-26 0.5-1 1.5-6 | DNP DNP 1.0-9 0.5-5 DNP - 0.5-5 ECU - 1.5-6 2.0-11 DNP 1.0-1 1.5-1 - 0.5-5 | DNP DNP DNP 1.0-1 DNP 0.5-0 1.0-1 | CU 1.0-7 1.0-1 | DNP DNP BC | UNC 1.0-11 1.0-10 1.5-10 | DUKE 0.5-4 0.5-3 2.5-8 1.0-1 0.5-3 1.0-1 | 1-0 DNP MIAMI - 1.0-8 - 1.0-4 DNP MIAMI 1.0-1 1.5-8 1.0-3 1.0-4 1.0-3 | GT | | |

Reynolds, M

INTERCEPTION RETURNS

DEFENSIVE GAME-BY-GAME

| PLAYER | NO-YDS | WVU | DEL | ECU | ODU | CU | BC | UNC | DUKE | MIAMI | GT | PITT | UVA |
|-----------------------|--------|-----|------|------|-----|-----|-----|------|------|-------|------|------|-----|
| Stroman, G | 3-35 | - | - | 1-10 | - | - | - | - | _ | 1-1 | 1-24 | | |
| Edmunds, Te | 2-70 | - | 1-55 | - | - | - | - | - | 1-15 | - | - | | |
| Floyd, R | 2-106 | - | - | - | - | - | - | 1-69 | - | 1-37 | - | | |
| Motuapuaka, A | 1-18 | - | - | - | - | - | - | 1-18 | - | - | - | | |
| Hill, T | 1-8 | 1-8 | - | - | - | - | - | - | - | - | - | - | |
| Deablo, D | 1-0 | - | - | - | 1-0 | DNP | DNP | DNP | DNP | DNP | DNP | - | |
| Alexander, A | 1-18 | - | - | DNP | DNP | - | - | - | - | 1-18 | DNP | | |
| FUMBLES FORCED PLAYER | NO-YDS | WVU | DEL | ECU | ODU | CU | вс | UNC | DUKE | MIAMI | GT | PITT | UVA |
| Edmunds, Tr | 3 | - | 1 | 1 | - | - | - | - | _ | 1 | - | | |
| Alexander, A | 1 | - | - | DNP | DNP | - | - | - | _ | 1 | DNP | | |
| Motuapuaka, A | 1 | - | - | - | - | - | 1 | - | - | - | - | | |
| Shegog, A | 1 | - | _ | _ | - | - | - | - | _ | - | 1 | | |
| Floyd, R | 1 | - | - | - | 1 | - | - | - | _ | - | - | | |
| | | | | | | | | | | | | | |

| FUMBLES RECOV | FUMBLES RECOVERED | | | | | | | | | | | | | | |
|---------------|-------------------|-----|-----|-----|-----|-----|----|-----|------|-------|----|------|-----|--|--|
| PLAYER | NO-YDS | WVU | DEL | ECU | ODU | CU | BC | UNC | DUKE | MIAMI | GT | PITT | UVA | | |
| Hill, T | 2 | - | 1 | - | - | - | - | - | 1 | - | - | | | | |
| Walker, R | 1 | - | - | - | - | - | - | 1 | - | - | - | | | | |
| Hewitt, J | 1 | - | - | 1 | - | DNP | - | - | - | - | - | | | | |
| | | | | | | | | | | | | | | | |

| FUMBLE RETURNS PLAYER | NO-YDS | wvu | DEL | ECU | ODU | CU | вс | UNC | DUKE | MIAMI | GТ | PITT | UVA |
|--------------------------|--------|-----|-----|-----|-----|----|----|------|------|-------|----|------|-----|
| Walker, R | 1-12 | - | - | - | - | - | - | 1-12 | - | - | - | | |

SPECIAL TEAMS GAME-BY-GAME

| PUNT RETURNS PLAYER | NO-YDS | wvu | DEL | ECU | ODU | CU | вс | UNC | DUKE | MIAMI | GT | PITT | UVA |
|------------------------|--------|-----|------|-----|------|------|------|-------|------|-------|-----|------|-----|
| Stroman, G | 30-370 | 1-5 | 2-58 | 2-7 | 4-34 | 4-55 | 5-31 | 4-116 | 5-40 | 1-20 | 2-4 | | |
| Newsome, D | 1-7 | - | - | - | - | - | - | 1-7 | - | - | - | | |
| Watts, B | 1-5 | - | - | - | - | - | - | 1-5 | - | - | - | | |
| Carroll, C.J. | 2-4 | - | 1-1 | 1-3 | - | - | DNP | DNP | DNP | DNP | DNP | | |

| KICK RETURNS PLAYER | NO-YDS | wvu | DEL | ECU | ODU | CU | вс | UNC | DUKE | MIAMI | GT | PITT | UVA |
|------------------------|--------|------|-----|------|------|------|-----|-----|------|-------|-------|------|-----|
| McMillian, T | 9-240 | - | - | - | - | - | - | - | 2-51 | 2-54 | 5-135 | | |
| Clark, J | 5-130 | 3-93 | - | 2-37 | DNP | DNP | DNP | - | - | - | - | | |
| Murphy, H | 5-113 | DNP | DNP | - | 1-30 | 4-83 | - | - | DNP | DNP | DNP | | |

| FIELD GOALS PLAYER | FG-FGA (LG) | wvu | DEL | ECU | ODU | CU | ВС | UNC | DUKE | MIAMI | GT | PITT | UVA |
|-----------------------|-------------|----------|----------|----------|----------|----------|----------|----------|----------|----------|----------|------|-----|
| Slve, J | 3-7 (50) | 1-3 (25) | 2-4 (50) | 3-3 (37) | 1-2 (31) | 1-2 (43) | 3-3 (34) | 1-2 (37) | 1-1 (34) | 1-1 (50) | 1-1 (41) | | |

| PUNTING | | | | | | | | | | | | | |
|-------------|-------------|------------|------------|-----------|------------|------------|------------|------------|------------|------------|------------|------|-----|
| PLAYER | NO-YDS-AVG | WVU | DEL | ECU | ODU | CU | BC | UNC | DUKE | MIAMI | GT | PITT | UVA |
| Bradburn, O | 13-600-46.2 | 8-372-46.5 | 5-228-45.6 | 2-92-46.0 | 4-144-36.0 | 5-215-43.0 | 7-307-43.9 | 4-177-44.3 | 5-196-39.2 | 6-238-39.7 | 5-199-39.8 | | |

STARTING LINEUPS

| OFFENSE | TE | LT | LG | С | RG | RT | WR | WR | QB | RB | WR | TE | PK | Р |
|-------------------|----------|-------------|-----------|----------|----------|----------|-------------|----------|------------|--------------|--------------|---------------|---------|-------------|
| vs West Virginia | D. Keene | Y. Nijman | W. Teller | E. Gallo | B. Pfaff | K. Chung | C. Phillips | E. Kumah | J. Jackson | S. Peoples | C.J. Carroll | - | J. Slye | O. Bradburn |
| Delaware | D. Keene | Y. Nijman | W. Teller | E. Gallo | B. Pfaff | K. Chung | C. Phillips | S. Savoy | J. Jackson | T. McMillian | - | C. Cunningham | J. Slye | O. Bradburn |
| at East Carolina | D. Keene | Y. Nijman | W. Teller | E. Gallo | B. Pfaff | K. Chung | C. Phillips | S. Savoy | J. Jackson | T. McMillian | J. Clark | - | J. Slye | O. Bradburn |
| Old Dominion | D. Keene | Y. Nijman | W. Teller | E. Gallo | B. Pfaff | K. Chung | C. Phillips | S. Savoy | J. Jackson | T. McMillian | H. Murphy | - | J. Slye | O. Bradburn |
| Clemson | D. Keene | Y. Nijman | W. Teller | E. Gallo | B. Pfaff | K. Chung | C. Phillips | S. Savoy | J. Jackson | T. McMillian | H. Murphy | - | J. Slye | O. Bradburn |
| at Boston College | D. Keene | Y. Nijman | W. Teller | E. Gallo | B. Pfaff | K. Chung | C. Phillips | S. Savoy | J. Jackson | T. McMillian | E. Kumah | - | J. Slye | O. Bradburn |
| North Carolina | D. Keene | Y. Nijman | W. Teller | E. Gallo | B. Pfaff | K. Chung | C. Phillips | S. Savoy | J. Jackson | T. McMillian | E. Kumah | - | J. Slye | O. Bradburn |
| Duke | D. Keene | Y. Nijman | W. Teller | E. Gallo | B. Pfaff | K. Chung | C. Phillips | S. Savoy | J. Jackson | S. Peoples | E. Kumah | - | J. Slye | O. Bradburn |
| at Miami | D. Keene | P. Osterloh | W. Teller | E. Gallo | B. Pfaff | K. Chung | C. Phillips | S. Savoy | J. Jackson | T. McMillian | E. Kumah | - | J. Slye | O. Bradburn |
| at Georgia Tech | D. Keene | P. Osterloh | W. Teller | E. Gallo | B. Pfaff | K. Chung | C. Phillips | S. Savoy | J. Jackson | T. McMillian | E. Kumah | - | J. Slye | O. Bradburn |
| Pitt | | | | | | | | | | | | | | |
| at Virginia | | | | | | | | | | | | | | |

| DEFENSE | LCB | DT | WHIP | NT | ROV | FS | RCB | LOLB | MLB | RDE | LDE |
|-------------------|------------|-----------|-------------|-----------|-----------|-------------|--------------|-------------|---------------|---------|-----------|
| vs West Virginia | G. Stroman | T. Settle | M. Reynolds | R. Walker | R. Floyd | Te. Edmunds | A. Alexander | Tr. Edmunds | A. Motuapuaka | T. Hill | V. Mihota |
| Delaware | G. Stroman | T. Settle | M. Reynolds | R. Walker | R. Floyd | Te. Edmunds | A. Alexander | Tr. Edmunds | A. Motuapuaka | T. Hill | V. Mihota |
| at East Carolina | G. Stroman | T. Settle | M. Reynolds | R. Walker | R. Floyd | Te. Edmunds | B. Facyson | Tr. Edmunds | A. Motuapuaka | T. Hill | V. Mihota |
| Old Dominion | G. Stroman | T. Settle | M. Reynolds | R. Walker | R. Floyd | Te. Edmunds | B. Facyson | Tr. Edmunds | A. Motuapuaka | T. Hill | V. Mihota |
| Clemson | G. Stroman | T. Settle | M. Reynolds | R. Walker | R. Floyd | Te. Edmunds | B. Facyson | Tr. Edmunds | A. Motuapuaka | T. Hill | V. Mihota |
| at Boston College | G. Stroman | T. Settle | M. Reynolds | R. Walker | R. Floyd | Te. Edmunds | B. Facyson | Tr. Edmunds | A. Motuapuaka | T. Hill | V. Mihota |
| North Carolina | G. Stroman | T. Settle | M. Reynolds | R. Walker | R. Floyd | Te. Edmunds | B. Facyson | Tr. Edmunds | A. Motuapuaka | T. Hill | V. Mihota |
| Duke | G. Stroman | T. Settle | M. Reynolds | R. Walker | R. Floyd | Te. Edmunds | B. Facyson | Tr. Edmunds | A. Motuapuaka | T. Hill | V. Mihota |
| at Miami | G. Stroman | T. Settle | M. Reynolds | R. Walker | R. Floyd | Te. Edmunds | B. Facyson | Tr. Edmunds | A. Motuapuaka | T. Hill | V. Mihota |
| at Georgia Tech | G. Stroman | T. Settle | M. Reynolds | R. Walker | A. Shegog | Te. Edmunds | B. Facyson | Tr. Edmunds | A. Motuapuaka | T. Hill | V. Mihota |
| Pitt | | | - | | | | | | | | |
| at Virginia | | | | | | | | | | | |

PARTICIPATION GAME-BY-GAME

| PARTICIPATION NO. PLAYER 36 Alexander, A | GP/GS 7/2 | WVU START | DEL START | ECU | ODU | CU XXX | BC XXX | UNC | DUKE XXX | MIAMI XXX | GT | PITT | UV |
|--|---------------------|--------------|--------------|--------------|---------|-----------|-----------|---------|-------------|--------------|--------------|------|----|
| | 10/- | | | | | XXX | XXX | XXX | XXX | | | | |
| 23 Ashby, R | | XXX | XXX | XXX | XXX | | | | | XXX | XXX | | |
| ID Beckett, T ID Belmar, E | 2/- 9/- | XXX | XXX | XXX | VVV | XXX | XXX | XXX | XXX | XXX | | | |
| 91 Bradburn, O | 10/- | XXX | XXX | XXX | XXX | XXX | XXX | XXX | XXX | XXX | XXX | | |
| 43 Burke, X | 6/- | | | XXX | XXX | | XXX | XXX | XXX | XXX | | | |
| GQ Bush, AJ | 4/- | | | XXX | XXX | | | XXX | | | XXX | | |
| 52 Cannon, A | 3/- | | | XXX | XXX | | | | | XXX | | | |
| 36 Carroll, C.J. | 5/1 | START | XXX | XXX | XXX | XXX | | | | | | | |
| 61 Chung, K | 10/10 | START | START | START | START | START | START | START | START | START | START | | |
| 89 Clark, J | 7/1 | XXX | XXX | START | | | | XXX | XXX | XXX | XXX | | |
| IQ Click, J | 1/- | ^^^ | | XXX | | | | | | | | | |
| | 10/2 | START | START | XXX | VVV | VVV | VVV | VVV | VVV | VVV | VVV | | |
| 85 Cunningham, C | | | | | XXX | XXX | XXX | XXX | XXX | XXX | XXX | | |
| 39 Daniel, S | 4/- | | | XXX | XXX | | XXX | XXX | | | | | |
| 7D Deablo, D | 4/- | XXX | XXX | XXX | XXX | *** | | | | ••• | ••• | | |
| 9 Deluliis, D | 1/- | | | | | | XXX | | | ••• | | | |
| 81 Denmark, S | 3/- | | | XXX | XXX | | | XXX | | | | | |
| 22 Edmunds, Te | 10/10 | START | START | START | START | START | START | START | START | START | START | | |
| 49 Edmunds, Tr | 10/10 | START | START | START | START | START | START | START | START | START | START | | |
| 31 Facyson, B | 10/8 | XXX | XXX | START | START | START | START | START | START | START | START | | |
| 21 Floyd, R | 10/9 | START | START | START | START | START | START | START | START | START | XXX | | |
| 16 Fox, C | 7/- | | | XXX | XXX | XXX | XXX | XXX | XXX | | XXX | | |
| 47 Fullwood, D | 9/- | XXX | XXX | XXX | XXX | XXX | XXX | XXX | | XXX | XXX | | |
| 11 Gaines, H | 9/- | XXX | XXX | XXX | XXX | | XXX | XXX | XXX | XXX | XXX | | |
| 64 Gallo, E | 10/10 | START | START | START | START | START | START | START | START | START | START | | |
| 48 Griffith, D | 8/- | | | XXX | XXX | XXX | XXX | XXX | XXX | XXX | XXX | | |
| 19 Grimsley, H | 9/- | | XXX | XXX | XXX | XXX | XXX | XXX | XXX | XXX | XXX | | |
| 55 Hewitt, J | 9/- | XXX | XXX | XXX | XXX | | XXX | XXX | XXX | XXX | XXX | | |
| 94 Hill, T | 10/10 | START | START | START | START | START | START | START | START | START | START | | |
| 13 Holston, J | 9/- | XXX | XXX | XXX | | XXX | XXX | XXX | XXX | XXX | XXX | | |
| 75 Hoyt, Z | 3/- | | | XXX | XXX | | | XXX | | | | | |
| 56 Huelskamp, S | 10/- | XXX | XXX | XXX | XXX | XXX | XXX | XXX | XXX | XXX | XXX | | |
| 7 Hunter, D | 8/- | XXX | XXX | XXX | | | XXX | XXX | XXX | XXX | XXX | | |
| 17 Jackson, J | 10/10 | START | START | START | START | START | START | START | START | START | START | | |
| 71 Jackson, T.J. | 2/- | | | XXX | | | | XXX | | | | | |
| 93 Johnson, B | 3/- | | | XXX | | | | XXX | | | XXX | | |
| 29 Keene, D | 10/9 | XXX | START | START | START | START | START | START | START | START | START | | |
| 83 Kumah, E | 10/5 | XXX | XXX | XXX | XXX | XXX | START | START | START | START | START | | |
| 9D Ladler, K | 10/- | XXX | XXX | XXX | XXX | XXX | XXX | XXX | XXX | XXX | XXX | | |
| 33 McClease, D | 9/- | XXX | XXX | XXX | XXX | XXX | XXX | | XXX | XXX | XXX | | |
| 34 McMillian, T | 10/9 | START | START | START | START | START | START | START | XXX | START | START | | |
| 99 Mihota, V | 10/10 | START | START | START | START | START | START | START | START | START | START | | |
| 18 Minor, R | 3/- | | XXX | XXX | XXX | | | | | | | | |
| 77 Moore, D | 2/- | | | XXX | XXX | | | | | | | | |
| 54 Motuapuaka, A | 10/10 | START | START | START | START | START | START | START | START | START | START | | |
| 12 Murphy, H | 5/2 | | | XXX | START | START | XXX | XXX | | | | | |
| 20 Newsome, D | 10/- | XXX | XXX | XXX | XXX | XXX | XXX | XXX | XXX | XXX | XXX | | |
| 69 Nijman, Y | 8/8 | START | START | START | START | START | START | START | START | | | | |
| 67 Osterloh, P | 4/2 | | | | | | | XXX | XXX | START | START | | |
| BW Patterson, P | 2/- | | | | | | | XXX | | | XXX | | |
| 27 Payne, S | 1/- | | | XXX | | | | | | | | | |
| 32 Peoples, S | 5/1 | XXX | XXX | XXX | XXX | | | | START | | | | |
| 80 Pettit, C | 9/- | XXX | XXX | | XXX | XXX | XXX | XXX | XXX | XXX | XXX | | |
| 74 Pfaff, B | 10/10 | START | START | START | START | START | START | START | START | START | START | | |
| 5 Phillips, C | 10/10 | START | START | START | START | START | START | START | START | START | START | | |
| 88 Pimpleton, K | 5/- | JIARI | XXX | XXX | XXX | | XXX | XXX | | | | | |
| 62 Plantin, D | 5/- | XXX | XXX | XXX | XXX | | | XXX | | | | | |
| 26 Quillen, J | 8/- | | | XXX | XXX | XXX | XXX | XXX | XXX | XXX | XXX | | |
| 6 Reynolds, M | 10/10 | START | START | START | START | START | START | START | START | START | START | | |
| 4R Rivers, D | 4/- | | | XXX | SIARI | SIARI | | | | SIARI | | | |
| 2 Rodgers, T | 6/- | | | XXX | XXX | XXX | XXX | XXX | | XXX | XXX | | |
| 15 Savoy, S | 10/10 | START | START | | | START | START | | START | | START | | |
| 2D Seisay, I | | | START | START | START | | | START | START | START | | | |
| IS Settle, T | 1/- | STADT | START | CTADT | XXX | CTADT | CTADT | CTADT | CTADT | CTADT | START | | |
| | 10/10 | START | | START | START | START | START | START | START | START | | | |
| 25 Shegog, A | 10/1 | XXX | XXX | XXX | XXX | XXX | XXX | XXX | XXX | XXX | START | | |
| 40 Skeens, T | 5/- | XXX | XXX | VVV | | XXX | VVV | XXX | VVV | | XXX | | |
| 46 Slye, Joey | 10/- | XXX | XXX | XXX | XXX | XXX | XXX | XXX | XXX | XXX | XXX | | |
| 79 Smith, T | 10/- | XXX | XXX | XXX | XXX | XXX | XXX | XXX | XXX | XXX | XXX | | |
| 3 Stroman, G | 10/10 | START | START | START | START | START | START | START | START | START | START | | |
| B7 Taylor, C | 10/- | XXX | XXX | XXX | XXX | XXX | XXX | XXX | XXX | XXX | XXX | | |
| 96 Taylor, J | 6/- | XXX | XXX | XXX | XXX | | | XXX | | | XXX | | |
| | 10/10 | START | START | START | START | START | START | START | START | START | START | | |
| | | | | | | | | | | | | | |
| 57 Teller, W 8 Walker, R 28 Watts, B | 10/10 | START XXX | START | START XXX | START | START | START | START | START | START | START XXX | | |

Starts indicated by START; XXX - Played; ... - Did Not Play

VIRGINIA TECH TEAM STATISTICS PASSING PUNT RETURN TOT RUSHING REVEIVING KICK RETURN DATE OPPONENT NO. YDS TD LG NO. YDS TD LG CMP-ATT-INT YDS TD LG NO YDS TD LG NO YDS TD LG OFF Sept. 3 vs West Virginia 46 15 15-27-0 1 39 3 Sept. 9 Delaware 16-29-0 Sept. 16 at East Carolina 34 25 25-33-0 5 70 2 Sept. 23 Old Dominion 21-32-1 Sept. 30 Clemson 19 30 30-45-2 35 4 Oct. 7 at Boston College 22-33-1 Oct. 21 North Carolina 15-27-0 Oct. 28 Duke 13-28-0 Nov. 4 at Miami 20-32-2 Nov. 11 at Georgia Tech 14-26-0 0 27 Nov. 18 at Virginia Nov. 24 16 46 191 2482 18 70 191-312-6 2482 18 70 19 483 Totals 69 116 1749 12 80 116-259-11 1749 12 80 13 245 Opponent

Games: 10 Avg/rush: 3.7 Avg/catch: 13.0 Pass effic: 143.23 KR avg: 25.4 PR avg: 11.4

All purpose avg/game: 525.3 Total offense avg/gm: 412.9

| | TACKLES | | SACKS | FU | MBLE | PASS DEFENSE | | ISE | BLKD | P/ | T ATTEMP | TS | | | | | |
|----------|-------------------|------|-------|-------|----------|--------------|----|--------|---------|-----|----------|------|-------|-----|-----|-----|-----|
| DATE | OPPONENT | SOLO | AST | TOTAL | TFL-YDS | NO-YDS | FF | FR-YDS | INT-YDS | QBH | BRK | KICK | KICK | RUN | RCV | SAF | PTS |
| Sept. 3 | vs West Virginia | 52 | 16 | 68 | 5.0-12 | 2.0-6 | 0 | 0-0 | 1-8 | 7 | 9 | 0 | 4-4 | 0 | 0 | 0 | 31 |
| Sept. 9 | Delaware | 32 | 42 | 74 | 12.0-58 | 4.0-37 | 1 | 1-0 | 1-55 | 5 | 2 | 0 | 3-3 | 0 | 0 | 0 | 27 |
| Sept. 16 | at East Carolina | 29 | 24 | 53 | 11.0-31 | 2.0-19 | 2 | 2-0 | 1-10 | 8 | 4 | 1 | 7-7 | 0 | 0 | 0 | 64 |
| Sept. 23 | Old Dominion | 18 | 22 | 40 | 4.0-7 | 1.0-1 | 1 | 0-0 | 1-0 | 5 | 6 | 0 | 5-5 | 0 | 0 | 0 | 38 |
| Sept. 30 | Clemson | 28 | 40 | 68 | 5.0-30 | 3.0-15 | 0 | 0-0 | 0-0 | 1 | 3 | 0 | 2-2 | 0 | 0 | 0 | 17 |
| Oct. 7 | at Boston College | 28 | 42 | 70 | 5.0-10 | 0.0-0 | 1 | 0-0 | 0-0 | 2 | 4 | 1 | 2-2 | 0 | 0 | 0 | 23 |
| Oct. 21 | North Carolina | 29 | 38 | 67 | 13.0-69 | 6.0-56 | 1 | 1-12 | 2-87 | 2 | 2 | 1 | 8-8 | 0 | 0 | 0 | 59 |
| Oct. 28 | Duke | 27 | 32 | 59 | 9.0-27 | 1.0-7 | 1 | 1-0 | 1-15 | 7 | 4 | 0 | 3-3 | 0 | 0 | 0 | 24 |
| Nov. 4 | at Miami | 38 | 6 | 44 | 6.0-20 | 2.0-12 | 2 | 0-0 | 3-56 | 1 | 1 | 0 | 1-1 | 0 | 0 | 0 | 10 |
| Nov. 11 | at Georgia Tech | 47 | 16 | 63 | 7.0-24 | 0.0-0 | 1 | 0-0 | 1-24 | 1 | 2 | 0 | 1-1 | 0 | 0 | 0 | 22 |
| Nov. 18 | Pitt | | | | | | | | | | | | | | • | | |
| Nov. 24 | at Virginia | | | | | | | | | | | | | | | | |
| | Totals | 328 | 278 | 606 | 77.0-288 | 21.0-153 | 10 | 5-12 | 11-255 | 39 | 38 | 3 | 36-36 | 0 | 0 | 0 | 315 |
| | Opponent | 411 | 410 | 821 | 59.0-207 | 19.0-119 | 4 | 4-37 | 6-96 | 33 | 34 | 1 | 19-19 | 0 | 0 | 0 | 148 |

| | | | F | | | | PUNTING | | | | | D GOALS | i | | P P | CICKOFFS | | |
|----------|-------------------|----|------|------|----|------|---------|----|-----|-----|----------|---------|------|----|------|----------|----|----|
| DATE | OPPONENT | NO | YDS | AVG | LG | BLKD | TB | FC | 50+ | 120 | ATT-MADE | LG | BLKD | NO | YDS | AVG | TB | OB |
| Sept. 3 | vs West Virginia | 8 | 372 | 46.5 | 54 | 0 | 1 | 3 | 2 | 3 | 3-1 | 25 | 0 | 6 | 390 | 65.0 | 6 | 0 |
| Sept. 9 | Delaware | 5 | 228 | 45.6 | 49 | 0 | 0 | 4 | 0 | 2 | 4-2 | 50 | 1 | 6 | 390 | 65.0 | 6 | 0 |
| Sept. 16 | at East Carolina | 2 | 92 | 46.0 | 51 | 0 | 1 | 0 | 1 | 0 | 3-3 | 37 | 0 | 12 | 767 | 63.9 | 10 | 0 |
| Sept. 23 | Old Dominion | 4 | 144 | 36.0 | 41 | 0 | 0 | 1 | 0 | 1 | 2-1 | 31 | 0 | 7 | 455 | 65.0 | 7 | 0 |
| Sept. 30 | Clemson | 5 | 215 | 43.0 | 51 | 0 | 1 | 3 | 3 | 0 | 2-1 | 43 | 0 | 3 | 195 | 65.0 | 3 | 0 |
| Oct. 7 | at Boston College | 7 | 307 | 43.9 | 51 | 0 | 0 | 5 | 2 | 3 | 3-3 | 34 | 0 | 6 | 390 | 65.0 | 4 | 0 |
| Oct. 21 | North Carolina | 4 | 177 | 44.2 | 53 | 0 | 0 | 2 | 1 | 4 | 2-1 | 37 | 0 | 10 | 635 | 63.5 | 7 | 0 |
| Oct. 28 | Duke | 5 | 196 | 39.2 | 49 | 0 | 0 | 1 | 0 | 4 | 1-1 | 34 | 0 | 5 | 323 | 64.6 | 4 | 0 |
| Nov. 4 | at Miami | 6 | 238 | 39.7 | 45 | 0 | 0 | 6 | 0 | 1 | 1-1 | 50 | 0 | 3 | 195 | 65.0 | 3 | 0 |
| Nov. 11 | at Georgia Tech | 5 | 199 | 39.8 | 51 | 0 | 0 | 2 | 1 | 1 | 1-1 | 41 | 0 | 5 | 306 | 61.2 | 1 | 0 |
| Nov. 18 | Pitt | | | | | | | | | | | | | | | | | |
| Nov. 24 | at Virginia | | | | | | | | | | | | | | | | | |
| | Totals | 51 | 2168 | 42.5 | 54 | 0 | 3 | 27 | 10 | 19 | 22-15 | 50 | 1 | 63 | 4046 | 64.2 | 51 | 0 |
| | Opponent | 76 | 3072 | 40.4 | 58 | 2 | 2 | 29 | 13 | 12 | 10-5 | 35 | 1 | 34 | 2154 | 63.4 | 13 | 2 |

OPPONENT TEAM STATISTICS RUSHING REVEIVING KICK RETURN PUNT RETURN TOT **PASSING** LG CMP-ATT-INT YDS TD LG DATE OPPONENT NO. YDS NO. YDS TD TD LG NO YDS TD LG NO YDS TD LG OFF Sept. 3 vs West Virginia 42 31 31-54-1 3 60 0 -3 Sept. 9 Delaware 8-17-1 Sept. 16 at East Carolina 9 11 11-30-1 2 76 2 Sept. 23 8-26-1 Old Dominion Sept. 30 Clemson 24 12 12-21-0 60 1 Oct. 7 at Boston College 14-33-0 Oct. 21 43 3 North Carolina 8-22-2 Oct. 28 Duke 10-24-1 0 41 Nov. 4 at Miami 11-23-3 Nov. 11 at Georgia Tech 2-8-1 2 80 Nov. 18 at Virginia Nov. 24 Opponent totals 6 69 116 1749 12 80 116-259-11 1749 12 80 13 245 16 46 191 2482 18 70 191-312-6 2482 18 70 19 483 Virginia Tech

Games: 10 Avg/rush: 3.6 Avg/catch: 15.1 Pass effic: 108.31 KR avg: 18.8 PR avg: 6.0

All purpose avg/game: 348.3 Total offense avg/gm: 310.6

| | | | 1 | ACKLES | | SACKS | FU | MBLE | PAS | SS DEFEN | ISE | BLKD | PA | T ATTEMP | TS | | |
|----------|-------------------|------|-----|--------|----------|----------|----|--------|---------|----------|-----|------|-------|----------|-----|-----|-----|
| DATE | OPPONENT | SOLO | AST | TOTAL | TFL-YDS | NO-YDS | FF | FR-YDS | INT-YDS | QBH | BRK | KICK | KICK | RUN | RCV | SAF | PTS |
| Sept. 3 | vs West Virginia | 41 | 32 | 73 | 8.0-12 | 1.0-2 | 0 | 0-0 | 0-0 | 3 | 4 | 0 | 3-3 | 0 | 0 | 0 | 24 |
| Sept. 9 | Delaware | 27 | 30 | 57 | 2.0-6 | 1.0-5 | 1 | 1-0 | 0-0 | 7 | 1 | 1 | 0-0 | 0 | 0 | 0 | 0 |
| Sept. 16 | at East Carolina | 47 | 68 | 115 | 5.0-24 | 1.0-11 | 0 | 0-0 | 0-0 | 3 | 3 | 0 | 2-2 | 0 | 0 | 0 | 17 |
| Sept. 23 | Old Dominion | 41 | 66 | 107 | 5.0-10 | 1.0-3 | 0 | 0-0 | 1-0 | 2 | 3 | 0 | 0-0 | 0 | 0 | 0 | 0 |
| Sept. 30 | Clemson | 34 | 56 | 90 | 8.0-32 | 2.0-14 | 1 | 1-0 | 2-22 | 6 | 4 | 0 | 4-4 | 0 | 0 | 0 | 31 |
| Oct. 7 | at Boston College | 52 | 38 | 90 | 9.0-46 | 5.0-35 | 0 | 0-0 | 1-9 | 2 | 4 | 0 | 1-1 | 0 | 0 | 0 | 10 |
| Oct. 21 | North Carolina | 38 | 38 | 76 | 6.0-12 | 1.0-3 | 0 | 0-0 | 0-0 | 1 | 4 | 0 | 1-1 | 0 | 0 | 0 | 7 |
| Oct. 28 | Duke | 37 | 44 | 81 | 2.0-6 | 1.0-5 | 0 | 0-0 | 0-0 | 2 | 6 | 0 | 0-0 | 0 | 0 | 0 | 3 |
| Nov. 4 | at Miami | 52 | 22 | 74 | 8.0-37 | 4.0-25 | 2 | 2-37 | 2-65 | 4 | 1 | 0 | 4-4 | 0 | 0 | 0 | 28 |
| Nov. 11 | at Georgia Tech | 42 | 16 | 58 | 6.0-22 | 2.0-16 | 0 | 0-0 | 0-0 | 3 | 3 | 0 | 4-4 | 0 | 0 | 0 | 28 |
| Nov. 18 | Pitt | | | | | | | | | | | | | | | | |
| Nov. 24 | at Virginia | | | | | | | | | | | | | | | | |
| | Opponent totals | 411 | 410 | 821 | 59.0-207 | 19.0-119 | 4 | 4-37 | 6-96 | 33 | 34 | 1 | 19-19 | 0 | 0 | 0 | 148 |
| | Virginia Tech | 328 | 278 | 606 | 77.0-288 | 21.0-153 | 10 | 5-12 | 11-255 | 39 | 38 | 3 | 36-36 | 0 | 0 | 0 | 315 |

| | | | | | | | PUNTING | | | | | D GOALS | | | P P | ICKOFFS | | |
|----------|-------------------|----|------|------|----|------|---------|----|-----|-----|----------|---------|------|----|------|---------|----|----|
| DATE | OPPONENT | NO | YDS | AVG | LG | BLKD | TB | FC | 50+ | 120 | ATT-MADE | LG | BLKD | NO | YDS | AVG | TB | OB |
| Sept. 3 | vs West Virginia | 8 | 372 | 46.5 | 54 | 0 | 1 | 3 | 2 | 3 | 3-1 | 25 | 0 | 6 | 390 | 65.0 | 6 | 0 |
| Sept. 9 | Delaware | 5 | 228 | 45.6 | 49 | 0 | 0 | 4 | 0 | 2 | 4-2 | 50 | 1 | 6 | 390 | 65.0 | 6 | 0 |
| Sept. 16 | at East Carolina | 6 | 228 | 38.0 | 51 | 0 | 0 | 2 | 1 | 1 | 2-1 | 35 | 1 | 4 | 260 | 65.0 | 2 | 0 |
| Sept. 23 | Old Dominion | 10 | 415 | 41.5 | 52 | 0 | 0 | 4 | 1 | 3 | 0-0 | 0 | 0 | 1 | 65 | 65.0 | 0 | 0 |
| Sept. 30 | Clemson | 7 | 265 | 37.9 | 53 | 0 | 0 | 3 | 2 | 1 | 2-1 | 23 | 0 | 6 | 374 | 62.3 | 1 | 1 |
| Oct. 7 | at Boston College | 9 | 361 | 40.1 | 56 | 1 | 0 | 2 | 1 | 1 | 2-1 | 32 | 0 | 3 | 195 | 65.0 | 3 | 0 |
| Oct. 21 | North Carolina | 11 | 482 | 43.8 | 58 | 1 | 0 | 4 | 4 | 2 | 0-0 | 0 | 0 | 2 | 130 | 65.0 | 2 | 0 |
| Oct. 28 | Duke | 7 | 302 | 43.1 | 49 | 0 | 0 | 1 | 0 | 0 | 1-1 | 31 | 0 | 2 | 129 | 64.5 | 0 | 0 |
| Nov. 4 | at Miami | 4 | 161 | 40.2 | 50 | 0 | 1 | 2 | 1 | 1 | 0-0 | 0 | 0 | 5 | 322 | 64.4 | 3 | 0 |
| Nov. 11 | at Georgia Tech | 3 | 135 | 45.0 | 52 | 0 | 0 | 0 | 1 | 1 | 1-0 | 0 | 0 | 5 | 311 | 62.2 | 0 | 0 |
| Nov. 18 | Pitt | | | | | | | | | | | | | | | | | |
| Nov. 24 | at Virginia | | | | | | | | | | | | | | | | | |
| | Opponent totals | 76 | 3072 | 40.4 | 58 | 2 | 2 | 29 | 13 | 12 | 10-5 | 35 | 1 | 34 | 2154 | 63.4 | 13 | 2 |
| | Virginia Tech | 51 | 2168 | 42.5 | 54 | 0 | 3 | 27 | 10 | 19 | 22-15 | 50 | 1 | 63 | 4046 | 64.2 | 51 | 0 |

| Statistic | National Rank | Conference Rank | Value | National Leader | Value | Conference Leader | Value |
|--|------------------|--------------------|--------|--|----------------|--------------------------------|--------|
| 3rd Down Conversion Pct (129 ranked) | 82 | 9 | 0.378 | Wisconsin | 0.520 | Clemson | 0.458 |
| 3rd Down Conversion Pct Defense (129 ranked) | 4 | 2 | 0.257 | Michigan | 0.237 | Syracuse | 0.254 |
| 4th Down Conversion Pct (129 ranked) | 98 | 13 | 0.421 | Alabama | 1.000 | Clemson | 0.818 |
| 4th Down Conversion Pct Defense (129 ranked) | 38 | 4 | 0.438 | San Diego St. | 0.000 | Duke | 0.333 |
| Blocked Kicks (54 ranked) | 13 | 3 | 3 | Northern III. | 6 | NC State Florida St. | 4 4 |
| Blocked Kicks Allowed (127 ranked) | 34 | 1 | 1 | 33 teams tied | 0 | 5 teams tied | 1 |
| Blocked Punts (15 ranked) | 7 | 2 | 2 | 4 teams tied | 4 | NC State | 3 |
| Blocked Punts Allowed (129 ranked) | 1 | 1 | 0 | 75 teams tied | 0 | 4 teams tied | 0 |
| Completion Percentage (129 ranked) | 43 | 5 | 0.612 | Oklahoma | 0.722 | Clemson | 0.656 |
| Defensive TDs (35 ranked) | 10 | 2 | 3 | Texas | 6 | Duke | 4 |
| Fewest Penalties (129 ranked) | 21 | | 47 | Minnesota Georgia Tech | 36 36 | Georgia Tech | 36 |
| Fewest Penalties Per Game (129 ranked) | 21 | 4 | 4.70 | Minnesota | 3.60 | Boston College | 3.70 |
| Fewest Penalty Yards (129 ranked) | 27 | | 438 | Georgia Tech Boston College | 291 291 | Georgia Tech Boston College | 291 |
| Fewest Penalty Yards Per Game (129 ranked) | 25 | 4 | 43.80 | Boston College | 29.10 | Boston College | 29.10 |
| First Downs Defense (129 ranked) | 9 | 2 | 151 | Mississippi St. | 132 | Georgia Tech | 148 |
| First Downs Offense (129 ranked) | 38 | 7 | 219 | Ohio St. | 281 | Louisville | 273 |
| Fumbles Lost (129 ranked) | 19 | | 4 | lowa St. | 0 | Miami (FL) | 2 |
| Fumbles Recovered (129 ranked) | 76 | | 5 | Bowling Green | 15 | Miami (FL) Louisville | 8 |
| Kickoff Return Defense (129 ranked) | 33 | 1 | 18.85 | New Mexico | 13.33 | Virginia Tech | 18.85 |
| Kickoff Returns (129 ranked) | 13 | 3 | 25.42 | Wyoming | 29.06 | Virginia | 27.47 |
| Net Punting (129 ranked) | 20 | 2 | 40.63 | Texas | 44.65 | Syracuse | 41.32 |
| Passes Had Intercepted (129 ranked) | 32 | 5 | 6 | Alabama San Diego St. | 2 2 | Georgia Tech | 3 |
| Passes Intercepted (127 ranked) | 30 | 5 | 11 | Fla. Atlantic | 18 | Miami (FL) | 16 |
| Passing Offense (129 ranked) | 48 | 7 | 248.2 | Oklahoma | 388.8 | Louisville | 319.5 |
| Passing Yards Allowed (129 ranked) | 14 | 1 | 174.9 | Air Force | 143.1 | Virginia Tech | 174.9 |
| Passing Yards per Completion (129 ranked) | 41 | 5 | 12.99 | Navy | 25.37 | Georgia Tech | 21.24 |
| Punt Return Defense (129 ranked) | 47 | 4 | 6.00 | Ohio St. | 0.00 | Syracuse | 2.67 |
| Punt Returns (129 ranked) | 23 | 6 | 11.35 | Washington | 21.05 | Pittsburgh | 19.50 |
| Red Zone Defense (129 ranked) | 5 | 1 | 0.700 | Troy | 0.586 | Virginia Tech | 0.700 |
| Red Zone Offense (127 ranked) | 83 | 9 | 0.818 | Georgia | 0.974 | Wake Forest | 0.930 |
| Rushing Defense (129 ranked) | 33 | 3 | 135.7 | Wisconsin | 81.5 | Clemson | 112.7 |
| Rushing Offense (129 ranked) | 64 | 8 | 164.7 | Navy | 369.8 | Georgia Tech | 324.0 |
| Sacks Allowed (129 ranked) | 60 | 5 | 1.90 | Army West Point | 0.10 | NC State | 1.10 |
| Scoring Defense (129 ranked) | 6 | 1 | 14.8 | Alabama | 11.2 | Virginia Tech | 14.8 |
| Scoring Offense (129 ranked) | 46 | 5 | 31.5 | UCF | 48.6 | Louisville | 36.8 |
| Tackles for Loss Allowed (129 ranked) | 63 | 5 | 5.90 | Missouri | 2.70 | Miami (FL) | 5.00 |
| Team Passing Efficiency (129 ranked) | 34 | 3 | 143.23 | Oklahoma | 205.15 | Wake Forest | 160.04 |
| Team Passing Efficiency Defense (129 ranked) | 12 | 3 | 108.31 | Wisconsin | 94.46 | Boston College | 95.71 |
| Team Sacks (129 ranked) | 61 | 8 | 2.10 | Clemson | 3.80 | Clemson | 3.80 |
| Team Tackles for Loss (129 ranked) | 11 | 4 | 7.7 | Northern III. | 9.1 | Miami (FL) | 8.8 |
| Time of Possession (129 ranked) | 27 | 4 | 31:45 | Navy | 35:47 | Georgia Tech | 34:32 |
| Total Defense (129 ranked) | 15 | 2 | 310.6 | Wisconsin | 247.6 | Clemson | 297.6 |
| Total Offense (129 ranked) | 53 | 8 | 412.9 | Oklahoma | 600.7 | Louisville | 543.7 |
| Turnover Margin (129 ranked) | 21 | 2 | 0.60 | Wyoming | 1.70 | Miami (FL) | 1.67 |
| Turnovers Gained (129 ranked) | 47 | 3 | 16 | Wyoming Washington St. Central Mich. | 27 27 27 | Miami (FL) | 24 |
| Turnovers Lost (129 ranked) | 19 | 4 | 10 | Alabama | 5 | Wake Forest | 7 |
| Winning Percentage (128 ranked) | 26 | 3 | 0.700 | 4 teams tied | 1.000 | Miami (FL) | 1.000 |





| | | N. et | 0.1 | | | | 0.1 | |
|--|---|--------------------------------|---------------------------|---------------------------------|--|--------------|--|----------------------|
| Statistic | Player | Rank | Conference Rank | Value | National Leader | Value | Conference Leader | Value |
| All Purpose (200 ranked) | Travon McMillian Cam Phillips | 154 178 | 20 24 | 84.40 80.10 | Rashaad Penny, San Diego St. | 203.30 | Greg Dortch, Wake Forest | 161.25 |
| Blocked Kicks (2 ranked) | | | | | Justin Lawler, SMU | 3 | Brian Burns, Florida St. | 2 |
| Combined Kick Returns (200 ranked) | Greg Stroman Travon McMillian | 63 121 | 11 13 | 370 240 | Michael Walker, Boston College | 973 | Michael Walker, Boston College | 973 |
| Completion Percentage (105 ranked) | Josh Jackson | 42 | 4 | 0.616 | Baker Mayfield, Oklahoma | 0.712 | Kelly Bryant, Clemson | 0.653 |
| Completions Per Game (100 ranked) | Josh Jackson | 49 | 8 | 18.30 | Tyler Rogers, New Mexico St. | 29.11 | Eric Dungey, Syracuse | 25.00 |
| Field Goal Percentage (106 ranked) | Joey Slye | 80 | 8 | 0.682 | Dominik Eberle, Utah St. | 0.938 | Blanton Creque, Louisville | 0.857 |
| Field Goals Per Game (133 ranked) | Joey Slye | 22 | 4 | 1.50 | Matt Gay, Utah | 2.20 | Cole Murphy, Syracuse | 1.90 |
| Forced Fumbles (48 ranked) | Tremaine Edmunds | 16 | 1 | 0.30 | Joe Ostman, Central Mich. Anthony Winbush, Ball St. | 0.50 0.50 | Tremaine Edmunds, Virginia Tech James Hearns, Louisville Chucky Williams, Louisville | 0.30 0.30 0.30 |
| Fumbles Recovered (12 ranked) | Trevon Hill | 12 | 1 | 2 | Brian Keyes, UNLV | 4 | 7 players tied | 2 |
| Interceptions Per Game (137 ranked) | Greg Stroman Terrell Edmunds Reggie Floyd | 62 137 137 | 6 15 15 | 0.3 0.2 0.2 | Joshua Jackson, Iowa | 0.7 | Lukas Denis, Boston College | 0.5 |
| Kickoff Return TDs (12 ranked) | | | | | Tony Pollard, Memphis Marcus Green, LaMonroe Isaiah Harper, Old Dominion | 3 3 3 | Anthony Ratliff-Williams, North Carolina | 2 |
| Kickoff Returns (107 ranked) | | | | | Tony Pollard, Memphis | 41.1 | Joe Reed, Virginia | 28.9 |
| Passes Defended (32 ranked) | Greg Stroman | 32 | 4 | 1.2 | Joshua Jackson, Iowa | 2.3 | Mark Gilbert, Duke | 1.5 |
| Passing Efficiency (105 ranked) | Josh Jackson | 31 | 3 | 143.8 | Baker Mayfield, Oklahoma | 202.1 | John Wolford, Wake Forest | 162.8 |
| Passing TDs (145 ranked) | Josh Jackson | 31 | 5 | 17 | Drew Lock, Missouri | 35 | Kurt Benkert, Virginia Lamar Jackson, Louisville | 21 21 |
| Passing Yards (130 ranked) | Josh Jackson | 34 | 6 | 2,382 | Mason Rudolph, Oklahoma St. | 3,690 | Lamar Jackson, Louisville | 3,003 |
| Passing Yards Per Game (130 ranked) | Josh Jackson | 39 | 7 | 238.2 | Mason Rudolph, Oklahoma St. | 369.0 | Lamar Jackson, Louisville | 300.3 |
| Passing Yards per Completion (105 ranked) | Josh Jackson | 30 | 4 | 13.02 | Baker Mayfield, Oklahoma | 16.71 | Malik Rosier, Miami (FL) | 14.26 |
| Points Responsible For (192 ranked) | Josh Jackson Joey Slye | 41 113 | 7 12 | 120 79 | J.T. Barrett, Ohio St. | 224 | Lamar Jackson, Louisville | 218 |
| Points Responsible For Per Game (200 ranked) | Josh Jackson Joey Slye | 46 127 | 7 14 | 12.0 7.9 | J.T. Barrett, Ohio St. | 22.4 | Lamar Jackson, Louisville | 21.8 |
| Punt Return TDs (9 ranked) | Greg Stroman | 2 | 1 | 2 | Dante Pettis, Washington | 4 | Quadree Henderson, Pittsburgh Greg Stroman, Virginia Tech | 2 2 |
| Punt Returns (57 ranked) | Greg Stroman | 16 | 5 | 12.3 | Dante Pettis, Washington | 21.7 | Quadree Henderson, Pittsburgh | 16.1 |
| Punting (105 ranked) | Oscar Bradburn | 47 | 10 | 42.5 | Michael Dickson, Texas | 48.6 | Tom Sheldon, North Carolina | 45.8 |
| Receiving TDs (172 ranked) | Cam Phillips Sean Savoy Travon McMillian | 49 110 172 | 5 11 23 | 6 4 3 | David Sills, West Virginia | 18 | Greg Dortch, Wake Forest | 9 |
| Receiving Yards (200 ranked) | Cam Phillips Sean Savoy | 29 179 | 4 23 | 801 447 | Michael Gallup, Colorado St. | 1,298 | Steve Ishmael, Syracuse | 1,131 |
| Receiving Yards Per Game (200 ranked) | Cam Phillips Sean Savoy | 36 183 | 5 24 | 80.1 44.7 | Michael Gallup, Colorado St. | 118.0 | Steve Ishmael, Syracuse | 113.1 |
| Receptions Per Game (194 ranked) | Cam Phillips Sean Savoy | 26 149 | 6 18 | 6.0 3.7 | Trey Quinn, SMU | 9.6 | Steve Ishmael, Syracuse | 9.2 |
| Rush Yards Per Carry (167 ranked) | Travon McMillian | 125 | 14 | 4.30 | Khalil Tate, Arizona | 11.65 | Travis Homer, Miami (FL) | 6.66 |
| Rushing TDs (164 ranked) | | | | | Devin Singletary, Fla. Atlantic | 22 | Taquon Marshall, Georgia Tech | 16 |
| Rushing Yards (200 ranked) | Travon McMillian | 178 | 22 | 434 | Bryce Love, Stanford | 1,622 | Lamar Jackson, Louisville | 1,176 |
| Rushing Yards Per Game (200 ranked) | Travon McMillian | 187 | 23 | 43.4 | Bryce Love, Stanford | 180.2 | Lamar Jackson, Louisville | 117.6 |
| Sacks (67 ranked) | | | | | Joe Ostman, Central Mich. | 1.25 | Bradley Chubb, NC State | 1.00 |
| Scoring (197 ranked) | Joey Slye | 51 | 6 | 7.9 | Devin Singletary, Fla. Atlantic | 13.8 | Taquon Marshall, Georgia Tech | 10.9 |
| Solo Tackles (48 ranked) | | | | | Joe Dineen Jr., Kansas | 8.0 | Jessie Bates III, Wake Forest | 5.1 |
| Tackles For Loss (32 ranked) | | | | | Bradley Chubb, NC State | 2.3 | Bradley Chubb, NC State | 2.3 |
| Total Interceptions (43 ranked) | Greg Stroman | 43 | 5 | 3 | Joshua Jackson, Iowa | 7 | Lukas Denis, Boston College | 5 |
| Total Offense (200 ranked) | Josh Jackson | 39 | 6 | 258.6 | Lamar Jackson, Louisville | 417.9 | Lamar Jackson, Louisville | 417.9 |
| Total Points Scored (141 ranked) | Joey Slye | 43 | 5 | 79 | Devin Singletary, Fla. Atlantic | 138 | Taquon Marshall, Georgia Tech | 96 |
| Total Tackles (493 ranked) | Tremaine Edmunds Andrew Motuapuaka Mook Reynolds Terrell Edmunds Reggie Floyd | 42 115 207 280 398 | 7 15 27 33 41 | 8.6 7.5 6.5 5.9 5.3 | Frank Ginda, San Jose St. | 13.8 | Micah Kiser, Virginia | 10.6 |
| Total Touchdowns (122 ranked) | | | | | Devin Singletary, Fla. Atlantic | 23 | Taquon Marshall, Georgia Tech | 16 |
| Yards per Pass Attempt (105 ranked) | Josh Jackson | 29 | 4 | 8.02 | Baker Mayfield, Oklahoma | 11.90 | John Wolford, Wake Forest | 8.92 |
| Yards per Reception (200 ranked) | Cam Phillips | 189 | 16 | 13.35 | Aaron Cephus, Rice | 25.82 | Ricky Jeune, Georgia Tech | 21.90 |