IRGINIATE **2017** FOOTBALL

AMERICA'S LONGEST ACTIVE BOWL STREAK - 25 STRAIGHT | 11 CONFERENCE TITLES - 4 ACC TITLES | HOME OF THE #LPD - 802.0 SACKS & 370 INTS LEAD FBS SINCE 1996 | 100% GRADUATION RATE OF SENIORS SINCE 2012







| | Date | Saturday, Nov. 11 |
|---|-------------|---|
| 묘 | Time | |
| Z | Location | Atlanta, Ga. |
| _ | Venue | Bobby Dodd Stadium 55,000 ordVirginia Tech, 9-5 |
| ⊒ | Capacity | 55,000 |
| ≣ | Series Reco | rd Virginia Tech, 9-5 |
| | Last Meetin | g 11/12/16 |
| | | |

- Hokies (7-2) visit the Yellow Jackets (4-4).
- (8-1) and No. 7 Miami (8-0), who are a combined 16-1.
- GT is coming off a 40-36 loss at Virginia (11/4) and has FBS LEADERS SCORING DEFENSE, 2017 lost three of its last four contests.
- VT is seeking to avenge a 30-20 home loss vs. GT (11/12/16), the Hokies' only home loss against an ACC Coastal foe under head coach Justin Fuente.
- The Hokies are 9-4 in ACC play against GT, including a 5-1 mark in Atlanta. VT won it's last trip to Bobby Dodd Stadium by a 23-21 mark (11/12/15).
- Virginia Tech has never lost back-to-back games to Georgia Tech since joining the ACC in 2004.

KEY SCORING STATS ON HOKIES, JACKETS

- Since joining the ACC in 2004, Tech is 39-3 on the road when holding foes to 21 points or fewer.
- VT owns an overall streak of 16 straight wins when holding foes to 21 points or less dating back to a win vs. NCSU (10/9/15).
- Dating back to 1996, Virginia Tech is 44-3 on the road when scoring 30 points or more, including a 27-1 mark in ACC games.
- Virginia Tech is 13-1 under Justin Fuente when scoring 30+ points.
- Under head coach Paul Johnson, GT is 2-20 against FBS foes when scoring 17 points or fewer, including an 0-3 mark against Virginia Tech.
- · Georgia Tech suffered a pair of one-point losses to Tennessee (9/4) and Miami (10/14). Both VT and GT own a win over UNC and a loss to Clemson.

#LPD MUST STOP THE GROUND GAME

- GT has lost 17 of its last 19 games when being held under 200 net rushing yards (3 losses vs. VT).
- GT leads the ACC in rush off. (331.9 ypg), while VT leads the ACC in rush def. (122.8 ypg).
- VT limited the Yellow Jackets to 161 net rushing yards in a 23-21 win at GT (11/8/15).

#25STRAIGHT BOWL BERTHS

• Tech's 25-year bowl streak is now tied with Alabama (1959-83) as the third-longest in college football history.

LONGEST BOWL STREAKS IN NCAA HISTORY

| TOTAL OF THE STATE | | | | | |
|--|---------------|---------|-------|--------|--|
| | Team | Seasons | Began | Ended | |
| 1. | Nebraska | 35 | 1969 | 2003 | |
| 2. | Michigan | 33 | 1975 | 2007 | |
| 3. | Virginia Te | ch 25 | 1993 | Active | |
| | Alabama | 25 | 1959 | 1983 | |
| 5. | Florida State | 24 | 1982 | 2005* | |
| | | | | | |

*Bowl appearance vacated by NCAA

HOKIES SET FOR ANOTHER ACC BATTLE AT GT THE #LPD LEADS AMERICA FROM #SACKSBURG

- Virginia Tech travels to Georgia Tech as the No. 17
 The #LPD is tied for fourth in the country in scoring defense (13 ppg). The top five teams in scoring D own a combined 41-3 record.
- VT is coming off a 28-10 loss at Miami. VT's two losses Since Bud Foster took over sole duties as Tech's DC in 1996, only have come against a pair of Top 10 teams - No. 4 Clemson Alabama (16.2) and Ohio State (16.7) have allowed fewer PPG than Virginia Tech (17.5).

| | Teams | PPG | Record | AP Rank |
|----|---------------|------|--------|---------|
| 1. | Alabama | 9.8 | 9-0 | No. 1 |
| 2. | Washington | 11.1 | 8-1 | No. 9 |
| 3. | Georgia | 11.7 | 8-0 | No. 2 |
| 4. | Virginia Tech | 13.3 | 7-2 | No. 17 |
| | Wisconsin | 13.3 | 9-0 | No. 6 |

- Since 1996, no FBS team owns more sacks than VT (802.0).
- After allowing 2.0 sacks in its first three games. GT has permitted 12.0 sacks in its last three contests.

THE REAL #DBU

- Dating back to 1996, no FBS team owns more INTs than Tech's famed Lunch Pail Defense (370).
- Over that same span, only Florida (46) owns more INT return TDs than Virginia Tech (45) and Ohio State (45).

P5 LEADERS - MOST INTERCEPTIONS, 1996-PRESENT

| | Team | INTs | INT Return TDs | |
|----|---------------|------|----------------|-------------|
| 1. | Virginia Tech | 370 | 45 | T2nd in FBS |
| 2. | Ohio State | 362 | 45 | T2nd in FBS |
| 3. | Florida | 357 | 46 | Leads FBS |

• Tech is 39-4 when forcing three or more INTs dating back to 1996. One of those rare losses came last week at Miami.

THIRD-DOWN DOMINANCE BY THE #LPD

Only Syracuse (22.0), WSU (24.3) and Michigan (24.4) are holding foes to a lower third-down conversion rate than VT (24.8).

FRS LEADERS - THIRD-DOWN DEFENSE 2017

| | 1 DO LEADERO THIRD DOWN DELENCE, 2017 | | | | |
|----|---------------------------------------|------|-----------|--------|--|
| | Team | % | Atts-Conv | Record | |
| | Syracuse | 22.0 | 26-118 | 4-5 | |
| 2. | Washington St. | 24.3 | 33-136 | 8-2 | |
| 3. | Michigan | 24.4 | 29-119 | 7-2 | |
| 4. | Virginia Tech | 24.8 | 34-137 | 7-2 | |
| 5. | Northern Illinois | 26.2 | 39-139 | 6-3 | |
| | | | | | |

CAM PHILLIPS ON VERGE OF ANOTHER VT RECORD

- WR Cam Phillips is VT's all-time leading receiver with history with 223 catches and has a catch in a VT-record 36 straight games.
- Phillips owns 2,856 receiving yards to rank third in VT history, needing 112 more to overtake WR Isaiah Ford (2,967) for the school record.
- He ranks fourth in the ACC averaging 88.1 receiving ypg.

VT RECORD BOOK - CAREER RECEIVING YARDS

| | Player | Yards | Recs | TDs | Years |
|------|----------------|--------|------|-----|-----------|
| 1. | Isaiah Ford | 2,967* | 210 | 24* | 2014-16 |
| 2. | Jarrett Boykin | 2,884 | 184 | 18 | 2008-11 |
| 3. | Cam Phillips | 2,856 | 223* | 16 | 2014-pres |
| *1/7 | | | | | |

TECH TOPS ACC IN WINS SINCE 2004

- Since VT joined the ACC in 2004, no team has claimed more ACC titles (4) or ACC Coastal crowns than the Hokies (6).
- Dating back to 2004, only Clemson (79) has more ACC victories than Virginia Tech (78).

BEAMER BALL LIVES HERE!

- · CB Greg Stroman is tied for second in VT history with four career punt return TDs - only CB DeAngelo Hall (5) has more.
- Stroman's four PR TDs have come over his last 21 games. He's averaged a TD once every 14.3 returns over that span.
- Stroman (120) needs 16 more punt returns to overtake John Ludlow (135) for the most in Virginia Tech history.
- Stroman (1,077) also needs 220 more punt return yards to overtake Eddie Royal (1,296) for the all-time lead in Tech history.
- Stroman is third in the ACC with a 13.1-yard PR average.
- Tech is third among P5 teams in punt coverage, allowing four punt return yards, trailing Utah (-12) and Ohio State (0).
- Only Oklahoma (58) and Auburn (54) have more touchbacks on kickoffs than Virginia Tech (50).
- VT leads the ACC in net punt average (41.4).

QB JOSH JACKSON = TOP FROSH QB IN USA

• QB Josh Jackson's 17 TD passes and 2,229 passing yards are the most ever by a VT freshman and are the most of any FBS freshman in 2017. Jackson's 147.7 rating ranks second in the ACC.

FRESHMEN POWER FIVE LEADERS PASSING VARDS

| TREGINIER TOWER THE ELADERO, TAGGING TARDO | | | | | |
|--|-------|-------|--------|--------|-----|
| Quarterback | Team | Yards | Comp % | Rating | TDs |
| Josh Jackson | VT | 2,229 | 62.4 | 147.7 | 17 |
| Jake Fromm | UGA | 1,459 | 63.3 | 172.7 | 15 |
| Sam Fhlinger | Tevas | 1 419 | 55.7 | 124 0 | 6 |

9-GAME VIRGINIA TECH OB COMPARISON

 Here's a look at Jackson's nine-game stats compared to QB Jerod Evans who re-wrote Tech's record book in 2016. Both passers guided Tech to 7-2 marks after nine games.

Quarterback Pass (%) TD/INT Yds Rate Sack W-L
 Josh Jackson
 169-271 (62.4)
 17/6
 2,229
 147.7
 16.0
 7-2

 Jerod Evans
 156-252 (61.7)
 21/2
 2,203
 160.6
 17.0
 7-2

#LPD BEST IN ACC. OTHER STATS ON VT-GT

- The #LPD is leading the ACC in six categories: scoring defense (13.3 ppg), total defense (300.6 ypg), rushing defense (122.8 ypg), pass defense (177.8 ypg), first downs allowed (14.7 pg) and red zone defense (70.6 scoring pct.).
- VT is tied for third in the ACC in scoring offense (32.6 ppg), while GT is sixth at 31.6 ppg.
- GT's offense leads the ACC on third down (45.0%) but is last in passing offense (83.4 ppg).
- GT's leads the ACC in pass efficiency (158.4), while VT is second (146.9).
- Virginia Tech leads the ACC in fewest first downs allowed (132), while Georgia Tech (134) is second.
- Virginia Tech is second in the ACC and fourth in the FBS in third-down defense (24.8%). GT is third in the ACC (27.2%).

THE COACHING MATCHUP

| Virginia Tech | School | Georgia Tech |
|----------------------|---------------------|-------------------------|
| Justin Fuente | Coach | Paul Johnson |
| Murray State (1999) | Alma Mater | Western Carolina (1979) |
| 17-6 (Second Season) | Record at School | 74-52 (10th Season) |
| 43-29 (Sixth Season) | Overall Record | 181-91 (21st Season) |
| 0-1 | Record vs. Opponent | |
| 0-1 | Record vs. Coach | 1-0 |

| Justin Fuente | At Tech | Career |
|---------------------|---------|--------|
| vs. ACC | 9-4 | 9-4 |
| on the road | 6-2 | 16-15 |
| with ranked team | 11-5 | 13-7 |
| on road vs. ACC | 4-2 | 4-3 |
| in state of Georgia | 0-0 | 0-0 |

VIRGINIA TECH VS. GEORGIA TECH: INSIDE THE SERIES

- Saturday will be the 15th meeting in the all-time series between Virginia Tech and Georgia Tech.
- Georgia Tech has lost its last three home games vs. the Hokies but have come out the victor in their last two trips to Blacksburg.
- The Yellow Jackets have not defeated the Hokies in Atlanta since 10/17/09 when No. 19 Georgia Tech knocked off No. 4 Virginia Tech, 28-23.
- Virginia Tech is 5-2 all-time at Bobby Dodd Stadium.
- When the Hokies are ranked they're 6-3 vs. the Yellow Jackets.
- Head coach Justin Fuente, coaching in his first game ever in the state of Georgia, is 4-2 vs. ACC foes on the road.

Away: 5-2

*ACC: 9-4

• His two losses have come against Syracuse (10/15/16) and last week at Miami (11/4).

Games Played - in the series: 14 Series Started: 1990

Overall Record: 9-5 **Home:** 4-3 Last 10 meetings: 7-3 (below) Neutral: 0-0

| Date | Ranked VT/Opp | Location | Score |
|---------------------|---------------|-------------------|-------------|
| Sat., Nov 12, 2016 | 18 / - | Blacksburg, Va. * | L, 20-30 |
| Thu., Nov 12, 2015 | -/- | Atlanta, Ga. * | W, 23-21 |
| Sat., Sept 20, 2014 | -/- | Blacksburg, Va. * | L, 24-27 |
| Thu., Sept 26, 2013 | -/- | Atlanta, Ga. * | W, 17-10 |
| Mon., Sept 3, 2012 | 16 / - | Blacksburg, Va. * | W OT, 20-17 |
| Thu., Nov 10, 2011 | 10 / 20 | Atlanta, Ga. * | W, 37-26 |
| Thu., Nov 4, 2010 | 20 / - | Blacksburg, Va. * | W, 28-21 |
| Sat., Oct 17, 2009 | 4 / 19 | Atlanta, Ga. * | L, 23-28 |
| Sat., Sept 13, 2008 | -/- | Blacksburg, Va. * | W, 20-17 |
| Thu. Nov 1, 2007 | 11 / - | Atlanta, Ga. * | W. 27-3 |

| | <u>recn</u> | Opponent |
|----------------------------|-------------|-----------|
| Total Points (Average) | 354 (25) | 271 (19) |
| Most Points Scored | 51 (2005) | 38 (2006) |
| Fewest Points Scored | 3 (1990) | 3 (2007) |
| Shutouts By | - | - |
| Largest Margin of Victory | 44 (2005) | 11 (2006) |
| Smallest Margin of Victory | 2 (2015) | 3 (2014) |

Tech's Top performances - last 10 matchups

Pass Yards: 316, Jerod Evans (2016) Completions: 35, Jerod Evans (2016) Rush Atts: 23, David Wilson (2011) Rush Yards: 175, David Wilson (2011) Receptions: 10, Cam Phillips (2016) Rec. Yards: 114, Isaiah Ford (2014) Tackles: 17 (2x), last Chase Williams (2014) Sacks: 1, multiple times INTs: 2, Victor Harris (2007) BrUps: 2, Kendall Fuller (2014)

VIRGINIA TECH-GEORGIA TECH CONNECTIONS

- There are nine Hokies who call the Peach State home, while there is not a single player on Georgia Tech's roster from Virginia.
- QB AJ Bush and OL D'Andre Plantin will go up against six fellow Norcross HS alums on the Georgia
- · CB Brandon Facyson reps Newnan, Georgia while the Yellow Jackets' Zach Matthews, Tyler Cooksey, Joseph Macrina, Jair Hawkins-Anderson and Anree Saint-Amour are from Emmanuel Belmar's hometown of Suwanee.
- Patrick Kearns (Adairsville), Khalil Ladler (Stone Mountain), Jalen Holston (Stockbridge) and Jaylen Griffin (Rome) are also from Georgia.

BROADCAST INFORMATION

| Television ACC Network |
|--------------------------------------|
| Play-by-Play Tom Werme |
| Analyst Dave Archer |
| SidelineD.J. Shockley |
| National Radio Sirius XM |
| Sirius112 |
| XM194 |
| Internet |
| Local Radio Virginia Tech IMG Sports |
| Play-by-Play Jon Laaser |
| AnalystMike Burnop |
| Sideline Andrew Allegretta |
| In Stadium Broadcast 105.3 FM |
| Digital Hokie Sports & TuneIn |
| (VTfeed; free on downloaded apps) |

2017 SCHEDULE

| DATE | DATE OPP. (TV) TIME | | | |
|-------|--------------------------|----------|--|--|
| 9/3 | vs. West Virginia (ABC) | W, 31-24 | | |
| 9/9 | Delaware (ACCN) | W, 27-0 | | |
| 9/16 | at East Carolina (CBSSN) | W, 64-17 | | |
| 9/23 | Old Dominion (ACCN) | W, 38-0 | | |
| 9/30 | Clemson* (ABC) | L, 31-17 | | |
| 10/7 | at BC* (ESPN2) | W, 23-10 | | |
| 10/21 | North Carolina* (ESPN2) | W, 59-7 | | |
| 10/28 | Duke* (ACCN) | W, 24-3 | | |
| 11/4 | at Miami* (ABC) | L, 28-10 | | |
| 11/11 | at Georgia Tech* (ACCN) | 12:20 PM | | |
| 11/18 | Pitt* (ACCN) | 12:20 PM | | |
| 11/24 | at Virginia* | TBA | | |
| 12/2 | ACC Championship | TBA | | |

ACC STANDINGS

| COASTAL | Conf. | Overall |
|----------------|-------|---------|
| Miami | 6-0 | 8-0 |
| Virginia Tech | 3-2 | 7-2 |
| Virginia | 3-2 | 6-3 |
| Georgia Tech | 3-3 | 4-4 |
| Pitt | 2-3 | 4-5 |
| Duke | 1-5 | 4-5 |
| North Carolina | 0-6 | 1-8 |

| ATLANTIC | Conf. | Overall |
|----------------|-------|---------|
| Clemson | 6-1 | 8-1 |
| NC State | 4-1 | 6-3 |
| Boston College | 3-3 | 5-4 |
| Florida State | 3-4 | 3-5 |
| Wake Forest | 2-3 | 5-4 |
| Louisville | 2-4 | 5-4 |
| Syracuse | 2-4 | 4-6 |

QUICK FACTS

| Location: Blacksburg, Va. |
|--|
| Founded: |
| Enrollment: 31,000+ |
| President: Dr. Tim Sands |
| Director of Athletics: Whit Babcock |
| Nickname: Hokies |
| Colors: Chicago Maroon & Burnt Orange |
| Stadium:Lane Stadium/Worsham Field |
| Head Coach: Justin Fuente – 2nd season |
| 2016 Record:10-4 (Belk Bowl Champs) |

JUSTIN FUENTE @CoachFuente



HEAD COACH - 2ND SEASON

2016 ACC COACH OF THE YEAR



THE FUENTE FILE

| Coaching Exp.: 17th | season, 2nd at Tech |
|---------------------------|------------------------|
| Head Coach: 6th | season, 2nd at Tech |
| Record at Tech: | 17-6 |
| Record at Memphis: | 26-23 |
| Overall Record: | 43-29 |
| Hometown: | Tulsa, Oklahoma |
| High School: | Union (1995) |
| College: | Murray State (1999) |
| Playing Exp: | Oklahoma (1995-96) |
| Mu | rray State (1997-98) |
| Family: | Wife - Jenny |
| Daughters - Cecilia | a. Caroline. Charlotte |

COACHING HISTORY

| Year | School | Position |
|---------|----------------|-----------------|
| 2016- | Virginia Tech | Head Coach |
| 2012-15 | - | Head Coach |
| 2009-11 | TCU | Co-Offensive |
| | | Coordinator/QBs |
| 2007-08 | TCU | Running Backs |
| 2004-06 | Illinois State | Offensive |
| | | Coordinator/QBs |
| 2001-03 | Illinois State | Quarterbacks |

BOWL GAMES/PLAYOFF COACHED (9 GAMES)

| 2016 | Belk | Virginia Tech |
|------|--------------|---------------|
| 2015 | Birmingham* | Memphis |
| 2014 | Miami Beach | Memphis |
| 2011 | Poinsettia | TCU |
| 2010 | Rose | TCU |
| 2009 | Fiesta | TCU |
| 2008 | Poinsettia | TCU |
| 2007 | Texas | TCU |
| 2006 | FCS Playoffs | Illinois St. |
| | */ ' | |

*Joined VT prior to bowl game

- Fuente and his entire staff return for their second season at Virginia Tech after a remarkable debut campaign in Blacksburg
- The consensus 2016 ACC Coach of the Year, Fuente was also named the top first-year FBS head coach in the nation by the Football Writers Assocation of America, sharing that honor with USC's Clay
- Tech finished the 2016 season ranked No. 16 in both the AP Poll and the Coaches Poll, marking the highest final mark for the Hokies since 2010 (No. 16 AP, No. 15 Coaches).
- Virginia Tech, Penn State, Colorado, West Virginia and Western Michigan all finished in the AP Top 25 after getting zero votes in the AP Preseason Poll.
- Tech's 10 wins were the team's most since 2011 and the most ever by a first-year Virginia Tech head coach, surpassing the previous mark of nine wins by C.P. Miles in 1905.
- Fuente led Tech to its sixth ACC Coastal Division Title and its first since 2010, sending the Hokies to the ACC Championship Game where Tech lost a narrow 42-35 decision to eventual national champion Clemson.
- The Hokies did not lose consecutive games under Fuente in 2016 as the Hokies extended the nation's longest active bowl streak with their 24th straight appearance.
- Under Fuente, the Hokies also extending their winning streak against Virginia to 13 straight games.
- Virginia Tech's 35-24 victory over Arkansas in the Belk Bowl marked the largest comeback in school history. The Hokies were down 24-0 at halftime before scoring 35 unanswered points en route to victory, making Fuente the initial coach to guide the Hokies to a bowl victory in his debut season.
- The Hokies broke 10 offensive single-season records in 2016, most notably registering school marks for points (490), total first downs (330), TD passes (31), passing yards (3,660) and yards of total offense (6,223).
- Among ACC squads, only Clemson (26.9) averaged more first downs per game than Virginia Tech (23.6) in 2016.
- The Hokies also returned to their dominant defensive ways in Fuente's debut campaign as Tech ranked second in the nation in third-down defense (27.5%), while ranking fourth among Power Five squads in tackles for loss (113.0) and fifth in opponent completion percentage (50.1).
- Virginia Tech also experienced a special teams' resurgence as the Hokies returned to its Beamer Ball roots, blocking four kicks (three FGs, one punt), while registering TDs on a punt return and a blocked FG return.

PROMINENT QB PUPILS

Paxton Lynch (Memphis): D1-2016 (26th overall), Denver - Completed 555 of 856 (64.8%) of his passes for 6,807 yards with 50 TDs and 13 INTs in 2014-15.

Andy Dalton (TCU): D2-2011 (35th overall), Cincinnati – Two-time Pro Bowler completed 63.8 percent (408 of 639) of his passes for 5,613 yards with 50 TDs and 14 INTs at TCU (2009-10). In 93 career regular season starts, has thrown for 22,214 yards with 142 TDs and 81 INTs, leading the Bengals to five playoff berths.

Casey Pachall (TCU) - Completed 66.5 percent of his throws (228 of 343) with 25 TDs and seven INTs in 2011

TAKING OVER A WINNING PROGRAM

Virginia Tech head coach Justin Fuente became the seventh head coach in FBS history to take over a program that had at least 23 consecutive winning seasons before taking the reins. Below

| is the complete list and the wins for the new coach in his first season. | | | | |
|--|---------------|---|----------------|------|
| Years | School | Prior Coaches | New Coach | Wins |
| 36 | Nebraska | Bob Devaney/Tom Osborne | Frank Solich | 9 |
| 33* | Florida State | Bobby Bowden | Jimbo Fisher | 10 |
| 25 | Alabama | Bear Bryant | Ray Perkins | 8 |
| 23 | Oklahoma | Jim Mackenzie/Chuck Fairbanks/Barry Switzer | Gary Gibbs | 7 |
| 23 | Michigan | Bo Schembechler/Gary Moeller/Lloyd Carr | Rich Rodriguez | 3 |
| 23 | Florida | Six coaches during the span^ | Will Muschamp | 7 |
| 23 | Virginia Tech | Frank Beamer | Justin Fuente | 10 |
| | | | | |

- Galen Hall, Gary Darnell, Steve Spurrier, Ron Zook, Charlie Strong, Urban Meyer
- Due to NCAA sanctions, the 2006 and 2007 seasons resulted in vacated wins, but were winning seasons before the penalties.

MOST TECH COACHING WINS

OVER FIRST TWO SEASONS

| Coach | Wins | Seasons |
|--------------------------------|------|---------|
| 1. Justin Fuente | 17 | 2016- |
| 2. B.C. Cubbage | 15 | 1921-22 |
| 3. C.P. Miles | 14 | 1905-06 |
| 4. Charles Bernier | 13 | 1917-18 |
| Jimmy Sharpe | 12 | 1974-75 |
| Henry B. Redd | 12 | 1932-33 |
| Branch Bocock | 12 | 1909-10 |
| 8. A.F. Gustafson | 10 | 1926-27 |

CARFFR/ACTIVE STARTS CHART

| 0/11/11 E E 11//11 O 1 1 | 1 - 0 : | 7111110 | |
|--------------------------|-------------|---------------|--------|
| | <u>2017</u> | Streak | Career |
| Carroll, C. | 1 | - | 2 |
| Chung, K. | 9 | 9 | 12 |
| Cunningham, C. | 1 | - | 3 |
| Clark, J. | 1 | - | 1 |
| Gallo, E. | 9 | 20 | 34 |
| Jackson, J. | 9 | 9 | 9 |
| Keene, D. | 9 | 9 | 9 |
| Kumah, E. | 5 | 4 | 5 |
| McMillian, T. | 7 | 1 | 20 |
| Murphy, H. | 2 | - | 2 |
| Nijman, Y. | 8 | - | 22 |
| Osterloh, P. | 1 | 1 | 1 |
| Peoples, S. | 2 | - | 8 |
| Pettit, C. | - | - | 3 |
| Pfaff, B. | 9 | 9 | 9 |
| Phillips, C. | 9 | 11 | 41 |
| Savoy, S. | 8 | 8 | 8 |
| Teller, W. | 9 | 21 | 39 |
| | | | |

STARTED EVERY GAME IN 2017

· Chung, Gallo, Jackson, Keene, Pfaff, Phillips and Teller.

LONGEST ACTIVE STREAKS

- Teller 21
- Gallo 20
- Phillips 11

TOP 20 CONSECUTIVE SCORING TEAMS

- Virginia Tech has scored in 292 straight games dating back to the 1995 season.
- The streak is the sixth-longest streak ever in the history of the NCAA by an FBS school & is now the third-longest active streak.

| School | Years (| Games |
|--------------------|--|--|
| Florida | 1988- | 369 |
| Michigan | 1984-14 | 365 |
| BYU | 1975-03 | 361 |
| TCU | 1992- | 316 |
| Air Force | 1992-17 | 306 |
| Virginia Tech | 1995- | 292 |
| Tennessee | 1994-17 | 289 |
| Georgia | 1995- | 284 |
| Ohio State^ | 1993-16 | 283 |
| Texas | 1980-04 | 282 |
| Washington State | 1984-08 | 280 |
| Nebraska | 1996- | 280 |
| Washington | 1981-04 | 271 |
| Oregon | 1985-07 | 267 |
| Boise State | 1997- | 260 |
| Georgia Tech | 1997- | 258 |
| Texas Tech | 1997- | 255 |
| Oklahoma | 1998- | 249 |
| Colorado | 1988-08 | 242 |
| Kansas State | 1996-15 | 234 |
| | Florida Michigan BYU TCU Air Force Virginia Tech Tennessee Georgia Ohio State^ Texas Washington State Nebraska Washington Oregon Boise State Georgia Tech Texas Tech Oklahoma Colorado | Florida 1988- Michigan 1984-14 BYU 1975-03 TCU 1992- Air Force 1992-17 Virginia Tech 1995- Tennessee 1994-17 Georgia 1995- Ohio State^ 1993-16 Texas 1980-04 Washington State 1984-08 Nebraska 1996- Washington 1981-04 Oregon 1985-07 Boise State 1997- Georgia Tech 1997- Texas Tech 1997- Oklahoma 1998- Colorado 1988-08 |

Bold = active streak ^ = 13 games vacated by NCAA

JACKSON ALL-TIME AMONG VIRGINIA TECH FRESHMEN QB LEADERS

- QB Josh Jackson became only the fourth freshman to make four or more starts at quarterback for the Hokies since Frank Beamer's first season in 1987, joining Will Furrer, Michael Vick and Tyrod Taylor.
- Taylor started in five games in 2007 but he appeared in 11 of the Hokies 14 games that season.
- Along with breaking Tech's freshman QB records in passing yards and passing TDs, Jackson also holds the freshman mark with seven 200-yard passing games.

| Passing Yards | | | Passing TDs | | | Passer Rating | | |
|-------------------|------|-------|-------------------------------|------|-----|--------------------------------|------|--------|
| Player | Year | Yards | <u>Players</u> | Year | TDs | Players | Year | Rating |
| 1. Josh Jackson | 2017 | 2229 | 1. Josh Jackson | 2017 | 17 | 1. Michael Vick | 1999 | 179.2 |
| 2. Michael Vick | 1999 | 1840 | 2. Michael Vick | 1999 | 12 | 2. Josh Jackson | 2017 | 147.3 |
| 3. Will Furrer | 1988 | 1384 | Will Furrer | 1988 | 6 | Tyrod Taylor | 2007 | 119.7 |
| 4. Todd Greenwood | 1982 | 987 | Todd Greenwood | 1982 | 6 | 4. Todd Greenwood | 1982 | 115.3 |
| 5. Tyrod Taylor | 2007 | 927 | 5. Tyrod Taylor | 2007 | 5 | 5. Will Furrer | 1988 | 83.2 |

SAVOY'S SIZZLING START

- Freshman WR Sean Savoy has come in and made an immediate impact in the Virginia Tech receiving corps as he's hauled in 34 passes for 427 yards, good enough for a 12.6 yards per catch average.
- He earned ACC Rookie of the Week honors after setting career highs with nine catches and 139 receiving yards at Boston College (10/7), the most for a Virginia Tech true freshman since at least 1987.
- His first career multi-touchdown game came vs. Clemson (9/30) when he registered a two-yard TD run, his first career rushing score, and a 30-yard receiving TD.

FRESHMAN WR RECEIVING TD LEADERS - SINCE 1987

| Player | Year | TDs |
|----------------------------------|------|-----|
| 1. Isaiah Ford | 2014 | 6 |
| 2. Sean Savoy | 2017 | 4 |
| 3. Eddie Royal | 2004 | 3 |
| Cam Phillips | 2014 | 3 |
| Jarrett Boykin | 2008 | 2 |

CAM PHILLIPS: ONE MAN RECORD-BREAKING CREW

- Senior WR Cam Phillips became Virginia Tech's all-time leader in receptions when he caught his 211th career pass vs. North Carolina (10/21), passing Isaiah Ford.
- Phillips also holds the school record with 36 consecutive games with a reception.
- His 14 catches at East Carolina (9/16) set a new school record previously held by Donald Snell (vs. Cincinnati, 8/31/85) and Nick Cullen (vs. Southern Miss, 10/27/90) who both registered 13 receptions
- Phillips' three receiving touchdowns set a career high and were the most receiving TDs by a Virginia Tech player since Bucky Hodges also had three in a triple overtime game vs. Duke (10/24/15).
- Phillips finished with 14 receptions for 189 yards and three touchdown catches.
- Phillips is currently tied with Antonio Freeman for seventh all-time with five career 100-yard receiving

| Career Receivi | ng Yards | | Career Recepti | ions | | Career Receiv | ing TDs | |
|-------------------|----------|-------|-------------------|---------|------|----------------|---------|------|
| Player | Years | Yards | Players | Years | Rec. | Players | Years | Rec. |
| 1. Isaiah Ford | 2014-16 | 2,967 | 1. Cam Phillips | 2014- | 223 | 4. Andre Davis | 1998-01 | 18 |
| 2. Jarrett Boykin | 2008-11 | 2,884 | 2. Isaiah Ford | 2014-16 | 210 | Ricky Scales | 1972-74 | 18 |
| 3. Cam Phillips | 2014- | 2,856 | 3. Jarrett Boykin | 2008-11 | 184 | Jarrett Boykin | 2008-11 | 18 |
| 4. Danny Coale | 2008-11 | 2,658 | 4. Danny Coale | 2008-11 | 165 | 7. Josh Morgan | 2004-07 | 16 |
| 5. Ricky Scales | 1972-74 | 2,272 | 5. Bucky Hodges | 2014-16 | 133 | Cam Phillips | 2014- | 16 |

7

Most Receiving Yards - ACC Yards 1. Steve Ishmael, Syracuse 986 2. Kelvin Harmon, NC State 799 3. Cam Phillips, Virginia Tech 793 **Most Receiving TDs - ACC Players TDs** 1. Greg Dortch, Wake Forest 2. Dez Fitzpatrick, Louisville

| most receiving it a Acc | |
|--------------------------------|-------|
| Players | YPG |
| 1. Steve Ishmael, Syracuse | 109.6 |
| 2. Greg Dortch, Wake Forest | 90.2 |
| 3. Kelvin Harmon, NC State | 88.8 |
| 4. Cam Phillips, Virginia Tech | 88.1 |

Most Receiving YPG - ACC

| Yards Per Catch - ACC | |
|--------------------------------|------|
| Players | YPC |
| 1. Seth Dawkins, Louisville | 15.9 |
| 2. Kelvin Harmon, NC State | 15.7 |
| 3. Dez Fitzpatrick, Louisville | 15.6 |
| 4. Cam Phillips, Virginia Tech | 13.7 |

13.6

5. Greg Dortch, Wake Forest

3. Cam Phillips, Virginia Tech

BREAKING DOWN JOSH JACKSON'S FIRST STARTS

- R-freshman QB Josh Jackson put together some of the best stats for any first-year full-time starting QB and any Tech freshman signal caller.
- With Tech's 38-0 victory vs. Old Dominion (9/23), Jackson became the first Tech QB since Logan Thomas in 2011 to win his first four career starts.
- Before throwing his first career pick vs. ODU, Jackson's 99 straight passing attempts without an
 interception to start a career was the longest streak since Grant Noel's school record of 108 passes that
 were thrown in starts between 1999 and 2001.
- Jackson became the first Virginia Tech QB since Grant Noel in 2001 to not throw an interception in his first three career starts after the win over ECU (9/16).
- Jackson's 372 yards in the air at ECU were the most ever by a Hokie freshman in a game and the fifth most by any Virginia Tech quarterback since 1987.

TD TRAVON RETURNS VS. UNC

- R-Junior RB Travon McMillian has continued to find paydirt in the early goings of the season's second half after picking up a receiving TD vs. North Carolina (10/21).
- The Woodbridge, Virginia native has logged five total touchdowns three receiving, two rushing.
- McMillian has found the end zone in five of Tech's seven games this season and has scored in eight of the last 12 games dating back to 2016.
- He's currently tied for 13th at Virginia Tech since 1987 with 23 total TDs.

COLEMAN IS SLY AS FOX

- Redshirt sophomore RB Coleman Fox has been sneaky good out of the backfield for the Hokies where he's averaging 5.9 yards per carry.
- Fox has led the Hokies in rushing three times this season vs. Old Dominion (9/23), vs. Clemson (9/30) and vs. North Carolina (10/21).
- The Salem, Virginia native caught four passes for 13 yards out of the backfield and posted five carries for 39 yards to lead the Hokies vs. Clemson (9/30).
- Fox's breakout game came vs. Old Dominion (9/23) where he rushed for 66 yards on 11 carries. He recorded his first career TD at East Carolina (9/16) on a five-yard run and set a career high with 20 receiving yards vs. North Carolina (10/21).

JACKSON SHINES IN TECH DEBUT

- Making his collegiate debut in a nationally televised primetime matchup against a ranked opponent in an NFL stadium, redshirt freshman QB Josh Jackson helped Virginia Tech retain the Black Diamond Trophy after accounting for 336 yards of total offense and two total TDs.
- Jackson, who threw for 253 yards and rushed for 101 yards, became the first Hokie QB since Logan Thomas in 2013 to pass for 200+ yards and rush for 100+ yards.
- Jackson's rushing total was the most for a Tech QB making his debut since 1987.
- It was the second-most rushing yards for a Hokie QB making his first career start since Al Clark rushed for 119 yards at Rutgers (8/30/97).

| Most Rushing Yards | in First Career Game - QBs |
|---------------------------------|----------------------------|
| Player | Years |
| 1. Josh Jackson | 101 vs. WVU, 9/3/17 |
| Michael Vick | 54 vs. JMU, 9/4/99 |
| Jerod Evans | 46 vs. Liberty, 2016 |
| 4. Tyrod Taylor | 44 at LSU, 9/8/07 |
| Bryan Randall | 30 vs. UConn, 9/1/01 |

| reer Start - QBs |
|------------------|
| Years |
| tgers, 8/30/97 |
| WVU, 9/3/17 |
| UAB, 11/1/97 |
| s. JMU, 9/4/99 |
| Liberty, 9/3/16 |
| rs. JMU 9/5/92 |
| |

JACKSON JOINS NOTABLE COMPANY OF FRESHMAN QB STARTERS AT TECH

- Redshirt freshman QB Josh Jackson took the first offensive snap of the season for the Hokies on Sept.
 3 vs. West Virginia. It was the first snap of his collegiate career.
- Jackson was the ...
 - -The first true or redshirt freshman QB to start a game for the Hokies since Tyrod Taylor vs. Ohio (9/15/07).
 - -The first true or redshirt freshman QB to start a season opener for the Hokies since Michael Vick vs. James Madison (9/4/99).

OFFENSE HAS RECORD THREATENING DAY AT EAST CAROLINA

- The Virginia Tech's offense's 64-point output at East Carolina (9/16) threatened multiple school records.
- 64 points is the Hokies' third-highest point total since 1987 and the most since they scored 66 points vs. Appalachian State (9/3/2011).
- Tech's 41 second-half points vs. ECU tied for the most in program history. The Hokies also scored 41-points in the second half vs. West Virginia (10/12/00).
- Tech's 34 points in the third quarter was one point shy of matching the program record of 35 set in the second quarter at Rutgers (10/9/99) and in the first quarter vs. Arkansas State (8/25/02).
- The Hokies' 675 yards of total offense also tied the program single game record set at Pitt (9/11/93).

TEAM RESULTS FOR OBS SINCE 1987

• Over the past 31 seasons, the Hokies have seen 21 men start a game at quarterback. Below are their results, ranked by wins (min. five starts).

| Name | Years | Record | Pct. |
|--------------------|----------|-----------|------|
| Jackson, Josh | 2017 | 7-2 | .875 |
| Taylor, Tyrod | 2007-10 | 34-8 | .810 |
| Randall, Bryan | 2002-04 | 26-12 | .684 |
| Thomas, Logan | 2011-13 | 26-14 | .650 |
| Vick, Michael | 1999-00 | 21-1 | .955 |
| Druckenmiller, Jim | 1995-96 | 20-4 | .833 |
| DeShazo, Maurice | 1992-94 | 19-14-1 | .586 |
| Glennon, Sean | 2006-08 | 18-8 | .692 |
| Furrer, Will | 1988-91 | 16-18-1 | .486 |
| Clark, Al | 1997-98 | 12-7 | .632 |
| Vick, Marcus | 2005 | 11-2 | .846 |
| Brewer, Michael | 2014-15 | 11-9 | .550 |
| Noel, Grant | 2001-02 | 10-4 | .714 |
| Evans, Jerod | 2016 | 10-4 | .714 |
| Sorensen, Nick | 1997-98 | 3-1 | .750 |
| Motley, Brenden | 2015- | 3-3 | .500 |
| Young, Cam | 1988-89 | 3-3 | .500 |
| Meyer, Dave | 1998-00 | 2-1 | .667 |
| Chapman, Erik | 1987 | 2-9 | .182 |
| Wooten, Rodd | 1989, 91 | 1-2 | .333 |
| Koel, Treg | 1992 | 0-1 | .000 |
| Totals | | 255-126-2 | .667 |

CAREER 100-YARD RECEIVING GAMES

 After registering only two 100-yard receiving games in his three seasons, senior WR Cam Phillips has posted three in five games this season.

| Player | Years | Gms |
|--------------------|---------|-----|
| 1. André Davis | 1998-01 | 10 |
| Jarrett Boykin | 2008-11 | 10 |
| 3. Isaiah Ford | 2014-16 | 8 |
| 4. Danny Coale | 2008-11 | 7 |
| Ricky Scales | 1972-74 | 7 |
| 6. Marcus Davis | 2009-12 | 6 |
| Cam Phillips | 2014- | 6 |
| 8. Antonio Freeman | 1991-94 | 5 |

CAREER 200-YARD PASSING GAMES

 R-Freshman Josh Jackson has already broken the Virginia Tech freshmen record for 200+ yard passing games.

| Player | Years | Gms |
|--------------------------------|---------|-----|
| 3. Jerod Evans | 2016 | 12 |
| Will Furrer | 1988-91 | 12 |
| Tyrod Taylor | 2007-10 | 11 |
| 6. Maurice DeShazo | 1990-94 | 10 |
| 7. Bryan Randall | 2001-04 | 9 |
| 8. Michael Vick | 1999-00 | 8 |
| Sean Glennon | 2004-08 | 8 |
| Michael Brewer | 2014-15 | 8 |
| 11. Josh Jackson | 2017- | 7 |

#LPD HOLDS ANOTHER FOE TO 10 POINTS OR LESS

- With the Hokies' 24-3 victory over Duke (10/28), Tech improved to 98-1 when holding opponents to
- 10 points or fewer since Bud Foster took over as full-time defensive coordinator in 1996.
- Duke became the third ACC foe this season that the Lunch Pail held to 10 points or fewer. Tech has accomplished that feat in back-to-back seasons for the first time since 2009-10.
- The #LPD has held its last three conference opponents to 10 points or less, the longest streak since 2006 when the Hokies did it in four-straight ACC contests.
- The win saw Tech hold an opponent to 10 points or less at Lane Stadium for the fourth time this season, the most since 2007.

#LPD FBS RANKS

| Scoring Defens | e | Third-Down Def | ense | First Downs Alle | owed |
|------------------|------|----------------------|------|--------------------|------|
| School | PPG | School | Pct. | School | No. |
| 1. Alabama | 9.8 | 1. Syracuse | 22.0 | 1. Mississippi St. | 113 |
| 2. Washington | 11.1 | 2. Washington St. | 24.3 | 2. Georgia | 118 |
| 3. Georgia | 11.7 | 3. Michigan | 24.4 | 3. UTSA | 119 |
| 4. Virginia Tech | 13.3 | 4. Virginia Tech | 24.8 | 4. Michigan | 120 |
| Wisconsin | 13.3 | 5. Northern Illinois | 26.2 | 5. Alabama | 123 |
| | | | | 6 Virginia Tech | 132 |

PRODUCTIVITY IS PRONOUNCED "MOTUAPUAKA"

- R-Senior LB Andrew Motuapuaka, the player that DC Bud Foster says most epitomizes the values of the Lunch Pail Defense, continues to be arguably the most productive player on the Virginia Tech
- His six career fumble recoveries are the most of any Virginia Tech player since at least 1987.
- Motuapuaka is one of only three Hokies since 1987 to register 25+ career tackles for loss, 10+ sacks and 5+ interceptions.
- He's also the only Tech player since 1987 to register five or more forced fumbles and 5+ fumble recoveries in a career.
- Against North Carolina, Motuapuaka led the Hokies with nine tackles to go along with 1.5 TFL, a pass breakup and his fifth career interception.

CAREER 25+ TFL, 10+ SACKS, 5+ INTS - SINCE 1987

| Player (Years) | TFL | Sacks | INTs |
|---------------------------|------|-------|------|
| Andrew Motuapuaka (2014- | 29.0 | 10.5 | 5 |
| Xavier Adibi (2004-07) | 30.0 | 11.0 | 8 |
| Brandon Semones (1993-96) | 25.5 | 13.0 | 5 |

TECH'S 4-8 DEFENSE

- R-Sophomore DT Tim Settle (No. 4) and r-junior DT Ricky Walker (No. 8) are arguably two of the biggest players to wear single digit uniform numbers and are one of the top defensive tackle tandems in
- Settle, who came to Tech weighing north of 360 pounds but has slimmed down to 335, leads all ACC defensive tackles with 10.5 tackles for loss and tied for seventh among all conference d-linemen in that
- Known as the "Bell Cow" of the Lunch Pail Defense, Walker had a breakout game vs. North Carolina (10/21) when he set a career-high with 1.5 sacks and had a 12-yard fumble return TD, the first of his
- Walker was awarded Frank Beamer's No. 25 vs. Duke (10/28) and he did not disappoint as he racked up four tackles, 1.0 TFL and a pass breakup.

#LPD ACCEPTS THE CHALLENGE VS. UNC

- The Tech defensive line was challenged by defensive coordinator Bud Foster and defensive line coach Charley Wiles to get to the QB vs. UNC (10/21). They answered in a big way.
- Led by defensive tackles Ricky Walker and Tim Settle, the Hokies set season highs with 13.0 tackles for loss and six sacks.
- Walker also had a 12-yard fumble return TD while DE Trevon Hill, who finished with six tackles and a sack, caused a fumble of his own.
- Overall, the Lunch Pail Defense scored two defensive TDs in the same game for the first time since at Boston College (10/18/08), a rare occurrence over the last 10 seasons.

MULTI-DEFENSIVE TD GAMES - SINCE 2000

| Game | Date | TDs |
|----------------------|----------|---|
| vs. North Carolina | 10/21/17 | Ricky Walker 12-yd. FR; Reggie Floyd 69-yd. INT return |
| at Boston College | 10/18/08 | Brett Warren 36-yd. INT return; Victor "Macho" Harris 55-yd. INT return |
| vs. Western Michigan | 9/11/04 | Jason Lallis, 28-yd. fumble return; Brandon Flowers 38-yd. INT return |
| vs. Miami | 11/3/03 | DeAngelo Hall 28-yd. fumble return; Eric Green 51-yd. INT return |
| vs. Arkansas State | 8/25/02 | DeAngelo Hall, 69-yd. PR, 49-yd. INT return; Jason Lallis, 59-yd. FR |

THE LUNCH PAIL D

*BUD FOSTER'S DEFENSE BY THE NUMBERS (SINCE 1996)

- •98-1 when holding foes to 10 points or fewer
- •70 defensive TDs
- •50 different Hokies have scored defensive TDs
- 41 players selected in NFL Draft
- •42 games with three or more INTs
- •33 shutouts
- •9 players drafted in first or second rounds
- 3 players earned Super Bowl rings LB Cornell Brown, S Pierson Prioleau, S Kam Chancellor
- 3 Pro Bowlers S Kam Chancellor, CB Brandon Flowers, CB DeAngelo Hall

CAREER/ACTIVE STARTS CHART

| | 2017 | Streak | Career |
|----------------|------|--------|--------|
| Alexander, A. | 2 | - | 15 |
| Edmunds, Te. | 9 | 13 | 30 |
| Edmunds, Tr. | 9 | 24 | 25 |
| Floyd, R. | 9 | 9 | 9 |
| Hill, T. | 9 | 10 | 11 |
| Huelskamp, S. | - | - | 2 |
| Mihota, V. | 9 | 9 | 23 |
| Motuapuaka, A. | 9 | 32 | 38 |
| Reynolds, M. | 9 | 9 | 24 |
| Settle, T. | 9 | 9 | 9 |
| Shegog, A. | - | - | 7 |
| Stroman, G | 9 | 9 | 25 |
| Walker, R. | 9 | 9 | 13 |
| | | | |

STARTED EVERY GAME IN 2017

• Te. Edmonds, Tr. Edmunds, Floyd, Hill, Mihota, Motuapuaka, Reynolds, Settle, Stroman and Walker.

LONGEST ACTIVE STREAKS

- Motuapuaka 32
- Edmunds, Tr. 24

TECH AMONG FBS LEADERS

• 1996 - PRESENT

| Rank | Category | No. |
|-------|-----------------|-----------|
| 1st | Sacks | 802.0 |
| 1st | Sack Yards | -5,530 |
| 1st | Interceptions | 370 |
| 2nd | INT Pct. | 4.4 |
| 1st | Third-Down Pct. | 31.2 |
| 1st | Completion Pct. | 50.4 |
| 2nd | Pass Defense | 189.7 ypg |
| t-1st | INT Return TDs | 46 |
| 2nd | Passer Rating | 106.9 |
| 2nd | Takeaways | 592 |
| 3rd | TD/INT Ratio | 0.79 |
| 2nd | Total Defense | 304.8 ypg |
| 5th | Rush Defense | 116.7 ypg |

• Why 1996? Bud Foster took over full-time duties as defensive coordinator in 1996. Since then, he has developed one of the top defenses in college football.



#LPD = TDs

- 1987 - PRESENT

92 Total TDs scored by the defense

• 59 pass interceptions

last Reggie Floyd (69 yds) vs. North Carolina (10/21/17)

• 31 fumble returns

last Ricky Walker (12 yds) vs. North Carolina (10/21/17)

2 fumble recoveries

last Carl Bradley (in End Zone) at Rutgers (8/30/97)

• 11 total safeties by the defense last vs. East Carolina (9/24/16)

CAREER/ACTIVE STARTS CHART

| | 2017 | Streak | Career |
|-----------------|------|--------|--------|
| Bradburn (P, H) | 9 | 9 | 9 |
| Slye, J. (K) | 9 | 49 | 49 |
| Taylor, C. (LS) | 9 | 25 | 25 |

STARTED EVERY GAME IN 2017

- Bradburn
- Slye
- Taylor

LONGEST ACTIVE STREAKS

■ Slye: 49

SPECIAL TEAM SCORES

■ 1987 - PRESENT

59 Total TDs scored by special teams

- 23 punt returns

last Greg Stroman (91 yds) vs. North Carolina (10/21/17)

20 blocked punts

last Anthony Shegog (19 yds) at Purdue (9/19/15)

9 kickoff returns

last Demitri Knowles (93 yds) at North Carolina (10/6/12)

• 5 blocked field goals

last Adonis Alexander (75 yds) at Duke (11/5/16)

- 1 fumble recovery

last Tee Butler (in End Zone) vs. Syracuse (10/16/99)

• 1 fumble return

last Andrew Motuapuaka (on KO) vs. Western Michigan (9/27/14)

 11 total safeties on special teams last vs. Liberty (9/3/16)

BLOCK PARTY

- Over the past 31 seasons, Tech special teams have blocked **70** punts, **45** field goal attempts and **28** point-after attempts for a total of 143 in 383 games approx. **1** every **2.68** games.
- Tech has blocked 1 FGA this year, Tim Settle vs. ECU (9/16/17) on a 48-yard attempt, and 2 punts, Khalil Ladler against BC (10/7/17) and Deon Newsome vs. UNC (10/21/17).
- Tech blocked **3** FGAs in 2016, the most since the team blocked three in 2004.

FACYSON CLOSES IN ON PDs RECORD

- R-Senior CB Brandon Facyson has quietly pieced together one of the most productive careers for a DB at Virginia Tech.
- Facyson looks to register double-digit passes defended for the third-consecutive season and also break Brandon Flowers' record of 42 career PDs since 1987.
- After posting 13 PDs and five interceptions to earn third-team All-ACC honors as a true freshman in 2013, Facyson had five PDs in three games before suffering a season-ending injury.
- He earned a medical redshirt and had 10 pass breakups as a redshirt sophomore in 2015 and 11 in 2016
- He's the only player on this year's roster that played in 2013 for a Hokies squad that went 8-5 overall and 5-3 in the ACC.

PASSES DEFENDED LEADERS - SINCE 1987

| Years | PDs |
|---------|---|
| 2004-07 | 42 |
| 2010-13 | 42 |
| 2013- | 42 |
| 1990-93 | 41 |
| 1992-95 | 40 |
| | 2004-07 2010-13 2013- 1990-93 |

LUNCH PAIL DEFENSE



- The famed Virginia Tech Lunch Pail has come to symbolize the blue-collar approach of the Hokies' defense under longtime defensive coordinator Bud Foster.
- In 1995, Foster served as co-defensive coordinator with Rod Sharpless, whose mother-in-law found the original Lunch Pail in Mercerville, New Jersey. The pail once belonged to a coal miner and after a record-setting defensive season, the Lunch Pail became an iconic part of Hokies' lore.
- The Pail travels wherever the Hokies go and its care is only entrusted to a defensive leader.
- Before the start of every season, a signed mission statement from the defense is placed in The Pail.
 Then every week, unit goals, team goals and keys to success are placed in The Pail, plus the turf from any road victories.
- Since 2007, The Pail has also contained the names of the 32 fallen Hokies taken in the April 16 tragedy.
- Darryl Tapp is the only player who has ever earned lifetime possession of an incarnation of The Pail from Foster.

FOSTER'S #LPD PITCHES SECOND SHUTOUT OF THE SEASON VS. ODU

- The Lunch Pail Defense is back among the top defenses in the nation and registered their second shutout of the season vs. Old Dominion (9/23).
- Tech's two donuts this season are the most since 2006 when the #LPD shutout four opponents.
- The last time the Hokies registered back-to-back shutouts at home was 2006 vs. Kent State (11/11/06) and vs. Virginia (11/25/06).
- This season marks the 10th multi-shutout campaign in the Bud Foster Era (since 1987).

MULTI-SHUTOUT SEASONS - SINCE 1987

| Season | # of Shutouts | Final Record |
|---------|--------------------|----------------------|
| 1. 2006 | 4 | 10-3, 6-2 ACC |
| 2001 | 4 | 8-4, 4-3 BIG EAST |
| 3. 1998 | 3 | 9-3, 5-2 BIG EAST |
| 4. 2017 | 2 | TBD |
| 2005 | 2 | 11-2, 7-1 ACC |
| *multip | ole, last two shut | tout season was 2005 |
| | | |

EDMUNDS BROTHERS TURN IN BIG DAY VS. THE BLUE HENS

- Junior LB Tremaine Edmunds led the Hokies' Lunch Pail Defense in a 27-0 shutout of Delaware on Saturday with a game-high 14 tackles, 4.0 tackles for loss, 1.5 sacks and a forced fumble.
- Edmunds' four tackles behind the line of scrimmage set a new career high and totaled 26 yards for loss.
- His 1.5 sacks matched his personal best and 1.5 of his 4.0 TFL came on third down.
- Edmunds' second career forced fumble came at 10:18 in the fourth quarter and led to a 24-yard field by Joey Slye that made it 27-0.
- After leading the team with four interceptions in 2016, r-junior S Terrell Edmunds notched his first pick of 2017 vs. Delaware (9/9) and returned it 55 yards.

LONGEST TENURED FBS ASSISTANTS ACTIVE and CONTINUOUS

- Entering the 2017 season, only seven assistant coaches in the country have been at their schools since 1996, and Virginia Tech has two of them.
- 1. *Bud Foster (1987), Virginia Tech
- 2. Jerry Brown (1993), Northwestern
- 3. Odell Haggins (1994), Florida State Mo Latimore (1994), Kansas State
- 5. Charley Wiles (1996), Virginia Tech Andy Hill (1996), Missouri Dale Pehrson (1996), Navy
- * Tech's Foster, who became the Hokies' co-defensive coordinator in 1995, is also the nation's longest-tenured DC.

via of CoachingSearch.com's Chris Vannini

- Edmunds also posted his first career sack against the Blue Hens.
- It was the longest interception return of his career and it was one of the longest in program history over the last 10 years.

EDMUNDS BROTHERS ANCHOR THE #LPD

- Of all the combinations of brothers that have come through Blacksburg, perhaps no set of brothers have had an impact quite like the Edmunds', Terrell and Tremaine.
- Terrell was a consensus Honorable Mention All-ACC pick as a redshirt sophomore after tying for fourth in the conference with four interceptions and finishing with 89 total tackles. He made the move from rover to free safety in the spring.
- Tremaine earned multiple accolades this offseason, including Preseason All-ACC and Preseason Second-Team All-America honors by Sports Illustrated, after a breakout 2016 season that saw him finish with 106 tackles, 18.5 TFL and 4.5 sacks.

#LPD GETS THE SHUTOUT VS. DELAWARE

- Four team sacks, 12 TFL and two turnovers helped the Hokies notch the 32nd shutout of the Bud Foster Era vs. Delaware (9/9).
- The Blue Hens made two trips to the red zone and were turned away both times by the Lunch Pail Defense - first trip ended with a missed field goal that clanked off the right upright and an interception from S Terrell Edmunds ended the second threat.
- Foster's defense has registered shutouts in back-to-back seasons for the first time since 2011-12 when the Hokies pitched shutouts at Virginia (38-0, 11/26/11) and vs. Bowling Green (37-0, 9/22/12).

MOTUAPUAKA AND STROMAN ARE IN RARE COMPANY

- LB Andrew Motuapuaka and CB Greg Stroman have each scored three-plus defensive or special teams TDs in their Tech careers.
- Below is where they rank since 1987.

| 1. DeAngelo Hall | 7 (5 PR/1 FR/ 1 INT) |
|----------------------|----------------------|
| 2. Macho Harris | 5 (4 INT/1 KOR) |
| Greg Stroman | 5 (1 FR/4 PR) |
| 4. Andrew Motuapuaka | 4 (1 INT/3 FR) |
| André Davis | 4 (4 PR) |

SPECIAL TEAMS

THE HIDDEN SIDE OF BEAMERBALL

- The legs of K Joey Slye and P Oscar Bradburn have proved to be critical in Virginia Tech's success this season as they've given their opponents little room to breathe when starting drives offensively.
- Only Oklahoma (58) and Auburn (54) have more touchbacks on kickoffs than Virginia Tech (50) as Slye has pinned foes back to their own 25-yard line 89.2 percent of the time.
- The Hokies rank third among the Power Five with 177 kick return yards allowed and third with four opponent punt return yards.
- Overall, the Hokies rank second nationally with 181 total opponent return yards.
- The Hokies are winning the hidden yardage battle when comparing drive start averages; opponents average drive start is 22.9 while the Hokies average drive start is just over the 36-yard line.

BEAMERBALL FBS RANKS

| Touchbacks on Kickoffs | | Total Opp. Return Yards (P5) | | | |
|------------------------|-----|------------------------------|------|--|--|
| School | TBs | School | Pct. | | |
| 1. Oklahoma | 58 | 1. Virginia Tech | 181 | | |
| 2. Auburn | 54 | 2. Vanderbilt | 215 | | |
| 3. Virginia Tech | 50 | 3. Illinois | 267 | | |
| 4. Florida Atlantic | 45 | 4. Utah | 308 | | |
| Arizona | 45 | 5. Oklahoma | 325 | | |

OPPONENT DRIVE START AVG.

| Kick | No. | AVG |
|---------|-----|------|
| Kickoff | 59 | 25.5 |
| Punt | 46 | 19.7 |
| Total | 105 | 23.0 |

STROMAN CLIMBING CHARTS FOR PUNT RETURNERS

- Senior PR Greg Stroman's 91-yard punt return for a touchdown vs. North Carolina (10/21) helped propel him further up in Virginia Tech's record book for punt returns.
- Stroman now sits behind Eddie Royal for first all-time in punt return yards and moved into a tie for second in punt return TDs with Andre Davis and Frank Loria.
- In Tech's history, only two men have ever returned more than 100 punts, John Ludlow (136, 1979-82) and Eddie Royal (111, 2004-07), while Royal is the only man to go over 900 yards in punt returns finishing his career with 1,296 punt return yards.

| Career Punt Ret | urns | | Career Punt Ret | urn Yards | | Career Punt Ret | urn TDs | |
|--------------------|---------|------|------------------|-----------|-------|------------------|---------|------|
| Player | Years | Ret. | Players | Years | Yds. | Players | Years | TDs. |
| 1. John Ludlow | 1979-82 | 136 | 1. Eddie Royal | 2004-07 | 1,296 | 1. DeAngelo Hall | 2001-03 | 5 |
| 2. Greg Stroman | 2014- | 120 | 2. Greg Stroman | 2014- | 1,077 | 2. Andre Davis | 1998-01 | 4 |
| 3. Eddie Royal | 2004-07 | 111 | 3. Andre Davis | 1998-01 | 872 | Frank Loria | 1965-67 | 4 |
| 4. Billy Meyers | 1984-87 | 90 | 4. DeAngelo Hall | 2001-03 | 839 | Greg Stroman | 2014- | 4 |
| 5. Angelo Harrison | 1995-98 | 73 | 5. John Ludlow | 1979-82 | 837 | 5. Eddie Royal | 2004-07 | 3 |

FOOTBALL HISTORY

| All-Time Tech Record (1892-; 124 seasons) Overall |
|---|
| On the road 203-218-14 Neutral sites 153-132-19 Televised games 216-104 Overtime games 6-6 When ranked 164-57-1 Opponent ranked 53-90-1 Both teams ranked 35-28 VT ranked higher 23-11 Opponent ranked higher 12-17 * - includes forfeit by Temple during 1986 season |
| Tech Opp. Total points scored (Ave.) 25,707 (21).17,864 (14) Most Points Scored |

| | <u>recn</u> | <u>Орр.</u> |
|------------------------------|--------------|--------------|
| Total points scored (Ave.) . | .25,707 (21) | .17,864 (14) |
| Most Points Scored | .99 (1919) | 77 (1973) |
| Shutouts By (last) | .249 (2017) | 144 (1995) |
| Largest Margin of Victory | .99 (1919) | 71 (1973) |
| Smallest Margin of Victory. | .1 (2014) | 1 (2004) |
| | | |

TECH IN OVERTIME (6-6)

| <u>Date</u> | Opp. | <u>Tech</u> | Opp | Resul | t In |
|-------------|--------------|-------------|-----|-------|------|
| 9/19/98 | at Miami | 27 | 20 | W | OT |
| 11/9/02 | at Syracuse | 42 | 50 | L | 3OT |
| 11/15/03 | at Temple | 24 | 23 | W | OT |
| 1/3/12 | vs. Michigan | 20 | 23 | L | OT |
| 9/3/12 | Ga. Tech | 20 | 17 | W | OT |
| 11/17/12 | at BC | 30 | 23 | W | OT |
| 12/28/12 | vs. Rutgers | 13 | 10 | W | OT |
| 9/21/13 | Marshall | 29 | 21 | W | 3OT |
| 11/16/13 | Maryland | 24 | 27 | L | OT |
| 11/22/14 | at WF | 3 | 6 | L | 2OT |
| 10/24/15 | Duke | 43 | 45 | L | 4OT |
| 11/21/15 | UNC | 27 | 30 | L | OT |
| | | | | | |

POWER 5 LEADERS MOST WINS

1996-Present

| 5. Virginia Tech 204 |
|----------------------|
| 4. Alabama 205 |
| 2. Oklahoma 210 |
| 2. Florida State 211 |
| 1. Ohio State 226 |

MOST 10-WIN SEASONS

1999-Present

| 1000 11000111 | |
|------------------|----|
| 1. Oklahoma | 14 |
| 2. Virginia Tech | 12 |
| 3. Ohio State | |
| 4. TCU | 11 |
| Alabama | 11 |

SLYE BECOMES TECH'S ALL-TIME LEADING SCORER

- Senior K Joey Slye surpassed K Shayne Graham once again as his 11-point performance at Boston College (10/7) made him Virginia Tech's career leader in points.
- His third field goal of the day at East Carolina gave him 69 for his career, breaking Virginia Tech's all-time mark of 68 that had been held by Shayne Graham since 1999.
- Slye has also scored in 41 consecutive games dating back to Nov. 1 of his freshman season, breaking Shayne Graham's record of 37 straight games set between 12/31/96 vs. Nebraska and 1/4/00 vs. Florida State.

| Tech Career FG Lea | aders | | Tech Career Scoring Leaders | | | |
|--------------------|---------|-----|-----------------------------|---------|-----|--|
| Name | Years | FGs | Name, pos. | Years | Pts | |
| 1. Joey Slye | 2014- | 77 | 1. Joey Slye, K | 2014- | 396 | |
| 2. Shayne Graham | 1996-99 | 68 | 2. Shayne Graham, K | 1996-99 | 371 | |
| 3. Brandon Pace | 2003-06 | 58 | 3. Lee Suggs, RB | 1999-02 | 336 | |

OSCAR BRADBURN: THE PUNTER FROM DOWN UNDER

- Freshman P Oscar Bradburn placed three punts inside the 20, had two punts of 50+ yards and drew three fair catches playing in his first American rules football game vs. West Virginia (9/3).
- A native of Sydney, Bradburn played Australian Rules Football for Sydney Swans Academy and trained at ProKick Australia, a facility in Melbourne that produced two of the three finalists for the 2016 Ray Guy Award.
- Tech's special teams and tight ends coach James Shibest, Bradburn's primary recruiter, is no stranger to working with Australian punters. While serving as special teams coach under Justin Fuente at Memphis, Shibest coached 2013 Ray Guy Award winner and Geelong, Australia native Tom Hornsey.

BEAMER'S RETIRED NO. 25 MAKES A RETURN TO THE FIELD

- R-Senior Sean Huelskamp wore the No. 25 last week in the loss at Miami (11/4).
- Head coach Justin Fuente and the Hokies paid homage to Frank Beamer and Virginia Tech's legacy of excellence on special teams last season by selecting a special teams player of the week who will wear No. 25.
- With Coach Beamer's blessing, his retired No. 25 was worn by a player who exemplified the role special teams played during Virginia Tech's rise to national prominence.

D - 1 - 4 -

| 2017 "25" | Game By Game |
|---------------|-------------------|
| Opponent | Honoree |
| West Virginia | LB Anthony Shegog |
| Delaware | LS Colton Taylor |
| ECU | PR Greg Stroman |
| ODU | DB Deon Newsome |
| Clemson | S Terrell Edmunds |
| B. College | CB Greg Stroman |
| UNC | P Oscar Bradburn |
| Duke | DT Ricky Walker |
| Miami | LB Sean Huelskamp |
| Ga. Tech | |
| Pitt | |
| Virginia | |

TURNOVER SUMMARY

| | | Points | | Points | ТО | Points Off |
|---------------------|-----------|--------|-----------|--------|---------|------------|
| Date Opponent | Takeaways | Off | Giveaways | Off | Margin | Margin |
| 9/3 West Virginia | 1 | 0 | 0 | 0 | +1 | 0 |
| 9/9 Delaware | | 3 | 1 | 0 | +1 (+2) | +3 (+3) |
| 9/16 East Carolina | | 17 | 0 | 0 | +3 (+5) | +17 (+20) |
| 9/23Old Dominion | | 7 | 1 | 0 | 0 (+5) | +7 (+27) |
| 9/30 Clemson | 0 | 0 | 3 | 14 | 3 (+2) | 14 (+13) |
| 10/7Boston College. | | 0 | 1 | 0 | 1 (+1) | 0 (+13) |
| 10/21North Carolina | | 21 | 0 | 0 | +3 (+4) | +21 (+34) |
| 10/28Duke | 2 | 3 | 0 | 0 | +2 (+6) | +3 (+37) |
| 11/4 Miami | | 7 | 4 | 7 | 1 (+5) | 0 (+37) |
| 11/11Georgia Tech | | | | | | |
| 11/18Pitt | | | | | | |
| 12/3Virginia | | | | | | |
| Totals | 15 | 58 | 10 | 21 | +5 | +37 |

TEAM NOTES

7 VIRGINIA TECH SENIORS EARN DEGREES IN SPRING 2017

• Seven Hokies have already earned their undergraduate degrees:

| No. | Player, Pos. | Major |
|-----|---------------------|--|
| 61 | Kyle Chung, OL | Sociology |
| 89 | James Clark, WR | Finance (Ohio State) - Currently enrolled in Education, Curriculum and Instruction Master's program. |
| 31 | Brandon Facyson, CB | Biology and Sociology |
| 56 | Sean Huelskamp, LB | Finance |
| 67 | Parker Osterloh, T | Environmental Sciences - Currently enrolled in Natural Resources Master's program. |
| 24 | Anthony Shegog, LB | Sociology |
| 87 | Colton Taylor, LS | Human Development |

HOKIES = RATINGS

- Virginia Tech's games vs. West Virginia (9/3) and Clemson (9/30) ranked in the top five of the most watched games during the respective weeks, according to SportsMediaWatch.com.
- ESPN's College Gameday that was staged on Saturday morning in Blacksburg prior to Tech vs. Clemson drew 1.5 million viewers, the 13th most watched college football program during week five.

| Top 5 W | eek 1 CFB (| Games | | Top 5 W | eek 5 CFB (| ames | |
|---------|-------------|---------------------------------|---------|---------|-------------|-------------------------------|---------|
| Rating | Date | Game | Network | Rating | Date | Game | Network |
| 1.6.9 | 9/2/17 | Alabama vs. Florida State | ABC | 1.2.7 | 9/30/17 | Virginia Tech vs. Clemson | ABC |
| 2.4.9 | 9/2/17 | Michigan vs. Florida | ABC | 2.2.4 | 9/30/17 | Georgia vs. Tennessee | CBS |
| 3.3.0 | 8/31/17 | Ohio State vs. Indiana | ESPN | 3.1.8 | 9/30/17 | Mississippi vs. Alabama | ESPN |
| 4.2.9 | 9/4/17 | Tennessee vs. Georgia Tech | ESPN | 4.1.9 | 9/30/17 | Florida State vs. Wake Forest | ABC |
| 5.2.7 | 9/3/17 | Virginia Tech vs. West Virginia | ABC | 5.1.9 | 9/30/17 | Northwestern vs. Wisconsin | ABC |

HOKIES IN THE RANKINGS

- The Hokies have been ranked every week in every major college football poll this season.
- Tech has been ranked in the AP Top 25 in every week since entering the 2016 ACC Championship game vs. Clemson at No. 19.
- The last time the Hokies started and finished a season in the AP Top 25 was in 2011.

| | Pre | 2 | 3 | 4 | 5 | 6 | 7 | 8 | 9 | 10 | 11 | 12 | 13 | 14 | 15 | F |
|---------|-----|----|----|----|----|----|----|----|----|----|----|----|----|----|----|---|
| AP | 21 | 18 | 16 | 13 | 12 | 16 | 15 | 14 | 13 | 13 | 17 | - | - | - | - | - |
| Coaches | 22 | 18 | 16 | 13 | 12 | 19 | 17 | 14 | 13 | 13 | 17 | - | - | - | - | - |
| CFP | _ | _ | _ | _ | _ | _ | _ | _ | _ | 13 | 17 | _ | _ | _ | _ | _ |

THE DRIVE FOR 25

- On Dec. 12, 2016, the Virginia Tech Athletics Department announced the launching of a campaign entitled "Drive for 25," with the department seeking to increase membership in the Virginia Tech Athletic Fund (aka the "Hokie Club") to 25,000 members. That would make the Hokie Club the largest athletics fundraising group in the ACC.
- The impetus behind the Drive for 25 is to raise the financial resources needed to provide Virginia Tech student-athletes with the opportunities to continue their success in the classroom, in competition and in the community.
- The Hokie Club's primary role in providing opportunities for student-athletes comes through the raising of money for scholarships, but tuition, fees and cost of attendance increases continue to climb. The department projects the scholarship bill for 2016-17 to be around \$14.4 million, and the Hokie Club raised \$11.5 million for scholarships last year.
- Legendary head football coach Frank Beamer, who retired at the conclusion of the 2016 season, will be the spokesperson for the campaign. Beamer is a longtime member of the Hokie Club and has contributed extensively to both athletics and academics at the university over three decades.



VIRGINIA TECH CELEBRATES **125** YEARS OF FOOTBALL

- The 2017 football season will mark the 125th year of Virginia Tech Football, with the first game being played on October 21, 1892.
- The Hokies' 59-7 victory over North Carolina (10/21) served as a fitting birthday present on the 125th anniversary of the first Virginia Tech football game.
- Virginia Tech has produced new in-game features showcasing fans and former student-athletes' favorite games and memories. Virginia Tech will also be recognizing a group of former student-athletes at each home game.

FOOTBALL IS FAMILY AT VIRGINIA TECH

• The Virginia Tech football program prides itself on the family atmosphere it instills. That atmosphere hasn't gone unnoticed as many sets of sons and brothers of former Hokies have followed in the footsteps of their fathers and older brothers and decided to play in Blacksburg. Since 1987, Tech has seen 25 sets of brothers (27 total) and seven fathers and their sons compete for the Hokies.

| FATHER | SON |
|----------------------------------|----------------|
| Eugene Chung (lettered 1988-91) | RT Kyle Chung |
| Myron Newsome (lettered 1995-96) | |
| Cam Young (lettered 1988-89) | LB Trent Young |
| Rich Fox (lettered 1986-89) | RB Coleman Fox |

BROTHERS


The Edmunds': Trey (lettered 2013-15), S Terrell Edmunds, LB Tremaine Edmunds The Kish's: OL Kevin Kish, OL Connor Kish

The Grimm's: Quality Control, Defense Cody Grimm (lettered 2006-09), LB Chad Grimm (lettered 2006)



25 STRAIGHT!: HOKIES EXTEND NATION'S LONGEST ACTIVE BOWL STREAK

- With its win over UNC, Virginia Tech extended college football's longest active streak of bowl berths to 25. Georgia is the next-closest team with 21 straight.
- Tech's 25-year bowl streak is now tied with Alabama (1959-83) for the third-longest in college football history.



| ALL-TIME LONGEST BOWL STREAKS | | | | | | |
|----------------------------------|-------------|------|---------|--|--|--|
| | Seasons | | Ended | | | |
| 1. Nebraska | 35 | 1969 | 2003 | | | |
| 2. Michigan | 33 | 1975 | 2007 | | | |
| 3. Alabama | 25 | 1959 | 1983 | | | |
| Virginia Tech | 25 | 1993 | present | | | |
| 5. Florida State | 24 | 1982 | 2005* | | | |
| 6. Florida | 22 | 1991 | 2012 | | | |
| *Bowl appearance v | acated by N | CAA. | | | | |



LANE STADIUM • BLACKSBURG, VA. • OCTOBER 20, 2016 • ATTENDANCE: 63,507

BLACKSBURG, VA. – Jerod Evans threw for a touchdown and ran for two scores, but Virginia Tech turned the ball over four times and that was its undoing, as the No. 18 Hokies fell 30-20 to Georgia Tech at Lane Stadium on Saturday.

With the loss, the Hokies fell to 7-3 overall, 5-2 in the ACC. Georgia Tech moved to 6-4 overall, 3-4 in league play. Virginia Tech still can clinch the Coastal Division crown with a win over Virginia in the regular-season finale.

The Hokies played one of their worst games of the season. They turned the ball over four times, botched a short field-goal attempt, had a terrible snap right before halftime that ultimately led to a Georgia Tech touchdown right before halftime, allowed five sacks and gave up more than 300 yards rushing.

"We turned the ball over right from the start [on the opening kickoff] and never got anything going," Virginia Tech coach Justin Fuente said. "In the end, we didn't play well enough. We didn't deserve to win the ball game. They did. Credit to them."

The Hokies cut a 20-0 deficit to 20-7 on a 5-yard touchdown pass from Evans to Isaiah Ford with 12:30 left in the third quarter. They were in position to cut into it even more on their next possession, driving to the Georgia Tech 35. But Evans threw his second interception, ending the threat.

An Evans fumble in the fourth quarter led to a 56-yard touchdown run by Marcus Marshall. The Yellow Jackets scored 17 points off turnovers.

Marshall rushed for 143 yards for the Yellow Jackets. Backup quarterback Matthew Jordan, playing in place of an injury.

Evans threw for 316 yards and rushed for 75 to pace the Hokies.

SCORING

GEORGIA TECH 6 14 0 10 - 30 VIRGINIA TECH 0 0 7 13 - 20

GT (10:49 - 1st) - Harrison Butker 40 yd Field Goal

GT (02:01 - 1st) - Harrison Butker 39 yd Field Goal

GT (08:06 - 2nd) - Matthew Jordan 53 yd Rush (Harrison Butker Kick)

GT (00:30 - 2nd) - Matthew Jordan 3 yd Rush (Harrison Butker Kick)

VT (10:01 - 3rd) - Bucky Hodges 12 yd Pass From Jerod Evans (Joey Slye Kick)

GT (11:01 - 4th) - Harrison Butker 35 yd Field Goal

GT (09:16 - 4th) - Marcus Marshall 56 yd Rush (Harrison Butker Kick)

VT (04:37 - 4th) - Jerod Evans 8 yd Rush (Joey Slye Kick)

VT (00:37 - 4th) - Jerod Evans 7 yd Rush (Jerod Evans Rush Failed)

| TEAM STATS | GT | VT |
|-------------------|--------|---------|
| First downs | 15 | 25 |
| Rushing yds. | 58-309 | 33-121 |
| Passing yds. | 34 | 316 |
| Return yds. | 8 | 73 |
| Passes | 2-7-0 | 32-47-2 |
| Punts-avg. | 6-42.5 | 4-40.3 |
| Fumbles-lost | 4-1 | 3-2 |
| Penalties-yds. | 7-35 | 4-35 |
| Time of poss. | 35:55 | 24:05 |

| Teams Under Fuente Home | <u>2017</u> | <u>Tech</u> | Career |
|---|-------------|-------------|--------|
| Home | 4-1 | 9-2 | 24-12 |
| Road | | | |
| Neutral | | | |
| Grass | | | |
| Won Coin Toss | | | |
| Lost Coin Toss | | | |
| Fuente Teams' Record When | | | |
| Leading after the 1st quarter | 6-0 | 12-1 | 28-10 |
| Trailing after the 1st quarter | 1-1 | 3-4 | 12-17 |
| Tied after the 1st quarter | 0-1 | 2-1 | 3-2 |
| Leading at halftime | 7-0 | 15-0 | 35-4 |
| Trailing at halftime | | | |
| Tied at halftime | | | |
| Leading after 3rd quarter Trailing after 3rd quarter | 0-0 | 15-U | 2-05 |
| Tied after 3rd quarter | | | |
| Leading with less than 2:00 to play | 7-0 | 17-0 | 40-2 |
| Trailing with less than 2:00 to play. | | | |
| Tied with less than 2:00 to play | 0-0 | 0-0 | 2-1 |
| Scores first | 6-0 | 14-1 | 27-11 |
| Opponent scores first | 1-2 | 3-5 | 14-18 |
| Scores 20+ points | | | |
| Opponent scores 20+ points | 2-2 | 6-6 | 14-27 |
| Holds opponent to 20 points or less | . 5-0 | 11-0 | 29-2 |
| Game is decided by 3 points or less Game is decided by 10 points or less | . 0-0 | 3-0 | 5-3 |
| Fuente Teams' Record When | 88 1-0 | 1-2 | /-12 |
| Less than 150 yards rushing | 2-2 | 2-4 | 7-99 |
| 150+ yards rushing | | | |
| 200+ yards passing | | | |
| 300+ yards passing | | | |
| 300+ yards total offense | 7-1 | 16-5 | 41-18 |
| 400+ yards total offense | 4-0 | 12-2 | 30-7 |
| 500+ yards total offense | 3-0 | 5-0 | 16-1 |
| 70+ total plays | | | |
| 80+ total plays | 3-0 | 6-1 | 17-5 |
| Allowing less than 150 yards rushing | n 5-1 | 19-1 | 33-13 |
| 150+ yards rushing | | | |
| 200+ yards passing | | | |
| 300+ yards passing | 1-0 | 3-1 | 10-10 |
| 300+ yards total offense | 2-1 | 7-5 | 20-25 |
| 400+ yards total offense | 1-1 | 4-3 | 10-14 |
| 500+ yards total offense | 1-0 | 2-1 | 6-6 |
| 70+ total plays | 1-0 | 4-3 | 16-19 |
| 80+ total plays | | 2-1 | 10-6 |
| Committing fewer turnovers | | 12-0 | 27-7 |
| Committing more turnovers | | | |
| Turnovers are the same | | | |
| Having fewer penalty yards | | | |
| Having more penalty yards | | | |
| Penalty yards are even | 0-0 | 0-1 | 0-1 |
| Leading time of possession | 5-1 | 14-2 | 29-11 |
| Trailing time of possession | | | 14-18 |
| Fuente Teams' High & Low Water | | | |
| Largest halftime lead | | | |
| Largest halftime deficit | | | |
| Highest number of plays Lowest number of plays | | | |
| Opponent highest number of plays. | | | |
| Opponent lowest number of plays . | 50 | 50 | 50 |
| Warmest Game Temperature | 85° | 85° | 94° |
| Coldest Game Temperature | | | |
| Fuente Teams' For | | | |
| Day Games | | | |
| Night Games (5 p.m. kickoff or later) | | | |
| Games with temperature 49 or below | | | |
| Games with temperatures in 50s | | | |
| Games with temperatures in 70s | | | |
| Games with temperatures in 70s Games with temperatures in 80s | | | |
| Games with temperatures in 90s | | | |
| | 5 51111 | | |

2017 HONORS

HC Justin Fuente

Bobby Dodd Trophy Midseason Watch List

DC Bud Foster

Athlon Sports Defensive Coordinator of the Week (10/23)

QB Josh Jackson

- Manning Award Watch List
- Pro Football Focus National Team of the Week, QB (9/19)
- ACC Rookie of the Week (9/18)
- Athlon Sports Offensive Freshman of the Week (9/17)
- ACC Rookie of the Week (9/5)
- CBS Sports Freshman of the Week (9/5)

WR Cam Phillips

- Midseason All-ACC Team, ESPN.com
- HERO Sports CFB HERO of the Week (9/22)
- Pro Football Focus National Team of the Week, WR (9/19)
- ACC Receiver of the Week (9/18)
- ACC Receiver of the Week (9/5)
- Biletnikoff Award Watch List
- All-ACC Preseason Football Team

TE Dalton Keene

Pro Football Focus ACC Team of the Week, TE (10/10)

<u>OL Eric Gallo</u>
• Pro Football Focus ACC Team of the Week, C (10/10)

OL Braxton Pfaff

Pro Football Focus ACC Team of the Week, OG (10/10)

P Oscar Bradburn

Ray Guy Award Watch List

- WR Sean Savoy
 Orange Bowl-FWAA Courage Award (10/25)
- Pro Football Focus ACC Team of the Week, WR (10/10)
- ACC Rookie of the Week (10/9)

RB Travon McMillian

Pro Football Focus ACC Team of the Week, RB (10/10)

LB Andrew Motuapuaka

- Charlotte Touchdown Club Defender of the Nation Award Nominee
- ACC Linebacker of the Week (9/5)

Virginia Tech

- Athlon Sports Team of the Week (9/5)
- Joe Moore Award Midseason Honor Roll Offensive Line

LB Tremaine Edmunds

- Butkus Award Semifinalist
- Lott Impact Trophy Quarterfinalist
- Midseason All-ACC Team, ESPN.com
- Athlon Sports Preseason All-America 3rd Team
- Bednarik Award Watch List
- Nagurski Trophy Watch List
- All-ACC Preseason Football Team
- Sports Illustrated Preseason Second Team All-American

S Terrell Edmunds

ACC Defensive Back of the Week (10/30)

DT Tim Settle

- Bednarik Award Midseason Watch List
- Midseason All-ACC Team, ESPN.com
- Pro Football Focus ACC Team of the Week, DL (10/10)
- Piesman Trophy Watch List

DT Ricky Walker

- ACC Defensive Lineman of the Week (10/23)
- Pro Football Focus ACC Team of the Week, DL (10/10)

DB Mook Reynolds

Pro Football Focus ACC Team of the Week, DB (10/10)

DB Reggie Floyd

ACC Co-Defensive Back of the Week (10/23)

K Joey Slye

- Wuerffel Trophy Nominee
- All-State Good Works Team
- Groza Award Watch List

CB Greg Stroman

- ACC Specialist of the Week (10/23)
- Midseason All-ACC Team, ESPN.com
- Athlon Sports Preseason All-America 2nd Team

Secondary

- Jim Thorpe Award Watch List
- Hornung Award Watch List

OL Wyatt Teller

All-ACC Preseason Football Team

HOKIES ON CURRENT NFL ROSTERS - 16

| Т | Nick Becton (PS) | Kansas City |
|----|--------------------|---------------|
| T | Duane Brown | Seattle |
| S | Kam Chancellor | Seattle |
| S | Chuck Clark | Baltimore |
| RB | Trey Edmunds | New Orleans |
| DB | Antone Exum | San Francisco |
| QB | Jerod Evans (PS) | Green Bay |
| WR | Isaiah Ford (IR) | Miami |
| WR | Corey Fuller (IR) | New Orleans |
| CB | Kyle Fuller | Chicago |
| CB | Kendall Fuller | Washington |
| S | DeAngelo Hall | Washington |
| LB | Dadi Nicolas (PUP) | Kansas City |
| FB | Sam Rogers (PS) | LA Rams |
| QB | Tyrod Taylor | Buffalo |
| TE | Logan Thomas | Buffalo |

BRUCE ARIANS: TWO-TIME NFL COACH OF THE YEAR

Bruce Arians took a long and winding path before finally becoming an NFL head coach. This former Tech quarterback has a penchant for getting the best out of passers at the pro level with his notable pupils including Super Bowl champions Peyton Manning and Ben Roethlisberger, as well as the likes of Carson Palmer and Andrew Luck.

Quarterback - Virginia Tech (1972-74) Head Coach - Arizona Cardinals (2013-present)

- AP NFL Coach of the Year Indianapolis (2012)
- AP NFL Coach of the Year Arizona (2014)

FR HOKIES IN NEL ROLES

| Malcolm Blacken | Washingto |
|-----------------------|------------|
| Eugene Chung | Philadelph |
| Keith Gray | Philadelph |
| Torrian Gray | Washingto |
| Chad Grimm | Washingto |
| Jeff King | Chicago |
| Anthony Midget | Houston |
| Chris Peduzzi | Philadelph |
| Nick Rapone | Arizona |
| Johnny Shelton | Baltimore |
| Nick Sorensen | Seattle |

| | 111 | 141 | - |
|------|-------|------|---|
| Wa | shing | gton | |
| Phi | ladel | phia | |
| Phi | ladel | phia | |
| Wa | shing | gton | |
| Wa | shing | gton | |
| Chi | cago |) | |
| Hot | ustor | 1 | |
| Phi | ladel | phia | |
| Ariz | ona | | |

Director of Player Development Assistant O-Line/Tight Ends/Run Game Assistant Strength & Conditioning Defensive Backs Outside Linebackers Pro Scout Assistant Secondary Head Athletic Trainer **Defensive Backs** Team Chaplain

*As of Nov. 8 2017

IR - Injured Reserve

PS - Practice Squad

PUP - Reserve/Physically unable to perform







LANE STADIUM

A TRUE HOMEFIELD ADVANTAGE



NO. 1

Best Homefield Advantage in College Football (Rivals.com)

Lane Stadium doesn't blow people away by the brute strength of a massive stadium, but with knowledgeable fans that always reach a frenzied pitch at the right time, the Hokies make the most of their numbers.

Every good stadium has at least one end designed for deafening noise levels, and the enclosed South End Zone at Lane Stadium fits the bill perfectly. Holding more than 11,000 screaming Virginia Tech fans, the section amplifies noise and renders audibles useless. That's not to mention the isolation factor. With the nearest major airport nearly 45 minutes away, opponents' fans are never out in force at Lane Stadium.

NO. 2

Best College Football Town in America (USA Today Survey)

NO. 2

Scariest Venue for Opposing Teams (ESPN the Magazine)

The two loudest places I've ever seen a game are Lane Stadium and the Orange Bowl, but the Hokies' home crowd is a lot more consistent. The whole place rocks when they crank up "Enter Sandman." I remember watching a decent BC team go there on a Thursday night and completely melt down.

NO. 2

Best Entrances in College Footbal (Sports Illustrated)

This entrance is one of the purest slices of Americana you will ever experience.

NO. 6

College Football Stadium & Tailgate Fans Should Visit Before They Die (Bleacher Report)

NO. 7

Loudest College Football Stadium (Bleacher Report)

LANE STADIUM

FAST FACTS

| 65,632 |
|---------------------------------------|
| 53rd in 2017 |
| 1965 |
| April 1964 |
| ed 2006 |
| ted 2002 |
| 16 games |
| - 10/13/01) |
| 2,057 feet |
| ֡֜֜֜֜֜֜֜֜֜֜֜֜֜֜֜֜֜֜֜֜֜֜֜֜֜֜֜֜֜֜֜֜֜֜֜֜ |

LANE STADIUM – HOME OF THE HOKIES

Rising high into the mountainous sky of the New River Valley, Virginia Tech's Lane Stadium enters its 53rd year of football competition in 2017. The Tech football team has enjoyed over two decades of success, going to 24 straight bowl games and winning 10 or more games eight straight seasons from 2004-11. A big part of that success is the home-field advantage the Hokies enjoy at Lane Stadium/Worsham Field.

Sitting at roughly 2,057 feet above sea level, the stadium is the second-highest among all FBS schools in the eastern United States, trailing only Appalachian State (3,300). Completed in 1965, Lane Stadium/Worsham Field has gone through numerous changes, renovations and additions. But through it all, it has always been regarded as one of the finest places to watch – and toughest places for opponents to play – a college football game.

THE HOKIE STONE

Before each home football game, Virginia Tech football players and coaching staff enter Lane Stadium through a tunnel. On the stadium-side entrance to Worsham Field, they pass beneath a Hokie Stone, which they touch for good luck and is flanked by these words: "For those who have passed. For those to come ... Reach for Excellence.

ENTER SANDMAN

The history behind Virginia Tech's use of Metallica's "Enter Sandman" started during the 2000 season. That summer, Tech added a new scoreboard to Lane Stadium and the athletics marketing team decided to use the song for an entrance video. The group considered "Welcome to the Jungle" by Guns N' Roses and "Sirius" by the Alan Parsons Project before settling on "Enter Sandman." As the song played on one chilly evening prior to team's entrance, members of the Marching Virginians began to jump up and down in rhythm in an effort to stay warm. The Lane Stadium crowd followed suit and the jumping hasn't stopped since.

MILESTONE GAMES

| | DATE | OPPONENT | RESULT |
|---------------------------|----------|----------------|------------|
| Inaugural Game & Win | 10/2/65 | William & Mary | W 9-7 |
| First Televised Game | 10/29/66 | Florida State | W 23-21 |
| First Night Game | 11/25/82 | Virginia | W 21-14 |
| First Win Under Beamer | 10/3/87 | Navy | W 31-11 |
| First ESPN Game | 11/24/90 | Virginia | W 38-13 |
| Worsham Field Dedicated | 9/5/92 | James Madison | W 49-10 |
| First BIG EAST Game | 9/26/92 | West Virginia | L 16-7 |
| First BIG EAST Win | 10/16/93 | Temple | W 55-7 |
| 100th Win | 9/22/94 | West Virginia | W 34-6 |
| First Thursday Night Game | 9/22/94 | West Virginia | W 34-6 |
| Program's 1,000th Game | 9/4/99 | James Madison | W 47-0 |
| First College Gameday | | | |
| Appearance | 10/16/99 | Syracuse | W 62-0 |
| First ACC Game & Win | 9/18/04 | Duke | W 41-17 |
| 200th Win | 10/13/12 | Duke | W 41-20 |
| Beamer's Final Home Win | 10/9/15 | N.C. State | W 28-13 |
| Beamer's Final Home Game | 11/21/15 | North Carolina | L 30-27 OT |
| 300th Game | 11/20/16 | Miami | W, 37-16 |
| First Win Under Fuente | 9/3/17 | Liberty | W, 36-13 |

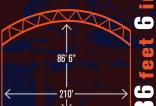
VIRGINIA TECH PRACTICE FACILITY



737 jets can fit inside the building (nose to tail)

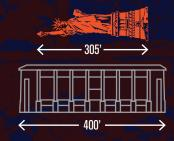


Over 86 feet from the field to the bottom of the truss—a must for the kicking game!



Square feet of glass and translucent panels, which is just over half an acre

The Statue of Liberty could easily fit inside the facility





11,213Square feet of

Square feet of Hokie Stone on the facade

of specially engineered steel were utilized





7,905,108

Cubic feet of space, enough room to fill

0LYMPIC POOLS 60,000

Square feet of precast concrete panels with the majority of weighing over

18°NO



Porticoes feature the same values as the eight pylons of Virginia Tech's War Memorial: Brotherhood, Honor, Leadership, Sacrifice, Service, Loyalty, Duty and Ut Prosim

2017 VIRGINIA TECH FOOTBALL ROSTERS

| | ZUIT VINUINIA ILCII IUUI DALL NUJILNJ | | | | | | | | | | |
|----------|---------------------------------------|----------|----------|--------------------------------------|-----|----------|-----------------|------------|----------------|--|---------------------------|
| # | | POS | # | NAME | VL_ | POS | | WT 107 | YR | Charlette N.C. | HS/LAST SCHOOL |
| 2 | Hendon Hooker | QB DB | 36 | Adonis Alexander | 2 | CB | 6' 3" 5' 10" | 197 | Jr. ⊏- | Charlotte, N.C. | Independence |
| 2 | Tyree Rodgers Greg Stroman | CB | 23 | Rayshard Ashby | - | LB OL | 6'3" | 227 300 | Fr. | Chesterfield, Va. | L.C. Bird High School |
| 3 | Tim Settle | DT | 63 40 | Daniel Bailey Emmanuel Belmar | 0 | DE | 6' 2" | 240 | r-So. r-Fr. | Abingdon, Va. Suwanee, Ga. | Abingdon Collins Hill |
| 5 | Cam Phillips | WR | 40 | Cole Blaker | - | TE | 6' 3" | 230 | Fr. | Narrows, Va. | Narrows |
| 5 | Ryan Willis | QB | 91 | Oscar Bradburn | _ | Р | 6' 1" | 202 | Fr. | Sydney, Australia | Sydney Secondary College |
| 6 | AJ Bush | QB | 53 | Aiden Brown | _ | OL | 6' 2" | 273 | Fr. | Silver Spring, Md. | Bullis School |
| 6 | Mook Reynolds | DB | 43 | Xavier Burke | _ | DL | 6'3" | 282 | r-So. | Lawrenceville, Va. | Brunswick |
| 7 | Devon Hunter | DB | 6 | AJ Bush | _ | QB | 6' 4" | 225 | r-Jr. | Atlanta, Ga. | Norcross/Iowa Western CC |
| 8 | Phil Patterson | WR | 52 | Austin Cannon | _ | OL | 6' 2" | 314 | r-Fr. | Mechanicsville, Va. | |
| 8 | Ricky Walker | DT | 86 | C.J. Carroll | 1 | WR | 5' 8" | 173 | r-Jr. | Olney, Md. | Our Lady of Good Counsel |
| 9 | Drake Deluliis | TE | 65 | Matt Christ | - | OL | 6'3" | 273 | r-So. | Sterling, Va. | Dominion |
| 9 | Khalil Ladler | DB | 61 | Kyle Chung | - | OL | 6'3" | 302 | Sr. | Ponte Vedra Beach, Fla. | Ponte Vedra |
| 11 | Jack Click | QB | 89 | James Clark | - | WR | 5' 10' | 185 | r-Sr. | New Smyrna Beach, Fla. | Ohio State |
| 11 | Houshun Gaines | DE | 11 | Jack Click | - | QB | 6'3" | 215 | r-So. | Glen Allen, Va. | Deep Run/Fork Union |
| 12 | Henri Murphy | WR | 87 | Tre Coghill III | - | WR | 5'11" | 161 | Fr. | Fredericksburg, Va. | Mountain View |
| 13 | Caleb Farley | WR | 85 | Chris Cunningham | 1 | TE | 6' 2" | 241 | r-So. | Jacksonville, Fla. | Atlantic Coast |
| 13 | Jalen Holston | RB | 39 | Sean Daniel | - | WR | 5' 9" | 180 | r-So. | Chesapeake, Va. | Oscar Smith |
| 15 | Sean Savoy | WR | 17 | Divine Deablo | 1 | DB | 6' 3" | 210 | So. | Winston-Salem, N.C. | |
| 16 | Coleman Fox | RB | 35 | Zion Debose | - | DE | 6' 1" | 244 | Fr. | Salisbury, N.C. | North Rowan |
| 17 | Divine Deablo | DB | 9 | Drake Deluliis | - | TE | 6' 5" | 235 | Fr. | Charlotte, N.C. | Providence |
| 17 | Josh Jackson | QB | 81 | Samuel Denmark | - | WR | 6' 0" | 187 | r-Fr. | Huger, S.C. | Hanahan |
| 18 | Raymon Minor | DE | 60 | Silas Dzansi | - | OL | 6' 5" | 305 | Fr. | Woodbridge, Va. | C.D. Hylton |
| 18 | Chase Mummau | QB | 22 | Terrell Edmunds | 2 | S | 6' 2" | 220 | r-Jr. | Danville, Va. | Dan River |
| 19 | Hezekiah Grimsley Deon Newsome | WR S | 49 | Tremaine Edmunds | 2 | LB CB | 6' 5" 6' 2" | 250 197 | Jr. Sr. | Danville, Va. | Dan River |
| 21 | Reggie Floyd | S | 31 13 | Brandon Facyson Caleb Farley | - | WR | 6' 2" | 197 | Sr. Fr. | Newnan, Ga. Hickory, N.C. | Northgate Maiden |
| 22 | Terrell Edmunds | S | 21 | Reggie Floyd | 1 | S | 6' 0" | 218 | So. | Manassas, Va. | Stonewall Jackson |
| 23 | Rayshard Ashby | LB | 16 | Coleman Fox | _ | RB | 5'11" | 200 | r-So. | Salem, Va. | Salem |
| 24 | Anthony Shegog | LB | 47 | Darius Fullwood | _ | DT | 6' 3" | 282 | r-So. | College Park, Md. | Our Lady of Good Counsel |
| 26 | Jovonn Quillen | DB | 11 | Houshun Gaines | 1 | DE | 6' 3" | 245 | r-So. | Rocky Mount, N.C. | |
| 27 | Justin Hairston | WR | 64 | Eric Gallo | 3 | С | 6' 2" | 300 | Sr. | Richboro, Pa. | Council Rock South |
| 27 | Shawn Payne | СВ | 45 | TyJuan Garbutt | - | DE | 6' 1" | 221 | Fr. | Fredericksburg, Va. | Riverbend |
| 28 | Bryce Watts | DB | 59 | J'Bril Glaze | - | DL | 6' 1" | 270 | Fr. | Tampa, Fla. | Jefferson |
| 29 | Dalton Keene | TE | 41 | Jaylen Griffin | - | LB | 6' 1" | 238 | Fr. | Rome, Ga. | Rome |
| 29 | Ishmiel Seisay | DB | 48 | Daniel Griffith | - | LB | 6' 0" | 230 | r-Fr. | Suffolk, Va. | Nansemond-Suffolk Academy |
| 30 | Jordan Jefferson | WR | 19 | Hezekiah Grimsley | - | WR | 6' 0" | 172 | Fr. | Williamsburg, Va. | Lafayette |
| 31 | Brandon Facyson | СВ | 27 | Justin Hairston | - | WR | 6' 0" | 176 | Fr. | Manassas, Va. | Osbourn Park |
| 32 | Steven Peoples | RB | 90 | Casey Harman | - | TE | 6' 3" | 242 | r-So. | Swords Creek, Va. | Honaker |
| 33 | Deshawn McCleas | | 89 | Damon Hazelton | - | WR | 6' 2" | 215 | r-Fr. | Baltimore, Md. | Ball State |
| 34 | Travon McMillian | RB DF | 55 | Jarrod Hewitt | - | DT DE | 6' 1" 6' 3" | 285 | r-Fr. | Venice, Fla. | Venice |
| 36 | Zion Debose Adonis Alexander | CB | | Trevon Hill | 1 - | | 5'11" | | r-So. | Virginia Beach, Va. | Salem Stockbridge |
| 37 | Devante Smith | DB | 13 2 | Jalen Holston Hendon Hooker | _ | RB QB | 6' 4" | 219 216 | Fr. Fr. | Stockbridge, Ga. Greensboro, N.C. | Dudley |
| 38 | Rico Kearney | LB | 76 | Jarrett Hopple | _ | OL | 6' 7" | 305 | r-Fr. | Suffolk, Va. | Nansemond River |
| 39 | Sean Daniel | WR | 75 | Zachariah Hoyt | _ | OL | 6' 4" | 298 | r-Fr. | Salem, Va. | Salem |
| 39 | Tyrone Thornton | DB | 56 | Sean Huelskamp | 3 | LB | 6' 1" | 225 | r-Sr. | Centreville, Va. | Chantilly |
| 40 | Emmanuel Belmar | DE | 7 | Devon Hunter | - | DB | 6' 0" | 216 | Fr. | Chesapeake, Va. | Indian River |
| 40 | Trey Skeens | RB | 17 | Josh Jackson | _ | QB | 6' 1" | 215 | r-Fr. | Ann Arbor, Mich. | Saline |
| 41 | Jaylen Griffin | LB | 71 | T.J. Jackson | - | T | 6' 6" | 320 | r-Fr. | Cumberland, Va. | Cumberland County |
| 41 | John Jennings | DB | 30 | Jordan Jefferson | - | WR | 5' 8" | 180 | r-Fr. | Goochland, Va. | Goochland |
| 42 | Cole Blaker | TE | 41 | John Jennings | - | DB | 5'11" | 172 | Jr. | Clifton, Va. | Centreville |
| 43 | Xavier Burke | DL | 93 | Brian Johnson | - | K | 6' 1" | 180 | r-Fr. | Washington, D.C. | Gonzaga |
| 44 | Dylan Rivers | LB | 38 | Rico Kearney | - | LB | 6' 0" | 230 | Fr. | Jacksonville, Fla. | Mandarin |
| 44 | Terius Wheatley | RB | 50 | Patrick Kearns | - | OL | 6' 5" | 290 | r-Fr. | Adairsville, Ga. | Darlington School |
| 45 | TyJuan Garbutt | DE | 29 | Dalton Keene | - | TE | 6' 4" | 240 | Fr. | Littleton, Colo. | Chatfield |
| 46 | Joey Slye | K | 68 | Connor Kish | - | OL | 6' 2" | 295 | r-So. | Oceanside, Calif. | El Camino |
| 47 | Darius Fullwood | DT | 70 | Kevin Kish | - | OL | 6' 2" | 292 | r-So. | Oceanside, Calif. | El Camino |
| 48 | Daniel Griffith | LB | 61 | Joe Koshuta | - | DL | 6' 1" | 253 | r-So. | Vienna, Va. | Madison |
| 49 | Tremaine Edmunds | | 83 | Eric Kumah | 1 | WR | 6' 2" | 220 | So. | Woodbridge, Va. | Forest Park |
| 50 52 | Patrick Kearns | OL | 9 | Khalil Ladler | - | DB | 5' 11" | 180 | r-Fr. | Stone Mountain, Ga. | IMG Academy |
| 53 | Austin Cannon Aiden Brown | OL OL | 33 34 | Deshawn McClease Travon McMillian | 2 | RB RB | 5' 9" 6' 0" | 190 210 | r-So. r-Jr. | Chesapeake, Va. | Oscar Smith C.D. Hylton |
| 53 | Trent Young | LB | 99 | Vinny Mihota | 2 | DE | 6' 5" | 270 | r-Jr. r-Jr. | Woodbridge, Va. Fredericksburg, Va. | - |
| | Andrew Motuapuak | | 18 | • | _ | DE | 6' 2" | 245 | | Ashland, Va. | Benedictine |
| - | a.oo.aapuak | | . 0 | . aymon willion | | | 0 2 | 2 10 | . 51. | , wai | Donodiotino |

15

VIRGINIA TECH HOKIES.

| 54 | Lecitus Smith | TE | # | NAME | VL | POS | нт | WT | YR | HOMETOWN | HS/LAST SCHOOL |
|----|-------------------|----|----|-------------------|----|-------|--------|-----|-------|---------------------|---------------------------|
| 55 | Jarrod Hewitt | DT | 77 | Demetri Moore | - | OL OL | 6' 6" | 302 | r-Jr. | Fairborn, Ohio | Huffman |
| 56 | Sean Huelskamp | LB | 54 | Andrew Motuapuaka | 3 | LB | 6' 0" | 236 | r-Sr. | Virginia Beach, Va. | Salem |
| 57 | Wyatt Teller | G | 18 | Chase Mummau | - | QB | 6' 2" | 192 | rFr. | Mechanicsville, Va. | Lee-Davis |
| 58 | Nathan Proctor | DE | 12 | Henri Murphy | _ | WR | 5' 10" | 190 | Jr. | Pine Bluff, Ark, | Dollarway/East Central CC |
| 58 | Zack Treser | LB | 20 | Deon Newsome | 2 | S | 5' 11" | 200 | r-Sr. | Hampton, Va. | Hampton |
| 59 | J'Bril Glaze | DL | 69 | Yosuah Nijman | 2 | Т | 6' 7" | 320 | Jr. | Maplewood, N.J. | Columbia/Fork Union |
| 60 | Silas Dzansi | OL | 67 | Parker Osterloh | 2 | Т | 6' 8" | 325 | r-Sr. | Williamsburg, Va. | Warhill |
| 61 | Kyle Chung | OL | 8 | Phil Patterson | - | WR | 6' 2" | 193 | r-Fr. | Virginia Beach, Va. | Bayside |
| 61 | Joe Koshuta | DL | 27 | Shawn Payne | - | CB | 6' 3" | 189 | r-Jr. | Chesterfield, Va. | L.Ć. Bird |
| 62 | D'Andre Plantin | OL | 32 | Steven Peoples | 2 | RB | 5' 9" | 220 | Jr. | Galax, Va. | Galax |
| 63 | Daniel Bailey | OL | 80 | Colt Pettit | 1 | TE | 6' 3" | 265 | r-So. | Deshler, Ohio | Patrick Henry |
| 64 | Eric Gallo | С | 74 | Braxton Pfaff | 1 | OL | 6' 5" | 308 | r-Jr. | Lynchburg, Va. | Liberty Christian Academy |
| 65 | Matt Christ | OL | 5 | Cam Phillips | 3 | WR | 6' 0" | 202 | Sr. | Laurel, Md. | DeMatha |
| 67 | Parker Osterloh | Т | 88 | Kalil Pimpleton | - | WR | 5' 8" | 170 | Fr. | Muskegon, Mich. | Muskegon |
| 68 | Connor Kish | OL | 62 | D'Andre Plantin | - | OL | 6' 5" | 301 | r-So. | Norcross, Ga. | Norcross |
| 69 | Yosuah Nijman | Т | 98 | Robert Porcher IV | - | DE | 6' 1" | 262 | Fr. | Orlando, Fla. | Dr. Phillips |
| 70 | Kevin Kish | OL | 58 | Nathan Proctor | - | DE | 6' 2" | 224 | Fr. | Indian Head, Md. | Lackey |
| 71 | T.J. Jackson | Т | 26 | Jovonn Quillen | 1 | DB | 6' 0" | 187 | So. | Hampton, Va. | Hampton |
| 74 | Braxton Pfaff | OL | 97 | Austin Reeves | - | LS | 6' 0" | 207 | Fr. | Huntersville, N.C. | Davidson Day School |
| 75 | Zachariah Hoyt | OL | 6 | Mook Reynolds | 2 | DB | 6' 0" | 191 | Jr. | Greensboro, N.C. | Northern Guilford |
| 76 | Jarrett Hopple | OL | 44 | Dylan Rivers | - | LB | 6' 1" | 233 | Fr. | Sherando, Va. | Sherando |
| 77 | Demetri Moore | OL | 2 | Tyree Rodgers | - | DB | 6' 1" | 185 | r-Fr. | Camden, N.J. | Camden Catholic |
| 79 | Tyrell Smith | OL | 15 | Sean Savoy | - | WR | 5' 9" | 188 | Fr. | Washington, D.C. | Woodrow Wilson |
| 80 | Colt Pettit | TE | 29 | Ishmiel Seisay | - | DB | 5' 9" | 195 | r-So. | Springfield, Va. | St. Stephen's & St. Agnes |
| 81 | Samuel Denmark | WR | 4 | Tim Settle | 1 | DT | 6' 3" | 335 | r-So. | Manassas, Va. | Stonewall Jackson |
| 83 | Eric Kumah | WR | 24 | Anthony Shegog | 3 | LB | 6' 2" | 230 | r-Sr. | Stafford, Va. | North Stafford |
| 85 | Chris Cunningham | | 40 | Trey Skeens | - | RB | 5' 11" | 215 | r-So. | Wytheville, Va. | George Wythe |
| 86 | C.J. Carroll | WR | 46 | Joey Slye | 3 | K | 5' 11" | 213 | Sr. | Stafford, Va. | North Stafford |
| 87 | Tre Coghill III | WR | 37 | Devante Smith | - | DB | 6' 1" | 202 | Fr. | Manassas, Va. | Stonewall Jackson |
| 87 | Colton Taylor | LS | 54 | Lecitus Smith | - | TE | 6' 3" | 276 | Fr. | Fitzgerald, Ga. | Fitzgerald |
| 88 | Kalil Pimpleton | WR | 79 | Tyrell Smith | 1 | OL | 6' 3" | 301 | r-So. | N. Brunswick, N.J. | Don Bosco Prep/Cushing |
| 89 | James Clark | WR | 92 | Jordan Stout | - | Р | 6' 2" | 182 | Fr. | Honaker, Va. | Honaker |
| 89 | Damon Hazelton | WR | 3 | Greg Stroman | 3 | CB | 6' 0" | 181 | Sr. | Bristow, Va. | Stonewall Jackson |
| 90 | Casey Harman | TE | 87 | Colton Taylor | 1 | LS | 6' 1" | 223 | r-Sr. | Salem, Va. | Salem |
| 91 | Oscar Bradburn | Р | 96 | Jimmie Taylor | - | DT | 6' 2" | 256 | r-Fr. | Jacksonville, N.C. | Southwest-Onslow |
| 92 | Jordan Stout | Р | 57 | Wyatt Teller | 3 | G | 6' 5" | 315 | r-Sr. | Bealeton, Va. | Liberty |
| 93 | Brian Johnson | K | 39 | Tyrone Thornton | - | DB | 5' 9" | 197 | r-So. | Boston, Mass. | Newton South |
| 94 | Trevon Hill | DE | 58 | Zack Treser | - | LB | 6' 5" | 222 | r-So. | Blacksburg, Va. | Blacksburg |
| 96 | Jimmie Taylor | DT | 8 | Ricky Walker | 2 | DT | 6' 2" | 300 | r-Jr. | Hampton, Va. | Bethel |
| 97 | Austin Reeves | LS | 28 | Bryce Watts | - | DB | 6' 0" | 167 | Fr. | Toms River, N.J. | Toms River North |
| 98 | Robert Porcher IV | DE | 44 | Terius Wheatley | - | RB | 6' 0" | 192 | Fr. | Ann Arbor, Mich. | Pioneer |
| 99 | Vinny Mihota | DE | 5 | Ryan Willis | - | QB | 6' 4" | 220 | Jr. | Overland Park, Kan. | |
| | | | 53 | Trent Young | 1 | LB | 5' 10" | 215 | r-Jr. | Richmond, Va. | Douglas Freeman |

COACHING STAFF

SIDELINE

| Justin Fuente Head Coach |
|--|
| Bud Foster Assoc. Head Coach/Defensive Coordinator/Linebackers |
| Galen Scott Assistant Head Coach/Safeties |
| Vance Vice Offensive Line |
| James Shibest Special Teams Coordinator/Tight Ends |
| Holmon Wiggins Wide Receivers |
| Charley Wiles Defensive Line |
| |

PRESS BOX

| Zohn Burden | Running Backs |
|----------------|--------------------------------------|
| Brad Cornelsen | . Offensive Coordinator/Quarterbacks |
| Brian Mitchell | Cornerbacks |

PRONUNCIATION GUIDE

| I NONONOIN |
|--|
| ZOHN Burden (Coach) ZONN |
| Matt CHRIST CRIST |
| Brad CORNELSEN (Coach) CORNELL-son |
| ZION DEBOSE ZEYE-in de-BOHZ |
| Drake DEIULIIS DUEL-ee-is (like Julius) |
| Silas DZANSIJAN-zee |
| Terrell Edmunds tuh-RELL |
| Brandon FACYSON .FAY-sin (rhymes with Jason) |
| HOUSHUN Gaines HOW-shun |
| J'BRIL Glazejuh-BRILL |
| HEZEKIAH Grimsley hez-eh-KEYE-uh |
| JARROD HewittJared |
| Sean HUELSKAMP HULES-camp |
| DEVON Hunter DEVIN |
| Joe KOSHUTAco-SHOOT-uh |
| Eric KUMAHCOO-muh |
| KHALIL Ladler kuh-LEAL |
| Travon McMILLIAN mick-MILL-en |

| TION BOIDE |
|---|
| Vinny MIHOTA muh-HOE-ta |
| RAYMON Minor RAY-mahn |
| Andrew MOTUAPUAKA . mo-TOO-uh-poo-WAH-kuh |
| Chase MUMMAU MOO-ma |
| YOSUAH NIJMANYOSH-u-ah NYJ-man |
| Parker OSTERLOH OH-ster-low |
| Colt PETTIT PET-it |
| Braxton PFAFFFAFF |
| KALIL Pimpleton kuh-LEEL |
| JOVONN Quillen joe-VAHN |
| Sean SAVOY suh-VOY |
| Ish SEISAYSEE-say |
| Anthony SHEGOG shih-GOG |
| James SHIBEST (Coach) SHE-best |
| LECITUS Smith luh-SEE-tis |
| Zach TRESER TRESS-er |
| TERIUS Wheatley |
| |

Unofficial Depth Chart (as of 11/6/17)

FS

22 Te. Edmunds 6-2 • 220 • r-Jr.

9 Ladler 5-11 • 180 • R-Fr.

ROVER

21 Floyd 6-0 · 218 · So.

7 Hunter 6-0 • 216 • Fr.

DEFENSE

RCB

31 Facyson 6-2 • 197 • r-Sr.

36 Alexander 6-3 • 197 • Jr.

WHIP

6 Reynolds

20 Newsome 5-11 • 200 • r-Sr.

MLB

54 Motuapuaka 6-0 • 233 • r-Sr.

56 Huelskamp 6-1 • 225 • r-Sr.

LOLB

49 Tr. Edmunds 6-5 • 250 • Jr.

24 Shegog 6-2 • 230 • r-Sr.

LCB

3 Stroman 6-0 · 181 · Sr.

28 Watts 6-0 • 167 • Fr.

RDE

94 Hill 6-3 · 245 · r-So

40 Belmar 6-2 • 240 • r-Fr.

NT

4 Settle 6-3 · 335 · r-So.

96 Taylor 6-2 • 256 • r-Fr.

DT

8 Walker 6-2 · 300 · r-Jr.

55 Hewitt 6-1 • 285 • r-Fr.

LDE

99 Mihota 6-5 · 270 · r-Jr.

11 Gaines 6-3 • 245 • r-So.

OFFENSE

WR

5 Phillips 6-0 · 202 · Sr.

19 Grimsley 6-0 • 172 • Fr.

LT

69 Nijman 6-7 · 320 · Jr.

67 Osterloh 6-8 • 325 • r-Sr.

LG

57 Teller 6-5 • 315 • r-Sr.

77 Moore 6-6 • 302 • r-Jr.

64 Gallo 6-2 • 300 • Sr.

75 Hoyt 6-4 • 298 • r-Fr.

RG

74 Pfaff 6-5 · 308 · r-Jr.

62 Plantin

RT

61 Chung 6-3 • 302 • r-Sr.

79 T. Smith 6-3 • 301 • r-So.

WR

83 Kumah 6-2 • 220 • So.

89 Clark 5-10 • 185 • r-Sr.

WR

86 Carroll 5-8 • 173 • r-Jr.

15 Savoy 5-9 • 188 • Fr.

RB

32 Peoples 5-9 · 220 · Jr.

34 McMillian 6-0 · 210 · r-Jr.

QB

17 J. Jackson 6-1 · 215 · r-Fr.

6-4 • 225 • r-Jr.

TE

29 Keene 6-4 • 240 • Fr.

-or

85 Cunningham 6-2 · 241 · r-So.

SPECIALISTS

| | K | Р | KR | PR | KO | Н | PS | KS |
|---|-----------------------------------|---|-----------------------------------|----|----|--------------------------------|------------------------------|--------------------------------|
| 4 | 6 Slye 5-11 • 213 • Sr. | | 34 McMillian 6-0 · 210 · r-Jr. | | | 91 Bradburn 6-1 • 202 • Fr. | | 87 Taylor 6-1 · 223 · r-Sr. |
| 9 | 3 Johnson 6-1 • 180 • So. | | | | | | 96 Reeves 6-0 • 207 • Fr. | 96 Reeves 6-0 • 207 • Fr. |

VIRGINIA TECH STRATEGIC COMMUNICATIONS

| Monday | Tuesday | Wednesday | Thursday | Saturday | Sunday |
|--|--|--|--|--|-----------------|
| Media Interviews 12 P.M. Cassell Media Center - Head Coach Justin Fuente | Media Interviews 1 P.M. Cassell Media Center | ACC Teleconference 11:50 A.M. • Coach Fuente | No availability Friday No availability | Virginia Tech at GT • Postgame: Fuente, Foster, select players | No availability |

- MONDAY - MEDIA LUNCHEON: Mondays, media members are invited to Cassell Coliseum to take part in a press conference with Coach Justin Fuente in the Cassell Media Center. A light lunch is served at 11:30 a.m. with interviews beginning at 12 p.m., with Coach Fuente starting at the podium. Coach Fuente will not be available pre-practice on Tuesday.

The press conference will be streamed and archived on the Virginia Tech Athletics Facebook page, Facebook.com/HokieSports. Highlights from the availability will be available on HokieSports.com.

Media may ONLY park in the softball/track lot without a visitor's pass. Tickets will be the responsibility of the offender.

• TUESDAY - MEDIA INTERVIEWS: Tuesdays, selected individuals will be available pre-practice. These interviews will take place in the Cassell Media Center at approximately 1 p.m.

The press conference will be streamed and archived on Periscope via the Virginia Tech football Twitter account, @VT_Football. Highlights from the availability will be available on HokieSports.com.

Media may ONLY park in the softball/track lot without a visitor's pass. Tickets will be the responsibility of the offender

• WEDNESDAY - ACC TELECONFERENCE: The ACC football coaches will be featured on a weekly teleconference, beginning Wednesday, Aug. 30 and continuing each Wednesday until Nov. 15. The final teleconference will be on Tuesday, Nov. 21, due to the Thanksgiving holiday. Each coach will be available for 10 minutes, with Coach Justin Fuente scheduled to start at 11:50 a.m.

Members of the media can secure the number by contacting the ACC office at (336) 851-6062.

- ACC VIDEO CLIP SERVICE: ACC Advanced Media will utilize the ACC Video Clip Service (AVCS) to provide football highlights and press conference excerpts to broadcast media across the conference footprint. This service will provide video content to media outlets in a more timely fashion, in an easy to access and download format, at no cost. To register for the AVCS contact Scott McBurney, Assistant Commissioner/ACC Advanced Media, at smcburney@theacc.org or call 336.369.4646.
- WWW.HOKIESPORTS.COM: The official web site of Virginia Tech athletics is home to all the football knowledge you need. Schedules, results, rosters, bios, stats, general releases and game notes can be found here and are always up to date. The Gameday section (only available for home games) has live stats, radio and television coverage information and other pertinent information.
- HOKIESPORTS.COM/MEDIA: This media-only, password-protected web site is designed to make the media's job easier. Here you will find high-resolution, color head shots of every Tech football player and coach available to download, along with logos and other information.
- HOKIESPORTS.COM/MEDIA/CREDENTIALS: Tech's online site to request single-game press box or photo credentials. No email requests please!
- WWW.THEACC.COM: Updated standings, results, schedules, stats and notes are on the site each week during the season.
- WWW.COLLEGEPRESSBOX.COM: collegepressbox.com is the official media web site for ACC football. Access and download weekly game notes, quotes, stats, media guides and more for the conference and each of its 12 member schools. Login information will be distributed to accredited media or you can apply for a password by sending an e-mail to password@collegepressbox.com.

JUST VIRGINIA TECH, PLEASE

- · While the full name of the school is Virginia Polytechnic Institute and State University, the school is commonly referred to as "Virginia Tech."
- Founded in 1872, as Virginia Agricultural and Mechanical College, the university changed its named to Virginia Polytechnic Institute in 1896.
- Fans of the athletic department, as well as media covering the Hokies, shortened the name to VPI, but it eventually became Virginia Tech.
- The "State University" was added in 1970 to bring the official title to what it is today.
- Those covering Hokie athletics are asked to refer to the university as simply "Virginia Tech."
- · Virginia Tech University, VPI and SU, VPI&SU, VT or VA Tech are not recognized names and should not be used.

WHO TO CONTACT

STRATEGIC COMMUNICATIONS OFFICE

21 Beamer Way Room 460, Jamerson Athletic Center Blacksburg, Va. 24061 Office: (540) 231-6726 • Fax: (540) 231-6984

Virginia Tech Football Contacts

Requests for Coaches, Players Associate AD, Strategic Communications Pete Moris 540.231.9965 | morisvt@vt.edu

Requests for Credentials Associate Dir., Strategic Communications Peter Long 540.231.3387 | lpeter@vt.edu

Requests for Photographs Director, Photography and Design Dave Knachel 540.231.1838 | dknachel@vt.edu

Requests for Virginia Tech Radio Assistant Director of Broadcast Services Andrew Allegretta 540.961.7604 ext. 5 | andrew.allegretta@img.com

WHAT IS A HOKIE?

- That's the most frequently asked question regarding Virginia Tech athletics. The answer leads back to 1896 when Virginia Agricultural and Mechanical College changed its name to Virginia Polytechnic Institute.
- With the change came the necessity for writing a new cheer and a contest for such a purpose was held by the student body. Senior O.M. Stull won first prize for his "Old Hokie" yell which still is used today.
- Later, when asked if "Hokie" had any special meaning, Stull explained the words he used had no hidden or symbolic meaning, but had been thought up in an effort to get attention.
- Hokie soon became a nickname for all Tech teams and for those people loyal to Tech athletics.
- Following is the "Old Hokie" yell in its original

Hoki, Hoki, Hoki Hy! Tech! Tech! V.P.I.! Sola-Rex Sola-Rah Polytech-Vir-gin-i-a!! Rae, Ri, V.P.I.



POSITION NOTES

QUARTERBACKS

#17 JOSH JACKSON

QB | 6-1 | 215 | R-Fr. | Ann Arbor, Mich. | Saline Leads all Power Five freshmen QBs with 2,229 passing yards and 17 TD passes. Ranks second with a 147.7 passer rating.

Virginia Tech's all-time leader among freshman QBs in TD passes (17), passing yards (2,229) and 200+ yard passing games (7).

Registered a one-yard TD run at Miami (11/4).

Had a 26-yard TD pass and a six-yard TD run vs. Duke (10/28), his sixth-career multi-TD game.

*Tallied three touchdown passes, his fourth multi-TD pass game, vs. North Carolina (10/21).

Threw for 322 yards on 22 of 33 passing with a 53-yard

TD pass at Boston College (10/7).

*Has registered seven 200+ yard passing games and two 300+ yard games.

Started his career with six consecutive 200+ yard passing games

*Completed 29 of 44 passes for 251 yards, his fifth 200+ yard passing performance in as many games, vs. Clemson (9/30)

Threw for 298 yards on 20 of 30 passing with three TD passes and 29 yards rushing vs. Old Dominion (9/23).

*Threw 99 consecutive passes without an interception to start his career, the longest since Grant Noel's 108 straight pass attempts in starts between 1999-01.

 Completed 24 of 31 passes for 372 yards and threw for five TDs at East Carolina (9/16).

•His five TD passes at ECU tied Bryan Randall (vs. Syracuse, 11/9/02) and Jerod Evans (vs. Boston College, 9/17/16) for the most in a single game in program history.

His 372 yards in the air were the most by a Tech freshman signal caller and the fifth most for any Tech QB

Threw for 222 yards on 16 of 28 passing with two TD passes vs. Delaware (9/9).

First Tech QB to win first four career starts since Logan Thomas (2011).

*ACC Freshman of the Week (9/18).

•ACC Freshman of the Week (9/5).

•CBS Sports Freshman of the Week (9/5).

•Finished with 235 passing yards and 101 rushing yards with two total TDs vs. West Virginia (9/3).

First QB to throw for 200+ yards and rush for 100+ yards in a game since Logan Thomas vs. Duke (10/26/13)

Rushing total vs. WVU was the most for a Tech QB in their first game since 1987 and the most in their first career start since 1997 (Al Clark vs. Rutgers, 119). Spent the 2016 season redshirting.

•The first true or redshirt freshman QB to start a game for the Hokies since Tyrod Taylor vs. Ohio (9/15/07). •The first true or redshirt freshman QB to start a

season opener for the Hokies since Michael Vick vs. James Madison on 9/4/99.

Older brother, Jeremy, played WR at Michigan. Son of longtime college coach Fred Jackson, whose career included a stint at Michigan (1992-2014).

PASSING STATS

YEAR GP/GS EFFIC. CMP ATT PCT. YDS TD LNG INT 2017 9/9 147.73 169 271 62.4 2229 17 70 6

RUSHING STATS

YPC LNG TD YEAR ATT YDS 2017 82 205 2.5 46

CAREER HIGHS

| Completions | 29 vs. Clemson, 9/30/17 |
|------------------|-------------------------------|
| Attempts | 44 vs. Clemson, 9/30/17 |
| Passing TDs | 5 at East Carolina, 9/16/17 |
| Passing Yards | 372 at East Carolina, 9/16/17 |
| Rushing Attempts | 15 at Miami, 11/5/17 |
| Rushing Yards | 101 vs. West Virginia, 9/3/17 |
| Rushing TDs | 1, 3x; last at Miami, 11/5/17 |

FRESHMEN POWER FIVE LEADERS, PASSER RATING

| QB | Team | Pass | TD/INT | Yds | Rating | W-L |
|--------------|------|---------|--------|-------|--------|-----|
| Jake Fromm | UGA | 95-150 | 15/4 | 1,459 | 172.7 | 9-0 |
| Josh Jackson | VT | 169-271 | 17/6 | 2,229 | 147.7 | 7-2 |
| Cole Kelly | ARK | 84-141 | 8/3 | 1,002 | 133.7 | 2-2 |

FRESHMEN POWER FIVE LEADERS. PASSING YARDS

| Quarterback Josh Jackson | Team VT | Yards 2,229 | Comp % 62.3 | TDs 17 |
|-----------------------------|------------|----------------|----------------|-----------|
| Jake Fromm | UGA | 1,459 | 63.3 | 15 |
| Sam Ehlinger | Texas | 1,419 | 55.7 | 6 |

#6 AJ BUSH

QB | 6-4 | 225 | R-Jr. | Atlanta, Ga. | Norcross

 Completed five of seven passes for 70 yards with a 16-yard TD pass, the first of his career, vs. North Carolina (10/21)

Rushed for 31 yards on four carries and completed a 13yard pass vs. Old Dominion (9/23).

Ran for 66 yards on five carries at East Carolina (9/16). •Played in 10 games at Iowa Western CC.

Passed for 602 yards and three touchdowns.

Ran the ball for 265 yards and five scores.

Redshirted as a true freshman at Nebraska.

Did not see action in two seasons.

*Completed 139-of-259 passes for 2,101 yards and 16 touchdowns as a senior at Norcross HS.

Father, Alvin, played football at San Diego State.

PASSING STATS

| YEAR | GP/GS | EFFIC. | CMP | ATT | PCT. | YDS | TD | LNG | INT |
|------|-------|--------|-----|-----|------|-----|----|-----|-----|
| 2017 | 3/0 | 169.24 | 7 | 11 | 63.6 | 99 | 1 | 20 | 0 |

RUSHING STATS

| YEAR | ATT | YDS | YPC | LNG | TD |
|------|-----|-----|-----|-----|----|
| 2017 | 13 | 116 | 8.9 | 34 | 0 |

CAREER HIGHS

| Completions | 5 vs. North Carolina, 10/21/17 |
|------------------|---------------------------------|
| Attempts | 7 vs. North Carolina, 10/21/17 |
| Passing TDs | 1 vs. North Carolina, 10/21/17 |
| Passing Yards | 70 vs. North Carolina, 10/21/17 |
| Rushing Attempts | 5 at East Carolina, 9/16/17 |
| Rushing Yards | 66 at East Carolina, 9/16/17 |
| Rushing TDs | |
| | |

#2 HENDON HOOKER

QB | 6-4 | 216 | Fr. | Greensboro, N.C. | Dudley

Passed for 6,027 yards and 55 touchdowns and rushed for 2,975 yards with 48 touchdowns.

•Three-time all-conference selection.

*Two-time Associated Press All-State team.

*All-State Player of the Year by NC Preps.

•Two-time state champion.

Named the 2016 championship game MVP after accounting for six TDs.

•Finished his career as Dudley's all-time leading passer. Scored more than 1,000 points in basketball and was a three-time All-Metro conference selection.

PASSING STATS

| YEAR | GP/GS | EFFIC. | CMP | ATT | PCT. | YDS | TD | LNG | INT |
|------|-------|--------|-----|-----|------|-----|----|-----|-----|
| 2017 | 0/0 | 0 | 0 | 0 | .000 | 0 | 0 | 0 | 0 |

RUSHING STATS

| YEAR | ATT | YDS | YPC | LNG | TD |
|------|-----|-----|-----|-----|----|
| 2017 | 0 | 0 | 0 | 0 | 0 |

CAREER HIGHS

| Completions | |
|------------------|--|
| Attempts | |
| Passing TDs | |
| Passing Yards | |
| Rushing Attempts | |
| Rushing Yards | |
| Rushing TDs | |
| | |

RUNNING BACKS

#32 STEVEN PEOPLES

RB | 5-9 | 220 | Jr. | Galax, Va. | Galax

DNP vs. Miami (11/4) due to a foot injury.

Rushed for seven yards and caught a six-yard pass vs. Duke (10/28).

DNP vs. Clemson (9/30) and Boston College (10/7) due to a foot injury.

Caught three passes for 73 yards with two receiving TDs

and rushed 13 times for 62 yards with a rushing TD vs. Old Dominion (9/23).

Carried the ball eight times for 26 yards and had a 1-yard TD run at East Carolina (9/16).

•Set career-highs with 13 carries and 39 rushing yards vs. West Virginia (9/3).

•Had a career-long rush of 11 yards vs. WVU.

Caught a pass for 27 yards at Syracuse (10/15/16).

•Had a 13-yard TD catch vs. Miami (10/20/16).

•Recorded 11 rushes for 32 yards and a TD at Notre Dame (11/19/16).

CAREER STATS

| YEAR | GP/GS | ATT | YDS | YPC | LNG | TD | REC | YDS | YPC | TD |
|--------|-------|-----|-----|-----|-----|----|-----|-----|------|----|
| 2015 | 13/0 | 0 | 0 | 0 | 0 | 0 | 0 | 0 | 0 | 0 |
| 2016 | 14/6 | 16 | 60 | 3.8 | 7 | 1 | 2 | 40 | 20.0 | 1 |
| 2017 | 5/2 | 38 | 140 | 3.7 | 12 | 2 | 4 | 79 | 19.8 | 2 |
| TOTALS | 32/8 | 54 | 200 | 3.7 | 12 | 3 | 6 | 119 | 19.8 | 3 |

CAREER HIGHS

| 13, 2x; last vs. Old Dominion, 9/23/17 |
|--|
| 62 vs. Old Dominion, 9/23/17 |
| 1, 3x; last vs. Old Dominion, 9/23/17 |
| 3 vs. Old Dominion, 9/23/17 |
| 73 vs. Old Dominion, 9/23/17 |
| 12 vs. Old Dominion, 9/23/17 |
| |

#34 TRAVON McMILLIAN

RB | 6-0 | 210 | r-Jr. | Woodbridge, Va. | C.D. Hylton

•Had 15 carries for 52 yards at Miami (11/4).
•Caught a four-yard TD pass vs. North Carolina (10/21). One of only 13 players in school history to rush for

more than 2,000 yards in a career.

*Carried the ball 17 times for 88 yards and registered a 23-yard rushing TD at Boston College (10/7).

•Has recorded five career 100-yard rushing games. Averaged 5.9 yards per carry vs. Old Dominion (9/23)

•Had 11 carries for 72 yards and posted a career-long 70 yard TD reception at East Carolina (9/16).

Registered his 20th career TD on a four-yard catch vs. Delaware (9/9). Rushed for 34 yards on nine carries vs. West Virginia

(9/3)

•2015 Third Team All-ACC (ACSMA) 2015 Honorable Mention All-ACC (Coaches)

CARFER STATS

| OHILL | LIV 217 | 710 | | | | | | | | |
|--------|---------|-----|------|-----|-----|----|-----|-----|------|----|
| YEAR | GP/GS | ATT | YDS | YPC | LNG | TD | REC | YDS | YPC | TD |
| 2015 | 13/7 | 200 | 1043 | 5.2 | 63 | 7 | 12 | 64 | 5.3 | 1 |
| 2016 | 14/7 | 145 | 671 | 4.6 | 69 | 7 | 11 | 114 | 10.4 | 3 |
| 2017 | 9/7 | 91 | 405 | 4.5 | 23 | 2 | 9 | 126 | 14.0 | 3 |
| TOTALS | 36/21 | 436 | 2119 | 4.9 | 69 | 16 | 32 | 304 | 9.5 | 7 |

CADEED HIGHS

| CAILLIN IIIGIIS | |
|-----------------|--------------------------------|
| Rushes | 33 at Boston College, 10/31/15 |
| Rushing Yards | 142 vs. Duke, 10/24/15 |
| Rushing TDs | 1, 16x |
| Receptions | 3, at Miami, 10/17/15 |
| Receiving Yards | 70 at East Carolina, 9/16/17 |
| Long Rush | 69 vs. Tennessee, 9/10/16 |

#33 DESHAWN MCCLEASE

RB | 5-9 | 220 | R-So. | Chesapeake, Va. | Oscar Smith •Had 15 carries for a career-high 75 yards to the lead the Hokies vs. Duke (10/28).

DNP vs. North Carolina (10/21) due to illness. Rushed for 35 yards on nine carries vs. Old Dominion

Ran the ball 11 times for 55 yards at East Carolina (9/16).

•Had eight carries and 51 rushing yards to go along with a 12-yard TD run vs. West Virginia (9/3).

Played in one game in 2016 after suffering a season-ending shoulder injury.

Recorded eight rushes for 27 yards vs. Liberty (9/3/16). Redshirted as a true freshman.

CAREER STATS

| YEAR | GP/GS | ATT | YDS | YPC | LNG | TD | REC | YDS | YPC | TD |
|--------|-------|-----|-----|-----|-----|----|-----|-----|-----|----|
| 2016 | 1/0 | 8 | 27 | 3.4 | 7 | 0 | 0 | 0 | 0 | 0 |
| 2017 | 8/0 | 62 | 263 | 4.2 | 23 | 3 | 8 | 57 | 7.1 | 0 |
| TOTALS | 9/0 | 70 | 290 | 4.1 | 23 | 3 | 8 | 57 | 7.1 | _0 |

CARFER HIGHS

| 15 vs. Duke, 10/28/17 |
|--------------------------------|
| 75 vs. Duke, 10/28/17 |
| 1, 3x; last vs. Duke, 10/28/17 |
| 2 vs. Old Dominion, 9/23/17 |
| 23 vs. Old Dominion, 9/23/17 |
| 23 vs. Duke, 10/28/17 |
| |

WIDE RECEIVERS

#5 CAM PHILLIPS

WR | 6-0 | 202 | Sr. | Laurel, Md. | DeMatha

*Collected 101 receiving yards on seven catches at Miami (11/4).

•Has six career 100-yard receiving games. VT is 5-1 in those game

Registered five catches for 49 yards with an eight-yard TD reception vs. North Carolina (10/21).

Passed Isaiah Ford to become Tech's all-time leader in receptions (212) vs. UNC.

Collected 74 receiving yards on seven catches vs. Clemson (9/30).

Caught seven passes for 106 yards, his fifth career 100yard receiving game, vs. Old Dominion (9/23).

Holds the program record with 36 consecutive games with a reception.

Recorded 14 catches for 189 yards with three TD catches, his first career multi-TD game, at East Carolina (9/16).

•His 14 catches vs. East Carolina set a new VT singlegame record.

Had six catches for 90 yards and a 28-yard TD reception vs. Delaware (9/9).

-ACC Receiver of the Week (9/18).

•ACC Receiver of the Week (9/5).

 Caught seven passes for 138 yards and had a 32-yard TD catch vs. West Virginia (9/3).

-2017 Preseason All-ACC Football Team

•2017 Bilitnekoff Award Watch List

2016 Belk Bowl MVP

•2016 ACC All-Bowl Team (ESPN)

 2016 Second Team All-ACC (Pro Football Focus) •Made three tackles, blocked a kick and returned five punts with a long of 15 yards on special teams.

CAREER STATS

| YEAR | GP/GS | REC | YDS | YPC | LNG | TD |
|-------|---------|-----|------|------|-----|----|
| 2014 | 13/9 | 40 | 498 | 12.5 | 36 | 3 |
| 2015 | 13/10 | 49 | 582 | 11.9 | 60 | 2 |
| 2016 | 14/13 | 76 | 983 | 12.9 | 55 | 5 |
| 2017 | 9/9 | 58 | 793 | 13.7 | 45 | 6 |
| TOTAL | S 49/41 | 223 | 2856 | 12.8 | 60 | 16 |

CAREER HIGHS

| Receptions | 14 at East Carolina, 9/16/17 |
|-----------------|-------------------------------|
| Receiving Yards | 189 at East Carolina, 9/16/17 |
| Receiving TDs | 3 at East Carolina, 9/16/17 |
| Long Catch | 60 at East Carolina,, 9/26/15 |

VIRGINIA TECH RECORD BOOK

Career Receiving Yards

| Years | Yards |
|---------|--|
| 2014- | 2,967 |
| 2008-11 | 2,884 |
| 2014 | 2,856 |
| 2008-11 | 2,658 |
| 1972-74 | 2,272 |
| | 2014- 2008-11 2014 2008-11 |

Career Receptions

| Players | Years | Rec. |
|----------------------------------|---------|------|
| 1. Cam Phillips | 2014- | 223 |
| 2. Isaiah Ford | 2014- | 210 |
| Jarrett Boykin | 2008-11 | 184 |
| 4. Danny Coale | 2008-11 | 165 |
| Bucky Hodges | 2014- | 133 |

Career TD Catches

| Pla | ayers | Years | Rec. |
|-----|---------------|---------|------|
| 7. | Josh Morgan | 2004-07 | 16 |
| | Cam Phillips | 2014- | 16 |
| | Sidney Snell | 1978-80 | 15 |
| 9. | Marcus Davis | 2009-12 | 13 |
| 10 | . Eddie Royal | 2004-07 | 12 |

#86 C.J. CARROLL

WR | 5-8 | 173 | R-Jr. | Olney, Md. | Our Lady of Good Counsel DNP at Boston College (10/7), vs. North Carolina

(10/21) and vs. Duke (10/28) due to an injury. Caught three passes for 45 yards vs. Clemson (9/30). Posted his first career TD on a five-yard catch vs. Old

Dominion (9/23). Had 56 yards receiving on three receptions vs. Delaware

Caught two passes for 13 yards vs. West Virginia (9/3) *Appeared in 13 games, making one start as a redshirt sophomore in 2016.

Was awarded a scholarship at the conclusion of the 2016 season.

CAREER STATS

| YEAR | GP/GS | REC | YDS | YPC | LNG | TD |
|--------|-------|-----|-----|------|-----|----|
| 2015 | 2/0 | 0 | 0 | 0 | 0 | 0 |
| 2016 | 13/1 | 18 | 258 | 14.3 | 62 | 0 |
| 2017 | 5/1 | 10 | 124 | 12.4 | 35 | 1 |
| TOTALS | 20/2 | 28 | 382 | 13.6 | 62 | 1 |

CAREER HIGHS

| Receptions | 5 vs. Georgia Tech, 11/12/16 |
|-----------------|------------------------------|
| Receiving Yards | 80 at Notre Dame, 11/19/16 |
| Receiving TDs | 1 vs. Old Dominion, 9/23/17 |
| Long Catch | 62 at Notre Dame, 11/19/16 |

#15 SEAN SAVOY

WR | 5-9 | 188 | Fr. | Washington, D.C. | Woodrow Wilson *Had a 26-yard TD catch and collected 58 total yards vs. Duke (10/28).

*Caught nine passes for 139 yards, both career highs, and hauled in a 53-yard TD pass at Boston College (10/7). *His 139 receiving yards were the most by a VT true freshman since at least 1987.

•His 139 receiving yards vs. the Eagles marked his first career 100-yard receiving game.

ACC Rookie of the Week (10/9).

Caught a 30-yard TD pass and had a six-yard TD run, his first multi-TD game, vs. Clemson (9/30).

*Had one carry for 11 yards and caught two passes for 28 yards vs. Old Dominion (9/23).

Racked up 30 yards receiving on four catches and registered his first career TD catch at East Carolina

Finished second on the team with 63 receiving yards on four catches vs. Delaware (9/9).

*Had four catches for 42 yards vs. West Virginia (9/3). Registered 949 receiving yards, 320 rushing yards and 22 total touchdowns as a senior.

Offensive MVP of the 2016 DCIAA championship game.

•Two-time All-Met selection.

CAREER STATS

| YEAR | GP/GS | REC | YDS | YPC | LNG | TD |
|------|-------|-----|-----|------|-----|----|
| 2017 | 9/8 | 34 | 427 | 12.6 | 53 | 4 |

CAREER HIGHS

| Receptions | 9 at Boston College, 10/7/17 |
|-----------------|--------------------------------|
| Receiving Yards | 139 at Boston College, 10/7/17 |
| Receiving TDs | 1, 4x; last vs. Duke, 10/28/17 |

#12 HENRI MURPHY

WR | 5-10 | 190 | Jr. | Pine Bluff, Ark. | Dollarway

 Caught three passes for 40 yards at Boston College (10/7). Registered three catches for 43 yards vs. Clemson (9/30).

 Caught one pass for 17 yards and had a 30-ayrd kick return vs. Old Dominion (9/23).

Caught two passes for 29 yards at East Carolina (9/16).

Played in 13 games as a sophomore.

 Carried the ball one time for three yards. Caught three passes for 29 yards.

Returned 12 kicks for 321 yards with a long return of 47.

•Transferred to Virginia Tech from East Central Community College in Decatur, Mississippi.

•Two-time state champion and Gatorade male track and field athlete of the year in Arkansas at Dollarway HS.

RECEIVING

| YEAR | GP/GS | REC | YDS | YPC | LNG | TD |
|--------|--------|-----|-----|------|-----|----|
| 2016 | 13/0 | 3 | 29 | 9.7 | 12 | 0 |
| 2017 | 5/2 | 9 | 129 | 14.3 | 26 | 0 |
| TOTALS | 5 18/2 | 12 | 158 | 13.2 | 26 | |

KICK RETURNS

| YEAR | RET | YDS | YPR | TD | LNG |
|--------|-----|-----|------|----|-----|
| 2016 | 12 | 321 | 26.8 | 0 | 47 |
| 2017 | 5 | 113 | 22.6 | 0 | 30 |
| TOTALS | 17 | 434 | 25.5 | 0 | 47 |

CAREER HIGHS

| Receptions | 3, 2x; last at Boston College, 10/7/17 |
|--------------------------|--|
| Receiving Yards | 43 vs. Clemson 9/30/17 |
| Receiving TDs | |
| Kick Returns | 5 vs. Clemson, 12/13/16 |
| Kick Return Yards | 108 vs. Clemson, 12/13/16 |
| Long Return | 47 vs. Arkansas, 12/29/16 |

#19 HEZEKIAH GRIMSLEY

WR | 6-0 | 172 | Fr. | Williamsburg, Va. | Lafayette Notched his first career catch at East Carolina (9/16). Earned all-state honors on offense, defense and special teams as a senior.

•2016 Virginia Gazette Football Player of the Year.

•2016 USA Today all-state second-team.

•Totaled 949 receiving yards and 12 touchdowns.

•Returned six kickoffs for touchdowns.

CAREER STATS

| YEAR | GP/GS | REC | YDS | YPC | LNG | TD |
|------|-------|-----|-----|------|-----|----|
| 2017 | 8/0 | 2 | 20 | 10.0 | 13 | 0 |

CAREER HIGHS

| Receptions | 1, 2x last vs. Old Dominion, 9/23/17 |
|-----------------|--------------------------------------|
| Receiving Yards | 13 vs. Old Dominion, 9/23/17 |
| Receiving TDs | |

#88 KALIL PIMPLETON

WR | 5-8 | 170 | Fr. | Muskegon, Mich. | Muskegon •2016 Muskegon Chronicle's Football Player of the Year. One of five finalists for the MLive.com Michigan High School Football Player of the Year award.

Produced more than 2,800 total yards and 43 touchdowns for the Big Reds in his career.

CAREER STATS

| YEAR | GP/GS | REC | YDS | YPC | LNG | TD |
|------|-------|-----|-----|-----|-----|----|
| 2017 | 4/0 | 0 | 0 | 0 | 0 | 0 |

CAREER HIGHS

| OAKEEK IIIGIIG | |
|-----------------|--|
| Receptions | |
| Receiving Yards | |
| Receiving TDs | |
| | |

#83 ERIC KUMAH

WR | 6-2 | 220 | So. | Woodbridge, Va. | Forest Park Caught two passes for 28 yards and hauled in his first career TD catch vs. North Carolina (10/21).

 Set career highs with four catches and 53 receiving yards at Boston College (10/7).

Registered three catches for 17 yards vs. Clemson (9/30).

•Tallied his first career reception vs. Old Dominion (9/23).

•Appeared in 13 games as a true freshman.

•Rated as a four-star recruit by ESPN Football Recruiting and ranked the No. 67 wide receiver in the country and the No. 8 player in the state as a high school senior.

RECEIVING

| YEAR | GP/GS | REC | YDS | YPC | LNG | TD |
|--------|-------|-----|-----|------|-----|----|
| 2016 | 13/0 | 0 | 0 | 0 | 0 | 0 |
| 2017 | 9/5 | 13 | 136 | 10.5 | 23 | 1 |
| TOTALS | 22/5 | 13 | 136 | 10.5 | 23 | 1 |

CAREER HIGHS

| Receptions | 4 at Boston College, 10/7/17 |
|-----------------|--------------------------------|
| Receiving Yards | 53 at Boston College, 10/7/17 |
| Receiving TDs | 1 vs. North Carolina, 10/21/17 |

#89 JAMES CLARK

WR | 5-10 | 185 | r-Sr. | New Smyrna Beach, Fla. | New Smyrna Beach *Tallied two catches for 22 yards vs. North Carolina

Caught a career-long 34 yard pass at East Carolina

Registered his first catch as a Hokie vs. Delaware (9/9).





- •Returned three kicks for 93 yards including a 44-yard return vs. West Virginia (9/3).
- Graduate transfer from Ohio State.
- •Played in three games as a redshirt freshman for the CFP National Champions.
- •Played in all 13 games as a redshirt junior.
- "Also ran on the track team where he was a part of the second-fastest 4x100-meter relay team in school history.

RECEIVING

| YEAR | GP/GS | REC | YDS | YPC | LNG | TD |
|--------|-------|-----|-----|------|-----|----|
| 2014 | 3/0 | 0 | 0 | 0 | 0 | 0 |
| 2015 | 12/0 | 0 | 0 | 0 | 0 | 0 |
| 2016 | 13/0 | 6 | 47 | 7.8 | 12 | 0 |
| 2017 | 6/1 | 6 | 80 | 13.3 | 34 | 0 |
| TOTALS | 34/1 | 12 | 127 | 10.6 | 34 | 0 |

CAREER HIGHS

| Receptions | 2 vs. North Carolina, 10/21/17 |
|-----------------|--------------------------------|
| Receiving Yards | 34 at East Carolina, 9/16/17 |
| Receiving TDs | |

TIGHT ENDS

#29 DALTON KEENE

TE | 6-4 | 240 | Fr. | Littleton, Colo. | Chatfield

- •Had a catch for 40 yards vs. Duke (10/28).
- "Set career highs with four catches and 66 receiving yards at Boston College (10/7).
- •Tallied two catches vs. Clemson (9/30).
- Posted a 10-yard catch vs. Old Dominion (9/23).
- •Caught his first career pass for 14 yards at ECU (9/16).
- •Enrolled in January, went through spring drills and played in the spring game.
- •Father, Wesley, was a college roommate with VT defensive line coach and Keene's co-primary recruiter, Charley Wiles.

CAREER STATS

| YEAR | GP/GS | REC | YDS | YPC | LNG | TD |
|------|-------|-----|-----|------|-----|----|
| 2017 | 9/9 | 10 | 167 | 16.7 | 40 | 0 |

CAREER HIGHS

| Receptions | 4 at Boston College, 10/7/17 |
|-----------------|-------------------------------|
| Receiving Yards | 66 at Boston College, 10/7/17 |
| Receiving TDs | |

#85 CHRIS CUNNINGHAM

TE | 6-2 | 241 | R-So. | Jacksonville, Fla. | Atlantic Coast *Had four catches for 48 yards vs. Duke (10/28).

*Posted a 26-yard reception vs. Old Dominion (9/23).

*Caught a 39-yard pass, Tech's longest of the game, vs.

West Virginia (9/3).

CAREER STATS

| YEAR | GP/GS | REC | YDS | YPC | LNG | TD |
|--------|--------|-----|-----|------|-----|----|
| 2016 | 12/2 | 6 | 48 | 8.0 | 13 | 4 |
| 2017 | 9/1 | 7 | 130 | 18.6 | 39 | 0 |
| TOTALS | 3 21/3 | 13 | 178 | 13.7 | 39 | 4 |

CAREER HIGHS

| 3, vs. Duke, 10/28/17 |
|------------------------------|
| 48 vs. Duke, 10/28/17 |
| 1, 4x |
| 39 vs. West Virginia, 9/3/17 |
| |

OFFENSIVE LINE

#64 ERIC GALLO

C | 6-2 | 300 | Sr. | Richboro, Pa. | Council Rock South *Started at center at Miami (11/4), his 20th consecutive start

- •2017 Skelton Award winner, the Tech athletic department's highest academic honor.
- A finance major that has completed two internships with the Wadsworth group at Morgan Stanley.

CAREER STATS

| YEAR | GP/GS |
|--------|-------|
| 2014 | 3/0 |
| 2015 | 13/13 |
| 2016 | 13/12 |
| 2017 | 9/9 |
| TOTALS | 3834 |
| | |

#57 WYATT TELLER

LG | 6-5 | 315 | R-Sr. | Bealeton, Va. | Liberty *Started at left guard at Miami (11/4), his 21st consecutive start.

2017 Preseason All-ACC Football Team
 2016 Honorable Mention All-ACC (Coaches, ACSMA)
 2016 First Team All-ACC (Pro Football Focus)

Ranks second on the offense behind WR Cam Phillips with 38 career starts.

CAREER STATS

| YEAR | GP/GS |
|--------|-------|
| 2014 | 13/6 |
| 2015 | 13/12 |
| 2016 | 14/12 |
| 2017 | 9/9 |
| TOTALS | 49/39 |

#69 YOSUAH NIJMAN

LT | 6-7 | 320 | Jr. | Maplewood, N.J. | Columbia •DNP at Miami (11/4) due to injury, snapping a 22-game start streak at left tackle.

- *Appeared in all 14 games at left tackle last season, making 14 starts.
- *Studied abroad over the summer in Rwanda as part of the class UAP 3984: Sport, Policy and Society.

CAREER STATS

| YEAR | GP/GS |
|--------|-------|
| 2015 | 12/0 |
| 2016 | 14/14 |
| 2017 | 8/8 |
| TOTALS | 34/22 |

#74 BRAXTON PFAFF

OL | 6-5 | 308 | R-Jr. | Lynchburg, Va. | Liberty Christian Academy

*Has started in all nine games this season

Played in a career-high nine games last season.

CAREER STATS

| YEAR | GP/GS |
|--------|-------|
| 2014 | 1/0 |
| 2015 | 2/0 |
| 2016 | 9/0 |
| 2017 | 9/9 |
| TOTALS | 21/9 |

#61 KYLE CHUNG

OL | 6-3 | 302 | Sr. | Ponte Vedra Beach, Fla. | Ponte Vedra

•Has started in all nine games this season

- •Played in six games in 2016, making two starts.
- Started against Tennessee and Boston College.
 Has battled injuries most of his career.
- •Father, Eugene, was an All-American offensive lineman at Virginia Tech and a first round NFL draft pick who now coaches with the Philadelphia Eagles.

CAREER STATS

| YEAR | GP/GS |
|--------|-------|
| 2014 | 1/0 |
| 2015 | 4/ |
| 2016 | 6/5 |
| 2017 | 9/9 |
| TOTALS | 20/1 |

#71 PARKER OSTERLOH

LT | 6-8 | 325 | R-Sr. | Williamsburg, Va. | Warhill

- •Made his first career start at LT at Miami (11/4).
- •Has battled injuries his whole career.
- Redshirted as a true freshman.

CAREER STATS

| YEAR | GP/GS |
|--------|-------|
| 2014 | 5/0 |
| 2015 | 12/0 |
| 2016 | 9/0 |
| 2017 | 3/1 |
| TOTALS | 29/1 |

#52 AUSTIN CANNON

LG | 6-2 | 314 | R-Fr. | Mechanicsville, Va. | Atlee

Prepped at Fork Union Military Academy.

- •First-team All-Metro and all-conference as a senior.
- •Won three state titles in track and field in the discus and indoor and outdoor shotput.

CAREER STATS

| CARLLR | JIAIJ |
|--------|-------|
| YEAR | GP/GS |
| 2017 | 3/0 |

#75 ZACHARIAH HOYT

C | 6-4 | 298 | R-Fr. | Salem, Va. | Salem

•Redshirted last season.

•Enrolled in the spring on 2016 and participated in spring practice.

Ranked as the No. 22 center nationally by 247Sports.
Ranked as the No. 49 prospect overall in Virginia by 247Sports.

CARFER STATE

| OAILLIN | JIAIJ |
|---------|-------|
| YEAR | GP/GS |
| 2017 | 3/0 |

#79 TYRELL SMITH

OL | 6-3 | 301 | R-So. | North Brunswick, N.J. | Don Bosco Prep *Appeared in all 14 games as a redshirt freshman.

•Was second string right tackle for most of the season.

CAREER STATS

| YEAR | GP/GS |
|--------|-------|
| 2016 | 14/0 |
| 2017 | 9/0 |
| TOTALS | 23/0 |
| | |

DEFENSIVE LINE

#99 VINNY MIHOTA

DE | 6-5 | 270 | R-Jr. | Fredericksburg, Va. | Massaponax

- Posted three tackles and 0.5 TFL at Miami (11/4). Had 0.5 sacks, two tackles and a QB hurry vs. Duke (10/28).
- •Was in on a half sack vs. North Carolina (10/21).
- •Had four tackles at Boston College (10/7).
- •Posted four tackles, 2.0 TFL and 0.5 sacks vs. Delaware (9/9)
- •The lone returning starter on the defensive line for the Hokies.
- •Sat out the spring after undergoing shoulder surgery at the conclusion of the 2016 season.
- Tallied six tackles and blocked a kick at Syracuse (10/15/16).
 Had 2.0 sacks, 2.5 TFL and five tackles against vs.

Championship game vs. Clemson (12/3/16).

- Miami (10/20/16). •Collected four tackles and 0.5 TFL at Pitt (10/27/16).
- Recorded 10 tackles vs. Georgia Tech (11/12/16).
 Tallied two tackles and broke up two passes in the ACC

CARFER STATS

| O/1.1 | | | | | | | | |
|--------|-------|----|----|-----|---------|---------|----|-----|
| YEAR | GP/GS | UA | Α | TTL | TFL-YDS | SCK-YDS | PD | QBH |
| 2015 | 12/1 | 4 | 8 | 12 | 2.5-9 | 1.0-5 | 0 | 0 |
| 2016 | 13/13 | 20 | 23 | 43 | 7.0-23 | 2.0-16 | 3 | 3 |
| 2017 | 9/9 | 7 | 13 | 20 | 3.5-16 | 1.5-10 | 0 | 1 |
| TOTALS | 34/23 | 31 | 44 | 75 | 13 0-48 | 4 5-31 | 3 | |

CAREER HIGHS

| Tackles | 10 vs. Georgia Tech, 11/12/16 |
|------------------|--------------------------------|
| Sacks | 2.0 vs. Miami, 10/20/16 |
| Tackles for Loss | 2.5 vs. Miami, 10/20/16 |
| Forced Fumble | 1 vs. North Carolina, 11/21/16 |
| | |

#8 RICKY WALKER

DT | 6-2 | 300 | R-Jr. | Hampton, Va. | Bethel •Racked up two tackles and 1.0 sack at Miami (11/4). •Posted 1.0 TFL, four tackles and a pass breakup vs. Duke (10/28).

"ACC Defensive Lineman of the Week (10/23)
"Had a 12-yard fumble return TD and set a careerhigh with 1.5 sacks vs. North Carolina (10/21).

- •Tallied six tackles, 2.5 TFL and a QB hurry at Boston College (10/7).
- •Tied for second on the team with five tackles vs. Old Dominion (9/23)
- •Had 0.5 TFL and hurried the QB three times at East •Had 0.5 TFL and hurried the QB three times at East Carolina (9/16).
- Registered four tackles and 0.5 TFL vs. Delaware (9/3). •Had two tackles, 0.5 TFL and a QB hurry vs. West Virginia (9/3).
- •Older brother, Rijo, was a four-year letterwinner at UVA and now serves as Team Operations Coordinator on the College Football Playoff committee.

CAREER STATS

| YEAR | GP/GS | UA | Α | TTL | TFL-YDS | SCK-YDS | PD | QBH |
|--------|-------|----|----|-----|---------|---------|----|-----|
| 2014 | 11/0 | 1 | 8 | 9 | 1.0-5 | 0.0-0 | 0 | 0 |
| 2016 | 14/4 | 10 | 18 | 28 | 6.5-25 | 1.5-14 | 4 | 4 |
| 2017 | 9/9 | 13 | 19 | 32 | 8.0-29 | 2.5-10 | 1 | 6 |
| TOTALS | 34/13 | 24 | 45 | 69 | 15.5-59 | 4.0-24 | 5 | 10 |

CAREER HIGHS

| Tackles | 6 at Boston College, 10/7/17 |
|------------------|--|
| Sacks | 1.5 vs. North Carolina, 10/21/17 |
| Tackles for Loss | 2.5, 2x; last at Boston College, 10/7/17 |
| Forced Fumble | |

#4 TIM SETTLE

DT | 6-3 | 335 | R-So. | Manassas, Va. | Stonewall Jackson Tallied four tackles and 1.0 TFL at Miami (11/4).

•Had five tackles, 1.0 sack and 3.5 TFL, a career high, vs. North Carolina (10/21).

Posted five tackles and 2.0 TFL at Boston College (10/7).

Racked up six tackles, 1.5 TFL and 1.0 sack vs. Clemson (9/30)

Had three tackles and 0.5 TFL vs. Old Dominion (9/23).

*Tallied 1.0 TFL and a pass breakup vs. Delaware (9/9). Posted two tackles, a QB hurry and his first career sack vs. West Virginia (9/3).

2017 Piesman Trophy Watch List

CAREER STATS

| YEAR | GP/GS | UA | Α | TTL | TFL-YDS | SCK-YDS | PD | QBH |
|--------|-------|----|----|-----|---------|---------|----|-----|
| 2016 | 14/0 | 7 | 10 | 17 | 7.0-16 | 0.0-0 | 0 | 2 |
| 2017 | 9/9 | 15 | 13 | 28 | 10.5-34 | 3.0-15 | 1 | 2 |
| TOTALS | 23/9 | 22 | 23 | 45 | 17.5-50 | 3.0-15 | 1 | 4 |

CAREER HIGHS

| Tackles | 6 vs. Clemson, 9/30/17 |
|------------------|----------------------------------|
| Sacks | 1 2x; vs. Clemson, 9/30/17 |
| Tackles for Loss | 3.5 vs. North Carolina, 10/21/17 |
| Forced Fumble | |

#94 TREVON HILL

DE | 6-3 | 245 | R-So. | Virginia Beach, Va. | Salem •Two fumbles recovered - tied for first in the ACC and ranks ninth in the FBS.

 Had five tackles, 0.5 sacks and recovered a fumble vs. Duke (10/28).

Racked up six tackles, a sack and a forced fumble vs. North Carolina (10/21).

*Collected six tackles, 1.5 TFL and one sack vs. Clemson (9/30)

*Had three tackles, a sack and matched his career-high with 2.0 TFL at East Carolina (9/16).

Racked up three tackles, 1.5 TFL and recovered a fumble vs. Delaware (9/9).

•Tallied four tackles, two QB hurries and had his first career interception vs. West Virginia (9/3).

Started at DE and registered four tackles in the Belk Bowl vs. Arkansas (12/29/16).

CAREER STATS

| YEAR | GP/GS | UA | Α | TTL | TFL-YDS | SCK-YDS | PD | QBH |
|--------|-------|----|----|-----|---------|---------|----|-----|
| 2016 | 14/2 | 17 | 20 | 37 | 6.0-20 | 2.5-11 | 0 | 4 |
| 2017 | 9/9 | 16 | 19 | 35 | 6.5-43 | 3.5-31 | 1 | 6 |
| TOTALS | 23/11 | 33 | 39 | 72 | 12.5-64 | 6.0-42 | 1 | 10 |

CAREER HIGHS

| Tackles | 6, 3x; vs. North Carolina, 10/21/17 |
|------------------|---|
| Sacks | 1.5 vs. Miami, 10/20/16 |
| Tackles for Loss | 2.0, 2x last at East Carolina, 9/16/17 |
| Forced Fumble | |

#11 HOUSHUN GAINES

DE | 6-3 | 245 | R-So. | Rocky Mount, N.C. | Nash Central *Had 1.0 TFL, three tackles and one QB hurry vs. Duke (10/28)

Posted two tackles and a sack vs. UNC (10/21).

•Tallied his first career pass breakup vs. ODU (9/23).

 Had two tackles vs. West Virginia (9/3). •Played in 12 games as a redshirt freshman.

Registered tackles against East Carolina, North Carolina, Miami, Virginia and Clemson in the ACC Championship

CAREER STATS

| YEAR | GP/GS | UA | Α | TTL | TFL-YDS | SCK-YDS | PD | QBH |
|--------|-------|----|---|-----|---------|---------|----|-----|
| 2016 | 12/0 | 0 | 5 | 5 | 0.5-1 | 0.5-1 | 0 | 0 |
| 2017 | 8/0 | 6 | 4 | 10 | 2.0-10 | 1.0-9 | 1 | 2 |
| TOTALS | 20/0 | 6 | 9 | 15 | 2.5-11 | 1.5-10 | 1 | 2 |

CAREER HIGHS

| Tackles | 3 vs. Duke, 10/28/17 |
|------------------|----------------------------------|
| Sacks | 1.0 vs. North Carolina, 10/21/17 |
| Tackles for Loss | 1.0, 2x; last vs. Duke, 10/28/17 |
| Forced Fumble | |

#47 DARIUS FULLWOOD

DT | 6-3 | 282 | R-So. | College Park, Md. | Our Lady of Good Counsel Played in three games as a redshirt freshman.

CAREER STATS

| YEAR | GP/GS | UA | Α | TTL | TFL-YDS | SCK-YDS | PD | QBH |
|--------|-------|----|---|-----|---------|---------|----|-----|
| 2016 | 3/0 | 0 | 0 | 0 | 0.0-0 | 0.0-0 | 0 | 0 |
| 2017 | 8/0 | 0 | 0 | 0 | 0.0-0 | 0.0-0 | 0 | 0 |
| TOTALS | 11/0 | 0 | 0 | 0 | 0.0-0 | 0.0-0 | 0 | 0 |

#96 JIMMIE TAYLOR

DT | 6-3 | 256 | R-Fr. | Jacksonville, N.C. | Southwest-Onslow *Had his first tackle of the season vs. Delaware (9/9). Played in two games in 2016.

•Made a tackle in his collegiate debut vs. Liberty (9/3/16). •Made one tackle vs. Tennessee (9/10/16).

CAREER STATS

| YEAR | GP/GS | UA | Α | TTL | TFL-YDS | SCK-YDS | PD | QBH |
|--------|-------|----|---|-----|---------|---------|----|-----|
| 2016 | 2/0 | 0 | 2 | 2 | 0.5-1 | 0.0-0 | 0 | 0 |
| 2017 | 5/0 | 1 | 1 | 2 | 0.5-1 | 0.0-0 | 0 | 0 |
| TOTALS | 7/0 | 1 | 3 | 4 | 1.0-2 | 0.0-0 | 0 | 0 |

CARFER HIGHS

| Tackles | 1, 4x; last at East Carolina, 9/16/17 |
|------------------|---|
| Sacks | |
| Tackles for Loss | 0.5, 2x; last at East Carolina, 9/16/17 |
| Forced Fumble | |

#55 JARROD HEWITT

DT | 6-1 | 285 | R-Fr. | Venice, Fla. | Venice

•Had 0.5 TFL vs. Duke (10/28).

Posted two tackles vs. North Carolina (10/21). Tallied three tackles and 0.5 TFL vs. Old Dominion (9/23).

•Had three tackles, 1.0 TFL and recovered a fumble at East Carolina (9/16).

Registered his first-career tackle vs. Delaware (9/9).

CAREER STATS

| YEAR | GP/GS | UA | Α | TTL | TFL-YDS | SCK-YDS | PD | QBH |
|------|-------|----|---|-----|---------|---------|----|-----|
| 2017 | 8/0 | 4 | 7 | 11 | 2.0-4 | 0.0-0 | 0 | 1 |
| | | | | | | | | |

CAREER HIGHS

| Tackles | 3, 2x last vs Old Dominion, 9/23/17 |
|------------------|-------------------------------------|
| Sacks | |
| Tackles for Loss | 1.0 at East Carolina, 9/16/17 |
| Forced Fumble | |

#40 EMMANUEL BELMAR

DE | 6-2 | 240 | R-Fr. | Suwanee, Ga. | Collins Hill *Had his first career TFL vs. North Carolina (10/21). •Was in on tackles vs. Clemson (9/30) and Boston College (10/7).

CAREER STATS

| YEAR | GP/GS | UA | Α | TTL | TFL-YDS | SCK-YDS | PD | QBH |
|------|-------|----|---|-----|---------|---------|----|-----|
| 2017 | 7/0 | 2 | 2 | 4 | 1.0-1 | 0.0-0 | 0 | 1 |
| | | | | | | | | |

CAREER HIGHS

| Tackles | 1, 4x; last at Miami, 11/4/17 |
|------------------|----------------------------------|
| Sacks | |
| Tackles for Loss | 1.0 vs. North Carolina, 10/21/17 |
| Forced Fumble | · |

LINEBACKERS

#54 ANDREW MOTUAPUAKA

LB | 6-0 | 236 | R-Sr. | Virginia Beach, Va. | Salem •Tallied four tackles and 1.0 TFL at Miami (11/4)

Posted 1.0 TFL and six tackles vs. Duke (10/28). Led the team with nine tackles, had 1.5 TFL and an

interception vs. North Carolina (10/21). •Ranks second on the team with 59 total tackles.

•Had six tackles, 0.5 TFL, a forced fumble and a pass breakup at Boston College (10/7).

*Collected nine tackles vs. Clemson (9/30).

Racked up three tackles, a sack and pass breakup vs. Old Dominion (9/23).

Posted six tackles, 1.5 TFL and 0.5 sacks at East Carolina (9/16).

·Has six career fumble recoveries.

Credited with eight tackles and 0.5 TFL vs. Delaware

•ACC Linebacker of the Week (9/5)

Led the team with 12 tackles and posted a sack vs. West Virginia (9/3).

•2016 Second Team All-ACC (Coaches) 2016 Third Team All-ACC (ACSMA)

CAREER STATS

| YEAR | GP/GS | UA | Α | TTL | TFL-YDS | SCK-YDS | PD | QBH |
|--------|-------|-----|-----|-----|---------|---------|----|-----|
| 2014 | 12/4 | 27 | 27 | 54 | 4.0-11 | 2.0-8 | 0 | 1 |
| 2015 | 11/11 | 41 | 32 | 73 | 11.5-49 | 4.0-39 | 4 | 4 |
| 2016 | 14/14 | 52 | 62 | 114 | 5.5-22 | 2.0-11 | 7 | 5 |
| 2017 | 9/9 | 29 | 34 | 63 | 8.0-16 | 2.5-8 | 4 | 5 |
| TOTALS | 46/38 | 149 | 155 | 304 | 29.0-98 | 10.5-66 | 15 | 15 |

CAREER HIGHS

| Tackles | 15 vs. Tennessee, 9/10/16 |
|------------------------|---|
| Tackles for Loss | 2.5, 2x; last at Georgia Tech, 11/12/15 |
| Sacks | 2.0 at Wake Forest, 11/22/14 |
| Interceptions | 1, 5x |
| Pass Breakups | 2, 2x; last vs. Miami, 10/20/16 |
| Forced Fumble | 2 vs. Pitt, 10/3/15 |
| Fumble Recovery | 1, 6x |
| | |

3+ Defense and Special Teams TDs (since 1987)

| Nan | ne | TDs |
|-----|-------------------|---------------------|
| 1. | DeAngelo Hall | 7 (5 PR/1 FR/1 INT) |
| 2. | Macho Harris | 5 (4 INT/1 KOR) |
| | Greg Stroman | 5 (1 INT/ 4 PR) |
| 3. | Andrew Motuapuaka | 4 (1 INT/3 FR) |
| | André Davis | 4 (4 PR) |
| | | |

#49 TREMAINE EDMUNDS

LB | 6-5 | 250 | Danville, Va. | Dan River

•Led the Hokies with nine tackles and tallied 1.0 sack, a forced fumble and a PBU at Miami (11/4).

Led the Hokies with 10 tackles and had a 1.0 TFL and a PBU vs. Duke (10/28).

•Leads the team with 77 tackles (38 solo).

•Had eight tackles and 1.0 TFL vs. UNC (10/21). Ranked second on the team with eight tackles at Boston College (10/7).

*Led the team with six tackles and tallied 0.5 TFL vs. Old Dominion (9/23).

•Had six tackles and forced a fumble for the secondconsecutive game at East Carolina (9/16).

*Set career-highs with 4.0 TFL and 1.5 sacks to go along with a forced fumble and 14 tackles vs Delaware (9/9).

Collected seven tackles vs. West Virginia (9/3).

2017 Butkus Award Semifinalist

2017 Preseason All-ACC Football Team

2017 Second Team Preseason All-American (SI)

•2017 Nagurski Trophy Watch List

•2016 Second Team All-ACC (Coaches, AP, ACSMA) ·Has two older brothers; Terrell is a redshirt junior safety for the Hokies while Trey played for Tech from 2013-15 and is currently with the New Orleans Saints.

VIRGINIA TECH HOKIES

CAREER STATS

| YEAR | GP/GS | UA | Α | TTL | TFL-YDS | SCK-YDS | PD | QBH |
|--------|-------|-----|----|-----|----------|---------|----|-----|
| 2015 | 13/2 | 6 | 5 | 11 | 2.5-7 | 0.0-0 | 0 | 0 |
| 2016 | 14/14 | 56 | 50 | 106 | 18.5-68 | 4.5-27 | 4 | 9 |
| 2017 | 9/9 | 38 | 39 | 77 | 7.5-34 | 2.5-23 | 2 | 2 |
| TOTALS | 36/25 | 100 | 94 | 194 | 28.5-109 | 7.0-50 | 6 | 11 |

CAREER HIGHS

| Tackles | 16 at Syracuse, 10/15/16 |
|------------------|------------------------------------|
| Tackles for Loss | 4.0 vs. Delaware, 9/9/17 |
| Sacks | 1.5 2x; last vs. Delaware, 9/9/17 |
| Interceptions | 1 vs. Arkansas, 12/29/16 |
| Pass Breakups | 1, 3x; last vs. Arkansas, 12/29/16 |
| Forced Fumble | 1, 4x; at Miami 11/4/17 |
| Fumble Recovery | 1 vs. Liberty, 9/3/16 |

#24 ANTHONY SHEGOG

LB | 6-2 | 230 | R-Sr. | Stafford, Va. | North Stafford *Tallied a pass breakup vs. Clemson (9/30)

•Had two tackles wearing Frank Beamer's No. 25 vs. West Virginia (9/3).

*2016 All-Bowl Team (AP)

Recorded six tackles, an interception and a forced fumble in the Belk Bowl vs. Arkansas (12/29/16).

CAREER STATS

| YEAR | GP/GS | UA | Α | TTL | TFL-YDS | SCK-YDS | PD | QBH |
|--------|-------|----|----|-----|---------|---------|----|-----|
| 2014 | 6/0 | 1 | 2 | 3 | 0.0-0 | 0.0-0 | 0 | 0 |
| 2015 | 13/5 | 16 | 13 | 29 | 0.5-1 | 0.0-0 | 2 | 1 |
| 2016 | 14/2 | 9 | 13 | 22 | 3.0-14 | 1.5-9 | 3 | 1 |
| 2017 | 9/0 | 5 | 3 | 8 | 0.0-0 | 0.0-0 | 1 | 2 |
| TOTALS | 42/7 | 31 | 31 | 62 | 3.5-15 | 1.5-9 | 7 | 4 |

CAREER HIGHS

| Tackles | 8 vs. North Carolina, 11/21/15 |
|------------------|--------------------------------|
| Tackles for Loss | 1.5 vs. East Carolina, 9/24/16 |
| Sacks | 1.0 vs. Arkansas, 12/29/16 |
| Interceptions | 1 vs. Arkansas, 12/29/16 |
| Pass Breakups | 1, 6x |
| Forced Fumble | 1 vs. Arkansas, 12/29/16 |
| Fumble Recovery | 1, 3x |

DEFENSIVE BACKS

#3 GREG STROMAN

CB | 6-0 | 181 | Bristow, Va. | Stonewall Jackson •Had an interception and returned a punt for 20 yards at Miami (11/4).

•ACC Specialist of the Week (10/23)

 Collected 116 punt return yards on four returns, including a 91-yard punt return TD, vs. UNC (10/21).

•His 91-yard return was the third longest in program history and the second longest in Lane Stadium history. Broke up two passes at Boston College (10/7).

•Tallied a pass breakup and returned four punts for 55 yards vs. Clemson (9/30).

*Had a tackle, two PBUs and returned four punts for 34 yards vs. Old Dominion (9/23).

Had a pass breakup and an interception wearing the No. 25 jersey at East Carolina (9/16).

Returned a punt 61 yards for a TD, his fourth-career non-offensive TD, vs. Delaware (9/9).

*Had two tackles and a pass breakup vs. West Virginia

-2017 Hornung Award Watch List •2017 Jim Thorpe Award Watch List •2016 Second Team All-ACC (Coaches) •2016 Third Team All-ACC (ACSMA)

CAREER STATS

| YEAR | GP/GS | UA | Α | TTL | TFL-YDS | SCK-YDS | INT | BU | PD |
|--------|-------|----|----|-----|---------|---------|-----|----|----|
| 2014 | 13/1 | 2 | 1 | 3 | 0.0-0 | 0.0-0 | 0 | 1 | 1 |
| 2015 | 13/6 | 16 | 8 | 24 | 0.5-1 | 0.0-0 | 2 | 5 | 7 |
| 2016 | 11/9 | 7 | 6 | 13 | 0.0-0 | 0.0-0 | 3 | 10 | 13 |
| 2017 | 9/9 | 3 | 5 | 8 | 0.0-0 | 0.0-0 | 2 | 8 | 10 |
| TOTALS | 46/25 | 28 | 20 | 48 | 0.5-1 | 0.0-0 | 7 | 24 | 31 |

KICK RETURNS

| YEAR | RET | YDS | YPR | TD | LNG |
|--------|-----|-----|------|----|-----|
| 2014 | 1 | 18 | 18.0 | 0 | 18 |
| 2015 | 0 | 0 | 0.0 | 0 | 0 |
| 2016 | 22 | 460 | 20.9 | 0 | 37 |
| 2017 | 0 | 0 | 0 | 0 | 0 |
| TOTALS | 23 | 478 | 20.8 | 0 | 37 |

PUNT RETURNS

| YEAR | RET | YDS | YPR | TD | LNG |
|--------|-----|------|------|----|-----|
| 2014 | 36 | 249 | 6.9 | 0 | 38 |
| 2015 | 31 | 241 | 7.8 | 1 | 67 |
| 2016 | 25 | 221 | 8.8 | 1 | 87 |
| 2017 | 28 | 366 | 13.1 | 2 | 91 |
| TOTALS | 120 | 1077 | 9.0 | 4 | 91 |

CAREER HIGHS

| Tackles | 5, 2x; last vs. UNC, 11/21/15 |
|---------------------|---------------------------------|
| Tackles for Loss | 0.5 vs. Ohio State, 9/7/15 |
| Sacks | |
| Interceptions | 2 vs. Liberty, 9/3/16 |
| Pass Breakups | 3 at North Carolina, 10/8/16 |
| Punt Returns | 7 vs. Boston College, 9/17/16 |
| Punt Return Yards | 132 vs. Tulsa, 12/26/15 |
| Long Punt Return | 91 vs. North Carolina, 10/21/17 |
| Tech Career Punt Re | turns |

Tech Career Punt Returns

| Name | Years | Ret. |
|-------------------------------|---------|------|
| 1. John Ludlow | 1979-82 | 136 |
| 2. Greg Stroman | 2014- | 120 |
| Eddie Royal | 2004-07 | 111 |

Tech Career Punt Return Yards

| Name | Years | Yds |
|-------------------------------|---------|-------|
| 1. Eddie Royal | 2004-07 | 1,296 |
| 2. Greg Stroman | 2014- | 1,077 |
| Andre Davis | 1998-01 | 872 |

Tech Career Punt Return TDs

| Name | Years | TDs |
|------------------|---------|-----|
| 1. DeAngelo Hall | 2001-03 | 5 |
| 2. Andre Davis | 1998-01 | 4 |
| Frank Loria | 1965-67 | 4 |
| Greg Stroman | 2014- | 4 |
| 3. Eddie Royal | 2004-07 | 3 |

#36 ADONIS ALEXANDER

CB | 6-3 | 197 | Charlotte, N.C. | Independence *Tallied three tackles, an INT and a forced a fumble at Miami (11/4).

*Had a solo tackle and a PBU vs. Duke (10/28).

Registered his first career sack vs. Clemson (9/30).

Had five tackles vs. Delaware (9/9).

 Matched his career-high with nine tackles, posted a TFL and broke up a career-best three passes vs. West Virginia (9/3)

CAREER STATS

| YEAR | GP/GS | UA | Α | TTL | TFL-YDS | SCK-YDS | INT | BU | PD |
|--------|-------|----|----|-----|---------|---------|-----|----|----|
| 2015 | 12/8 | 37 | 18 | 55 | 0.5-1 | 0.0-0 | 4 | 6 | 10 |
| 2016 | 13/5 | 31 | 13 | 44 | 2.0-5 | 0.0-0 | 2 | 7 | 9 |
| 2017 | 7/2 | 20 | 2 | 22 | 2.0-8 | 1.0-7 | 1 | 4 | 5 |
| TOTALS | 32/15 | 88 | 33 | 121 | 4.5-14 | 1.0-7 | 7 | 17 | 24 |

CAREER HIGHS

| Tackles | 9, 3x; last vs. West Virginia, 9/3/17 |
|------------------|---------------------------------------|
| Tackles for Loss | 1.0 3x; last vs. Clemson, 9/30/17 |
| Sacks | 1.0 vs. Clemson, 9/30/17 |
| Interceptions | 1, 7x |
| Pass Breakups | 3 vs. West Virginia, 9/3/17 |
| Forced Fumble | 1 at Miami, 11/4/17 |
| Fumble Decovery | |

#31 BRANDON FACYSON

CB | 6-2 | 197 | Newnan, Ga. | Northgate

Posted three solo tackles and a TFL vs. Duke (10/28).

•Had a tackle and a PBU at Boston College (10/7). Posted four tackles, 1.0 TFL and a pass breakup vs. Old Dominion (9/23).

•Tallied a tackle and a pass breakup vs. West Virginia (9/3). 2013 Third Team All-ACC

*Tallied a career-high 10 tackles vs. Arkansas (12/29/16).

CAREER STATS

| YEAR | GP/GS | UA | Α | TTL | TFL-YDS | SCK-YDS | INT | BU | PD |
|--------|-------|----|----|-----|---------|---------|-----|----|----|
| 2013 | 12/9 | 20 | 7 | 27 | 2.0-8 | 0.0-0 | 5 | 8 | 13 |
| 2014 | 3/3 | 5 | 1 | 6 | 0.0-0 | 0.0-0 | 0 | 5 | 5 |
| 2015 | 13/10 | 20 | 11 | 31 | 1.0-1 | 0.0-0 | 0 | 10 | 10 |
| 2016 | 14/14 | 32 | 16 | 48 | 4.0-15 | 0.0-0 | 0 | 11 | 11 |
| 2017 | 9/7 | 10 | 5 | 15 | 2.0-5 | 0.0-0 | 0 | 3 | 3 |
| TOTALS | 51/43 | 87 | 40 | 127 | 9.0-29 | 0.0-0 | 5 | 37 | 42 |

CAREER HIGHS

| Tackles | 10 vs. Arkansas, 12/29/16 |
|------------------|-----------------------------|
| Tackles for Loss | 1.0, 8x |
| Sacks | |
| Interceptions | 2 at East Carolina, 9/14/13 |
| Pass Breakups | 4 vs. NC State, 10/9/15 |
| Forced Fumble | 1, 3x |
| Fumble Recovery | 1 at Georgia Tech, 9/26/13 |

#22 TERRELL EDMUNDS

S | 6-2 | 220 | R-Jr. | Danville, Va. | Dan River

Notched an interception and eight tackles vs. Duke (10/28). •Tallied eight tackles and 0.5 sacks vs. UNC (10/27).

•Had seven tackles at Boston College (10/7).

•Tied for the team lead with 10 tackles vs. Clemson (9/30).

Posted three tackles and a pass breakup at ECU (9/16).

•Had his first career sack, 1.5 TFL, eight tackles and returned an INT 55 yards vs. Delaware (9/9).

Recorded seven tackles and two PBUs vs. WVU (9/3).

•2016 Honorable Mention All-ACC (Coaches, ACSMA)

*2016 All-ACC Team (ESPN.com) •Moved from rover to free safety in the spring.

•Tied for third in the ACC in 2016 with four interceptions.

•Older brother, Trey, played for Tech from 2013-15 and is currently with the New Orleans Saints and younger brother, Tremaine, is a junior linebacker for the Hokies.

CAREER STATS

| YEAR | GP/GS | UA | Α | TTL | TFL-YDS | SCK-YDS | INT | BU | PD |
|--------|-------|----|----|-----|---------|---------|-----|----|----|
| 2015 | 13/8 | 16 | 18 | 34 | 1.5-2 | 0.0-0 | 0 | 7 | 7 |
| 2016 | 14/13 | 45 | 44 | 89 | 2.5-4 | 0.0-0 | 4 | 3 | 7 |
| 2017 | 9/9 | 28 | 28 | 56 | 2.0-15 | 1.5-15 | 2 | 3 | 5 |
| TOTALS | 36/30 | 89 | 90 | 179 | 6.0-21 | 1.5-15 | 6 | 13 | 19 |

CAREER HIGHS

| Tackles | 14 at Duke, 11/5/16 |
|------------------|--|
| Tackles for Loss | 1.5 vs. Delaware, 9/9/17 |
| Sacks | 1.0 vs. Delaware, 9/9/17 |
| Interceptions | 1, 6x |
| Pass Breakups | 3 at Boston College, 10/31/15 |
| Forced Fumble | |
| Fumble Recovery | 1, 2x; last at North Carolina, 10/8/16 |

#6 MOOK REYNOLDS

DB | 6-0 | 191 | Jr. | Greensboro, N.C. | Northern Guilford Racked up six tackles, 2.5 TFL, a forced fumble and a PBU vs. Duke (10/28).

Registered four tackles and 0.5 sacks vs. UNC (10/21).

*Led the team with nine tackles at Boston College (10/7). •Had five tackles and 1.5 TFL vs. Clemson (9/30).

•Finished with five tackles and had a game-high three quarterback hurries vs. Old Dominion (9/23).

Led the team with 10 tackles and 2.5 TFL at East Carolina (9/16).

•Had a sack and 11 tackles vs. Delaware (9/9).

Registered six tackles and 0.5 TFL vs. WVU (9/3).

2016 ACC All-Bowl Team (ESPN)

•2016 Honorable Mention All-Bowl Team (AP)

CAREER STATS

| YEAR | GP/GS | UA | Α | TTL | TFL-YDS | SCK-YDS | INT | BU | PD |
|--------|-------|----|----|-----|---------|---------|-----|----|----|
| 2015 | 13/2 | 20 | 10 | 30 | 4.0-17 | 0.0-0 | 0 | 1 | 1 |
| 2016 | 14/13 | 36 | 28 | 64 | 9.5-44 | 2.0-19 | 2 | 6 | 8 |
| 2017 | 9/9 | 35 | 24 | 59 | 9.0-35 | 1.5-12 | 0 | 1 | 1 |
| TOTALS | 36/24 | 91 | 62 | 153 | 22.5-96 | 3.5-31 | 2 | 8 | 10 |

CAREER HIGHS

(9/30).

| Tackles | 11 vs. Delaware, 9/9/17 |
|------------------|-------------------------------|
| Tackles for Loss | 3.0 vs. Arkansas, 12/29/16 |
| Sacks | 2.0 vs. Arkansas, 12/29/16 |
| Interceptions | 1, 2x; last at Pitt, 10/27/16 |
| Pass Breakups | 2, 2x; last at Duke, 11/5/16 |
| Forced Fumble | 1, 2x; vs. Duke, 10/28/17 |
| Fumble Recovery | 1. 2x: last at ECU. 9/26/15 |

#21 REGGIE FLOYD

ROV | 6-0 | 218 | So. | Manassas, Va. | Stonewall Jackson Racked up three tackles and returned an INT 37 yards at Miami (11/4).

•ACC Co-Defensive Back of the Week (10/23)

•Had seven tackles, 1.0 TFL and a 69-yard INT return for a TD, his first career score, vs. North Carolina (10/21). •Had five tackles and a QB hurry at Boston College (10/7). *Tied for the team lead with 10 tackles vs. Clemson

- Posted four tackles, 0.5 TFL and forced a fumble vs. Old Dominion (9/23).
- Racked up a career-high 10 tackles vs. Delaware (9/9). •Had five tackles and a PBU in his first career start vs. West Virginia (9/3).

CAREER STATS

| YEAR | GP/GS | UA | Α | TTL | TFL-YDS | SCK-YDS | INT | BU | PD |
|--------|-------|----|----|-----|---------|---------|-----|----|----|
| 2016 | 12/0 | 0 | 1 | 1 | 0.5-7 | 0.5-7 | 0 | 0 | 0 |
| 2017 | 9/9 | 28 | 23 | 51 | 1.5-4 | 0.0-0 | 2 | 1 | 3 |
| TOTALS | 21/9 | 28 | 24 | 52 | 2.0-11 | 0.5-7 | 2 | 1 | 3 |

CAREER HIGHS

| Tackles | 10, 2x; last vs. Clemson, 9/30/17 |
|------------------|-----------------------------------|
| Tackles for Loss | 1.0 vs. North Carolina, 10/21/17 |
| Sacks | 0.5 vs. East Carolina, 9/24/16 |
| Interceptions | 1, 2x; at Miami, 11/4/17 |
| Pass Breakups | 1 vs. West Virginia, 9/3/17 |
| | |

#20 DEON NEWSOME

DB | 5-11 | 200 | R-Sr. | Hampton, Va. | Hampton Blocked a punt vs. North Carolina (10/21).

- Posted his first career pass breakup vs. Clemson (9/30).
- •Wore Frank Beamer's No. 25 vs. ODU (9/23). *Has played on special teams the last two seasons and will play a key role as a DB in 2017.
- •Had 19 carries for 93 yards and seven catches for 19 yards as a redshirt freshman.

CAREER STATS

| YEAR | GP/GS | UA | Α | TTL | TFL-YDS | SCK-YDS | INT | BU | PD |
|--------|-------|----|---|-----|---------|---------|-----|----|----|
| 2014 | 12/0 | 2 | 2 | 4 | 0.0-0 | 0.0-0 | 0 | 0 | 0 |
| 2015 | 6/0 | 1 | 0 | 1 | 0.0-0 | 0.0-0 | 0 | 0 | 0 |
| 2016 | 12/0 | 1 | 3 | 4 | 0.0-0 | 0.0-0 | 0 | 0 | 0 |
| 2017 | 9/0 | 2 | 2 | 4 | 0.0-0 | 0.0-0 | 0 | 1 | 1 |
| TOTALS | 39/0 | 6 | 7 | 13 | 0.0-0 | 0.0-0 | 0 | 1 | 1 |

CAREER HIGHS

| Tackles | 2 at Pitt, 10/16/14 |
|------------------|------------------------------|
| Tackles for Loss | |
| Interceptions | |
| Pass Breakups | 1 vs. Clemson, 9/30/17 |
| Forced Fumble | |
| Fumble Recovery | 1 at North Carolina, 10/4/14 |
| | |

#7 DEVON HUNTER

ROV | 6-0 | 216 | Fr. | Chesapeake, Va. | Indian River In on a tackle vs. North Carolina (10/21).

- A five-star recruit as rated by Scout and a four-star by ESPN and 247Sports.
- Rated as the No. 1 safety in the state by Scout and the No. 3 player in the state by ESPN and 247Sports.
- *First-team All-Atlantic Conference and second-team All-5A South Region pick at defensive back.
- Selected to play in the U.S. Army All-American Bowl.

CAREER STATS

| <u>YEAR</u> | GP/GS | UA | A_ | TTL | TFL-YDS | SCK-YDS | INT | BU | <u>PD</u> |
|-------------|-------|----|----|-----|---------|---------|-----|----|-----------|
| 2017 | 7/0 | 0 | 1 | _ 1 | 0.0-0 | 0.0-0 | 0 | 0 | 0 |
| | | | | | | | | | |

| CAREER HIGHS | |
|------------------|--------------------------------|
| Tackles | 1 vs. North Carolina, 10/21/17 |
| Tackles for Loss | |
| Sacks | |
| Interceptions | |
| Pass Breakups | |

#9 KHALIL LADER

ROV | 5-11 | 180 | R-Fr. | Stone Mountain, Ga. | IMG Academy Blocked a punt at Boston College (10/7). Redshirted as a true freshman.

CAREER STATS

| YEAR | GP/GS | UA | Α | TTL | TFL-YDS | SCK-YDS | INT | BU | PD |
|------|-------|----|---|-----|---------|---------|-----|----|----|
| 2017 | 9/0 | 1 | 1 | 2 | 1.5-1 | 0.0-0 | 0 | 0 | 0 |

CAREER HIGHS

| Tackles | 2 at East Carolina, 9/16/17 |
|------------------|-------------------------------|
| Tackles for Loss | 1.5 at East Carolina, 9/16/17 |
| Sacks | |
| Interceptions | |
| Pass Breakups | |

#26 JOVONN QUILLEN

CB | 6-0 | 187 | So. | Hampton, Va. | Hampton *Tallied a tackle and a PBU vs. North Carolina (10/21). Appeared in 11 games as a true freshman. •Made three tackles and recovered a fumble at Pitt

CAREER STATS

(10/27).

| YEAR | GP/GS | UA | Α | TTL | TFL-YDS | SCK-YDS | INT | BU | PD |
|--------|-------|----|---|-----|---------|---------|-----|----|----|
| 2016 | 11/0 | 1 | 2 | 3 | 0.0-0 | 0.0-0 | 0 | 0 | 0 |
| 2017 | 7/0 | 1 | 1 | 2 | 0.0-0 | 0.0-0 | 0 | 1 | 1 |
| TOTALS | 18/0 | 2 | 3 | 5 | 0.0-0 | 0.0-0 | 0 | 1 | 1 |

CARFER HIGHS

| CAILLILIIGIIG | |
|------------------|--------------------------------|
| Tackles | 1, 5x; last vs. Duke, 10/28/17 |
| Tackles for Loss | |
| Sacks | |
| Interceptions | |
| Passes Defended | 1 vs. Duke, 10/28/17 |
| | |

#28 BRYCE WATTS

CB | 6-0 | 167 | So. | Toms River, N.J. | Toms River North

Posted a tackle vs. Duke (10/28).

- •Had two tackles at East Carolina (9/16).
- •Was listed as the top cornerback in the state of New Jersey and the fifth-best cornerback in the east region by Scout.com
- 2016 All-Group 5 first-team by NJ.com.

CAREER STATS

| YEAR | GP/GS | UA | Α | TTL | TFL-YDS | SCK-YDS | INT | BU | PD |
|--------|-------|----|---|-----|---------|---------|-----|----|----|
| 2017 | 9/0 | 3 | 1 | 4 | 0.0-0 | 0.0-0 | 0 | 1 | 1 |
| TOTALS | 9/0 | 3 | 1 | 4 | 0.0-0 | 0.0-0 | 0 | 1 | 1 |

CAREER HIGHS

| Tackles | 2 at East Carolina, 9/16/17 |
|------------------|-----------------------------|
| Tackles for Loss | |
| Sacks | |
| Interceptions | |
| Passes Defended | 1 vs Old Dominion, 9/23/17 |
| | |

SPECIALISTS

#46 JOEY SLYE

K | 5-11 | 213 | Stafford, Va. | North Stafford Booted his second 50-yard FG of the season at Miami

Ranks third in the nation in touchbacks with Austin Seibert of Oklahoma (50) and behind Auburn's Daniel Carlson (49).

•Has scored in 40 consecutive games, a program record. •Went 3 for 3 on FGs. 2 for 2 on PATs and broke Shavne Graham's career points record at Boston College (10/7). Went 3 for 3 on FGs and 6 for 6 on PATs at East Carolina (9/16)

Broke Shayne Graham's career record at East Carolina with his 69th career FG.

Set a new career high with a 50-yard FG vs. Delaware (9/9)

•2017 Lou Groza Award Watch List

•2017 Wuerffel Trophy Nominee

•2017 All-State Good Works Team

2016 First Team All-ACC (Coaches)

•2016 Third Team All-ACC (ACSMA)

•2016 Lou Groza Award Semifinalist

2015 Lou Groza Award Semifinalist

FIELD GOALS

| YEAR | GP | M-A | PCT. | 20-29 | 30-39 | 40-49 | 50+ | LNG | BLKD |
|-------|------|--------|------|-------|-------|-------|------|-----|------|
| 2014 | 13 | 20-28 | 71.4 | 10-10 | 6-8 | 4-6 | 0-4 | 49 | 2 |
| 2015 | 13 | 23-30 | 76.7 | 2-2 | 8-9 | 13-16 | 0-3 | 48 | 0 |
| 2016 | 13 | 20-27 | 74.1 | 12-12 | 7-8 | 1-6 | 0-1 | 47 | 1 |
| 2017 | 9 | 14-21 | 66.7 | 5-6 | 6-8 | 1-4 | 2-3 | 50 | 1 |
| TOTAL | 5 49 | 77-106 | 72.6 | 29-30 | 27-33 | 19-32 | 2-11 | 50 | 4 |

EXTRA POINTS

| YEAR | M-A | POINTS |
|--------|---------|--------|
| 2014 | 33-34 | 93 |
| 2015 | 41-42 | 110 |
| 2016 | 58-59 | 118 |
| 2017 | 32-32 | 71 |
| TOTALS | 165-168 | 396 |

CARFFR HIGHS

| FG Made | 6 at Pitt, 10/27/16 |
|--------------------------|-----------------------------|
| FG Attempted | 6 at Pitt, 10/27/16 |
| Longest FG | 50 vs. Delaware, 9/9/17 |
| Longest Attempt | 67 vs. Duke, 10/24/15 |
| PATs Made 7, 5x; last vs | s. North Carolina, 10/21/17 |

VIRGINIA TECH RECORD BOOK

Career Field Goals

| rears | FGS |
|---------|-------------------------|
| 2014- | 77 |
| 1996-99 | 68 |
| 2003-06 | 58 |
| | 2014- 1996-99 |

Career Points

| Name | Years | Points |
|---------------------|---------|--------|
| 1. Joey Slye | 2014- | 396 |
| 2. Shayne Graham, K | 1996-99 | 371 |
| 3. Lee Suggs, RB | 1999-02 | 336 |

ACC

| Scoring | |
|--------------------------------------|--------|
| Name | Points |
| 1. TaQuon Marshall, GT | 86 |
| Lamar Jackson, LOU | 84 |
| 3. Cole Murphy, SU | 77 |
| 4. Joey Slye, VT | 75 |
| Jaylen Samuels, ST | 72 |

#91 OSCAR BRADBURN

P | 6-1 | 202 | Sydney, Australia | Sydney Secondary Opponents have only four punt return yards this season, ranking fifth in the Power Five.

•Placed four of his five punts inside the 10-yard line vs. Duke (10/28).

Punted four balls I-20 and averaged 44.3 yards per punt vs. North Carolina (10/21).

•Placed three punts inside the 20 and averaged 43.9 yards per punt at Boston College (10/7).

Averaged 40+ yards per punt for the third-straight game at East Carolina (9/16).

Averaged 45.6 yards per punt and placed two punts inside the 20 yard line vs. Delaware (9/9).

•Placed three punts inside the 20-yard line and averaged 46.5 yards per punt playing in his first American rules football game vs. West Virginia (9/3).

Attended the Blackwattle Bay us of Sydney Secondary College.

Played Australian Rules Football for Sydney Swans Academy.

•Trained at Pro Kick Australia, a training facility in Melbourne that produced two of the three finalists for the 2016 Ray Guy Award.

CAREER STATS

| YEAR | GP | NO. | YDS | AVG | LNG | TB | FC | 120 | 50+ |
|------|----|-----|------|------|-----|----|----|-----|-----|
| 2017 | 9 | 46 | 1969 | 42.8 | 54 | 3 | 25 | 18 | 9 |

CAREER HIGHS

| Punts | 8 vs. West Virginia, 9/3/17 |
|-----------------|--------------------------------|
| Punting Yards | 372 vs. West Virginia, 9/3/17 |
| Punting Average | 46.5 vs. West Virginia, 9/3/17 |





THE LAST TIME

TEAM

| Scored 90+ points | 99, vs. Emory & Henry (11/22/19) |
|--------------------------------------|---|
| Scored 80-89 points | 86, vs. Roanoke College (9/30/1905) |
| Scored 70-79 points | 77, vs. Akron (10/14/95) |
| Scored 60-69 points | 64, at ECU (9/16/17) |
| Scored 50-59 points | 59, vs North Carolina (10/21/17) |
| Scored 40-49 points | 49, vs. Boston College (9/17/16) |
| Back-to-back 40+ games | vs. BC (49), vs. ECU (54), 2016 |
| Three straight 40+ games at NCSU | (41), vs. CMU (45), vs. WF (52), 2010 |
| Four straight 40+ gamesNCSU (41) | , CMU (45), WF (52), Duke (44), 2010 |
| Rushed for 500+ yards | 500, at Pittsburgh (9/11/93) |
| Rushed for 400-499 yards | 444, vs. Marshall (9/12/09) |
| Rushed for 300-399 yards | 308, vs. Western Michigan (9/27/14) |
| Rushed for 200-299 yards | 202, vs North Carolina (10/21/17) |
| Passed for 500+ yards | 504, at Syracuse (11/09/02) |
| Passed for 400-499 yards | 406, at Pittsburgh (10/27/16) |
| Passed for 300-399 yards | 322, vs. Boston College (10/07/17) |
| Passed for 200-299 yards | 200, vs. Duke (10/28/17) |
| Rushed/Passed for 200+ yards | 675, at ECU (9/16/17) |
| | 287 rush, 388 pass |
| Had 600+ yards in total offense | 675, at ECU (9/16/17) |
| Had 500-599 yards in total offense | 582, vs. ODU (9/23/17) |
| Scored on first offensive play | vs. Appalachian State, 2011 |
| | David Wilson, 20-yard run |
| Won on final offensive play | vs. Virginia (11/24/12) |
| | Cody Journell 29 yd FG |
| Lost on final offensive play | North Carolina (11/21/15) |
| | 5-yd pass from Marquise Williams (OT) |
| Won in overtime | 29-21, vs. Marshall (11/21/13) |
| Lost in overtime 30 | -27 (OT), vs. North Carolina (11/21/15) |
| Recorded a safety | vs. East Carolina (9/24/16) |
| Recorded two defensive TDs | vs North Carolina (10/21/17) |
| Zero punts in a game | vs. James Madison (9/11/10) |
| Zero sacks allowed in a game | vs. East Carolina (9/24/16) |
| Recorded a shutout | vs. Boston College (9/17/16) |
| Held opp. to 0 yards or less rushing | -15, vs. Florida State (11/08/12) |
| Blocked two kicks in a game | vs. East Carolina (9/24/16) |
| Scored special teams TD | vs North Carolina (10/21/17) |
| Scored defensive & special teams TI | vs North Carolina (10/21/17) |
| | , |
| Played an overtime game | vs. Duke [4 OT] (10/14/15) |

INDIVIDUAL

| Rushed for 200+ yards | 253, Darren Evans, vs. Maryland (11/06/08) |
|-----------------------------|--|
| Rushed for 150-199 yards | 157, J.C. Coleman, vs. Cincinnati (12/27/14) |
| Two players rushed for 100 | yards NC State (10/02/10) |
| (| Darren Evans, 160 yds. & Tyrod Taylor, 121 yds.) |
| Three players rushed for 10 | 0 yards at South Carolina (10/12/74) |
| Phil Rogers (1 | 20), Roscoe Coles (111) & George Heath (104) |
| Had 40+ carries | 42, Cyrus Lawrence, vs. Memphis St. (10/03/81) |
| Had 30-39 carries 33, | Travon McMillian, at Boston College (10/31/15) |
| Had 20-29 carries | 22, Jerod Evans, vs. Arkansas (12/29/16) |
| Had two players with 20+ c | carries Logan Thomas (23) & |
| | Trey Edmunds (22) vs. Marshall (9/21/13) |
| Rushed for 6 TDs | Tommy Francisco, vs. VMI (11/24/66) |
| Rushed for 5 TDs | Lee Suggs, at UCF (11/11/00) |
| Rushed for 4 TDs | Trey Edmunds, at Miami (11/09/13) |
| Rushed for 3 TDs | David Wilson, vs. Appalachian State (9/03/11) |
| Rushed for 2 TDs | Jerod Evans vs. Arkansas (12/29/16) |
| Passed for 500+ yards | 504, Bryan Randall, at Syracuse (11/09/02) |
| Passed for 300-499 yards | 322, Josh Jackson at BC (10/07/17) |
| Passed for 200-299 yards | 251, Josh Jackson vs. Clemson (9/30/17) |
| Two QBs each pass for 100 | 0+ yards vs. Appalachian State (9/03/11) |
| | (Logan Thomas, 149 vds. & Mark Leal, 113 vds.) |

| | Josh Jackson, at ECU (9/16/17) |
|---|--|
| Passed for 5 TDs Passed for 4 TDs | Jerod Evans, vs. Liberty (9/03/16) |
| | lackson, 202, vs North Carolina (10/21/17) |
| Passed for 2 TDs | Josh Jackson, vs. Delaware (9/09/17) |
| Two QBs with 2 TD passes a | |
| TWO QDS WITH 2 TD passes a | vs. Appalachian State (9/03/11) |
| Had 50+ pass attempts 5 | 66, Michael Brewer, vs. East Carolina (9/13/14) |
| Had 40-49 pass attempts | 44, Josh Jackson vs. Clemson (9/30/17) |
| Had 30-39 pass attempts | 32, Josh Jackson, at Miami (11/04/17) |
| Had 20-29 pass attempts | 20, Josh Jackson, 202, vs UNC (10/21/17) |
| Had 30+ pass completions | 32, Jerod Evans, vs. Georgia Tech (11/12/16) |
| Had 20-29 pass completions | , |
| QB rush/pass for 100 yards | Logan Thoms vs. Duke (10/26/13) |
| CB rushi pass for 100 yards | (101 rush, 214 pass) |
| Had 10+ receptions | 14, Cam Phillips, at ECU (9/16/17) |
| Had 250+ yards receiving | 279, Ernest Wilford, at Syracuse (11/09/02) |
| Had 200-249 yards receiving | |
| Had 100+ yards receiving | 101, Cam Phillips, at Miami (11/04/17) |
| Three players with 100+ rece | |
| | 143), Bucky Hodges (145), Cam Phillips (109) |
| Had 4 TD receptions | Ernest Wilford at Syracuse (11/09/02) |
| Had 3 TD receptions | Bucky Hodges, vs. Duke (4 OT) (10/24/15) |
| Had 2 TD receptions | Steven Peoples, vs. ODU (9/23/17) |
| Intercepted 3 passes | Kendall Fuller, vs. Duke (10/26/13) |
| Intercepted 2 passes | Greg Stroman, vs. Liberty (9/03/16) |
| Returned a KO for TD | Demitri Knowles, at North Carolina (10/06/12) |
| Returned punt for TD G | reg Stroman, vs North Carolina (10/21/17) |
| | |
| | Reggie Floyd, vs North Carolina (10/21/17) |
| | Reggie Floyd, vs North Carolina (10/21/17) Ricky Walker, vs North Carolina (10/21/17) |
| | Ricky Walker, vs North Carolina (10/21/17) |
| Returned a fumble for TD F | Ricky Walker, vs North Carolina (10/21/17) Adonis Alexander, at Purdue (9/19/15) Adonis Alexander vs. Duke (11/05/16) |
| Returned a fumble for TD Returned blocked punt for TD Returned blocked FG for TD Returned blocked PAT for 2 p | Adonis Alexander, at Purdue (9/19/15) Adonis Alexander, at Purdue (9/19/15) Adonis Alexander vs. Duke (11/05/16) ats Stephan Virgil, vs. East Carolina (8/30/08) |
| Returned a fumble for TD Returned blocked punt for TD Returned blocked FG for TD Returned blocked PAT for 2 Blocked an extra point | Adonis Alexander, at Purdue (9/19/15) Adonis Alexander, at Purdue (9/19/15) Adonis Alexander vs. Duke (11/05/16) ats Stephan Virgil, vs. East Carolina (8/30/08) Dadi Nicolas, vs. Miami (10/23/14) |
| Returned a fumble for TD Returned blocked punt for TD Returned blocked FG for TD Returned blocked PAT for 2 Blocked an extra point Blocked a FG | Adonis Alexander, at Purdue (9/19/15) Adonis Alexander, at Purdue (9/19/15) Adonis Alexander vs. Duke (11/05/16) ats Stephan Virgil, vs. East Carolina (8/30/08) Dadi Nicolas, vs. Miami (10/23/14) Tim Settle, at ECU (9/16/17) |
| Returned a fumble for TD Returned blocked punt for TD Returned blocked FG for TD Returned blocked PAT for 2 Blocked an extra point Blocked a FG Blocked a punt Deo | Adonis Alexander, at Purdue (9/19/15) Adonis Alexander, at Purdue (9/19/15) Adonis Alexander vs. Duke (11/05/16) ats Stephan Virgil, vs. East Carolina (8/30/08) Dadi Nicolas, vs. Miami (10/23/14) Tim Settle, at ECU (9/16/17) In Newsome, vs. North Carolina (10/21/17) |
| Returned a fumble for TD Returned blocked punt for TD Returned blocked FG for TD Returned blocked PAT for 2 pBlocked an extra point Blocked a FG Blocked a punt Deo Scored a def. and special tea | Adonis Alexander, at Purdue (9/19/15) Adonis Alexander, at Purdue (9/19/15) Adonis Alexander vs. Duke (11/05/16) ats Stephan Virgil, vs. East Carolina (8/30/08) Dadi Nicolas, vs. Miami (10/23/14) Tim Settle, at ECU (9/16/17) an Newsome, vs. North Carolina (10/21/17) ams TD in a game DeAngelo Hall |
| Returned a fumble for TD Returned blocked punt for TD Returned blocked FG for TD Returned blocked PAT for 2 Blocked an extra point Blocked a FG Blocked a punt Deo Scored a def. and special tea vs. A | Adonis Alexander, at Purdue (9/19/15) Adonis Alexander, at Purdue (9/19/15) Adonis Alexander vs. Duke (11/05/16) ats Stephan Virgil, vs. East Carolina (8/30/08) Dadi Nicolas, vs. Miami (10/23/14) Tim Settle, at ECU (9/16/17) an Newsome, vs. North Carolina (10/21/17) ans TD in a game peAngelo Hall rkansas St. (8/25/02) (49-yd. INT & 69-yd. PR) |
| Returned a fumble for TD Returned blocked punt for TD Returned blocked FG for TD Returned blocked PAT for 2 pBlocked an extra point Blocked a FG Blocked a punt Deo Scored a def. and special tea | Adonis Alexander, at Purdue (9/19/15) Adonis Alexander, at Purdue (9/19/15) Adonis Alexander vs. Duke (11/05/16) Adonis Alexander vs. Duke (11/05/16) Adonis Alexander vs. Miami (10/23/14) Bots Stephan Virgil, vs. East Carolina (8/30/08) Dadi Nicolas, vs. Miami (10/23/14) Tim Settle, at ECU (9/16/17) In Newsome, vs. North Carolina (10/21/17) In TD in a game DeAngelo Hall Irkansas St. (8/25/02) (49-yd. INT & 69-yd. PR) DeAngelo Hall |
| Returned a fumble for TD Returned blocked punt for TE Returned blocked FG for TD Returned blocked PAT for 2 pBlocked an extra point Blocked a FG Blocked a punt Deo Scored a def. and special tea vs. A Returned two punts for TDs | Adonis Alexander, at Purdue (9/19/15) Adonis Alexander, at Purdue (9/19/15) Adonis Alexander vs. Duke (11/05/16) Adonis Alexander vs. Duke (11/05/16) Adonis Alexander vs. Miami (10/23/14) Tim Settle, at ECU (9/16/17) A Newsome, vs. North Carolina (10/21/17) Ams TD in a game DeAngelo Hall rkansas St. (8/25/02) (49-yd. INT & 69-yd. PR) DeAngelo Hall vs. Syracuse (10/11/03) (58 & 60 yds.) |
| Returned a fumble for TD Returned blocked punt for TD Returned blocked FG for TD Returned blocked PAT for 2 Blocked an extra point Blocked a FG Blocked a punt Deo Scored a def. and special tea vs. A | Adonis Alexander, at Purdue (9/19/15) Adonis Alexander, at Purdue (9/19/15) Adonis Alexander vs. Duke (11/05/16) Adonis Alexander vs. Miami (10/21/14) Tim Settle, at ECU (9/16/17) A Newsome, vs. North Carolina (10/21/17) Ams TD in a game PeAngelo Hall rkansas St. (8/25/02) (49-yd. INT & 69-yd. PR) DeAngelo Hall vs. Syracuse (10/11/03) (58 & 60 yds.) n vs. Duke (4 OT) (10/24/15) |
| Returned a fumble for TD Returned blocked punt for TE Returned blocked FG for TD Returned blocked PAT for 2 pBlocked an extra point Blocked a FG Blocked a punt Deo Scored a def. and special tea vs. A Returned two punts for TDs Successful 2-point conversions. | Adonis Alexander, at Purdue (9/19/15) Adonis Alexander, at Purdue (9/19/15) Adonis Alexander vs. Duke (11/05/16) Ads Stephan Virgil, vs. East Carolina (8/30/08) Dadi Nicolas, vs. Miami (10/23/14) Tim Settle, at ECU (9/16/17) In Newsome, vs. North Carolina (10/21/17) Ims TD in a game PeAngelo Hall rkansas St. (8/25/02) (49-yd. INT & 69-yd. PR) DeAngelo Hall vs. Syracuse (10/11/03) (58 & 60 yds.) n vs. Duke (4 OT) (10/24/15) Travon McMillian, rush |
| Returned a fumble for TD Returned blocked punt for TD Returned blocked FG for TD Returned blocked PAT for 2 pBlocked an extra point Blocked a FG Blocked a punt Deo Scored a def. and special tea vs. A Returned two punts for TDs Successful 2-point conversion Made 6 FGs | Adonis Alexander, at Purdue (9/19/15) Adonis Alexander, at Purdue (9/19/15) Adonis Alexander vs. Duke (11/05/16) Stephan Virgil, vs. East Carolina (8/30/08) Dadi Nicolas, vs. Miami (10/23/14) Tim Settle, at ECU (9/16/17) In Newsome, vs. North Carolina (10/21/17) In Newsome, vs. Olympia (10/10/24/15) In Vs. Syracuse (10/11/03) (58 & 60 yds.) Vs. Duke (4 OT) (10/24/15) Iravon McMillian, rush Joey Slye, at Pittsburgh (10/27/16) |
| Returned a fumble for TD Returned blocked punt for TD Returned blocked FG for TD Returned blocked PAT for 2 pBlocked an extra point Blocked a FG Blocked a punt Deo Scored a def. and special tea vs. A Returned two punts for TDs Successful 2-point conversion Made 6 FGs Made 5 FGs | Adonis Alexander, at Purdue (9/19/15) Adonis Alexander, at Purdue (9/19/15) Adonis Alexander vs. Duke (11/05/16) Take Stephan Virgil, vs. East Carolina (8/30/08) Dadi Nicolas, vs. Miami (10/23/14) Tim Settle, at ECU (9/16/17) Im STD in a game DeAngelo Hall vs. Syracuse (10/11/03) (58 & 60 yds.) Vs. Duke (4 OT) (10/24/15) Travon McMillian, rush Joey Slye, at Pittsburgh (10/27/16) Chris Kinzer, vs. Vanderbilt (11/15/86) |
| Returned a fumble for TD Returned blocked punt for TD Returned blocked FG for TD Returned blocked PAT for 2 p Blocked an extra point Blocked a FG Blocked a punt Scored a def. and special tea vs. A Returned two punts for TDs Successful 2-point conversion Made 6 FGs Made 5 FGs Made 4 FGs | Adonis Alexander, at Purdue (9/19/15) Adonis Alexander, at Purdue (9/19/15) Adonis Alexander vs. Duke (11/05/16) Takin Stetle, at ECU (9/16/17) A Newsome, vs. North Carolina (10/21/17) A DeAngelo Hall A vs. Syracuse (10/11/03) (58 & 60 yds.) A vs. Duke (4 OT) (10/24/15) A Travon McMillian, rush A Joey Slye, at Pittsburgh (10/27/16) A Chris Kinzer, vs. Vanderbilt (11/15/86) A Joey Slye, at Boston College (10/31/15) |
| Returned a fumble for TD Returned blocked punt for TD Returned blocked FG for TD Returned blocked PAT for 2 p Blocked an extra point Blocked a FG Blocked a punt Deo Scored a def. and special tea vs. A Returned two punts for TDs Successful 2-point conversion Made 6 FGs Made 5 FGs Made 4 FGs Made 3 FGs | Adonis Alexander, at Purdue (9/19/15) Adonis Alexander, at Purdue (9/19/15) Adonis Alexander vs. Duke (11/05/16) Badi Nicolas, vs. Miami (10/23/14) Tim Settle, at ECU (9/16/17) In Newsome, vs. North Carolina (10/21/17) DeAngelo Hall vs. Syracuse (10/11/03) (58 & 60 yds.) In vs. Duke (4 OT) (10/24/15) Travon McMillian, rush Joey Slye, at Pittsburgh (10/27/16) Chris Kinzer, vs. Vanderbilt (11/15/86) Joey Slye, at Boston College (10/31/15) Joey Slye, at Boston College (10/07/17) |
| Returned a fumble for TD Returned blocked punt for TD Returned blocked FG for TD Returned blocked PAT for 2 p Blocked an extra point Blocked a FG Blocked a punt Deo Scored a def. and special tea vs. A Returned two punts for TDs Successful 2-point conversion Made 6 FGs Made 5 FGs Made 4 FGs Made 3 FGs Kicked a 60+ FG 61, | Adonis Alexander, at Purdue (9/19/15) Adonis Alexander, at Purdue (9/19/15) Adonis Alexander vs. Duke (11/05/16) Adonis Alexander vs. Duke (10/23/14) Stephan Virgil, vs. East Carolina (8/30/08) Dadi Nicolas, vs. Miami (10/23/14) Tim Settle, at ECU (9/16/17) In Newsome, vs. North Carolina (10/21/17) In Settle, at ECU (9/16/17) In Newsome, vs. North Carolina (10/21/17) DeAngelo Hall vs. Syracuse (10/11/03) (58 & 60 yds.) Travon McMillian, rush Joey Slye, at Pittsburgh (10/27/16) Chris Kinzer, vs. Vanderbilt (11/15/86) Joey Slye, at Boston College (10/31/15) Joey Slye, at Boston College (10/07/17) Wayne Latimer, vs. Florida State (10/11/1975) |
| Returned a fumble for TD Returned blocked punt for TD Returned blocked FG for TD Returned blocked PAT for 2 p Blocked an extra point Blocked a FG Blocked a punt Deo Scored a def. and special tea vs. A Returned two punts for TDs Successful 2-point conversion Made 6 FGs Made 5 FGs Made 4 FGs Made 3 FGs Kicked a 60+ FG Kicked a 50-59 FG Returned for TDs | Adonis Alexander, at Purdue (9/19/15) Adonis Alexander, at Purdue (9/19/15) Adonis Alexander vs. Duke (11/05/16) Adonis Alexander vs. Duke (11/05/16) Adonis Alexander vs. Duke (11/05/16) Adonis Alexander vs. Duke (10/23/14) Stephan Virgil, vs. East Carolina (8/30/08) Dadi Nicolas, vs. Miami (10/23/14) Tim Settle, at ECU (9/16/17) In Newsome, vs. North Carolina (10/21/17) In Settle, at ECU (9/16/17) In Newsome, vs. North Carolina (10/21/17) In Settle, at ECU (9/16/17) In Newsome, vs. North Carolina (10/21/17) In Newsome, vs. No |
| Returned a fumble for TD Returned blocked punt for TD Returned blocked FG for TD Returned blocked PAT for 2 pBlocked an extra point Blocked a FG Blocked a punt Deo Scored a def. and special tea vs. A Returned two punts for TDs Successful 2-point conversion Made 6 FGs Made 5 FGs Made 4 FGs Made 3 FGs Kicked a 60+ FG 61, Kicked a 50-59 FG Kicked a 40-49 FG | Adonis Alexander, at Purdue (9/19/15) Adonis Alexander, at Purdue (9/19/15) Adonis Alexander vs. Duke (11/05/16) Adonis Alexander vs. Duke (11/05/16) Adonis Alexander vs. Duke (11/05/16) Adonis Alexander vs. Duke (10/23/14) Tim Settle, at ECU (9/16/17) In Newsome, vs. North Carolina (10/21/17) In Settle, at ECU (9/16/17) In Newsome, vs. North Carolina (10/21/17) In Settle, at ECU (9/16/17) In Newsome, vs. North Carolina (10/21/17) In Settle, at ECU (9/16/17) In Newsome, vs. North Carolina (10/21/17) DeAngelo Hall vs. Syracuse (10/11/03) (58 & 60 yds.) In vs. Duke (4 OT) (10/24/15) Travon McMillian, rush Joey Slye, at Pittsburgh (10/27/16) Chris Kinzer, vs. Vanderbilt (11/15/86) Joey Slye, at Boston College (10/31/15) Joey Slye, at Boston College (10/07/17) Wayne Latimer, vs. Florida State (10/11/1975) 50, Joey Slye, at Miami (11/04/17) 47, Joey Slye, vs. Miami (10/20/16) |
| Returned a fumble for TD Returned blocked punt for TD Returned blocked FG for TD Returned blocked PAT for 2 p Blocked an extra point Blocked a FG Blocked a punt Scored a def. and special tea vs. A Returned two punts for TDs Successful 2-point conversion Made 6 FGs Made 5 FGs Made 5 FGs Made 4 FGs Made 3 FGs Kicked a 60+ FG Kicked a 50-59 FG Kicked a 40-49 FG Kicked two 40+ yards FGs in | Adonis Alexander, at Purdue (9/19/15) Adonis Alexander, at Purdue (9/19/15) Adonis Alexander vs. Duke (11/05/16) Adonis Alexander vs. Duke (10/23/14) Tim Settle, at ECU (9/16/17) In Newsome, vs. North Carolina (10/21/17) In Newsome, vs. North Carolina (10/24/17) In Newsome, vs. North Carolina (10/24/15) In Newsome, vs. North Carolina (10/24/15) In Newsome, vs. North Carolina (10/24/16) In Newsome, vs. North Carolina (10/24/16) In Newsome, vs. North Carolina (10/20/16) In Newsome, vs. North Carolina (10/20/ |
| Returned a fumble for TD Returned blocked punt for TD Returned blocked FG for TD Returned blocked PAT for 2 p Blocked an extra point Blocked a FG Blocked a punt Deo Scored a def. and special tea vs. A Returned two punts for TDs Successful 2-point conversion Made 6 FGs Made 5 FGs Made 4 FGs Made 3 FGs Kicked a 60+ FG Kicked a 50-59 FG Kicked a 40-49 FG | Adonis Alexander, at Purdue (9/19/15) Adonis Alexander, at Purdue (9/19/15) Adonis Alexander vs. Duke (11/05/16) Adonis Alexander vs. Duke (11/05/16) Adonis Alexander vs. Duke (11/05/16) Adonis Alexander vs. Duke (10/23/14) Adonis Alexander vs. Duke (10/23/14) Adonis Alexander vs. Duke (10/23/14) Tim Settle, at ECU (9/16/17) An Newsome, vs North Carolina (10/21/17) Ans TD in a game DeAngelo Hall rkansas St. (8/25/02) (49-yd. INT & 69-yd. PR) DeAngelo Hall vs. Syracuse (10/11/03) (58 & 60 yds.) No. Duke (4 OT) (10/24/15) Travon McMillian, rush Joey Slye, at Pittsburgh (10/27/16) Chris Kinzer, vs. Vanderbilt (11/15/86) Joey Slye, at Boston College (10/31/15) Joey Slye, at Boston College (10/07/17) Wayne Latimer, vs. Florida State (10/11/1975) 50, Joey Slye, at Miami (11/04/17) 47, Joey Slye, vs. Miami (10/20/16) |



THE LAST TIME - OPPONENT

T F A M

| Scored 70+ points | 77, Alabama (10/27/73) |
|------------------------------------|-----------------------------------|
| Scored 60-69 points | 66, Washington & Lee (11/03/51) |
| Scored 50-59 points | 52 ,Tulsa (12/26/15) |
| Scored 40-49 points | 42, vs. Clemson (12/03/16) |
| | |
| Rushed for 500+ yards | 748, Alabama (10/27/73) |
| Rushed for 400-499 yards | 461, Alabama (11/18/72) |
| Rushed for 300-399 yards | 309, vs. Georgia Tech (11/12/16) |
| Rushed for 200-299 yards | 219, at Miami (11/04/17) |
| Had 50-99 yards rushing | 54, vs North Carolina (10/21/17) |
| Had FEWER than 50 yards rushing | d 46, vs. Arkansas (12/29/16) |
| | |
| Passed for 500+ yards | NEVER |
| Passed for 400-499 yards | 450, at Syracuse (10/15/16) |
| Had 50-99 yards passing | 85, vs. ODU (9/23/17) |
| Had FEWER than 50 yards passing | g 34, vs. Georgia Tech (11/12/16) |
| | |
| Had 800+ yards in total offense | 833, Alabama (10/27/73) |
| Had 700-799 yards in total offense | |
| Had 600-699 yards in total offense | |
| Had 500-599 yards in total offense | |
| Recorded a safety | Boston College [2] (10/18/08) |
| Recorded a defensive TD | vs. Clemson (9/30/17) |
| Shut out Tech | Cincinnati (9/16/95) |
| Blocked two kicks in a game | Duke (9/16/06) |
| Scored a special teams TD | Alabama (8/31/13) |
| Scored defensive & special teams | TD Alabama (8/31/13) |
| | |

| | _ |
|------------------------------|---|
| Rushed for 200+ yards | 249, Duke Johnson, Miami (10/23/14) |
| Rushed for 150-199 yards | 169, James Summers, East Carolina (9/26/15) |
| Rushed for 100-149 yards | 106, Justin Crawford vs. WVU (9/03/17) |
| Two players rushed for 100 y | rards vs. Georgia Tech (11/12/16) |
| | Marcus Marshall (143) & Matthew Jordan (142) |
| Three players rushed for 100 | yards NEVER |
| Had 40+ carries | 44, Paul Palmer, Temple (10/18/86) |
| Had 35-39 carries | 38, Derrick Knight, Boston College (11/22/03) |
| Rushed for 6 TDs | Willis McGahee, Miami (12/07/02) |
| Rushed for 5 TDs | NEVER |
| Rushed for 4 TDs | Chris Brantley, Rutgers (10/31/92) |
| Rushed for 3 TDs | James Connor, at Pittsburgh (10/27/16) |
| Rushed for 2 TDs | Deshaun Watson, vs. Clemson (12/03/16) |
| Passed for 500+ yards | NEVER |
| Passed for 400-499 yards | 427, Shane Carden, East Carolina (9/13/14) |
| Passed for 300-399 yards | 371, Will Grier vs. West Virginia (9/03/17) |
| Passed for 5 TDs | NEVER |
| Passed for 4 TDs | Thomas Sirk, Duke (4 OT) (10/29/11) |
| Passed for 3 TDs | Will Grier vs. West Virginia (9/03/17) |
| Had 50+ pass attempts | 53, Will Grier vs. West Virginia (9/03/17) |
| Had 40-49 pass attempts | 44, Dane Evans, Tulsa (12/26/15) |
| Had 30-39 pass attempts | 30, Anthony Brown, at BC (10/07/17) |
| Had 30+ pass completions | 31, Will Grier vs. West Virginia (9/03/17) |
| Had 20-29 pass comps | 23, Deshaun Watson, vs. Clemson (12/03/16) |
| QB rush/pass for 100 yards | Eric Dungey, at Syracuse (10/15/16) |
| | 311 yds passing, 109 yds rushing |
| | |

Had 11+ receptions 13, Gary Jennings Jr., vs. West Virginia (9/03/17) Had 250+ yards receiving Had 200-249 yards receiving 224, Cam Worthy, East Carolina (9/13/14) 107, Trevon Brown, at ECU (9/16/17) Had 100+ yards receiving

| | Ervin Phillips, 139 & Brisley Estime, 131 |
|------------------------------|---|
| Had 4 TD receptions | Chris Brantley, Rutgers (10/31/92) |
| Had 3 TD receptions | Coby Fleener, Stanford (1/03/11) |
| Had 2 TD receptions | David Stills V, vs. West Virginia (9/03/17) |
| Intercepted 3 passes | Aaron Beasley, West Virginia (9/22/94) |
| Intercepted 2 passes Cord | drea Tankersley, vs. Clemson, 2016 (12/03/16) |
| | |
| Returned a KO for TD | Christion Jones, Alabama (8/31/13) |
| Returned punt for TD | William Likely, Maryland (11/16/13) |
| Returned an INT for TD | Dorian O'Daniel, vs. Clemson (9/30/17) |
| Returned/recovered a fumble | for TD Alpha Jalloh, vs. Liberty (9/03/16) |
| Returned blocked punt for TD | T.J. Lee, East Carolina (8/30/08) |
| Returned blocked FG for TD | NEVER |
| Returned blocked PAT for 2 p | ots Nigel Bradham, Florida State (12/04/10) |
| Blocked an extra point | Richard Ash, Western Michigan (9/27/14) |
| Blocked a FG | Nasir Adderley, vs. Delaware (9/09/17) |
| Blocked a punt | Gabriel Terry, Miami (11/1/2012) |
| 2-point conversion | at Pittsburgh (10/27/16) |
| | Nathan Peterman pass to James Conner |
| Made 6 FGs | NEVER |
| Made 5 FGs | Alex Henery, Nebraska (9/19/09) |
| Made 4 FGs | Will Snyderwine, Duke (9/19/09) |
| Made 3 FGs | Harrison Butker, vs. Georgia Tech (11/12/16) |

at Syracuse (10/15/16)

51, Cole Murphy, at Syracuse (10/15/16)

67, Nicholas Conte, vs. Virginia (11/26/16)

40, Harrison Butker, vs. Georgia Tech (11/12/16)

51 & 53, Ross Martin, Duke (10/26/13)

76, Alex Henery, Nebraska (9/19/09)

Kicked a 60+ FG

Kicked a 50-59 FG Kicked two 50+ FGs

Kicked a 40-49 FG

Kicked a 70+ punt Kicked a 60-69 punt

Two players w/100+ yards receiving

| Lost two fumbles | at Miami (11/04/17) |
|---------------------------------|---|
| Lost three fumbles | vs. Miami (10/23/14) |
| Lost four fumbles | vs. Liberty (9/03/16) |
| Lost five or more fumbles | 5, vs. Tennessee (9/10/16) |
| Threw three interceptions | at Miami, Brenden Motley (10/17/15) |
| Threw four interceptions | Logan Thomas vs. Duke (10/26/13) |
| Threw five interceptions | Maurice DeShazo vs. Virginia (11/19/94) |
| Threw six or more interceptions | 7, vs. Florida St. (10/10/59) |

THE LAST TIME AN OPPONENT.

| THE EAST TIME AN OFF ONE | -141 |
|---------------------------------|--------------------------------|
| Lost two fumbles | at ECU (9/16/17) |
| Lost three fumbles | North Carolina (OT) (11/21/15) |
| Lost four fumbles | Arkansas St. (8/25/02) |
| Lost five or more fumbles | 5, Clemson (9/14/85) |
| Threw three interceptions | at Miami (11/04/17) |
| Threw four interceptions | Duke (10/26/13) |
| Threw five interceptions | Georgia Tech (11/1/07) |
| Threw six or more interceptions | 6. Rutgers (11/21/98) |



2017 STATISTICS
OVERALL: 7-2

ACC: 3-2

HOME: 4-1

AWAY: 2-1

NEUTRAL: 1-0

| | | E & RESULTS | | | | | | | | |
|----------|-----------|---------------------------|-------------------|---------------------------|-------------|---------|----------------------------|----------------------------|-------------------------|----------------------------------|
| DATE | VT (RANK) | OPPONENT (RANK) | TV | LOCATION | TIME/RESULT | ATTEND. | TOP RUSHER | TOP PASSER | TOP RECEIVER | TOP TACKLER |
| Sept. 3 | #21/22 | vs. (22/20) West Virginia | ABC | FedExField, Landover, Md. | W, 31-24 | 67,489 | Josh Jackson (11-101-1) | Josh Jackson (15-26-235-1) | Cam Phillips (7-138-1) | Andrew Motuapuaka (12) |
| Sept. 9 | #18/18 | Delaware | ACC NETWORK EXTRA | Blacksburg, Va. | W, 27-0 | 65,526 | Jalen Holston (8-32-0) | Josh Jackson (16-28-222-2) | Cam Phillips (6-90-1) | Tremaine Edmunds (14) |
| Sept. 16 | #16/16 | at East Carolina | CBS SN | Greenville, N.C. | W, 64-17 | 43,776 | Travon McMillian (11-72-0) | Josh Jackson (24-31-372-5) | Cam Phillips (14-189-3) | Mook Reynolds (10) |
| Sept. 23 | #13/13 | Old Dominion | ACC NETWORK EXTRA | Blacksburg, Va. | W, 38-0 | 65,632 | Coleman Fox (11-66-0) | Josh Jackson (20-30-298-3) | Cam Phillips (7-108-0) | Tremaine Edmunds (6) |
| Sept. 30 | #12/12 | (2/2) Clemson* | ABC | Blacksburg, Va. | L, 17-31 | 65,632 | Coleman Fox (5-39-0) | Josh Jackson (29-44-251-1) | Cam Phillips (7-74-1) | Terrell Edmunds/Reggie Floyd (10 |
| Oct. 7 | #16/19 | at Boston College* | ESPN2 | Chestnut Hill, Mass. | W, 23-10 | 32,057 | Travon McMillian (17-89-1) | Josh Jackson (22-33-322-1) | Sam Savoy (9-139-1) | Mook Reynolds (9) |
| Oct. 21 | #14/14 | North Carolina* (HC) | ESPN2 | Blacksburg, Va. | W, 59-7 | 65,632 | Coleman Fox (7-59-0) | Josh Jackson (10-20-132-3) | Cam Phillips (5-49-1) | Andrew Motuapuaka (9) |
| Oct. 28 | #13/13 | Duke* | ACC NETWORK | Blacksburg, Va. | W, 24-3 | 60,914 | Deshawn McClease (15-75-1) | Josh Jackson (13-27-200-1) | Cam Phillips (4-35-1) | Tremaine Edmunds (10) |
| Nov. 4 | #13/13/13 | at (9/6/10) Miami* | ABC | Miami Gardens, Fla. | L, 10-28 | 63,932 | Travon McMillian (15-52-0) | Josh Jackson (20-32-197-0) | Cam Phillips (7-101-0) | Tremaine Edmunds (0) |
| Nov. 11 | #17/17 | at Georgia Tech* | ACC NETWORK | Atlanta, Ga. | 12:20 PM | | | | | |
| Nov. 18 | | Pitt* | TBA | Blacksburg, Va. | TBA | | | | | |
| Nov. 24 | | at Virginia* | TBA | Charlottesville, Va. | TBA | | | | | |

Rankings listed (AP/USA Today/CFP Ranking) HC - Homecoming * - ACC Game

| TEAM STATISTICS | HOKIES | OPPONEN |
|-------------------------------------|--------------------------|------------------------|
| SCORING | 293 | 12 |
| Points Per Game | 32.6 | 13. |
| Points Off Turnovers | 58 | 2 |
| FIRST DOWNS | 205 | 13 |
| Rushing | 83 | 5 |
| Passing | 105 | 6 |
| Penalty | 17 | 1 |
| RUSHING YARDAGE | 1542 | 110 |
| Yards gained rushing | 1742 | 139 |
| Yards lost rushing | 200 | 29 |
| Rushing Attempts | 405 | 32 |
| Average Per Rush | 3.8 | 3 |
| Average Per Game | 171.3 | 122 |
| TDs Rushing | 14 | |
| PASSING YARDAGE | 2329 | 160 |
| Comp-Att-Int | 177-286-6 | 113-250-1 |
| Average Per Pass | 8.1 | 6 |
| Average Per Catch | 13.2 | 14 |
| Average Per Game | 258.8 | 177 |
| TDs Passing | 18 | 1 |
| TOTAL OFFENSE | 3871 | 270 |
| Total Plays | 691 | 57 |
| Average Per Play | 5.6 | 4 |
| Average Per Game | 430.1 | 300 |
| KICK RETURNS: #-Yards | 14-348 | 9-17 |
| PUNT RETURNS: #-Yards | 32-382 | 4- |
| NT RETURNS: #-Yards | 10-231 | 6-9 |
| KICK RETURN AVERAGE | 24.9 | 19. |
| PUNT RETURN AVERAGE | 11.9 | 1. |
| NT RETURN AVERAGE | 23.1 | 16 |
| FUMBLES-LOST | 8-4 | 14- |
| PENALTIES-Yards | 43-396 | 68-50 |
| Average Per Game | 44.0 | 56 |
| PUNTS-Yards | 46-1969 | 73-293 |
| Average Per Punt | 42.8 | 40 |
| Net punt average | 41.4 | 34 |
| KICKOFFS-Yards | 58-3740 | 29-184 |
| Average Per Kick | 64.5 | 63 |
| Net kick average | 39.9 | 40 |
| TIME OF POSSESSION/Game | 32:21 | 27:3 |
| 3RD-DOWN Conversions | 55/141 | 34/13 |
| 3rd-Down Pct | 39% | 250 |
| 4TH-DOWN Conversions | 6/15 | 6/1 |
| 4th-Down Pct | 40% | 46 |
| SACKS BY-Yards | 21-153 | 17-10 |
| MISC YARDS | 21-133 | 37-10 |
| TOUCHDOWNS SCORED | 36 | 3 |
| FIELD GOALS-ATTEMPTS | 14-21 | 5. |
| ON-SIDE KICKS | 0-1 | 0. |
| RED-ZONE SCORES | | (12-17) 71 |
| RED-ZONE SCORES RED-ZONE TOUCHDOWNS | (34-41) 83% | |
| | (22-41) 54% | (7-17) 41 |
| | (35-35) 100% | (15-15) 100 |
| PAT-ATTEMPTS | _ , _ , | 40 |
| | 320336 5/64067 | 13976 3/4658 |

| SCORE BY QUARTERS | | | | | | | |
|-------------------|-----|-----|-----|-----|-------|--|--|
| | 1ST | 2ND | 3RD | 4TH | TOTAL | | |
| Virginia Tech | 48 | 94 | 96 | 55 | 293 | | |
| Opponents | 30 | 31 | 24 | 35 | 120 | | |

| RUSHING | | | | | | | | | |
|-------------------|----|-----|------|------|------|------|----|------|-------|
| NAME | GP | ATT | GAIN | LOSS | NET | AVG | TD | LONG | AVG/G |
| Travon McMillian | 9 | 91 | 413 | 8 | 405 | 4.5 | 2 | 23 | 45.0 |
| Deshawn McClease | 8 | 62 | 267 | 4 | 263 | 4.2 | 3 | 23 | 32.9 |
| Coleman Fox | 6 | 38 | 228 | 6 | 222 | 5.8 | 1 | 35 | 37.0 |
| Josh Jackson | 9 | 82 | 323 | 118 | 205 | 2.5 | 3 | 46 | 22.8 |
| Steven Peoples | 5 | 38 | 144 | 4 | 140 | 3.7 | 2 | 12 | 28.0 |
| AJ Bush | 3 | 13 | 119 | 3 | 116 | 8.9 | 0 | 34 | 38.7 |
| Jalen Holston | 8 | 41 | 120 | 7 | 113 | 2.8 | 2 | 10 | 14.1 |
| Sean Savoy | 9 | 20 | 101 | 18 | 83 | 4.2 | 1 | 17 | 9.2 |
| Kalil Pimpleton | 5 | 1 | 4 | 0 | 4 | 4.0 | 0 | 4 | 0.8 |
| Henri Murphy | 5 | 1 | 3 | 0 | 3 | 3.0 | 0 | 3 | 0.6 |
| James Clark | 6 | 3 | 11 | 9 | 2 | 0.7 | 0 | 8 | 0.3 |
| Hezekiah Grimsley | 8 | 1 | 1 | 0 | 1 | 1.0 | 0 | 1 | 0.1 |
| C.J. Carroll | 5 | 5 | 8 | 9 | -1 | -0.2 | 0 | 5 | -0.2 |
| TEAM | 9 | 9 | 0 | 14 | -14 | -1.6 | 0 | 0 | -1.6 |
| TOTAL | 9 | 405 | 1742 | 200 | 1542 | 3.8 | 14 | 46 | 171.3 |
| OPPONENTS | 9 | 324 | 1396 | 291 | 1105 | 3.4 | 4 | 64 | 122.8 |

| PASSING | | | | | | | | |
|----------------|----|--------|-------------|-------|------|----|------|-------|
| NAME | GP | EFFIC | ATT-CMP-INT | PCT | YDS | TD | LONG | AVG/G |
| Josh Jackson | 9 | 147.73 | 169-271-6 | 62.4 | 2229 | 17 | 70 | 247.7 |
| AJ Bush | 3 | 169.24 | 7-11-0 | 63.6 | 99 | 1 | 20 | 33.0 |
| TEAM | 9 | 0.00 | 0-2-0 | 0.0 | 0 | 0 | 0 | 0.0 |
| Oscar Bradburn | 9 | 108.40 | 1-1-0 | 100.0 | 1 | 0 | 1 | 0.1 |
| Cam Phillips | 9 | 0.00 | 0-1-0 | 0.0 | 0 | 0 | 0 | 0.0 |
| C.J. Carroll | 5 | 0.00 | 0-0-0 | 0.0 | 0 | 0 | 0 | 0.0 |
| TOTAL | 9 | 146.87 | 177-286-6 | 61.9 | 2329 | 18 | 70 | 258.8 |
| OPPONENTS | 9 | 104.16 | 113-250-10 | 45.2 | 1600 | 10 | 76 | 177.8 |

| RECEIVING NAME | GP | NO. | YDS | AVG | TD | LONG | AVG/G |
|-------------------|----|-----|------|------|----|------|-------|
| Cam Phillips | 9 | 58 | 793 | 13.7 | 6 | 45 | 88.1 |
| Sean Savoy | 9 | 34 | 427 | 12.6 | 4 | 53 | 47.4 |
| Eric Kumah | 9 | 13 | 136 | 10.5 | 1 | 23 | 15.1 |
| Dalton Keene | 9 | 10 | 167 | 16.7 | 0 | 40 | 18.6 |
| C.J. Carroll | 5 | 10 | 124 | 12.4 | 1 | 35 | 24.8 |
| Henri Murphy | 5 | 9 | 129 | 14.3 | 0 | 26 | 25.8 |
| Travon McMillian | 9 | 9 | 126 | 14.0 | 3 | 70 | 14.0 |
| Deshawn McClease | 8 | 8 | 57 | 7.1 | 0 | 24 | 7.1 |
| Chris Cunningham | 9 | 7 | 130 | 18.6 | 0 | 39 | 14.4 |
| James Clark | 6 | 6 | 80 | 13.3 | 0 | 34 | 13.3 |
| Coleman Fox | 6 | 5 | 33 | 6.6 | 0 | 20 | 5.5 |
| Steven Peoples | 5 | 4 | 79 | 19.8 | 2 | 43 | 15.8 |
| Samuel Denmark | 3 | 2 | 28 | 14.0 | 1 | 16 | 9.3 |
| Hezekiah Grimsley | 8 | 2 | 20 | 10.0 | 0 | 13 | 2.5 |
| TOTAL | 9 | 177 | 2329 | 13.2 | 18 | 70 | 258.8 |
| OPPONENTS | 9 | 113 | 1600 | 14.2 | 10 | 76 | 177.8 |

| 2017 STATISTICS | | | |
|----------------------|-----|-----|------|
| PUNT RETURNS NAME | NO. | YDS | AVO |
| Greg Stroman | 28 | 366 | 13. |
| C.J. Carroll | 2 | 4 | 2.0 |
| Bryce Watts | 1 | 5 | 5.0 |
| Deon Newsome | 1 | 7 | 7.0 |
| TOTAL | 32 | 382 | 11.9 |
| OPPONENTS | 4 | 4 | 1.0 |
| | | | |

| KICKOFF RETURNS NAME | NO. | YDS | AVG | TD | LONG |
|----------------------|-----|-----|------|----|------|
| Henri Murphy | 5 | 113 | 22.6 | 0 | 30 |
| James Clark | 5 | 130 | 26.0 | 0 | 44 |
| Travon McMillian | 4 | 105 | 26.2 | 0 | 31 |
| TOTAL | 14 | 348 | 24.9 | 0 | 44 |
| OPPONENTS | 9 | 177 | 19.7 | 0 | 33 |

| INTERCEPTIONS | | | | | |
|-------------------|-----|-----|------|----|------|
| NAME | NO. | YDS | AVG | TD | LONG |
| Greg Stroman | 2 | 11 | 5.5 | 0 | 10 |
| Terrell Edmunds | 2 | 70 | 35.0 | 0 | 55 |
| Reggie Floyd | 2 | 106 | 53.0 | 1 | 69 |
| Andrew Motuapuaka | 1 | 18 | 18.0 | 0 | 18 |
| Trevon Hill | 1 | 8 | 8.0 | 0 | 8 |
| Divine Deablo | 1 | 0 | 0.0 | 0 | 0 |
| Adonis Alexander | 1 | 18 | 18.0 | 0 | 18 |
| TOTAL | 10 | 231 | 23.1 | 1 | 69 |
| OPPONENTS | 6 | 96 | 16.0 | 1 | 45 |

| FUMBLE RETURNS NAME | NO. | YDS | AVG | TD | LONG |
|---------------------|-----|-----|------|----|------|
| Ricky Walker | 1 | 12 | 12.0 | 1 | 12 |
| TOTAL | 1 | 12 | 12.0 | 1 | 12 |
| OPPONENTS | 2 | 37 | 18.5 | 0 | 35 |

| PUNTING | | | | | | | | | |
|----------------|-----|------|------|------|----|----|-----|-----|------|
| NAME | NO. | YDS | AVG | LONG | TB | FC | 120 | 50+ | BLKD |
| Oscar Bradburn | 46 | 1969 | 42.8 | 54 | 3 | 25 | 18 | 9 | 0 |
| TOTAL | 46 | 1969 | 42.8 | 54 | 3 | 25 | 18 | 9 | 0 |
| OPPONENTS | 73 | 2937 | 40.2 | 58 | 2 | 29 | 11 | 12 | 2 |

| KICKOFFS NAME | NO. | YDS | AVG | ТВ | ОВ | RETN | NET | YDLN |
|------------------|-----|------|------|----|----|------|------|------|
| Joey Slye | 56 | 3610 | 64.5 | 50 | 0 | 136 | 39.7 | 25 |
| Brian Johnson | 2 | 130 | 65.0 | 0 | 0 | 41 | 44.5 | 20 |
| Total | 58 | 3740 | 64.5 | 50 | 0 | 177 | 39.9 | 25 |
| Opponents | 29 | 1843 | 63.6 | 13 | 2 | 348 | 40.3 | 24 |

| FIELD GOALS FIELD GOAL SEQUEN | CE BY PLAYER | | | | | | | | |
|----------------------------------|--------------|------|-------|-------|-------|-------|-------|----|-----|
| NAME | FGM-FGA | PCT | 01-19 | 20-29 | 30-39 | 40-49 | 50-99 | LG | BLK |
| Joey Slye | 14-21 | 66.7 | 0-0 | 5-6 | 6-8 | 1-4 | 2-3 | 50 | 1 |

| FIELD GOAL SEQUENCE BY GAME FG SEQUENCE | VIRGINIA TECH | OPPONENTS |
|---|-------------------|-----------|
| West Virginia | (25),38,32 | (34) |
| Delaware | (50),[46],51,(24) | 28 |
| East Carolina | (25),(34),(37) | (35),[47] |
| Old Dominion | 27,(31) | |
| Clemson | (43),45 | (23),41 |
| Boston College | (34),(29),(26) | 40,(32) |
| North Carolina | 47,(37) | - |
| Duke | (34) | (31) |
| Miami | (50) | |
| Georgia Tech | | |
| Pitt | | |
| Virginia | · | |

Numbers in (parentheses) indicate field goal was made. Numbers in [brackets] indicate field goal was blocked.

SCORING

TD

0 0 LONG 91

5 0

91

| | | | | | PAI | | | | |
|------------------|----|-------|-------|------|-----|------|-----|-----|---------------|
| NAME | TD | FGS | KICK | RUSH | RCV | PASS | DXP | SAF | POINTS |
| Joey Slye | 0 | 14-21 | 33-33 | 0-0 | 0 | 0-0 | 0 | 0 | 75 |
| Cam Phillips | 6 | 0-0 | 0-0 | 0-0 | 0 | 0-0 | 0 | 0 | 36 |
| Travon McMillian | 5 | 0-0 | 0-0 | 0-0 | 0 | 0-0 | 0 | 0 | 30 |
| Sean Savoy | 5 | 0-0 | 0-0 | 0-0 | 0 | 0-0 | 0 | 0 | 30 |
| Steven Peoples | 4 | 0-0 | 0-0 | 0-0 | 0 | 0-0 | 0 | 0 | 24 |
| Josh Jackson | 3 | 0-0 | 0-0 | 0-0 | 0 | 0-1 | 0 | 0 | 18 |
| Deshawn McClease | 3 | 0-0 | 0-0 | 0-0 | 0 | 0-0 | 0 | 0 | 18 |
| Greg Stroman | 2 | 0-0 | 0-0 | 0-0 | 0 | 0-0 | 0 | 0 | 12 |
| Jalen Holston | 2 | 0-0 | 0-0 | 0-0 | 0 | 0-0 | 0 | 0 | 12 |
| Ricky Walker | 1 | 0-0 | 0-0 | 0-0 | 0 | 0-0 | 0 | 0 | 6 |
| Eric Kumah | 1 | 0-0 | 0-0 | 0-0 | 0 | 0-0 | 0 | 0 | 6 |
| C.J. Carroll | 1 | 0-0 | 0-0 | 0-0 | 0 | 0-0 | 0 | 0 | 6 |
| Samuel Denmark | 1 | 0-0 | 0-0 | 0-0 | 0 | 0-0 | 0 | 0 | 6 |
| Reggie Floyd | 1 | 0-0 | 0-0 | 0-0 | 0 | 0-0 | 0 | 0 | 6 |
| Coleman Fox | 1 | 0-0 | 0-0 | 0-0 | 0 | 0-0 | 0 | 0 | 6 |
| Brian Johnson | 0 | 0-0 | 2-2 | 0-0 | 0 | 0-0 | 0 | 0 | 2 |
| TOTAL | 36 | 14-21 | 35-35 | 0-0 | 0 | 0-1 | 0 | 0 | 293 |
| OPPONENTS | 15 | 5-9 | 15-15 | 0-0 | 0 | 0-0 | 0 | 0 | 120 |
| | | | | | | | | | |

| ALL-PURPOSE NAME | G | RUSH | REC | PR | KOR | IR | TOT | AVG/G |
|---------------------|---|------|------|-----|-----|-----|------|-------|
| Cam Phillips | 9 | 0 | 793 | 0 | 0 | 0 | 793 | 88.1 |
| Travon McMillian | 9 | 405 | 126 | 0 | 105 | 0 | 636 | 70.7 |
| Sean Savoy | 9 | 83 | 427 | 0 | 0 | 0 | 510 | 56.7 |
| Greg Stroman | 9 | 0 | 0 | 366 | 0 | 11 | 377 | 41.9 |
| Deshawn McClease | 8 | 263 | 57 | 0 | 0 | 0 | 320 | 40.0 |
| Coleman Fox | 6 | 222 | 33 | 0 | 0 | 0 | 255 | 42.5 |
| Henri Murphy | 5 | 3 | 129 | 0 | 113 | 0 | 245 | 49.0 |
| Steven Peoples | 5 | 140 | 79 | 0 | 0 | 0 | 219 | 43.8 |
| James Clark | 6 | 2 | 80 | 0 | 130 | 0 | 212 | 35.3 |
| Josh Jackson | 9 | 205 | 0 | 0 | 0 | 0 | 205 | 22.8 |
| Dalton Keene | 9 | 0 | 167 | 0 | 0 | 0 | 167 | 18.6 |
| Eric Kumah | 9 | 0 | 136 | 0 | 0 | 0 | 136 | 15.1 |
| Chris Cunningham | 9 | 0 | 130 | 0 | 0 | 0 | 130 | 14.4 |
| C.J. Carroll | 5 | -1 | 124 | 4 | 0 | 0 | 127 | 25.4 |
| AJ Bush | 3 | 116 | 0 | 0 | 0 | 0 | 116 | 38.7 |
| Jalen Holston | 8 | 113 | 0 | 0 | 0 | 0 | 113 | 14.1 |
| Reggie Floyd | 9 | 0 | 0 | 0 | 0 | 106 | 106 | 11.8 |
| Terrell Edmunds | 9 | 0 | 0 | 0 | 0 | 70 | 70 | 7.8 |
| Samuel Denmark | 3 | 0 | 28 | 0 | 0 | 0 | 28 | 9.3 |
| Hezekiah Grimsley | 8 | 1 | 20 | 0 | 0 | 0 | 21 | 2.6 |
| Adonis Alexander | 7 | 0 | 0 | 0 | 0 | 18 | 18 | 2.6 |
| Andrew Motuapuaka | 9 | 0 | 0 | 0 | 0 | 18 | 18 | 2.0 |
| Trevon Hill | 9 | 0 | 0 | 0 | 0 | 8 | 8 | 0.9 |
| Deon Newsome | 9 | 0 | 0 | 7 | 0 | 0 | 7 | 0.8 |
| Bryce Watts | 9 | 0 | 0 | 5 | 0 | 0 | 5 | 0.6 |
| Kalil Pimpleton | 5 | 4 | 0 | 0 | 0 | 0 | 4 | 0.8 |
| TEAM | 9 | -14 | 0 | 0 | 0 | 0 | -14 | -1.6 |
| TOTAL | 9 | 1542 | 2329 | 382 | 348 | 231 | 4832 | 536.9 |
| OPPONENTS | 9 | 1105 | 1600 | 4 | 177 | 96 | 2982 | 331.3 |

| TOTAL | OFFENSE |
|-------|----------------|
| NAME | |

| NAME | G | PLAYS | RUSH | PASS | TOTAL | AVG/G |
|-------------------|---|-------|------|------|-------|-------|
| Josh Jackson | 9 | 353 | 205 | 2229 | 2434 | 270.4 |
| Travon McMillian | 9 | 91 | 405 | 0 | 405 | 45.0 |
| Deshawn McClease | 8 | 62 | 263 | 0 | 263 | 32.9 |
| Coleman Fox | 6 | 38 | 222 | 0 | 222 | 37.0 |
| AJ Bush | 3 | 24 | 116 | 99 | 215 | 71.7 |
| Steven Peoples | 5 | 38 | 140 | 0 | 140 | 28.0 |
| Jalen Holston | 8 | 41 | 113 | 0 | 113 | 14.1 |
| Sean Savoy | 9 | 20 | 83 | 0 | 83 | 9.2 |
| Kalil Pimpleton | 5 | 1 | 4 | 0 | 4 | 0.8 |
| Henri Murphy | 5 | 1 | 3 | 0 | 3 | 0.6 |
| James Clark | 6 | 3 | 2 | 0 | 2 | 0.3 |
| Oscar Bradburn | 9 | 1 | 0 | 1 | 1 | 0.1 |
| Hezekiah Grimsley | 8 | 1 | 1 | 0 | 1 | 0.1 |
| C.J. Carroll | 5 | 5 | -1 | 0 | -1 | -0.2 |
| TEAM | 9 | 11 | -14 | 0 | -14 | -1.6 |
| TOTAL | 9 | 691 | 1542 | 2329 | 3871 | 430.1 |
| OPPONENTS | 9 | 574 | 1105 | 1600 | 2705 | 300.6 |

| 20 | 017 DEFENS | IVE STA | TISTICS | | | | | | | | | | | |
|-----|-------------------|---------|---------|--------|-------|----------|----------|---------|----------|-----|--------|----|------|--------|
| | | | TA | ACKLES | | | SACKS | F | PASS DEF | | | | BLKD | |
| NO. | NAME | GP-GS | SOLO | AST | TOTAL | TFL/YDS | NO-YARDS | INT-YDS | BRUP | QBH | FR-YDS | FF | KICK | SAFETY |
| 49 | Tremaine Edmunds | 9-9 | 38 | 39 | 77 | 7.5-34 | 2.5-23 | | 2 | 2 | | 3 | | |
| 54 | Andrew Motuapuaka | 9-9 | 29 | 34 | 63 | 8.0-16 | 2.5-8 | 1-18 | 3 | 5 | 1-0 | 1 | | |
| 6 | Mook Reynolds | 9-9 | 35 | 24 | 59 | 9.0-35 | 1.5-12 | | 1 | 4 | | 1 | | |
| 22 | Terrell Edmunds | 9-9 | 28 | 28 | 56 | 2.0-15 | 1.5-15 | 2-70 | 3 | 1 | | | | |
| 21 | Reggie Floyd | 9-9 | 28 | 23 | 51 | 1.5-4 | | 2-106 | 1 | 2 | | 1 | | |
| 94 | Trevon Hill | 9-9 | 16 | 19 | 35 | 6.5-43 | 3.5-31 | 1-8 | | 6 | 2-0 | 1 | | |
| 8 | Ricky Walker | 9-9 | 13 | 19 | 32 | 8.0-29 | 2.5-18 | | 1 | 6 | 1-12 | | | |
| 4 | Tim Settle | 9-9 | 15 | 13 | 28 | 10.5-34 | 3.0-15 | | 1 | 2 | | | 1 | |
| 36 | Adonis Alexander | 7-2 | 20 | 2 | 22 | 2.0-8 | 1.0-7 | 1-18 | 4 | | | 1 | | |
| 99 | Vinny Mihota | 9-9 | 7 | 13 | 20 | 3.5-16 | 1.5-10 | | | 1 | | | | |
| 31 | Brandon Facyson | 9-7 | 10 | 5 | 15 | 2.0-5 | | | 3 | | | | | |
| 55 | Jarrod Hewitt | 8-0 | 4 | 7 | 11 | 2.0-4 | | | | 1 | 1-0 | | | |
| 11 | Houshun Gaines | 8-0 | 6 | 4 | 10 | 2.0-10 | 1.0-9 | | 1 | 2 | | | | |
| 24 | Anthony Shegog | 9-0 | 5 | 3 | 8 | | | | 1 | 2 | | | | |
| 3 | Greg Stroman | 9-9 | 3 | 5 | 8 | | | 2-11 | 8 | | | | | |
| 7D | Divine Deablo | 4-0 | 6 | 2 | 8 | 1.5-6 | 0.5-5 | 1-0 | 3 | | | | | |
| 25 | Sean Huelskamp | 9-0 | 3 | 2 | 5 | | | | | 1 | | | | |
| 20 | Deon Newsome | 9-0 | 2 | 2 | 4 | | | | 1 | | | | 1 | |
| 28 | Bryce Watts | 9-0 | 3 | 1 | 4 | | | | 1 | | | | | |
| 4D | Emmanuel Belmar | 9-0 | 2 | 2 | 4 | 1.0-1 | | | | 2 | | | | |
| 43 | Xavier Burke | 6-0 | | 3 | 3 | 0.5-1 | | | | 1 | | | | |
| 46 | Joey Slye | 9-0 | 1 | 1 | 2 | | | | | | | | | |
| 96 | Jimmie Taylor | 5-0 | 1 | 1 | 2 | 0.5-1 | | | | | | | | |
| 9D | Khalil Ladler | 9-0 | 1 | 1 | 2 | 1.5-1 | | | | | | 1 | 1 | |
| 34 | Travon McMillian | 9-8 | 2 | | 2 | | | | | | | | | |
| 29 | Dalton Keene | 9-8 | | 2 | 2 | | | | | | | | | |
| 26 | Jovonn Quillen | 7-0 | 1 | 1 | 2 | | | | 1 | | | | | |
| 40 | Trey Skeens | 4-0 | | 1 | 1 | | | | | | | | | |
| 69 | Yosuah Nijman | 8-8 | | 1 | 1 | | | | | | | | | |
| 67 | Parker Osterloh | 3-1 | 1 | | 1 | | | | | | | | | |
| 7 | Devon Hunter | 7-0 | | 1 | 1 | | | | | | | | | |
| 9 | Drake Deluliis | 1-0 | | 1 | 1 | | | | | | | | | |
| 4R | Dylan Rivers | 3-0 | | 1 | 1 | | | | | | | | | |
| 17 | Josh Jackson | 9-9 | 1 | | 1 | | | | | | | | | |
| 18 | Raymon Minor | 3-0 | | 1 | 1 | 0.5-1 | | | | | | | | |
| | TOTAL | 9-0 | 281 | 262 | 543 | 70-264 | 21-153 | 10-231 | 35 | 38 | 5-12 | 9 | 3 | |
| | OPPONENTS | 9-0 | 369 | 394 | 763 | 53.0-185 | 17-103 | 6-96 | 31 | 30 | 4-37 | 4 | 1 | |

| RUSHING TACKLES NAME | TOTAL |
|----------------------|----------------------------|
| Tremaine Edmunds | 65 |
| Andrew Motuapuaka | 50 |
| Reggie Floyd | 37 |
| Terrell Edmunds | 35 |
| Mook Reynolds | 33 |
| Trevon Hill | 30 |
| Ricky Walker | 27 |
| Tim Settle | 24 |
| Vinny Mihota | 15 |
| Jarrod Hewitt | 10 |
| Adonis Alexander | 8 |
| Brandon Facyson | 8 |
| Houshun Gaines | 7 |
| Anthony Shegog | 5 |
| Greg Stroman | 4 |
| Emmanuel Belmar | 4 |
| Xavier Burke | 3 |
| Sean Huelskamp | 3 |
| Jimmie Taylor | 2 |
| Deon Newsome | 3 3 2 2 2 2 |
| Divine Deablo | 2 |
| Dylan Rivers | 1 |
| Devon Hunter | 1 |
| Raymon Minor | 1 |
| Khalil Ladler | 1 |
| Trey Skeens | 1 |
| Dalton Keene | 1 |
| Bryce Watts | 1 |
| TOTALS | 381 |

| PASSING TACKLES NAME | TOTAL |
|----------------------|-------|
| Mook Reynolds | 22 |
| Terrell Edmunds | 17 |
| Reggie Floyd | 13 |
| Adonis Alexander | 12 |
| Tremaine Edmunds | 8 |
| Andrew Motuapuaka | 8 |
| Brandon Facyson | 6 |
| Greg Stroman | 4 |
| Divine Deablo | 4 |
| Houshun Gaines | 2 |
| Ricky Walker | 2 |
| Vinny Mihota | 2 |
| Trevon Hill | 1 |
| Jarrod Hewitt | 1 |
| Drake Deluliis | 1 |
| TOTALS | 103 |

| SPECIAL TEAN | IS TA | | ES PUNT |
|-------------------|-------|----|------------|
| Bryce Watts | 3 | 1 | 2 |
| Anthony Shegog | 3 | 1 | 2 |
| Jovonn Quillen | 2 | 2 | 0 |
| Sean Huelskamp | 2 | 1 | 1 |
| Deon Newsome | 2 | 1 | 1 |
| Terrell Edmunds | 2 | 2 | 0 |
| Joey Slye | 2 | 2 | 0 |
| Brandon Facyson | 1 | 0 | 1 |
| Divine Deablo | 1 | 0 | 1 |
| Andrew Motuapuaka | 1 | 0 | 1 |
| TOTALS | 19 | 10 | 9 |

HOKIES ON COIN FLIPS Virginia Tech is 5-4 in coin tosses this season.

| GAME | FLIP | SCORE |
|----------------|------|----------|
| West Virginia | WON | W, 31-24 |
| Delaware | WON | W, 27-0 |
| East Carolina | WON | W, 64-17 |
| Old Dominion | LOST | W, 38-0 |
| Clemson | LOST | L, 17-31 |
| Boston College | WON | W, 23-10 |
| North Carolina | LOST | W, 59-7 |
| Duke | WON | W, 24-3 |
| Miami | LOST | L, 10-28 |
| Georgia Tech | | |
| Pitt | | |
| Virginia | | |
| | | |

| HOKIES ON OPENING OFFENSIVE DRIVES GAME 1ST HALF 2ND HALF | | | | | | |
|---|---|--|--|--|--|--|
| 1ST HALF | 2ND HALF | | | | | |
| Punt | Punt | | | | | |
| Punt | Punt | | | | | |
| TOUCHDOWN | TOUCHDOWN | | | | | |
| Missed FG | TOUCHDOWN | | | | | |
| Punt | Fumble | | | | | |
| INTERCEPTION | FIELD GOAL | | | | | |
| Missed FG | TOUCHDOWN | | | | | |
| Downs | Downs | | | | | |
| Punt | TOUCHDOWN | | | | | |
| | | | | | | |
| | | | | | | |
| | | | | | | |
| | Punt Punt TOUCHDOWN Missed FG Punt INTERCEPTION Missed FG Downs | | | | | |

| GAME | 1ST HALF | 2ND HALF |
|----------------|------------|--------------|
| West Virginia | Punt | FIELD GOAL |
| Delaware | Punt | INTERCEPTION |
| East Carolina | TOUCHDOWN | Punt |
| Old Dominion | Downs | Punt |
| Clemson | FIELD GOAL | Punt |
| Boston College | Punt | Punt |
| North Carolina | Punt | INTERCEPTION |
| Duke | Punt | Punt |
| Miami | Downs | INTERCEPTION |
| Georgia Tech | | |
| Pitt | | |
| Virginia | | |

BIG PLAYS (MORE THAN 20 YARDS)

| 20-YA | RD P | PLUS PLAYS PLAYER(S) | OPPONENT |
|-------|-------|------------------------------------|----------------|
| *91 | PR | Greg Stroman | North Carolina |
| *70 | Pass | Travon McMillian from Josh Jackson | East Carolina |
| *69 | INT | Reggie Floyd | North Carolina |
| *61 | PR | Greg Stroman | Delaware |
| 55 | INT | Terrell Edmunds | Delaware |
| *53 | Pass | Sean Savoy from Josh Jackson | Boston College |
| 46 | Rush | Josh Jackson | West Virginia |
| 46 | Pass | Sean Savoy from Josh Jackson | Boston College |
| *45 | Pass | Cam Phillips from Josh Jackson | East Carolina |
| 44 | KR | James Clark | West Virginia |
| *43 | Pass | Steven Peoples from Josh Jackson | Old Dominion |
| 43 | PR | Greg Stroman | Clemson |
| 40 | Pass | Dalton Keene from Josh Jackson | Duke |
| 39 | Pass | | |
| 38 | | Chris Cunningham from Josh Jackson | West Virginia |
| 37 | Pass | Sean Savoy from Josh Jackson | Delaware |
| | | Reggie Floyd | Miami |
| 35 | Pass | C.J. Carroll from Josh Jackson | Clemson |
| 35 | Rush | Coleman Fox | North Carolina |
| 34 | Pass | James Clark from Josh Jackson | East Carolina |
| 34 | Rush | AJ Bush | East Carolina |
| 33 | Pass | Dalton Keene from Josh Jackson | North Carolina |
| *32 | Pass | Cam Phillips from Josh Jackson | West Virginia |
| 32 | Pass | Cam Phillips from Josh Jackson | Miami |
| 31 | KR | Travon McMillian | Duke |
| *31 | Pass | Cam Phillips from Josh Jackson | East Carolina |
| 30 | KR | Henri Murphy | Old Dominion |
| *30 | Pass | Sean Savoy from Josh Jackson | Clemson |
| 29 | Pass | Dalton Keene from Josh Jackson | Boston College |
| 29 | Pass | C.J. Carroll from Josh Jackson | Delaware |
| 29 | KR | Travon McMillian | Miami |
| 29 | Pass | Cam Phillips from Josh Jackson | Old Dominion |
| *28 | Pass | Cam Phillips from Josh Jackson | Delaware |
| 28 | Pass | Cam Phillips from Josh Jackson | West Virginia |
| 28 | Pass | Cam Phillips from Josh Jackson | West Virginia |
| 27 | Pass | Cam Phillips from Josh Jackson | Miami |
| 27 | Pass | Travon McMillian from Josh Jackson | Duke |
| *26 | Pass | Sean Savoy from Josh Jackson | Duke |
| 26 | Pass | Chris Cunningham from Josh Jackson | Old Dominion |
| 26 | Pass | Henri Murphy from Josh Jackson | Boston College |
| 25 | KR | Travon McMillian | Miami |
| 25 | KR | James Clark | West Virginia |
| 24 | Pass | Deshawn McClease from Josh Jackson | Old Dominion |
| 24 | KR | James Clark | West Virginia |
| 24 | KR | Henri Murphy | Clemson |
| 24 | Rush | AJ Bush | East Carolina |
| 23 | Pass | Cam Phillips from Josh Jackson | Old Dominion |
| 23 | Pass | Cam Phillips from Josh Jackson | Old Dominion |
| *23 | Rush | Travon McMillian | Boston College |
| 23 | Pass | Eric Kumah from Josh Jackson | Boston College |
| 23 | Rush | Deshawn McClease | Duke |
| 23 | Pass | Sean Savoy from Josh Jackson | North Carolina |
| 22 | Pass | Cam Phillips from Josh Jackson | West Virginia |
| 22 | KR | Henri Murphy | Clemson |
| 22 | Pass | C.J. Carroll from Josh Jackson | Delaware |
| | 1"455 | O.J. Oditoli itotti josti jackson | Delaware |

| YARDS | TYPE | PLAYER(S) | OPPONENT |
|-------|------|------------------------------------|----------------|
| 22 | Pass | Cam Phillips from Josh Jackson | Delaware |
| 22 | Pass | Sean Savoy from Josh Jackson | West Virginia |
| 21 | Pass | Chris Cunningham from Josh Jackson | Duke |
| 21 | Pass | Chris Cunningham from Josh Jackson | Duke |
| 21 | KR | Henri Murphy | Clemson |
| 21 | Rush | Coleman Fox | Old Dominion |
| 21 | KR | James Clark | East Carolina |
| 21 | Pass | Cam Phillips from Josh Jackson | Clemson |
| 20 | Pass | Coleman Fox from AJ Bush | North Carolina |
| 20 | PR | Greg Stroman | Miami |
| 20 | KR | Travon McMillian | Duke |
| 20 | Pass | Henri Murphy from Josh Jackson | Clemson |
| 20 | Pass | Dalton Keene from Josh Jackson | Boston College |
| | | | |

^{*} touchdown scored on play

VT LONG PLAYS BY THE NUMBERS

| LONG PLAYS BY YARDS | NO. | TD |
|---------------------|-----|----|
| 100+ | 0 | 0 |
| 90-99 | 1 | 1 |
| 80-89 | 0 | 0 |
| 70-79 | 1 | 1 |
| 60-69 | 2 | 2 |
| 50-59 | 2 | 1 |
| 40-49 | 7 | 2 |
| 30-39 | 14 | 3 |
| 20-29 | 40 | 3 |

| LONG PLAYS BY TYPE | NO. | TD |
|--------------------|-----|----|
| Rushing | 7 | 1 |
| Passing | 41 | 9 |
| Punt returns | 4 | 2 |
| Kick returns | 12 | 0 |
| Interceptions | 3 | 1 |
| Fumble returns | 0 | 0 |
| Other | 0 | 0 |
| TOTAL | 67 | 13 |

20-YARD PLUS BY PLAYER

| PLAYER | NO. | TD | R | Р | KR | PR | IR | FR |
|------------------|-----|----|---|----|----|----|----|----|
| Cam Phillips | 14 | 4 | 0 | 14 | 0 | 0 | 0 | 0 |
| Sean Savoy | 7 | 3 | 0 | 7 | 0 | 0 | 0 | 0 |
| Travon McMillian | 7 | 2 | 1 | 2 | 4 | 0 | 0 | 0 |
| Henri Murphy | 6 | 0 | 0 | 2 | 4 | 0 | 0 | 0 |
| James Clark | 5 | 0 | 0 | 1 | 4 | 0 | 0 | 0 |
| Greg Stroman | 4 | 2 | 0 | 0 | 0 | 4 | 0 | 0 |
| Chris Cunningham | 4 | 0 | 0 | 4 | 0 | 0 | 0 | 0 |
| Dalton Keene | 4 | 0 | 0 | 4 | 0 | 0 | 0 | 0 |
| C.J. Carroll | 3 | 0 | 0 | 3 | 0 | 0 | 0 | 0 |
| Coleman Fox | 3 | 0 | 2 | 1 | 0 | 0 | 0 | 0 |
| Reggie Floyd | 2 | 1 | 0 | 0 | 0 | 0 | 2 | 0 |
| Deshawn McClease | 2 | 0 | 1 | 1 | 0 | 0 | 0 | 0 |
| AJ Bush | 2 | 0 | 2 | 0 | 0 | 0 | 0 | 0 |
| Steven Peoples | 1 | 1 | 0 | 1 | 0 | 0 | 0 | 0 |
| Terrell Edmunds | 1 | 0 | 0 | 0 | 0 | 0 | 1 | 0 |
| Josh Jackson | 1 | 0 | 1 | 0 | 0 | 0 | 0 | 0 |
| Eric Kumah | 1 | 0 | 0 | 1 | 0 | 0 | 0 | 0 |
| TOTAL | 67 | 13 | 7 | 41 | 12 | 4 | 3 | 0 |

VIRGINIA TECH'S LONGEST PLAYS OF THE YEAR

| Rushing | 46 | Josh Jackson vs West Virginia (9/3/2017) |
|---|----------------------------|---|
| Rushing TD | 23 | Travon McMillian vs Boston College (10/7/2017) |
| Passing | 70 | Travon McMillian from Josh Jackson vs. East Carolina (9/16/2017) |
| Passing TD | 70 | Travon McMillian from Josh Jackson vs. East Carolina (9/16/2017) |
| Punt Return | 91 | Greg Stroman vs North Carolina (10/21/2017) |
| Kick Return | 44 | James Clark vs West Virginia (9/3/2017) |
| INT Return | 69 | Reggie Floyd vs North Carolina (10/21/2017) |
| Fumble Return | 12 | Ricky Walker vs North Carolina (10/21/2017) |
| Punt | 54 | Oscar Bradburn vs West Virginia (9/3/2017) |
| Field Goal | 50 | Joey Slye vs Miami (11/4/2017) |
| | | Joey Slye vs Delaware (9/9/2017) |
| Punt Return Kick Return INT Return Fumble Return Punt | 91 44 69 12 54 | Greg Stroman vs North Carolina (10/21/2017) James Clark vs West Virginia (9/3/2017) Reggie Floyd vs North Carolina (10/21/2017) Ricky Walker vs North Carolina (10/21/2017) Oscar Bradburn vs West Virginia (9/3/2017) Joey Slye vs Miami (11/4/2017) |

MONEY PLAYS (PLAYS RESULTING IN A 1ST DOWN OR TD)

| RUSHERS | 1ST | TD | NO. | ATT |
|------------------|-----|----|-----|-----|
| Travon McMillian | 19 | 2 | 20 | 91 |
| Josh Jackson | 18 | 3 | 20 | 66 |
| Deshawn McClease | 12 | 3 | 14 | 62 |
| Coleman Fox | 11 | 1 | 12 | 38 |
| Steven Peoples | 6 | 2 | 8 | 38 |
| Jalen Holston | 6 | 2 | 8 | 41 |
| Sean Savoy | 6 | 1 | 7 | 20 |
| AJ Bush | 4 | 0 | 4 | 13 |
| James Clark | 1 | 0 | 1 | 3 |
| TOTALS | 83 | 14 | 94 | 388 |
| 1st DOWN TOTALS | 22 | 4 | 26 | 193 |
| 2nd DOWN TOTALS | 34 | 7 | 39 | 136 |
| 3rd DOWN TOTALS | 23 | 2 | 25 | 53 |
| 4th DOWN TOTALS | 4 | 1 | 4 | 6 |

| | / | | | |
|-------------------|-----|----|-----|-------------|
| RECEIVERS | 1ST | TD | NO. | ATT |
| Cam Phillips | 38 | 6 | 38 | 58 |
| Sean Savoy | 16 | 4 | 17 | 34 |
| Eric Kumah | 9 | 1 | 10 | 13 |
| Dalton Keene | 7 | 0 | 7 | 10 |
| Henri Murphy | 6 | 0 | 6 | 9 |
| C.J. Carroll | 5 | 1 | 6 | 10 |
| Chris Cunningham | 5 | 0 | 5 | 7 |
| Travon McMillian | 3 | 3 | 5 | 9 4 |
| Steven Peoples | 4 | 2 | 4 | 4 |
| James Clark | 4 | 0 | 4 | 6 |
| Deshawn McClease | 3 | 0 | 3 | 8 |
| Coleman Fox | 2 | 0 | 2 | 5 2 2 |
| Samuel Denmark | 2 | 1 | 2 | 2 |
| Hezekiah Grimsley | 1 | 0 | 1 | 2 |
| TOTALS | 105 | 18 | 110 | 177 |
| | | | | |
| 1st DOWN TOTALS | 43 | 6 | 43 | 69 |
| | | | | |
| 2nd DOWN TOTALS | 32 | 7 | 35 | 60 |
| | | | | |
| 3rd DOWN TOTALS | 28 | 4 | 30 | 43 |
| | | | | |
| 4th DOWN TOTALS | 2 | 1 | 2 | 5 |

DRIVE START AVERAGES OPPONENTS OBTAINED AVG AVG Kickoff 29 27.5 59 25.5 Punt 73 34.5 46 19.7 Field goal 4 24.0 7 36.0 Fumble 5 78.6 4 46.5 Interception 10 62.0 6 53.0 Downs 23.2 8 All drives

Punts

Punting Avg

Punts inside 20

Long Punt Return

Long Punt

SUPERLATIVES

| Varida Diri-li-li- | 17 | Travon McMillian at Boston College (Oct 07, 2017) |
|-----------------------------------|------------|--|
| Yards Rushing TD Rushes | 101 | Josh Jackson vs West Virginia (Sep 03, 2017) Travon McMillian vs West Virginia (Sep 03, 2017) |
| TD Rusnes | - 1 | Deshawn McClease vs West Virginia (Sep 03, 2017) |
| | | Josh Jackson vs West Virginia (Sep 03, 2017) |
| | | Jalen Holston at East Carolina (Sep 16, 2017) |
| | | Coleman Fox at East Carolina (Sep 16, 2017) |
| | | Steven Peoples at East Carolina (Sep 16, 2017) |
| | | Deshawn McClease vs Old Dominion (Sep 23, 2017) |
| | | Steven Peoples vs Old Dominion (Sep 23, 2017) |
| | | Sean Savoy vs Clemson (Sep 30, 2017) |
| | | Travon McMillian at Boston College (Oct 07, 2017) |
| | | Jalen Holston vs North Carolina (Oct 21, 2017) Josh Jackson vs Duke (Oct 28, 2017) |
| | | Deshawn McClease vs Duke (Oct 28, 2017) |
| | | Josh Jackson at Miami (Nov 04, 2017) |
| Long Rush | 46 | Josh Jackson vs West Virginia (Sep 03, 2017) |
| Pass attempts | 44 | Josh Jackson vs Clemson (Sep 30, 2017) |
| Pass completions | 29 | Josh Jackson vs Clemson (Sep 30, 2017) |
| Yards Passing | 372 | Josh Jackson at East Carolina (Sep 16, 2017) |
| TD Passes | 5 | Josh Jackson at East Carolina (Sep 16, 2017) |
| Long Pass | 70 | Josh Jackson at East Carolina (Sep 16, 2017) |
| Receptions | 14 | Cam Phillips at East Carolina (Sep 16, 2017) |
| Yards Receiving TD Receptions | 189 3 | Cam Phillips at East Carolina (Sep 16, 2017) |
| Long Reception | 70 | Cam Phillips at East Carolina (Sep 16, 2017) Travon McMillian at East Carolina (Sep 16, 2017) |
| Field Goals | 3 | Joey Slye at East Carolina (Sep 16, 2017) |
| ricia acais | | Joey Slye at Boston College (Oct 07, 2017) |
| Long Field Goal | 50 | Joey Slye vs Delaware (Sep 09, 2017) |
| | | Joey Slye at Miami (Nov 04, 2017) |
| Punts | 8 | Oscar Bradburn vs West Virginia (Sep 03, 2017) |
| Punting Avg | 46.5 | * : * : : |
| Long Punt | 54 | Oscar Bradburn vs West Virginia (Sep 03, 2017) |
| Punts inside 20 | 4 | Oscar Bradburn vs North Carolina (Oct 21, 2017) |
| | | Oscar Bradburn vs Duke (Oct 28, 2017) |
| Long Punt Return | 91 | Greg Stroman vs North Carolina (Oct 21, 2017) |
| Long Kickoff Return | 44 | James Clark vs West Virginia (Sep 03, 2017) |
| Tackles | 14 | Tremaine Edmunds vs Delaware (Sep 09, 2017) |
| Sacks | 1.5 | Tremaine Edmunds vs Delaware (Sep 09, 2017) |
| Tables Faultes | 4.0 | Ricky Walker vs North Carolina (Oct 21, 2017) |
| Tackles For Loss Interceptions | 4.0 | Tremaine Edmunds vs Delaware (Sep 09, 2017) Trevon Hill vs West Virginia (Sep 03, 2017) |
| interceptions | ' | Terrell Edmunds vs Delaware (Sep 09, 2017) |
| | | Greg Stroman at East Carolina (Sep 16, 2017) |
| | | Divine Deablo vs Old Dominion (Sep 23, 2017) |
| | | Andrew Motuapuaka vs North Carolina (Oct 21, 2017) |
| | | Reggie Floyd vs North Carolina (Oct 21, 2017) |
| | | Terrell Edmunds vs Duke (Oct 28, 2017) |
| | | Adonis Alexander at Miami (Nov 04, 2017) |
| | | Reggie Floyd at Miami (Nov 04, 2017) Greg Stroman at Miami (Nov 04, 2017) |
| | | Greg Stroman at Milanii (1407 04, 2017) |
| VIRGINIA TECH | GAN | |
| Rushes | 62 | at East Carolina (Sep 16, 2017) |
| Yards Rushing | 287 | at East Carolina (Sep 16, 2017) |
| Yards Per Rush TD Rushes | 5.2 | vs West Virginia (Sep 03, 2017) vs West Virginia (Sep 03, 2017) |
| I Nusiles | 3 | at East Carolina (Sep 16, 2017) |
| Pass attempts | 45 | vs Clemson (Sep 30, 2017) |
| Pass completions | 30 | vs Clemson (Sep 30, 2017) |
| Yards Passing | 388 | at East Carolina (Sep 16, 2017) |
| Yards Per Pass | 11.8 | at East Carolina (Sep 16, 2017) |
| TD Passes | 5 | at East Carolina (Sep 16, 2017) |
| Total Plays | 95 | at East Carolina (Sep 16, 2017) |
| Total Offense | 675 | at East Carolina (Sep 16, 2017) |
| Yards Per Play | 7.1 | at East Carolina (Sep 16, 2017) |
| Points | 64 | at East Carolina (Sep 16, 2017) |
| Sacks By First Downs | 34 | vs North Carolina (Oct 21, 2017) at East Carolina (Sep 16, 2017) |
| Penalties | 9 | at Boston College (Oct 07, 2017) |
| Penalty Yards | 69 | at East Carolina (Sep 16, 2017) |
| Turnovers | 4 | at Miami (Nov 04, 2017) |
| | | |
| Interceptions By | 3 | at Miami (Nov 04, 2017) |

8 vs West Virginia (Sep 03, 2017)

46.5 vs West Virginia (Sep 03, 2017)

54 vs West Virginia (Sep 03, 2017)

4 vs North Carolina (Oct 21, 2017) vs Duke (Oct 28, 2017)

91 vs North Carolina (Oct 21, 2017)

| MOST BY AN | | |
|---------------------|------|--|
| Rushes | 19 | K. BRYANT, vs Clemson (Sep 30, 2017) |
| Yards Rushing | 106 | Crawford, J, vs West Virginia (Sep 03, 2017) |
| TD Rushes | 1 | FULLER, vs Clemson (Sep 30, 2017) |
| | | FEASTER, vs Clemson (Sep 30, 2017) |
| | | Rosier, M, at Miami (Nov 04, 2017) |
| | | Homer, T, at Miami (Nov 04, 2017) |
| Long Rush | 64 | Homer, T, at Miami (Nov 04, 2017) |
| Pass attempts | 53 | Grier, Will, vs West Virginia (Sep 03, 2017) |
| Pass completions | 31 | Grier, Will, vs West Virginia (Sep 03, 2017) |
| Yards Passing | 371 | Grier, Will, vs West Virginia (Sep 03, 2017) |
| TD Passes | 3 | Grier, Will, vs West Virginia (Sep 03, 2017) |
| Long Pass | 76 | MINSHEW, Grdnr, at East Carolina (Sep 16, 2017) |
| Receptions | 13 | Jennings Jr., G, vs West Virginia (Sep 03, 2017) |
| Yards Receiving | 189 | Jennings Jr., G, vs West Virginia (Sep 03, 2017) |
| TD Receptions | 2 | Sills V, David, vs West Virginia (Sep 03, 2017) |
| Long Reception | 76 | BROWN, Trevon, at East Carolina (Sep 16, 2017) |
| Field Goals | 1 | Molina, Mike, vs West Virginia (Sep 03, 2017) |
| | | VERITY, Jake, at East Carolina (Sep 16, 2017) |
| | | AL. SPENCE, vs Clemson (Sep 30, 2017) |
| | | Lichtenberg,C, at Boston College (Oct 07, 2017) |
| | | Parker, A, vs Duke (Oct 28, 2017) |
| Long Field Goal | 35 | VERITY, Jake, at East Carolina (Sep 16, 2017) |
| Punts | 10 | Nick Pritchard, vs Delaware (Sep 09, 2017) |
| | | CATE, Bailey, vs Old Dominion (Sep 23, 2017) |
| | | Sheldon, T, vs North Carolina (Oct 21, 2017) |
| Punting Avg | 48.2 | Sheldon, T, vs North Carolina (Oct 21, 2017) |
| Long Punt | 58 | Sheldon, T, vs North Carolina (Oct 21, 2017) |
| Punts inside 20 | 3 | CATE, Bailey, vs Old Dominion (Sep 23, 2017) |
| Long Punt Return | 5 | Jamie Jarmon, vs Delaware (Sep 09, 2017) |
| Long Kickoff Return | 33 | Wilson, S, vs Duke (Oct 28, 2017) |
| Tackles | 14 | Allen,Z, at Boston College (Oct 07, 2017) |
| Sacks | 3.0 | Landry,H, at Boston College (Oct 07, 2017) |
| Tackles For Loss | 3.0 | Allen,Z, at Boston College (Oct 07, 2017) |
| | | Landry,H, at Boston College (Oct 07, 2017) |
| Interceptions | 1 | CARTER, Sean, vs Old Dominion (Sep 23, 2017) |
| | | O'DANIEL, vs Clemson (Sep 30, 2017) |
| | | A. BRYANT, vs Clemson (Sep 30, 2017) |
| | | Yiadom,I, at Boston College (Oct 07, 2017) |
| | | Johnson, J, at Miami (Nov 04, 2017) |
| | | Redwine, S, at Miami (Nov 04, 2017) |
| | | |

OPPONENT GAME HIGHS

| Rushes | 46 | vs Delaware (Sep 09, 2017) |
|------------------|------|----------------------------------|
| Yards Rushing | 221 | vs West Virginia (Sep 03, 2017) |
| Yards Per Rush | 6.3 | vs West Virginia (Sep 03, 2017) |
| TD Rushes | 2 | vs Clemson (Sep 30, 2017) |
| | | at Miami (Nov 04, 2017) |
| Pass attempts | 54 | vs West Virginia (Sep 03, 2017) |
| Pass completions | 31 | vs West Virginia (Sep 03, 2017) |
| Yards Passing | 371 | vs West Virginia (Sep 03, 2017) |
| Yards Per Pass | 9.1 | at Miami (Nov 04, 2017) |
| TD Passes | 3 | vs West Virginia (Sep 03, 2017) |
| Total Plays | 89 | vs West Virginia (Sep 03, 2017) |
| Total Offense | 592 | vs West Virginia (Sep 03, 2017) |
| Yards Per Play | 7.4 | at Miami (Nov 04, 2017) |
| Points | 31 | vs Clemson (Sep 30, 2017) |
| Sacks By | 5 | at Boston College (Oct 07, 2017) |
| First Downs | 29 | vs West Virginia (Sep 03, 2017) |
| Penalties | 14 | vs North Carolina (Oct 21, 2017) |
| Penalty Yards | 100 | vs North Carolina (Oct 21, 2017) |
| Turnovers | 3 | at East Carolina (Sep 16, 2017) |
| | | vs North Carolina (Oct 21, 2017) |
| | | at Miami (Nov 04, 2017) |
| Interceptions By | 2 | vs Clemson (Sep 30, 2017) |
| | | at Miami (Nov 04, 2017) |
| Punts | 11 | vs North Carolina (Oct 21, 2017) |
| Punting Avg | 43.8 | vs North Carolina (Oct 21, 2017) |
| Long Punt | 58 | vs North Carolina (Oct 21, 2017) |
| Punts inside 20 | 3 | vs Old Dominion (Sep 23, 2017) |
| Long Punt Retur | n 5 | vs Delaware (Sep 09, 2017) |

| 3RD-D | OWN CONVERSIO | | | | | | | | | | | | | | |
|---|---|---|---|--|---|--|---|---|--|--|--|--|---|---------------------------------------|------------------------|
| DATE | OPPONENT | SCORE | | OVERALL | | 1ST (| | | 2ND QTR | | | QTR | | 4TH QTF | |
| ept. 3 ept. 9 | vs West Virginia | W 31-24 | | 3-15 20.0% | | | 0.0% | | 2-5 40.0 | | | 3 33.3% | | 0-3 0.0 | |
| ept. 9 | Delaware at East Carolina | W 27-0 W 64-17 | | 3-11 27.3% 9-15 60.0% | | | 33.3% 80.0% | | 0-3 0.0% 1-4 25.0 | | | 2 0.0% | | 2-3 66. 2-4 50. | |
| ept. 23 | Old Dominion | W 38-0 | | 1-18 61.1% | | | 50.0% | | 2-3 66.7 | | | 5 80.0% | | 2-4 50. | |
| pt. 30 | Clemson | L 17-31 | | 4-15 26.7% | | | 20.0% | | 1-3 33.3 | | | 3 0.0% | | 2-4 50. | |
| ct. 7 | at Boston College | W 23-10 | | 8-20 40.0% | b | 0-2 | 0.0% | | 6-8 75.0 | % | 2-5 | 5 40.0% | | 0-5 0.0 | % |
| ct. 21 | North Carolina | W 59-7 | | 8-17 47.1% | D | 2-5 | 40.0% | | 3-4 75.0 | % | 1-0 | 33.3% | | 2-5 40. | 0% |
| ct. 28 | Duke | W 24-3 | | 6-16 37.5% | Ď | 1-3 | 33.3% | | 0-4 0.0% |) | 2-5 | 40.0% | | 3-4 75. | |
| ov. 4 | at Miami | L 10-28 | | 3-14 21.4% | b | 1-3 | 33.3% | | 0-3 0.0% |) | 2-5 | 40.0% | | 0-3 0.0 | % |
| ov. 11 | at Georgia Tech | | | | | | | | | | | | | | |
| ov. 18 ov. 24 | Pitt at Virginia | | | | | | | | | | | | | | |
| UV. 24 | at Virginia Virginia Tech | | 55 | -141 39.0% | | 13-36 | 36 1% | - | 15-37 40.5 | 0/6 | 14-3 | 3 42.4% | | 13-35 37. | 1% |
| | Opponents | | | -137 24.8% | | 13-40 | | | 8-35 22.9 | | | 3 24.2% | | 5-29 17. | |
| | | | | | | | | | | | | | | | |
| TH-DC ATE | OWN CONVERSION OPPONENT | NS SCORE | | OVERALL | | 1ST (| OTR | | 2ND QTR | | 3RI | QTR | | 4TH QTF | 2 |
| ept. 3 | vs West Virginia | W 31-24 | | 1-1 100.0 | % | | 100.0% | | 0-0 0.0% | | | 0.0% | | 0-0 0.0 | |
| ept. 9 | Delaware | W 27-0 | | 0-0 0.0% | | 0-0 | 0.0% | | 0-0 0.0% | b | 0-0 | 0.0% | | 0-0 0.0 | % |
| ept. 16 | at East Carolina | W 64-17 | | 1-1 100.0 | % | 0-0 | 0.0% | | 0-0 0.0% |) | 0-0 | 0.0% | | 1-1 100 | 0.0% |
| ept. 23 | Old Dominion | W 38-0 | | 0-0 0.0% | | 0-0 | 0.0% | | 0-0 0.0% |) | 0-0 | 0.0% | | 0-0 0.0 | |
| ept. 30 | Clemson | L 17-31 | | 3-5 60.0% | b | 0-0 | | | 0-0 0.0% | | | 33.3% | | 2-2 100 | |
| ct. 7 | at Boston College | W 23-10 | | 0-1 0.0% | | 0-0 | | | 0-0 0.0% | | | 0.0% | | 0-1 0.0 | |
| ct. 21 | North Carolina | W 59-7 | | 0-1 0.0% | | 0-0 | | | 0-0 0.0% | | | 0.0% | | 0-1 0.0 | |
| ct. 28 | Duke at Miami | W 24-3 L 10-28 | | 1-4 25.0% 0-2 0.0% | 0 | 0-1 | | | 0-1 0.0% | | | 2 50.0% | | 0-0 0.0 | |
| ov. 4 ov. 11 | at Miami at Georgia Tech | L 10-26 | | 0-2 0.0% | | 0-0 | 0.0% | | 0-0 0.0% |) | 0-2 | 2 0.0% | | 0-0 0.0 | 70 |
| ov. 18 | Pitt | | | | | | | | | | | | | | |
| ov. 24 | at Virginia | | | | | | | | | | | | | | |
| | Virginia Tech | | | 6-15 40.0% | <u> </u> | 1-2 | 50.0% | | 0-1 0.0% | ó | 2-7 | 7 28.6% | | 3-5 60.0 | 0% |
| | Opponents | | | 6-13 46.2% | ò | 0-2 | 0.0% | | 2-4 50.0 | % | 2-2 | 100.0% | | 2-5 40. | 0% |
| MF O | F POSSESSION | | | | | | | | | | | | | | |
| ATE | OPPONENT | SCORE | | 01 | /ERALL | | 1ST Q | | : | 2ND QTR | | 3RD | | | 4TH Q |
| ept. 3 | vs West Virginia | W 31-24 | | | 31:00 | | 7: | | | 6:32 | | | 7:22 | | 9: |
| ept. 9 | Delaware | W 27-0 | | | 23:13 | | 2: | | | 7:13 | | | 4:39 | | 8: |
| ept. 16 | at East Carolina | W 64-17 | | | 39:13 | | 8: | | | 11:57 | | | 9:56 | | 9: |
| ept. 23 ept. 30 | Old Dominion | W 38-0 L 17-31 | | | 38:15 29:16 | | 9:0 | | | 7:02 7:20 | | | 0:00 5:52 | | 12: |
| ept. 30 ct. 7 | Clemson at Boston College | W 23-10 | | | 34:03 | | 6:0 | | | 9:21 | | | 0:47 | | 7: |
| ct. 21 | North Carolina | W 59-7 | | | 29:45 | | 6:0 | | | 6:34 | | | 5:17 | | 11: |
| ct. 28 | Duke | W 24-3 | | | 33:29 | | 9:0 | | | 5:16 | | | 0:03 | | 9: |
| ov. 4 | at Miami | L 10-28 | | | 32:57 | | | | | | | | 0.00 | | |
| | at Georgia Tech | | | | | | 8:4 | 46 | | 7:51 | | | 8:58 | | 7: |
| ov. 11 | | | | | | | 8:4 | 46 | | 7:51 | | | 8:58 | | 7: |
| ov. 11 ov. 18 | Pitt | | | | | | 8:4 | 46 | | 7:51 | | | 8:58 | | 7: |
| ov. 18 | | | | | | | | | | 7:51 | | | | | |
| ov. 18 | Pitt | Total | | | 291:11 | | 66: | 12 | | 69:06 | | 7 | 2:54 | | 7: 82: |
| ov. 18 | Pitt at Virginia Virginia Tech | Avg. | | | 291:11 32:21 | | 66: 7: | 12 21 | | 69:06 7:40 | | 7 | '2:54 8:06 | | 82: 9: |
| ov. 18 | Pitt at Virginia | Avg. Total | | | 291:11 32:21 248:49 | | 66: 7:: 68: | 12 21 48 | | 69:06 7:40 65:54 | | 7 | 2:54 8:06 2:06 | | 82: 9: 52: |
| ov. 18 | Pitt at Virginia Virginia Tech Opponents | Avg. Total Avg. | | | 291:11 32:21 | | 66: 7: | 12 21 48 | | 69:06 7:40 | | 7 | '2:54 8:06 | | 82: 9: 52: |
| ov. 18 | Pitt at Virginia Virginia Tech | Avg. Total Avg. | | | 291:11 32:21 248:49 | | 66: 7:: 68: | 12 21 48 | | 69:06 7:40 65:54 | | 7 | 2:54 8:06 2:06 | | 82: 9: 52: |
| ov. 18 ov. 24 | Pitt at Virginia Virginia Tech Opponents | Avg. Total Avg. | | TIMEC | 291:11 32:21 248:49 27:38 | | 66: 7:: 68: 7: | 12 21 48 38 | EGS | 69:06 7:40 65:54 | | 7 | 2:54 8:06 2:06 6:54 | SIDE D7 | 82: |
| ov. 18 ov. 24 RED | Pitt at Virginia Virginia Tech Opponents ZONE STAT | Avg. Total Avg. | TIMES | TIMES SCORED | 291:11 32:21 248:49 | TDS | 66: 7:: 68: | 12 21 48 | FGS MADE | 69:06 7:40 65:54 | DOWNS | 7 | 2:54 8:06 2:06 | SIDE RZ HALF | 82: 9: 52: 5: |
| RGIN | Pitt at Virginia Virginia Tech Opponents ZONE STAT IIA TECH INSIDE (OPPONENT vs West Virginia | Avg. Total Avg. S OPPONENT R SCORE W 31-24 | TIMES IN RZ | SCORED 4 | 291:11 32:21 248:49 27:38 TOTAL PTS 24 | TDS 3 | 66: 7:: 68: 7: | 12 21 48 38 PASS | | 69:06 7:40 65:54 7:19 | 0 | 7 6 FAILED TO | 2:54 8:06 2:06 6:54 O SCORE IN FUMB | HALF 0 | 822 9: 52: 5: |
| REDIRGIN ATE ept. 3 ept. 9 | Pitt at Virginia Virginia Tech Opponents ZONE STAT IIA TECH INSIDE (OPPONENT vs West Virginia Delaware | Avg. Total Avg. SOPPONENT R SCORE W 31-24 W 27-0 | TIMES IN RZ 9 | SCORED 4 2 | 291:11 32:21 248:49 27:38 TOTAL PTS 24 10 | 3 | 66: 7:: 68: 7:: RUSH TDS | 12 21 48 38 PASS TDS 0 | MADE 1 1 | 69:06 7:40 65:54 7:19 | 0 | FAILED TO INT 0 0 | 2:54 8:06 52:06 6:54 O SCORE IN FUMB 0 | 0 0 | 82: 9: 52: |
| RED RGIN ATE ept. 3 ept. 9 ept. 16 | Pitt at Virginia Virginia Tech Opponents ZONE STAT IIA TECH INSIDE (OPPONENT vs West Virginia Delaware at East Carolina | Avg. Total Avg. SCORE W 31-24 W 27-0 W 64-17 | 1 | 4 2 8 | 291:11 32:21 248:49 27:38 TOTAL PTS 24 10 44 | 3 1 5 | 66: 7:: 68: 7:: RUSH TDS 3 0 | PASS TDS 0 1 2 | 1 1 3 | 69:06 7:40 65:54 7:19 FGA | 0 0 0 | 7 6 6 FAILED TO 1NT 0 0 0 0 0 0 | 2:54 8:06 2:06 6:54 D SCORE IN FUMB 0 0 | 0 0 0 | 82: 9: 52: 5: |
| RED IRGIN ATE ept. 3 ept. 9 ept. 16 ept. 23 | Pitt at Virginia Virginia Tech Opponents DESTAT ILA TECH INSIDE (OPPONENT vs West Virginia Delaware at East Carolina Old Dominion | Avg. Total Avg. S OPPONENT R SCORE W 31-24 W 27-0 W 64-17 W 38-0 | 6 2 8 6 | 4 2 8 5 | 291:11 32:21 248:49 27:38 TOTAL PTS 24 10 44 31 | 3 1 5 4 | 66: 7:: 68: 7:: RUSH TDS 3 0 | PASS TDS 0 12 21 48 338 | 1 1 3 1 | 69:06 7:40 65:54 7:19 FGA 2 0 | 0 0 0 | 7 6 FAILED TO INT 0 0 0 0 0 | 2:54 8:06 2:06 6:54 D SCORE IN FUMB 0 0 | 0 0 0 0 | 82: 9: 52: 5: |
| RED IRGIN ATE ept. 3 ept. 9 ept. 16 ept. 23 ept. 30 | Pitt at Virginia Virginia Tech Opponents DESTAT IIA TECH INSIDE (OPPONENT vs West Virginia Delaware at East Carolina Old Dominion Clemson | Avg. Total Avg. SOPPONENT R SCORE W 31-24 W 27-0 W 64-17 W 38-0 L 17-31 | 6 2 8 6 | 4 2 8 5 | 291:11 32:21 248:49 27:38 TOTAL PTS 24 10 44 31 7 | 3 1 5 4 1 | 66: 7:: 68: 7:: 8 | PASS TDS 0 1 2 2 0 0 0 0 0 0 0 0 0 0 0 0 0 0 0 0 | 1 1 3 1 0 | 69:06 7:40 65:54 7:19 FGA 2 0 0 | 0 0 0 0 | 7 6 6 FAILED TV INT 0 0 0 0 0 0 0 0 0 | 2:54 8:06 2:06 6:54 D SCORE IN FUMB 0 0 0 | 0 0 0 0 0 | 82: 9: 52: 5: |
| REDIRGIN ATE ppt. 3 ppt. 16 ppt. 23 ppt. 30 ppt. 7 | Pitt at Virginia Virginia Tech Opponents DESTAT IIA TECH INSIDE (OPPONENT vs West Virginia Delaware at East Carolina Old Dominion Clemson at Boston College | Avg. Total Avg. SOPPONENT R SCORE W 31-24 W 27-0 W 64-17 W 38-0 L 17-31 W 23-10 | 6 2 8 6 2 4 | 4 2 8 5 1 3 | 291:11 32:21 248:49 27:38 TOTAL PTS 24 10 44 31 7 | 3 1 5 4 1 | 66: 7:: 68: 7:: RUSH TDS 3 0 3 1 | PASS TDS 0 11 2 2 0 0 0 0 | 1 1 3 1 0 3 | 69:06 7:40 65:54 7:19 FGA 2 0 0 | 0 0 0 0 1 | 7 6 FAILED TO 1 1 1 1 1 1 1 1 1 1 1 1 1 1 1 1 1 1 | 2:54 8:06 6:2:06 6:54 D SCORE IN FUMB 0 0 0 | 0 0 0 0 0 0 | 822 9: 52: 5: |
| RID RGIN ATE ept. 3 ept. 16 ept. 23 ept. 7 ct. 21 | Pitt at Virginia Virginia Tech Opponents Delaware at East Carolina Old Dominion Clemson at Boston College North Carolina | Avg. Total Avg. SCORE W 31-24 W 27-0 W 64-17 W 38-0 L 17-31 W 23-10 W 59-7 | 6 2 8 6 2 4 6 | \$\$\text{SCORED}\$ 4 2 8 5 1 3 6 | 291:11 32:21 248:49 27:38 TOTAL PTS 24 10 44 31 7 9 | 3 1 5 4 1 0 5 | 66: 7: 68: 7: RUSH TDS 3 0 3 2 1 1 | PASS TDS 0 1 2 2 0 4 4 4 4 4 4 4 4 4 4 4 4 4 4 4 4 4 | 1 1 3 1 0 3 | 69:06 7:40 65:54 7:19 FGA 2 0 0 0 0 | 0 0 0 0 1 1 | 7 6 6 FAILED TO 1NT 0 0 0 0 0 0 0 0 0 0 0 0 0 0 0 0 0 0 0 | 2:54 8:06 2:06 6:54 D SCORE IN FUMB 0 0 0 0 0 | 0 0 0 0 0 0 | 82 9 52 5 |
| REDIRGIN ATE ppt. 3 ppt. 16 ppt. 23 ppt. 16 ppt. 30 pt. 7 ct. 21 ct. 28 | Pitt at Virginia Virginia Tech Opponents DESTAT ILA TECH INSIDE (OPPONENT vs West Virginia Delaware at East Carolina Old Dominion Clemson at Boston College North Carolina Duke | Avg. Total Avg. SCORE W 31-24 W 27-0 W 64-17 W 38-0 L 17-31 W 23-10 W 59-7 W 24-3 | 6 2 8 6 2 4 6 | \$\$\frac{4}{2}\$ 8 5 1 3 6 3 | 291:11 32:21 248:49 27:38 TOTAL PTS 24 10 44 31 7 9 9 38 17 | 3 1 5 4 1 0 5 | 66: 7:: 68: 7:: RUSH TDS 3 0 1 1 0 1 | PASS TDS 0 12 20 0 0 4 0 0 | 1 1 3 1 0 3 1 | 69:06 7:40 65:54 7:19 FGA 2 0 0 1 1 0 0 | 0 0 0 0 1 1 0 | 766 FAILED TO 1NT 0 0 0 0 0 0 0 0 0 0 0 0 0 0 0 0 0 0 0 | 2:54 8:06 2:06 6:54 D SCORE IN FUMB 0 0 0 0 0 0 | 0 0 0 0 0 0 0 0 | 82 9 52 5 |
| RED IRGIN ATE ept. 3 ept. 9 ept. 16 ept. 23 ept. 30 ept. 7 ct. 21 ct. 28 epv. 4 | Pitt at Virginia Virginia Tech Opponents DESTAT ILA TECH INSIDE (OPPONENT vs West Virginia Delaware at East Carolina Old Dominion Clemson at Boston College North Carolina Duke at Miami | Avg. Total Avg. SCORE W 31-24 W 27-0 W 64-17 W 38-0 L 17-31 W 23-10 W 59-7 | 6 2 8 6 2 4 6 | \$\$\text{SCORED}\$ 4 2 8 5 1 3 6 | 291:11 32:21 248:49 27:38 TOTAL PTS 24 10 44 31 7 9 | 3 1 5 4 1 0 5 | 66: 7: 68: 7: RUSH TDS 3 0 3 2 1 1 | PASS TDS 0 1 2 2 0 4 4 4 4 4 4 4 4 4 4 4 4 4 4 4 4 4 | 1 1 3 1 0 3 | 69:06 7:40 65:54 7:19 FGA 2 0 0 0 0 | 0 0 0 0 1 1 | 7 6 6 FAILED TO 1NT 0 0 0 0 0 0 0 0 0 0 0 0 0 0 0 0 0 0 0 | 2:54 8:06 2:06 6:54 D SCORE IN FUMB 0 0 0 0 0 | 0 0 0 0 0 0 | 82 9 52 5 |
| RED RGIN ATE ept. 3 ept. 9 ept. 16 ept. 23 ept. 7 ct. 21 ct. 28 ev. 4 | Pitt at Virginia Virginia Tech Opponents DESTAT IIA TECH INSIDE (OPPONENT vs West Virginia Delaware at East Carolina Old Dominion Clemson at Boston College North Carolina Duke at Miami at Georgia Tech | Avg. Total Avg. SCORE W 31-24 W 27-0 W 64-17 W 38-0 L 17-31 W 23-10 W 59-7 W 24-3 | 6 2 8 6 2 4 6 | \$\$\frac{4}{2}\$ 8 5 1 3 6 3 | 291:11 32:21 248:49 27:38 TOTAL PTS 24 10 44 31 7 9 9 38 17 | 3 1 5 4 1 0 5 | 66: 7:: 68: 7:: RUSH TDS 3 0 1 1 0 1 | PASS TDS 0 12 20 0 0 4 0 0 | 1 1 3 1 0 3 1 | 69:06 7:40 65:54 7:19 FGA 2 0 0 1 1 0 0 | 0 0 0 0 1 1 0 | 766 FAILED TO 1NT 0 0 0 0 0 0 0 0 0 0 0 0 0 0 0 0 0 0 0 | 2:54 8:06 2:06 6:54 D SCORE IN FUMB 0 0 0 0 0 0 | 0 0 0 0 0 0 0 0 | 82 9 52 5 |
| RED RGIN TE pt. 3 pt. 9 pt. 16 pt. 23 pt. 30 pt. 23 pt. 21 pt. 22 pt. 21 pt. 24 vt. 21 | Pitt at Virginia Virginia Tech Opponents DESTAT VIRGINIA TECH INSIDE (OPPONENT vs West Virginia Delaware at East Carolina Old Dominion Clemson at Boston College North Carolina Duke at Miami at Georgia Tech Pitt | Avg. Total Avg. SCORE W 31-24 W 27-0 W 64-17 W 38-0 L 17-31 W 23-10 W 59-7 W 24-3 | 6 2 8 6 2 4 6 | \$\$\frac{4}{2}\$ 8 5 1 3 6 3 | 291:11 32:21 248:49 27:38 TOTAL PTS 24 10 44 31 7 9 9 38 17 | 3 1 5 4 1 0 5 | 66: 7:: 68: 7:: RUSH TDS 3 0 1 1 0 1 | PASS TDS 0 12 20 0 0 4 0 0 | 1 1 3 1 0 3 1 | 69:06 7:40 65:54 7:19 FGA 2 0 0 1 1 0 0 | 0 0 0 0 1 1 0 | 766 FAILED TO 1NT 0 0 0 0 0 0 0 0 0 0 0 0 0 0 0 0 0 0 0 | 2:54 8:06 2:06 6:54 D SCORE IN FUMB 0 0 0 0 0 0 | 0 0 0 0 0 0 0 0 | 82 9 52 5 |
| RID RGIN ATE ppt. 3 ppt. 16 ppt. 23 ppt. 30 ppt. 16 ppt. 23 ppt. 30 ppt. 20 ppt. 20 ppt. 30 ppt. 40 ppt. 20 ppt. 40 ppt. 20 ppt. 30 | Pitt at Virginia Virginia Tech Opponents DESTAT IIA TECH INSIDE (OPPONENT vs West Virginia Delaware at East Carolina Old Dominion Clemson at Boston College North Carolina Duke at Miami at Georgia Tech | Avg. Total Avg. SCORE W 31-24 W 27-0 W 64-17 W 38-0 L 17-31 W 23-10 W 59-7 W 24-3 L 10-28 | 6 2 8 6 2 4 6 | \$\$\frac{4}{2}\$ 8 5 1 3 6 3 | 291:11 32:21 248:49 27:38 TOTAL PTS 24 10 44 31 7 9 9 38 17 | 3 1 5 4 1 0 5 | 66: 7:: 68: 7:: RUSH TDS 3 0 1 1 0 1 | PASS TDS 0 12 20 0 0 4 0 0 | 1 1 3 1 0 3 1 | 69:06 7:40 65:54 7:19 FGA 2 0 0 1 1 0 0 | 0 0 0 0 1 1 0 | 766 FAILED TO 1NT 0 0 0 0 0 0 0 0 0 0 0 0 0 0 0 0 0 0 0 | 2:54 8:06 2:06 6:54 D SCORE IN FUMB 0 0 0 0 0 0 | 0 0 0 0 0 0 0 0 | 82 9 52 5 |
| RED RGIN ATE Eppt. 3 ept. 16 ept. 16 ppt. 30 ppt. 90 ct. 7 ct. 21 ct. 28 ept. 3 ept. 3 ept. 3 ept. 10 ept. 15 ept. 3 ept. | Pitt at Virginia Virginia Tech Opponents DESTAT IIA TECH INSIDE (OPPONENT vs West Virginia Delaware at East Carolina Old Dominion Clemson at Boston College North Carolina Duke at Miami at Georgia Tech Pitt at Virginia Totals 34 of 41 (82) | Avg. Total Avg. SCORE W 31-24 W 27-0 W 64-17 W 38-0 L 17-31 W 23-10 W 59-7 W 24-3 L 10-28 | TIMES IN RZ : 6 2 8 6 6 2 4 6 6 3 4 4 4 4 1 | 4 2 8 5 1 1 3 6 3 2 | 291:11 32:21 248:49 27:38 TOTAL PTS 24 10 44 31 7 9 9 38 17 | 3 1 5 4 1 0 5 2 | 66: 7:: 68: 7:: RUSH TDS 3 0 0 3 2 1 1 0 0 1 | PASS TDS 0 12 2 0 0 0 0 0 0 0 | 1 1 3 1 0 3 1 1 1 | 69:06 7:40 65:54 7:19 FGA 2 0 0 0 1 0 0 0 | 0 0 0 0 1 1 1 0 0 | 766 FAILED TO INT 0 0 0 0 0 0 1 | 2:54 8:06 2:06 6:54 D SCORE IN FUMB 0 0 0 0 1 | HALF 0 0 0 0 0 0 0 0 0 0 0 0 0 0 0 | 82 9 52 5 |
| RIGIN RIGIN RIGIN ATE appt. 30 appt. 90 appt. 16 appt. 23 appt. 30 appt. 30 appt. 30 appt. 40 appt. 23 appt. 30 | Pitt at Virginia Virginia Tech Opponents DIATECH INSIDE (OPPONENT vs West Virginia Delaware at East Carolina Old Dominion Clemson at Boston College North Carolina Duke at Miami at Georgia Tech Pitt at Virginia Totals 34 of 41 (82 | Avg. Total Avg. SCORE W 31-24 W 27-0 W 64-17 W 38-0 L 17-31 W 23-10 W 59-7 W 24-3 L 10-28 C.9%) CINIA TECH R | 1 TIMES IN RZ : 6 2 8 6 6 2 4 4 6 6 3 4 4 4 1 ED-ZONE TIMES | 4 2 8 5 1 3 6 6 3 2 2 34 TIMES | 291:11 32:21 248:49 27:38 TOTAL PTS 24 10 44 31 7 9 9 38 17 10 | 3 1 5 4 1 0 5 2 1 | RUSH TDS 3 0 1 1 2 1 13 | PASS TDS 0 12 2 0 0 0 0 0 9 PASS | 1 1 0 3 3 1 1 1 1 1 1 1 1 1 1 1 1 1 1 1 | 69:06 7:40 65:54 7:19 FGA 2 0 0 1 1 0 0 0 | 0 0 0 0 1 1 1 0 0 | 7 6 FAILED TO INT 0 0 0 0 1 1 FAILED TO | 2:54 8:06 2:06 6:54 D SCORE IN FUMB 0 0 0 0 1 1 | HALF | 822 9 9 522 5 |
| RED RESIDENCE: RESIDEN | Pitt at Virginia Virginia Tech Virginia Tech Opponents DESTAT IIA TECH INSIDE (OPPONENT vs West Virginia Delaware at East Carolina Old Dominion Clemson at Boston College North Carolina Duke at Miami at Georgia Tech Pitt at Virginia Totals 34 of 41 (82 NENT INSIDE VIRCO OPPONENT | Avg. Total Avg. SCORE W 31-24 W 27-0 W 64-17 W 38-0 L 17-31 W 23-10 W 59-7 W 24-3 L 10-28 EINIA TECH R SCORE | 11MES 1N RZ 1 | \$\frac{4}{2} \\ 8 \\ 5 \\ 1 \\ 3 \\ 6 \\ 3 \\ 2 \\ \$\frac{3}{4} \\ \$\frac{3}{4 | 291:11 32:21 248:49 27:38 TOTAL PTS 24 10 44 31 7 9 38 17 10 190 TOTAL PTS | 3 1 5 4 1 0 5 2 2 1 | RUSH TDS 3 0 1 1 13 RUSH TDS | PASS TDS 0 11 2 2 0 0 0 0 4 0 0 9 PASS TDS | 1 1 0 3 1 1 1 1 1 1 1 1 1 1 1 1 1 1 1 1 | 69:06 7:40 65:54 7:19 FGA 2 0 0 0 1 0 0 0 0 | 0 0 0 0 1 1 1 0 0 0 | 7 6 FAILED TO INT 0 0 0 0 0 1 1 FAILED TO INT | 2:54 8:06 2:06 6:54 D SCORE IN FUMB 0 0 0 0 1 1 1 D SCORE IN FUMB | HALF | 822 9 9 522 5 |
| RED IRGIN ATE apt. 3 apt. 9 apt. 16 appt. 16 appt. 16 appt. 23 appt. 30 ct. 7 ct. 21 ct. 28 apv. 4 avv. 11 ov. 18 apv. 24 PPPON ATE apt. 3 | Pitt at Virginia Virginia Tech Opponents DESTAT IIA TECH INSIDE (OPPONENT vs West Virginia Delaware at East Carolina Old Dominion Clemson at Boston College North Carolina Duke at Miami at Georgia Tech Pitt at Virginia Totals 34 of 41 (82 NENT INSIDE VIRC OPPONENT vs West Virginia | Avg. Total Avg. SCORE W 31-24 W 27-0 W 64-17 W 38-0 L 17-31 W 23-10 W 59-7 W 24-3 L 10-28 C.9%) CINIA TECH R SCORE W 31-24 | TIMES IN RZ : 6 | \$\$\frac{4}{2}\$ 8 5 1 3 6 3 2 \$\$\frac{3}{3}\$ 2 \$\$\frac{3}{4}\$ **TIMES** **SCORED** 3 | 291:11 32:21 248:49 27:38 TOTAL PTS 24 10 44 31 7 9 38 17 10 190 TOTAL PTS 17 | 3 1 5 4 4 1 0 5 2 1 | 66: 7: 68: 7: RUSH TDS 3 0 3 2 1 1 1 2 1 13 RUSH TDS 0 | PASS TDS 0 0 0 4 0 0 0 0 0 0 0 0 0 0 0 0 0 0 0 | 1 1 3 3 1 1 1 1 1 1 1 1 1 1 1 1 1 1 1 1 | 69:06 7:40 65:54 7:19 FGA 0 0 0 0 0 0 0 0 0 FGA 0 0 0 0 0 0 0 0 0 0 0 0 0 0 0 0 0 0 0 | 0 0 0 0 1 1 1 0 0 0 | FAILED TO O O O O T T T T T T T T | 2:54 8:06 2:06 6:54 D SCORE IN FUMB 0 0 0 0 1 1 1 D SCORE IN FUMB | HALF | 822 9 9 52 5 |
| RED IRGIN ATE ept. 3 ept. 16 ept. 23 ept. 16 ct. 7 ct. 21 ct. 28 ev. 4 ept. 9 ept. 9 e | Pitt at Virginia Virginia Tech Virginia Tech Opponents DESTAT ILA TECH INSIDE (OPPONENT vs West Virginia Delaware at East Carolina Old Dominion Clemson at Boston College North Carolina Duke at Miami at Georgia Tech Pitt at Virginia Totals 34 of 41 (82 NENT INSIDE VIRCO OPPONENT vs West Virginia Delaware | Avg. Total Avg. SCORE W 31-24 W 27-0 W 64-17 W 38-0 L 17-31 W 23-10 W 59-7 W 24-3 L 10-28 CINIA TECH R SCORE W 31-24 W 27-0 | TIMES IN RZ : 6 2 8 6 6 2 4 6 6 3 4 4 ED-ZONE TIMES IN RZ : 1 4 4 4 2 | \$\frac{4}{2} & \text{8} & \text{5} & \text{1} & \text{3} & \text{6} & \text{3} & \text{2} & \text{34} & \text{TIMES} \$\text{SCORED} & \text{3} & \text{0} & \text{3} & \text{0} & \text{3} & \text{4} & \text{5} & \text{6} & \text{7} & \text{6} & \text{7} & \text{7} & \text{6} & \text{7} & \text{8} & \text{7} | 291:11 32:21 248:49 27:38 TOTAL PTS 24 10 44 31 7 9 38 17 10 190 TOTAL PTS | 3 1 5 4 1 0 5 2 1 1 22 TDS | 66: 7: 68: 7: RUSH TDS 3 0 1 1 2 1 13 RUSH TDS 0 0 0 0 0 0 0 0 0 0 0 0 0 0 0 0 0 0 0 | PASS TDS 0 1 2 2 0 0 0 4 0 0 9 PASS TDS | 1 1 0 0 3 1 1 1 1 1 1 1 1 1 1 1 1 1 1 1 | 69:06 7:40 65:54 7:19 FGA 0 0 0 0 3 FGA 0 1 | 0 0 0 1 1 1 0 0 0 | FAILED TO O O O O The state of the stat | 2:54 8:06 2:06 6:54 D SCORE IN FUMB 0 0 0 0 1 1 1 D SCORE IN FUMB | HALF | 822 9 9 522 5 |
| RID RRGIN ATE appt. 30 appt. 16 appt. 23 appt. 30 appt. 40 avv. 11 appt. 24 bv. 4 bv. 4 bv. 12 appt. 30 appt. 3 | Pitt at Virginia Virginia Tech Virginia Tech Opponents DIA TECH INSIDE (OPPONENT vs West Virginia Delaware at East Carolina Old Dominion Clemson at Boston College North Carolina Duke at Miami at Georgia Tech Pitt at Virginia Totals 34 of 41 (82 NENT INSIDE VIRC OPPONENT vs West Virginia Delaware at East Carolina | Avg. Total Avg. SCORE W 31-24 W 27-0 W 64-17 W 38-0 L 17-31 W 23-10 W 59-7 W 24-3 L 10-28 CORE CORE W 31-24 W 27-0 W 64-17 W 38-0 W 59-7 W 24-3 W 27-0 W 64-17 | TIMES IN RZ : 6 2 8 6 2 4 6 6 3 4 4 6 5 1 1 1 1 1 1 1 1 1 1 1 1 1 1 1 1 1 1 | 4 2 8 8 5 1 1 3 6 6 3 2 2 3 4 TIMES SCORED 3 0 2 2 | 291:11 32:21 248:49 27:38 TOTAL PTS 24 10 44 31 7 9 38 17 10 TOTAL PTS 17 0 10 | 3 1 5 4 1 0 5 2 1 1 22 TDS | RUSH TDS 3 0 1 1 13 RUSH TDS 3 0 0 0 0 0 0 | PASS TDS 0 0 1 1 2 2 0 0 0 9 PASS TDS 2 0 0 1 1 0 0 1 1 1 0 1 1 1 1 1 1 1 1 1 | ### MADE 1 1 3 3 1 0 3 1 1 1 1 1 1 **Topic | 69:06 7:40 65:54 7:19 FGA 2 0 0 1 0 0 3 FGA 0 1 1 0 | 0 0 0 1 1 1 0 0 0 2 2 DOWNS 0 | 7 6 FAILED TO 0 0 0 0 1 1 FAILED TO INT 0 1 0 0 0 0 0 0 0 0 0 0 0 0 0 0 0 0 0 | 2:54 8:06 2:06 6:54 D SCORE IN FUMB 0 0 0 0 1 1 D SCORE IN FUMB 0 0 0 0 0 0 0 0 0 0 0 0 0 0 0 0 0 0 0 | HALF | 822 9 9 522 5 |
| RED REGIN ATE apt. 3 apt. 9 apt. 16 apt. 23 apt. 9 apt. 16 apt. 23 apt. 9 apt. 10 ct. 27 ct. 21 ct. 22 apt. 30 ct. 7 apt. 30 ct. 7 apt. 30 apt. 40 apt. 30 apt. 40 apt. 40 apt. 40 apt. 23 | Pitt at Virginia Virginia Tech Virginia Tech Opponents DESTAT IIA TECH INSIDE (OPPONENT vs West Virginia Delaware at East Carolina Old Dominion Clemson at Boston College North Carolina Duke at Miami at Georgia Tech Pitt at Virginia Totals 34 of 41 (82 NENT INSIDE VIRCO OPPONENT vs West Virginia Delaware at East Carolina Old Dominion | Avg. Total Avg. SCORE W 31-24 W 27-0 W 64-17 W 38-0 L 17-31 W 23-10 W 59-7 W 24-3 L 10-28 CINIA TECH R SCORE W 31-24 W 27-0 W 31-24 W 27-0 W 38-0 | 11MES 1N RZ 1 | \$\$\frac{4}{2}\$ \$\frac{2}{8}\$ \$\frac{5}{1}\$ \$\frac{3}{6}\$ \$\frac{3}{2}\$ \$\frac{2}{2}\$ \$\$\frac{34}{1}\$ **TIMES** **SCORED** **3** 0** 0** 2** 0** 0** 0** 0** 0** 0** 0 | 291:11 32:21 248:49 27:38 TOTAL PTS 24 10 44 31 7 9 38 17 10 TOTAL PTS 17 0 10 0 | 3 1 5 4 1 0 5 2 2 1 1 22 2 2 2 0 1 0 0 5 2 0 0 0 0 0 0 0 0 0 0 0 0 0 0 0 0 | RUSH TDS 3 0 1 13 RUSH TDS 0 0 0 0 0 0 | PASS TDS 0 12 2 0 0 0 0 9 PASS TDS 0 1 2 2 0 0 0 4 0 0 0 1 1 0 1 1 1 1 1 1 1 1 1 1 | 1 1 0 0 3 1 1 1 1 1 1 1 1 1 1 1 1 1 1 1 | 69:06 7:40 65:54 7:19 FGA 2 0 0 1 0 0 3 FGA 0 0 0 0 0 0 0 0 0 0 0 0 0 0 0 0 0 0 0 | 0 0 0 0 1 1 1 0 0 0 0 2 2 DOWNS | 7 66 FAILED TO INT 0 0 0 0 0 1 1 FAILED TO INT 1 1 0 0 0 0 0 0 0 0 0 0 0 0 0 0 0 0 0 | 2:54 8:06 2:06 6:54 D SCORE IN FUMB 0 0 0 0 1 1 D SCORE IN FUMB 0 0 0 0 0 0 0 0 0 0 0 0 0 0 0 0 0 0 0 | 0 0 0 0 0 0 0 0 0 0 0 0 0 0 0 0 0 0 0 | 822 9 9 522 5 |
| RED RGIN ATE ept. 3 ept. 3 ept. 30 ept. 16 ct. 21 ct. 21 ct. 21 ct. 21 ept. 3 ept. 30 ept. 10 ept. 3 ept. 30 ept. 10 ept. 30 ept. | Pitt at Virginia Virginia Tech Opponents DECONESTAT ILA TECH INSIDE (OPPONENT vs West Virginia Delaware at East Carolina Old Dominion Clemson at Boston College North Carolina Duke at Miami at Georgia Tech Pitt at Virginia Totals 34 of 41 (82 VENT INSIDE VIRCO OPPONENT vs West Virginia Delaware at East Carolina Old Dominion Clemson | Avg. Total Avg. SCORE W 31-24 W 27-0 W 64-17 W 38-0 L 17-31 W 23-10 W 59-7 W 24-3 L 10-28 SCORE W 31-24 W 27-0 W 64-17 W 38-0 L 17-31 | TIMES IN RZ : 6 2 8 6 2 4 6 6 3 4 4 6 5 1 1 1 1 1 1 1 1 1 1 1 1 1 1 1 1 1 1 | 4 2 8 8 5 1 1 3 6 6 3 2 2 3 4 TIMES SCORED 3 0 2 2 | 291:11 32:21 248:49 27:38 TOTAL PTS 24 10 44 31 7 9 38 17 10 TOTAL PTS 17 0 10 | 3 1 5 4 1 0 5 2 1 1 22 TDS | RUSH TDS 3 0 1 1 13 RUSH TDS 3 0 0 0 0 0 0 | PASS TDS 0 0 1 1 2 2 0 0 0 9 PASS TDS 2 0 0 1 1 0 0 1 1 1 0 1 1 1 1 1 1 1 1 1 | MADE | 69:06 7:40 65:54 7:19 FGA 2 0 0 1 0 0 3 FGA 0 1 1 0 | 0 0 0 1 1 1 0 0 0 2 2 DOWNS 0 | 7 6 FAILED TO 0 0 0 0 1 1 FAILED TO INT 0 1 0 0 0 0 0 0 0 0 0 0 0 0 0 0 0 0 0 | 2:54 8:06 2:06 6:54 D SCORE IN FUMB 0 0 0 0 1 1 D SCORE IN FUMB 0 0 0 0 0 0 0 0 0 0 0 0 0 0 0 0 0 0 0 | HALF | 822 9 9 522 5 |
| RED IRGIN ATE ppt. 3 ppt. 16 ppt. 23 ppt. 30 ppt. 16 ct. 7 ct. 21 ct. 28 pv. 4 ppv. 11 pvv. 11 pvv. 12 ppt. 3 ppt. 30 ppt. 30 | Pitt at Virginia Virginia Tech Virginia Tech Opponents DESTAT IIA TECH INSIDE (OPPONENT vs West Virginia Delaware at East Carolina Old Dominion Clemson at Boston College North Carolina Duke at Miami at Georgia Tech Pitt at Virginia Totals 34 of 41 (82 NENT INSIDE VIRCO OPPONENT vs West Virginia Delaware at East Carolina Old Dominion | Avg. Total Avg. SCORE W 31-24 W 27-0 W 64-17 W 38-0 L 17-31 W 23-10 W 59-7 W 24-3 L 10-28 SCORE W 31-24 W 27-0 W 64-17 W 38-0 L 17-31 | TIMES IN RZ : 6 | \$\frac{4}{2}\$ \tag{8}\$ \tag{5}\$ \tag{1}\$ \tag{3}\$ \tag{6}\$ \tag{3}\$ \tag{2}\$ \$\frac{34}{2}\$ \$\frac{3}{4}\$ **TIMES** **SCORED** **3* 0 2 0 3 | 291:11 32:21 248:49 27:38 TOTAL PTS 24 10 44 31 7 9 38 17 10 TOTAL PTS 17 0 10 10 0 17 | 3 1 5 4 1 0 5 2 1 1 22 2 7 7 5 2 0 0 1 0 0 0 0 0 0 0 0 0 0 0 0 0 0 0 0 | 66: 7: 68: 7: RUSH TDS 3 0 3 2 1 1 1 2 1 13 RUSH TDS 0 0 0 0 2 | PASS TDS 0 0 0 4 0 0 0 0 0 0 0 0 0 0 0 0 0 0 0 | MADE | 69:06 7:40 65:54 7:19 FGA 0 0 0 3 FGA 0 0 0 0 0 0 0 0 0 0 0 0 0 0 0 0 0 0 0 | 0 0 0 1 1 1 0 0 0 2 DOWNS 0 0 | FAILED TO 0 0 0 0 0 1 1 FAILED TO INT 1 1 0 0 0 0 0 0 0 0 0 0 0 0 0 0 0 0 | 2:54 8:06 2:06 6:54 D SCORE IN FUMB 0 0 0 0 1 1 D SCORE IN FUMB 1 0 0 0 0 0 0 0 0 0 0 0 0 0 0 0 0 0 0 | HALF | 822 9: 52: 5: |
| RED IRGIN ATE ept. 3 ept. 9 ept. 16 ept. 23 ept. 30 et. 7 et. 21 et. 22 ov. 4 ov. 11 ov. 18 ov. 24 | Pitt at Virginia Virginia Tech Virginia Tech Opponents DIA TECH INSIDE (OPPONENT vs West Virginia Delaware at East Carolina Old Dominion Clemson at Boston College North Carolina Duke at Miami at Georgia Tech Pitt at Virginia Totals 34 of 41 (82 NENT INSIDE VIRCO OPPONENT vs West Virginia Delaware at East Carolina Old Dominion Clemson at Boston College | Avg. Total Avg. SCORE W 31-24 W 27-0 W 64-17 W 38-0 L 17-31 W 23-10 W 59-7 W 24-3 L 10-28 CINIA TECH R SCORE W 31-24 W 27-0 W 64-17 W 38-0 L 17-31 W 23-10 | TIMES IN RZ : 6 | \$\frac{4}{2}\$ 8 5 1 3 6 3 2 \$\frac{3}{3}\$ 2 \$\frac{34}{2}\$ **TIMES** **SCORED** \begin{center} 3 & 0 & 0 & 0 & 0 & 0 & 0 & 0 & 0 & 0 & | 291:11 32:21 248:49 27:38 TOTAL PTS 24 10 44 31 7 9 38 17 10 TOTAL PTS 17 0 10 0 17 3 | 3 1 5 4 1 0 5 2 1 1 2 2 7 5 2 0 1 1 0 2 0 1 1 0 0 0 0 0 0 0 0 0 0 0 | RUSH TDS 13 RUSH TDS 0 11 12 1 12 1 12 1 13 | PASS TDS 0 1 2 2 0 0 0 9 PASS TDS 0 1 1 2 2 0 0 1 1 0 0 0 0 0 0 0 0 0 0 0 | 1 1 1 1 1 1 1 1 1 1 1 1 1 1 1 1 1 1 1 | 69:06 7:40 65:54 7:19 FGA 0 0 0 0 1 1 0 0 0 1 1 0 0 0 0 0 0 0 0 | 0 0 0 1 1 1 0 0 0 0 2 2 DOWNS 0 0 0 | FAILED TO O O O O O INT I FAILED TO O O O O O O O O O O O O | 2:54 8:06 2:06 6:54 D SCORE IN FUMB 0 0 0 0 1 1 D SCORE IN FUMB 0 0 0 0 0 0 0 0 0 0 0 0 0 0 0 0 0 0 0 | HALF | 822 9.9 52 5: |
| RED RGIN TE b.t. 3 b.t. 9 b.t. 16 b.t. 23 b.t. 30 c. 7 c. 24 PPON TE b.t. 3 b.t. 30 b.t. 16 b.t. 23 b.t. 30 c.t. 16 b.t. 23 b.t. 30 b.t. 30 c.t. 16 b.t. 23 b.t. 30 b | Pitt at Virginia Virginia Tech Virginia Tech Opponents DIA TECH INSIDE (OPPONENT vs West Virginia Delaware at East Carolina Old Dominion Clemson at Boston College North Carolina Duke at Miami at Georgia Tech Pitt at Virginia Totals 34 of 41 (82 NENT INSIDE VIRC OPPONENT vs West Virginia Delaware at East Carolina Old Dominion Clemson at Boston College North Carolina | Avg. Total Avg. SCORE W 31-24 W 27-0 W 64-17 W 38-0 L 17-31 W 23-10 W 59-7 W 24-3 L 10-28 CINIA TECH R SCORE W 31-24 W 27-0 W 64-17 W 38-0 L 17-31 W 23-10 W 59-7 | TIMES IN RZ : 6 2 8 6 2 4 6 6 3 4 4 6 5 1 | 4 | 291:11 32:21 248:49 27:38 TOTAL PTS 24 10 44 31 7 9 38 17 10 TOTAL PTS 17 0 10 0 17 3 0 | 3 1 5 4 1 0 5 2 2 1 1 22 2 2 5 2 1 0 0 0 0 0 0 0 0 0 0 0 0 0 0 0 0 0 0 | 66: 7:: 68: 7:: RUSH TDS 3 0 1 1 2 1 13 RUSH TDS 0 0 0 0 0 0 0 0 0 | PASS TDS 0 0 0 9 PASS TDS 0 1 1 0 0 0 0 0 0 0 0 0 0 | ### ### ############################## | 69:06 7:40 65:54 7:19 FGA 2 0 0 1 0 0 0 1 1 0 0 0 0 0 0 0 0 0 0 0 | 0 0 0 1 1 1 0 0 0 2 2 DOWNS | 7 6 FAILED TO 0 0 0 0 1 1 FAILED TO INT 0 0 0 0 0 0 0 0 0 0 0 0 0 0 0 0 0 0 0 | 2:54 8:06 2:06 6:54 D SCORE IN FUMB 0 0 0 0 1 1 D SCORE IN FUMB 0 0 0 0 0 0 0 0 0 0 0 0 0 0 0 0 0 0 0 | HALF | 822 |

at Georgia Tech

at Virginia

0

Nov. 11

Nov. 18

SCORING DRIVES

| VIF | RGINIA TECH | SCORING SCORING PLAY | PLAYS-YDSTOP |
|-----|--------------------|---|---------------------|
| 1 | West Virginia | FG Slye, Joey 25 | 12-58-4:46 |
| 2 | West Virginia | Jackson, J 5 Rush (Slye, Joey) | 8-47-2:55 |
| 3 | West Virginia | McClease, D 12 Rush (Slye, Joey) | 4-71-1:28 |
| 3 | West Virginia | Phillips, C 32 Pass From Jackson, J (Slye, Joey) | 1-32-0:08 |
| 4 | West Virginia | McMillian, T 3 Rush (Slye, Joey) | 6-82-2:23 |
| 1 | Delaware | Stroman, G 61 Punt Return (Slye, Joey) | - |
| 2 | Delaware | FG Slye, Joey 50 | 8-40-3:25 |
| 2 | Delaware | McMillian, T 4 Pass From Jackson, J (Slye, Joey) | 6-80-1:39 |
| 4 | Delaware | Phillips, C 28 Pass From Jackson, J (Slye, Joey) | 6-66-2:32 |
| 4 | Delaware | FG Slye, Joey 24 | 4-3-1:19 |
| 1 | East Carolina | Peoples, S 1 Rush (Slye, Joey) | 12-84-4:09 |
| 2 | East Carolina | Phillips, C 10 Pass From Jackson, J (Slye, Joey) | 13-79-4:23 |
| 2 | East Carolina | FG Slye, Joey 25 | 11-56-3:25 |
| 2 | East Carolina | FG Slye, Joey 34 | 13-62-5:40 |
| 2 | East Carolina | FG Slye, Joey 37 | 4-8-1:03 |
| 3 | East Carolina | Phillips, C 31 Pass From Jackson, J (pass failed) | 6-75-2:07 |
| 3 | East Carolina | McMillian, T 70 Pass From Jackson, J (Slye, Joey) | 1-70-0:10 |
| 3 | East Carolina | Phillips, C 45 Pass From Jackson, J (Slye, Joey) | 6-70-2:13 |
| 3 | East Carolina | Savoy, S 9 Pass From Jackson, J (Slye, Joey) | 4-32-1:37 |
| 3 | East Carolina | Holston, J 1 Rush (Slye, Joey) | 7-62-3:49 |
| 4 | East Carolina | Fox, C 5 Rush (Johnson, B) | 2-34-0:51 |
| 1 | Old Dominion | | 7-35-2:29 |
| 2 | Old Dominion | Peoples, S 17 Pass From Jackson, J (Slye, Joey) | 2-41-0:36 |
| 2 | Old Dominion | | 11-79-3:04 |
| 3 | Old Dominion | Peoples, S 43 Pass From Jackson, J (Slye, Joey) | 3-70-1:06 |
| 3 | Old Dominion | Carroll, C.J. 5 Pass From Jackson, J (Slye, Joey) | 11-59-4:36 |
| 4 | Old Dominion | McClease, D 5 Rush (Slye, Joey) | 9-64-4:03 |
| 2 | Clemson | FG Slye, Joey 43 | 10-52-4:37 |
| 4 | Clemson | Savoy, S 2 Rush (Slye, Joey) | 1-2-0:04 |
| 4 | Clemson | Savoy, S 30 Pass From Jackson, J (Slye, Joey) | 11-72-3:42 |
| 1 | Boston College | Savoy, S 53 Pass From Jackson, J (Slye, Joey) | 4-77-1:22 |
| 2 | | FG Slye, Joey 34 | 11-50-4:12 |
| 2 | | McMillian, T 23 Rush (Slye, Joey) | 11-68-3:55 |
| 3 | | FG Slye, Joey 29 | 8-64-4:16 |
| 4 | | FG Slye, Joey 26 | 6-26-2:46 |
| 1 | North Carolina | Walker, R 12 Fumble Return (Slye, Joey) | - |
| 1 | North Carolina | Stroman, G 91 Punt Return (Slye, Joey) | - |
| 2 | North Carolina | McMillian, T 4 Pass From Jackson, J (Slye, Joey) | 12-55-4:54 |
| 2 | North Carolina | Floyd, R 69 Interception Return (Slye, Joey) | - |
| 2 | North Carolina | Kumah, E 8 Pass From Jackson, J (Slye, Joey) | 6-70-1:15 |
| 3 | North Carolina | Phillips, C 8 Pass From Jackson, J (Slye, Joey) | 3-15-0:56 |
| 3 | North Carolina | FG Slye, Joey 37 | 4-1-1:09 |
| 3 | North Carolina | Denmark, S 16 Pass From Bush, AJ (Slye, Joey) | 4-70-1:23 |
| 4 | North Carolina | Holston, J 1 Rush (Johnson, B) | 14-75-7:04 |
| 1 | Duke | McClease, D 4 Rush (Slye, Joey) | 9-71-3:58 |
| 2 | Duke | FG Slye, Joey 34 | 4-2-0:36 |
| 2 | Duke | Savoy, S 26 Pass From Jackson, J (Slye, Joey) | 3-42-0:15 |
| 3 | Duke | Jackson, J 6 Rush (Slye, Joey) | 8-43-4:23 |
| 2 | Miami | FG Slye, Joey 50 | 10-41-5:06 |
| 3 | Miami | Jackson, J 1 Rush (Slye, Joey) | 5-17-2:16 |
| _ | als | 222.22, 2 | 321-2372-124:05 |
| _ | rage Scoring Drive | | 7.0 plays-51.6 yds. |
| | | | , , |

| 50 Total Scores (14 Run, 18 Pass, 14 FG, 2 S.T., 0 Safety, 2 Defense) | |
|--|-----|
| 8 First Quarter Scores (2 Run, 1 Pass, 2 FG, 3 S.T., 0 Safety, 1 Defense) | |
| 18 Second Quarter Scores (3 Run, 6 Pass, 8 FG, 1 S.T., 0 Safety, 1 Defense | se) |
| 15 Third Quarter Scores (4 Run, 9 Pass, 2 FG, 0 S.T., 0 Safety, 0 Defense) | |
| 9 Fourth Quarter Scores (5 Run, 2 Pass, 2 FG, 0 S.T., 0 Safety, 0 Defense) | |
| 0 Overtime Scores (0 Run, 0 Pass, 0 FG, 0 S.T., 0 Safety, 0 Defense) | |

| Most plays in a scoring drive: | 14 plays - vs. North Carolina (14-75-7:04 TD) |
|--|---|
| Longest scoring drive: | 84 yards - vs. East Carolina (12-84-4:09 TD) |
| Longest TOP scoring drive: | 7:04 - vs. North Carolina (14-75-7:04 TD) |
| Average TOP on offensive scoring drives: | 2:41 |

| OP | PONENT SCO | ORING SCORING PLAY | PLAYS-YDSTOP |
|------|-------------------|---|---------------------|
| 2 | West Virginia | Sills V, David 11 Pass From Grier, Will (Molina, Mike) | 10-86-4:34 |
| 3 | West Virginia | FG Molina, Mike 34 | 7-58-2:33 |
| 3 | West Virginia | Sills V, David 10 Pass From Grier, Will (Molina, Mike) | 8-79-2:49 |
| 4 | West Virginia | Jennings Jr., G 60 Pass From Grier, Will (Molina, Mike) | 2-73-0:29 |
| 1 | East Carolina | GRAYSON, Davon 9 Pass From MINSHEW, Grdnr (VERITY, Jake | 7-75-2:07 |
| 1 | East Carolina | BROWN, Trevon 76 Pass From MINSHEW, Grdnr (VERITY, Jake | 2-75-0:49 |
| 1 | East Carolina | FG VERITY, Jake 35 | 10-63-3:46 |
| 1 | Clemson | FG AL. SPENCE 23 | 10-47-3:34 |
| 1 | Clemson | FEASTER 60 Pass From K. BRYANT (AL. SPENCE) | 3-66-1:20 |
| 2 | Clemson | FULLER 1 Rush (AL. SPENCE) | 6-75-1:51 |
| 3 | Clemson | FEASTER 1 Rush (AL. SPENCE) | 10-51-5:43 |
| 4 | Clemson | O'DANIEL 22 Interception Return (AL. SPENCE) | - |
| 1 | Boston College | FG Lichtenberg,C 32 | 9-60-3:02 |
| 4 | Boston College | Brown,A 25 Pass From Smith,J (Lichtenberg,C) | 3-75-1:02 |
| 4 | North Carolina | Ratliff, A 43 Pass From Surratt, C (Jones, F) | 8-70-3:56 |
| 2 | Duke | FG Parker, A 31 | 12-80-5:42 |
| 2 | Miami | Berrios, B 8 Pass From Rosier, M (Badgley, M) | 9-87-4:42 |
| 2 | Miami | Homer, T 64 Rush (Badgley, M) | 2-69-1:05 |
| 3 | Miami | Herndon, C 43 Pass From Rosier, M (Badgley, M) | 2-61-0:59 |
| 4 | Miami | Rosier, M 13 Rush (Badgley, M) | 3-56-1:04 |
| Tota | als | - | 123-1306-51:07 |
| Aver | age Scoring Drive | (| 6.5 plays-68.7 yds. |

- 20 Total Scores (4 Run, 10 Pass, 5 FG, 0 S.T., 0 Safety, 1 Defense)
 - 6 First Quarter Scores (0 Run, 3 Pass, 3 FG, 0 S.T., 0 Safety, 0 Defense)
 - 5 Second Quarter Scores (2 Run, 2 Pass, 1 FG, 0 S.T., 0 Safety, 0 Defense)
 - 4 Third Quarter Scores (1 Run, 2 Pass, 1 FG, 0 S.T., 0 Safety, 0 Defense)
 5 Fourth Quarter Scores (1 Run, 3 Pass, 0 FG, 1 S.T., 0 Safety, 1 Defense)
 0 Overtime Scores (0 Run, 0 Pass, 0 FG, 0 S.T., 0 Safety, 0 Defense)

| Most plays in a scoring drive: | 12 plays - vs. Duke (12-80-5:42 FG) |
|--|-------------------------------------|
| Longest scoring drive: | 87 yards - vs. Miami (9-87-4:42 TD) |
| Longest TOP scoring drive: | 5:43 - vs. Clemson (10-51-5:43 TD) |
| Average TOP on offensive scoring drives: | 2:41 |

OFFENSIVE GAME-BY-GAME

| ## I ACKSON, J ATT COMP INT PCT VARDS TO LONG SACK VDS EFFIC CONTINUES TO LONG SACK VDS CONTINUES TO LONG SACK VDS L | OLLENOI | IL WA | | | | | | | | | | | | |
|---|---|--|---|---|--|---|---|---|---|--|--|-------|------|-------|
| Delawore 28 | PASSING #17 JACKSON, J | AT | т с | ОМР | INT | РСТ | YAI | RDS | TD | LONG | SACK | | YDS | EFFIC |
| East Carolina | West Virginia | 2 | 6 | 15 | 0 | 57.7 | | 235 | 1 | 39 | 1 | | 2 | 146.3 |
| Old Deminon | Delaware | 2 | 8 | 16 | 0 | 57.1 | | 222 | 2 | 38 | 1 | | 5 | 147.3 |
| Cereson 44 | East Carolina | 3 | 1 | 24 | 0 | 77.4 | | 372 | 5 | 70 | 1 | | 11 | 231.4 |
| Boston Cologleg 33 | Old Dominion | 3 | 0 | 20 | 1 | 66.7 | | 298 | 3 | 43 | 1 | | 3 | 176.4 |
| North Carelins | Clemson | 4 | 4 | 29 | 2 | 65.9 | | 251 | 1 | 35 | 1 | | 6 | 112.2 |
| Duke 27 | Boston College | 3 | 3 | 22 | 1 | 66.7 | | 322 | 1 | 53 | 5 | | 35 | 152.6 |
| March 32 20 2 62,5 197 0 32 4 25 1917, 1070TALS 271 169 6 62,4 2229 17 70 16 95 1417, 270TALS 2729 1 20 0 0 112, 2720 1 1 1 0 10.00 18 0 18 0 0 19 1 1 1 1 0 10.00 18 0 18 0 0 0 19 1 1 1 0 10.00 18 0 18 0 0 0 10.00 1 1 0 0 0 10.00 1 0 0 0 0 1 0 0 0 | North Carolina | 2 | 0 | 10 | 0 | 50.0 | | 132 | 3 | 33 | 1 | | 3 | 154.9 |
| | Duke | 2 | 7 | 13 | 0 | 48.1 | | 200 | 1 | 40 | 1 | | 5 | 122.6 |
| Beal Bush, Al | Miami | 3 | 2 | 20 | 2 | 62.5 | | 197 | 0 | 32 | 4 | | 25 | 101.7 |
| East Carolina 2 1 0 55.0 16 0 16 0 16 0 0 172 0 172 0 10 10 10 10 10 10 10 10 10 10 10 10 1 | TOTALS | 27 | 1 | 169 | 6 | 62.4 | 2 | 2229 | 17 | 70 | 16 | | 95 | 147.7 |
| Old Dominion 2 | #6Q BUSH, AJ | AT | т с | ОМР | INT | РСТ | YAI | RDS | TD | LONG | SACK | | YDS | EFFIC |
| Old Dominion 2 | East Carolina | | 2 | 1 | 0 | 50.0 | | 16 | 0 | 16 | 0 | | 0 | 117.2 |
| March Marc | Old Dominion | | 2 | 1 | 0 | 50.0 | | 13 | 0 | 13 | 0 | | 0 | |
| ### BRADBURN, O ATT COMP INT PCT YARDS TD LONG SACK VDS EFFIC Clement I 1 0 100.0 1 0 0 100.0 1 0 0 100.0 1 0 0 100.0 1 0 0 100.4 1 0 0 100.0 1 0 0 100.4 1 0 0 100.0 1 0 0 100.4 1 0 0 100.0 100.4 1 0 0 100.0 100.4 1 0 0 100.0 100.4 1 0 0 100.0 100.4 1 0 0 100.0 100.4 1 0 0 100.0 100.4 1 0 0 100.0 100.4 1 0 0 100.0 100.4 1 0 0 100.0 100.4 1 0 0 100.0 100.4 1 0 0 0 0 0 0 0 0 0 0 0 0 0 0 0 0 0 0 | North Carolina | | 7 | 5 | 0 | 71.4 | | 70 | 1 | 20 | 0 | | 0 | 202.6 |
| Climson | TOTALS | 1 | 1 | 7 | 0 | 63.6 | | 99 | 11 | 20 | 0 | | 0 | 169.2 |
| Climson | #91 BRADBURN, O | URN, O ATT COMP INT | | РСТ | YAI | RDS | TD | LONG | SACK | | YDS | EFFIC | | |
| Total 1 | Clemson | _ | | | | | | | | | | | | |
| Delaware | TOTALS | | 1 | 1 | 0 | 100.0 | | 1 | 0 | 1 | 0 | | 0 | 108.4 |
| Delaware | #TM TEAM | АТ | т с | ОМР | INT | РСТ | YAI | RDS | TD | LONG | SACK | | YDS | EFFIC |
| Second Part Comp | Delaware | | 1 | | 0 | 0.0 | | 0 | | 0 | 0 | | | 0.0 |
| #S PHILLIPS, C ATT COMP INT PCT YARDS TD LONG SACK YDS EFFIC West Virginia 1 0 0 0 0.0 0 0 0 0 0 0 0 0 0 0 0 0 0 0 | | | | | | | | | | | | | | |
| West Virginia | TOTALS | | 2 | 0 | 0 | 0.0 | | 0 | 0 | 0 | 0 | | 0 | 0.0 |
| NO-YDS/TD | #5 PHILLIPS, C | AT | т с | ОМР | INT | РСТ | YAI | RDS | TD | LONG | SACK | | YDS | EFFIC |
| RUSHING NO-YDS/TD WVU DEL ECU ODU CU BC UNC DUKE MIAMI GT PITT UVA McMillian, T RB 91-405/2 9-34/1 5-15/0 11-72/0 7-41/0 6-29/0 17-88/1 11-45/0 10-29/0 15-52/0 McMillian, T RB 91-405/2 9-34/1 3-7/0 11-55/0 9-35/1 3-9/0 4-2/0 DNP 15-75/1 9-29/0 | West Virginia | | 1 | 0 | 0 | 0.0 | | 0 | 0 | 0 | 0 | | 0 | 0.0 |
| PLAYER NO-YOS/TD WVU DEL ECU ODU CU BC UNC | TOTALS | | 1 | 0 | 0 | 0.0 | | 0 | 0 | 0 | 0 | | 0 | 0.0 |
| McMillan, TRB | RUSHING | | | | | | | | | | | | | |
| McClease, DRB 69-283/3 8-51/1 3-7/0 11-55/0 9-35/1 3-9/0 4-2/0 DNP 15-75/1 9-99/0 Fox, C RB 38-222/1 DNP DNP B-34/1 11-66/0 5-39/0 5-14/0 7-58/0 2-11/0 DNP Jackson, J OB 82-20/5/3 11-101/1 8-19/0 3-5/0 10-29/0 9-13/0 14-3/0 5-19/0 7-20/1 15-12/1 Peoples, S RB 38-140/2 13-39/0 2-6/0 8-26/1 13-62/1 DNP < | | | WVU | | | | CU | BC | UNC | DUKE | MIAMI | GT | PITT | UVA |
| Fox, C RB 38-222/1 DNP DNP 8-34/1 11-66/0 5-39/0 5-14/0 7-58/0 2-11/0 DNP DNP Ackson, J GB 82-205/3 11-101/1 8-19/0 3-5/0 10-29/0 9-13/0 14-3/0 5-19/0 7-20/1 15-12/1 DNP | McMillian I RB | | | | | | 0 00 10 | 4 5 00 /4 | 44 45/0 | 10 00/0 | | | | |
| Jackson, J OB | | | | | | | | | | | | | | |
| Peoples, S.RB | McClease, D RB | 62-263/3 | 8-51/1 | 3-7/0 | 11-55/0 | 9-35/1 | 3-9/0 | 4-2/0 | DNP | 15-75/1 | 9-29/0 | | | |
| Bush, AJ OB 13-116/0 DNP DNP 5-66/0 4-31/0 DNP DNP 4-19/0 DNP DNP Holston, JRB 41-113/2 - 8-32/0 10-39/1 DNP - 5-9/0 11-15/1 7-18/0 - 5-9/0 20-83/1 3-6/0 - 1-1/0 11-15/1 7-18/0 - 5-9/0 20-83/1 3-6/0 - 1-1/0 11-15/1 7-18/0 - 5-9/0 20-83/1 3-6/0 - 1-1/0 11-15/1 7-18/0 - 5-9/0 20-83/1 3-6/0 - 1-1/0 11-15/1 7-18/0 - 5-9/0 20-83/1 3-6/0 - 1-1/0 DNP DNP - 1-1-1/0 DNP | McClease, D RB Fox, C RB | 62-263/3 38-222/1 | 8-51/1 DNP | 3-7/0 DNP | 11-55/0 8-34/1 | 9-35/1 11-66/0 | 3-9/0 5-39/0 | 4-2/0 5-14/0 | DNP 7-58/0 | 15-75/1 2-11/0 | 9-29/0 DNP | | | |
| Holston, J RB 41-113/2 - 8-32/0 10-39/1 DNP - 5-9/0 11-15/1 7-18/0 - Savoy, S WR 20-83/1 3-6/0 - 1-11/0 1-11/0 2-8/1 3-1/0 3-19/0 3-30/0 4-9/0 Pmpleton, K WR 1-4/0 DNP DNP 1-4/0 DNP | McClease, D RB Fox, C RB Jackson, J QB | 62-263/3 38-222/1 82-205/3 | 8-51/1 DNP 11-101/1 | 3-7/0 DNP 8-19/0 | 11-55/0 8-34/1 35/0 | 9-35/1 11-66/0 10-29/0 | 3-9/0 5-39/0 9-13/0 | 4-2/0 5-14/0 143/0 | DNP 7-58/0 5-19/0 | 15-75/1 2-11/0 7-20/1 | 9-29/0 DNP 15-12/1 | | | |
| Savoy, SWR 20-83/1 3-6/0 - 1-1/0 1-11/0 2-8/1 31/0 3-19/0 3-30/0 4-9/0 | McClease, D RB Fox, C RB Jackson, J QB Peoples, S RB | 62-263/3 38-222/1 82-205/3 38-140/2 | 8-51/1 DNP 11-101/1 13-39/0 | 3-7/0 DNP 8-19/0 2-6/0 | 11-55/0 8-34/1 35/0 8-26/1 | 9-35/1 11-66/0 10-29/0 13-62/1 | 3-9/0 5-39/0 9-13/0 DNP | 4-2/0 5-14/0 143/0 DNP | DNP 7-58/0 5-19/0 DNP | 15-75/1 2-11/0 7-20/1 2-7/0 | 9-29/0 DNP 15-12/1 DNP | | | |
| Pimpleton, K WR | McClease, D RB Fox, C RB Jackson, J QB Peoples, S RB Bush, AJ QB | 62-263/3 38-222/1 82-205/3 38-140/2 13-116/0 | 8-51/1 DNP 11-101/1 13-39/0 DNP | 3-7/0 DNP 8-19/0 2-6/0 DNP | 11-55/0 8-34/1 35/0 8-26/1 5-66/0 | 9-35/1 11-66/0 10-29/0 13-62/1 4-31/0 | 3-9/0 5-39/0 9-13/0 DNP DNP | 4-2/0 5-14/0 143/0 DNP DNP | DNP 7-58/0 5-19/0 DNP 4-19/0 | 15-75/1 2-11/0 7-20/1 2-7/0 DNP | 9-29/0 DNP 15-12/1 DNP DNP | | | |
| Murphy, H WR 1-3/0 DNP DNP 1-3/0 DNP DNP DNP Clark, J WR 3-2/0 1-3/0 - 2-1/0 DNP | McClease, D RB Fox, C RB Jackson, J QB Peoples, S RB Bush, AJ QB Holston, J RB | 62-263/3 38-222/1 82-205/3 38-140/2 13-116/0 41-113/2 | 8-51/1 DNP 11-101/1 13-39/0 DNP | 3-7/0 DNP 8-19/0 2-6/0 DNP 8-32/0 | 11-55/0 8-34/1 35/0 8-26/1 5-66/0 10-39/1 | 9-35/1 11-66/0 10-29/0 13-62/1 4-31/0 DNP | 3-9/0 5-39/0 9-13/0 DNP DNP | 4-2/0 5-14/0 143/0 DNP DNP 5-9/0 | DNP 7-58/0 5-19/0 DNP 4-19/0 11-15/1 | 15-75/1 2-11/0 7-20/1 2-7/0 DNP 7-18/0 | 9-29/0 DNP 15-12/1 DNP DNP | | | |
| Clark, J WR 3-2/0 1-3/0 - 21/0 DNP DNP DNP | McClease, D RB Fox, C RB Jackson, J QB Peoples, S RB Bush, AJ QB Holston, J RB Savoy, S WR | 62-263/3 38-222/1 82-205/3 38-140/2 13-116/0 41-113/2 20-83/1 | 8-51/1 DNP 11-101/1 13-39/0 DNP - 3-6/0 | 3-7/0 DNP 8-19/0 2-6/0 DNP 8-32/0 | 11-55/0 8-34/1 35/0 8-26/1 5-66/0 10-39/1 1-1/0 | 9-35/1 11-66/0 10-29/0 13-62/1 4-31/0 DNP 1-11/0 | 3-9/0 5-39/0 9-13/0 DNP DNP - 2-8/1 | 4-2/0 5-14/0 143/0 DNP DNP 5-9/0 31/0 | DNP 7-58/0 5-19/0 DNP 4-19/0 11-15/1 3-19/0 | 15-75/1 2-11/0 7-20/1 2-7/0 DNP 7-18/0 3-30/0 | 9-29/0 DNP 15-12/1 DNP DNP - 4-9/0 | | | |
| Grimsley, H WR 1-1/0 DNP 1-1/0 1-1/0 1-1/0 | McClease, D RB Fox, C RB Jackson, J QB Peoples, S RB Bush, AJ QB Holston, J RB Savoy, S WR Pimpleton, K WR | 62-263/3 38-222/1 82-205/3 38-140/2 13-116/0 41-113/2 20-83/1 1-4/0 | 8-51/1 DNP 11-101/1 13-39/0 DNP - 3-6/0 DNP | 3-7/0 DNP 8-19/0 2-6/0 DNP 8-32/0 | 11-55/0 8-34/1 35/0 8-26/1 5-66/0 10-39/1 1-1/0 | 9-35/1 11-66/0 10-29/0 13-62/1 4-31/0 DNP 1-11/0 | 3-9/0 5-39/0 9-13/0 DNP DNP - 2-8/1 DNP | 4-2/0 5-14/0 143/0 DNP DNP 5-9/0 31/0 | DNP 7-58/0 5-19/0 DNP 4-19/0 11-15/1 3-19/0 1-4/0 | 15-75/1 2-11/0 7-20/1 2-7/0 DNP 7-18/0 3-30/0 DNP | 9-29/0 DNP 15-12/1 DNP DNP - 4-9/0 DNP | | | |
| Carroll, C.J. WR 51/0 - 1-2/0 1-5/0 - 38/0 DNP DNP DNP DNP TEAM 914/0 - 1-0/0 25/0 24/0 - 22/0 23/0 - RECEIVING PLAYER NO-YDS/TD WWU DEL ECU ODU CU BC UNC DUKE MIAMI GT PITT UVA Phillips, C WR 58-793/6 7-138/1 6-90/1 14-189/3 7-106/0 7-74/0 1-11/0 5-49/1 4-35/0 7-101/0 Savoy, S WR 34-427/4 4-42/0 4-63/0 4-30/1 2-28/0 4-35/1 9-139/1 1-23/0 2-28/1 4-39/0 Keene, D TE 10-167/0 - - 1-14/0 1-10/0 2-4/0 4-66/0 1-33/0 1-40/0 - - Kumah, E WR 13-136/1 - - 1-5/0 3-17/0 4-53/0 2-23/1 1-16/0 2-22/0 Cumingham, C TE <td< td=""><td>McClease, D RB Fox, C RB Jackson, J QB Peoples, S RB Bush, AJ QB Holston, J RB Savoy, S WR Pimpleton, K WR Murphy, H WR</td><td>62-263/3 38-222/1 82-205/3 38-140/2 13-116/0 41-113/2 20-83/1 1-4/0 1-3/0</td><td>8-51/1 DNP 11-101/1 13-39/0 DNP - 3-6/0 DNP DNP</td><td>3-7/0 DNP 8-19/0 2-6/0 DNP 8-32/0 - DNP</td><td>11-55/0 8-34/1 35/0 8-26/1 5-66/0 10-39/1 1-1/0</td><td>9-35/1 11-66/0 10-29/0 13-62/1 4-31/0 DNP 1-11/0</td><td>3-9/0 5-39/0 9-13/0 DNP DNP - 2-8/1 DNP</td><td>4-2/0 5-14/0 143/0 DNP DNP 5-9/0 31/0</td><td>DNP 7-58/0 5-19/0 DNP 4-19/0 11-15/1 3-19/0 1-4/0 1-3/0</td><td>15-75/1 2-11/0 7-20/1 2-7/0 DNP 7-18/0 3-30/0 DNP</td><td>9-29/0 DNP 15-12/1 DNP DNP - 4-9/0 DNP DNP</td><td></td><td></td><td></td></td<> | McClease, D RB Fox, C RB Jackson, J QB Peoples, S RB Bush, AJ QB Holston, J RB Savoy, S WR Pimpleton, K WR Murphy, H WR | 62-263/3 38-222/1 82-205/3 38-140/2 13-116/0 41-113/2 20-83/1 1-4/0 1-3/0 | 8-51/1 DNP 11-101/1 13-39/0 DNP - 3-6/0 DNP DNP | 3-7/0 DNP 8-19/0 2-6/0 DNP 8-32/0 - DNP | 11-55/0 8-34/1 35/0 8-26/1 5-66/0 10-39/1 1-1/0 | 9-35/1 11-66/0 10-29/0 13-62/1 4-31/0 DNP 1-11/0 | 3-9/0 5-39/0 9-13/0 DNP DNP - 2-8/1 DNP | 4-2/0 5-14/0 143/0 DNP DNP 5-9/0 31/0 | DNP 7-58/0 5-19/0 DNP 4-19/0 11-15/1 3-19/0 1-4/0 1-3/0 | 15-75/1 2-11/0 7-20/1 2-7/0 DNP 7-18/0 3-30/0 DNP | 9-29/0 DNP 15-12/1 DNP DNP - 4-9/0 DNP DNP | | | |
| RECEIVING PLAYER NO-YDS/TD WU DEL ECU ODU CU BC UNC DUKE MIAMI GT PIT UVA Phillips, C WR 58-793/6 7-138/1 6-90/1 14-189/3 7-106/0 7-74/0 1-11/0 5-49/1 4-35/0 7-101/0 Savoy, S WR 34-427/4 4-42/0 4-63/0 4-30/1 2-28/0 4-35/1 9-139/1 1-23/0 2-28/1 4-39/0 Keene, D TE 10-167/0 - - 1-14/0 1-10/0 2-4/0 4-66/0 1-33/0 1-40/0 - Kumah, E WR 13-136/1 - - - 1-26/0 - - 3-48/0 2-21/1 1-16/0 2-22/0 - Murphy, H WR 9-129/0 1-39/0 - - 1-26/0 - - 3-48/0 2-21/1 1-16/0 2-22/0 - Murphy, H WR 9-129/3 1-3/0 1-4/1 1-70/1 - 2-7/0 1-13/0 1-4/1 | McClease, D RB Fox, C RB Jackson, J QB Peoples, S RB Bush, AJ QB Holston, J RB Savoy, S WR Pimpleton, K WR Murphy, H WR Clark, J WR | 62-263/3 38-222/1 82-205/3 38-140/2 13-116/0 41-113/2 20-83/1 1-4/0 1-3/0 3-2/0 | 8-51/1 DNP 11-101/1 13-39/0 DNP - 3-6/0 DNP DNP DNP 1-3/0 | 3-7/0 DNP 8-19/0 2-6/0 DNP 8-32/0 - DNP | 11-55/0 8-34/1 35/0 8-26/1 5-66/0 10-39/1 1-1/0 | 9-35/1 11-66/0 10-29/0 13-62/1 4-31/0 DNP 1-11/0 | 3-9/0 5-39/0 9-13/0 DNP DNP - 2-8/1 DNP | 4-2/0 5-14/0 143/0 DNP DNP 5-9/0 31/0 | DNP 7-58/0 5-19/0 DNP 4-19/0 11-15/1 3-19/0 1-4/0 1-3/0 | 15-75/1 2-11/0 7-20/1 2-7/0 DNP 7-18/0 3-30/0 DNP | 9-29/0 DNP 15-12/1 DNP DNP - 4-9/0 DNP DNP | | | |
| PLAYER NO-YDS/TD WU DEL ECU DU CU BC UNC DUKE MIAMI GT PIT UVA Phillips, C WR 58-793/6 7-138/1 6-90/1 14-189/3 7-106/0 7-74/0 1-11/0 5-49/1 4-35/0 7-101/0 3-101/0 3-13/0 1-23/0 2-28/1 4-39/0 4-60/0 1-30/0 1-16/0 2-22/0 4-39/0 4-39/0 4-39/0 4-39/0 4-39/0 4-39/0 4-39/0 4-39/0 4-39/0 4-39/0 4-39/0< | McClease, D RB Fox, C RB Jackson, J QB Peoples, S RB Bush, AJ QB Holston, J RB Savoy, S WR Pimpleton, K WR Murphy, H WR Clark, J WR Grimsley, H WR | 62-263/3 38-222/1 82-205/3 38-140/2 13-116/0 41-113/2 20-83/1 1-4/0 1-3/0 3-2/0 1-1/0 | 8-51/1 DNP 11-101/1 13-39/0 DNP - 3-6/0 DNP DNP DNP 1-3/0 DNP | 3-7/0 DNP 8-19/0 2-6/0 DNP 8-32/0 - - DNP | 11-55/0 8-34/1 35/0 8-26/1 5-66/0 10-39/1 1-1/0 - 21/0 | 9-35/1 11-66/0 10-29/0 13-62/1 4-31/0 DNP 1-11/0 | 3-9/0 5-39/0 9-13/0 DNP DNP - 2-8/1 DNP | 4-2/0 5-14/0 143/0 DNP DNP 5-9/0 31/0 | DNP 7-58/0 5-19/0 DNP 4-19/0 11-15/1 3-19/0 1-4/0 1-3/0 - 1-1/0 | 15-75/1 2-11/0 7-20/1 2-7/0 DNP 7-18/0 3-30/0 DNP DNP - | 9-29/0 DNP 15-12/1 DNP DNP - 4-9/0 DNP DNP DNP | | | |
| Phillips, C WR 58-793/6 7-138/1 6-90/1 14-189/3 7-106/0 7-74/0 1-11/0 5-49/1 4-35/0 7-101/0 Savoy, S WR 34-427/4 4-42/0 4-63/0 4-30/1 2-28/0 4-35/1 9-139/1 1-23/0 2-28/1 4-39/0 Keene, D TE 10-167/0 1-14/0 1-10/0 2-4/0 4-66/0 1-33/0 1-40/0 Kumah, E WR 13-136/1 1-5/0 3-17/0 4-53/0 2-23/1 1-16/0 2-22/0 Cunningham, C TE 7-130/0 1-39/0 1-26/0 3-48/0 2-17/0 Murphy, H WR 9-129/0 DNP DNP 2-29/0 1-17/0 3-43/0 3-40/0 - DNP DNP DNP DNP McMillian, T RB 9-126/3 1-3/0 1-4/1 1-70/1 - 2-7/0 1-13/0 1-4/1 1-27/0 12/0 Carroll, C J. WR 10-124/1 2-13/0 3-56/0 - 2-10/1 3-45/0 DNP DNP DNP DNP DNP DNP Clark, J WR 6-80/0 - 1-8/0 1-34/0 DNP DNP DNP DNP DNP DNP DNP DNP DNP Clark, J WR 6-80/0 - 1-8/0 1-34/0 DNP DNP DNP DNP DNP 1-6/0 DNP McClease, D RB 8-57/0 - 1-1/0 1-15/0 2-23/0 2-14/0 - DNP | McClease, D RB Fox, C RB Jackson, J QB Peoples, S RB Bush, AJ QB Holston, J RB Savoy, S WR Pimpleton, K WR Murphy, H WR Clark, J WR | 62-263/3 38-222/1 82-205/3 38-140/2 13-116/0 41-113/2 20-83/1 1-4/0 1-3/0 3-2/0 1-1/0 51/0 | 8-51/1 DNP 11-101/1 13-39/0 DNP - 3-6/0 DNP DNP DNP 1-3/0 DNP | 3-7/0 DNP 8-19/0 2-6/0 DNP 8-32/0 - DNP - 1-2/0 | 11-55/0 8-34/1 35/0 8-26/1 5-66/0 10-39/1 1-1/0 - 21/0 - 1-5/0 | 9-35/1 11-66/0 10-29/0 13-62/1 4-31/0 DNP 1-11/0 | 3-9/0 5-39/0 9-13/0 DNP DNP - 2-8/1 DNP - DNP - 38/0 | 4-2/0 5-14/0 143/0 DNP DNP 5-9/0 31/0 - DNP | DNP 7-58/0 5-19/0 DNP 4-19/0 11-15/1 3-19/0 1-4/0 1-3/0 1-1/0 DNP | 15-75/1 2-11/0 7-20/1 2-7/0 DNP 7-18/0 3-30/0 DNP DNP DNP | 9-29/0 DNP 15-12/1 DNP DNP - 4-9/0 DNP DNP DNP DNP | | | |
| Savoy, S WR 34-427/4 4-42/0 4-63/0 4-30/1 2-28/0 4-35/1 9-139/1 1-23/0 2-28/1 4-39/0 Keene, D TE 10-167/0 - - 1-14/0 1-10/0 2-4/0 4-66/0 1-33/0 1-40/0 - Kumah, E WR 13-136/1 - - - 1-5/0 3-17/0 4-53/0 2-23/1 1-16/0 2-22/0 Cunningham, C TE 7-130/0 1-39/0 - - 1-26/0 - - 3-48/0 2-17/0 Murphy, H WR 9-129/0 DNP DNP 2-29/0 1-17/0 3-43/0 3-40/0 - DNP DNP McMillian, T RB 9-126/3 1-3/0 1-4/1 1-70/1 - 2-7/0 1-13/0 1-4/1 1-27/0 1-27/0 Carroll, C.J. WR 10-124/1 2-13/0 3-56/0 - 2-10/1 3-45/0 DNP DNP DNP DNP DNP Clark, J WR 6-80/0 - 1-8/0< | McClease, D RB Fox, C RB Jackson, J QB Peoples, S RB Bush, AJ QB Holston, J RB Savoy, S WR Pimpleton, K WR Murphy, H WR Clark, J WR Grimsley, H WR Carroll, C.J. WR | 62-263/3 38-222/1 82-205/3 38-140/2 13-116/0 41-113/2 20-83/1 1-4/0 1-3/0 3-2/0 1-1/0 914/0 | 8-51/1 DNP 11-101/1 13-39/0 DNP - 3-6/0 DNP DNP DNP DNP DNP 1-3/0 DNP | 3-7/0 DNP 8-19/0 2-6/0 DNP 8-32/0 - - DNP - - 1-2/0 1-0/0 | 11-55/0 8-34/1 35/0 8-26/1 5-66/0 10-39/1 1-1/0 - 21/0 - 1-5/0 25/0 | 9-35/1 11-66/0 10-29/0 13-62/1 4-31/0 DNP 1-11/0 - - DNP - - 24/0 | 3-9/0 5-39/0 9-13/0 DNP DNP - 2-8/1 DNP - DNP - 38/0 | 4-2/0 5-14/0 143/0 DNP DNP 5-9/0 31/0 - DNP | DNP 7-58/0 5-19/0 DNP 4-19/0 11-15/1 3-19/0 1-4/0 1-3/0 - 1-1/0 DNP | 15-75/1 2-11/0 7-20/1 2-7/0 DNP 7-18/0 3-30/0 DNP DNP DNP - - DNP 23/0 | 9-29/0 DNP 15-12/1 DNP DNP - 4-9/0 DNP DNP DNP DNP | | | |
| Keene, D TE 10-167/0 - - 1-14/0 1-10/0 2-4/0 4-66/0 1-33/0 1-40/0 - Kumah, E WR 13-136/1 - - - 1-5/0 3-17/0 4-53/0 2-23/1 1-16/0 2-22/0 Cunningham, C TE 7-130/0 1-39/0 - - 1-26/0 - - 3-48/0 2-17/0 Murphy, H WR 9-129/0 DNP DNP 2-29/0 1-17/0 3-43/0 3-40/0 - DNP DNP McMillian, T RB 9-126/3 1-3/0 1-4/1 1-70/1 - 2-7/0 1-13/0 1-4/1 1-27/0 1-2/0 Carroll, C.J. WR 10-124/1 2-13/0 3-56/0 - 2-10/1 3-45/0 DNP DNP DNP DNP Clark, J WR 6-80/0 - 1-8/0 DNP DNP DNP DNP DNP DNP 2-216/0 - 2-16/0 Peoples, S RB 4-79/2 - - | McClease, D RB Fox, C RB Jackson, J QB Peoples, S RB Bush, AJ QB Holston, J RB Savoy, S WR Pimpleton, K WR Murphy, H WR Clark, J WR Grimsley, H WR Carroll, C.J. WR | 62-263/3 38-222/1 82-205/3 38-140/2 13-116/0 41-113/2 20-83/1 1-4/0 1-3/0 3-2/0 1-1/0 914/0 | 8-51/1 DNP 11-101/1 13-39/0 DNP - 3-6/0 DNP DNP DNP DNP DNP 1-3/0 DNP | 3-7/0 DNP 8-19/0 2-6/0 DNP 8-32/0 - - DNP - 1-2/0 1-0/0 | 11-55/0 8-34/1 35/0 8-26/1 5-66/0 10-39/1 1-1/0 - 21/0 - 1-5/0 25/0 | 9-35/1 11-66/0 10-29/0 13-62/1 4-31/0 DNP 1-11/0 - - DNP - - 24/0 | 3-9/0 5-39/0 9-13/0 DNP DNP - 2-8/1 DNP - DNP - 38/0 | 4-2/0 5-14/0 143/0 DNP DNP 5-9/0 31/0 - DNP - DNP | DNP 7-58/0 5-19/0 DNP 4-19/0 11-15/1 3-19/0 1-4/0 1-3/0 - 1-1/0 DNP | 15-75/1 2-11/0 7-20/1 2-7/0 DNP 7-18/0 3-30/0 DNP DNP DNP - - DNP 23/0 | 9-29/0 DNP 15-12/1 DNP DNP - 4-9/0 DNP DNP DNP DNP DNP | GT | PITT | UVA |
| Kumah, E WR 13-136/1 - - - 1-5/0 3-17/0 4-53/0 2-23/1 1-16/0 2-22/0 Cunningham, C TE 7-130/0 1-39/0 - - 1-26/0 - - 3-48/0 2-17/0 Murphy, H WR 9-129/0 DNP DNP 2-29/0 1-17/0 3-43/0 3-40/0 - DNP DNP McMillian, T RB 9-126/3 1-3/0 1-4/1 1-70/1 - 2-7/0 1-13/0 1-4/1 1-27/0 1-2/0 Carroll, C J. WR 10-124/1 2-13/0 3-56/0 - 2-10/1 3-45/0 DNP DNP DNP DNP Clark, J WR 6-80/0 - 1-8/0 1-34/0 DNP DNP DNP DNP DNP DNP Peoples, S RB 4-79/2 - - - 3-73/2 DNP DNP DNP 1-6/0 DNP McClease, D RB 8-57/0 - 1-1/0 1-15/0 2-23/0 | McClease, D RB Fox, C RB Jackson, J QB Peoples, S RB Bush, AJ QB Holston, J RB Savoy, S WR Pimpleton, K WR Murphy, H WR Clark, J WR Grimsley, H WR Carroll, C.J. WR TEAM | 62-263/3 38-222/1 82-205/3 38-140/2 13-116/0 41-113/2 20-83/1 1-4/0 1-3/0 3-2/0 1-1/0 51/0 914/0 NO-YDS/TD 58-793/6 | 8-51/1 DNP 11-101/1 13-39/0 DNP - 3-6/0 DNP DNP 1-3/0 DNP - - - - - - - - - - - - - | 3-7/0 DNP 8-19/0 2-6/0 DNP 8-32/0 DNP - 1-2/0 1-0/0 DEL 6-90/1 | 11-55/0 8-34/1 35/0 8-26/1 5-66/0 10-39/1 1-1/0 - 21/0 - 1-5/0 25/0 | 9-35/1 11-66/0 10-29/0 13-62/1 4-31/0 DNP 1-11/0 - - - DNP - 24/0 ODU 7-106/0 | 3-9/0 5-39/0 9-13/0 DNP DNP - 2-8/1 DNP - DNP - 38/0 - CU | 4-2/0 5-14/0 143/0 DNP DNP 5-9/0 31/0 - DNP DNP - BC 1-11/0 | DNP 7-58/0 5-19/0 DNP 4-19/0 11-15/1 3-19/0 1-4/0 1-3/0 DNP 22/0 UNC 5-49/1 | 15-75/1 2-11/0 7-20/1 2-7/0 DNP 7-18/0 3-30/0 DNP DNP DNP DNP 23/0 DUKE 4-35/0 | 9-29/0 DNP 15-12/1 DNP | GT | PITT | UVA |
| Cunningham, C TE 7-130/0 1-39/0 - - 1-26/0 - - - 3-48/0 2-17/0 Murphy, H WR 9-129/0 DNP DNP 2-29/0 1-17/0 3-43/0 3-40/0 - DNP DNP McMillian, T RB 9-126/3 1-3/0 1-4/1 1-70/1 - 2-7/0 1-13/0 1-4/1 1-27/0 12/0 Carroll, C.J. WR 10-124/1 2-13/0 3-56/0 - 2-10/1 3-45/0 DNP DNP DNP DNP DNP Clark, J WR 6-80/0 - 1-8/0 1-34/0 DNP DNP DNP DNP DNP Peoples, S RB 4-79/2 - - - 3-73/2 DNP DNP DNP 1-6/0 DNP McClease, D RB 8-57/0 - 1-1/0 1-15/0 2-23/0 2-14/0 - DNP - 2-4/0 Fox, C RB 5-33/0 DNP DNP - - | McClease, D RB Fox, C RB Jackson, J QB Peoples, S RB Bush, AJ QB Holston, J RB Savoy, S WR Pimpleton, K WR Murphy, H WR Clark, J WR Grimsley, H WR Carroll, C.J. WR TEAM RECEIVING PLAYER | 62-263/3 38-222/1 82-205/3 38-140/2 13-116/0 41-113/2 20-83/1 1-4/0 1-3/0 3-2/0 1-1/0 914/0 NO-YDS/TD 58-793/6 34-427/4 | 8-51/1 DNP 11-101/1 13-39/0 DNP - 3-6/0 DNP DNP 1-3/0 DNP - - - - - - - - - - - - - | 3-7/0 DNP 8-19/0 2-6/0 DNP 8-32/0 DNP - 1-2/0 1-0/0 DEL 6-90/1 | 11-55/0 8-34/1 35/0 8-26/1 5-66/0 10-39/1 1-1/0 - 21/0 25/0 ECU 14-189/3 | 9-35/1 11-66/0 10-29/0 13-62/1 4-31/0 DNP 1-11/0 - - - DNP - 24/0 ODU 7-106/0 | 3-9/0 5-39/0 9-13/0 DNP DNP - 2-8/1 DNP - DNP - 38/0 - CU | 4-2/0 5-14/0 143/0 DNP DNP 5-9/0 31/0 - DNP - | DNP 7-58/0 5-19/0 DNP 4-19/0 11-15/1 3-19/0 1-4/0 1-3/0 DNP 22/0 UNC 5-49/1 | 15-75/1 2-11/0 7-20/1 2-7/0 DNP 7-18/0 3-30/0 DNP DNP DNP - DNP - DNP - DNP 23/0 DUKE 4-35/0 2-28/1 | 9-29/0 DNP 15-12/1 DNP DNP - 4-9/0 DNP DNP - DNP - DNP - MIAMI 7-101/0 | GT | PITT | UVA |
| Murphy, H WR 9-129/0 DNP DNP 2-29/0 1-17/0 3-43/0 3-40/0 - DNP DNP McMillian, T RB 9-126/3 1-3/0 1-4/1 1-70/1 - 2-7/0 1-13/0 1-4/1 1-2/0 1-2/0 Carroll, C J. WR 10-124/1 2-13/0 3-56/0 - 2-10/1 3-45/0 DNP DNP DNP DNP DNP Clark, J WR 6-80/0 - 1-8/0 1-34/0 DNP DNP DNP 2-22/0 - 2-16/0 Peoples, S RB 4-79/2 - - - 3-73/2 DNP DNP DNP 1-6/0 DNP McClease, D RB 8-57/0 - 1-1/0 1-15/0 2-23/0 2-14/0 - DNP - 2-4/0 Fox, C RB 5-33/0 DNP DNP - - 4-13/0 - 1-20/0 - DNP Denmark, S WR 2-28/1 DNP DNP - | McClease, D RB Fox, C RB Jackson, J QB Peoples, S RB Bush, AJ QB Holston, J RB Savoy, S WR Pimpleton, K WR Murphy, H WR Clark, J WR Grimsley, H WR Carroll, C.J. WR TEAM RECEIVING PLAYER Phillips, C WR Savoy, S WR Keene, D TE | 62-263/3 38-222/1 82-205/3 38-140/2 13-116/0 41-113/2 20-83/1 1-4/0 1-3/0 3-2/0 1-1/0 51/0 914/0 NO-YDS/TD 58-793/6 34-427/4 10-167/0 | 8-51/1 DNP 11-101/1 13-39/0 DNP - 3-6/0 DNP DNP 1-3/0 DNP - - - - - - - - - - - - - | 3-7/0 DNP 8-19/0 2-6/0 DNP 8-32/0 DNP - 1-2/0 1-0/0 DEL 6-90/1 | 11-55/0 8-34/1 35/0 8-26/1 5-66/0 10-39/1 1-1/0 - 21/0 25/0 ECU 14-189/3 4-30/1 | 9-35/1 11-66/0 10-29/0 13-62/1 4-31/0 DNP 1-11/0 DNP 24/0 ODU 7-106/0 2-28/0 1-10/0 | 3-9/0 5-39/0 9-13/0 9-13/0 DNP DNP - 2-8/1 DNP - 5 DNP - 38/0 - CU 7-74/0 4-35/1 2-4/0 | 4-2/0 5-14/0 143/0 DNP DNP 5-9/0 31/0 - DNP DNP - DNP - DNP - DNP - DNP - DNP - 4-66/0 | DNP 7-58/0 5-19/0 DNP 4-19/0 11-15/1 3-19/0 1-4/0 1-3/0 - 1-1/0 DNP 22/0 UNC 5-49/1 1-23/0 1-33/0 | 15-75/1 2-11/0 7-20/1 2-7/0 DNP 7-18/0 3-30/0 DNP DNP DNP 23/0 DUKE 4-35/0 2-28/1 1-40/0 | 9-29/0 DNP 15-12/1 DNP DNP - 4-9/0 DNP DNP DNP DNP DNP DNP | GT | PITT | UVA |
| McMillian, T RB 9-126/3 1-3/0 1-4/1 1-70/1 - 2-7/0 1-13/0 1-4/1 1-27/0 12/0 Carroll, C.J. WR 10-124/1 2-13/0 3-56/0 - 2-10/1 3-45/0 DNP DNP DNP DNP Clark, J WR 6-80/0 - 1-8/0 1-34/0 DNP DNP DNP 2-22/0 - 2-16/0 Peoples, S RB 4-79/2 - - - 3-73/2 DNP DNP DNP 1-6/0 DNP McClease, D RB 8-57/0 - 1-1/0 1-15/0 2-23/0 2-14/0 - DNP - 2-4/0 Fox, C RB 5-33/0 DNP DNP - - 4-13/0 - 1-20/0 - DNP Denmark, S WR 2-28/1 DNP DNP - - DNP DNP DNP DNP DNP | McClease, D RB Fox, C RB Jackson, J QB Peoples, S RB Bush, AJ QB Holston, J RB Savoy, S WR Pimpleton, K WR Murphy, H WR Clark, J WR Grimsley, H WR Carroll, C.J. WR TEAM RECEIVING PLAYER Phillips, C WR Savoy, S WR Keene, D TE Kumah, E WR | 62-263/3 38-222/1 82-205/3 38-140/2 13-116/0 41-113/2 20-83/1 1-4/0 1-3/0 3-2/0 1-1/0 51/0 914/0 NO-YDS/TD 58-793/6 34-427/4 10-167/0 13-136/1 | 8-51/1 DNP 11-101/1 13-39/0 DNP - 3-6/0 DNP DNP DNP 1-3/0 DNP - - - - - - - - - - - - - | 3-7/0 DNP 8-19/0 2-6/0 DNP 8-32/0 DNP 1-2/0 1-0/0 DEL 6-90/1 4-63/0 | 11-55/0 8-34/1 35/0 8-26/1 5-66/0 10-39/1 1-1/0 - 21/0 - 1-5/0 25/0 ECU 14-189/3 4-30/1 1-14/0 | 9-35/1 11-66/0 10-29/0 13-62/1 4-31/0 DNP 1-11/0 DNP 24/0 ODU 7-106/0 2-28/0 1-10/0 1-5/0 | 3-9/0 5-39/0 9-13/0 9-13/0 DNP DNP - 2-8/1 DNP - 5 DNP - 38/0 - CU 7-74/0 4-35/1 2-4/0 | 4-2/0 5-14/0 143/0 DNP DNP 5-9/0 31/0 - DNP DNP - DNP - DNP - DNP - DNP - DNP - 4-66/0 | DNP 7-58/0 5-19/0 DNP 4-19/0 11-15/1 3-19/0 1-4/0 1-3/0 - 1-1/0 DNP 22/0 UNC 5-49/1 1-23/0 1-33/0 | 15-75/1 2-11/0 7-20/1 2-7/0 DNP 7-18/0 3-30/0 DNP DNP DNP DNP 23/0 DUKE 4-35/0 2-28/1 1-40/0 1-16/0 | 9-29/0 DNP 15-12/1 DNP DNP - 4-9/0 DNP DNP DNP DNP DNP DNP | GT | PITT | UVA |
| Carroll, C.J. WR 10-124/1 2-13/0 3-56/0 - 2-10/1 3-45/0 DNP DNP DNP DNP Clark, J WR 6-80/0 - 1-8/0 1-34/0 DNP DNP DNP 2-22/0 - 2-16/0 Peoples, S RB 4-79/2 - - - 3-73/2 DNP DNP DNP 1-6/0 DNP McClease, D RB 8-57/0 - 1-1/0 1-15/0 2-23/0 2-14/0 - DNP - 2-4/0 Fox, C RB 5-33/0 DNP DNP - - 4-13/0 - 1-20/0 - DNP Denmark, S WR 2-28/1 DNP DNP - - DNP DNP DNP DNP | McClease, D RB Fox, C RB Jackson, J QB Peoples, S RB Bush, AJ QB Holston, J RB Savoy, S WR Pimpleton, K WR Murphy, H WR Clark, J WR Grimsley, H WR Carroll, C.J. WR TEAM RECEIVING PLAYER Phillips, C WR Savoy, S WR Keene, D TE Kumah, E WR Cunningham, C TE | 62-263/3 38-222/1 82-205/3 38-140/2 13-116/0 41-113/2 20-83/1 1-4/0 1-3/0 3-2/0 1-1/0 51/0 914/0 NO-YDS/TD 58-793/6 34-427/4 10-167/0 13-136/1 7-130/0 | 8-51/1 DNP 11-101/1 13-39/0 DNP - 3-6/0 DNP DNP 1-3/0 DNP | 3-7/0 DNP 8-19/0 2-6/0 DNP 8-32/0 DNP 1-2/0 1-0/0 DEL 6-90/1 4-63/0 | 11-55/0 8-34/1 3-5/0 8-26/1 5-66/0 10-39/1 1-1/0 1-5/0 25/0 ECU 14-189/3 4-30/1 1-14/0 | 9-35/1 11-66/0 10-29/0 13-62/1 4-31/0 DNP 1-11/0 DNP 24/0 ODU 7-106/0 2-28/0 1-5/0 1-5/0 | 3-9/0 5-39/0 9-13/0 PNP DNP - 2-8/1 DNP - DNP - 38/0 - CU 7-74/0 4-35/1 2-4/0 3-17/0 | 4-2/0 5-14/0 143/0 DNP DNP 5-9/0 31/0 DNP - DNP - DNP - DNP - 4-66/0 4-53/0 | DNP 7-58/0 5-19/0 DNP 4-19/0 11-15/1 3-19/0 1-4/0 1-3/0 DNP 22/0 UNC 5-49/1 1-23/0 1-33/0 2-23/1 | 15-75/1 2-11/0 7-20/1 2-7/0 DNP 7-18/0 3-30/0 DNP DNP DNP DNP 23/0 DUKE 4-35/0 2-28/1 1-40/0 1-16/0 3-48/0 | 9-29/0 DNP 15-12/1 DNP DNP - 4-9/0 DNP DNP DNP | GT | PITT | UVA |
| Clark, J WR 6-80/0 - 1-8/0 1-34/0 DNP DNP DNP 2-22/0 - 2-16/0 Peoples, S RB 4-79/2 - - - 3-73/2 DNP DNP DNP 1-6/0 DNP McClease, D RB 8-57/0 - 1-1/0 1-15/0 2-23/0 2-14/0 - DNP - 2-4/0 Fox, C RB 5-33/0 DNP DNP - - 4-13/0 - 1-20/0 - DNP Denmark, S WR 2-28/1 DNP DNP - - DNP DNP DNP | McClease, D RB Fox, C RB Jackson, J QB Peoples, S RB Bush, AJ QB Holston, J RB Savoy, S WR Pimpleton, K WR Murphy, H WR Clark, J WR Grimsley, H WR Carroll, C.J. WR TEAM RECEIVING PLAYER Phillips, C WR Savoy, S WR Keene, D TE Kumah, E WR Cunningham, C TE Murphy, H WR | 62-263/3 38-222/1 82-205/3 38-140/2 13-116/0 41-113/2 20-83/1 1-4/0 1-3/0 3-2/0 51/0 914/0 NO-YDS/TD 58-793/6 34-427/4 10-167/0 13-136/1 7-130/0 9-129/0 | 8-51/1 DNP 11-101/1 13-39/0 DNP - 3-6/0 DNP DNP 1-3/0 DNP | 3-7/0 DNP 8-19/0 2-6/0 DNP 8-32/0 DNP - 1-2/0 1-0/0 DEL 6-90/1 4-63/0 - DNP | 11-55/0 8-34/1 35/0 8-26/1 5-66/0 10-39/1 1-1/0 - 21/0 25/0 ECU 14-189/3 4-30/1 1-14/0 - 2-2-29/0 | 9-35/1 11-66/0 10-29/0 13-62/1 4-31/0 DNP 1-11/0 DNP 24/0 ODU 7-106/0 2-28/0 1-5/0 1-5/0 | 3-9/0 5-39/0 9-13/0 DNP DNP 2-8/1 DNP 38/0 CU 7-74/0 4-35/1 2-4/0 3-17/0 3-43/0 | 4-2/0 5-14/0 143/0 DNP DNP 5-9/0 31/0 DNP - DNP - DNP DNP | DNP 7-58/0 5-19/0 DNP 4-19/0 11-15/1 3-19/0 1-4/0 1-3/0 DNP 22/0 UNC 5-49/1 1-23/0 1-33/0 2-23/1 | 15-75/1 2-11/0 7-20/1 2-7/0 DNP 7-18/0 3-30/0 DNP DNP DNP DNP 23/0 DWE 4-35/0 2-28/1 1-40/0 1-16/0 3-48/0 DNP | 9-29/0 DNP 15-12/1 DNP DNP - 4-9/0 DNP DNP DNP DNP DNP DNP DNP - DNP | GT | PITT | UVA |
| Peoples, S RB 4-79/2 - - - 3-73/2 DNP DNP DNP 1-6/0 DNP McClease, D RB 8-57/0 - 1-1/0 1-15/0 2-23/0 2-14/0 - DNP - 2-4/0 Fox, C RB 5-33/0 DNP DNP - - 4-13/0 - 1-20/0 - DNP Denmark, S WR 2-28/1 DNP DNP - - DNP DNP DNP | McClease, D RB Fox, C RB Jackson, J QB Peoples, S RB Bush, AJ QB Holston, J RB Savoy, S WR Pimpleton, K WR Murphy, H WR Clark, J WR Grimsley, H WR Carroll, C.J. WR TEAM RECEIVING PLAYER Phillips, C WR Savoy, S WR Keene, D TE Kumah, E WR Cunningham, C TE Murphy, H WR McMillian, T RB | 62-263/3 38-222/1 82-205/3 38-140/2 13-116/0 41-113/2 20-83/1 1-4/0 1-3/0 3-2/0 1-1/0 51/0 914/0 NO-YDS/TD 58-793/6 34-427/4 10-167/0 13-136/1 7-130/0 9-129/0 9-126/3 | 8-51/1 DNP 11-101/1 13-39/0 DNP - 3-6/0 DNP 1-3/0 DNP | 3-7/0 DNP 8-19/0 2-6/0 DNP 8-32/0 1-2/0 1-0/0 DEL 6-90/1 4-63/0 | 11-55/0 8-34/1 35/0 8-26/1 5-66/0 10-39/1 1-1/0 - 21/0 - 1-5/0 25/0 ECU 14-189/3 4-30/1 1-14/0 - 2-29/0 1-70/1 | 9-35/1 11-66/0 10-29/0 13-62/1 4-31/0 DNP 1-11/0 DNP 24/0 ODU 7-106/0 2-28/0 1-10/0 1-5/0 1-16/0 | 3-9/0 5-39/0 9-13/0 9-13/0 DNP DNP | 4-2/0 5-14/0 143/0 DNP DNP 5-9/0 31/0 DNP DNP - DNP DNP | DNP 7-58/0 5-19/0 DNP 4-19/0 11-15/1 3-19/0 1-4/0 1-3/0 - 1-1/0 DNP 22/0 UNC 5-49/1 1-23/0 1-33/0 2-23/1 - 1-4/1 | 15-75/1 2-11/0 7-20/1 2-7/0 DNP 7-18/0 3-30/0 DNP DNP DNP 23/0 DUKE 4-35/0 2-28/1 1-40/0 1-16/0 3-48/0 DNP 1-27/0 | 9-29/0 DNP 15-12/1 DNP DNP | GT | PITT | UVA |
| McClease, D RB 8-57/0 - 1-1/0 1-15/0 2-23/0 2-14/0 - DNP - 2-4/0 Fox, C RB 5-33/0 DNP DNP - - 4-13/0 - 1-20/0 - DNP Denmark, S WR 2-28/1 DNP DNP - - DNP DNP DNP | McClease, D RB Fox, C RB Jackson, J QB Peoples, S RB Bush, AJ QB Holston, J RB Savoy, S WR Pimpleton, K WR Murphy, H WR Clark, J WR Grimsley, H WR Carroll, C.J. WR TEAM RECEIVING PLAYER Phillips, C WR Savoy, S WR Keene, D TE Kumah, E WR Cunningham, C TE Murphy, H WR McMillian, T RB Carroll, C.J. WR | 62-263/3 38-222/1 82-205/3 38-140/2 13-116/0 41-113/2 20-83/1 1-4/0 1-3/0 3-2/0 1-1/0 51/0 914/0 NO-YDS/TD 58-793/6 34-427/4 10-167/0 13-136/1 7-130/0 9-126/3 10-124/1 | 8-51/1 DNP 11-101/1 13-39/0 DNP - 3-6/0 DNP DNP 1-3/0 DNP | 3-7/0 DNP 8-19/0 2-6/0 DNP 8-32/0 DNP - 1-2/0 1-0/0 DEL 6-90/1 4-63/0 - DNP 1-4/1 3-56/0 | 11-55/0 8-34/1 3-5/0 8-26/1 5-66/0 10-39/1 1-1/0 - 21/0 1-5/0 25/0 ECU 14-189/3 4-30/1 1-14/0 - 2-29/0 1-70/1 | 9-35/1 11-66/0 10-29/0 13-62/1 4-31/0 DNP 1-11/0 DNP 24/0 ODU 7-106/0 2-28/0 1-10/0 1-5/0 1-26/0 1-17/0 - 2-10/1 | 3-9/0 5-39/0 9-13/0 P-13/0 DNP DNP - 2-8/1 DNP - DNP - 38/0 - CU 7-74/0 4-35/1 2-4/0 3-17/0 - 3-43/0 2-7/0 3-45/0 | 4-2/0 5-14/0 143/0 DNP DNP 5-9/0 31/0 DNP DNP - DNP DNP | DNP 7-58/0 5-19/0 DNP 4-19/0 11-15/1 3-19/0 1-4/0 1-3/0 DNP 2-2/0 UNC 5-49/1 1-23/0 1-33/0 2-23/1 - 1-4/1 DNP | 15-75/1 2-11/0 7-20/1 2-7/0 DNP 7-18/0 3-30/0 DNP DNP DNP 23/0 DUKE 4-35/0 2-28/1 1-40/0 1-16/0 3-48/0 DNP 1-27/0 DNP | 9-29/0 DNP 15-12/1 DNP DNP 4-9/0 DNP DNP DNP MIAMI 7-101/0 4-39/0 2-22/0 2-17/0 DNP 12/0 DNP | GT | PITT | UVA |
| Fox, C RB 5-33/0 DNP DNP - - 4-13/0 - 1-20/0 - DNP Denmark, S WR 2-28/1 DNP DNP - - DNP DNP DNP DNP | McClease, D RB Fox, C RB Jackson, J QB Peoples, S RB Bush, AJ QB Holston, J RB Savoy, S WR Pimpleton, K WR Murphy, H WR Clark, J WR Grimsley, H WR Carroll, C.J. WR TEAM RECEIVING PLAYER Phillips, C WR Savoy, S WR Keene, D TE Kumah, E WR Cunningham, C TE Murphy, H WR McMillian, T RB Carroll, C.J. WR | 62-263/3 38-222/1 82-205/3 38-140/2 13-116/0 41-113/2 20-83/1 1-4/0 1-3/0 3-2/0 1-1/0 51/0 914/0 NO-YDS/TD 58-793/6 34-427/4 10-167/0 13-136/1 7-130/0 9-129/0 9-126/3 10-124/1 6-80/0 | 8-51/1 DNP 11-101/1 13-39/0 DNP - 3-6/0 DNP DNP DNP 1-3/0 DNP | 3-7/0 DNP 8-19/0 2-6/0 DNP 8-32/0 DNP - 1-2/0 1-0/0 DEL 6-90/1 4-63/0 DNP 1-4/1 3-56/0 1-8/0 | 11-55/0 8-34/1 3-5/0 8-26/1 5-66/0 10-39/1 1-1/0 - 21/0 1-5/0 25/0 ECU 14-189/3 4-30/1 1-14/0 - 2-29/0 1-70/1 | 9-35/1 11-66/0 10-29/0 13-62/1 4-31/0 DNP 1-11/0 DNP 24/0 ODU 7-106/0 2-28/0 1-10/0 1-5/0 1-16/0 1-17/0 - 2-10/1 DNP | 3-9/0 5-39/0 9-13/0 P-13/0 DNP DNP 2-8/1 DNP DNP 38/0 CU 7-74/0 4-35/1 2-4/0 3-17/0 3-43/0 2-7/0 DNP | 4-2/0 5-14/0 143/0 DNP DNP 5-9/0 31/0 DNP - DNP - DNP DNP | DNP 7-58/0 5-19/0 DNP 4-19/0 11-15/1 3-19/0 1-4/0 1-3/0 - 1-1/0 DNP 22/0 UNC 5-49/1 1-23/0 1-33/0 2-23/1 - 1-4/1 DNP 2-22/0 | 15-75/1 2-11/0 7-20/1 2-7/0 DNP 7-18/0 3-30/0 DNP DNP DNP 23/0 DUKE 4-35/0 2-28/1 1-40/0 1-16/0 3-48/0 DNP 1-27/0 DNP | 9-29/0 DNP 15-12/1 DNP DNP - 4-9/0 DNP DNP DNP - DNP | GT | PITT | UVA |
| Denmark, S WR 2-28/1 DNP DNP DNP DNP 2-28/1 DNP DNP | McClease, D RB Fox, C RB Jackson, J QB Peoples, S RB Bush, AJ QB Holston, J RB Savoy, S WR Pimpleton, K WR Murphy, H WR Clark, J WR Grimsley, H WR Carroll, C.J. WR TEAM RECEIVING PLAYER Phillips, C WR Savoy, S WR Keene, D TE Kumah, E WR Cunningham, C TE Murphy, H WR McMillian, T RB Carroll, C.J. WR Peoples, S RB | 62-263/3 38-222/1 82-205/3 38-140/2 13-116/0 41-113/2 20-83/1 1-4/0 5-1/0 9-14/0 NO-YDS/TD 58-793/6 34-427/4 10-167/0 13-136/1 7-130/0 9-129/0 9-126/3 10-124/1 6-80/0 4-79/2 | 8-51/1 DNP 11-101/1 13-39/0 DNP 3-6/0 DNP DNP DNP 1-3/0 DNP 1-38/1 4-42/0 DNP 1-3/0 DNP 1-3/0 DNP 1-39/0 DNP 1-3/0 DNP 1-3/0 DNP 1-3/0 DNP 1-3/0 DNP | 3-7/0 DNP 8-19/0 2-6/0 DNP 8-32/0 DNP - 1-2/0 1-0/0 DEL 6-90/1 4-63/0 DNP 1-4/1 3-56/0 1-8/0 | 11-55/0 8-34/1 35/0 8-26/1 5-66/0 10-39/1 1-1/0 - 21/0 - 1-5/0 25/0 ECU 14-189/3 4-30/1 1-14/0 - 2-29/0 1-70/1 - 1-34/0 | 9-35/1 11-66/0 10-29/0 13-62/1 4-31/0 DNP 1-11/0 DNP 24/0 ODU 7-106/0 2-28/0 1-10/0 1-5/0 1-17/0 - 2-10/1 DNP 3-73/2 | 3-9/0 5-39/0 9-13/0 P-13/0 DNP DNP 2-8/1 DNP 38/0 38/0 CU 7-74/0 4-35/1 2-4/0 3-17/0 3-43/0 2-7/0 3-45/0 DNP DNP | 4-2/0 5-14/0 143/0 DNP DNP 5-9/0 31/0 DNP - DNP - DNP DNP | DNP 7-58/0 5-19/0 DNP 4-19/0 11-15/1 3-19/0 1-4/0 1-3/0 DNP 22/0 UNC 5-49/1 1-23/0 1-33/0 2-23/1 - 1-4/1 DNP 2-2/0 DNP | 15-75/1 2-11/0 7-20/1 2-7/0 DNP 7-18/0 3-30/0 DNP DNP DNP 23/0 DUKE 4-35/0 2-28/1 1-40/0 1-16/0 3-48/0 DNP DNP 1-27/0 DNP | 9-29/0 DNP 15-12/1 DNP DNP - 4-9/0 DNP | GT | PITT | UVA |
| | McClease, D RB Fox, C RB Jackson, J QB Peoples, S RB Bush, AJ QB Holston, J RB Savoy, S WR Pimpleton, K WR Murphy, H WR Clark, J WR Grimsley, H WR Carroll, C.J. WR TEAM RECEIVING PLAYER Phillips, C WR Savoy, S WR Keene, D TE Kumah, E WR Cunningham, C TE Murphy, H WR McMillian, T RB Carroll, C.J. WR Clark, J WR Peoples, S RB McClease, D RB | 62-263/3 38-222/1 82-205/3 38-140/2 13-116/0 41-113/2 20-83/1 1-4/0 5-1/0 9-14/0 NO-YDS/TD 58-793/6 34-427/4 10-167/0 13-136/1 7-130/0 9-126/3 10-124/1 6-80/0 4-79/2 8-57/0 | 8-51/1 DNP 11-101/1 13-39/0 DNP - 3-6/0 DNP DNP 1-3/0 DNP | 3-7/0 DNP 8-19/0 2-6/0 DNP 8-32/0 DNP - 1-2/0 1-0/0 DEL 6-90/1 4-63/0 DNP 1-4/1 3-56/0 1-8/0 | 11-55/0 8-34/1 35/0 8-26/1 5-66/0 10-39/1 1-1/0 1-5/0 25/0 ECU 14-189/3 4-30/1 1-14/0 2-29/0 1-70/1 - 1-34/0 - 1-15/0 | 9-35/1 11-66/0 10-29/0 13-62/1 4-31/0 DNP 1-11/0 DNP 24/0 ODU 7-106/0 2-28/0 1-10/0 1-5/0 1-26/0 1-17/0 - 2-10/1 DNP 3-73/2 2-23/0 | 3-9/0 5-39/0 9-13/0 9-13/0 PNP DNP - 2-8/1 DNP - 38/0 - 38/0 4-35/1 2-4/0 3-17/0 3-45/0 DNP DNP DNP DNP DNP 2-14/0 | 4-2/0 5-14/0 143/0 DNP DNP 5-9/0 31/0 DNP - DNP - DNP DNP | DNP 7-58/0 5-19/0 DNP 4-19/0 11-15/1 3-19/0 1-4/0 1-3/0 DNP 22/0 UNC 5-49/1 1-23/0 1-33/0 2-23/1 - 1-4/1 DNP 2-22/0 DNP DNP | 15-75/1 2-11/0 7-20/1 2-7/0 DNP 7-18/0 3-30/0 DNP DNP DNP 23/0 DNKE 4-35/0 2-28/1 1-40/0 1-16/0 3-48/0 DNP 1-27/0 DNP | 9-29/0 DNP 15-12/1 DNP DNP - 4-9/0 DNP DNP DNP DNP DNP DNP DNP DNP - DNP 12/0 DNP 2-4/0 | GT | PITT | UVA |
| Grimsley, H WR 2-20/0 DNP - 1-7/0 1-13/0 | McClease, D RB Fox, C RB Jackson, J QB Peoples, S RB Bush, AJ QB Holston, J RB Savoy, S WR Pimpleton, K WR Murphy, H WR Clark, J WR Grimsley, H WR Carroll, C.J. WR TEAM RECEIVING PLAYER Phillips, C WR Savoy, S WR Keene, D TE Kumah, E WR Cunningham, C TE Murphy, H WR McMillian, T RB Carroll, C.J. WR Clark, J WR Peoples, S RB McClease, D RB Fox, C RB | 62-263/3 38-222/1 82-205/3 38-140/2 13-116/0 41-113/2 20-83/1 1-4/0 1-3/0 3-2/0 1-1/0 51/0 914/0 NO-YDS/TD 58-793/6 34-427/4 10-167/0 13-136/1 7-130/0 9-129/0 9-126/3 10-124/1 6-80/0 4-79/2 8-57/0 5-33/0 | 8-51/1 DNP 11-101/1 13-39/0 DNP - 3-6/0 DNP 1-3/0 DNP | 3-7/0 DNP 8-19/0 2-6/0 DNP 8-32/0 | 11-55/0 8-34/1 35/0 8-26/1 5-66/0 10-39/1 1-1/0 | 9-35/1 11-66/0 10-29/0 13-62/1 4-31/0 DNP 1-11/0 DNP 24/0 ODU 7-106/0 2-28/0 1-10/0 1-5/0 1-16/0 1-26/0 1-17/0 DNP 3-73/2 2-23/0 | 3-9/0 5-39/0 9-13/0 9-13/0 DNP DNP - 2-8/1 DNP - 38/0 - CU 7-74/0 4-35/1 2-4/0 3-17/0 3-45/0 DNP DNP DNP 2-14/0 4-13/0 | 4-2/0 5-14/0 143/0 DNP DNP 5-9/0 31/0 DNP - DNP DNP | DNP 7-58/0 5-19/0 DNP 4-19/0 11-15/1 3-19/0 1-4/0 1-3/0 - 1-1/0 DNP 22/0 UNC 5-49/1 1-23/0 1-33/0 2-23/1 - 1-4/1 DNP 2-22/0 DNP DNP 1-20/0 | 15-75/1 2-11/0 7-20/1 2-7/0 DNP 7-18/0 3-30/0 DNP DNP DNP 23/0 DUKE 4-35/0 2-28/1 1-40/0 1-16/0 3-48/0 DNP 1-27/0 DNP 1-6/0 | 9-29/0 DNP 15-12/1 DNP DNP 4-9/0 DNP DNP DNP DNP DNP DNP DNP DNP DNP | GT | PITT | UVA |
| | McClease, D RB Fox, C RB Jackson, J QB Peoples, S RB Bush, AJ QB Holston, J RB Savoy, S WR Pimpleton, K WR Murphy, H WR Clark, J WR Grimsley, H WR Carroll, C.J. WR TEAM RECEIVING PLAYER Phillips, C WR Savoy, S WR Keene, D TE Kumah, E WR Cunningham, C TE Murphy, H WR McMillian, T RB Carroll, C.J. WR Clark, J WR Peoples, S RB McClease, D RB Fox, C RB Denmark, S WR | 62-263/3 38-222/1 82-205/3 38-140/2 13-116/0 41-113/2 20-83/1 1-4/0 1-3/0 5-1/0 9-14/0 NO-YDS/TD 58-793/6 34-427/4 10-167/0 13-136/1 7-130/0 9-126/3 10-124/1 6-80/0 4-79/2 8-57/0 5-33/0 2-28/1 | 8-51/1 DNP 11-101/1 13-39/0 DNP - 3-6/0 DNP DNP 1-3/0 DNP | 3-7/0 DNP 8-19/0 2-6/0 DNP 8-32/0 DNP - 1-2/0 1-0/0 DEL 6-90/1 4-63/0 DNP 1-4/1 3-56/0 1-8/0 DNP DNP | 11-55/0 8-34/1 3-5/0 8-26/1 5-66/0 10-39/1 1-1/0 1-5/0 25/0 ECU 14-189/3 4-30/1 1-14/0 - 2-29/0 1-70/1 - 1-34/0 - 1-15/0 | 9-35/1 11-66/0 10-29/0 13-62/1 4-31/0 DNP 1-11/0 DNP 24/0 ODU 7-106/0 2-28/0 1-10/0 1-5/0 1-26/0 1-17/0 DNP 3-73/2 2-23/0 | 3-9/0 5-39/0 9-13/0 P-13/0 DNP DNP | 4-2/0 5-14/0 143/0 DNP DNP 5-9/0 31/0 DNP DNP - DNP - BC 1-11/0 9-139/1 4-66/0 4-53/0 - 3-40/0 1-13/0 DNP DNP DNP DNP DNP DNP DNP DNP | DNP 7-58/0 5-19/0 DNP 4-19/0 11-15/1 3-19/0 1-4/0 1-3/0 DNP 22/0 UNC 5-49/1 1-23/0 1-33/0 2-23/1 | 15-75/1 2-11/0 7-20/1 2-7/0 DNP 7-18/0 3-30/0 DNP DNP DNP 23/0 DUKE 4-35/0 2-28/1 1-40/0 1-16/0 3-48/0 DNP 1-27/0 DNP 1-6/0 DNP | 9-29/0 DNP 15-12/1 DNP DNP 4-9/0 DNP DNP DNP DNP MIAMI 7-101/0 4-39/0 2-22/0 2-17/0 DNP 12/0 DNP 2-16/0 DNP 2-4/0 DNP DNP | GT | PITT | UVA |

DEFENSIVE GAME-BY-GAME

| TOTAL TACKLES PLAYER | UA-A | тот | WVU | DEL | ECU | ODU | CU | вс | UNC | DUKE | MIAMI | GТ | PITT | UVA |
|--|--|--|---|---|---|----------------------------------|---|-------------------|--|--|--------------------------|----|------|------|
| Edmunds, Tr LB | 38-39 | 77 | 5-2 | 6-8 | 3-3 | 2-4 | 2-7 | 6-2 | 4-4 | 2-8 | 8-1 | | | |
| Motuapuaka, A LB | 29-34 | 63 | 9-3 | 1-7 | 3-3 | 2-1 | 5-4 | 2-4 | 2-7 | 2-4 | 3-1 | | | |
| Reynolds, M DB | 35-24 | 59 | 5-1 | 5-6 | 6-4 | 4-1 | 2-3 | 4-5 | 2-2 | 4-2 | 3-0 | | | |
| Edmunds, Te | 28-28 | 56 | 6-1 | 4-4 | 3-0 | 1-1 | 2-8 | 3-4 | 3-5 | 4-4 | 2-1 | | | |
| Floyd, R DB | 28-23 | 51 | 4-1 | 5-5 | 0-1 | 1-3 | 6-4 | 2-3 | 4-3 | 3-3 | 3-0 | | | |
| Hill, T DE | 16-19 | 35 | 2-2 | 1-2 | 2-1 | 1-0 | 4-2 | 1-4 | 1-5 | 2-3 | 2-0 | | | |
| Walker, R DT | 13-19 | 32 | 1-1 | 2-2 | 0-1 | 1-4 | 1-3 | 3-3 | 1-3 | 3-1 | 1-1 | | | |
| Settle, T DT | 15-13 | 28 | 2-0 | 1-0 | 1-0 | 1-2 | 1-5 | 3-2 | 2-3 | 0-1 | 4-0 | | | |
| Alexander, A CB | 20-2 | 22 | 9-0 | 3-2 | DNP | DNP | 2-0 | 2-0 | - | 1-0 | 3-0 | | | |
| Mihota, V DL | 7-13 | 20 | 1-0 | 1-3 | 0-1 | 1-1 | 1-1 | 1-3 | 0-1 | 0-2 | 2-1 | | | |
| Facyson, B CB Hewitt, J DT | 10-5 4-7 | 15 11 | 0-1 | 0-1 | 0-1 1-2 | 2-2 1-2 | 2-1 DNP | 1-0 | 1-0 2-0 | 3-0 0-1 | 1-0 0-1 | | | |
| Gaines, H DE | 6-4 | 10 | 1-1 | 0-1 | 1-0 | 1-2 | DNP | 0-1 | 2-0 | 1-2 | 1-0 | | | |
| Stroman, G DB | 3-5 | 8 | 0-2 | 1-0 | 1-0 | 0-1 | - DIVI | 0-1 | 0-1 | 1-0 | 1-0 | | | |
| Deablo, D DB | 6-2 | 8 | 6-0 | 0-1 | 0-1 | - | DNP | DNP | DNP | DNP | DNP | | | |
| Shegog, A LB | 5-3 | 8 | 1-1 | - | 2-0 | - | - | 0-1 | 2-0 | 0-1 | - | | | |
| Huelskamp, S LB | 3-2 | 5 | - | - | 3-0 | - | - | 0-2 | - | _ | - | | | |
| Newsome, D DB | 2-2 | 4 | - | 1-0 | 0-1 | - | 0-1 | - | 1-0 | - | - | | | |
| Belmar, E DL | 2-2 | 4 | - | - | - | - | 0-1 | 0-1 | 1-0 | - | 1-0 | | | |
| Watts, B DB | 3-1 | 4 | - | - | 1-1 | 1-0 | - | - | - | 1-0 | - | | | |
| Burke, X DL | 0-3 | 3 | DNP | DNP | 0-1 | - | DNP | 0-1 | 0-1 | - | - | | | |
| Taylor, J DE | 1-1 | 2 | - | 1-0 | 0-1 | - | DNP | DNP | - | DNP | DNP | | | |
| McMillian, T | 2-0 | 2 | - | - | - | - | - | - | - | | 2-0 | | | |
| Keene, D | 0-2 | 2 | - | - | - | - | - | 0-1 | 0-1 | - | - | | | |
| Quillen, J DB | 1-1 | 2 | DNP | DNP | - | - | - | 0-1 | 1-0 | - | - | | | |
| Slye, Joey | 1-1 | 2 | - | - | 1-0 | - | - | 0-1 | - | - | - | | | |
| Ladler, K DB | 1-1 | 2 | - | - | 1-1 | - | - | | - | - | - DND | | | |
| Nijman, Y | 0-1 1-0 | 1 | - | - | | | - | 0-1 | - | - | 1-0 | | | |
| Jackson, J Skeens, T | 0-1 | 1 | | 0-1 | DNP | DNP | | DNP | | DNP | DNP | | | |
| Hunter, D DB | 0-1 | 1 | | - | DINF - | DNP | DNP | - DINF | 0-1 | DINF - | - DINF | | | |
| Minor, R DL | 0-1 | 1 | DNP | | 0-1 | - | DNP | DNP | DNP | DNP | DNP | | | |
| Rivers, D LB | 0-1 | 1 | DNP | DNP | - | DNP | DNP | - | 0-1 | DNP | DNP | | | |
| Deluliis, D | 0-1 | 1 | DNP | DNP | DNP | DNP | DNP | 0-1 | DNP | DNP | DNP | | | |
| | | | | | | | | | | | | | | |
| Osterloh, P | 1-0 | 1 | DNP | DNP | DNP | DNP | DNP | DNP | - | - | 1-0 | | | |
| | 1-0 | 11 | DNP | DNP | DNP | DNP | DNP | DNP | = | - | 1-0 | | | |
| SACKS | | | | | , | | | | | | | GT | PITT | IIVA |
| SACKS PLAYER | UA-A | тот | DNP WVU | DEL | ECU | ODU | CU | ВС | UNC | DUKE | 1-0 MIAMI | GТ | PITT | UVA |
| SACKS PLAYER Hill, T DE | UA-A 3-1 | TOT 3.5 | WVU - | | , | ODU - | CU 1.0-7 | BC - | UNC 1.0-11 | DUKE 0.5-4 | MIAMI | GТ | PITT | UVA |
| SACKS PLAYER Hill, T DE Settle, T DT | UA-A 3-1 2-2 | TOT 3.5 3.0 | WVU | DEL - - | ECU 1.0-9 | ODU | CU | ВС | UNC | DUKE | MIAMI - - | GT | PITT | UVA |
| SACKS PLAYER Hill, T DE | UA-A 3-1 | TOT 3.5 | WVU - | DEL - | ECU 1.0-9 | ODU - - | CU 1.0-7 1.0-1 | BC - - | UNC 1.0-11 1.0-10 | DUKE 0.5-4 | MIAMI - | GT | PITT | UVA |
| SACKS PLAYER Hill, T DE Settle, T DT Edmunds, Tr LB | UA-A 3-1 2-2 2-1 | TOT 3.5 3.0 2.5 | WVU - 1.0-4 | DEL - - 1.5-19 | ECU 1.0-9 | ODU - - | CU 1.0-7 1.0-1 | BC - - | UNC 1.0-11 1.0-10 | DUKE 0.5-4 - | MIAMI - - 1.0-4 | GT | PITT | UVA |
| SACKS PLAYER Hill, T DE Settle, T DT Edmunds, Tr LB Motuapuaka, A LB | UA-A 3-1 2-2 2-1 2-1 | 3.5 3.0 2.5 2.5 | 1.0-4 - 1.0-2 | DEL - - 1.5-19 | ECU 1.0-9 - - 0.5-5 | ODU - - - - 1.0-1 | CU 1.0-7 1.0-1 | BC - - - | 1.0-11 1.0-10 | 0.5-4 - - | MIAMI - - 1.0-4 | GT | PITT | UVA |
| SACKS PLAYER Hill, T DE Settle, T DT Edmunds, Tr LB Motuapuaka, A LB Walker, R DT | UA-A 3-1 2-2 2-1 2-1 2-1 | 3.5 3.0 2.5 2.5 2.5 | 1.0-4 - 1.0-2 | DEL - - 1.5-19 - | ECU 1.0-9 - - 0.5-5 | ODU | 1.0-7 1.0-1 | BC | UNC 1.0-11 1.0-10 - - 1.5-10 | 0.5-4 - - - | MIAMI 1.0-4 - 1.0-8 | GT | РІТТ | UVA |
| SACKS PLAYER Hill, T DE Settle, T DT Edmunds, Tr LB Motuapuaka, A LB Walker, R DT Mihota, V DL | UA-A 3-1 2-2 2-1 2-1 2-1 0-3 0-3 1-1 | 3.5 3.0 2.5 2.5 2.5 1.5 | 1.0-4 - 1.0-2 | DEL - - 1.5-19 - - 0.5-2 | ECU 1.0-9 - - 0.5-5 - - - | ODU 1.0-1 | 1.0-7 1.0-1 | BC | UNC 1.0-11 1.0-10 - - 1.5-10 0.5-5 | 0.5-4 - - - - 0.5-3 | MIAMI 1.0-4 - 1.0-8 | GT | PITT | UVA |
| SACKS PLAYER Hill, T DE Settle, T DT Edmunds, Tr LB Motuapuaka, A LB Walker, R DT Mihota, V DL Reynolds, M DB Edmunds, Te Alexander, A CB | UA-A 3-1 2-2 2-1 2-1 2-1 0-3 0-3 1-1 1-0 | TOT 3.5 3.0 2.5 2.5 2.5 1.5 1.5 1.0 | 1.0-4 1.0-2 - | DEL - 1.5-19 - 0.5-2 1.0-7 1.0-9 | ECU 1.0-9 - - 0.5-5 | ODU 1.0-1 | CU 1.0-7 1.0-1 - - - - - - - 1.0-7 | BC | 1.0-11 1.0-10 - 1.5-10 0.5-5 0.5-5 | DUKE 0.5-4 0.5-3 | MIAMI 1.0-4 - 1.0-8 | GT | PITT | UVA |
| SACKS PLAYER Hill, T DE Settle, T DT Edmunds, Tr LB Motuapuaka, A LB Walker, R DT Mihota, V DL Reynolds, M DB Edmunds, Te Alexander, A CB Gaines, H DE | UA-A 3-1 2-2 2-1 2-1 2-1 0-3 0-3 1-1 1-0 | 3.5 3.0 2.5 2.5 2.5 1.5 1.5 1.0 | ### Total Property of the Indian Property of Indian Property | DEL | ECU 1.0-9 - - 0.5-5 - - - DNP | ODU | CU 1.0-7 1.0-1 - - - - - - 1.0-7 DNP | BC | 1.0-11 1.0-10 - - 1.5-10 0.5-5 0.5-5 0.5-6 - 1.0-9 | 0.5-4 - - - 0.5-3 - - | MIAMI 1.0-4 - 1.0-8 | GT | PITT | UVA |
| SACKS PLAYER Hill, T DE Settle, T DT Edmunds, Tr LB Motuapuaka, A LB Walker, R DT Mihota, V DL Reynolds, M DB Edmunds, Te Alexander, A CB | UA-A 3-1 2-2 2-1 2-1 2-1 0-3 0-3 1-1 1-0 | TOT 3.5 3.0 2.5 2.5 2.5 1.5 1.5 1.0 | 1.0-4 1.0-2 - | DEL - 1.5-19 - 0.5-2 1.0-7 1.0-9 | ECU 1.0-9 - - 0.5-5 - - - | ODU 1.0-1 DNP | CU 1.0-7 1.0-1 - - - - - - - 1.0-7 | BC | 1.0-11 1.0-10 - 1.5-10 0.5-5 0.5-5 | DUKE 0.5-4 0.5-3 | MIAMI 1.0-4 - 1.0-8 | GT | PITT | UVA |
| SACKS PLAYER Hill, T DE Settle, T DT Edmunds, Tr LB Motuapuaka, A LB Walker, R DT Mihota, V DL Reynolds, M DB Edmunds, Te Alexander, A CB Gaines, H DE Deablo, D DB | UA-A 3-1 2-2 2-1 2-1 2-1 0-3 0-3 1-1 1-0 | 3.5 3.0 2.5 2.5 2.5 1.5 1.5 1.0 | ### Total Property of the Indian Property of Indian Property | DEL | ECU 1.0-9 - - 0.5-5 - - - DNP | ODU | CU 1.0-7 1.0-1 - - - - - - 1.0-7 DNP | BC | 1.0-11 1.0-10 - - 1.5-10 0.5-5 0.5-5 0.5-6 - 1.0-9 | 0.5-4 - - - 0.5-3 - - | MIAMI 1.0-4 - 1.0-8 | GT | PITT | UVA |
| SACKS PLAYER Hill, T DE Settle, T DT Edmunds, Tr LB Motuapuaka, A LB Walker, R DT Mihota, V DL Reynolds, M DB Edmunds, Te Alexander, A CB Gaines, H DE Deablo, D DB TACKLES FOR LOSS | UA-A 3-1 2-2 2-1 2-1 2-1 0-3 0-3 1-1 1-0 0-1 | 3.5 3.0 2.5 2.5 2.5 1.5 1.5 1.0 | ### Total Property of the Indian Property of Indian Property | DEL | ECU 1.0-9 - - 0.5-5 - - - DNP | ODU | CU 1.0-7 1.0-1 - - - - - 1.0-7 DNP | BC | 1.0-11 1.0-10 - - 1.5-10 0.5-5 0.5-5 0.5-6 - 1.0-9 | 0.5-4 - - - 0.5-3 - - | MIAMI | GT | PITT | |
| SACKS PLAYER Hill, T DE Settle, T DT Edmunds, Tr LB Motuapuaka, A LB Walker, R DT Mihota, V DL Reynolds, M DB Edmunds, Te Alexander, A CB Gaines, H DE Deablo, D DB | UA-A 3-1 2-2 2-1 2-1 2-1 0-3 0-3 1-1 1-0 | TOT 3.5 3.0 2.5 2.5 2.5 1.5 1.5 1.0 0.5 | WVU - 1.0-4 - 1.0-2 | DEL | ECU 1.0-9 0.5-5 DNP - 0.5-5 | ODU | CU 1.0-7 1.0-1 - - - - - - 1.0-7 DNP | BC DNP | 1.0-11 1.0-10 - - 1.5-10 0.5-5 0.5-6 0.5-6 - 1.0-9 | 0.5-4 - - - 0.5-3 - - - DNP | MIAMI 1.0-4 - 1.0-8 | | | UVA |
| SACKS PLAYER Hill, T DE Settle, T DT Edmunds, Tr LB Motuapuaka, A LB Walker, R DT Mihota, V DL Reynolds, M DB Edmunds, Te Alexander, A CB Gaines, H DE Deablo, D DB TACKLES FOR LOSS PLAYER | UA-A 3-1 2-2 2-1 2-1 2-1 0-3 0-3 1-1 1-0 0-1 | TOT 3.5 3.0 2.5 2.5 2.5 1.5 1.0 1.0 0.5 | WVU - 1.0-4 - 1.0-2 | DEL | ECU 1.0-9 0.5-5 DNP - 0.5-5 | ODU | CU 1.0-7 1.0-1 - - - - - 1.0-7 DNP DNP | BC DNP | 1.0-11 1.0-10 - - 1.5-10 0.5-5 0.5-5 0.5-6 - 1.0-9 DNP | 0.5-4 - - - 0.5-3 - - - DNP | MIAMI | | | |
| SACKS PLAYER Hill, T DE Settle, T DT Edmunds, Tr LB Motuapuaka, A LB Walker, R DT Mihota, V DL Reynolds, M DB Edmunds, Te Alexander, A CB Gaines, H DE Deablo, D DB TACKLES FOR LOSS PLAYER Settle, T DT | UA-A 3-1 2-2 2-1 2-1 2-1 2-1 0-3 0-3 1-1 1-0 0-1 UA-A 8-5 | TOT 3.5 3.0 2.5 2.5 2.5 1.5 1.0 1.0 0.5 | ### WVU | DEL | ECU 1.0-9 - 0.5-5 DNP - 0.5-5 ECU | ODU 1.0-1 DNP ODU 0.5-1 | CU 1.0-7 1.0-1 1.0-7 DNP DNP CU 1.5-5 | BC | UNC 1.0-11 1.0-10 | 0.5-4 0.5-3 DNP | MIAMI | | | |
| SACKS PLAYER Hill, T DE Settle, T DT Edmunds, Tr LB Motuapuaka, A LB Walker, R DT Mihota, V DL Reynolds, M DB Edmunds, Te Alexander, A CB Gaines, H DE Deablo, D DB TACKLES FOR LOSS PLAYER Settle, T DT Reynolds, M DB | UA-A 3-1 2-2 2-1 2-1 2-1 0-3 0-3 1-1 1-0 1-0 0-1 UA-A 8-5 6-6 | TOT 3.5 3.0 2.5 2.5 2.5 1.5 1.5 1.0 0.5 TOT 10.5 9.0 | ### WVU | DEL 1.5-19 - 0.5-2 1.0-7 1.0-9 DEL 1.0-1 1.0-7 | ECU 1.0-9 0.5-5 DNP - 0.5-5 ECU - 2.5-3 | ODU 1.0-1 DNP ODU 0.5-1 | CU 1.0-7 1.0-1 1.0-7 DNP DNP CU 1.5-5 1.0-7 | BC | UNC 1.0-11 1.0-10 | 0.5-4 0.5-3 DNP DUKE - 2.5-8 | MIAMI | | | |
| SACKS PLAYER Hill, T DE Settle, T DT Edmunds, Tr LB Motuapuaka, A LB Walker, R DT Mihota, V DL Reynolds, M DB Edmunds, Te Alexander, A CB Gaines, H DE Deablo, D DB TACKLES FOR LOSS PLAYER Settle, T DT Reynolds, M DB Walker, R DT Motuapuaka, A LB Edmunds, Tr LB | UA-A 3-1 2-2 2-1 2-1 2-1 0-3 0-3 1-1 1-0 0-1 UA-A 8-5 6-6 5-6 6-3 | TOT 3.5 3.0 2.5 2.5 1.5 1.5 1.0 0.5 TOT 10.5 9.0 8.0 8.0 7.5 | WVU - 1.0-4 - 1.0-2 | DEL 1.5-19 - 0.5-2 1.0-7 1.0-9 DEL 1.0-1 1.0-7 0.5-1 4.0-26 | ECU 1.0-9 - 0.5-5 DNP - 0.5-5 ECU - 2.5-3 0.5-1 | ODU | CU 1.0-7 1.0-1 1.0-7 DNP DNP CU 1.5-5 1.0-7 | BC | UNC 1.0-11 1.0-10 1.5-10 0.5-5 0.5-6 - 1.0-9 DNP UNC 3.5-17 0.5-5 1.5-10 | DUKE 0.5-4 0.5-3 - DNP DUKE - 2.5-8 1.0-3 1.0-1 1.0-2 | MIAMI | | | |
| SACKS PLAYER Hill, T DE Settle, T DT Edmunds, Tr LB Motuapuaka, A LB Walker, R DT Mihota, V DL Reynolds, M DB Edmunds, Te Alexander, A CB Gaines, H DE Deablo, D DB TACKLES FOR LOSS PLAYER Settle, T DT Reynolds, M DB Walker, R DT Motuapuaka, A LB Edmunds, Tr LB Hill, T DE | UA-A 3-1 2-2 2-1 2-1 2-1 0-3 0-3 1-1 1-0 0-1 UA-A 8-5 6-6 5-6 5-6 6-3 5-3 | TOT 3.5 3.0 2.5 2.5 2.5 1.5 1.5 1.0 0.5 TOT 10.5 9.0 8.0 8.0 7.5 6.5 | WVU - 1.0-4 | DEL 1.5-19 - 0.5-2 1.0-7 1.0-9 DEL 1.0-1 1.0-7 0.5-1 4.0-26 1.5-6 | ECU 1.0-9 - 0.5-5 DNP - 0.5-5 ECU 2.5-3 0.5-1 1.5-6 | ODU | CU 1.0-7 1.0-1 1.0-7 DNP DNP CU 1.5-5 1.0-7 | BC | UNC 1.0-11 1.0-10 | DUKE 0.5-4 0.5-3 DNP DUKE - 2.5-8 1.0-3 1.0-1 | MIAMI | | | |
| SACKS PLAYER Hill, T DE Settle, T DT Edmunds, Tr LB Motuapuaka, A LB Walker, R DT Mihota, V DL Reynolds, M DB Edmunds, Te Alexander, A CB Gaines, H DE Deablo, D DB TACKLES FOR LOSS PLAYER Settle, T DT Reynolds, M DB Walker, R DT Motuapuaka, A LB Edmunds, Tr LB Hill, T DE Mihota, V DL | UA-A 3-1 2-2 2-1 2-1 2-1 0-3 0-3 1-1 1-0 1-0 0-1 UA-A 8-5 6-6 5-6 5-6 6-3 5-3 1-5 | TOT 3.5 3.0 2.5 2.5 2.5 1.5 1.5 1.0 0.5 TOT 10.5 9.0 8.0 7.5 6.5 3.5 | WVU | DEL 1.5-19 - 0.5-2 1.0-7 1.0-9 DEL 1.0-1 1.0-7 0.5-1 4.0-26 | ECU 1.0-9 - 0.5-5 DNP - 0.5-5 ECU - 2.5-3 0.5-1 1.5-6 - 2.0-11 | ODU | CU 1.0-7 1.0-1 1.0-7 1.0-7 1.0-7 DNP DNP CU 1.5-5 1.0-7 1.5-11 | BC | UNC 1.0-11 1.0-10 - 1.5-10 0.5-5 0.5-6 - 1.0-9 DNP UNC 3.5-17 0.5-5 1.5-10 1.0-2 | DUKE 0.5-4 0.5-3 - DNP DUKE - 2.5-8 1.0-3 1.0-1 1.0-2 | MIAMI | | | |
| SACKS PLAYER Hill, T DE Settle, T DT Edmunds, Tr LB Motuapuaka, A LB Walker, R DT Mihota, V DL Reynolds, M DB Edmunds, Te Alexander, A CB Gaines, H DE Deablo, D DB TACKLES FOR LOSS PLAYER Settle, T DT Reynolds, M DB Walker, R DT Motuapuaka, A LB Edmunds, Tr LB Hill, T DE Mihota, V DL Alexander, A CB | UA-A 3-1 2-2 2-1 2-1 2-1 0-3 0-3 1-1 1-0 0-1 UA-A 8-5 6-6 5-6 5-6 6-3 5-3 1-5 2-0 | TOT 3.5 3.0 2.5 2.5 2.5 1.5 1.5 1.0 0.5 TOT 10.5 9.0 8.0 8.0 7.5 6.5 3.5 2.0 | WVU | DEL 1.5-19 - 0.5-2 1.0-7 1.0-9 DEL 1.0-1 1.0-7 0.5-1 0.5-1 4.0-26 1.5-6 2.0-7 | ECU 1.0-9 - 0.5-5 DNP - 0.5-5 ECU 2.5-3 0.5-1 1.5-6 - 2.0-11 - DNP | ODU | CU 1.0-7 1.0-1 1.0-7 1.0-7 1.0-7 DNP DNP DNP | BC | UNC 1.0-11 1.0-10 | DUKE 0.5-4 0.5-3 DNP DUKE - 2.5-8 1.0-3 1.0-1 1.0-2 0.5-4 | MIAMI | | | |
| SACKS PLAYER Hill, T DE Settle, T DT Edmunds, Tr LB Motuapuaka, A LB Walker, R DT Mihota, V DL Reynolds, M DB Edmunds, Te Alexander, A CB Gaines, H DE Deablo, D DB TACKLES FOR LOSS PLAYER Settle, T DT Reynolds, M DB Walker, R DT Motuapuaka, A LB Edmunds, Tr LB Hill, T DE Mihota, V DL Alexander, A CB Edmunds, Te | UA-A 3-1 2-2 2-1 2-1 2-1 0-3 0-3 1-1 1-0 0-1 UA-A 8-5 6-6 5-6 5-6 6-3 5-3 1-5 2-0 1-2 | TOT 3.5 3.0 2.5 2.5 2.5 1.5 1.5 1.0 0.5 TOT 10.5 9.0 8.0 8.0 7.5 6.5 3.5 2.0 2.0 | WVU - 1.0-4 | DEL 1.5-19 - 0.5-2 1.0-7 1.0-9 DEL 1.0-1 1.0-7 0.5-1 4.0-26 1.5-6 2.0-7 - 1.5-9 | ECU 1.0-9 - 0.5-5 | ODU | CU 1.0-7 1.0-1 1.0-7 DNP DNP CU 1.5-5 1.0-7 1.5-11 - 1.0-7 | BC | UNC 1.0-11 1.0-10 1.5-10 0.5-5 0.5-6 - 1.0-9 DNP UNC 3.5-17 0.5-5 1.5-10 1.5-1 1.0-2 1.0-11 0.5-5 - 0.5-6 | DUKE 0.5-4 0.5-3 DNP DUKE 2.5-8 1.0-3 1.0-1 1.0-2 0.5-4 0.5-3 | MIAMI 1.0-4 - 1.0-8 | | | |
| SACKS PLAYER Hill, T DE Settle, T DT Edmunds, Tr LB Motuapuaka, A LB Walker, R DT Mihota, V DL Reynolds, M DB Edmunds, Te Alexander, A CB Gaines, H DE Deablo, D DB TACKLES FOR LOSS PLAYER Settle, T DT Reynolds, M DB Walker, R DT Motuapuaka, A LB Edmunds, Tr LB Hill, T DE Mihota, V DL Alexander, A CB Edmunds, Tr LB Hill, T DE Mihota, V DL Alexander, A CB Edmunds, Te Gaines, H DE | UA-A 3-1 2-2 2-1 2-1 2-1 2-1 2-1 1-0 0-3 0-3 1-1 1-0 0-1 UA-A 8-5 6-6 5-6 5-6 6-3 5-3 1-5 2-0 1-2 2-0 | TOT 3.5 3.0 2.5 2.5 1.5 1.5 1.0 0.5 TOT 10.5 9.0 8.0 8.0 7.5 6.5 3.5 2.0 2.0 2.0 | WVU | DEL 1.5-19 - 0.5-2 1.0-7 1.0-9 DEL 1.0-1 1.0-7 0.5-1 4.0-26 1.5-6 2.0-7 1.5-9 | ECU 1.0-9 - 0.5-5 | ODU 1.0-1 | CU 1.0-7 1.0-1 | BC | UNC 1.0-11 1.0-10 | DUKE 0.5-4 0.5-3 DNP DUKE 2.5-8 1.0-3 1.0-1 1.0-2 0.5-4 0.5-3 1.0-1 | MIAMI | | | |
| SACKS PLAYER Hill, T DE Settle, T DT Edmunds, Tr LB Motuapuaka, A LB Walker, R DT Mihota, V DL Reynolds, M DB Edmunds, Te Alexander, A CB Gaines, H DE Deablo, D DB TACKLES FOR LOSS PLAYER Settle, T DT Reynolds, M DB Walker, R DT Motuapuaka, A LB Edmunds, Tr LB Hill, T DE Mihota, V DL Alexander, A CB Edmunds, Tr LB Hill, T DE Mihota, V DL Alexander, A CB Edmunds, Te Gaines, H DE Hewitt, J DT | UA-A 3-1 2-2 2-1 2-1 2-1 0-3 0-3 1-1 1-0 0-1 UA-A 8-5 6-6 5-6 5-6 6-3 5-3 1-5 2-0 1-2 2-0 1-2 | TOT 3.5 3.0 2.5 2.5 2.5 1.5 1.5 1.0 0.5 TOT 10.5 9.0 8.0 7.5 6.5 3.5 2.0 2.0 2.0 | WVU | DEL 1.5-19 - 0.5-2 1.0-7 1.0-9 DEL 1.0-1 1.0-7 0.5-1 4.0-26 1.5-6 2.0-7 - 1.5-9 | ECU 1.0-9 - 0.5-5 | ODU | CU 1.0-7 1.0-1 1.0-7 DNP DNP CU 1.5-5 1.0-7 1.5-11 - 1.0-7 | BC | UNC 1.0-11 1.0-10 1.5-10 0.5-5 0.5-6 - 1.0-9 DNP UNC 3.5-17 0.5-5 1.5-10 1.5-1 1.0-2 1.0-11 0.5-5 - 0.5-6 | DUKE 0.5-4 0.5-3 DNP DUKE - 2.5-8 1.0-3 1.0-1 1.0-2 0.5-4 0.5-3 - 1.0-1 0.5-1 | MIAMI | | | |
| SACKS PLAYER Hill, T DE Settle, T DT Edmunds, Tr LB Motuapuaka, A LB Walker, R DT Mihota, V DL Reynolds, M DB Edmunds, Te Alexander, A CB Gaines, H DE Deablo, D DB TACKLES FOR LOSS PLAYER Settle, T DT Reynolds, M DB Walker, R DT Motuapuaka, A LB Edmunds, Tr LB Hill, T DE Mihota, V DL Alexander, A CB Edmunds, Te Gaines, H DE Hewitt, J DT Facyson, B CB | UA-A 3-1 2-2 2-1 2-1 2-1 0-3 0-3 1-1 1-0 1-0 0-1 UA-A 8-5 6-6 5-6 5-6 6-3 5-3 1-5 2-0 1-2 2-0 | TOT 3.5 3.0 2.5 2.5 2.5 1.5 1.5 1.0 1.0 0.5 TOT 10.5 9.0 8.0 7.5 6.5 3.5 2.0 2.0 2.0 2.0 | WVU | DEL 1.5-19 - 0.5-2 1.0-7 1.0-9 DEL 1.0-1 1.0-7 0.5-1 0.5-1 4.0-26 1.5-6 2.0-7 1.5-9 | ECU 1.0-9 - 0.5-5 DNP - 0.5-5 ECU - 2.5-3 0.5-1 1.5-6 - 2.0-11 - DNP - 1.0-1 | ODU | CU 1.0-7 1.0-1 1.0-7 - 1.0-7 DNP DNP CU 1.5-5 1.0-7 1.5-11 - 1.0-7 - DNP DNP | BC | UNC 1.0-11 1.0-10 | DUKE 0.5-4 0.5-3 DNP DUKE - 2.5-8 1.0-3 1.0-1 1.0-2 0.5-4 0.5-3 - 1.0-1 0.5-1 1.0-4 | MIAMI | | | |
| SACKS PLAYER Hill, T DE Settle, T DT Edmunds, Tr LB Motuapuaka, A LB Walker, R DT Mihota, V DL Reynolds, M DB Edmunds, Te Alexander, A CB Gaines, H DE Deablo, D DB TACKLES FOR LOSS PLAYER Settle, T DT Reynolds, M DB Walker, R DT Motuapuaka, A LB Edmunds, Tr LB Hill, T DE Mihota, V DL Alexander, A CB Edmunds, Te CB Edmu | UA-A 3-1 2-2 2-1 2-1 2-1 0-3 0-3 1-1 1-0 1-0 0-1 UA-A 8-5 6-6 5-6 5-6 5-6 5-6 1-5-2 1-2 2-0 1-1 | TOT 3.5 3.0 2.5 2.5 2.5 1.5 1.5 1.0 0.5 TOT 10.5 9.0 8.0 8.0 8.0 7.5 6.5 3.5 2.0 2.0 2.0 2.0 1.5 | WVU | DEL 1.5-19 - 0.5-2 1.0-7 1.0-9 DEL 1.0-1 1.0-7 0.5-1 0.5-1 4.0-26 1.5-6 2.0-7 1.5-9 | ECU 1.0-9 - 0.5-5 DNP - 0.5-5 ECU 2.5-3 0.5-1 1.5-6 - 2.0-11 - DNP - 1.0-1 - 0.5-5 | ODU | CU 1.0-7 1.0-1 1.0-7 - 1.0-7 DNP DNP CU 1.5-5 1.0-7 1.5-11 - 1.0-7 - DNP DNP DNP | BC | UNC 1.0-11 1.0-10 | DUKE 0.5-4 0.5-3 DNP DUKE - 2.5-8 1.0-3 1.0-1 1.0-2 0.5-4 0.5-3 1.0-1 0.5-1 1.0-4 DNP | MIAMI | | | |
| SACKS PLAYER Hill, T DE Settle, T DT Edmunds, Tr LB Motuapuaka, A LB Walker, R DT Mihota, V DL Reynolds, M DB Edmunds, Te Alexander, A CB Gaines, H DE Deablo, D DB TACKLES FOR LOSS PLAYER Settle, T DT Reynolds, M DB Walker, R DT Motuapuaka, A LB Edmunds, Tr LB Hill, T DE Mihota, V DL Alexander, A CB Edmunds, Te Gaines, H DE Hewitt, J DT Facyson, B CB Deablo, D DB Floyd, R DB | UA-A 3-1 2-2 2-1 2-1 2-1 0-3 0-3 1-1 1-0 0-1 UA-A 8-5 6-6 5-6 5-6 6-3 5-3 1-5 2-0 1-2 2-0 1-1 0-3 | TOT 3.5 3.0 2.5 2.5 1.5 1.5 1.0 0.5 TOT 10.5 9.0 8.0 8.0 7.5 6.5 3.5 2.0 2.0 2.0 2.0 1.5 1.5 | WVU - 1.0-4 1.0-2 | DEL 1.5-19 - 0.5-2 1.0-7 1.0-9 DEL 1.0-1 1.0-7 0.5-1 4.0-26 1.5-6 2.0-7 - 1.5-9 | ECU 1.0-9 - 0.5-5 | ODU | CU 1.0-7 1.0-1 1.0-7 DNP DNP CU 1.5-5 1.0-7 1.5-11 - 1.0-7 - DNP DNP | BC | UNC 1.0-11 1.0-10 1.5-10 0.5-5 0.5-6 - 1.0-9 DNP UNC 3.5-17 0.5-5 1.5-10 1.5-1 1.0-2 1.0-11 0.5-5 - 0.5-6 1.0-9 - DNP | DUKE 0.5-4 0.5-3 | MIAMI | | | |
| SACKS PLAYER Hill, T DE Settle, T DT Edmunds, Tr LB Motuapuaka, A LB Walker, R DT Mihota, V DL Reynolds, M DB Edmunds, Te Alexander, A CB Gaines, H DE Deablo, D DB TACKLES FOR LOSS PLAYER Settle, T DT Reynolds, M DB Walker, R DT Motuapuaka, A LB Edmunds, Tr LB Hill, T DE Mihota, V DL Alexander, A CB Edmunds, Tr LB Hill, T DE Mihota, V DL Alexander, A CB Edmunds, Te Gaines, H DE Hewitt, J DT Facyson, B CB Deablo, D DB Floyd, R DB Ladler, K DB | UA-A 3-1 2-2 2-1 2-1 2-1 2-1 0-3 0-3 1-1 1-0 0-1 UA-A 8-5 6-6 5-6 5-6 6-3 5-3 1-5 2-0 1-2 2-0 1-1 0-3 1-1 | TOT 3.5 3.0 2.5 2.5 2.5 1.5 1.5 1.0 0.5 TOT 10.5 9.0 8.0 8.0 7.5 6.5 3.5 2.0 2.0 2.0 2.0 2.0 1.5 1.5 | WVU | DEL 1.5-19 - 0.5-2 1.0-7 1.0-9 DEL 1.0-1 1.0-7 0.5-1 4.0-26 1.5-6 2.0-7 1.5-9 | ECU 1.0-9 - 0.5-5 | ODU | CU 1.0-7 1.0-1 | BC | UNC 1.0-11 1.0-10 | DUKE 0.5-4 0.5-3 DNP DUKE - 2.5-8 1.0-3 1.0-1 1.0-2 0.5-4 0.5-3 - 1.0-1 0.5-1 1.0-4 DNP | MIAMI | | | |
| SACKS PLAYER Hill, T DE Settle, T DT Edmunds, Tr LB Motuapuaka, A LB Walker, R DT Mihota, V DL Reynolds, M DB Edmunds, Te Alexander, A CB Gaines, H DE Deablo, D DB TACKLES FOR LOSS PLAYER Settle, T DT Reynolds, M DB Walker, R DT Motuapuaka, A LB Edmunds, Tr LB Hill, T DE Mihota, V DL Alexander, A CB Edmunds, Tr LB Hill, T DE Mihota, V DL Alexander, A CB Edmunds, Te Gaines, H DE Hewitt, J DT Facyson, B CB Deablo, D DB Floyd, R DB Ladler, K DB Belmar, E DL | UA-A 3-1 2-2 2-1 2-1 2-1 0-3 0-3 1-1 1-0 0-1 UA-A 8-5 6-6 5-6 5-6 6-3 5-3 1-5 2-0 1-2 2-0 1-1 0-3 1-1 1-0 | TOT 3.5 3.0 2.5 2.5 2.5 1.5 1.5 1.0 0.5 TOT 10.5 9.0 8.0 7.5 6.5 3.5 2.0 2.0 2.0 2.0 1.5 1.5 1.5 1.5 1.5 1.5 1.5 1 | WVU | DEL 1.5-19 - 0.5-2 1.0-7 1.0-9 DEL 1.0-1 1.0-7 0.5-1 4.0-26 1.5-6 2.0-7 1.5-9 | ECU 1.0-9 - 0.5-5 DNP - 0.5-5 ECU - 2.5-3 0.5-1 1.5-6 - 2.0-11 - DNP - 1.0-1 - 1.5-5 | ODU | CU 1.0-7 1.0-1 1.0-7 DNP DNP CU 1.5-5 1.0-7 1.5-11 - 1.0-7 DNP DNP DNP DNP - DNP | BC | UNC 1.0-11 1.0-10 | DUKE 0.5-4 0.5-3 DNP DUKE - 2.5-8 1.0-3 1.0-1 1.0-2 0.5-4 0.5-3 - 1.0-1 0.5-1 1.0-4 DNP | MIAMI | | | |
| SACKS PLAYER Hill, T DE Settle, T DT Edmunds, Tr LB Motuapuaka, A LB Walker, R DT Mihota, V DL Reynolds, M DB Edmunds, Te Alexander, A CB Gaines, H DE Deablo, D DB TACKLES FOR LOSS PLAYER Settle, T DT Reynolds, M DB Walker, R DT Motuapuaka, A LB Edmunds, Tr LB Hill, T DE Mihota, V DL Alexander, A CB Edmunds, Te Gaines, H DE Hewitt, J DT Facyson, B CB Deablo, D DB Floyd, R DB Ladler, K DB Belmar, E DL Taylor, J DE | UA-A 3-1 2-2 2-1 2-1 2-1 0-3 0-3 1-1 1-0 0-1 UA-A 8-5 6-6 5-6 5-6 6-3 5-3 1-5 2-0 1-2 2-0 1-1 0-3 1-1 1-0 0-1 | TOT 3.5 3.0 2.5 2.5 2.5 1.5 1.5 1.0 0.5 TOT 10.5 9.0 8.0 7.5 6.5 3.5 2.0 2.0 2.0 2.0 1.5 1.5 1.5 1.5 1.5 1.5 1.5 1 | WVU | DEL 1.5-19 - 0.5-2 1.0-7 1.0-9 | ECU 1.0-9 - 0.5-5 DNP - 0.5-5 ECU - 2.5-3 0.5-1 1.5-6 - 2.0-11 - DNP - 1.0-1 - 1.0-1 - 0.5-5 - 1.5-1 | ODU | CU 1.0-7 1.0-1 1.0-7 1.0-7 1.0-7 DNP DNP CU 1.5-5 1.0-7 1.5-11 - 1.0-7 - DNP | BC | UNC 1.0-11 1.0-10 | DUKE 0.5-4 0.5-3 DNP DUKE - 2.5-8 1.0-3 1.0-1 1.0-2 0.5-4 0.5-3 - 1.0-1 0.5-1 1.0-4 DNP - DNP | MIAMI | | | |
| SACKS PLAYER Hill, T DE Settle, T DT Edmunds, Tr LB Motuapuaka, A LB Walker, R DT Mihota, V DL Reynolds, M DB Edmunds, Te Alexander, A CB Gaines, H DE Deablo, D DB TACKLES FOR LOSS PLAYER Settle, T DT Reynolds, M DB Walker, R DT Motuapuaka, A LB Edmunds, Tr LB Hill, T DE Mihota, V DL Alexander, A CB Edmunds, Tr LB Hill, T DE Mihota, V DL Alexander, A CB Edmunds, Te Gaines, H DE Hewitt, J DT Facyson, B CB Deablo, D DB Floyd, R DB Ladler, K DB Belmar, E DL | UA-A 3-1 2-2 2-1 2-1 2-1 0-3 0-3 1-1 1-0 0-1 UA-A 8-5 6-6 5-6 5-6 6-3 5-3 1-5 2-0 1-2 2-0 1-1 0-3 1-1 1-0 | TOT 3.5 3.0 2.5 2.5 2.5 1.5 1.5 1.0 0.5 TOT 10.5 9.0 8.0 7.5 6.5 3.5 2.0 2.0 2.0 2.0 1.5 1.5 1.5 1.5 1.5 1.5 1.5 1 | WVU | DEL 1.5-19 - 0.5-2 1.0-7 1.0-9 DEL 1.0-1 1.0-7 0.5-1 4.0-26 1.5-6 2.0-7 1.5-9 | ECU 1.0-9 - 0.5-5 DNP - 0.5-5 ECU - 2.5-3 0.5-1 1.5-6 - 2.0-11 - DNP - 1.0-1 - 1.5-5 | ODU | CU 1.0-7 1.0-1 1.0-7 DNP DNP CU 1.5-5 1.0-7 1.5-11 - 1.0-7 DNP DNP DNP DNP - DNP | BC | UNC 1.0-11 1.0-10 | DUKE 0.5-4 0.5-3 DNP DUKE - 2.5-8 1.0-3 1.0-1 1.0-2 0.5-4 0.5-3 - 1.0-1 0.5-1 1.0-4 DNP | MIAMI | | | |

DEFENSIVE GAME-BY-GAME

| INTERCEPTION R | NTERCEPTION RETURNS | | | | | | | | | | | | | |
|----------------|---------------------|-----|------|------|-----|-----|-----|------|------|-------|----|------|-----|--|
| PLAYER | NO-YDS | wvu | DEL | ECU | ODU | CU | BC | UNC | DUKE | MIAMI | GT | PITT | UVA | |
| Stroman, G | 2-11 | - | - | 1-10 | - | - | - | - | - | 1-1 | | | | |
| Floyd, R | 2-106 | - | - | - | - | - | - | 1-69 | - | 1-37 | | | | |
| Edmunds, Te | 2-70 | - | 1-55 | - | - | - | - | - | 1-15 | - | | | | |
| Alexander, A | 1-18 | - | - | DNP | DNP | - | - | - | - | 1-18 | | | | |
| Motuapuaka, A | 1-18 | - | - | - | - | - | - | 1-18 | - | - | | | | |
| Hill, T | 1-8 | 1-8 | - | - | - | - | - | - | - | - | | | | |
| Deablo, D | 1-0 | - | - | - | 1-0 | DNP | DNP | DNP | DNP | DNP | | | | |
| | | | | | | | | | | | | | | |

| FUMBLES FORCED PLAYER | NO-YDS | wvu | DEL | ECU | ODU | CU | ВС | UNC | DUKE | MIAMI | GT | PITT | UVA |
|--------------------------|--------|-----|-----|-----|-----|----|----|-----|------|-------|----|------|-----|
| Edmunds, Tr | 3 | - | 1 | 1 | - | - | - | - | - | 1 | | | |
| Motuapuaka, A | 1 | - | - | - | - | - | 1 | - | - | - | | | |
| Floyd, R | 1 | - | - | - | 1 | - | - | - | - | - | | | |
| Reynolds, M | 1 | - | - | - | - | - | - | - | 1 | - | | | |
| Hill, T | 1 | - | - | - | - | - | - | 1 | - | - | | | |
| Ladler, K | 1 | - | - | 1 | - | - | - | - | - | - | | | |
| Alexander, A | 1 | - | - | DNP | DNP | - | - | - | - | 1 | | | |
| | | | | | | | | | | | | | |

| FUMBLES RECOVERED | | | | | | | | | | | | | |
|-------------------|--------|-----|-----|-----|-----|-----|----|-----|------|-------|----|------|-----|
| PLAYER | NO-YDS | wvu | DEL | ECU | ODU | CU | BC | UNC | DUKE | MIAMI | GT | PITT | UVA |
| Hill, T | 2 | - | 1 | - | - | - | - | - | 1 | - | | | |
| Hewitt, J | 1 | - | - | 1 | - | DNP | - | - | - | - | | | |
| Motuapuaka, A | 1 | - | - | 1 | - | - | - | - | - | - | | | |
| Walker, R | 1 | - | - | - | - | - | - | 1 | - | - | | | |

| FUMBLE RETURNS PLAYER | NO-YDS | wvu | DEL | ECU | ODU | CU | вс | UNC | DUKE | MIAMI | GТ | PITT | UVA |
|--------------------------|--------|-----|-----|-----|-----|----|----|------|------|-------|----|------|-----|
| Walker, R | 1-12 | - | - | - | - | - | - | 1-12 | - | - | | | |

SPECIAL TEAMS GAME-BY-GAME

| PUNT RETURNS PLAYER | NO-YDS | wvu | DEL | ECU | ODU | CU | вс | UNC | DUKE | MIAMI | GT | PITT | UVA |
|------------------------|--------|-----|------|-----|------|------|------|-------|------|-------|----|------|-----|
| Stroman, G | 28-366 | 1-5 | 2-58 | 2-7 | 4-34 | 4-55 | 5-31 | 4-116 | 5-40 | 1-20 | | | |
| Newsome, D | 1-7 | - | - | - | - | - | - | 1-7 | - | - | | - | |
| Watts, B | 1-5 | - | - | - | - | - | - | 1-5 | - | - | | | |
| Carroll, C.J. | 2-4 | - | 1-1 | 1-3 | - | - | DNP | DNP | DNP | DNP | | | |
| | | | | | | | | | | | | | |

| RICK RETURNS PLAYER | NO-YDS | WVU | DEL | ECU | ODU | CU | вс | UNC | DUKE | MIAMI | GT | PITT | UVA |
|------------------------|--------|------|-----|------|------|------|-----|-----|------|-------|----|------|-----|
| Clark, J | 5-130 | 3-93 | - | 2-37 | DNP | DNP | DNP | - | - | - | | | |
| Murphy, H | 5-113 | DNP | DNP | - | 1-30 | 4-83 | - | - | DNP | DNP | | | |
| McMillian, T | 4-105 | - | - | - | - | - | - | - | 2-51 | 2-54 | | | |

| FIELD GOALS | | | | | | | | | | | | | |
|-------------|-------------|----------|----------|----------|----------|----------|----------|----------|----------|----------|----|------|-----|
| PLAYER | FG-FGA (LG) | WVU | DEL | ECU | ODU | CU | BC | UNC | DUKE | MIAMI | GT | PITT | UVA |
| Slve. J | 3-7 (50) | 1-3 (25) | 2-4 (50) | 3-3 (37) | 1-2 (31) | 1-2 (43) | 3-3 (34) | 1-2 (37) | 1-1 (34) | 1-1 (50) | | | |

| PUNTING PLAYER | NO-YDS-AVG | wvu | DEL | ECU | ODU | CU | вс | UNC | DUKE | MIAMI | GT | PITT | UVA |
|-------------------|-------------|------------|------------|-----------|------------|------------|------------|------------|------------|------------|----|------|-----|
| Bradburn, O | 13-600-46.2 | 8-372-46.5 | 5-228-45.6 | 2-92-46.0 | 4-144-36.0 | 5-215-43.0 | 7-307-43.9 | 4-177-44.3 | 5-196-39.2 | 6-238-39.7 | | - | |

STARTING LINEUPS

| OFFENSE | TE | LT | LG | С | RG | RT | WR | WR | QB | RB | WR | TE | PK | P |
|-------------------|----------|-------------|-----------|----------|----------|----------|-------------|----------|------------|--------------|--------------|---------------|---------|-------------|
| vs West Virginia | D. Keene | Y. Nijman | W. Teller | E. Gallo | B. Pfaff | K. Chung | C. Phillips | E. Kumah | J. Jackson | S. Peoples | C.J. Carroll | - | J. Slye | O. Bradburn |
| Delaware | D. Keene | Y. Nijman | W. Teller | E. Gallo | B. Pfaff | K. Chung | C. Phillips | S. Savoy | J. Jackson | T. McMillian | - | C. Cunninghan | J. Slye | O. Bradburn |
| at East Carolina | D. Keene | Y. Nijman | W. Teller | E. Gallo | B. Pfaff | K. Chung | C. Phillips | S. Savoy | J. Jackson | T. McMillian | J. Clark | - | J. Slye | O. Bradburn |
| Old Dominion | D. Keene | Y. Nijman | W. Teller | E. Gallo | B. Pfaff | K. Chung | C. Phillips | S. Savoy | J. Jackson | T. McMillian | H. Murphy | - | J. Slye | O. Bradburn |
| Clemson | D. Keene | Y. Nijman | W. Teller | E. Gallo | B. Pfaff | K. Chung | C. Phillips | S. Savoy | J. Jackson | T. McMillian | H. Murphy | - | J. Slye | O. Bradburn |
| at Boston College | D. Keene | Y. Nijman | W. Teller | E. Gallo | B. Pfaff | K. Chung | C. Phillips | S. Savoy | J. Jackson | T. McMillian | E. Kumah | - | J. Slye | O. Bradburn |
| North Carolina | D. Keene | Y. Nijman | W. Teller | E. Gallo | B. Pfaff | K. Chung | C. Phillips | S. Savoy | J. Jackson | T. McMillian | E. Kumah | - | J. Slye | O. Bradburn |
| Duke | D. Keene | Y. Nijman | W. Teller | E. Gallo | B. Pfaff | K. Chung | C. Phillips | S. Savoy | J. Jackson | S. Peoples | E. Kumah | - | J. Slye | O. Bradburn |
| at Miami | D. Keene | P. Osterloh | W. Teller | E. Gallo | B. Pfaff | K. Chung | C. Phillips | S. Savoy | J. Jackson | T. McMillian | E. Kumah | - | J. Slye | O. Bradburn |
| at Georgia Tech | | | | | | | • | | | | | | | |
| Ditt | | | | | | | | | | | | | | |

| | Pi | tt | |
|---|-----|---------|---|
| í | - 4 | Minaria | _ |

| DEFENSE | LCB | DT | WHIP | NT | ROV | FS | RCB | LOLB | MLB | RDE | LDE |
|-------------------|------------|-----------|-------------|-----------|----------|-------------|--------------|-------------|---------------|---------|-----------|
| vs West Virginia | G. Stroman | T. Settle | M. Reynolds | R. Walker | R. Floyd | Te. Edmunds | A. Alexander | Tr. Edmunds | A. Motuapuaka | T. Hill | V. Mihota |
| Delaware | G. Stroman | T. Settle | M. Reynolds | R. Walker | R. Floyd | Te. Edmunds | A. Alexander | Tr. Edmunds | A. Motuapuaka | T. Hill | V. Mihota |
| at East Carolina | G. Stroman | T. Settle | M. Reynolds | R. Walker | R. Floyd | Te. Edmunds | B. Facyson | Tr. Edmunds | A. Motuapuaka | T. Hill | V. Mihota |
| Old Dominion | G. Stroman | T. Settle | M. Reynolds | R. Walker | R. Floyd | Te. Edmunds | B. Facyson | Tr. Edmunds | A. Motuapuaka | T. Hill | V. Mihota |
| Clemson | G. Stroman | T. Settle | M. Reynolds | R. Walker | R. Floyd | Te. Edmunds | B. Facyson | Tr. Edmunds | A. Motuapuaka | T. Hill | V. Mihota |
| at Boston College | G. Stroman | T. Settle | M. Reynolds | R. Walker | R. Floyd | Te. Edmunds | B. Facyson | Tr. Edmunds | A. Motuapuaka | T. Hill | V. Mihota |
| North Carolina | G. Stroman | T. Settle | M. Reynolds | R. Walker | R. Floyd | Te. Edmunds | B. Facyson | Tr. Edmunds | A. Motuapuaka | T. Hill | V. Mihota |
| Duke | G. Stroman | T. Settle | M. Reynolds | R. Walker | R. Floyd | Te. Edmunds | B. Facyson | Tr. Edmunds | A. Motuapuaka | T. Hill | V. Mihota |
| at Miami | G. Stroman | T. Settle | M. Reynolds | R. Walker | R. Floyd | Te. Edmunds | B. Facyson | Tr. Edmunds | A. Motuapuaka | T. Hill | V. Mihota |
| at Cassais Took | | | | | | | | | | | |

at Georgia Tech Pitt

at Virginia







PARTICIPATION GAME-BY-GAME

| NO. PLAYER | GP/GS | WVU | DEL | ECU | ODU | CU | BC | UNC | DUKE | MIAMI | GT | PITT | UVA |
|--|---|---|---|---|---|---|---|---|---|---|----|------|-----|
| 36 Alexander, A | 7/2 | START | START | | | XXX | XXX | XXX | XXX | XXX | | | |
| 23 Ashby, R | 9/- | XXX | XXX | XXX | XXX | XXX | XXX | XXX | XXX | XXX | | | |
| 1D Beckett, T | 2/- | XXX | XXX | | | | | | | | | | |
| 4D Belmar, E | 9/- | XXX | XXX | XXX | XXX | XXX | XXX | XXX | XXX | XXX | | | |
| 91 Bradburn, O | 9/- | XXX | XXX | XXX | XXX | XXX | XXX | XXX | XXX | XXX | | | |
| 43 Burke, X | 6/- | | | XXX | XXX | | XXX | XXX | XXX | XXX | | | |
| SQ Bush, AJ | 3/- | | | XXX | XXX | | | XXX | | | | | |
| 52 Cannon, A | 3/- | | | XXX | XXX | | | | | XXX | | | |
| 86 Carroll, C.J. | 5/1 | START | XXX | XXX | XXX | XXX | | | | | | | |
| 61 Chung, K | 9/9 | START | START | START | START | START | START | START | START | START | | | |
| 89 Clark, J | 6/1 | XXX | XXX | START | | | | XXX | XXX | XXX | | | |
| 1Q Click, J | 1/- | | | XXX | | | | | | | | | |
| 85 Cunningham, C | 9/2 | START | START | XXX | XXX | XXX | XXX | XXX | XXX | XXX | | | |
| 39 Daniel, S | 4/- | | | XXX | XXX | | XXX | XXX | | | | | |
| 7D Deablo, D | 4/- | XXX | XXX | XXX | XXX | | | | | | | | |
| 9 Deluliis, D | 1/- | | | | | | XXX | | | | | | |
| 81 Denmark, S | 3/- | | | XXX | XXX | | | XXX | | | | | |
| 22 Edmunds, Te | 9/9 | START | START | START | START | START | START | START | START | START | | | |
| 49 Edmunds, Tr | 9/9 | START | START | START | START | START | START | START | START | START | | | |
| 31 Facyson, B | 9/7 | XXX | XXX | START | START | START | START | START | START | START | | | |
| 21 Floyd, R | 9/9 | START | START | START | START | START | START | START | START | START | | | |
| 16 Fox, C | 6/- | | | XXX | XXX | XXX | XXX | XXX | XXX | | | | |
| 47 Fullwood, D | 8/- | XXX | XXX | XXX | XXX | XXX | XXX | XXX | | XXX | | | |
| 11 Gaines, H | 8/- | XXX | XXX | XXX | XXX | | XXX | XXX | XXX | XXX | | | |
| 64 Gallo, E | 9/9 | START | START | START | START | START | START | START | START | START | | | |
| 48 Griffith, D | 7/- | | | XXX | XXX | XXX | XXX | XXX | XXX | XXX | | | |
| 19 Grimsley, H | 8/- | | XXX | XXX | XXX | XXX | XXX | XXX | XXX | XXX | | | |
| 55 Hewitt, J | 8/- | XXX | XXX | XXX | XXX | | XXX | XXX | XXX | XXX | | | |
| 94 Hill, T | 9/9 | START | START | START | START | START | START | START | START | START | | | |
| 13 Holston, J | 8/- | XXX | XXX | XXX | | XXX | XXX | XXX | XXX | XXX | | | |
| 75 Hoyt, Z | 3/- | | | XXX | XXX | | | XXX | | | | | |
| 56 Huelskamp, S | 9/- | XXX | XXX | XXX | XXX | XXX | XXX | XXX | XXX | XXX | | | |
| 7 Hunter, D | 7/- | XXX | XXX | XXX | | | XXX | XXX | XXX | XXX | | | |
| 17 Jackson, J | 9/9 | START | START | START | START | START | START | START | START | START | | | |
| 71 Jackson, T.J. | 2/- | | | XXX | | | | XXX | | | | | |
| 93 Johnson, B | 2/- | | | XXX | | | | XXX | | | | | |
| 29 Keene, D | 9/8 | XXX | START | START | START | START | START | START | START | START | | | |
| 83 Kumah, E | 9/4 | XXX | XXX | XXX | XXX | XXX | START | START | START | START | | | |
| 9D Ladler, K | 9/- | XXX | XXX | XXX | XXX | XXX | XXX | XXX | XXX | XXX | | | |
| 33 McClease, D | 8/- | XXX | XXX | XXX | XXX | XXX | XXX | | XXX | XXX | | | |
| 34 McMillian, T | 9/8 | START | START | START | START | START | START | START | XXX | START | | | |
| 99 Mihota, V | 9/9 | START | START | START | START | START | START | START | START | START | | | |
| 18 Minor, R | 3/- | | XXX | XXX | XXX | OIAITI | | | | | | | |
| 77 Moore, D | 2/- | | | XXX | XXX | | | | | | | | |
| 54 Motuapuaka, A | 9/9 | START | START | START | START | START | START | START | START | START | | | |
| 12 Murphy, H | 5/2 | | | XXX | START | START | XXX | XXX | | | | | |
| 20 Newsome, D | | | | | SIARI | | ^^^ | | | | | | |
| | | VVV | VVV | | | | | | VVV | VVV | | | |
| | 9/- | XXX | XXX | XXX | XXX | XXX | XXX | XXX | XXX | XXX | | | |
| 69 Nijman, Y | 9/- 8/8 | XXX START | XXX START | XXX START | XXX START | XXX START | XXX START | XXX START | START | XXX | | | |
| 67 Osterloh, P | 9/- 8/8 3/1 | XXX START | XXX START | XXX START | XXX START | XXX START | XXX START | XXX START XXX | START XXX | XXX START | | | |
| 67 Osterloh, P BW Patterson, P | 9/- 8/8 3/1 1/- | XXX START | XXX START | XXX START | XXX START | XXX START | XXX START | XXX START XXX XXX | START XXX | XXX START | | | |
| 67 Osterloh, P W Patterson, P 27 Payne, S | 9/- 8/8 3/1 1/- 1/- | XXX START | XXX START | XXX START XXX | XXX START | XXX START | XXX START | XXX START XXX XXX | START XXX | XXX START | | | |
| 67 Osterloh, P W Patterson, P 27 Payne, S 32 Peoples, S | 9/- 8/8 3/1 1/- 1/- 5/1 | XXX START | XXX START XXX | XXX START | XXX START XXX | XXX START | XXX START | XXX START XXX XXX | START XXX START | XXX START | | | |
| 67 Osterloh, P W Patterson, P 27 Payne, S 32 Peoples, S 80 Pettit, C | 9/- 8/8 3/1 1/- 1/- 5/1 8/- | XXX START XXX XXX | XXX START XXX XXX | XXX START XXX XXX | XXX START XXX XXX | XXX START | XXX START | XXX START XXX XXX | START XXX START XXX | XXX START XXX | | | |
| 67 Osterloh, P W Patterson, P 27 Payne, S 32 Peoples, S 30 Petiti, C 74 Pfaff, B | 9/- 8/8 3/1 1/- 1/- 5/1 8/- 9/9 | XXX START XXX XXX START | XXX START XXX XXX START | XXX START XXX XXX XXX START | XXX START XXX XXX START | XXX START XXX | XXX START XXX START | XXX START XXX XXX XXX START | START XXX START XXX START | START START XXX START | | | |
| 67 Osterloh, P W Patterson, P 27 Payne, S 32 Peoples, S 30 Pettit, C 74 Pfaff, B 5 Phillips, C | 9/- 8/8 3/1 1/- 1/- 5/1 8/- 9/9 9/9 | XXX START XXX XXX | XXX START XXX XXX XXX START START | XXX START XXX XXX XXX START START | XXX START XXX XXX XXX START START | XXX START XXX START START | XXX START XXX START START | XXX START XXX XXX XXX START START | START XXX START XXX | XXX START XXX | | | |
| 67 Osterloh, P W Patterson, P 27 Payne, S 32 Peoples, S 30 Petiti, C 74 Pfaff, B 5 Phillips, C 38 Pimpleton, K | 9/- 8/8 3/1 1/- 1/- 5/1 8/- 9/9 9/9 5/- | XXX START XXX XXX XXX START START | XXX START XXX XXX XXX START START XXX | XXX START XXX XXX XXX START START XXX | XXX START XXX XXX XXX START START XXX | XXX START XXX START START | XXX START XXX START START XXX | XXX START XXX XXX XXX START START XXX | START XXX START XXX START XXX START START | XXX START XXX START START | | | |
| 67 Osterloh, P W Patterson, P 27 Payne, S 32 Peoples, S 80 Pettit, C 74 Pfaff, B 5 Phillips, C 88 Pimpleton, K 62 Plantin, D | 9/- 8/8 3/1 1/- 1/- 5/1 8/- 9/9 9/9 5/- 5/- | XXX START XXX XXX XXX START START XXX | XXX START XXX XXX XXX START START XXX XXX | XXX START XXX XXX XXX XXX XXX XXX XXX XXX XX | XXX START XXX XXX XXX START START XXX XXX | XXX START XXX START START | XXX START XXX START START XXX | XXX START XXX XXX XXX START START XXX XXX | START XXX START XXX START XXX START START | XXX START XXX START START | | | |
| 67 Osterloh, P W Patterson, P 27 Payne, S 32 Peoples, S 50 Pettit, C 74 Pfaff, B 5 Phillips, C 88 Pimpleton, K 52 Plantin, D 26 Quillen, J | 9/- 8/8 3/1 1/- 1/- 5/1 8/- 9/9 9/9 5/- 5/- 7/- | XXX START XXX XXX XXX START START XXX | XXX START XXX XXX XXX START START XXX XXX XXX | XXX START XXX XXX XXX XXX START START XXX XXX XXX | XXX START XXX XXX XXX START START XXX XXX XXX XXX | XXX START XXX START START XXX | XXX START XXX START START XXX XXX | XXX START XXX XXX XXX START START XXX XXX XXX XXX | START XXX START XXX START XXX START START XXX | XXX START XXX START START START XXX | | | |
| 67 Osterloh, P W Patterson, P 27 Payne, S 32 Peoples, S 30 Petiti, C 74 Pfaff, B 5 Phillips, C 38 Pimpleton, K 52 Plantin, D 6 Quillen, J 6 Reynolds, M | 9/- 8/8 3/1 1/- 1/- 5/1 8/- 9/9 9/9 5/- 5/- 7/- 9/9 | XXX START XXX XXX XXX START START XXX | XXX START XXX XXX XXX START START XXX XXX | XXX START XXX XXX XXX START START XXX XXX XXX XXX XXX START | XXX START XXX XXX XXX START START XXX XXX | XXX START XXX START START | XXX START XXX START START XXX XXX XXX START | XXX START XXX XXX XXX START START XXX XXX XXX XXX START | START XXX START XXX START XXX START START | XXX START XXX START START | | | |
| 67 Osterloh, P W Patterson, P 27 Payne, S 32 Peoples, S 30 Pettit, C 74 Pfaff, B 5 Phillips, C 38 Pimpleton, K 62 Plantin, D 26 Quillen, J 6 Reynolds, M IR Rivers, D | 9/- 8/8 3/1 1/- 1/- 5/1 8/- 9/9 9/9 5/- 5/- 7/- 9/9 3/- | XXX START XXX XXX XXX START START XXX | XXX START XXX XXX XXX START START XXX XXX XXX | XXX START XXX XXX XXX START START XXX XXX XXX XXX XXX XXX XXX START XXX | XXX START XXX XXX XXX START START XXX XXX XXX XXX XXX XXX XXX XXX START | XXX START XXX START START START XXX START | XXX START XXX START START XXX START XXX XXX START XXX XXX XXX | XXX START XXX XXX XXX START START XXX XXX XXX XXX XXX START XXX XXX | START XXX START XXX START XXX START START XXX | XXX START XXX START START XXX START XXX START | | | |
| 67 Osterloh, P W Patterson, P 27 Payne, S 32 Peoples, S 30 Pettit, C 44 Pfaff, B 5 Phillips, C 38 Pimpleton, K 52 Plantin, D 26 Quillen, J 6 Reynolds, M 4R Rivers, D 2 Rodgers, T | 9/- 8/8 3/1 1/- 1/- 5/1 8/- 9/9 9/9 5/- 5/- 7/- 9/9 3/- 6/- | XXX START XXX XXX XXX START START XXX START | XXX START XXX XXX XXX START START XXX XXX START | XXX START XXX XXX XXX START XXX XXX XXX XXX XXX XXX XXX XXX XXX X | XXX START XXX XXX XXX START XXX START XXX XXX XXX XXX XXX XXX XXX XXX XXX X | XXX START XXX START START START XXX START XXX XXX | XXX START XXX START START XXX XXX XXX XXX START XXX XXX XXX | XXX START XXX XXX START XXX START START XXX XXX XXX XXX XXX XXX XXX XXX XXX X | START XXX START XXX START XXX START START XXX START | START | | | |
| 67 Osterloh, P W Patterson, P 27 Payne, S 32 Peoples, S 30 Petiti, C 74 Pfaff, B 5 Phillips, C 38 Pimpleton, K 52 Plantin, D 26 Quillen, J 6 Reynolds, M 48 Rivers, D 2 Rodgers, T 15 Savoy, S | 9/- 8/8 3/1 1/- 1/- 5/1 8/- 9/9 9/9 5/- 5/- 7/- 9/9 3/- 6/- 9/9 | XXX START XXX XXX XXX START START XXX START | XXX START XXX XXX XXX START START XXX XXX XXX XXX | XXX START XXX XXX XXX START START XXX XXX XXX XXX XXX XXX XXX START XXX | XXX START XXX XXX XXX START START XXX XXX XXX XXX XXX START XXX START | XXX START XXX START START START XXX START | XXX START XXX START START XXX START XXX XXX START XXX XXX XXX | XXX START XXX XXX XXX START START XXX XXX XXX XXX XXX START XXX XXX | START XXX START XXX START XXX START XXX START XXX START | XXX START XXX START START XXX START XXX START | | | |
| 67 Osterloh, P W Patterson, P 27 Payne, S 33 Peoples, S 30 Petiti, C 74 Pfaff, B 5 Phillips, C 88 Pimpleton, K 52 Plantin, D 26 Quillen, J 6 Reynolds, M 4R Rivers, D 2 Rodgers, T 15 Savoy, S 2D Seisay, I | 9/- 8/8 3/1 1/- 1/- 5/1 8/- 9/9 9/9 5/- 5/- 7/- 9/9 3/- 6/- 9/9 1/- | XXX START XXX XXX XXX START START START START | XXX START XXX XXX XXX START START XXX XXX START START | XXX START XXX XXX XXX START START XXX XXX XXX XXX XXX XXX XXX START XXX XXX XXX XXX | XXX START XXX XXX XXX START START XXX XXX XXX XXX XXX XXX XXX XXX XXX X | XXX START XXX START START START XXX START XXX START | XXX START XXX START START XXX XXX START XXX START XXX XXX START XXX XXX | XXX START XXX XXX XXX START START XXX XXX XXX XXX XXX XXX START XXX XXX START XXX XXX | START XXX START XXX START START XXX START START START XXX START START | START START START START START START XXX START XXX START | | | |
| 67 Osterloh, P W Patterson, P 27 Payne, S 32 Peoples, S 30 Petiti, C 74 Pfaff, B 5 Phillips, C 38 Pimpleton, K 62 Plantin, D 6 Reynolds, M 4R Rivers, D 2 Rodgers, T 15 Savoy, S 2D Seisay, I 1S Settle, T | 9/- 8/8 3/1 1/- 1/- 5/1 8/- 9/9 9/9 5/- 5/- 7/- 9/9 3/- 6/- 9/9 1/- 9/9 | XXX START XXX XXX XXX START START XXX START START | XXX START XXX XXX XXX START START XXX XXX START START | XXX START XXX XXX XXX START XXX XXX XXX XXX XXX XXX XXX XXX START XXX XXX XXX XXX | XXX START XXX XXX XXX START START XXX XXX XXX XXX XXX START XXX START | XXX START XXX START START XXX START XXX START XXX START XXX START XXX | XXX START XXX START START XXX XXX XXX START XXX START XXX START XXX | XXX START XXX XXX START START XXX XXX XXX XXX XXX XXX XXX START XXX XXX XXX XXX XXX XXX XXX | START XXX START XXX START XXX START START XXX START START | START START START START START START XXX START XXX START START START START | | | |
| 67 Osterloh, P W Patterson, P 27 Payne, S 32 Peoples, S 30 Pettit, C 74 Pfaff, B 5 Phillips, C 38 Pimpleton, K 62 Plantin, D 26 Quillen, J 6 Reynolds, M 4R Rivers, D 2 Rodgers, T 15 Savoy, S 2D Seisay, I 35 Settle, T 25 Shegog, A | 9/- 8/8 3/1 1/- 1/- 5/1 8/- 9/9 5/- 5/- 7/- 9/9 3/- 6/- 9/9 1/- 9/9 9/- | XXX START XXX XXX XXX START START START START START START | XXX START XXX XXX XXX START START XXX XXX START START START XXX | XXX START XXX XXX XXX START START XXX XXX XXX XXX XXX XXX XXX START XXX XXX XXX XXX | XXX START XXX XXX XXX START START XXX XXX XXX XXX XXX XXX XXX XXX XXX X | XXX START XXX START START START XXX START START XXX START XXX START XXX | XXX START XXX START START XXX XXX START XXX START XXX XXX START XXX XXX | XXX START XXX XXX XXX START START XXX XXX XXX XXX XXX START XXX START XXX XXX XXX XXX XXX XXX XXX XXX XXX X | START XXX START XXX START START XXX START START START XXX START START | START START START START START START XXX START XXX START | | | |
| 67 Osterloh, P W Patterson, P 27 Payne, S 32 Peoples, S 30 Pettit, C 74 Pfaff, B 5 Phillips, C 38 Pimpleton, K 62 Plantin, D 26 Quillen, J 6 Reynolds, M 4R Rivers, D 2 Rodgers, T 15 Savoy, S 2D Seisay, I 35 Settle, T 25 Shegog, A | 9/- 8/8 3/1 1/- 1/- 5/1 8/- 9/9 9/9 5/- 5/- 7/- 9/9 3/- 6/- 9/9 1/- 9/9 | XXX START XXX XXX START START XXX START START START START | XXX START XXX XXX START START XXX XXX START START START START | XXX START XXX XXX XXX START START XXX XXX XXX XXX START XXX XXX START XXX XXX START XXX XXX START START | XXX START XXX XXX XXX START START XXX XXX XXX XXX XXX XXX XXX START XXX XXX START XXX START XXX START XXX | XXX START XXX START START XXX START XXX START XXX START XXX START XXX | XXX START XXX START START XXX XXX START XXX START XXX START XXX XXX START XXX XXX START START | XXX START XXX XXX XXX START START XXX XXX XXX XXX START XXX XXX START XXX XXX START XXX XXX START XXX XXX | START XXX START XXX START XXX START XXX START START START START | START START START START START START XXX START XXX START START START START | | | |
| 67 Osterloh, P W Patterson, P 27 Payne, S 32 Peoples, S 30 Petiti, C 74 Pfaff, B 5 Phillips, C 38 Pimpleton, K 62 Plantin, D 26 Quillen, J 6 Reynolds, M 4R Rivers, D 2 Rodgers, T 15 Savoy, S 2D Seisay, I 4S Settle, T 25 Shegog, A 40 Skeens, T | 9/- 8/8 3/1 1/- 1/- 5/1 8/- 9/9 5/- 5/- 7/- 9/9 3/- 6/- 9/9 1/- 9/9 9/- | XXX START XXX XXX XXX START START START START START START | XXX START XXX XXX XXX START START XXX XXX START START START XXX | XXX START XXX XXX XXX START START XXX XXX XXX XXX START XXX XXX START XXX XXX XXX XXX XXX XXX XXX XXX XXX X | XXX START XXX XXX START START XXX XXX XXX XXX XXX XXX START XXX START XXX START XXX START XXX START XXX | XXX START XXX START START START XXX START START XXX START XXX START XXX | XXX START XXX START START XXX XXX START XXX START XXX START XXX XXX START XXX XXX XXX | XXX START XXX XXX XXX START START XXX XXX XXX XXX XXX START XXX START XXX XXX XXX XXX XXX XXX XXX XXX XXX X | START XXX START XXX START XXX START XXX START START START START START XXX | XXX START XXX START START XXX START XXX START XXX START XXX START XXX | | | |
| 67 Osterloh, P W Patterson, P 27 Payne, S 28 Peoples, S 38 Pettit, C 74 Pfaff, B 5 Phillips, C 38 Pimpleton, K 32 Plantin, D 26 Quillen, J 6 Reynolds, M 4R Rivers, D 2 Rodgers, T 15 Savoy, S 2D Seisay, I 2S Settle, T 25 Shegog, A 40 Skeens, T 46 Slye, Joey | 9/- 8/8 3/1 1/- 1/- 5/1 8/- 9/9 9/9 5/- 5/- 7/- 9/9 3/- 6/- 9/9 1/- 9/9 9/- 4/- | XXX START XXX XXX XXX START START XXX START START START START XXX XXX | XXX START XXX XXX XXX START XXX XXX START XXX XXX START START START XXX XXX XXX | XXX START XXX XXX START XXX XXX XXX XXX XXX XXX START XXX XXX START START | XXX START XXX XXX XXX START XXX XXX START XXX XXX START XXX | XXX START XXX START START XXX START XXX START XXX START XXX START XXX | XXX START XXX START XXX START XXX XXX START XXX START XXX START XXX XXX START START XXX | XXX START XXX XXX START XXX START XXX XXX XXX XXX START XXX XXX START XXX XXX START START XXX XXX | START XXX START XXX START START START XXX START START START START XXX | START XXX START START XXX START START XXX START XXX START XXX START XXX START | | | |
| 67 Osterloh, P W Patterson, P 27 Payne, S 28 Peoples, S 38 Pettit, C 74 Pfaff, B 5 Phillips, C 38 Pimpleton, K 32 Plantin, D 26 Quillen, J 6 Reynolds, M 4R Rivers, D 2 Rodgers, T 15 Savoy, S 2D Seisay, I 8S Settle, T 25 Shegog, A 40 Skeens, T 46 Slye, Joey | 9/- 8/8 3/1 1/- 1/- 1/- 5/1 8/- 9/9 9/9 5/- 5/- 7/- 9/9 3/- 6/- 9/9 1/- 9/9 9/- 4/- 9/- | XXX START XXX XXX XXX START START XXX START START START XXX XXX XXX | XXX START XXX XXX XXX START START XXX XXX START START START XXX XXX XXX XXX | XXX START XXX XXX XXX START XXX XXX XXX XXX XXX START XXX XXX START XXX XXX START START XXX XXX | XXX START XXX XXX XXX START XXX XXX XXX XXX XXX XXX XXX XXX XXX START XXX START XXX START XXX START XXX START XXX | XXX START XXX START START START XXX START XXX START XXX START XXX START XXX | XXX START XXX START START XXX XXX START XXX START XXX START XXX XXX START START XXX | XXX START XXX XXX START START XXX XXX XXX START XXX XXX START XXX XXX START XXX XXX START | START XXX START XXX START START XXX START START XXX START START START XXX XXX | START XXX START XXX START XXX START XXX START XXX START XXX START XXX XXX XXX | | | |
| 67 Osterloh, P W Patterson, P 27 Payne, S 28 Peoples, S 30 Petiti, C 74 Pfaff, B 5 Phillips, C 38 Pimpleton, K 52 Plantin, D 66 Quillen, J 6 Reynolds, M 18 Rivers, D 2 Rodgers, T 15 Savoy, S 10 Seisay, I 15 Settle, T 16 Slye, Joey 19 Smith, T 3 Stroman, G | 9/- 8/8 3/1 1/- 1/- 5/1 8/- 9/9 9/9 5/- 5/- 7/- 9/9 3/- 6/- 9/9 1/- 9/9 9/- | XXX START XXX XXX START START START START START START XXX XXX XXX XXX XXX XXX XXX XXX XXX X | XXX START XXX XXX START START XXX XXX START START START XXX XXX XXX XXX XXX XXX XXX XXX XXX X | XXX START XXX XXX XXX START START XXX XXX XXX START XXX XXX START XXX XXX XXX START XXX XXX START XXX XXX START XXX START XXX START | XXX START XXX XXX XXX START START XXX XXX XXX XXX XXX XXX XXX XXX START XXX XXX START | XXX START XXX START START XXX START XXX START XXX START XXX START XXX START XXX XXX XXX XXX XXX XXX | XXX START XXX START START START XXX XXX START XXX XXX START XXX XXX XXX START XXX XXX START XXX XXX START | XXX START XXX XXX XXX START START XXX XXX XXX START XXX XXX START XXX XXX XXX START XXX XXX XXX START XXX XXX START XXX XXX START XXX XXX XXX XXX XXX XXX | START XXX START XXX START START XXX START START XXX START START START XXX START XXX START XXX START | XXX START XXX START START XXX START | | | |
| 67 Osterloh, P W Patterson, P 27 Payne, S 38 Peoples, S 38 Petit, C 74 Pfaff, B 5 Phillips, C 88 Pimpleton, K 62 Plantin, D 66 Quillen, J 6 Reynolds, M 8R Rivers, D 2 Rodgers, T 5 Savoy, S D Seisay, I S Settle, T 25 Shegog, A 10 Skeens, T 16 Slye, Joey 79 Smith, T 3 Stroman, G 87 Taylor, C | 9/- 8/8 3/1 1/- 1/- 1/- 5/1 8/- 9/9 9/9 5/- 5/- 7/- 9/9 3/- 6/- 9/9 1/- 9/9 9/- 4/- 9/- 9/9 | XXX START XXX XXX START START START START START XXX XXX XXX XXX XXX XXX XXX XXX XXX X | XXX START XXX XXX XXX START START XXX XXX START START START XXX XXX XXX XXX XXX XXX XXX XXX XXX X | XXX START XXX XXX START XXX XXX XXX XXX XXX XXX XXX XXX XXX X | XXX START XXX XXX XXX START START XXX XXX XXX XXX XXX XXX XXX XXX START XXX XXX XXX XXX XXX XXX XXX XXX XXX X | XXX START XXX START START XXX START XXX START XXX START XXX START XXX START XXX XXX XXX XXX XXX XXX XXX | XXX START XXX START START XXX XXX START XXX XXX START XXX XXX XXX XXX START XXX XXX START XXX XXX START XXX XXX XXX | XXX START XXX XXX START XXX START XXX XXX XXX XXX XXX XXX XXX START XXX XXX START START XXX XXX START XXX XXX START XXX XXX XXX XXX XXX XXX XXX XXX XXX X | START XXX START XXX START START XXX START START XXX START START START XXX START XXX START XXX XXX | XXX START XXX START START XXX | | | |
| 67 Osterloh, P W Patterson, P 27 Payne, S 32 Peoples, S 30 Petiti, C 74 Pfaff, B 5 Phillips, C 38 Pimpleton, K 62 Plantin, D 26 Quillen, J 6 Reynolds, M 4R Rivers, D 2 Rodgers, T 15 Savoy, S 2D Seisay, I 25 Shegog, A 40 Skeens, T 46 Slye, Joey 79 Smith, T 3 Stroman, G 87 Taylor, C 96 Taylor, S | 9/- 8/8 3/1 1/- 1/- 5/1 8/- 9/9 9/9 5/- 5/- 7/- 9/9 3/- 6/- 9/9 1/- 9/9 9/- 4/- 9/- 9/- 9/- 9/- 5/- 5/- | XXX START XXX XXX XXX START START START START START START XXX XXX XXX XXX XXX XXX XXX XXX XXX X | XXX START XXX XXX XXX START XXX XXX START XXX XXX START START START XXX XXX XXX XXX XXX XXX XXX XXX XXX X | XXX START XXX XXX START XXX XXX XXX XXX XXX XXX START XXX XXX START START XXX XXX START XXX XXX START XXX XXX XXX XXX XXX XXX XXX XXX XXX X | XXX START XXX XXX START START XXX XXX START XXX XXX START XXX XXX XXX XXX XXX XXX XXX XXX XXX X | XXX START XXX START START START XXX START XXX START XXX START XXX START XXX START XXX START START XXX XXX XXX XXX XXX XXX XXX XXX XXX X | XXX START XXX START START XXX XXX START XXX XXX START XXX XXX START START XXX XXX START XXX XXX START START XXX | XXX START XXX XXX START XXX START XXX XXX XXX XXX XXX START XXX XXX XXX START START XXX XXX START XXX XXX XXX XXX XXX XXX XXX XXX XXX X | START XXX START XXX START XXX START START XXX START START START XXX START START XXX XXX XXX XXX | XXX START XXX START START XXX START XXX START XXX START XXX START START XXX XXX XXX XXX XXX XXX XXX XXX XXX X | | | |
| 67 Osterloh, P W Patterson, P 27 Payne, S 32 Peoples, S 30 Petiti, C 74 Pfaff, B 5 Phillips, C 38 Pimpleton, K 52 Plantin, D 66 Reynolds, M 18 Rivers, D 2 Rodgers, T 15 Savoy, S 10 Seisay, I 18 Settle, T 25 Shegog, A 10 Skeens, T 14 Slye, Joey 79 Smith, T 3 Stroman, G 37 Taylor, C | 9/- 8/8 3/1 1/- 1/- 1/- 5/1 8/- 9/9 9/9 5/- 5/- 7/- 9/9 3/- 6/- 9/9 1/- 9/9 9/- 4/- 9/- 9/9 | XXX START XXX XXX START START START START START XXX XXX XXX XXX XXX XXX XXX XXX XXX X | XXX START XXX XXX XXX START START XXX XXX START START START XXX XXX XXX XXX XXX XXX XXX XXX XXX X | XXX START XXX XXX START XXX XXX XXX XXX XXX XXX XXX XXX XXX X | XXX START XXX XXX XXX START START XXX XXX XXX XXX XXX XXX XXX XXX START XXX XXX XXX XXX XXX XXX XXX XXX XXX X | XXX START XXX START START XXX START XXX START XXX START XXX START XXX START XXX XXX XXX XXX XXX XXX XXX | XXX START XXX START START XXX XXX START XXX XXX START XXX XXX XXX XXX START XXX XXX START XXX XXX START XXX XXX XXX | XXX START XXX XXX START XXX START XXX XXX XXX XXX XXX XXX XXX START XXX XXX START START XXX XXX START XXX XXX START XXX XXX XXX XXX XXX XXX XXX XXX XXX X | START XXX START XXX START START XXX START START XXX START START START XXX START XXX START XXX XXX | XXX START XXX START START XXX | | | |

Starts indicated by START; XXX - Played; ... - Did Not Play

VIRGINIA TECH TEAM STATISTICS PASSING KICK RETURN PUNT RETURN TOT RUSHING REVEIVING DATE OPPONENT NO. YDS TD LG NO. YDS TD LG CMP-ATT-INT YDS TD LG NO YDS TD LG NO YDS TD LG OFF Sept. 3 vs West Virginia 46 15 15-27-0 1 39 3 Sept. 9 Delaware 16-29-0 Sept. 16 at East Carolina 34 25 25-33-0 5 70 2 Sept. 23 Old Dominion 21-32-1 Sept. 30 Clemson 19 30 30-45-2 35 4 Oct. 7 at Boston College 22-33-1 15-27-0 Oct. 21 North Carolina 33 0 Oct. 28 Duke 13-28-0 Nov. 4 at Miami 20-32-2 Nov. 11 at Georgia Tech Nov. 18 at Virginia Nov. 24 14 46 177 2329 18 70 177-286-6 2329 18 70 14 348 Totals 64 113 1600 10 76 113-250-10 1600 10 76 9 Opponent

Games: 9 Avg/rush: 3.8 Avg/catch: 13.2 Pass effic: 146.87 KR avg: 24.9 PR avg: 11.9

All purpose avg/game: 536.9 Total offense avg/gm: 430.1

| | | | | TACKLES | | SACKS | FU | MBLE | PAS | SS DEFEN | ISE | BLKD | P/ | T ATTEMP | TS | | |
|----------|-------------------|------|-----|---------|----------|----------|----|--------|---------|----------|-----|------|-------|----------|-----|-----|-----|
| DATE | OPPONENT | SOLO | AST | TOTAL | TFL-YDS | NO-YDS | FF | FR-YDS | INT-YDS | QBH | BRK | KICK | KICK | RUN | RCV | SAF | PTS |
| Sept. 3 | vs West Virginia | 52 | 16 | 68 | 5.0-12 | 2.0-6 | 0 | 0-0 | 1-8 | 7 | 9 | 0 | 4-4 | 0 | 0 | 0 | 31 |
| Sept. 9 | Delaware | 32 | 42 | 74 | 12.0-58 | 4.0-37 | 1 | 1-0 | 1-55 | 5 | 2 | 0 | 3-3 | 0 | 0 | 0 | 27 |
| Sept. 16 | at East Carolina | 29 | 24 | 53 | 11.0-31 | 2.0-19 | 2 | 2-0 | 1-10 | 8 | 4 | 1 | 7-7 | 0 | 0 | 0 | 64 |
| Sept. 23 | Old Dominion | 18 | 22 | 40 | 4.0-7 | 1.0-1 | 1 | 0-0 | 1-0 | 5 | 6 | 0 | 5-5 | 0 | 0 | 0 | 38 |
| Sept. 30 | Clemson | 28 | 40 | 68 | 5.0-30 | 3.0-15 | 0 | 0-0 | 0-0 | 1 | 3 | 0 | 2-2 | 0 | 0 | 0 | 17 |
| Oct. 7 | at Boston College | 28 | 42 | 70 | 5.0-10 | 0.0-0 | 1 | 0-0 | 0-0 | 2 | 4 | 1 | 2-2 | 0 | 0 | 0 | 23 |
| Oct. 21 | North Carolina | 29 | 38 | 67 | 13.0-69 | 6.0-56 | 1 | 1-12 | 2-87 | 2 | 2 | 1 | 8-8 | 0 | 0 | 0 | 59 |
| Oct. 28 | Duke | 27 | 32 | 59 | 9.0-27 | 1.0-7 | 1 | 1-0 | 1-15 | 7 | 4 | 0 | 3-3 | 0 | 0 | 0 | 24 |
| Nov. 4 | at Miami | 38 | 6 | 44 | 6.0-20 | 2.0-12 | 2 | 0-0 | 3-56 | 1 | 1 | 0 | 1-1 | 0 | 0 | 0 | 10 |
| Nov. 11 | at Georgia Tech | | | | | | | | | | | | | | | | |
| Nov. 18 | Pitt | | | | | | | | | | | | | | | | |
| Nov. 24 | at Virginia | | | | | | | | | | | | | | | | |
| | Totals | 281 | 262 | 543 | 70.0-264 | 21.0-153 | 9 | 5-12 | 10-231 | 38 | 35 | 3 | 35-35 | 0 | 0 | 0 | 293 |
| | Opponent | 369 | 394 | 763 | 53.0-185 | 17.0-103 | 4 | 4-37 | 6-96 | 30 | 31 | 1 | 15-15 | 0 | 0 | 0 | 120 |

| | | | | | | PUNTING | | | | | FIEL | D GOALS | | | P P | ICKOFFS | | |
|----------|-------------------|----|------|------|----|---------|----|----|-----|-----|----------|---------|------|----|------|---------|----|----|
| DATE | OPPONENT | NO | YDS | AVG | LG | BLKD | TB | FC | 50+ | 120 | ATT-MADE | LG | BLKD | NO | YDS | AVG | TB | OB |
| Sept. 3 | vs West Virginia | 8 | 372 | 46.5 | 54 | 0 | 1 | 3 | 2 | 3 | 3-1 | 25 | 0 | 6 | 390 | 65.0 | 6 | 0 |
| Sept. 9 | Delaware | 5 | 228 | 45.6 | 49 | 0 | 0 | 4 | 0 | 2 | 4-2 | 50 | 1 | 6 | 390 | 65.0 | 6 | 0 |
| Sept. 16 | at East Carolina | 2 | 92 | 46.0 | 51 | 0 | 1 | 0 | 1 | 0 | 3-3 | 37 | 0 | 12 | 767 | 63.9 | 10 | 0 |
| Sept. 23 | Old Dominion | 4 | 144 | 36.0 | 41 | 0 | 0 | 1 | 0 | 1 | 2-1 | 31 | 0 | 7 | 455 | 65.0 | 7 | 0 |
| Sept. 30 | Clemson | 5 | 215 | 43.0 | 51 | 0 | 1 | 3 | 3 | 0 | 2-1 | 43 | 0 | 3 | 195 | 65.0 | 3 | 0 |
| Oct. 7 | at Boston College | 7 | 307 | 43.9 | 51 | 0 | 0 | 5 | 2 | 3 | 3-3 | 34 | 0 | 6 | 390 | 65.0 | 4 | 0 |
| Oct. 21 | North Carolina | 4 | 177 | 44.2 | 53 | 0 | 0 | 2 | 1 | 4 | 2-1 | 37 | 0 | 10 | 635 | 63.5 | 7 | 0 |
| Oct. 28 | Duke | 5 | 196 | 39.2 | 49 | 0 | 0 | 1 | 0 | 4 | 1-1 | 34 | 0 | 5 | 323 | 64.6 | 4 | 0 |
| Nov. 4 | at Miami | 6 | 238 | 39.7 | 45 | 0 | 0 | 6 | 0 | 1 | 1-1 | 50 | 0 | 3 | 195 | 65.0 | 3 | 0 |
| Nov. 11 | at Georgia Tech | | | | | | | | | | | | | | | | | |
| Nov. 18 | Pitt | | | | | | | | | | | | | | | | | |
| Nov. 24 | at Virginia | | | | | | | | | | | | | | | | | |
| | Totals | 46 | 1969 | 42.8 | 54 | 0 | 3 | 25 | 9 | 18 | 21-14 | 50 | 1 | 58 | 3740 | 64.5 | 50 | 0 |
| | Opponent | 73 | 2937 | 40.2 | 58 | 2 | 2 | 29 | 12 | 11 | 9-5 | 35 | 1 | 29 | 1843 | 63.6 | 13 | 2 |

OPPONENT TEAM STATISTICS RUSHING REVEIVING PASSING KICK RETURN PUNT RETURN TOT LG CMP-ATT-INT YDS TD LG TD LG NO YDS TD DATE OPPONENT NO. YDS NO. YDS TD LG NO YDS TD LG OFF Sept. 3 vs West Virginia 42 31 31-54-1 3 60 0 -3 Sept. 9 Delaware 8-17-1 Sept. 16 at East Carolina 9 11 11-30-1 2 76 2 Sept. 23 8-26-1 Old Dominion Sept. 30 Clemson 24 12 12-21-0 60 1 Oct. 7 at Boston College 14-33-0 Oct. 21 North Carolina 43 3 8-22-2 Oct. 28 Duke 10-24-1 0 41 Nov. 4 at Miami 11-23-3 Nov. 11 at Georgia Tech Nov. 18 Pitt Nov. 24 at Virginia Opponent totals 4 64 113 1600 10 76 113-250-10 1600 10 76 9 14 46 177 2329 18 70 177-286-6 2329 18 70 14 348 Virginia Tech

Games: 9 Avg/rush: 3.4 Avg/catch: 14.2 Pass effic: 104.16 KR avg: 19.7 PR avg: 1.0

All purpose avg/game: 331.3 Total offense avg/gm: 300.6

| | | | 1 | ACKLES | | SACKS | FU | MBLE | PA: | SS DEFEN | ISE | BLKD | P/ | T ATTEMP | TS | | |
|----------|-------------------|------|-----|--------|----------|----------|----|--------|---------|----------|-----|------|-------|----------|-----|-----|-----|
| DATE | OPPONENT | SOLO | AST | TOTAL | TFL-YDS | NO-YDS | FF | FR-YDS | INT-YDS | QBH | BRK | KICK | KICK | RUN | RCV | SAF | PTS |
| Sept. 3 | vs West Virginia | 41 | 32 | 73 | 8.0-12 | 1.0-2 | 0 | 0-0 | 0-0 | 3 | 4 | 0 | 3-3 | 0 | 0 | 0 | 24 |
| Sept. 9 | Delaware | 27 | 30 | 57 | 2.0-6 | 1.0-5 | 1 | 1-0 | 0-0 | 7 | 1 | 1 | 0-0 | 0 | 0 | 0 | 0 |
| Sept. 16 | at East Carolina | 47 | 68 | 115 | 5.0-24 | 1.0-11 | 0 | 0-0 | 0-0 | 3 | 3 | 0 | 2-2 | 0 | 0 | 0 | 17 |
| Sept. 23 | Old Dominion | 41 | 66 | 107 | 5.0-10 | 1.0-3 | 0 | 0-0 | 1-0 | 2 | 3 | 0 | 0-0 | 0 | 0 | 0 | 0 |
| Sept. 30 | Clemson | 34 | 56 | 90 | 8.0-32 | 2.0-14 | 1 | 1-0 | 2-22 | 6 | 4 | 0 | 4-4 | 0 | 0 | 0 | 31 |
| Oct. 7 | at Boston College | 52 | 38 | 90 | 9.0-46 | 5.0-35 | 0 | 0-0 | 1-9 | 2 | 4 | 0 | 1-1 | 0 | 0 | 0 | 10 |
| Oct. 21 | North Carolina | 38 | 38 | 76 | 6.0-12 | 1.0-3 | 0 | 0-0 | 0-0 | 1 | 4 | 0 | 1-1 | 0 | 0 | 0 | 7 |
| Oct. 28 | Duke | 37 | 44 | 81 | 2.0-6 | 1.0-5 | 0 | 0-0 | 0-0 | 2 | 6 | 0 | 0-0 | 0 | 0 | 0 | 3 |
| Nov. 4 | at Miami | 52 | 22 | 74 | 8.0-37 | 4.0-25 | 2 | 2-37 | 2-65 | 4 | 1 | 0 | 4-4 | 0 | 0 | 0 | 28 |
| Nov. 11 | at Georgia Tech | | | | | | | | | | | | | | | | |
| Nov. 18 | Pitt | | | | | | | | | | | | | | | | |
| Nov. 24 | at Virginia | | | | | | | | | | | | | | | | |
| | Opponent totals | 369 | 394 | 763 | 53.0-185 | 17.0-103 | 4 | 4-37 | 6-96 | 30 | 31 | 1 | 15-15 | 0 | 0 | 0 | 120 |
| | Virginia Tech | 281 | 262 | 543 | 70.0-264 | 21.0-153 | 9 | 5-12 | 10-231 | 38 | 35 | 3 | 35-35 | 0 | 0 | 0 | 293 |

| | | | | | | PUNTING | | | | | FIEL | D GOALS | | | K | ICKOFFS | | |
|----------|-------------------|----|------|------|----|---------|----|----|-----|-----|----------|---------|------|----|------|---------|----|----|
| DATE | OPPONENT | NO | YDS | AVG | LG | BLKD | TB | FC | 50+ | 120 | ATT-MADE | LG | BLKD | NO | YDS | AVG | TB | ОВ |
| Sept. 3 | vs West Virginia | 8 | 372 | 46.5 | 54 | 0 | 1 | 3 | 2 | 3 | 3-1 | 25 | 0 | 6 | 390 | 65.0 | 6 | 0 |
| Sept. 9 | Delaware | 5 | 228 | 45.6 | 49 | 0 | 0 | 4 | 0 | 2 | 4-2 | 50 | 1 | 6 | 390 | 65.0 | 6 | 0 |
| Sept. 16 | at East Carolina | 6 | 228 | 38.0 | 51 | 0 | 0 | 2 | 1 | 1 | 2-1 | 35 | 1 | 4 | 260 | 65.0 | 2 | 0 |
| Sept. 23 | Old Dominion | 10 | 415 | 41.5 | 52 | 0 | 0 | 4 | 1 | 3 | 0-0 | 0 | 0 | 1 | 65 | 65.0 | 0 | 0 |
| Sept. 30 | Clemson | 7 | 265 | 37.9 | 53 | 0 | 0 | 3 | 2 | 1 | 2-1 | 23 | 0 | 6 | 374 | 62.3 | 1 | 1 |
| Oct. 7 | at Boston College | 9 | 361 | 40.1 | 56 | 1 | 0 | 2 | 1 | 1 | 2-1 | 32 | 0 | 3 | 195 | 65.0 | 3 | 0 |
| Oct. 21 | North Carolina | 11 | 482 | 43.8 | 58 | 1 | 0 | 4 | 4 | 2 | 0-0 | 0 | 0 | 2 | 130 | 65.0 | 2 | 0 |
| Oct. 28 | Duke | 7 | 302 | 43.1 | 49 | 0 | 0 | 1 | 0 | 0 | 1-1 | 31 | 0 | 2 | 129 | 64.5 | 0 | 0 |
| Nov. 4 | at Miami | 4 | 161 | 40.2 | 50 | 0 | 1 | 2 | 1 | 1 | 0-0 | 0 | 0 | 5 | 322 | 64.4 | 3 | 0 |
| Nov. 11 | at Georgia Tech | | | | | | | | | | | | | | | | | |
| Nov. 18 | Pitt | | | | | | | | | | | | | | | | | |
| Nov. 24 | at Virginia | | | | | | | | | | | | | | | | | |
| | Opponent totals | 73 | 2937 | 40.2 | 58 | 2 | 2 | 29 | 12 | 11 | 9-5 | 35 | 1 | 29 | 1843 | 63.6 | 13 | 2 |
| | Virginia Tech | 46 | 1969 | 42.8 | 54 | 0 | 3 | 25 | 9 | 18 | 21-14 | 50 | 1 | 58 | 3740 | 64.5 | 50 | 0 |

| | National | Conference | | | | Conference | |
|---|----------|------------|--------|--------------------------|----------------|--|-------------|
| Statistic | Rank | Rank | Value | National Leader | Value | Leader | Value |
| 3rd Down Conversion Pct (129 ranked) | 69 | 7 | 0.390 | Wisconsin | 0.535 | Georgia Tech | 0.450 |
| 3rd Down Conversion Pct Defense (129 ranked) | 4 | 2 | 0.248 | Syracuse | 0.220 | Syracuse | 0.220 |
| 4th Down Conversion Pct (129 ranked) | 102 | 14 | 0.400 | Alabama | 1.000 | Clemson | 0.818 |
| 4th Down Conversion Pct Defense (129 ranked) | 49 | 5 | 0.462 | San Diego St. | 0.000 | Duke | 0.313 |
| Blocked Kicks (50 ranked) | 8 | 1 | 3 | Texas A&M | 5 | 4 teams tied | 3 |
| | | | | Hawaii | 5 | | |
| Blocked Kicks Allowed (129 ranked) | 39 | 1 | 1 | 38 teams tied | 0 | 8 teams tied | 1 |
| Blocked Punts (13 ranked) | 5 | 1 | 2 | Utah St. | 4 | Virginia Tech NC State Florida St. | 2 2 2 |
| Blocked Punts Allowed (129 ranked) | 1 | 1 | 0 | 81 teams tied | 0 | 5 teams tied | 0 |
| Completion Percentage (129 ranked) | 38 | 4 | 0.619 | Oklahoma | 0.727 | NC State | 0.657 |
| Defensive TDs (27 ranked) | 27 | 3 | 2 | Utah St. | 5 | Duke | 4 |
| | | | | Texas | 5 | | |
| Fewest Penalties (129 ranked) | 24 | 5 | 43 | Georgia Tech | 31 | Georgia Tech | 31 |
| Fewest Penalties Per Game (129 ranked) | 23 | 5 | 4.78 | Arizona St. Minnesota | 3.67 3.67 | Boston College | 3.78 |
| Fewest Penalty Yards (129 ranked) | 31 | 6 | 396 | Georgia Tech | 246 | Georgia Tech | 246 |
| Fewest Penalty Yards Per Game (129 ranked) | 29 | 6 | 44.00 | Boston College | 30.67 | Boston College | 30.67 |
| First Downs Defense (129 ranked) | 6 | 1 | 132 | Mississippi St. | 113 | Virginia Tech | 132 |
| First Downs Offense (129 ranked) | 31 | 4 | 205 | Ohio St. | 256 | Louisville | 246 |
| Fumbles Lost (129 ranked) | 25 | 5 | 4 | Iowa St. | 0 | Virginia Wake Forest Miami (FL) | 2 2 2 |
| Fumbles Recovered (127 ranked) | 66 | 6 | 5 | Utah St. | 14 | Louisville Miami (FL) | 7 7 |
| Kickoff Return Defense (129 ranked) | 48 | 2 | 19.67 | New Mexico | 13.33 | Clemson | 19.14 |
| Kickoff Returns (129 ranked) | 20 | 4 | 24.86 | Wyoming | 29.75 | Virginia | 29.08 |
| Net Punting (129 ranked) | 16 | 1 | 41.41 | Utah | 44.91 | Virginia Tech | 41.41 |
| Passes Had Intercepted (126 ranked) | 38 | 5 | 6 | 4 teams tied | 2 | Georgia Tech | 2 |
| Passes Intercepted (127 ranked) | 29 | 5 | 10 | Fla. Atlantic | 18 | Miami (FL) Boston College | 13 13 |
| Passing Offense (129 ranked) | 42 | 6 | 258.8 | Oklahoma | 395.0 | Louisville | 333.3 |
| Passing Yards Allowed (129 ranked) | 14 | 1 | 177.8 | Michigan | 142.8 | Virginia Tech | 177.8 |
| Passing Yards per Completion (129 ranked) | 36 | 5 | 13.16 | Navy | 25.37 | Georgia Tech | 18.53 |
| Punt Return Defense (129 ranked) | 3 | 1 | 1.00 | Utah | -4.00 | Virginia Tech | 1.00 |
| Punt Returns (129 ranked) | 24 | 6 | 11.94 | Washington | 21.05 | Pitts burgh | 19.50 |
| Red Zone Defense (129 ranked) | 8 | 1 | 0.706 | Troy | 0.607 | Virginia Tech | 0.706 |
| Red Zone Offense (129 ranked) | 77 | 9 | 0.829 | Georgia | 0.972 | Wake Forest | 0.919 |
| Rushing Defense (129 ranked) | 18 | 1 | 122.8 | TCU | 69.7 | Virginia Tech | 122.8 |
| Rushing Offense (129 ranked) | 58 | 7 | 171.3 | Army West Point | 365.4 | Georgia Tech | 331.9 |
| Sacks Allowed (129 ranked) | 61 | 5 | 1.89 | Army West Point | 0.11 | Boston College | 0.78 |
| Scoring Defense (129 ranked) | 4 | 1 | 13.3 | Alabama | 9.8 | Virginia Tech | 13.3 |
| Scoring Offense (129 ranked) | 37 | 3 | 32.6 | UCF | 48.5 | Louisville | 36.7 |
| Tackles for Loss Allowed (129 ranked) | | 6 | 5.89 | Missouri | 2.78 | Clemson | 4.78 |
| Team Passing Efficiency (129 ranked) | + | 2 | 146.87 | Oklahoma | 204.99 | Wake Forest | 158.39 |
| Team Passing Efficiency Defense (129 ranked) | | 3 | 104.16 | Alabama | 97.80 | Boston College | |
| Team Sacks (129 ranked) | 42 | | 2.33 | Arkansas St. | 3.71 | Clemson | 3.67 |
| Team Tackles for Loss (129 ranked) | 11 | - | 7.8 | Miami (FL) | 8.8 | Miami (FL) | 8.8 |
| Time of Possession (129 ranked) | 22 | | 32:21 | Wisconsin | 35:28 | | 34:39 |
| Total Defense (129 ranked) | 11 | - | 300.6 | Washington | 240.9 | Virginia Tech | 300.6 |
| Total Offense (129 ranked) | 42 | | 430.1 | Oklahoma | 608.2 | Louisville | 549.3 |
| Turnover Margin (129 ranked) | 24 | | 0.56 | Fla. Atlantic | 1.78 | Miami (FL) | 1.38 |
| Turnover Margin (129 ranked) Turnovers Gained (128 ranked) | 42 | - | 15 | Fla. Atlantic | 24 | Miami (FL) | 20 |
| rumovers Gaineu (120 raineu) | 42 | J | 13 | Utah St. Wyoming | 24 24 24 | IVIIAITII (FL) | 20 |
| Turnovers Lost (129 ranked) | 29 | 5 | 10 | Alabama | 5 | Wake Forest NC State | 6 6 |
| Winning Percentage (128 ranked) | 17 | 3 | 0.778 | 5 teams tied | 1.000 | Miami (FL) | 1.000 |







| | | National | Conference | | | | Conference | |
|--|---|----------------------|------------------|-------------------|--|-------------|--|--------------|
| Statistic | Player | Rank | Rank | Value | National Leader | Value | Leader | Value |
| All Purpose (200 ranked) | Cam Phillips | 143 | 19 | 88.11 | Rashaad Penny, San Diego St. | 203.30 | Greg Dortch, Wake Forest | 161.25 |
| Blocked Kicks (1 ranked) | | | | | 17 players tied | 2 | Brian Burns, Florida St. | 2 |
| Combined Kick Returns (200 ranked) | Greg Stroman | 53 | 11 | 366 | Michael Walker, Boston College | 912 | Michael Walker, Boston College | 912 |
| Completion Percentage (112 ranked) | Josh Jackson | 40 | 4 | 0.624 | Baker Mayfield, Oklahoma | 0.717 | Ryan Finley, NC State | 0.657 |
| Completions Per Game (100 ranked) | Josh Jackson | 44 | 6 | 18.78 | Tyler Rogers, New Mexico St. | 29.11 | Eric Dungey, Syracuse | 25.00 |
| Field Goal Percentage (105 ranked) | Joey Slye | 79 | 8 | 0.667 | Dominik Eberle, Utah St. | 0.938 | Blanton Creque, Louisville | 0.917 |
| Field Goals Per Game (133 ranked) | Joey Slye | 19 | 3 | 1.56 | Matt Gay, Utah | 2.33 | Cole Murphy, Syracus e | 1.89 |
| Forced Fumbles (45 ranked) | Tremaine Edmunds | 14 | 1 | 0.33 | Anthony Winbush, Ball St. | 0.56 | Tremaine Edmunds, Virginia Tech Chucky Williams, Louisville | 0.33 0.33 |
| Fumbles Recovered (79 ranked) | Trevon Hill Jarrod Hewitt Andrew Motuapuaka Ricky Walker | 11 79 79 79 | 1 3 3 3 | 2 1 1 1 | Brian Keyes, UNLV | 4 | William Harris, Boston College Trevon Hill, Virginia Tech | 2 2 |
| Interceptions Per Game (117 ranked) | Terrell Edmunds Reggie Floyd Greg Stroman | 117 117 117 | 13 13 13 | 0.2 0.2 0.2 | Deshon Elliott, Texas | 0.7 | Lukas Denis, Boston College | 0.6 |
| Kickoff Return TDs (10 ranked) | | | | | Tony Pollard, Memphis Isaiah Harper, Old Dominion Marcus Green, LaMonroe | 3 3 3 | Lamont Simmons, Georgia Tech Joe Reed, Virginia Anthony Ratliff-Williams, North Carolina | 1 1 1 |
| Kickoff Returns (97 ranked) | | | | | Tony Pollard, Memphis | 41.1 | Joe Reed, Virginia | 31.7 |
| Passes Defended (41 ranked) | | | | | Joshua Jackson, Iowa | 2.2 | Mark Gilbert, Duke | 1.7 |
| Passing Efficiency (112 ranked) | Josh Jackson | 26 | 2 | 147.7 | Baker Mayfield, Oklahoma | 201.6 | John Wolford, Wake Forest | 161.2 |
| Passing TDs (137 ranked) | Josh Jackson | 27 | 4 | 17 | Drew Lock, Missouri | 31 | Kurt Benkert, Virginia | 20 |
| Passing Yards (130 ranked) | Josh Jackson | 33 | 6 | 2,229 | Mason Rudolph, Oklahoma St. | 3,314 | Lamar Jackson, Louisville | 2,808 |
| Passing Yards Per Game (130 ranked) | Josh Jackson | 37 | 7 | 247.7 | Mason Rudolph, Oklahoma St. | 368.2 | Lamar Jackson, Louisville | 312.0 |
| Passing Yards per Completion (112 ranked) | Josh Jackson | 26 | 4 | 13.19 | Baker Mayfield, Oklahoma | 16.54 | Malik Rosier, Miami (FL) | 14.80 |
| Points Responsible For (198 ranked) | Josh Jackson Joey Slye | 37 109 | 7 | 120 75 | Mason Rudolph, Oklahoma St. | 204 | Lamar Jackson, Louisville | 194 |
| Points Responsible For Per Game (200 ranked) | Josh Jackson Joey Slye | 42 110 | 7 | 13.3 8.3 | Mason Rudolph, Oklahoma St. | 22.7 | Lamar Jackson, Louisville | 21.6 |
| Punt Return TDs (8 ranked) | Greg Stroman | 2 | 1 | 2 | Dante Pettis, Washington | 4 | Quadree Henderson, Pittsburgh Greg Stroman, Virginia Tech | 2 |
| Punt Returns (58 ranked) | Greg Stroman | 14 | 4 | 13.1 | Dante Pettis, Washington | 21.7 | Quadree Henderson, Pittsburgh | 16.1 |
| Punting (103 ranked) | Oscar Bradburn | 42 | 9 | 42.8 | Johnny Townsend, Florida | 49.4 | Tom Sheldon, North Carolina | 46.8 |
| Receiving TDs (150 ranked) | Cam Phillips Sean Savoy Travon McMillian | 35 93 150 | 4 10 19 | 6 4 3 | David Sills, West Virginia | 16 | Greg Dortch, Wake Forest | 9 |
| Receiving Yards (199 ranked) | Cam Phillips Sean Savoy | 22 151 | 3 21 | 793 427 | Michael Gallup, Colorado St. | 1,196 | Steve Ishmael, Syracuse | 986 |
| Receiving Yards Per Game (200 ranked) | Cam Phillips Sean Savoy | 23 160 | 4 23 | 88.1 47.4 | James Washington, Oklahoma St. | 125.9 | Steve Ishmael, Syracuse | 109.6 |
| Receptions Per Game (195 ranked) | Cam Phillips Sean Savoy | 17 144 | 6 17 | 6.4 3.8 | Trey Quinn, SMU | 10.0 | Steve Ishmael, Syracuse | 8.7 |
| Rush Yards Per Carry (168 ranked) | Travon McMillian | 118 | 12 | 4.45 | Khalil Tate, Arizona | 11.44 | Travis Homer, Miami (FL) | 6.39 |
| Rushing TDs (197 ranked) | Josh Jackson Deshawn McClease | 197 197 | 22 22 | 3 | Devin Singletary, Fla. Atlantic | 19 | Lamar Jackson, Louisville Taquon Marshall, Georgia Tech | 14 14 |
| Rushing Yards (198 ranked) | Travon McMillian | 172 | 22 | 405 | Rashaad Penny, San Diego St. | 1,602 | Lamar Jackson, Louisville | 1,029 |
| Rushing Yards Per Game (200 ranked) | Travon McMillian | 182 | 23 | 45.0 | Bryce Love, Stanford | 182.0 | Lamar Jackson, Louisville | 114.3 |
| Sacks (83 ranked) | | | | | Joe Ostman, Central Mich. | 1.25 | Bradley Chubb, NC State | 0.83 |
| Scoring (200 ranked) | Joey Slye | 38 | 4 | 8.3 | Kerryon Johnson, Auburn | 13.7 | Taquon Marshall, Georgia Tech | 10.8 |
| Solo Tackles (49 ranked) | | | | | Joe Dineen Jr., Kansas | 8.4 | Jessie Bates III, Wake Forest | 5.1 |
| Tackles For Loss (36 ranked) | | | | | Sutton Smith, Northern III. | 2.2 | Bradley Chubb, NC State | 2.1 |
| Total Interceptions (87 ranked) | Terrell Edmunds Reggie Floyd Greg Stroman | 87 87 87 | 9 9 9 | 2 2 2 | Deshon Elliott, Texas | 6 | Lukas Denis, Boston College | 5 |
| Total Offense (199 ranked) | Josh Jackson | 35 | 6 | 270.4 | Lamar Jackson, Louisville | 426.3 | Lamar Jackson, Louisville | 426.3 |
| Total Points Scored (149 ranked) | Joey Slye | 40 | 4 | 75 | Devin Singletary, Fla. Atlantic | 120 | Lamar Jackson, Louisville Taquon Marshall, Georgia Tech | 84 84 |
| Total Tackles (149 ranked) | Tremaine Edmunds | 47 | 7 | 8.6 | Frank Ginda, San Jose St. | 14.0 | Micah Kiser, Virginia | 10.8 |
| Total Touchdowns (135 ranked) | Cam Phillips | 135 | 15 | 6 | Devin Singletary, Fla. Atlantic | 20 | Lamar Jackson, Louisville Taquon Marshall, Georgia Tech | 14 14 |
| Yards per Pass Attempt (112 ranked) | Josh Jackson | 23 | 4 | 8.23 | Baker Mayfield, Oklahoma | 11.86 | John Wolford, Wake Forest | 8.81 |
| Yards per Reception (200 ranked) | Cam Phillips | 170 | 15 | 13.67 | Aaron Cephus, Rice | 27.78 | Andre Levrone, Virginia | 22.57 |