

AMERICA'S LONGEST ACTIVE BOWL STREAK - 25 STRAIGHT | 11 CONFERENCE TITLES - 4 ACC TITLES | HOME OF THE #LPD - 800.0 SACKS & 367 INTS LEAD FBS SINCE 1996 | 100% GRADUATION RATE OF SENIORS SINCE 2012



HOKIES SET FOR ACC SHOWDOWN IN MIAMI

 Saturday's game will be a battle for ACC Coastal Division supremacy. It marks the first meeting between a pair of ranked Virginia Tech and Miami squads since 2010 as the No. 13 Hokies (7-1) visit the No. 9 Hurricanes (7-0).

• The last time these squads squared off with both teams in the top 15 was in 2009. No. 11 Virginia Tech topped the No. 9 'Canes, 31-7 (9/26/09).

• This pair of former BIG EAST rivals have engaged in their share of high-stakes contests over the years. Miami won the first 12 games in the series before a breakthrough 13-7 win in Blacksburg (9/23/95).

• That 1995 win was followed by Tech's first-ever win at Miami (11/16/96), part of a five-game VT victory string against the Hurricanes.

• VT owns a 13-8 edge in its last 21 games vs. Miami, and is seeking back-to-back wins in the series for the first time since winning three in a row from 2009-11.

#25STRAIGHT BOWL BERTHS

· With its win over UNC, Virginia Tech extended college football's longest active streak of bowl berths to 25. Georgia is the next-closest team with 21 straight.

• Tech's 25-year bowl streak is now tied with Alabama (1959-83) as the third-longest in college football history.

LONGEST BOWL STREAKS IN NCAA HISTORY

| | Team | Seasons | Began | Ended | |
|----|---------------|---------|-------|--------|--|
| 1. | Nebraska | 35 | 1969 | 2003 | |
| 2. | Michigan | 33 | 1975 | 2007 | |
| 3. | Virginia Te | ch 25 | 1993 | Active | |
| | Alabama | 25 | 1959 | 1983 | |
| 5. | Florida State | 24 | 1982 | 2005* | |

*Bowl appearance vacated by NCAA

KEY SCORING STATS ON TECH. MIAMI

- Since joining the ACC in 2004, Tech is 39-3 on the road when holding foes to 21 points or fewer.

• VT owns an overall streak of 16 straight wins when holding foes to 21 points or less dating back to a win vs. NCSU (10/9/15).

 Miami has won 12 straight games dating back to a 47-32 win vs. Pitt (11/5/16), including seven consecutive home victories. Miami's last home loss was a 32-16 setback vs. North Carolina (10/15/16).

 During that 12-game winning streak, Miami has scored 30 points or more in nine of those games and has held nine of those foes to 21 points or fewer.

 Dating back to 1996, Tech is 44-3 on the road when scoring 30 points or more, including a 27-1 mark in ACC games.

 VT is 13-1 under Justin Fuente when scoring 30+ points with that lone loss coming by a 42-35 mark in the 2016 ACC title game vs. Clemson (12/3/16).

 During Miami's 12-game winning streak no opponent has scored more than 30 points.

TECH TOPS ACC IN WINS SINCE 2004

 Since Virginia Tech and Miami joined the ACC in 2004, no team has claimed more ACC Championships (4) or ACC Coastal Division titles than the Hokies (6).

 Dating back to 2004, no team can top the 77+ victories in ACC play owned by Virginia Tech & Clemson.

ACC LEADERS - CONFERENCE WINS, 2004-PRESENT

| Record | Win % | Team A | CC Titles | Div. Titles |
|--------|-------|---------|-----------|-------------|
| 78-31 | .716 | VT | 4 | 6 |
| 78-32 | .709 | Clemson | 3 | 4 |
| 74-35 | .651 | FSU | 4 | 5 |

THE REAL #DBU

famed Lunch Pail Defense (367).

than Virginia Tech (45) and Ohio State (45).

P5 LEADERS - MOST INTERCEPTIONS, 1996-PRESENT

| | Team | INTs | INT Return TDs | |
|----|---------------|------|----------------|--------------|
| 1. | Virginia Tech | 367 | 45 | T2nd in FBS |
| 2. | Ohio State | 362 | 45 | T2nd in FBS |
| 3. | Florida | 356 | 46 | Leads FBS |
| 4. | USC | 351 | 39 | 13th in FBS |
| 5. | Oregon | 341 | 36 | T13th in FBS |

 Tech is 39-3 when forcing three or more INTs dating back to 1996. including a 4-0 mark vs. Miami (1999, 2003, 2006 & 2010).

Dating back to Frank Beamer's initial season as Tech head coach in 1987, no player has registered more passes defended than CB Brandon Faycson (42) who is tied with CB Brandon Flowers and S Antone Exum, Jr.

THE #LPD LEADS AMERICA FROM #SACKSBURG

- Since 1996, no FBS team owns more sacks than VT (800.0). In 2016, Tech registered a season-high 8.0 sacks vs. Miami (10/20/16). - Since joining the ACC in 2004, Tech is 36-7 on the road when registering 4.0 or more sacks.

Tech is 5-0 under Fuente when producing 4.0 or more sacks. Miami leads the ACC in turnover margin at +10 (16 takes/6 gives), while VT is third at +6 (12 takes/6 gives).

QB JOSH JACKSON AMONG TOP FROSH PASSERS

• QB Josh Jackson's 17 TD passes and 2,032 passing yards are the most ever by a VT freshman and are the most of any FBS freshman in 2017.

Jackson's 153.9 rating ranks second in the ACC.

| - Jackson's To | 13.9 Iai | ing ranks | second i | I life ACC | • | |
|---------------------|----------|-----------|----------|------------|--------|--|
| FRESHMEN | | | - / | | YARDS | |
| Quarterback | Team | Yards | Comp | % TDs | | |
| Josh Jackson | VT | 2,032 | 62.3 | 17 | | |
| Sam Ehlinger | Texas | 1,419 | 55.7 | 6 | | |
| Anthony Brown | BC | 1,338 | 52.2 | 11 | | |
| FRESHMEN | POWEI | R FIVE LI | EADERS, | PASSER | RATING | |
| Quarterback | Team | Pass | TD/INT | Yds | Rating | |
| Jake Fromm | UGA | 79-128 | 13/4 | 1,162 | 171.9 | |
| Josh Jackson | VT | 149-239 | 17/4 | 2,032 | 153.9 | |
| Peyton Ransey | IND | 134-205 | 10/5 | 1,252 | 127.9 | |
| *Record as starting | g QB | | | | | |
| | | | | | | |

THE #LPD LIVES HERE!

🄊 **7-0, 5-0** ACC

MIAMI HURRICANES

The #LPD ranks second in the country in scoring defense (11.5 ppg). The nation's top five teams in that department own a combined 38-2 record.

Date

Location

Venue

Capacity

Series Record

Last Meeting

INFO Time

QUICK

.Saturday, Nov. 4

Miami Gardens Fla

Hard Rock Stadium

...8 p.m.

... 64.767

10/20/16

Miami. 20-14

Since Bud Foster took over sole duties as Tech's DC in 1996, only Alabama (16.2) and Ohio State (16.5) have allowed fewer PPG than Virginia Tech (17.5).

| FBS | LEADERS | - SCORING | DEFENSE , 2017 |
|-----|---------|-----------|-----------------------|
|-----|---------|-----------|-----------------------|

| | Teams | PPG | Record | AP Rank |
|----|---------------|------|--------|---------|
| 1. | Alabama | 9.8 | 8-0 | No. 1 |
| 2. | Virginia Tech | 11.5 | 7-1 | No. 13 |
| 3. | Georgia | 11.9 | 8-0 | No. 2 |
| 4. | Washington | 12.1 | 7-1 | No. 12 |
| 5. | Wisconsin | 12.9 | 8-0 | No. 4 |
| | | | | |

YOU GO. G-STRO!

· CB Greg Stroman is tied for second in VT history with four career punt return TDs - only CB DeAngelo Hall (5) has more.

Stroman's four PR TDs have come over his last 19 games. He's averaged a TD once every 14.0 returns over that span.

Stroman (119) needs 17 more punt returns to overtake John Ludlow (135) for the most in Virginia Tech history.

 Stroman (1,057) also needs 240 more punt return yards to overtake Eddie Royal (1,296) for the all-time lead in Tech history.

CAM'S THE MAN!

• WR Cam Phillips is VT's all-time leading receiver in history with 216 catches and has a catch in a VT-record 35 straight games. Phillips owns 2,755 receiving yards to rank third in VT history.

needing 213 more to overtake WR Isaiah Ford (2,967) for the school record. He's third in the ACC, averaging 93.9 receiving ypg. VT is 5-0 when Phillips registers a 100-yard receiving game.

FUENTE FACTS

Head coach Justin Fuente has registered 17 wins at VT, the most of any coach in his first two seasons with the Hokies.

. The Hokies are seeking their second winning streak of four or more games under Fuente.

MORE DOMINANCE BY THE #LPD

• Tech has outscored its foes by an average margin of 38.0-8.7 in its seven wins, holding five of those opponents to 10 points or less. • Only Michigan (23.6%) and Syracuse (23.8%) are holding foes to a lower third-down conversion rate than Virginia Tech (24.0%). In seven wins, VT has allowed a 22.1% third-down rate.

• The #LPD leads the ACC in rush defese (110.8 ypg) and is second in total defense (284.5) and pass defense (173.8).

BEAMER BALL, BABY!

W-L*

8-0

7-1

3-5

• Tech is fourth among P5 team in punt coverage, allowing four punt return yards, trailing Utah (-1), Miami (0) and Ohio State (0).

• Only Auburn (49) and Oklahoma (48) have more touchbacks on kickoffs than Virginia Tech (47).

• VT leads the ACC in net punting average (41.7).

| Clemson | 3 | 4 | 1 | |
|---------|---|---|------|---|
| FSU | 4 | 5 | 1.1. | ŀ |
| 100 | | 0 | 2. | ١ |
| | | | 3. | (|
| | | | 4 | ١ |

- Dating back to 1996, no FBS team owns more INTs than Tech's

• Over that same span, only Florida (46) owns more INT return TDs

17 FOOTBALL GAME NOTES _____

THE COACHING MATCHUP

| Virginia lech | School | |
|----------------------|---------------------|--------------|
| Justin Fuente | Coach | Mark Richt |
| Murray State (1999) | Alma Mater | Miami (1982) |
| 17-5 (Second Season) | Record at School | |
| 43-28 (Sixth Season) | Overall Record | |
| 1-0 | Record vs. Opponent | |
| 1-0 | Record vs. Coach | |

| Justin Fuente | At Tech | Career |
|--------------------|---------|--------|
| vs. ACC | 9-3 | 9-3 |
| on the road | 6-1 | 16-14 |
| with ranked team | 11-4 | 13-6 |
| vs. top 25 | 2-3 | 3-7 |
| vs. top 25 on road | 1-0 | 1-4 |
| on road vs. ACC | 4-1 | 4-2 |

VIRGINIA TECH VS. MIAMI: INSIDE THE SERIES

Saturday will see the 35th meeting in the all-time series between Virginia Tech and Miami.
The first game between the two programs came on 11/13/53 in Miami, a 26-0 victory for the Hurricanes.

• The last time Tech and Miami played each other while both ranked in the Top 25 was on 11/20/10 when the Hokies topped the 'Canes in Miami Gardens, 31-17.

• The Hokies hold a slight edge in the series, 6-5, when both teams are ranked in the Top 25.

• When Miami is ranked higher, Tech is 6-11.

• The Hokies are 2-3 in their last five visits to Miami Gardens. Their last victory was a 42-24 upset victory over No. 14 Miami (11/9/13).

• The only player on Tech's roster that played in its last win at Miami is CB Brandon Facyson, who registered three tackles, 1.0 TFL and a PBU in the victory.

• Tech is 4-1 all-time against opponents slotted ninth in the AP Top 25. Coincidentally, their last game against a team ranked ninth was a 31-7 victory over No. 9 Miami at Lane Stadium (9/26/09).

• This is Tech's first November game vs. a common top 15 opponent since the No. 3 Hokies faced off with the No. 5 Hurricanes at Lane Stadium on 11/5/05.

• This is the first time that Tech has entered the month of November ranked in the top 15 since 2011 when the Hokies were slotted 10th.

| Games Played - in the set Overall Record: 14-20 Last 10 meetings: 6-4 (bel | Home: 8-6 | | Away: 6-12 ACC: 8-5 |
|--|---------------|---|---|
| Date | Ranked VT/Opp | Location | Score |
| Sat., Oct 20, 2016 | - / - | Blacksburg, Va. | W, 37-16 |
| Sat., Oct 17, 2015 | - / - | Miami Gardens, Fla. | L, 20-30 |
| Thu., Oct 23, 2014 | - / - | Blacksburg, Va. | L, 6-30 |
| Sat., Nov 9, 2013 | - / 14 | Miami Gardens, Fla. | W, 42-24 |
| Thu., Nov 1, 2012 | - / - | Miami Gardens, Fla. | L, 12-30 |
| Sat., Oct 8, 2011 | 21 / - | Blacksburg, Va. | W, 38-35 |
| Sat., Nov 20, 2010 | 14 / 24 | Miami Gardens, Fla. | W, 31-17 |
| Sat., Sep 26, 2009 | 11/9 | Blacksburg, Va. | W, 31-7 |
| Thu., Nov 13, 2008 | - / - | Miami Gardens, Fla. | L, 14-16 |
| Sat., Nov 17, 2007 | 10/- | Blacksburg, Va. | W, 44-14 |
| Total Points (Average) Most Points Scored Fewest Points Scored Shutouts By Largest Margin of Victory Smallest Margin of Victory | | Tech 632 (19) 45 (2002) 0 (1953) 0 33 (1999) 2 (1997) | Opponent 700 (21) 56 (2002) 7 (2009) 1 26 (1953) 2 (2008) |

VIRGINIA TECH-MIAMI CONNECTIONS

• Miami TE Christopher Herndon and Tech QB AJ Bush were teammates at Norcross HS in Norcross,

Georgia. • Miami offensive line coach Stacy Searels served in

the same role at Virginia Tech from 2014-15. • Greg Nosal, currently an offensive quality control analyst with the Hurricanes, was a three-year letterwinner at Virginia Tech from 2009-11. Nosal was an offensive lineman who earned All-ACC honors as a senior.



BROADCAST INFORMATION

| Television | ABC |
|-----------------------------|----------------|
| Play-by-Play | Chris Fowler |
| Analyst K | irk Herbstreit |
| Sideline | . Maria Taylor |
| National Radio | SiriusXM |
| Sirius | 84 |
| XM | 84 |
| Internet | 84 |
| Local Radio Virginia Tech | n IMG Sports |
| Play-by-Play | . Jon Laaser |
| Analyst | Mike Burnop. |
| Sideline Andr | ew Allegretta |
| In Stadium Broadcast | 105.3 FM |
| Digital Hokie Sp | orts & Tuneln |
| (VTfeed; free on downloaded | l apps) |

2017 SCHEDULE

| DATE | OPP. (TV) TIME | <u>/RESULT</u> |
|--------------|--------------------------|----------------|
| 9/3 | vs. West Virginia (ABC) | W, 31-24 |
| 9/9 | Delaware (ACCN) | W, 27-0 |
| 9/16 | at East Carolina (CBSSN) | W, 64-17 |
| 9/23 | Old Dominion (ACCN) | W, 38-0 |
| 9/30 | Clemson* (ABC) | L, 31-17 |
| 10/7 | at BC* (ESPN2) | W, 23-10 |
| 10/21 | North Carolina* (ESPN2) | W, 59-7 |
| 10/28 | Duke* (ACCN) | W, 24-3 |
| 11/4 | at Miami* (ABC) | 8 p.m. |
| 11/11 | at Georgia Tech* | TBA |
| 11/18 | Pitt* | TBA |
| <u>11/24</u> | at Virginia* | TBA |
| 12/2 | ACC Championship | TBA |
| | | |

ACC STANDINGS

| COASTAL | Conf. | Overall |
|----------------|-------|----------------|
| Miami | 5-0 | 7-0 |
| Virginia Tech | 3-1 | 7-1 |
| Georgia Tech | 3-2 | 4-3 |
| Virginia | 2-2 | 5-3 |
| Pitt | 2-3 | 4-5 |
| Duke | 1-5 | 4-5 |
| North Carolina | 0-6 | 1-8 |
| | | |

| ATLANTIC | Conf. | Overall |
|----------------|-------|----------------|
| NC State | 4-0 | 6-2 |
| Clemson | 5-1 | 7-1 |
| Boston College | 3-3 | 5-4 |
| Syracuse | 2-2 | 4-4 |
| Wake Forest | 2-3 | 5-3 |
| Louisville | 2-4 | 5-4 |
| Florida State | 2-4 | 2-5 |

QUICK FACTS

| Location:Blacksburg, Va. Founded: |
|--|
| Enrollment: 31,000+ |
| President: Dr. Tim Sands |
| Director of Athletics: Whit Babcock |
| Nickname: Hokies |
| Colors: Chicago Maroon & Burnt Orange |
| Stadium: Lane Stadium/Worsham Field |
| Head Coach: Justin Fuente - 2nd season |
| 2016 Record:10-4 (Belk Bowl Champs) |

VIRGINIA TECH HOKIES



THE FUENTE FILE

| Coaching Exp.: 17t | h season, 2nd at Tech |
|--------------------------|-----------------------|
| Head Coach: 6t | h season, 2nd at Tech |
| Record at Tech: | 17-5 |
| Record at Memphis | : |
| Overall Record: | |
| Hometown: | Tulsa, Oklahoma |
| High School: | Union (1995) |
| College: | Murray State (1999) |
| Playing Exp: | Oklahoma (1995-96) |
| M | urray State (1997-98) |
| Family: | Wife – Jenny |
| Doughtoro - Cooil | ia Carolina Charlotta |

Daughters – Cecilia, Caroline, Charlotte

COACHING HISTORY

| Year | School | Position |
|---------|----------------|-----------------|
| 2016- | Virginia Tech | Head Coach |
| 2012-15 | Memphis | Head Coach |
| 2009-11 | TCU | Co-Offensive |
| | | Coordinator/QBs |
| 2007-08 | TCU | Running Backs |
| 2004-06 | Illinois State | Offensive |
| | | Coordinator/QBs |
| 2001-03 | Illinois State | Quarterbacks |
| | | |

BOWL GAMES/PLAYOFF COACHED (9 GAMES)

| 2016 | Belk | Virginia Tech |
|------|--------------|---------------|
| 2015 | Birmingham* | Memphis |
| 2014 | Miami Beach | Memphis |
| 2011 | Poinsettia | TCU |
| 2010 | Rose | TCU |
| 2009 | Fiesta | TCU |
| 2008 | Poinsettia | TCU |
| 2007 | Texas | TCU |
| 2006 | FCS Playoffs | Illinois St. |
| | | |

*Joined VT prior to bowl game

• Fuente and his entire staff return for their second season at Virginia Tech after a remarkable debut campaign in Blacksburg.

 The consensus 2016 ACC Coach of the Year, Fuente was also named the top first-year FBS head coach in the nation by the Football Writers Assocation of America, sharing that honor with USC's Clay Helton.

• Tech finished the 2016 season ranked No. 16 in both the AP Poll and the Coaches Poll, marking the highest final mark for the Hokies since 2010 (No. 16 AP, No. 15 Coaches).

• Virginia Tech, Penn State, Colorado, West Virginia and Western Michigan all finished in the AP Top 25 after getting zero votes in the AP Preseason Poll.

• Tech's 10 wins were the team's most since 2011 and the most ever by a first-year Virginia Tech head coach, surpassing the previous mark of nine wins by C.P. Miles in 1905.

• Fuente led Tech to its sixth ACC Coastal Division Title and its first since 2010, sending the Hokies to the ACC Championship Game where Tech lost a narrow 42-35 decision to eventual national champion Clemson.

• The Hokies did not lose consecutive games under Fuente in 2016 as the Hokies extended the nation's longest active bowl streak with their 24th straight appearance.

Under Fuente, the Hokies also extending their winning streak against Virginia to 13 straight games.

• Virginia Tech's 35-24 victory over Arkansas in the Belk Bowl marked the largest comeback in school history. The Hokies were down 24-0 at halftime before scoring 35 unanswered points en route to victory, making Fuente the initial coach to guide the Hokies to a bowl victory in his debut season.

• The Hokies broke 10 offensive single-season records in 2016, most notably registering school marks for points (490), total first downs (330), TD passes (31), passing yards (3,660) and yards of total offense (6,223).

• Among ACC squads, only Clemson (26.9) averaged more first downs per game than Virginia Tech (23.6) in 2016.

• The Hokies also returned to their dominant defensive ways in Fuente's debut campaign as Tech ranked second in the nation in third-down defense (27.5%), while ranking fourth among Power Five squads in tackles for loss (113.0) and fifth in opponent completion percentage (50.1).

• Virginia Tech also experienced a special teams' resurgence as the Hokies returned to its Beamer Ball roots, blocking four kicks (three FGs, one punt), while registering TDs on a punt return and a blocked FG return.

PROMINENT QB PUPILS

Paxton Lynch (Memphis): D1-2016 (26th overall), Denver – Completed 555 of 856 (64.8%) of his passes for 6,807 yards with 50 TDs and 13 INTs in 2014-15.

Andy Dalton (TCU): D2-2011 (35th overall), Cincinnati – Two-time Pro Bowler completed 63.8 percent (408 of 639) of his passes for 5,613 yards with 50 TDs and 14 INTs at TCU (2009-10). In 93 career regular season starts, has thrown for 22,214 yards with 142 TDs and 81 INTs, leading the Bengals to five playoff berths.

Casey Pachall (TCU) – Completed 66.5 percent of his throws (228 of 343) with 25 TDs and seven INTs in 2011

TAKING OVER A WINNING PROGRAM

Virginia Tech head coach Justin Fuente became the seventh head coach in FBS history to take over a program that had at least 23 consecutive winning seasons before taking the reins. Below is the complete list and the wins for the new coach in his first season.

| Years | Śchool | Prior Coaches | New Coach | Wins |
|-------|---------------|---|----------------|------|
| 36 | Nebraska | Bob Devaney/Tom Osborne | Frank Solich | 9 |
| 33* | Florida State | Bobby Bowden | Jimbo Fisher | 10 |
| 25 | Alabama | Bear Bryant | Ray Perkins | 8 |
| 23 | Oklahoma | Jim Mackenzie/Chuck Fairbanks/Barry Switzer | Gary Gibbs | 7 |
| 23 | Michigan | Bo Schembechler/Gary Moeller/Lloyd Carr | Rich Rodriguez | 3 |
| 23 | Florida | Six coaches during the span^ | Will Muschamp | 7 |
| 23 | Virginia Tech | Frank Beamer | Justin Fuente | 10 |

^ Galen Hall, Gary Darnell, Steve Spurrier, Ron Zook, Charlie Strong, Urban Meyer

* Due to NCAA sanctions, the 2006 and 2007 seasons resulted in vacated wins, but were winning seasons before the penalties.

MOST TECH COACHING WINS

| OVER TIMOT TWO SEASONS | | | | | | | |
|------------------------|------|----------------|--|--|--|--|--|
| Coach | Wins | Seasons | | | | | |
| 1. Justin Fuente | 17 | 2016- | | | | | |
| 2. B.C. Cubbage | 15 | 1921-22 | | | | | |
| 3. C.P. Miles | 14 | 1905-06 | | | | | |
| 4. Charles Bernier | 13 | 1917-18 | | | | | |
| 5. Jimmy Sharpe | 12 | 1974-75 | | | | | |
| Henry B. Redd | 12 | 1932-33 | | | | | |
| Branch Bocock | 12 | 1909-10 | | | | | |
| 8. A.F. Gustafson | 10 | 1926-27 | | | | | |

17 FOOTBALL GAME NOTES ____

CARFFR/ACTIVE STARTS CHART

| | <u>2017</u> | <u>Streak</u> | Career |
|----------------|-------------|---------------|--------|
| Carroll, C. | 1 | - | 2 |
| Chung, K. | 8 | 8 | 11 |
| Cunningham, C. | 1 | - | 3 |
| Clark, J. | 1 | - | 1 |
| Gallo, E. | 8 | 19 | 33 |
| Jackson, J. | 8 | 8 | 8 |
| Keene, D. | 8 | 8 | 8 |
| Kumah, E. | 4 | 3 | 4 |
| McMillian, T. | 6 | - | 20 |
| Murphy, H. | 2 | - | 2 |
| Nijman, Y. | 8 | 22 | 22 |
| Peoples, S. | 2 | 1 | 8 |
| Pettit, C. | - | - | 3 |
| Pfaff, B. | 8 | 8 | 8 |
| Phillips, C. | 8 | 10 | 40 |
| Savoy, S. | 7 | 7 | 7 |
| Teller, W. | 8 | 20 | 38 |

STARTED EVERY GAME IN 2017

Chung, Gallo, Jackson, Keene, Nijman, Pfaff, Phillips and Teller.

LONGEST ACTIVE STREAKS

- Nijman 22
- Teller 20
- Gallo 19

TOP 20 CONSECUTIVE SCORING TEAMS

 Virginia Tech has scored in 291 straight games dating back to the 1995 season.

 The streak is the sixth-longest streak ever in the history of the NCAA by an FBS school & is now the fourth-longest active streak.

| Rk. | School | Years C | ames |
|-----|------------------|---------|------|
| 1. | Florida | 1988- | 368 |
| 2. | Michigan | 1984-14 | 365 |
| З. | BYU | 1975-03 | 361 |
| 4. | TCU | 1992- | 315 |
| 5. | Air Force | 1992- | 306 |
| 6. | Virginia Tech | 1995- | 291 |
| 7. | Tennessee | 1994-17 | 289 |
| 8. | Ohio State^ | 1993-16 | 283 |
| | Georgia | 1995- | 283 |
| 9. | Texas | 1980-04 | 282 |
| 11. | Washington State | 1984-08 | 280 |
| 12. | Nebraska | 1996- | 279 |
| 13. | Washington | 1981-04 | 271 |
| 14. | Oregon | 1985-07 | 267 |
| 15. | Boise State | 1997- | 259 |
| 16. | Georgia Tech | 1997- | 257 |
| 17. | Texas Tech | 1997- | 254 |
| 18. | Oklahoma | 1998- | 248 |
| 19. | Colorado | 1988-08 | 242 |
| 20. | Kansas State | 1996-15 | 234 |
| | | | |

Bold = active streak ^ = 13 games vacated by NCAA

OFFENSE

JACKSON ALL-TIME AMONG VIRGINIA TECH FRESHMEN QB LEADERS

• QB Josh Jackson became only the fourth freshman to make four or more starts at quarterback for the Hokies since Frank Beamer's first season in 1987, joining Will Furrer, Michael Vick and Tyrod Taylor.

• Taylor started in five games in 2007 but he appeared in 11 of the Hokies 14 games that season. Along with breaking Tech's freshmen QB records in passing yards and passing TDs, Jackson also holds

the freshman mark with seven 200-yard passing games.

| Passing Yards | | | Passing TDs | | | Passer Rating | | |
|-------------------|------|-------|-----------------|------|-----|-------------------|------|--------|
| Player | Year | Yards | Players | Year | TDs | Players | Year | Rating |
| 1. Josh Jackson | 2017 | 2032 | 1. Josh Jackson | 2017 | 17 | 1. Michael Vick | 1999 | 179.2 |
| 2. Michael Vick | 1999 | 1840 | 2. Michael Vick | 1999 | 12 | 2. Josh Jackson | 2017 | 153.9 |
| 3. Will Furrer | 1988 | 1384 | 3. Will Furrer | 1988 | 6 | 3. Tyrod Taylor | 2007 | 119.7 |
| 4. Todd Greenwood | 1982 | 987 | Todd Greenwood | 1982 | 6 | 4. Todd Greenwood | 1982 | 115.3 |
| 5. Tyrod Taylor | 2007 | 927 | 5. Tyrod Taylor | 2007 | 5 | 5. Will Furrer | 1988 | 83.2 |

SAVOY'S SIZZLING START

• Freshman WR Sean Savoy has come in and made an immediate impact in the Virginia Tech receiving corps as he's hauled in 30 passes for 388 yards, good enough for a 12.9 yards per catch average. • He earned ACC Rookie of the Week honors after setting career highs with nine catches and 139 receiving yards at Boston College (10/7), the most for a Virginia Tech true freshman since at least 1987. • His first career multi-touchdown game came vs. Clemson (9/30) when he registered a two-yard TD run, his first career rushing score, and a 30-yard receiving TD.

FRESHMAN WR RECEIVING TD LEADERS - SINCE 1987

| Player | Year | TDs |
|-------------------|------|-----|
| 1. Isaiah Ford | 2014 | 6 |
| 2. Sean Savoy | 2017 | 4 |
| 3. Eddie Royal | 2004 | 3 |
| Cam Phillips | 2014 | 3 |
| 5. Jarrett Boykin | 2008 | 2 |

CAM PHILLIPS: ONE MAN RECORD-BREAKING CREW

• Senior WR Cam Phillips became Virginia Tech's all-time leader in receptions when he caught his 211th career pass vs. North Carolina (10/21), passing Isaiah Ford.

Phillips also holds the school record with 35 consecutive games with a reception.

• His 14 catches at East Carolina (9/16) set a new school record previously held by Donald Snell (vs. Cincinnati, 8/31/85) and Nick Cullen (vs. Southern Miss, 10/27/90) who both registered 13 receptions in a game.

Phillips' three receiving touchdowns set a career high and were the most receiving TDs by a Virginia

Tech player since Bucky Hodges also had three in a triple overtime game vs. Duke (10/24/15).

Phillips finished with 14 receptions for 189 yards and three touchdown catches.

Phillips is currently tied with Antonio Freeman for seventh all-time with five career 100-yard receiving games.

| Career Receiving Yards | | Career Receptions | | Career Receiving TDs | | | | |
|------------------------|---------|-------------------|-------------------|----------------------|------|----------------|---------|------|
| Player | Years | Yards | Players | Years | Rec. | Players | Years | Rec. |
| 1. Isaiah Ford | 2014-16 | 2,967 | 1. Cam Phillips | 2014- | 216 | 4. Andre Davis | 1998-01 | 18 |
| 2. Jarrett Boykin | 2008-11 | 2,884 | 2. Isaiah Ford | 2014-16 | 210 | Ricky Scales | 1972-74 | 18 |
| 3. Cam Phillips | 2014- | 2,755 | 3. Jarrett Boykin | 2008-11 | 184 | Jarrett Boykin | 2008-11 | 18 |
| 4. Danny Coale | 2008-11 | 2,658 | 4. Danny Coale | 2008-11 | 165 | 7. Josh Morgan | 2004-07 | 16 |
| 5. Ricky Scales | 1972-74 | 2,272 | 5. Bucky Hodges | 2014-16 | 133 | Cam Phillips | 2014- | 16 |

Most Receiving Yards - ACC

| Player | Yards |
|-------------------------------------|-------|
| 1. Steve Ishmael, Syracuse | 843 |
| 2. Greg Dortch, Wake Forest | 722 |
| 3. Cam Phillips, Virginia Tech | 692 |
| Most Receiving TDs - ACC Players | TDs |
| 1. Greg Dortch, Wake Forest | 9 |
| 2. Dez Fitzpatrick, Louisville | 7 |
| 3. Cam Phillips, Virginia Tech | 6 |

3. Cam Phillips, Virginia Tech

Most Receiving YPG - ACC

| YPG |
|-------|
| 103.2 |
| 90.3 |
| 86.5 |
| |

Yards Per Catch - ACC (min. 50 receptions)

| Players | YPC |
|--------------------------------|-----|
| 4. Jaylen Samuels, NC State | 7.0 |
| 5. Greg Dortch, Wake Forest | 6.6 |
| 6. Cam Phillips, Virginia Tech | 6.4 |

BREAKING DOWN JOSH JACKSON'S FIRST STARTS

• R-freshman QB Josh Jackson put together some of the best stats for any first-year full-time starting QB and any Tech freshman signal caller.

• With Tech's 38-0 victory vs. Old Dominion (9/23), Jackson became the first Tech QB since Logan Thomas in 2011 to win his first four career starts.

Before throwing his first career pick vs. ODU, Jackson's 99 straight passing attempts without an

interception to start a career was the longest streak since Grant Noel's school record of 108 passes that were thrown in starts between 1999 and 2001.

 Jackson became the first Virginia Tech QB since Grant Noel in 2001 to not throw an interception in his first three career starts after the win over ECU (9/16).

- Jackson's 372 yards in air at ECU were the most ever by a Hokies freshman in a game and the fifth most by any Virginia Tech quarterback since 1987.

TD TRAVON RETURNS VS. UNC

• R-Junior RB Travon McMillian has continued to find pay dirt in the early goings of the season's second half after picking up a receiving TD vs. North Carolina (10/21).

The Woodbridge, Virginia native has logged five total touchdowns – three receiving, two rushing.
McMillian has found the end zone in five of Tech's seven games this season and has scored in eight of the last 11 games dating back to 2016.

He's currently tied for 13th at Virginia Tech since 1987 with 23 total TDs.

COLEMAN IS SLY AS FOX

• Redshirt sophomore RB Coleman Fox has been sneaky good out of the backfield for the Hokies where he's averaging 5.9 yards per carry.

• Fox has led the Hokies in rushing three times this season vs. Old Dominion (9/23), vs. Clemson (9/30) and vs. North Carolina (10/21).

• The Salem, Virginia native caught four passes for 13 yards out of the backfield and posted five carries for 39 yards to lead the Hokies vs. Clemson (9/30).

• Fox's breakout game came vs. Old Dominion (9/23) where he rushed for 66 yards on 11 carries. He recorded his first career TD at East Carolina (9/16) on a five-yard run and set a career high with 20 receiving yards vs. North Carolina (10/21).

JACKSON SHINES IN TECH DEBUT

 Making his collegiate debut in a nationally televised primetime matchup against a ranked opponent in an NFL stadium, redshirt freshman QB Josh Jackson helped Virginia Tech retain the Black Diamond Trophy after accounting for 336 yards of total offense and two total TDs.

• Jackson, who threw for 253 yards and rushed for 101 yards, became the first Hokie QB since Logan Thomas in 2013 to pass for 200+ yards and rush for 100+ yards.

Jackson's rushing total was the most for a Tech QB making his debut since 1987.

• It was the second-most rushing yards for a Hokie QB making his first career start since Al Clark rushed for 119 yards at Rutgers (8/30/97).

| Most Rushing Yards | s in First Career Game - QBs | Most Rushing Yards in First Career Start - QBs | | | |
|--------------------|------------------------------|--|-------------------------|--|--|
| Player Years | | Players | Years | | |
| 1. Josh Jackson | 101 vs. WVU, 9/3/17 | 1. Al Clark | 119 at Rutgers, 8/30/97 | | |
| 2. Michael Vick | 54 vs. JMU, 9/4/99 | 2. Josh Jackson | 101 vs. WVU, 9/3/17 | | |
| 3. Jerod Evans | 46 vs. Liberty, 2016 | 3. Nick Sorensen | 65 vs. UAB, 11/1/97 | | |
| 4. Tyrod Taylor | 44 at LSU, 9/8/07 | 4. Michael Vick | 54 vs. JMU, 9/4/99 | | |
| 5. Bryan Randall | 30 vs. UConn, 9/1/01 | 5. Jerod Evans | 46 vs. Liberty, 9/3/16 | | |
| | | Maurice DeShazo | 46 vs. JMU 9/5/92 | | |

JACKSON JOINS NOTABLE COMPANY OF FRESHMAN QB STARTERS AT TECH

Redshirt freshman QB Josh Jackson took the first offensive snap of the season for the Hokies on Sept.
 3 vs. West Virginia. It was the first snap of his collegiate career.

Jackson was the...

-The first true or redshirt freshman QB to start a game for the Hokies since Tyrod Taylor vs. Ohio (9/15/07).

-The first true or redshirt freshman QB to start a season opener for the Hokies since Michael Vick vs. James Madison (9/4/99).

OFFENSE HAS RECORD THREATENING DAY AT EAST CAROLINA

• The Virginia Tech's offense's 64-point output at East Carolina (9/16) threatened multiple school records.

• 64 points is the Hokies' third-highest point total since 1987 and the most since they scored 66 points vs. Appalachian State (9/3/2011).

• Tech's 41 second-half points vs. ECU tied for the most in program history. The Hokies also scored 41-points in the second half vs. West Virginia (10/12/00).

• Tech's 34 points in the third quarter was one point shy of matching the program record of 35 set in the second quarter at Rutgers (10/9/99) and in the first quarter vs. Arkansas State (8/25/02).

The Hokies' 675 yards of total offense also tied the program single game record set at Pitt (9/11/93).

VIRGINIA TECH HOKIES

TEAM RESULTS FOR QBS SINCE 1987

• Over the past 31 seasons, the Hokies have seen 21 men start a game at quarterback. Below are their results, ranked by wins (min. five starts).

| Name | Years | Record | Pct. |
|--------------------|----------|-----------|------|
| Jackson, Josh | 2017 | 7-1 | .875 |
| Taylor, Tyrod | 2007-10 | 34-8 | .810 |
| Randall, Bryan | 2002-04 | 26-12 | .684 |
| Thomas, Logan | 2011-13 | 26-14 | .650 |
| Vick, Michael | 1999-00 | 21-1 | .955 |
| Druckenmiller, Jim | 1995-96 | 20-4 | .833 |
| DeShazo, Maurice | 1992-94 | 19-14-1 | .586 |
| Glennon, Sean | 2006-08 | 18-8 | .692 |
| Furrer, Will | 1988-91 | 16-18-1 | .486 |
| Clark, Al | 1997-98 | 12-7 | .632 |
| Vick, Marcus | 2005 | 11-2 | .846 |
| Brewer, Michael | 2014-15 | 11-9 | .550 |
| Noel, Grant | 2001-02 | 10-4 | .714 |
| Evans, Jerod | 2016 | 10-4 | .714 |
| Sorensen, Nick | 1997-98 | 3-1 | .750 |
| Motley, Brenden | 2015- | 3-3 | .500 |
| Young, Cam | 1988-89 | 3-3 | .500 |
| Meyer, Dave | 1998-00 | 2-1 | .667 |
| Chapman, Erik | 1987 | 2-9 | .182 |
| Wooten, Rodd | 1989, 91 | 1-2 | .333 |
| Koel, Treg | 1992 | 0-1 | .000 |
| Totals | | 255-125-2 | .667 |

CAREER 100 YARD RECEIVING GAMES

• After registering only two 100-yard receiving games in his three seasons, senior WR Cam Phillips has posted three in five games this season.

| Player | Years | Gms |
|--------------------|---------|-----|
| 1. André Davis | 1998-01 | 10 |
| Jarrett Boykin | 2008-11 | 10 |
| 3. Isaiah Ford | 2014-16 | 8 |
| 4. Danny Coale | 2008-11 | 7 |
| Ricky Scales | 1972-74 | 7 |
| 6. Marcus Davis | 2009-12 | 6 |
| 7. Antonio Freeman | 1991-94 | 5 |
| Cam Phillips | 2014- | 5 |

CAREER 200 YARD PASSING GAMES

• R-Freshman Josh Jackson has already broken the Virginia Tech freshmen record for 200+ yard passing games.

| Years | Gms |
|-----------|---|
| 2016 | 12 |
| 1988-91 | 12 |
| 2007-10 | 11 |
| 5 1990-94 | 10 |
| 2001-04 | 9 |
| 1999-00 | 8 |
| 2004-08 | 8 |
| 2014-15 | 8 |
| 2017- | 7 |
| | 2016 1988-91 2007-10 1990-94 2001-04 1999-00 2004-08 2014-15 |

17 FOOTBALL GAME NOTES .

DEFENSE

#LPD HOLDS ANOTHER FOE TO 10 POINTS OR LESS

• With the Hokies' 24-3 victory over Duke (10/28), Tech improved to 98-1 when holding opponents to 10 points or fewer since Bud Foster took over as full-time defensive coordinator in 1996.

• Duke became the third ACC foe that the Lunch Pail held to 10 points or fewer. Tech has accomplished that feat in back-to-back seasons for the first time since 2009-10.

• The #LPD has held its last three conference opponents to 10 points or less, the longest streak since 2006 when the Hokies did it in four-straight ACC contests.

• The win saw Tech hold an opponent to 10 points or less at Lane Stadium for the fourth time this season, the most since 2007.

| Scoring Defense | | Third-Down Defense | | First Downs Allowed | |
|------------------|------|--------------------|------|---------------------|-----|
| School | PPG | School | Pct. | School | No. |
| 1. Alabama | 9.8 | 1. Michigan | 23.6 | 1. UTSA | 101 |
| 2. Virginia Tech | 11.5 | 2. Syracuse | 23.8 | Mississippi St. | 101 |
| 3. Georgia | 11.9 | 3. Virginia Tech | 24.0 | 3. Georgia | 104 |
| 4. Washington | 12.1 | 4. Washington St. | 24.2 | 4. Michigan | 107 |
| 5. Wisconsin | 12.9 | 5. Alabama | 25.0 | Alabama | 107 |
| | | | | 6. Virginia Tech | 111 |

PRODUCTIVITY IS PRONOUNCED "MOTUAPUAKA"

• R-Senior LB Andrew Motuapuaka, the player that DC Bud Foster says most epitomizes the values of the Lunch Pail Defense, continues to be arguably the most productive player on the Virginia Tech defense.

• His six career fumble recoveries are the most of any Virginia Tech player since at least 1987.

• Motuapuaka is one of only three Hokies since 1987 to register 25+ career tackles for loss, 10+ sacks and 5+ interceptions.

• He's also the only Tech player since 1987 to register five or more forced fumbles and 5+ fumble recoveries in a career.

 Against North Carolina, Motuapuaka led the Hokies with nine tackles to go along with 1.5 TFL, a pass breakup and his fifth career interception.

CAREER 25+ TFL, 10+ SACKS, 5+ INTS - SINCE 1987

| Player (Years) | TFL | Sacks | INTs |
|---------------------------|------|-------|------|
| Andrew Motuapuaka (2014- | 28.0 | 10.5 | 5 |
| Xavier Adibi (2004-07) | 30.0 | 11.0 | 8 |
| Brandon Semones (1993-96) | 25.5 | 13.0 | 5 |

TECH'S 4-8 DEFENSE

• R-Sophomore DT Tim Settle (No. 4) and r-junior DT Ricky Walker (No. 8) are arguably two of the biggest players to wear single digit uniform numbers and are one of the top defensive tackle tandems in the nation.

• Settle, who came to Tech weighing north of 360 pounds but has slimmed down to 335, leads all ACC defensive tackles with 9.5 tackles for loss and ranks seventh among all conference d-linemen in that category.

• Known as the "Bell Cow" of the Lunch Pail Defense, Walker had a breakout game vs. North Carolina (10/21) when he set a career-high with 1.5 sacks and had a 12-yard fumble return TD, the first of his career.

• Walker was awarded Frank Beamer's No. 25 vs. Duke (10/28) and he did not disspoint as he racked up four tackles, 1.0 TFL and a pass breakup.

#LPD ACCEPTS THE CHALLENGE VS. UNC

• The Tech defensive line was challenged by defensive coordinator Bud Foster and defensive line coach Charley Wiles to get to the QB vs. UNC (10/21). They answered in a big way

• Led by defensive tackles Ricky Walker and Tim Settle, the Hokies set season highs with 13.0 tackles for loss and six sacks.

• Walker also had a 12-yard fumble return TD while DE Trevon Hill, who finished with six tackles and a sack, caused a fumble of his own.

• Overall, the Lunch Pail Defense scored two defensive TDs in the same game for the first time since at Boston College (10/18/08), a rare occurrence over the last 10 seasons.

| MULTI-DEFENSIVE | TD GAMES | - SINCE 2000 |
|------------------------|----------|--------------|
| Gamo | Data | TDe |

| Game | Date | IDS |
|----------------------|----------|---|
| vs. North Carolina | 10/21/17 | Ricky Walker 12-yd. FR; Reggie Floyd 69-yd. INT return |
| at Boston College | 10/18/08 | Brett Warren 36-yd. INT return; Victor "Macho" Harris 55-yd. INT return |
| vs. Western Michigan | 9/11/04 | Jason Lallis, 28-yd. fumble return; Brandon Flowers 38-yd. INT return |
| vs. Miami | 11/3/03 | DeAngelo Hall 28-yd. fumble return; Eric Green 51-yd. INT return |
| vs. Arkansas State | 8/25/02 | DeAngelo Hall, 69-yd. PR, 49-yd. INT return; Jason Lallis, 59-yd. FR |
| | | |

THE LUNCH PAIL D

*BUD FOSTER'S DEFENSE BY THE NUMBERS (SINCE 1996)

98-1 when holding foes to 10 points or fewer70 defensive TDs

- •50 different Hokies have scored defensive TDs
- •41 players selected in NFL Draft
- 42 games with three or more INTs33 shutouts

9 players drafted in first or second rounds
3 players earned Super Bowl rings – LB Cornell Brown, S Pierson Prioleau, S Kam Chancellor

•3 Pro Bowlers – S Kam Chancellor, CB Brandon Flowers, CB DeAngelo Hall

CAREER/ACTIVE STARTS CHART

| | 2017 | Streak | Career |
|----------------|------|--------|--------|
| Alexander, A. | 2 | - | 15 |
| Edmunds, Te. | 8 | 12 | 29 |
| Edmunds, Tr. | 8 | 23 | 24 |
| Floyd, R. | 8 | 8 | 8 |
| Hill, T. | 8 | 9 | 10 |
| Huelskamp, S. | - | - | 2 |
| Mihota, V. | 8 | 8 | 22 |
| Motuapuaka, A. | 8 | 31 | 37 |
| Reynolds, M. | 8 | 8 | 23 |
| Settle, T. | 8 | 8 | 8 |
| Shegog, A. | - | - | 7 |
| Stroman, G | 8 | 8 | 24 |
| Walker, R. | 8 | 8 | 12 |

STARTED EVERY GAME IN 2017

 Te. Edmonds, Tr. Edmunds, Floyd, Hill, Mihota, Motuapuaka, Reynolds, Settle, Stroman and Walker.

LONGEST ACTIVE STREAKS

Motuapuaka - 31

Edmunds, Tr. - 23

TECH AMONG FBS LEADERS

• 1996 - PRESENT

| Rank | Category | No. |
|-------|-----------------|-----------|
| 1st | Sacks | 800.0 |
| 1st | Sack Yards | -5,518 |
| 1st | Interceptions | 367 |
| 2nd | INT Pct. | 4.4 |
| 1st | Third-Down Pct. | 31.2 |
| 1st | Completion Pct. | 50.3 |
| 1st | Pass Defense | 188.0 ypg |
| t-1st | INT Return TDs | 45 |
| 2nd | Passer Rating | 106.1 |
| 2nd | Takeaways | 589 |
| 3rd | TD/INT Ratio | 0.78 |
| 2nd | Total Defense | 303.5 ypg |
| 5th | Rush Defense | 116.4 ypg |

• Why 1996? Bud Foster took over full-time duties as defensive coordinator in 1996. Since then, he has developed one of the top defenses in college football.

VIRGINIA TECH HOKIES

#LPD = TDs

• 1987 - PRESENT

92 Total TDs scored by the defense

- 59 pass interceptions last Reggie Floyd (69 yds) vs. North Carolina (10/21/17)
- 31 fumble returns last Ricky Walker (12 yds) vs. North Carolina (10/21/17) 2 fumble recoveries
- last Carl Bradley (in End Zone) at Rutgers (8/30/97)
- 11 total safeties by the defense last vs. East Carolina (9/24/16)

CAREER/ACTIVE STARTS CHART

| | 2017 | Streak | Career |
|-----------------|------|--------|--------|
| Bradburn (P, H) | 8 | 8 | 8 |
| Slye, J. (K) | 8 | 48 | 48 |
| Taylor, C. (LS) | 8 | 24 | 24 |

STARTED EVERY GAME IN 2017

- Bradburn
- Slye
- Taylor

LONGEST ACTIVE STREAKS

Slye: 48

SPECIAL TEAM SCORES

• 1987 - PRESENT

59 Total TDs scored by special teams

- 23 punt returns last Greg Stroman (91 yds) vs. North Carolina (10/21/17) 20 blocked punts
 - last Anthony Shegog (19 yds) at Purdue (9/19/15)
- 9 kickoff returns last Demitri Knowles (93 yds) at North Carolina (10/6/12)
- 5 blocked field goals last Adonis Alexander (75 yds) at Duke (11/5/16)
- 1 fumble recovery last Tee Butler (in End Zone) vs. Svracuse (10/16/99)
- 1 fumble return last Andrew Motuapuaka (on KO) vs. Western Michigan (9/27/14)
- 11 total safeties on special teams last vs. Liberty (9/3/16)

Block party

• Over the past 31 seasons, Tech special teams have blocked 70 punts, 45 field goal attempts and 28 point-after attempts for a total of 143 in 383 games - approx. 1 every 2.68 games.

• Tech has blocked I FGA this year, Tim Settle vs. ECU (9/16/17) on a 48-yard attempt, and 2 punts, Khalil Ladler against BC (10/7/17) and Deon Newsome vs. UNC (10/21/17).

• Tech blocked 3 FGAs in 2016, the most since the team blocked three in 2004.

FACYSON CLOSES IN ON PDs RECORD

R-Senior CB Brandon Facyson has quietly pieced together one of the most productive careers for a DB at Virginia Tech.

- · Facyson looks to register double-digit passes defended for the third-consecutive season and also break Brandon Flowers' record of 42 career PDs since 1987.
- After posting 13 PDs and five interceptions to earn third-team All-ACC honors as a true freshman in 2013, Facyson had five PDs in three games before suffering a season-ending injury.

• He earned a medical redshirt and had 10 pass breakups as a redshirt sophomore in 2015 and 11 in 2016.

• He's the only player on this year's roster that played in 2013 for a Hokies squad that went 8-5 overall and 5-3 in the ACC.

PASSES DEFENDED LEADERS - SINCE 1987

| Player | Years | PDs |
|-----------------------|---------|-----|
| 1. Brandon Flowers | 2004-07 | 42 |
| Antone Exum | 2010-13 | 42 |
| Brandon Facyson | 2013- | 42 |
| 4. Tyronne Drakeford | 1990-93 | 41 |
| 5. William Yarborough | 1992-95 | 40 |



The famed Virginia Tech Lunch Pail has come to symbolize the blue-collar approach of the Hokies' defense under longtime defensive coordinator Bud Foster.

In 1995, Foster served as co-defensive coordinator with Rod Sharpless, whose mother-in-law found the original Lunch Pail in Mercerville, New Jersey. The pail once belonged to a coal miner and after a record-setting defensive season, the Lunch Pail became an iconic part of Hokies' lore.

• The Pail travels wherever the Hokies go and its care is only entrusted to a defensive leader.

- Before the start of every season, a signed mission statement from the defense is placed in The Pail. Then every week, unit goals, team goals and keys to success are placed in The Pail, plus the turf from any road victories.

• Since 2007, The Pail has also contained the names of the 32 fallen Hokies taken in the April 16 tragedy.

 Darryl Tapp is the only player who has ever earned lifetime possession of an incarnation of The Pail from Foster.

FOSTER'S #LPD PITCHES SECOND SHUTOUT OF THE SEASON VS. ODU

- The Lunch Pail Defense is back among the top defenses in the nation and registered their second shutout of the season vs. Old Dominion (9/23).
- Tech's two donuts this season are the most since 2006 when the #LPD shutout four opponents.

• The last time the Hokies registered back-to-back shutouts at home was 2006 vs. Kent State (11/11/06) and vs. Virginia (11/25/06).

• This season marks the 10th multi-shutout campaign in the Bud Foster Era (since 1987).

MULTI-SHUTOUT SEASONS - SINCE 1987

| Season | # of Shutouts | Final Record | | |
|---------|-----------------|----------------------|--|--|
| 1.2006 | 4 | 10-3, 6-2 ACC | | |
| 2001 | 4 | 8-4, 4-3 BIG EAST | | |
| 3. 1998 | 3 | 9-3, 5-2 BIG EAST | | |
| 4. 2017 | 2 | TBD | | |
| 2005 | 2 | 11-2, 7-1 ACC | | |
| *multir | le last two shu | tout season was 2005 | | |

multiple, last two shutout season was 2005

EDMUNDS BROTHERS TURN IN BIG DAY VS. THE BLUE HENS

Junior LB Tremaine Edmunds led the Hokies' Lunch Pail Defense in a 27-0 shutout of Delaware on Saturday with a game-high 14 tackles, 4.0 tackles for loss, 1.5 sacks and a forced fumble.

Edmunds' four tackles behind the line of scrimmage set a new career high and totaled 26 yards for loss.

His 1.5 sacks matched his personal best and 1.5 of his 4.0 TFL came on third down.

Edmunds' second career forced fumble came at 10:18 in the fourth quarter and led to a 24-yard field by Joey Slye that made it 27-0.

After leading the team with four interceptions in 2016, r-junior S Terrell Edmunds notched his first pick of 2017 vs. Delaware (9/9) and returned it 55 yards.

LONGEST TENURED FBS ASSISTANTS ACTIVE and CONTINUOUS

• Entering the 2017 season, only seven assistant coaches in the country have been at their schools since 1996, and Virginia Tech has two of them.

- *Bud Foster (1987), Virginia Tech 1.
- Jerry Brown (1993), Northwestern 2.
- Odell Haggins (1994), Florida State 3 Mo Latimore (1994), Kansas State
- Charley Wiles (1996), Virginia Tech 5. Andy Hill (1996), Missouri Dale Pehrson (1996), Navy

* - Tech's Foster, who became the Hokies' co-defensive coordinator in 1995, is also the nation's longest-tenured DC.

via of CoachingSearch.com's Chris Vannini

Edmunds also posted his first career sack against the Blue Hens.

 It was the longest interception return of his career and it was one of the longest in program history over the last 10 years.

EDMUNDS BROTHERS ANCHOR THE #LPD

• Of all the combinations of brothers that have come through Blacksburg, perhaps no set of brothers have had an impact quite like the Edmunds', Terrell and Tremaine.

• *Terrell* was a consensus Honorable Mention All-ACC pick as a redshirt sophomore after tying for fourth in the conference with four interceptions and finishing with 89 total tackles. He made the move from rover to free safety in the spring.

• *Tremaine* earned multiple accolades this offseason, including Preseason All-ACC and Preseason Second-Team All-America honors by Sports Illustrated, after a breakout 2016 season that saw him finish with 106 tackles, 18.5 TFL and 4.5 sacks.

#LPD GETS THE SHUTOUT VS. DELAWARE

• Four team sacks, 12 TFL and two turnovers helped the Hokies notch the 32nd shutout of the Bud Foster Era vs. Delaware (9/9).

• The Blue Hens made two trips to the red zone and were turned away both times by the Lunch Pail Defense - first trip ended with a missed field goal that clanked off the right upright and an interception from S Terrell Edmunds ended the second threat.

• Foster's defense has registered shutouts in back-to-back seasons for the first time since 2011-12 when the Hokies pitched shutouts at Virginia (38-0, 11/26/11) and vs. Bowling Green (37-0, 9/22/12).

MOTUAPUAKA AND STROMAN ARE IN RARE COMPANY

• LB Andrew Motuapuaka and CB Greg Stroman have each scored three-plus defensive or special teams TDs in their Tech careers.

Below is where they rank since 1987.

- 1. DeAngelo Hall
- 2. Macho Harris Greg Stroman
- 4. Andrew Motuapuaka André Davis
- 7 (5 PR/1 FR/ 1 INT) 5 (4 INT/1 KOR) 5 (1 FR/4 PR) 4 (1 INT/3 FR) 4 (4 PR)

SPECIAL TEAMS

THE HIDDEN SIDE OF BEAMERBALL

The legs of K Joey Slye and P Oscar Bradburn have proved to be critical in Virginia Tech's success this season as they've given their opponents little room to breathe when starting drives offensively.
Only Auburn (49) and Oklahoma (48) have more touchbacks on kickoffs than Virginia Tech (47) as Slye has pinned foes back to their own 25-yard line 88.7 percent of the time.

The Hokies rank fourth among the Power Five with 177 kick return yards allowed and fifth with four opponent punt return yards.

• Overall, the Hokies rank second nationally with 181 total opponent return yards.

 The Hokies are winning the hidden yardage battle when comparing drive start averages; opponents average drive start is 22.9 while the Hokies average drive start is just over the 36-yard line.

BEAMERBALL FBS RANKS

| Touchbacks on | Kickoffs | Total Opp. Return | n Yards | OPPONENT DRIVE START AVG | | E START AVG. |
|------------------|----------|-------------------|---------|--------------------------|-----|--------------|
| School | TBs | School | Pct. | Kick | No. | AVG |
| 1. Auburn | 49 | 1. New Mexico | 80 | Kickoff | 56 | 25.5 |
| 2. Oklahoma | 48 | 2. Virginia Tech | 181 | Punt | 40 | 19.3 |
| 3. Virginia Tech | 47 | 3. Vanderbilt | 198 | Total | 96 | 22.9 |
| 4. Arizona | 44 | 4. San Jose State | 231 | IOLAI | 90 | 22.9 |
| 5. Georgia | 41 | Utah | 231 | | | |

STROMAN CLIMBING CHARTS FOR PUNT RETURNERS

 Senior PR Greg Stroman's 91-yard punt return for a touchdown vs. North Carolina (10/21) helped propel him further up in Virginia Tech's record book for punt returns.

 Stroman now sits behind Eddie Royal for first all-time in punt return yards and moved into a tie for second in punt return TDs with Andre Davis and Frank Loria.

• In Tech's history, only two men have ever returned more than 100 punts, John Ludlow (136, 1979-82) and Eddie Royal (111, 2004-07), while Royal is the only man to go over 900 yards in punt returns - finishing his career with 1,296 punt return yards.

| Career Punt Ret | urns | | Career Punt Return Yards | | | Career Punt Return TDs | | |
|------------------------|---------|------|--------------------------|---------|-------|------------------------|---------|------|
| Player | Years | Ret. | Players | Years | Yds. | Players | Years | TDs. |
| 1. John Ludlow | 1979-82 | 136 | 1. Eddie Royal | 2004-07 | 1,296 | 1. DeAngelo Hall | 2001-03 | 5 |
| 2. Greg Stroman | 2014- | 119 | 2. Greg Stroman | 2014- | 1,057 | 2. Andre Davis | 1998-01 | 4 |
| 3. Eddie Royal | 2004-07 | 111 | 3. Andre Davis | 1998-01 | 872 | Frank Loria | 1965-67 | 4 |
| 4. Billy Meyers | 1984-87 | 90 | 4. DeAngelo Hall | 2001-03 | 839 | Greg Stroman | 2014- | 4 |
| 5. Angelo Harrison | 1995-98 | 73 | 5. John Ludlow | 1979-82 | 837 | 5. Eddie Royal | 2004-07 | 3 |

🗊 @VT_Football 🚺 @HokiesFB 📌 HokieSports 🌠 hokiesports

FOOTBALL HISTORY

| All-Time Tech Record (1892- ; 124 seasons) |
|--|
| Overall |
| Conference |
| In Blacksburg |
| Behind Lane Hall (1892) 1-0-0 |
| Sheib Field (1894-1901)13-1-0 |
| Gibboney Field (1902-08)19-2-0 |
| Miles Field (1909-25)60-3-3 |
| Miles Stadium (1926-64) |
| Lane Stadium (1965-; 53rd season) 219-82-6 |
| |

| On the road |
|--|
| Neutral sites |
| Televised games |
| Overtime games6-6 |
| When ranked 164-56-1 |
| Opponent ranked |
| Both teams ranked 35-27 |
| VT ranked higher 23-11 |
| Opponent ranked higher 12-16 |
| * - includes forfeit by Temple during 1986 |
| season |
| |

| | <u>Tech</u> | <u>Opp.</u> |
|------------------------------|---------------|--------------|
| Total points scored (Ave.) . | . 25,697 (21) | .17,836 (14) |
| Most Points Scored | . 99 (1919) | 77 (1973) |
| Shutouts By (last) | . 249 (2017). | 144 (1995) |
| Largest Margin of Victory | . 99 (1919) | 71 (1973) |
| Smallest Margin of Victory. | . 1 (2014) | 1 (2004) |

TECH IN OVERTIME (6-6)

| Date | Opp. | <u>Tech</u> | Орр | Resul | <u>t In</u> |
|----------|--------------|-------------|-----|-------|-------------|
| 9/19/98 | at Miami | 27 | 20 | W | OT |
| 11/9/02 | at Syracuse | 42 | 50 | L | ЗОT |
| 11/15/03 | at Temple | 24 | 23 | W | OT |
| 1/3/12 | vs. Michigan | 20 | 23 | L | OT |
| 9/3/12 | Ga. Tech | 20 | 17 | W | OT |
| 11/17/12 | at BC | 30 | 23 | W | OT |
| 12/28/12 | vs. Rutgers | 13 | 10 | W | OT |
| 9/21/13 | Marshall | 29 | 21 | W | ЗОT |
| 11/16/13 | Maryland | 24 | 27 | L | OT |
| 11/22/14 | at WF | 3 | 6 | L | 2OT |
| 10/24/15 | Duke | 43 | 45 | L | 4OT |
| 11/21/15 | UNC | 27 | 30 | L | OT |

POWER 5 LEADERS Most wins

1996-Present

| 1. Ohio State 226 |
|----------------------|
| 2. Florida State 210 |
| 3. Oklahoma 209 |
| 4. Alabama 204 |
| Virginia Tech 204 |
| MOST 10-WIN SEASONS |
| 1999-Present |
| 1. Oklahoma 14 |
| 2. Virginia Tech 12 |
| 3. Ohio State 12 |
| 4. TCU 11 |
| Alabama 11 |

SLYE BECOMES TECH'S ALL-TIME LEADING SCORER

• Senior K Joey Slye surpassed K Shayne Graham once again as his 11-point performance at Boston College (10/7) made him Virginia Tech's career leader in points.

• His third field goal of the day at East Carolina gave him 69 for his career, breaking Virginia Tech's all-time mark of 68 that had been held by Shayne Graham since 1999.

 Slye has also scored in 40 consecutive games dating back to Nov. 1 of his freshman season, breaking Shayne Graham's record of 37 straight games set between 12/31/96 vs. Nebraska and 1/4/00 vs. Florida State.

| Tech Career FG Leaders | | Tech Career Scoring Leaders | | | |
|------------------------|---------|-----------------------------|---------------------|---------|-----|
| Name | Years | FGs | Name, pos. | Years | Pts |
| 1. Joey Slye | 2014- | 76 | 1. Joey Slye, K | 2014- | 395 |
| 2. Shayne Graham | 1996-99 | 68 | 2. Shayne Graham, K | 1996-99 | 371 |
| 3. Brandon Pace | 2003-06 | 58 | 3. Lee Suggs, RB | 1999-02 | 336 |

OSCAR BRADBURN: THE PUNTER FROM DOWN UNDER

• Freshman P Oscar Bradburn placed three punts inside the 20, had two punts of 50+ yards and drew three fair catches playing in his first American rules football game vs. West Virginia (9/3).

• A native of Sydney, Bradburn played Australian Rules Football for Sydney Swans Academy and trained at ProKick

Australia, a facility in Melbourne that produced two of the three finalists for the 2016 Ray Guy Award.

• Tech's special teams and tight ends coach James Shibest, Bradburn's primary recruiter, is no stranger to working with Australian punters. While serving as special teams coach under Justin Fuente at Memphis, Shibest coached 2013 Ray Guy Award winner and Geelong, Australia native Tom Hornsey.

BEAMER'S RETIRED NO. 25 MAKES A RETURN TO THE FIELD

R-Junior Ricky Walker wore the No. 25 last week in the win vs. Duke (10/28).

• Head coach Justin Fuente and the Hokies paid homage to Frank Beamer and Virginia Tech's legacy of excellence on special teams last season by selecting a special teams player of the week who will wear No. 25.

• With Coach Beamer's blessing, his retired No. 25 was worn by a player who exemplified the role special teams played during Virginia Tech's rise to national prominence.

TURNOVER SUMMARY

| Date Opponent | Takeaways | Points Off | Giveaways | Points Off | TO Margin | Points Off Margin |
|---------------------|-----------|---------------|----------------|---------------|--------------|----------------------|
| 9/3 West Virginia | | 0 | 0 | 0 | + 1 | 0 |
| 9/9Delaware | | 3 | 1 | 0 | +1 (+2) | +3 (+3) |
| 9/16East Carolina | | | 0 | 0 | +3 (+5) | +17 (+20) |
| 9/23Old Dominion . | | 7 | 1 | 0 | 0 (+5) | +7 (+27) |
| 9/30Clemson | 0 | 0 | 3 | 14 | 3 (+2) | 14 (+13) |
| | e | | | | | |
| 0/21North Carolina. | | | 0 | 0 | +3 (+4) | +21 (+34) |
| 0/28Duke | | | | | · · · | · · · |
| 1/4Miami | | | | | , , | • • |
| 1/11Georgia Tech . | | | | | | |
| 1/18Pitt | | | | | | |
| 12/3Virginia | | | | | | |
| Totals | 12 | 51 | 6 | 14 | +6 | +37 |
| | | T | ΕΛΜ ΝΠΤ | ES | | |

7 VIRGINIA TECH SENIORS EARN DEGREES IN SPRING 2017

Seven Hokies have already earned their undergraduate degrees:

| No. | Player, Pos. | Major |
|-----|---------------------|--|
| 61 | Kyle Chung, OL | Sociology |
| 89 | James Clark, WR | Finance (Ohio State) - Currently enrolled in Education, Curriculum and Instruction Master's program. |
| 31 | Brandon Facyson, CB | Biology and Sociology |
| 56 | Sean Huelskamp, LB | Finance |
| 67 | Parker Osterloh, T | Environmental Sciences - Currently enrolled in Natural Resources Master's program. |
| 24 | Anthony Shegog, LB | Sociology |
| 87 | Colton Taylor, LS | Human Development |
| | | |

HOKIES = RATINGS

• Virginia Tech's games vs. West Virginia (9/3) and Clemson (9/30) ranked in the top five of the most watched games during the respective weeks, according to SportsMediaWatch.com.

• ESPN's College Gameday that was staged on Saturday morning in Blacksburg prior to Tech vs. Clemson drew 1.5 million viewers, the 13th most watched college football program during week five.

| Top 5 W | eek 1 CFB (| Games | | Top 5 W | eek 5 CFB (| Games | |
|---------|-------------|---------------------------------|---------|---------|-------------|-------------------------------|---------|
| Rating | Date | Game | Network | Rating | Date | Game | Network |
| 1.6.9 | 9/2/17 | Alabama vs. Florida State | ABC | 1.2.7 | 9/30/17 | Virginia Tech vs. Clemson | ABC |
| 2.4.9 | 9/2/17 | Michigan vs. Florida | ABC | 2.2.4 | 9/30/17 | Georgia vs. Tennessee | CBS |
| 3.3.0 | 8/31/17 | Ohio State vs. Indiana | ESPN | 3.1.8 | 9/30/17 | Mississippi vs. Alabama | ESPN |
| 4.2.9 | 9/4/17 | Tennessee vs. Georgia Tech | ESPN | 4.1.9 | 9/30/17 | Florida State vs. Wake Forest | ABC |
| 5.2.7 | 9/3/17 | Virginia Tech vs. West Virginia | ABC | 5.1.9 | 9/30/17 | Northwestern vs. Wisconsin | ABC |

| 2017 "25" | Game By Game |
|---------------|-------------------|
| Opponent | Honoree |
| West Virginia | LB Anthony Shegog |
| Delaware | LS Colton Taylor |
| ECU | PR Greg Stroman |
| ODU | DB Deon Newsome |
| Clemson | S Terrell Edmunds |
| B. College | CB Greg Stroman |
| UNC | P Oscar Bradburn |
| Duke | DT Ricky Walker |
| Miami | |
| Ga. Tech | |
| Pitt | |
| Virginia | |

VIRGINIA TECH HOKIES

THE DRIVE FOR **25**

• On Dec. 12, 2016, the Virginia Tech Athletics Department announced the launching of a campaign entitled "Drive for 25," with the department seeking to increase membership in the Virginia Tech Athletic Fund (aka the "Hokie Club") to 25,000 members. That would make the Hokie Club the largest athletics fundraising group in the ACC.

• The impetus behind the Drive for 25 is to raise the financial resources needed to provide Virginia Tech student-athletes with the opportunities to continue their success in the classroom, in competition and in the community.

• The Hokie Club's primary role in providing opportunities for student-athletes comes through the raising of money for scholarships, but tuition, fees and cost of attendance increases continue to climb. The department projects the scholarship bill for 2016-17 to be around \$14.4 million, and the Hokie Club raised \$11.5 million for scholarships last year.

• Legendary head football coach Frank Beamer, who retired at the conclusion of the 2016 season, will be the spokesperson for the campaign. Beamer is a longtime member of the Hokie Club and has contributed extensively to both athletics and academics at the university over three decades.

1892 1892 FOOTBALL

VIRGINIA TECH CELEBRATES **125** YEARS OF FOOTBALL

• The 2017 football season will mark the 125th year of Virginia Tech Football, with the first game being played on October 21, 1892.

• The Hokies' 59-7 victory over North Carolina (10/21) served as a fitting birthday present on the 125th anniversary of the first Virginia Tech football game.

• Virginia Tech has produced new in-game features showcasing fans and former student-athletes' favorite games and memories. Virginia Tech will also be recognizing a group of former student-athletes at each home game.

FOOTBALL IS FAMILY AT VIRGINIA TECH

• The Virginia Tech football program prides itself on the family atmosphere it instills. That atmosphere hasn't gone unnoticed as many sets of sons and brothers of former Hokies have followed in the footsteps of their fathers and older brothers and decided to play in Blacksburg. Since 1987, Tech has seen 25 sets of brothers (27 total) and seven fathers and their sons compete for the Hokies.

| FATHER | SON |
|----------------------------------|----------------|
| Eugene Chung (lettered 1988-91) | RT Kyle Chung |
| Myron Newsome (lettered 1995-96) | |
| Cam Young (lettered 1988-89) | LB Trent Young |
| Rich Fox (lettered 1986-89) | |


BROTHERS

The Edmunds': Trey (lettered 2013-15), S Terrell Edmunds, LB Tremaine Edmunds The Kish's: OL Kevin Kish, OL Connor Kish The Grimmlan Quell's Central Defense Certy Crimm (lettered 2006, 00), LB Cheel Grimm (lettered 200

The Grimm's: Quality Control, Defense Cody Grimm (lettered 2006-09), LB Chad Grimm (lettered 2006)

25 STRAIGHT!: HOKIES EXTEND NATION'S LONGEST ACTIVE BOWL STREAK

With its win over UNC, Virginia Tech extended college football's longest active streak of bowl berths to 25. Georgia is the next-closest team with 21 straight.
Tech's 25-year bowl streak is now tied with Alabama (1959-83) for the third-longest in college football history.



ALL-TIME LONGEST BOWL STREAKS

| | School | Seasons | Started | Ended |
|----|--------------------------------|---------|---------------------|------------------|
| 1. | Nebraska | 35 | 1969 | 2003 |
| 2. | Michigan | 33 | 1975 | 2007 |
| 3. | Alabama | 25 | 1959 | 1983 |
| | | | | |
| | Virginia Tech | n 25 | 1993 | present |
| 5. | Virginia Tech Florida State | 25 24 | 1993 1982 | present 2005* |
| | - | | | - |

HOKIES ARE STREAK STOPPERS

Significant Winning Streaks Stopped By Tech

| Streak | School | Tech win | When |
|----------------------------|--------------------|----------|----------------|
| 39 regular win streak | #2 Miami | 31-7 | Nov. 1, 2003 |
| 29 home non-con win streak | #19 Texas A&M | 13-3 | Sept. 21, 2002 |
| 25 regular win streak | #8 Ohio State | 35-21 | Sept. 6, 2014 |
| 9 unbeaten streak | #9 Texas | 28-10 | Dec. 31, 1995 |
| 9 home win streak | #17 North Carolina | 34-3 | Oct. 8, 2016 |



LAST MEETING

MIAMI16VIRGINIA TECH37

LANE STADIUM = BLACKSBURG, VA. = OCTOBER 20, 2016 = ATTENDANCE: 63,507

BLACKSBURG, VA. – Paced by quarterback Jerod Evans' 259 yards passing, Travon McMillian's 131 yards rushing and a defense that recorded a season-high eight sacks, Virginia Tech rolled to a 37-16 victory over Miami in an ACC game played Thursday night at Lane Stadium.

Joey Slye added three field goals for the Hokies, who moved to 5-2 overall, 3-1 in the ACC. Tech snapped a two-game losing streak to Miami, which fell to 4-3 overall, 1-3 in league action.

Despite playing without starting defensive linemen Ken Ekanem and Nigel Williams, the Hokies' defense played one of its most productive games of the season, holding Miami to 42 yards rushing in addition to getting the eight sacks. Miami quarterback Brad Kaaya threw for 323 yards, but was sacked the eight times.

"I've played this team three times, and you know what kind of team they are," said defensive tackle Woody Baron, who led the way with 2.5 sacks and 4.5 tackles for a loss. "They're just like us. They're fundamentally driven, and they always have great athletes at all 11 positions at any time of the game. So we tried to take it upon ourselves and our execution versus them. Getting pressure on them was really a benefit, and we just tried to keep it going the whole game."

The Hokies led 16-9 at halftime thanks to three field goals from Slye and a touchdown pass from Evans to Bucky Hodges. Tech then broke things open with two touchdowns in the third quarter, scoring on a 12-yard pass from Evans to Hodges and a 13-yard touchdown strike from running back Sam Rogers to fullback Steven Peoples. The latter score gave the Hokies a 30-16 lead with 4:01 left in the third quarter.

McMillian rushed a season-high 18 times and finished with the second-most rushing yards in his career. The game marked his second 100-yard performance of the season (Tennessee) and was the biggest chunk of an evening in which Tech rushed for a season-high 251 yards.

Evans, who sealed the game with a 34-yard, fourth-quarter touchdown run, completed 21 of 33, with two touchdowns and no interceptions, and he also rushed for 98 yards. The Hokies finished with 523 yards of offense.

SCORING

| VIRGINIA TECH | 3 | 6 | 7 | 0 | - | 16 |
|---------------|---|----|----|---|---|----|
| DUKE | 3 | 13 | 14 | 7 | - | 37 |

VT (10:45 - 1st) - Joey Slye 47 yd Field Goal

UM (01:42 - 1st) - Michael Badgley 29 yd Field Goal

VT (08:35 - 2nd) - Joey Slye 27 yd Field Goal

VT (05:51 - 2nd) - Bucky Hodges 7 yd Pass From Jerod Evans (Joey Slye Kick) VT (01:28 - 2nd) - Joey Slye 38 yd Field Goal

UM (00:19 - 2nd) - Braxton Berrios 25 yd Pass From Brad Kaaya (Michael Badgley Kick Failed)

VT (10:01 - 3rd) - Bucky Hodges 12 yd Pass From Jerod Evans (Joey Slye Kick)

UM (07:57 - 3rd) - Christopher Herndon 35 yd Pass From Brad Kaaya (Michael Badgley Kick)

VT (04:01 - 3rd) - Steven Peoples 13 vd Pass From Sam Rogers (Joey Slye Kick)

VT (02:45 - 3rd) - Jerod Evans 34 yd Rush (Joey Slye Kick)

| TEAM STATS | UM | VT |
|-------------------|---------|---------|
| First downs | 15 | 28 |
| Rushing yds. | 29-42 | 44-251 |
| Passing yds. | 323 | 272 |
| Return yds. | | |
| Passes | 23-38-1 | 22-34-0 |
| Punts-avg. | 8-42.1 | 5-47.6 |
| Fumbles-lost | 1-0 | 0-0 |
| Penalties-yds. | 6-62 | 2-25 |
| Time of poss. | 29:28 | 30:32 |

VIRGINIA TECH HOKIES

| | | | • |
|---|-------------|-------|---------------|
| Teams Under Fuente Home | <u>2017</u> | Tech | <u>Career</u> |
| Home | 4-1 | 9-2 | 24-12 |
| Road | 2-0 | 6-1 | 16-14 |
| Neutral | 1-0 | . 1-2 | |
| Grass | | | |
| Artificial Turf. | | | |
| | | | |
| Won Coin Toss | 5-0 | | 20-15 |
| Lost Coin Toss | 2-1 | 9-2 | 23-13 |
| Fuente Teams' Record When | | | |
| Leading after the 1st quarter | 6-0 | 12-1 | 28-10 |
| Trailing after the 1st quarter | 1-1 | 3-4 | 12-17 |
| Tied after the 1st quarter | 0-0 | 2-0 | 3-1 |
| Leading at halftime | 7-0 | 15-0 | 35-4 |
| | | | |
| Trailing at halftime | | | |
| Tied at halftime | | | |
| Leading after 3rd quarter | 7-0 | 15-0 | 39-2 |
| Trailing after 3rd quarter | 0-1 | 2-5 | 3-24 |
| Tied after 3rd quarter | 0-0 | 0-0 | 1-2 |
| Leading with less than 2:00 to play | 7-0 | 17-0 | 40-2 |
| Trailing with less than 2:00 to play. | 0_1 | 0-5 | 1_25 |
| Tied with less than 2:00 to play | | | |
| | 0-0 | | |
| Scores first | | | |
| Opponent scores first | | | |
| Scores 20+ points | 6-0 | 16-3 | 40-14 |
| Opponent scores 20+ points | 2-1 | 6-5 | 14-26 |
| Holds opponent to 20 points or less | | | |
| Game is decided by 3 points or less | | | |
| Game is decided by 3 points of less Game is decided by 10 points or less | s0-0 | 1 0 | 7 10 |
| | 58.1-0 | | |
| Fuente Teams' Record When | | | |
| Less than 150 yards rushing | 2-1 | 2-3 | 7-21 |
| 150+ yards rushing | 5-0 | 15-2 | 36-8 |
| 200+ yards passing | 7-1 | 15-5 | 32-15 |
| 300+ yards passing | 3-0 | 4-2 | 15-7 |
| 300+ yards total offense | 7-1 | 16-5 | 41-18 |
| 400+ yards total offense | 4-0 | 10_0 | 20-7 |
| | 4-0 | | |
| 500+ yards total offense | | | 16-1 |
| 70+ total plays | 6-1 | 13-5 | 29-17 |
| 80+ total plays | 3-0 | 6-1 | 17-5 |
| Fuente Teams' Record When | | | |
| Allowing less than 150 yards rushing | g5-1 | 12-1 | 33-13 |
| 150+ yards rushing | 2-0 | 4-4 | 9-15 |
| 200+ yards passing | 2-0 | 6-2 | 15-19 |
| 300+ yards passing | | | |
| 300+ yards total offense | 2-1 | 7-5 | 20-25 |
| 400+ yards total offense | 1_0 | | 10-13 |
| | 1-0 | | |
| 500+ yards total offense | | | 0-0 |
| 70+ total plays | 1-0 | 4-3 | 16-19 |
| 80+ total plays | 1-0 | 2-1 | 10-6 |
| Fuente Teams' Record When | | | |
| Committing fewer turnovers | 5-0 | 12-0 | 27-7 |
| Committing more turnovers | 1-1 | 2-5 | 6-18 |
| Turnovers are the same | | | |
| Having fewer penalty yards | | | |
| | | | |
| Having more penalty yards | | | |
| Penalty yards are even | | | |
| Leading time of possession | | | |
| Trailing time of possession | | | 14-18 |
| Fuente Teams' High & Low Wate | er Marks . | | |
| Largest halftime lead | 35 | | 56 |
| Largest halftime deficit | 14 | 24 | 28 |
| Highest number of plays | | | 97 |
| Lowest number of plays | | | |
| | | | |
| Opponent highest number of plays. | | | |
| Opponent lowest number of plays . | 50 | | 50 |
| Warmest Game Temperature | 85° | 85° | 94° |
| Coldest Game Temperature | 58° | 37° | 37° |
| Fuente Teams' For | | | |
| Day Games | | | 23-13 |
| Night Games (5 p.m. kickoff or later) | | | |
| | | | |
| Games with temperature 49 or belo | | | |
| Games with temperatures in 50s | | | |
| Games with temperatures in 60s | | | |
| Games with temperatures in 70s | | | |
| Games with temperatures in 80s | | | |
| Games with temperatures in 90s | 0-0 | 0-0 | 1-3 |
| | | | |

17 FOOTBALL GAME NOTES

2017 HONDRS

LB Tremaine Edmunds Butkus Award Semifinalist

Bednarik Award Watch List

 Nagurski Trophy Watch List All-ACC Preseason Football Team

Piesman Trophy Watch List

S Terrell Edmunds

DT Tim Settle

DT Ricky Walker

DB Mook Reynolds

DB Reggie Floyd

Wuerffel Trophy Nominee

Groza Award Watch List

CB Greg Stroman

OL Wyatt Teller

All-State Good Works Team

 Jim Thorpe Award Watch List Hornung Award Watch List

ACC Specialist of the Week (10/23)

Midseason All-ACC Team, ESPN.com

Athlon Sports Preseason All-America 2nd Team

K Joey Slye

 Lott Impact Trophy Quarterfinalist Midseason All-ACC Team, ESPN.com

Athlon Sports Preseason All-America 3rd Team

ACC Defensive Back of the Week (10/30)

 ACC Defensive Lineman of the Week (10/23) Pro Football Focus ACC Team of the Week, DL (10/10)

ACC Co-Defensive Back of the Week (10/23)

Bednarik Award Midseason Watch List

Midseason All-ACC Team, ESPN.com

Sports Illustrated Preseason Second Team All-American

Pro Football Focus ACC Team of the Week, DL (10/10)

Pro Football Focus ACC Team of the Week, DB (10/10)

HC Justin Fuente

Bobby Dodd Trophy Midseason Watch List

DC Bud Foster

Athlon Sports Defensive Coordinator of the Week (10/23)

QB Josh Jackson

- Manning Award Watch List
- Pro Football Focus National Team of the Week, QB (9/19)
- ACC Rookie of the Week (9/18) Athlon Sports Offensive Freshman of the Week (9/17)
- ACC Rookie of the Week (9/5)
- CBS Sports Freshman of the Week (9/5)

WR Cam Phillips

- Midseason All-ACC Team, ESPN.com
- HERO Sports CFB HERO of the Week (9/22)
- Pro Football Focus National Team of the Week, WR (9/19)
- ACC Receiver of the Week (9/18)
- ACC Receiver of the Week (9/5)
- Biletnikoff Award Watch List
- All-ACC Preseason Football Team

TE Dalton Keene

Pro Football Focus ACC Team of the Week, TE (10/10)

<u>OL Eric Gallo</u> • Pro Football Focus ACC Team of the Week, C (10/10)

OL Braxton Pfaff

Pro Football Focus ACC Team of the Week, OG (10/10)

WR Sean Savoy

- Orange Bowl-FWAA Courage Award (10/25)
- Pro Football Focus ACC Team of the Week, WR (10/10)
- ACC Rookie of the Week (10/9)

RB Travon McMillian

Pro Football Focus ACC Team of the Week, RB (10/10)

LB Andrew Motuapuaka

Charlotte Touchdown Club Defender of the Nation Award Nominee ACC Linebacker of the Week (9/5)

Virginia Tech

- Athlon Sports Team of the Week (9/5)
- Joe Moore Award Midseason Honor Roll Offensive Line

HOKIES ON CURRENT NFL ROSTERS - 15

| Т | Duane Brown | Houston |
|----|---------------------|-------------|
| S | Kam Chancellor | Seattle |
| S | Chuck Clark | Baltimore |
| RB | Trey Edmunds | New Orleans |
| QB | Jerod Evans (PS) | Green Bay |
| WR | Isaiah Ford (IR) | Miami |
| WR | Corey Fuller (IR) | New Orleans |
| CB | Kyle Fuller | Chicago |
| CB | Kendall Fuller | Washington |
| S | DeAngelo Hall (PUP) | Washington |
| ΤE | Bucky Hodges (PS) | Carolina |
| LB | Dadi Nicolas (PUP) | Kansas City |
| FB | Sam Rogers (PS) | LA Rams |
| QB | Tyrod Taylor | Buffalo |
| ΤE | Logan Thomas | Buffalo |
| | | |

*As of Sept. 5 2017 IR - Injured Reserve PS - Practice Squad

12

PUP - Reserve/Physically unable to perform DNR - Did Not Report

BRUCE ARIANS : TWO-TIME NFL COACH OF THE YEAR

All-ACC Preseason Football Team

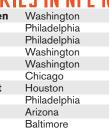
Bruce Arians took a long and winding path before finally becoming an NFL head coach. This former Tech quarterback has a penchant for getting the best out of passers at the pro level with his notable pupils including Super Bowl champions Peyton Manning and Ben Roethlisberger, as well as the likes of Carson Palmer and Andrew Luck.

Quarterback – Virginia Tech (1972-74) Head Coach - Arizona Cardinals (2013-present)

- AP NFL Coach of the Year Indianapolis (2012)
- AP NFL Coach of the Year Arizona (2014)

UTHER HUKIES IN NFL RULES Malcolm Blacken

Eugene Chung Keith Gray Torrian Gray Chad Grimm Jeff King Anthony Midget Chris Peduzzi Nick Rapone **Johnny Shelton Nick Sorensen**



Seattle

Director of Player Development Assistant O-Line/Tight Ends/Run Game Assistant Strength & Conditioning Defensive Backs **Outside Linebackers** Pro Scout Assistant Secondary Head Athletic Trainer **Defensive Backs** Team Chaplain Secondary



VIRGINIA TECH HOKIES

LANE STADIUM A TRUE HOMEFIELD ADVANTAGE



NO. 1

Best Homefield Advantage in College Football (Rivals.com)

Lane Stadium doesn't blow people away by the brute strength of a massive stadium, but with knowledgeable fans that always reach a frenzied pitch at the right time, the Hokies make the most of their numbers.

Every good stadium has at least one end designed for deafening noise levels, and the enclosed South End Zone at Lane Stadium fits the bill perfectly. Holding more than 11,000 screaming Virginia Tech fans, the section amplifies noise and renders audibles useless. That's not to mention the isolation factor. With the nearest major airport nearly 45 minutes away, opponents' fans are never out in force at Lane Stadium.

NO. 2 Best College Football Town in America (USA Today Survey)

NO. 2 Scariest Venue for Opposing Teams (ESPN the Magazine)

The two loudest places I've ever seen a game are Lane Stadium and the Orange Bowl, but the Hokies' home crowd is a lot more consistent. The whole place rocks when they crank up "Enter Sandman." I remember watching a decent BC team go there on a Thursday night and completely melt down.

NO. 2

Best Entrances in College Footbal (Sports Illustrated)

This entrance is one of the purest slices of Americana you will ever experience.

NO. 6

College Football Stadium & Tailgate Fans Should Visit Before They Die (Bleacher Report)

NO. 7

Loudest College Football Stadium (Bleacher Report)

LANE STADIUM

FAST FACTS

| Capacity | 65,632 |
|-----------------------------------|---------------|
| Seasons | 3rd in 2017 |
| Inaugural Season | |
| Construction Began | . April 1964 |
| New Press Box/West Side Complete | d 2006 |
| South End Zone Expansion Complete | |
| Longest Tech Win Streak | |
| (9/4/99 - | 10/13/01) |
| Elevation Above Sea Level | 2,057 feet |

LANE STADIUM - HOME OF THE HOKIES

Rising high into the mountainous sky of the New River Valley, Virginia Tech's Lane Stadium enters its 53rd year of football competition in 2017. The Tech football team has enjoyed over two decades of success, going to 24 straight bowl games and winning 10 or more games eight straight seasons from 2004-11. A big part of that success is the home-field advantage the Hokies enjoy at Lane Stadium/Worsham Field.

Sitting at roughly 2,057 feet above sea level, the stadium is the secondhighest among all FBS schools in the eastern United States, trailing only Appalachian State (3,300). Completed in 1965, Lane Stadium/Worsham Field has gone through numerous changes, renovations and additions. But through it all, it has always been regarded as one of the finest places to watch – and toughest places for opponents to play – a college football game.

THE HOKIE STONE

Before each home football game, Virginia Tech football players and coaching staff enter Lane Stadium through a tunnel. On the stadium-side entrance to Worsham Field, they pass beneath a Hokie Stone, which they touch for good luck and is flanked by these words: "For those who have passed. For those to come ... Reach for Excellence.

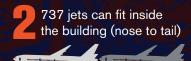
ENTER SANDMAN

The history behind Virginia Tech's use of Metallica's "Enter Sandman" started during the 2000 season. That summer, Tech added a new scoreboard to Lane Stadium and the athletics marketing team decided to use the song for an entrance video. The group considered "Welcome to the Jungle" by Guns N' Roses and "Sirius" by the Alan Parsons Project before settling on "Enter Sandman." As the song played on one chilly evening prior to team's entrance, members of the Marching Virginians began to jump up and down in rhythm in an effort to stay warm. The Lane Stadium crowd followed suit and the jumping hasn't stopped since.

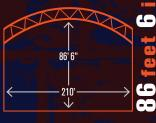
MILESTONE GAMES

| | DATE | OPPONENT | RESULT |
|---------------------------|----------|----------------|------------|
| Inaugural Game & Win | 10/2/65 | William & Mary | W 9-7 |
| First Televised Game | 10/29/66 | Florida State | W 23-21 |
| First Night Game | 11/25/82 | Virginia | W 21-14 |
| First Win Under Beamer | 10/3/87 | Navy | W 31-11 |
| First ESPN Game | 11/24/90 | Virginia | W 38-13 |
| Worsham Field Dedicated | 9/5/92 | James Madison | W 49-10 |
| First BIG EAST Game | 9/26/92 | West Virginia | L 16-7 |
| First BIG EAST Win | 10/16/93 | Temple | W 55-7 |
| 100th Win | 9/22/94 | West Virginia | W 34-6 |
| First Thursday Night Game | 9/22/94 | West Virginia | W 34-6 |
| Program's 1,000th Game | 9/4/99 | James Madison | W 47-0 |
| First College Gameday | | | |
| Appearance | 10/16/99 | Syracuse | W 62-0 |
| First ACC Game & Win | 9/18/04 | Duke | W 41-17 |
| 200th Win | 10/13/12 | Duke | W 41-20 |
| Beamer's Final Home Win | 10/9/15 | N.C. State | W 28-13 |
| Beamer's Final Home Game | 11/21/15 | North Carolina | L 30-27 OT |
| 300th Game | 11/20/16 | Miami | W, 37-16 |
| First Win Under Fuente | 9/3/17 | Liberty | W, 36-13 |





Over 86 feet from the field to the bottom of the truss — a must for the kicking game!



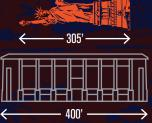




.213 Square feet of Hokie Stone on the facade


Tons of specially engineered steel were utilized

The Statue of Liberty could easily fit inside the facility











Square feet of precast concrete panels with the majority of weighing over

0

Π



Porticoes feature the same values as the eight pylons of Virginia Tech's War Memorial: Brotherhood, Honor, Leadership, Sacrifice, Service, Loyalty, Duty and Ut Prosim

_____*17 Football game notes* _____ 2017 Virginia Tech Football Rosters

| | | 200 | | | | | | | | | |
|----------|--------------------------------|----------|----------|--------------------------------|--------|----------|-----------------|------------|----------------|-------------------------------|---|
| <u>#</u> | | POS | # | NAME | | POS | | WT | <u>YR</u> | HOMETOWN | HS/LAST SCHOOL |
| 2 | Hendon Hooker | QB DB | 36 | Adonis Alexander | 2 - | CB | 6' 3" 5' 10" | 197 | Jr. ⊑∽ | Charlotte, N.C. | Independence |
| 2 | Tyree Rodgers | CB | 23 | Rayshard Ashby | - | LB OL | 6'3" | 227 300 | Fr. | Chesterfield, Va. | L.C. Bird High School |
| 3 4 | Greg Stroman Tim Settle | DT | 63 | Daniel Bailey | | DE | 6'2" | 240 | r-So. r-Fr. | Abingdon, Va. Suwanee, Ga. | Abingdon Collins Hill |
| 5 | Cam Phillips | WR | 40 42 | Emmanuel Belmar Cole Blaker | 0 | TE | 6'2" 6'3" | 240 | r-rr. Fr. | Narrows, Va. | |
| | | QB | 42 91 | | _ | P | 6'1" | 202 | Fr. | ' | Narrows |
| 5 6 | Ryan Willis AJ Bush | QB | 53 | Oscar Bradburn | - | Г OL | 6'2" | 202 | Fr. | Sydney, Australia | Sydney Secondary College Bullis School |
| 6 | | DB | 53 43 | Aiden Brown | - | DL | | | | Silver Spring, Md. | |
| 7 | Mook Reynolds | DB | | Xavier Burke | - | | 6'3" c'4" | 282 | r-So. | Lawrenceville, Va. | Brunswick |
| | Devon Hunter Phil Patterson | | 6 | AJ Bush | - | QB OL | 6' 4" 6' 2" | 225 314 | r-Jr. r-Fr. | Atlanta, Ga. | Norcross/Iowa Western CC |
| 8 | | WR DT | 52 | Austin Cannon C.J. Carroll | - | | | | | Mechanicsville, Va. | |
| 8 | Ricky Walker | | 86 | | 1 | WR | 5'8" c'0" | 173 | r-Jr. | Olney, Md. | Our Lady of Good Counsel |
| 9 | Drake Deluliis | TE | 65 | Matt Christ | - | OL | 6'3" | 273 | r-So. | Sterling, Va. | Dominion Dente Vision |
| 9 | Khalil Ladler | DB | 61 | Kyle Chung | - | OL | 6'3" | 302 | Sr. | Ponte Vedra Beach, Fla. | |
| 11 | Jack Click | | 89 | James Clark | - | WR | 5'10' | 185 | r-Sr. | New Smyrna Beach, Fla. | |
| 11 | Houshun Gaines | DE | 11 | Jack Click | - | QB | 6'3" | 215 | r-So. | Glen Allen, Va. | Deep Run/Fork Union |
| 12 | Henri Murphy | WR | 87 | Tre Coghill III | - | WR | 5'11" | 161 | Fr. | Fredericksburg, Va. | - |
| 13 | Caleb Farley | WR | 85 | Chris Cunningham | 1 | TE | 6'2" | 241 | r-So. | Jacksonville, Fla. | Atlantic Coast |
| 13 | Jalen Holston | RB | 39 | Sean Daniel | - | WR | 5'9" | 180 | r-So. | Chesapeake, Va. | Oscar Smith |
| 15 | Sean Savoy | WR | 17 | Divine Deablo | 1 | DB | 6'3" | 210 | So. | Winston-Salem, N.C. | |
| 16 | Coleman Fox | RB | 35 | Zion Debose | - | DE | 6'1" | 244 | Fr. | Salisbury, N.C. | North Rowan |
| 17 | Divine Deablo | DB | 9 | Drake Deluliis | - | TE | 6'5" | 235 | Fr. | Charlotte, N.C. | Providence |
| 17 | Josh Jackson | QB | 81 | Samuel Denmark | - | WR | 6' 0" | 187 | r-Fr. | Huger, S.C. | Hanahan |
| 18 | Raymon Minor | DE | 60 | Silas Dzansi | - | OL | 6' 5" | 305 | Fr. | Woodbridge, Va. | C.D. Hylton |
| 18 | Chase Mummau | QB | 22 | Terrell Edmunds | 2 | S | 6' 2" | 220 | r-Jr. | Danville, Va. | Dan River |
| 19 | Hezekiah Grimsley | | 49 | Tremaine Edmunds | 2 | LB | 6' 5" | 250 | Jr. | Danville, Va. | Dan River |
| 20 | Deon Newsome | S | 31 | Brandon Facyson | 3 | CB | 6' 2" | 197 | Sr. | Newnan, Ga. | Northgate |
| 21 | Reggie Floyd | S | 13 | Caleb Farley | - | WR | 6' 2" | 192 | Fr. | Hickory, N.C. | Maiden |
| 22 | Terrell Edmunds | S | 21 | Reggie Floyd | 1 | S | 6' 0" | 218 | So. | Manassas, Va. | Stonewall Jackson |
| 23 | Rayshard Ashby | LB | 16 | Coleman Fox | - | RB | 5'11" | 200 | r-So. | Salem, Va. | Salem |
| 24 | Anthony Shegog | LB | 47 | Darius Fullwood | - | DT | 6' 3" | 282 | r-So. | College Park, Md. | Our Lady of Good Counsel |
| 26 | Jovonn Quillen | DB | 11 | Houshun Gaines | 1 | DE | 6' 3" | 245 | r-So. | Rocky Mount, N.C. | |
| 27 | Justin Hairston | WR | 64 | Eric Gallo | 3 | С | 6' 2" | 300 | Sr. | Richboro, Pa. | Council Rock South |
| 27 | Shawn Payne | CB | 45 | TyJuan Garbutt | - | DE | 6' 1" | 221 | Fr. | Fredericksburg, Va. | Riverbend |
| 28 | Bryce Watts | DB | 59 | J'Bril Glaze | - | DL | 6' 1" | 270 | Fr. | Tampa, Fla. | Jefferson |
| 29 | Dalton Keene | TE | 41 | Jaylen Griffin | - | LB | 6' 1" | 238 | Fr. | Rome, Ga. | Rome |
| 29 | Ishmiel Seisay | DB | 48 | Daniel Griffith | - | LB | 6' 0" | 230 | r-Fr. | Suffolk, Va. | Nansemond-Suffolk Academy |
| 30 | Jordan Jefferson | WR | 19 | Hezekiah Grimsley | - | WR | 6' 0" | 172 | Fr. | Williamsburg, Va. | Lafayette |
| 31 | Brandon Facyson | CB | 27 | Justin Hairston | - | WR | 6' 0" | 176 | Fr. | Manassas, Va. | Osbourn Park |
| 32 | Steven Peoples | RB | 90 | Casey Harman | - | ΤE | 6' 3" | 242 | r-So. | Swords Creek, Va. | Honaker |
| 33 | Deshawn McCleas | seRB | 89 | Damon Hazelton | - | WR | 6' 2" | 215 | r-Fr. | Baltimore, Md. | Ball State |
| 34 | Travon McMillian | RB | 55 | Jarrod Hewitt | - | DT | 6' 1" | 285 | r-Fr. | Venice, Fla. | Venice |
| 35 | Zion Debose | DE | 94 | Trevon Hill | 1 | DE | 6' 3" | 245 | r-So. | Virginia Beach, Va. | Salem |
| 36 | Adonis Alexander | СВ | 13 | Jalen Holston | - | RB | 5'11" | 219 | Fr. | Stockbridge, Ga. | Stockbridge |
| 37 | Devante Smith | DB | 2 | Hendon Hooker | - | QB | 6' 4" | 216 | Fr. | Greensboro, N.C. | Dudley |
| 38 | Rico Kearney | LB | 76 | Jarrett Hopple | - | OL | 6'7" | 305 | r-Fr. | Suffolk, Va. | Nansemond River |
| 39 | Sean Daniel | WR | 75 | Zachariah Hoyt | - | OL | 6' 4" | 298 | r-Fr. | Salem, Va. | Salem |
| 39 | Tyrone Thornton | DB | 56 | Sean Huelskamp | 3 | LB | 6'1" | 225 | r-Sr. | Centreville, Va. | Chantilly |
| 40 | Emmanuel Belmar | DE | 7 | Devon Hunter | - | DB | 6' 0" | 216 | Fr. | Chesapeake, Va. | Indian River |
| 40 | Trey Skeens | RB | 17 | Josh Jackson | - | QB | 6'1" | 215 | r-Fr. | Ann Arbor, Mich. | Saline |
| 41 | Jaylen Griffin | LB | 71 | T.J. Jackson | - | T | 6'6" | 320 | r-Fr. | Cumberland, Va. | Cumberland County |
| 41 | John Jennings | DB | 30 | Jordan Jefferson | - | WR | 5'8" | 180 | r-Fr. | Goochland, Va. | Goochland |
| 42 | Cole Blaker | TE | 41 | John Jennings | - | DB | 5'11" | 172 | Jr. | Clifton, Va. | Centreville |
| 43 | Xavier Burke | DL | 93 | Brian Johnson | - | K | 6'1" | 180 | r-Fr. | Washington, D.C. | Gonzaga |
| 44 | Dylan Rivers | LB | 38 | Rico Kearney | - | LB | 6'0" | 230 | Fr. | Jacksonville, Fla. | Mandarin |
| 44 | Terius Wheatley | RB | 50 | Patrick Kearns | _ | OL | 6'5" | 290 | r-Fr. | Adairsville, Ga. | Darlington School |
| 45 | TyJuan Garbutt | DE | 29 | Dalton Keene | _ | TE | 6'4" | 240 | Fr. | Littleton, Colo. | Chatfield |
| 46 | Joey Slye | K | 68 | Connor Kish | _ | OL | 6' 2" | 295 | r-So. | Oceanside, Calif. | El Camino |
| 40 | Darius Fullwood | DT | 70 | Kevin Kish | _ | OL | 6'2" | 295 | r-So. | Oceanside, Calif. | El Camino |
| 47 | Daniel Griffith | LB | 70 61 | Joe Koshuta | _ | DL | 6'1" | 292 253 | r-So. r-So. | Vienna, Va. | Madison |
| | | | | | | | | | | ' | |
| 49 | Tremaine Edmunds | | 83 | Eric Kumah Khalil Ladlar | 1 | WR | 6'2" 5'11" | 220 | So. | Woodbridge, Va. | Forest Park |
| 50 | Patrick Kearns | OL | 9 | Khalil Ladler | - | DB | 5'11" | 180 | r-Fr. | Stone Mountain, Ga. | IMG Academy |
| 52 | Austin Cannon | OL | 33 | | - | RB | 5'9" c'0" | 190 | r-So. | Chesapeake, Va. | Oscar Smith |
| 53 | Aiden Brown | OL | 34 | Travon McMillian | 2 | RB | 6'0" | 210 | r-Jr. | Woodbridge, Va. | C.D. Hylton |
| 53 | Trent Young | LB | 99 | Vinny Mihota | 2 | DE | 6'5" | 270 | r-Jr. | Fredericksburg, Va. | |
| 54 | Andrew Motuapuak | a LB | 18 | Raymon Minor | - | DE | 6' 2" | 245 | r-Jr. | Ashland, Va. | Benedictine |
| | | | | | | | | | | | |

VIRGINIA TECH HOKIES.

| E 4 | Lecitus Smith | TE | # | NAME | VL | POS | шт | wт | YR | HOMETOWN | HS/LAST SCHOOL |
|------------|-------------------|----|----|-------------------|----|-----|--------|-----|-------|---------------------|---------------------------|
| 54 55 | Jarrod Hewitt | DT | 77 | Demetri Moore | - | OL | 6' 6" | 302 | r-Jr. | Fairborn, Ohio | Huffman |
| 56 | Sean Huelskamp | LB | 54 | Andrew Motuapuaka | | LB | 6' 0" | 236 | r-Sr. | Virginia Beach, Va. | Salem |
| 57 | Wyatt Teller | G | 18 | Chase Mummau | - | QB | 6' 2" | 192 | rFr. | Mechanicsville, Va. | Lee-Davis |
| 58 | Nathan Proctor | DE | 12 | Henri Murphy | - | WR | 5'10" | 190 | Jr. | Pine Bluff, Ark. | Dollarway/East Central CC |
| 58 | Zack Treser | LB | 20 | Deon Newsome | 2 | S | 5'11" | 200 | r-Sr. | Hampton, Va. | Hampton |
| 59 | J'Bril Glaze | DL | 69 | Yosuah Nijman | 2 | Ť | 6' 7" | 320 | Jr. | Maplewood, N.J. | Columbia/Fork Union |
| 60 | Silas Dzansi | OL | 67 | Parker Osterloh | 2 | Ť | 6' 8" | 325 | r-Sr. | Williamsburg, Va. | Warhill |
| 61 | Kyle Chung | OL | 8 | Phil Patterson | - | WR | 6' 2" | 193 | r-Fr. | Virginia Beach, Va. | Bayside |
| 61 | Joe Koshuta | DL | 27 | Shawn Payne | - | CB | 6'3" | 189 | r-Jr. | Chesterfield, Va. | L.C. Bird |
| 62 | D'Andre Plantin | OL | 32 | Steven Peoples | 2 | RB | 5'9" | 220 | Jr. | Galax, Va. | Galax |
| 63 | Daniel Bailey | OL | 80 | Colt Pettit | 1 | TE | 6' 3" | 265 | r-So. | Deshler, Ohio | Patrick Henry |
| 64 | Eric Gallo | C | 74 | Braxton Pfaff | 1 | ÖL | 6' 5" | 308 | r-Jr. | Lynchburg, Va. | Liberty Christian Academy |
| 65 | Matt Christ | OL | 5 | Cam Phillips | 3 | WR | 6' 0" | 202 | Sr. | Laurel, Md. | DeMatha |
| 67 | Parker Osterloh | T | 88 | Kalil Pimpleton | - | WR | 5' 8" | 170 | Fr. | Muskegon, Mich. | Muskegon |
| 68 | Connor Kish | OL | 62 | D'Andre Plantin | - | OL | 6' 5" | 301 | r-So. | Norcross, Ga. | Norcross |
| 69 | Yosuah Nijman | T | 98 | Robert Porcher IV | - | DE | 6' 1" | 262 | Fr. | Orlando, Fla. | Dr. Phillips |
| 70 | Kevin Kish | OL | 58 | Nathan Proctor | - | DE | 6' 2" | 224 | Fr. | Indian Head, Md. | Lackey |
| 71 | T.J. Jackson | Т | 26 | Jovonn Quillen | 1 | DB | 6' 0" | 187 | So. | Hampton, Va. | Hampton |
| 74 | Braxton Pfaff | OL | 97 | Austin Reeves | - | LS | 6' 0" | 207 | Fr. | Huntersville, N.C. | Davidson Day School |
| 75 | Zachariah Hoyt | OL | 6 | Mook Reynolds | 2 | DB | 6' 0" | 191 | Jr. | Greensboro, N.C. | Northern Guilford |
| 76 | Jarrett Hopple | OL | 44 | Dylan Rivers | - | LB | 6' 1" | 233 | Fr. | Sherando, Va. | Sherando |
| 77 | Demetri Moore | OL | 2 | Tyree Rodgers | - | DB | 6' 1" | 185 | r-Fr. | Camden, N.J. | Camden Catholic |
| 79 | Tyrell Smith | OL | 15 | Sean Savoy | - | WR | 5' 9" | 188 | Fr. | Washington, D.C. | Woodrow Wilson |
| 80 | Colt Pettit | TE | 29 | Ishmiel Seisay | - | DB | 5' 9" | 195 | r-So. | Springfield, Va. | St. Stephen's & St. Agnes |
| 81 | Samuel Denmark | WR | 4 | Tim Settle | 1 | DT | 6' 3" | 335 | r-So. | Manassas, Va. | Stonewall Jackson |
| 83 | Eric Kumah | WR | 24 | Anthony Shegog | 3 | LB | 6' 2" | 230 | r-Sr. | Stafford, Va. | North Stafford |
| 85 | Chris Cunningham | TE | 40 | Trey Skeens | - | RB | 5'11" | 215 | r-So. | Wytheville, Va. | George Wythe |
| 86 | C.J. Carroll | WR | 46 | Joey Slye | 3 | K | 5'11" | 213 | Sr. | Stafford, Va. | North Stafford |
| 87 | Tre Coghill III | WR | 37 | Devante Smith | - | DB | 6' 1" | 202 | Fr. | Manassas, Va. | Stonewall Jackson |
| 87 | Colton Taylor | LS | 54 | Lecitus Smith | - | ΤE | 6' 3" | 276 | Fr. | Fitzgerald, Ga. | Fitzgerald |
| 88 | Kalil Pimpleton | WR | 79 | Tyrell Smith | 1 | OL | 6' 3" | 301 | r-So. | N. Brunswick, N.J. | Don Bosco Prep/Cushing |
| 89 | James Clark | WR | 92 | Jordan Stout | - | Р | 6' 2" | 182 | Fr. | Honaker, Va. | Honaker |
| 89 | Damon Hazelton | WR | 3 | Greg Stroman | 3 | CB | 6' 0" | 181 | Sr. | Bristow, Va. | Stonewall Jackson |
| 90 | Casey Harman | TE | 87 | Colton Taylor | 1 | LS | 6' 1" | 223 | r-Sr. | Salem, Va. | Salem |
| 91 | Oscar Bradburn | Р | 96 | Jimmie Taylor | - | DT | 6' 2" | 256 | r-Fr. | Jacksonville, N.C. | Southwest-Onslow |
| 92 | Jordan Stout | Р | 57 | Wyatt Teller | 3 | G | 6' 5" | 315 | r-Sr. | Bealeton, Va. | Liberty |
| 93 | Brian Johnson | K | 39 | Tyrone Thornton | - | DB | 5'9" | 197 | r-So. | Boston, Mass. | Newton South |
| 94 | Trevon Hill | DE | 58 | Zack Treser | - | LB | 6' 5" | 222 | r-So. | Blacksburg, Va. | Blacksburg |
| 96 | Jimmie Taylor | DT | 8 | Ricky Walker | 2 | DT | 6' 2" | 300 | r-Jr. | Hampton, Va. | Bethel |
| 97 | Austin Reeves | LS | 28 | Bryce Watts | - | DB | 6'0" | 167 | Fr. | Toms River, N.J. | Toms River North |
| 98 | Robert Porcher IV | DE | 44 | Terius Wheatley | - | RB | 6' 0" | 192 | Fr. | Ann Arbor, Mich. | Pioneer |
| 99 | Vinny Mihota | DE | 5 | Ryan Willis | - | QB | 6'4" | 220 | Jr. | Overland Park, Kan. | Bishop Miege/Kansas |
| | | | 53 | Trent Young | 1 | LB | 5' 10" | 215 | r-Jr. | Richmond, Va. | Douglas Freeman |

COACHING STAFF

SIDELINE

| Justin Fuente Head Coach | n |
|--|---|
| Bud Foster Assoc. Head Coach/Defensive Coordinator/Linebackers | 3 |
| Galen Scott Assistant Head Coach/Safeties | 3 |
| Vance Vice Offensive Line | 9 |
| James ShibestSpecial Teams Coordinator/Tight Ends | 3 |
| Holmon Wiggins Wide Receivers | 3 |
| Charley Wiles Defensive Line |) |

PRESS BOX

| Zohn Burden Running Backs |
|---|
| Brad Cornelsen Offensive Coordinator/Quarterbacks |
| Brian Mitchell Cornerbacks |

PRONUNCIATION GUIDE

| ZOHN Burden (Coach) ZONN |
|--|
| Matt CHRIST CRIST |
| Brad CORNELSEN (Coach)CORNELL-son |
| ZION DEBOSE ZEYE-in de-BOHZ |
| Drake DEIULIIS DUEL-ee-is (like Julius) |
| Silas DZANSI JAN-zee |
| Terrell Edmunds tuh-RELL |
| Brandon FACYSON .FAY-sin (rhymes with Jason) |
| HOUSHUN Gaines HOW-shun |
| J'BRIL Glazejuh-BRILL |
| HEZEKIAH Grimsley hez-eh-KEYE-uh |
| JARROD HewittJared |
| Sean HUELSKAMP HULES-camp |
| DEVON HunterDEVIN |
| Joe KOSHUTA |
| Eric KUMAH COO-muh |
| KHALIL Ladler |
| Travon McMILLIANmick-MILL-en |

| Vinny MIHOTA muh-HOE-ta |
|--|
| RAYMON Minor RAY-mahn |
| Andrew MOTUAPUAKA .mo-TOO-uh-poo-WAH-kuh |
| Chase MUMMAU MOO-ma |
| YOSUAH NIJMANYOSH-u-ah NYJ-man |
| Parker OSTERLOH OH-ster-low |
| Colt PETTIT PET-it |
| Braxton PFAFFFAFF |
| KALIL Pimpletonkuh-LEEL |
| JOVONN Quillenjoe-VAHN |
| Sean SAVOY suh-VOY |
| Ish SEISAYSEE-say |
| Anthony SHEGOG shih-GOG |
| James SHIBEST (Coach)SHE-best |
| LECITUS Smithluh-SEE-tis |
| Zach TRESERTRESS-er |
| TERIUS WheatleyTARE-ee-is |
| |

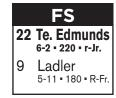
Unofficial Depth Chart (as of 10/30/17)

RCB

31 Facyson 6-2 • 197 • r-Sr.

36 Alexander

6-3 • 197 • Jr.



WHIP

6-0 • 191 • Jr.

20 Newsome

RDE

6-3 • 245 • r-So

6-2 • 240 • r-Fr.

6

94 Hill

40 Belmar

Reynolds

5-11 • 200 • r-Sr.

ROVER 21 Floyd 6-0 • 218 • So. 7 Hunter

6-0 • 216 • Fr.

LOLB

49 Tr. Edmunds

24 Shegog

6-5 • 250 • Jr.

6-2 • 230 • r-Sr.

99 Mihota

11 Gaines

LDE

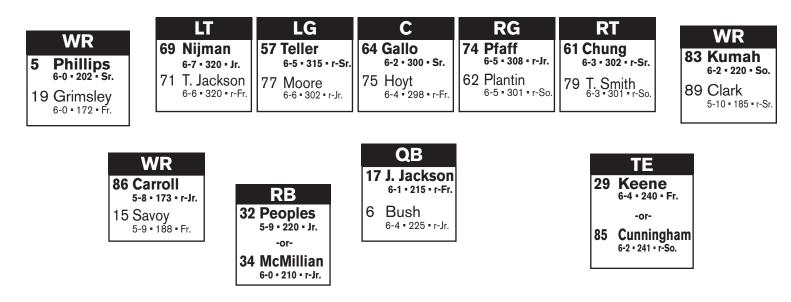
6-5 • 270 • r-Jr.

6-3 • 245 • r-So.

DEFENSE



OFFENSE



MLB

54 Motuapuaka

56 Huelskamp

NT

Settle

96 Taylor

6-3 • 335 • r-So.

6-2' 256 r-Fr.

4

6-0 • 233 • r-Sr.

6-1 225 r-Sr.

8

DT

55 Hewitt

Walker

6-2 • 300 • r-Jr.

6-1 • 285 • r-Fr.

SPECIALISTS

| | Κ | Ρ | KR | PR | KO | н | PS | KS |
|---|------------------------------|---|-----------------------------------|----|----|---|--------------------------------|--------------------------------|
| 4 | 5-11 • 213 • Sr. | | 34 McMillian 6-0 • 210 • r-Jr. | | | | 87 Taylor 6-1 • 223 • r-Sr. | 87 Taylor 6-1 • 223 • r-Sr. |
| 9 | 3 Johnson 6-1 • 180 • So. | | | | | | | 96 Reeves 6-0 • 207 • Fr. |

17 FOOTBALL GAME NOTES .

VIRGINIA TECH STRATEGIC COMMUNICATIONS

| Monday | Tuesday | Wednesday | Thursday | Saturday | Sunday |
|---|--|--|---|--|-----------------|
| Media Interviews 12 P.M. Cassell Media Center • Head Coach Justin Fuente | Media Interviews 1 P.M. Cassell Media Center | ACC Teleconference 11:50 A.M. • Coach Fuente | No availability Friday No availability | <i>Virginia Tech at Miami</i> • Postgame: Fuente, Foster, select players | No availability |

• **MONDAY** - **MEDIA LUNCHEON:** Mondays, media members are invited to Cassell Coliseum to take part in a press conference with Coach Justin Fuente in the Cassell Media Center. A light lunch is served at 11:30 a.m. with interviews beginning at 12 p.m., with Coach Fuente starting at the podium. Coach Fuente will not be available pre-practice on Tuesday.

The press conference will be streamed and archived on the Virginia Tech Athletics Facebook page, Facebook.com/HokieSports. Highlights from the availability will be available on HokieSports.com.

Media may ONLY park in the softball/track lot without a visitor's pass. Tickets will be the responsibility of the offender.

• **TUESDAY** - **MEDIA INTERVIEWS**: Tuesdays, selected individuals will be available pre-practice. These interviews will take place in the Cassell Media Center at approximately 1 p.m.

The press conference will be streamed and archived on Periscope via the Virginia Tech football Twitter account, @VT_Football. Highlights from the availability will be available on HokieSports.com. Media may ONLY park in the softball/track lot without a visitor's pass. Tickets will be the responsibility

• WEDNESDAY - ACC TELECONFERENCE: The ACC football coaches will be featured on a weekly teleconference, beginning Wednesday, Aug. 30 and continuing each Wednesday until Nov. 15. The final teleconference will be on Tuesday, Nov. 21, due to the Thanksgiving holiday. Each coach will be available

for 10 minutes, with Coach Justin Fuente scheduled to start at 11:50 a.m.

Members of the media can secure the number by contacting the ACC office at (336) 851-6062.

• ACC VIDEO CLIP SERVICE: ACC Advanced Media will utilize the ACC Video Clip Service (AVCS) to provide football highlights and press conference excerpts to broadcast media across the conference footprint. This service will provide video content to media outlets in a more timely fashion, in an easy to access and download format, at no cost. To register for the AVCS contact Scott McBurney, Assistant Commissioner/ACC Advanced Media, at smcburney@theacc.org or call 336.369.4646.

• WWW.HOKIESPORTS.COM: The official web site of Virginia Tech athletics is home to all the football knowledge you need. Schedules, results, rosters, bios, stats, general releases and game notes can be found here and are always up to date. The Gameday section (only available for home games) has live stats, radio and television coverage information and other pertinent information.

• HOKIESPORTS.COM/MEDIA: This media-only, password-protected web site is designed to make the media's job easier. Here you will find high-resolution, color head shots of every Tech football player and coach available to download, along with logos and other information.

• HOKIESPORTS.COM/MEDIA/CREDENTIALS: Tech's online site to request single-game press box or photo credentials. No email requests please!

• WWW.THEACC.COM: Updated standings, results, schedules, stats and notes are on the site each week during the season.

• WWW.COLLEGEPRESSBOX.COM: collegepressbox.com is the official media web site for ACC football. Access and download weekly game notes, quotes, stats, media guides and more for the conference and each of its 12 member schools. Login information will be distributed to accredited media or you can apply for a password by sending an e-mail to password@collegepressbox.com.

JUST VIRGINIA TECH, PLEASE

• While the full name of the school is Virginia Polytechnic Institute and State University, the school is commonly referred to as "Virginia Tech."

• Founded in 1872, as Virginia Agricultural and Mechanical College, the university changed its named to Virginia Polytechnic Institute in 1896.

• Fans of the athletic department, as well as media covering the Hokies, shortened the name to VPI, but it eventually became Virginia Tech.

• The "State University" was added in 1970 to bring the official title to what it is today.

Those covering Hokie athletics are asked to refer to the university as simply "Virginia Tech."
Virginia Tech University, VPI and SU, VPI&SU, VT or VA Tech are not recognized names and should not be used.

WHO TO CONTACT

STRATEGIC COMMUNICATIONS OFFICE

21 Beamer Way Room 460, Jamerson Athletic Center Blacksburg, Va. 24061 Office: (540) 231-6726 • Fax: (540) 231-6984

Virginia Tech Football Contacts

Requests for Coaches, Players Associate AD, Strategic Communications Pete Moris 540.231.9965 | morisvt@vt.edu

Requests for Credentials Associate Dir., Strategic Communications Peter Long 540.231.3387 |lpeter@vt.edu

Requests for Photographs Director, Photography and Design Dave Knachel 540.231.1838 | dknachel@vt.edu

Requests for Virginia Tech Radio Assistant Director of Broadcast Services Andrew Allegretta 540.961.7604 ext. 5 | andrew.allegretta@img.com

WHAT IS A HOKIE?

• That's the most frequently asked question regarding Virginia Tech athletics. The answer leads back to 1896 when Virginia Agricultural and Mechanical College changed its name to Virginia Polytechnic Institute.

• With the change came the necessity for writing a new cheer and a contest for such a purpose was held by the student body. Senior O.M. Stull won first prize for his "Old Hokie" yell which still is used today.

• Later, when asked if "Hokie" had any special meaning, Stull explained the words he used had no hidden or symbolic meaning, but had been thought up in an effort to get attention.

 Hokie soon became a nickname for all Tech teams and for those people loyal to Tech athletics.

Following is the "Old Hokie" yell in its original form:

Hoki, Hoki, Hoki Hy! Tech! Tech! V.P.I.! Sola-Rex Sola-Rah Polytech-Vir-gin-i-a!! Rae, Ri, V.P.I.

18

of the offender

POSITION NOTES OUARTERBACKS

#17 JOSH JACKSON

<u>QB</u> | 6-1 | 215 | R-Fr. | Ann Arbor, Mich. | Saline •Leads all Power Five freshmen QBs with 1,832 passing yards and 17 TD passes. Ranks second with a 153.9 passer rating.

•Virginia Tech's all-time leader among freshman QBs in TD passes (17), passing yards (2,032) and 200+ yard passing games (7).

•Had a 26-yard TD pass and a six-yard TD run vs. Duke (10/28), his sixth-career multi-TD game.

•Tallied three touchdown passes, his fourth multi-TD pass game, vs. North Carolina (10/21).

•Threw for 322 yards on 22 of 33 passing with a 53-yard TD pass at Boston College (10/7).

Has registered seven 200+ yard passing games and two 300+ yard games.

•Started his career with six consecutive 200+ yard passing games

•Completed 29 of 44 passes for 251 yards, his fifth 200+ yard passing performance in as many games, vs. Clemson (9/30).

•Threw for 298 yards on 20 of 30 passing with three TD passes and 29 yards rushing vs. Old Dominion (9/23). •Threw 99 consecutive passes without an interception to start his career, the longest since Grant Noel's 108 straight pass attempts in starts between 1999-01.

•Completed 24 of 31 passes for 372 yards and threw for five TDs at East Carolina (9/16).

•His five TD passes at ECU tied Bryan Randall (vs. Syracuse, 11/9/02) and Jerod Evans (vs. Boston College, 9/17/16) for the most in a single game in program history.

His 372 yards in the air were the most by a Tech freshman signal caller and the fifth most for any Tech QB since 1987.

•Threw for 222 yards on 16 of 28 passing with two TD passes vs. Delaware (9/9).

•First Tech QB to win first four career starts since Logan Thomas (2011).

•ACC Freshman of the Week (9/18).

•ACC Freshman of the Week (9/5).

•CBS Sports Freshman of the Week (9/5). •Finished with 235 passing yards and 101 rushing yards with two total TDs vs. West Virginia (9/3).

•First QB to throw for 200+ yards and rush for

100+ yards in a game since Logan Thomas vs. Duke (10/26/13).

•Rushing total vs. WVU was the most for a Tech QB in their first game since 1987 and the most in their first career start since 1997 (Al Clark vs. Rutgers, 119). •Spent the 2016 season redshirting.

•The first true or redshirt freshman QB to start a game for the Hokies since Tyrod Taylor vs. Ohio (9/15/07). •The first true or redshirt freshman QB to start a season opener for the Hokies since Michael Vick vs. James Madison on 9/4/99.

•Older brother, Jeremy, played WR at Michigan. •Son of longtime college coach Fred Jackson, whose career included a stint at Michigan (1992-2014).

PASSING STATS

| YEAR | GP/GS | EFFIC. | CMP | ATT | PCT. | YDS | TD | LNG | INT | |
|------|-------|--------|-----|-----|------|------|----|-----|-----|--|
| 2017 | 8/8 | 153.89 | 149 | 239 | 62.3 | 2032 | 17 | 70 | 4 | |
| | | | | | | | | | | |

RUSHING STATS

| YEAR | ATT | YDS | YPC | LNG | TD |
|------|-----|-----|-----|-----|----|
| 2017 | 67 | 193 | 2.9 | 46 | 2 |

CAREER HIGHS

| Completions | 29 vs. Clemson, 9/30/17 | | | | | |
|---|-------------------------------|--|--|--|--|--|
| Attempts | 44 vs. Clemson, 9/30/17 | | | | | |
| Passing TDs | 5 at East Carolina, 9/16/17 | | | | | |
| Passing Yards | 372 at East Carolina, 9/16/17 | | | | | |
| Rushing Attempts | 14 at Boston College, 10/7/17 | | | | | |
| Rushing Yards | 101 vs. West Virginia, 9/3/17 | | | | | |
| Rushing TDs 1, 2x; last vs. Duke, 10/28 | | | | | | |

FRESHMEN POWER FIVE LEADERS, PASSER RATING QB Team Pass TD/INT Yds Rating W-L Jake Fromm LIGA 79-128 13/41263 1719 8-0 Josh Jackson 149-239 17/4 2.032 153.9 7-1 VT Peyton Ramsey IU 134-205 10/5 1,252 127.9 3-5

FRESHMEN POWER FIVE LEADERS, PASSING YARDS

| Quarterback 1 Josh Jackson V | | Comp % 62.3 | TDs 17 |
|-----------------------------------|----|----------------|------------------|
| Sam Ehlinger T Anthony Brown E | ., | 55.7 52.2 | 6 11 |

#6 AJ BUSH

 OB
 6-4
 225
 R-Jr. | Atlanta, Ga. | Norcross

 •Completed 5 of 7 passes for 70 yards with a 16-yard TD pass, the first of his career, vs. North Carolina (10/21).

 •Rushed for 31 yards on four carries and completed a 13-yard pass vs. Old Dominion (9/23).

 •Ran for 66 yards on five carries at East Carolina (9/16).

 •Played in 10 games at lowa Western CC.

 •Passed for 602 yards and three touchdowns.

 •Ran the ball for 265 yards and five scores.

 •Redshirted as a true freshman at Nebraska.

 •Did not see action in two seasons.

 •Completed 139-of-259 passes for 2,101 yards and 16 touchdowns as a senior at Norcross HS.

 •Rushed for 764 yards and 13 touchdowns.

•Father, Alvin, played football at San Diego State.

PASSING STATS

| YEAR | GP/GS | EFFIC. | CMP | ATT | PCT. | YDS | TD | LNG | INT |
|------|-------|--------|-----|-----|------|-----|----|-----|-----|
| 2017 | 3/0 | 169.24 | 7 | 11 | 63.6 | 99 | 1 | 20 | 0 |

RUSHING STATS

| YEAR | ATT | YDS | YPC | LNG | TD |
|------|-----|-----|-----|-----|----|
| 2017 | 13 | 116 | 8.9 | 34 | 0 |

CAREER HIGHS

| Completions | 5 vs. North Carolina, 10/21/17 | | | | | |
|------------------|---------------------------------|--|--|--|--|--|
| Attempts | 7 vs. North Carolina, 10/21/17 | | | | | |
| Passing TDs | 1 vs. North Carolina, 10/21/17 | | | | | |
| Passing Yards | 70 vs. North Carolina, 10/21/17 | | | | | |
| Rushing Attempts | 5 at East Carolina, 9/16/17 | | | | | |
| Rushing Yards | 66 at East Carolina, 9/16/17 | | | | | |
| Rushing TDs | | | | | | |

#2 HENDON HOOKER

 QB
 6-4
 216
 Fr.
 Greensboro, N.C.
 Dudley

 •Passed for 6,027 yards and 55 touchdowns and rushed for 2,975 yards with 48 touchdowns.
 •Three-time all-conference selection.

 •Three-time Als-conference selection.
 •Two-time Associated Press All-State team.

 •All-State Player of the Year by NC Preps.
 •Two-time state champion.

 •Named the 2016 championship game MVP after accounting for six TDs.
 •Finished his career as Dudley's all-time leading passer.

 •Scored more than 1,000 points in basketball and was a three-time All-Metro conference selection.
 PASSING STATS

 YEAR
 GP/GS
 EFFIC.
 CMP
 ATT
 PCT.
 YDS
 TD
 LNG
 INT

 2017
 0/0
 0
 0
 0
 0
 0
 0
 0
 0
 0
 0
 0
 0
 0
 0
 0
 0
 0
 0
 0
 0
 0
 0
 0
 0
 0
 0
 0
 0
 0
 0
 0
 0
 0
 0
 0
 0
 0
 0
 0
 0
 0
 0
 0
 0
 0
 0
 0
 0
 0
 0
 0
 0
 0
 0
 0
 0
 0
 0
 0
 0
 0
 0
 0
 0
 0
 0
 0
 0
 0
 0
 0
 0
 0
 0
 0
 0
 0
 0
 0
 0
 0
 0
 0
 0
 0
 0
 0
 0
 0
 0
 0
 0
 <

RUSHING STATS

| YEAR | ATT | YDS | YPC | LNG | TD |
|------|-----|-----|-----|-----|----|
| 2017 | 0 | 0 | 0 | 0 | 0 |

CAREER HIGHS

| Completions |
|------------------|
| Attempts |
| Passing TDs |
| Passing Yards |
| Rushing Attempts |
| Rushing Yards |
| Rushing TDs |
| |

RUNNING BACKS

#32 STEVEN PEOPLES

RB | 5-9 | 220 | Jr. | Galax, Va. | Galax •Rushed for seven yards and caught a six-yard pass vs. Duke (10/28).

•DNP vs. Clemson (9/30) and Boston College (10/7) due to an ankle injury.

•Caught three passes for 73 yards with two receiving TDs and rushed 13 times for 62 yards with a rushing TD vs. Old Dominion (9/23).

•Carried the ball eight times for 26 yards and had a 1-yard TD run at East Carolina (9/16).

•Set career-highs with 13 carries and 39 rushing yards

VIRGINIA TECH HOKIES

vs. West Virginia (9/3).

•Had a career-long rush of 11 yards vs. WVU. •Caught a pass for 27 yards at Syracuse (10/15/16). •Had a 13-yard TD catch vs. Miami (10/20/16). •Recorded 11 rushes for 32 yards and a TD at Notre Dame (11/19/16).

CAREER STATS

| YEAR | GP/GS | ATT | YDS | YPC | LNG | TD | REC | YDS | YPC | TD |
|--------|-------|-----|-----|-----|-----|----|-----|-----|------|----|
| 2015 | 13/0 | 0 | 0 | 0 | 0 | 0 | 0 | 0 | 0 | 0 |
| 2016 | 14/6 | 16 | 60 | 3.8 | 7 | 1 | 2 | 40 | 20.0 | 1 |
| 2017 | 5/2 | 38 | 140 | 3.7 | 12 | 2 | 4 | 79 | 19.8 | 2 |
| TOTALS | 32/8 | 54 | 200 | 3.7 | 12 | 3 | 6 | 119 | 19.8 | 3 |

CAREER HIGHS

| Rushes | 13, 2x; last vs. Old Dominion, 9/23/17 |
|------------------------|--|
| Rushing Yards | 62 vs. Old Dominion, 9/23/17 |
| Rushing TDs | 1, 3x; last vs. Old Dominion, 9/23/17 |
| Receptions | 3 vs. Old Dominion, 9/23/17 |
| Receiving Yards | 73 vs. Old Dominion, 9/23/17 |
| Long Rush | 12 vs. Old Dominion, 9/23/17 |

#34 TRAVON McMILLIAN

RB | 6-0 | 210 | r-Jr. | Woodbridge, Va. | C.D. Hylton •Caught a four-yard TD pass vs. North Carolina (10/21). •One of only 13 players in school history to rush for more than 2,000 yards in a career.

•Carried the ball 17 times for 88 yards and registered a 23-yard rushing TD at Boston College (10/7).

•Has recorded five career 100-yard rushing games. •Averaged 5.9 yards per carry vs. Old Dominion (9/23). •Had 11 carries for 72 yards and posted a career-long 70

yard TD reception at East Carolina (9/16). •Registered his 20th career TD on a four-yard catch vs. Delaware (9/9).

•Rushed for 34 yards on nine carries vs. West Virginia (9/3).

•2015 Third Team All-ACC (ACSMA)

2015 Honorable Mention All-ACC (Coaches)

CAREER STATS

| YEAR | GP/GS | ATT | YDS | YPC | LNG | TD | REC | YDS | YPC | TD |
|--------|-------|-----|------|-----|-----|----|-----|-----|------|----|
| 2015 | 13/7 | 200 | 1043 | 5.2 | 63 | 7 | 12 | 64 | 5.3 | 1 |
| 2016 | 14/7 | 145 | 671 | 4.6 | 69 | 7 | 11 | 114 | 10.4 | 3 |
| 2017 | 8/6 | 76 | 353 | 4.6 | 23 | 2 | 8 | 128 | 16.0 | 3 |
| TOTALS | 35/20 | 421 | 2067 | 4.9 | 69 | 16 | 31 | 306 | 9.9 | 7 |

CAREER HIGHS

| Rushes | 33 at Boston College, 10/31/15 |
|-----------------|--------------------------------|
| Rushing Yards | 142 vs. Duke, 10/24/15 |
| Rushing TDs | 1, 16x |
| Receptions | 3, at Miami, 10/17/15 |
| Receiving Yards | 70 at East Carolina, 9/16/17 |
| Long Rush | 69 vs. Tennessee, 9/10/16 |

#33 DESHAWN MCCLEASE

RB | 5-9 | 220 | R-So. | Chesapeake, Va. | Oscar Smith -Had 15 carries for a career-high 75 yards to the lead the Hokies vs. Duke (10/28).

•DNP vs. North Carolina (10/21) due to illness. •Rushed for 35 yards on nine carries vs. Old Dominion

(9/23).

•Ran the ball 11 times for 55 yards at East Carolina (9/16).

Had eight carries and 51 rushing yards to go along with a 12-yard TD run vs. West Virginia (9/3).

Played in one game in 2016 after suffering a

Recorded eight rushes for 27 yards vs. Liberty (9/3/16).

Recorded eight rusnes for 27 yards vs. Liberty (9/3/16).
 Redshirted as a true freshman.

CAREER STATS

| YEAR | GP/GS | ATT | YDS | YPC | LNG | TD | REC | YDS | YPC | TD |
|--------|-------|-----|-----|-----|-----|----|-----|-----|-----|----|
| 2016 | 1/0 | 8 | 27 | 3.4 | 7 | 0 | 0 | 0 | 0 | 0 |
| 2017 | 7/0 | 53 | 234 | 4.4 | 23 | 3 | 6 | 53 | 8.8 | 0 |
| TOTALS | 8/0 | 61 | 261 | 4.3 | 23 | 3 | 6 | 53 | 8.8 | 0 |

CAREER HIGHS

| Rushes | 15 vs. Duke, 10/28/17 |
|-----------------|--------------------------------|
| Rushing Yards | 75 vs. Duke, 10/28/17 |
| Rushing TDs | 1, 3x; last vs. Duke, 10/28/17 |
| Receptions | 2 vs. Old Dominion, 9/23/17 |
| Receiving Yards | 23 vs. Old Dominion, 9/23/17 |
| Long Rush | 23 vs. Duke, 10/28/17 |
| | |

17 FOOTBALL GAME NOTES .

WIDE RECEIVERS

#5 CAM PHILLIPS

WR | 6-0 | 202 | Sr. | Laurel, Md. | DeMatha Registered five catches for 49 yards with an eight-yard

TD reception vs. North Carolina (10/21). •Passed Isaiah Ford to become Tech's all-time leader

in receptions (212) vs. UNC. •Collected 74 receiving yards on seven catches vs.

Clemson (9/30). •Caught seven passes for 106 yards, his fifth career 100yard receiving game, vs. Old Dominion (9/23).

Holds the program record with 35 consecutive games with a reception.

•Recorded 14 catches for 189 yards with three TD catches, his first career multi-TD game, at East Carolina (9/16).

•His 14 catches vs. East Carolina set a new VT singlegame record.

•Had six catches for 90 yards and a 28-yard TD reception vs. Delaware (9/9).

•ACC Receiver of the Week (9/18). •ACC Receiver of the Week (9/5).

•Caught seven passes for 138 yards and had a 32-yard TD catch vs. West Virginia (9/3).

2017 Preseason All-ACC Football Team

•2017 Bilitnekoff Award Watch List •2016 Belk Bowl MVP

-2016 ACC All-Bowl Team (ESPN)

-2016 Second Team All-ACC (Pro Football Focus) •Recorded 140 rushing yards on 30 attempts in 2016. •Made three tackles, blocked a kick and returned five punts with a long of 15 yards on special teams.

CAREER STATS

| YEAR | GP/GS | REC | YDS | YPC | LNG | TD |
|-------|---------|-----|------|------|-----|----|
| 2014 | 13/9 | 40 | 498 | 12.5 | 36 | 3 |
| 2015 | 13/10 | 49 | 582 | 11.9 | 60 | 2 |
| 2016 | 14/13 | 76 | 983 | 12.9 | 55 | 5 |
| 2017 | 8/8 | 51 | 692 | 13.6 | 45 | 6 |
| TOTAL | S 48/40 | 216 | 2755 | 12.8 | 60 | 16 |

CAREER HIGHS

| Receptions | 14 at East Carolina, 9/16/17 |
|-----------------|-------------------------------|
| Receiving Yards | 189 at East Carolina, 9/16/17 |
| Receiving TDs | 3 at East Carolina, 9/16/17 |
| Long Catch | 60 at East Carolina 9/26/15 |

1972-74 2.272

VIRGINIA TECH RECORD BOOK

| Career Receiving Yards | | | | | | | |
|------------------------|---------|-------|--|--|--|--|--|
| Player | Years | Yards | | | | | |
| 1. Isaiah Ford | 2014- | 2,967 | | | | | |
| 2. Jarrett Boykin | 2008-11 | 2,884 | | | | | |
| 3. Cam Phillips | 2014 | 2,755 | | | | | |
| 4. Danny Coale | 2008-11 | 2,658 | | | | | |

Career Receptions

5. Ricky Scales

20

| Players | Years | Rec. |
|----------------------------------|---------|------|
| 1. Cam Phillips | 2014- | 216 |
| 2. Isaiah Ford | 2014- | 210 |
| Jarrett Boykin | 2008-11 | 184 |
| 4. Danny Coale | 2008-11 | 165 |
| 5. Bucky Hodges | 2014- | 133 |

Career TD Catches Players Years Rec. 7. Josh Morgan 2004-07 16 Cam Phillips 2014 16 8. Sidney Snell 1978-80 15

| o. Oranoy Orion | 1070 00 | 10 | |
|-----------------|---------|----|--|
| 9. Marcus Davis | 2009-12 | 13 | |
| 10. Eddie Royal | 2004-07 | 12 | |
| | | | |

#86 C.J. CARROLL

WR | 5-8 | 173 | R-Jr. | Olney, Md. | Our Lady of Good Counsel •DNP at Boston College (10/7), vs. North Carolina (10/21) and vs. Duke (10/28) due to an injury.

Caught three passes for 45 yards vs. Clemson (9/30).
 Posted his first career TD on a five-yard catch vs. Old Dominion (9/23).

•Had 56 yards receiving on three receptions vs. Delaware (9/9)

•Caught two passes for 13 yards vs. West Virginia (9/3) •Appeared in 13 games, making one start as a redshirt sophomore in 2016.

•Was awarded a scholarship at the conclusion of the 2016 season.

CAREER STATS

| YEAR | GP/GS | REC | YDS | YPC | LNG | TD | | |
|-------|--------|-----|-----|------|-----|----|--|--|
| 2015 | 2/0 | 0 | 0 | 0 | 0 | 0 | | |
| 2016 | 13/1 | 18 | 258 | 14.3 | 62 | 0 | | |
| 2017 | 5/1 | 10 | 124 | 12.4 | 35 | 1 | | |
| TOTAL | S 20/2 | 28 | 382 | 13.6 | 62 | 1 | | |

CAREER HIGHS

| Receptions | 5 vs. Georgia Tech, 11/12/16 |
|-----------------|------------------------------|
| Receiving Yards | 80 at Notre Dame, 11/19/16 |
| Receiving TDs | 1 vs. Old Dominion, 9/23/17 |
| Long Catch | 62 at Notre Dame, 11/19/16 |
| | |

#15 SEAN SAVOY

WR | 5-9 | 188 | Fr. | Washington, D.C. | Woodrow Wilson •Had a 26-yard TD catch and collected 58 total yards vs. Duke (10/28).

•Caught nine passes for 139 yards, both career highs, and hauled in a 53-yard TD pass at Boston College (10/7). •His 139 receiving yards were the most by a VT true freshman since at least 1987.

•His 139 receiving yards vs. the Eagles marked his first career 100-yard receiving game.

ACC Rookie of the Week (10/9).

•Caught a 30-yard TD pass and had a six-yard TD run, his first multi-TD game, vs. Clemson (9/30).

•Had one carry for 11 yards and caught two passes for 28 yards vs. Old Dominion (9/23).

•Racked up 30 yards receiving on four catches and registered his first career TD catch at East Carolina (9/16).

(9/16). •Finished second on the team with 63 receiving yards on four catches vs. Delaware (9/9).

tour catches vs. Delaware (9/9). •Had four catches for 42 yards vs. West Virginia (9/3). •Registered 949 receiving yards, 320 rushing yards and 22 total touchdowns as a senior.

•Offensive MVP of the 2016 DCIAA championship game. •Iwo-time All-Met selection.

CAREER STATS

| YEAR | GP/GS | REC | YDS | YPC | LNG | TD |
|------|-------|-----|-----|------|-----|----|
| 2017 | 8/7 | 30 | 388 | 12.9 | 53 | 4 |

CAREER HIGHS

| Receptions | 9 at Boston College, 10/7/17 |
|-----------------|--------------------------------|
| Receiving Yards | 139 at Boston College, 10/7/17 |
| Receiving TDs | 1, 4x; last vs. Duke, 10/28/17 |

#12 HENRI MURPHY

WR | 5-10 | 190 | Jr. | Pine Bluff, Ark. | Dollarway •Caught three passes for 40 yards at Boston College (10/7). •Registered three catches for 43 yards vs. Clemson (9/30). •Caught one pass for 17 yards and had a 30-ayrd kick return vs. Old Dominion (9/23). •Caught two passes for 29 yards at East Carolina (9/16).

Played in 13 games as a sophomore.

•Carried the ball one time for three yards.

•Caught three passes for 29 yards.

•Returned 12 kicks for 321 yards with a long return of 47. •Transferred to Virginia Tech from East Central

Community College in Decatur, Mississippi. •Caught 14 passes for 257 yards and two TDs in 2015. •Two-time state champion and Gatorade male track and field athlete of the year in Arkansas at Dollarway HS.

RECEIVING

| YEAR | GP/GS | REC | YDS | YPC | LNG | TD |
|--------|--------|-----|-----|------|-----|----|
| 2016 | 13/0 | 3 | 29 | 9.7 | 12 | 0 |
| 2017 | 5/2 | 9 | 129 | 14.3 | 26 | 0 |
| TOTALS | 5 18/2 | 12 | 158 | 13.2 | 26 | 0 |

KICK RETURNS

| YEAR | RET | YDS | YPR | TD | LNG |
|--------|-----|-----|------|----|-----|
| 2016 | 12 | 321 | 26.8 | 0 | 47 |
| 2017 | 5 | 113 | 22.6 | 0 | 30 |
| TOTALS | 17 | 434 | 25.5 | 0 | 47 |
| | | | | | |

CAREER HIGHS

| Receptions | 3, 2x; last at Boston College, 10/7/17 |
|-------------------|--|
| Receiving Yards | 43 vs. Clemson 9/30/17 |
| Receiving TDs | |
| Kick Returns | 5 vs. Clemson, 12/13/16 |
| Kick Return Yards | 108 vs. Clemson, 12/13/16 |
| Long Return | 47 vs. Arkansas, 12/29/16 |

#19 HEZEKIAH GRIMSLEY

WR | 6-0 | 172 | Fr. | Williamsburg, Va. | Lafayette Notched his first career catch at East Carolina (9/16). Earned all-state honors on offense, defense and special teams as a senior.

•2016 Virginia Gazette Football Player of the Year. •2016 USA Today all-state second-team. •Totaled 949 receiving yards and 12 touchdowns. •Returned six kickoffs for touchdowns.

CAREER STATS

| YEAR | GP/GS | REC | YDS | YPC | LNG | TD |
|------|-------|-----|-----|------|-----|----|
| 2017 | 7/0 | 2 | 20 | 10.0 | 13 | 0 |

CAREER HIGHS

| CARLER HIGHS | |
|-----------------|--------------------------------------|
| Receptions | 1, 2x last vs. Old Dominion, 9/23/17 |
| Receiving Yards | 13 vs. Old Dominion, 9/23/17 |
| Receiving TDs | |

#88 KALIL PIMPLETON

WR 5-8 170 Fr. Muskegon, Mich. Muskegon 2016 Muskegon Chronicle's Football Player of the Year. One of five finalists for the MLive.com Michigan High School Football Player of the Year award. Produced more than 2,800 total yards and 43 touchdowns for the Big Reds in his career.

CAREER STATS

| YEAR | GP/GS | REC | YDS | YPC | LNG | TD |
|------|-------|-----|-----|-----|-----|----|
| 2017 | 4/0 | 0 | 0 | 0 | 0 | 0 |

CAREER HIGHS

| Receptions | |
|-----------------|--|
| Receiving Yards | |
| Receiving TDs | |

#83 ERIC KUMAH

WR | 6-2 | 220 | So. | Woodbridge, Va. | Forest Park •Caught two passes for 28 yards and hauled in his first career TD catch vs. North Carolina (10/21).

•Set career highs with four catches and 53 receiving yards at Boston College (10/7).

Registered three catches for 17 yards vs. Clemson (9/30).
Tallied his first career reception vs. Old Dominion (9/23).
Appeared in 13 games as a true freshman.

•Rated as a four-star recruit by ESPN Football Recruiting and ranked the No. 67 wide receiver in the country and the No. 8 player in the state as a high school senior.

RECEIVING

| YEAR | GP/GS | REC | YDS | YPC | LNG | TD |
|--------|--------|-----|-----|------|-----|----|
| 2016 | 13/0 | 0 | 0 | 0 | 0 | 0 |
| 2017 | 8/4 | 11 | 114 | 10.4 | 23 | 1 |
| TOTALS | 5 21/4 | 11 | 114 | 10.4 | 23 | 1 |

CAREER HIGHS

| Receptions | 4 at Boston College, 10/7/17 |
|-----------------|--------------------------------|
| Receiving Yards | 53 at Boston College, 10/7/17 |
| Receiving TDs | 1 vs. North Carolina, 10/21/17 |

#89 JAMES CLARK

WR | 5-10 | 185 | r-Sr. | New Smyrna Beach, Fla. | New Smyrna Beach •Tallied two catches for 22 yards vs. North Carolina (10/21).

•Caught a career-long 34 yard pass at East Carolina (9/16).

•Registered his first catch as a Hokie vs. Delaware (9/9). •Returned three kicks for 93 yards including a 44-yard return vs. West Virginia (9/3).

•Graduate transfer from Ohio State.

•Played in three games as a redshirt freshman for the

CFP National Champions.

Played in all 13 games as a redshirt junior.
Registered six catches for 47 yards.

Registered six calches for 47 yards.
Also ran on the track team where he was a part of the

second-fastest 4x100-meter relay team in school history.

RECEIVING

| GP/GS | REC | YDS | YPC | LNG | TD |
|--------|----------------------------|---|---|--|--|
| 3/0 | 0 | 0 | 0 | 0 | 0 |
| 12/0 | 0 | 0 | 0 | 0 | 0 |
| 13/0 | 6 | 47 | 7.8 | 12 | 0 |
| 5/1 | 4 | 64 | 16.0 | 34 | 0 |
| 5 33/1 | 10 | 89 | 8.9 | 34 | 0 |
| | 3/0 12/0 13/0 5/1 | 3/0 0 12/0 0 13/0 6 5/1 4 | 3/0 0 0 12/0 0 0 13/0 6 47 5/1 4 64 | 3/0 0 0 0 12/0 0 0 0 13/0 6 47 7.8 5/1 4 64 16.0 | 3/0 0 0 0 0 12/0 0 0 0 0 13/0 6 47 7.8 12 5/1 4 64 16.0 34 |

CAREER HIGHS

 Receptions
 2 vs. North Carolina, 10/21/17

 Receiving Yards
 34 at East Carolina, 9/16/17

 Receiving TDs
 2

<u>TIGHT ENDS</u>

#29 DALTON KEENE

TE | 6-4 | 240 | Fr. | Littleton, Colo. | Chatfield •Had a catch for 40 yards vs. Duke (10/28). •Set career highs with four catches and 66 receiving

yards at Boston College (10/7). •Tallied two catches vs. Clemson (9/30).

Posted a 10-yard catch vs. Old Dominion (9/23).
Caught his first career pass for 14 yards at ECU (9/16).
Enrolled in January, went through spring drills and played in the spring game.

•Rated as a four-star prospect by 24/7Sports and rated as the fifth-best player in the state of Colorado. •Father, Wesley, was college roommates with VT defensive line coach and Keene's co-primary recruiter, Charley Wiles.

CAREER STATS

| YEAR | GP/GS | REC | YDS | YPC | LNG | TD |
|------|-------|-----|-----|------|-----|----|
| 2017 | 8/8 | 10 | 167 | 16.7 | 40 | 0 |

CAREER HIGHS

| Receptions | 4 at Boston College, 10/7/17 |
|-----------------|-------------------------------|
| Receiving Yards | 66 at Boston College, 10/7/17 |
| Receiving TDs | |

#85 CHRIS CUNNINGHAM

TE | 6-2 | 241 | R-So. | Jacksonville, Fla. | Atlantic Coast •Had four catches for 48 yards vs. Duke (10/28). •Posted a 26-yard reception vs. Old Dominion (9/23). •Caught a 39-yard pass, Tech's longest of the game, vs.

West Virginia (9/3). •Played in 12 games, making two starts in 2016. •Registered 48 receiving yards and six catches, four for touchdowns. last season.

CAREER STATS

| YEAR | GP/GS | REC | YDS | YPC | LNG | TD |
|--------|---------|-----|-----|------|-----|----|
| 2016 | 12/2 | 6 | 48 | 8.0 | 13 | 4 |
| 2017 | 8/1 | 5 | 113 | 22.6 | 39 | 0 |
| TOTALS | \$ 20/3 | 11 | 161 | 14.6 | 30 | 4 |

CAREER HIGHS

| Receptions | 3, vs. Duke, 10/28/17 |
|-----------------|------------------------------|
| Receiving Yards | 48 vs. Duke, 10/28/17 |
| Receiving TDs | 1, 4x |
| Long Catch | 39 vs. West Virginia, 9/3/17 |

OFFENSIVE LINE

#64 ERIC GALLO

C | 6-2 | 300 | Sr. | Richboro, Pa. | Council Rock South •Started at center vs. Duke (10/28), his 19th consecutive start.

2017 Skelton Award winner, the Tech athletic

department's highest academic honor. •A finance major that has completed two internships

with the Wadsworth group at Morgan Stanley.

CAREER STATS

| YEAR | GP/GS |
|--------|-------|
| 2014 | 3/0 |
| 2015 | 13/13 |
| 2016 | 13/12 |
| 2017 | 8/8 |
| TOTALS | 37/33 |

#57 WYATT TELLER

LG | 6-5 | 315 | R-Sr. | Bealeton, Va. | Liberty •Started at left guard vs. Duke (10/28), his 20th consecutive start.

-2017 Preseason All-ACC Football Team

•2016 Honorable Mention All-ACC (Coaches, ACSMA) •2016 First Team All-ACC (Pro Football Focus) •Ranks second on the offense behind WR Cam Phillips with 38 career starts.

CAREER STATS

| YEAR | GP/GS |
|--------|-------|
| 2014 | 13/6 |
| 2015 | 13/12 |
| 2016 | 14/12 |
| 2017 | 8/8 |
| TOTALS | 48/38 |

#69 YOSUAH NIJMAN

LT | 6-7 | 320 | Jr. | Maplewood, N.J. | Columbia •Has started in 22 straight games at LT. •Appeared in all 14 games at left tackle last season, making 14 starts.

•Studied abroad over the summer in Rwanda as part of the class UAP 3984: Sport, Policy and Society.

CAREER STATS

 YEAR
 GP/GS

 2015
 12/0

 2016
 14/14

 2017
 8/8

 TOTALS
 34/22

#74 BRAXTON PFAFF

OL 6-5 308 | R-Jr. | Lynchburg, Va. | Liberty Christian Academy •Has started in all eight games this season •Played in a career-high nine games last season.

| CAREER | STATS |
|--------|-------|
| YEAR | GP/GS |
| 2014 | 1/0 |
| 2015 | 2/0 |
| 2016 | 9/0 |
| 2017 | 8/8 |
| TOTALS | 20/8 |
| | |

#61 KYLE CHUNG

OL 6-3 302 Sr. Ponte Vedra Beach, Fla. Ponte Vedra •Has started in all eight games this season •Played in six games in 2016, making two starts. •Started against Tennessee and Boston College. •Has battled injuries most of his career. •Father. Eugene. was an All-American offensive

rather, Eugene, was an All-American offensive lineman at Virginia Tech and a first round NFL draft pick who now coaches in the NFL.

CAREER STATS

| YEAR | GP/GS |
|--------|-------|
| 2014 | 1/0 |
| 2015 | 4/1 |
| 2016 | 6/2 |
| 2017 | 8/8 |
| TOTALS | 19/11 |

#71 T.J. JACKSON

LT | 6-6 | 320 | R-Fr. | Cumberland, Va. | Cumberland County •Redshirted as a true freshman •A consensus three-star prospect by Rivals, ESPN and 24/7

| CAREER | STATS |
|--------|-------|
| YEAR | GP/GS |
| 0047 | 0./0 |

17 2

#52 AUSTIN CANNON

LG | 6-2 | 314 | R-Fr. | Mechanicsville, Va. | Atlee •Prepped at Fork Union Military Academy. •First-team All-Metro and all-conference as a senior. •Won three state titles in track and field in the discus and indoor and outdoor shotput.

CAREER STATS YEAR GP/GS 2017 2/0

#75 ZACHARIAH HOYT

C | 6-4 | 298 | R-Fr. | Salem, Va. | Salem •Redshirted last season. •Enrolled in the spring on 2016 and participated in spring practice.

VIRGINIA TECH HOKIES.

Ranked as the No. 22 center nationally by 247Sports.
Ranked as the No. 49 prospect overall in Virginia by 247Sports.

CAREER STATS YEAR GP/GS 2017 3/0

#79 TYRELL SMITH

OL | 6-3 | 301 | R-So. | North Brunswick, NJ. | Don Bosco Prep •Appeared in all 14 games as a redshirt freshman. •Was second string right tackle for most of the season.

CAREER STATS

| YEAR | GP/GS |
|--------|-------|
| 2016 | 14/0 |
| 2017 | 8/0 |
| TOTALS | 22/0 |
| | |

DEFENSIVE LINE

#99 VINNY MIHOTA

DE | 6-5 | 270 | R-Jr. | Fredericksburg, Va. | Massaponax •Had 0.5 sacks, two tackles and a QB hurry vs. Duke (10/28).

Was in on a half sack vs. North Carolina (10/21).
Had four tackles at Boston College (10/7).

Posted four tackles , 2.0 TFL and 0.5 sacks vs. Delaware (9/9).

•The lone returning starter on the defensive line for the Hokies.

•Sat out the spring after undergoing shoulder surgery at the conclusion of the 2016 season.

•Tallied six tackles and blocked a kick at Syracuse (10/15/16).

•Had 2.0 sacks, 2.5 TFL and five tackles against vs. Miami (10/20/16).

•Collected four tackles and 0.5 TFL at Pitt (10/27/16). •Recorded 10 tackles vs. Georgia Tech (11/12/16). •Tallied two tackles and broke up two passes in the ACC Championship game vs. Clemson (12/3/16).

CAREER STATS

| YEAR | GP/GS | UA | Α | TTL | TFL-YDS | SCK-YDS | PD | QBH |
|--------|-------|----|----|-----|---------|---------|----|-----|
| 2015 | 12/1 | 4 | 8 | 12 | 2.5-9 | 1.0-5 | 0 | 0 |
| 2016 | 13/13 | 20 | 23 | 43 | 7.0-23 | 2.0-16 | 3 | 3 |
| 2017 | 8/8 | 5 | 12 | 17 | 3.0-15 | 1.5-10 | 0 | 1 |
| TOTALS | 33/22 | 29 | 43 | 72 | 12.5-47 | 4.5-31 | 3 | 4 |

CAREER HIGHS

| Tackles | 10 vs. Georgia Tech, 11/12/16 |
|------------------|--------------------------------|
| Sacks | 2.0 vs. Miami, 10/20/16 |
| Tackles for Loss | 2.5 vs. Miami, 10/20/16 |
| Forced Fumble | 1 vs. North Carolina, 11/21/16 |
| | |

#8 RICKY WALKER

DT | 6-2 | 300 | R-Jr. | Hampton, Va. | Bethel •Posted 1.0 TFL, four tackles and a pass breakup vs. Duke (10/28).

•ACC Defensive Lineman of the Week (10/23) •Had a 12-yard fumble return TD and set a careerhigh with 1.5 sacks vs. North Carolina (10/21). •Tallied six tackles, 2.5 TFL and a QB hurry at Boston College (10/7).

•Tied for second on the team with five tackles vs. Old Dominion (9/23).

•Had 0.5 TFL and hurried the QB three times at East •Had 0.5 TFL and hurried the QB three times at East Carolina (9/16).

Registered four tackles and 0.5 TFL vs. Delaware (9/3).
Had two tackles, 0.5 TFL and a QB hurry vs. West Virginia (9/3).

 Older brother, Rijo, was a four-year letterwinner at UVA and now serves as Team Operations Coordinator on the College Football Playoff committee.

CAREER STATS

| YEAR | GP/GS | UA | Α | TTL | TFL-YDS | SCK-YDS | PD | QBH |
|--------|-------|----|----|-----|---------|---------|----|-----|
| 2014 | 11/0 | 1 | 8 | 9 | 1.0-5 | 0.0-0 | 0 | 0 |
| 2016 | 14/4 | 10 | 18 | 28 | 6.5-25 | 1.5-14 | 4 | 4 |
| 2017 | 8/8 | 12 | 18 | 30 | 6.5-21 | 1.5-10 | 1 | 5 |
| TOTALS | 33/12 | 23 | 44 | 67 | 14.0-51 | 3.0-24 | 5 | 10 |

17 FOOTBALL GAME NOTES .

CAREER HIGHS

| 6 at Boston College, 10/7/17 |
|--|
| 1.5 vs. North Carolina, 10/21/17 |
| 2.5, 2x; last at Boston College, 10/7/17 |
| |
| |

#4 TIM SETTLE

DT | 6-3 | 335 | R-So. | Manassas, Va. | Stonewall Jackson •Had five tackles, 1.0 sack and 3.5 TFL, a career high, vs. North Carolina (10/21).

•Posted five tackles and 2.0 TFL at Boston College (10/7).

Racked up six tackles, 1.5 TFL and 1.0 sack vs. Clemson (9/30)

•Had three tackles and 0.5 TFL vs. Old Dominion (9/23). •Tallied 1.0 TFL and a pass breakup vs. Delaware (9/9). •Posted two tackles, a QB hurry and his first career sack

vs. West Virginia (9/3).

•2017 Piesman Trophy Watch List •Collected 17 tackles and seven TFL as a backup

defensive tackle in 2016.

CAREER STATS

| YEAR | GP/GS | UA | Α | TTL | TFL-YDS | SCK-YDS | PD | QBH |
|--------|-------|----|----|-----|---------|---------|----|-----|
| 2016 | 14/0 | 7 | 10 | 17 | 7.0-16 | 0.0-0 | 0 | 2 |
| 2017 | 8/8 | 11 | 13 | 24 | 9.5-33 | 3.0-15 | 1 | 2 |
| TOTALS | 22/8 | 18 | 23 | 41 | 16.5-49 | 3.0-15 | 1 | 4 |

CAREER HIGHS

| Tackles | 6 vs. Clemson, 9/30/17 |
|------------------|----------------------------------|
| Sacks | 1 2x; vs. Clemson, 9/30/17 |
| Tackles for Loss | 3.5 vs. North Carolina, 10/21/17 |
| Forced Fumble | |

#94 TREVON HILL

DE | 6-3 | 245 | R-So. | Virginia Beach, Va. | Salem •Two fumbles recovered - tied for first in the ACC and ranks ninth in the FBS.

•Had five tackles, 0.5 sacks and recovered a fumble vs. Duke (10/28).

•Racked up six tackles, a sack and a forced fumble vs. North Carolina (10/21).

Collected six tackles, 1.5 TFL and one sack vs. Clemson (9/30).
Had three tackles, a sack and matched his career-high

with 2.0 TFL at East Carolina (9/16).

•Racked up three tackles, 1.5 TFL and recovered a fumble vs. Delaware (9/9).

•Tallied four tackles, two QB hurries and had his first

career interception vs. West Virginia (9/3).

•Started at DE and registered four tackles in the Belk Bowl vs. Arkansas (12/29/16).

CAREER STATS

| YEAR | GP/GS | UA | Α | TTL | TFL-YDS | SCK-YDS | PD | QBH |
|--------|-------|----|----|-----|---------|---------|----|-----|
| 2016 | 14/2 | 17 | 20 | 37 | 6.0-20 | 2.5-11 | 0 | 4 |
| 2017 | 8/8 | 14 | 19 | 33 | 6.5-43 | 3.5-31 | 1 | 6 |
| TOTALS | 22/10 | 31 | 39 | 70 | 12.5-64 | 6.0-42 | 1 | 10 |

CAREER HIGHS

| Tackles | 6, 3x; vs. North Carolina, 10/21/17 |
|------------------|--|
| Sacks | 1.5 vs. Miami, 10/20/16 |
| Tackles for Loss | 2.0, 2x last at East Carolina, 9/16/17 |
| Forced Fumble | |

#11 HOUSHUN GAINES

DE | 6-3 | 245 | R-So. | Rocky Mount, N.C. | Nash Central •Had 1.0 TFL, three tackles and one QB hurry vs. Duke (10/28).

Posted two tackles and a sack vs. UNC (10/21).
Tallied his first career pass breakup vs. ODU (9/23).
Had two tackles vs. West Virginia (9/3).

Played in 12 games as a redshirt freshman.

•Registered tackles against East Carolina, North Carolina, Miami, Virginia and Clemson in the ACC Championship game.

CAREER STATS

| YEAR | GP/GS | UA | Α | TTL | TFL-YDS | SCK-YDS | PD | QBH |
|--------|-------|----|---|-----|---------|---------|----|-----|
| 2016 | 12/0 | 0 | 5 | 5 | 0.5-1 | 0.5-1 | 0 | 0 |
| 2017 | 7/0 | 5 | 4 | 9 | 2.0-10 | 1.0-9 | 1 | 2 |
| TOTALS | 19/0 | 5 | 9 | 14 | 2.5-11 | 1.5-10 | 1 | 2 |

CAREER HIGHS

| Tackles | 3 vs. Duke, 10/28/17 |
|------------------|----------------------------------|
| Sacks | 1.0 vs. North Carolina, 10/21/17 |
| Tackles for Loss | 1.0, 2x; last vs. Duke, 10/28/17 |
| Forced Fumble | |

#47 DARIUS FULLWOOD

DT | 6-3 | 282 | R-So. | College Park, Md. | Our Lady of Good Counsel •Played in three games as a redshirt freshman.

CAREER STATS

| YEAR | GP/GS | UA | Α | TTL | TFL-YDS | SCK-YDS | PD | QBH |
|--------|-------|----|---|-----|---------|---------|----|-----|
| 2016 | 3/0 | 0 | 0 | 0 | 0.0-0 | 0.0-0 | 0 | 0 |
| 2017 | 7/0 | 0 | 0 | 0 | 0.0-0 | 0.0-0 | 0 | 0 |
| TOTALS | 10/0 | 0 | 0 | 0 | 0.0-0 | 0.0-0 | 0 | 0 |

#96 JIMMIE TAYLOR

DT | 6-3 | 256 | R-Fr. | Jacksonville, N.C. | Southwest-Onslow •Had his first tackle of the season vs. Delaware (9/9). •Played in two games in 2016.

Made a tackle in his collegiate debut vs. Liberty (9/3/16).
 Made one tackle vs. Tennessee (9/10/16).

CAREER STATS

| YEAR | GP/GS | UA | Α | TTL | TFL-YDS | SCK-YDS | PD | QBH |
|--------|-------|----|---|-----|---------|---------|----|-----|
| 2016 | 2/0 | 0 | 2 | 2 | 0.5-1 | 0.0-0 | 0 | 0 |
| 2017 | 5/0 | 1 | 1 | 2 | 0.5-1 | 0.0-0 | 0 | 0 |
| TOTALS | 7/0 | 1 | 3 | 4 | 1.0-2 | 0.0-0 | 0 | 0 |

CAREER HIGHS

| Tackles | 1, 4x; last at East Carolina, 9/16/17 |
|------------------|---|
| Sacks | |
| Tackles for Loss | 0.5, 2x; last at East Carolina, 9/16/17 |
| Forced Fumble | |

#55 JARROD HEWITT

DT | 6-1 | 285 | R-Fr. | Venice, Fla. | Venice •Had 0.5 TFL vs. Duke (10/28). •Posted two tackles vs. North Carolina (10/21). •Tallied three tackles and 0.5 TFL vs. Old Dominion (9/23). •Had three tackles, 1.0 TFL and recovered a fumble at East Carolina (9/16).

•Registered his first-career tackle vs. Delaware (9/9).

CAREER STATS

| YEAR | GP/GS | UA | Α | TTL | TFL-YDS | SCK-YDS | PD | QBH |
|------|-------|----|---|-----|---------|---------|----|-----|
| 2017 | 7/0 | 4 | 6 | 10 | 2.0-4 | 0.0-0 | 0 | 1 |
| - | | | | | | | | |

CAREER HIGHS

| Tackles | 3, 2x last vs Old Dominion, 9/23/17 |
|------------------|-------------------------------------|
| Sacks | |
| Tackles for Loss | 1.0 at East Carolina, 9/16/17 |
| Forced Fumble | |

#40 EMMANUEL BELMAR

DE | 6-2 | 240 | R-Fr. | Suwanee, Ga. | Collins Hill •Had his first career TFL vs. North Carolina (10/21). •Was in on tackles vs. Clemson (9/30) and Boston College (10/7).

CAREER STATS

| YEAR | GP/GS | UA | Α | TTL | TFL-YDS | SCK-YDS | PD | QBH |
|------|-------|----|---|-----|---------|---------|----|-----|
| 2017 | 6/0 | 1 | 2 | 3 | 1.0-1 | 0.0-0 | 0 | 1 |
| | | | | | | | | |

CAREER HIGHS

Tackles 1, 3x; last vs. North Carolina, 10/21/17

| Sacks | |
|------------------|----------------------------------|
| Tackles for Loss | 1.0 vs. North Carolina, 10/21/17 |
| Forced Fumble | |

LINEBACKERS

🗊 @VT_Football 🚺 @HokiesFB 📌 HokieSports 📭 hokiesports

#54 ANDREW MOTUAPUAKA

LB | 6-0 | 236 | R-Sr. | Virginia Beach, Va. | Salem •Posted 1.0 TFL and six tackles vs. Duke (10/28). •Led the team with nine tackles, had 1.5 TFL and an interception vs. North Carolina (10/21). •Ranks second on the team with 59 total tackles. •Had six tackles, 0.5 TFL, a forced fumble and a pass breakup at Boston College (10/7). •Collected nine tackles vs. Clemson (9/30). Racked up three tackles, a sack and pass breakup vs.
 Old Dominion (9/23).

 Posted six tackles, 1.5 TFL and 0.5 sacks at East Carolina (9/16).

Has six career fumble recoveries.

•Credited with eight tackles and 0.5 TFL vs. Delaware (9/9).

-ACC Linebacker of the Week (9/5)

•Led the team with 12 tackles and posted a sack vs. West Virginia (9/3).

-2016 Second Team All-ACC (Coaches)

•2016 Third Team All-ACC (ACSMA)

CAREER STATS

| YEAR | GP/GS | UA | Α | TTL | TFL-YDS | SCK-YDS | PD | QBH |
|--------|-------|-----|-----|-----|---------|---------|----|-----|
| 2014 | 12/4 | 27 | 27 | 54 | 4.0-11 | 2.0-8 | 0 | 1 |
| 2015 | 11/11 | 41 | 32 | 73 | 11.5-49 | 4.0-39 | 4 | 4 |
| 2016 | 14/14 | 52 | 62 | 114 | 5.5-22 | 2.0-11 | 7 | 5 |
| 2017 | 8/8 | 26 | 33 | 59 | 7.0-13 | 2.5-8 | 4 | 5 |
| TOTALS | 45/37 | 146 | 154 | 300 | 28.0-95 | 10.5-66 | 15 | 15 |

CAREER HIGHS

| Tackles | 15 vs. Tennessee, 9/10/16 |
|------------------|---|
| Tackles for Loss | 2.5, 2x; last at Georgia Tech, 11/12/15 |
| Sacks | 2.0 at Wake Forest, 11/22/14 |
| Interceptions | 1, 5x |
| Pass Breakups | 2, 2x; last vs. Miami, 10/20/16 |
| Forced Fumble | 2 vs. Pitt, 10/3/15 |
| Fumble Recovery | 1, 6x |

3+ Defense and Special Teams TDs (since 1987)

| Nan | ne | <u>TDs</u> |
|-----|-------------------|---------------------|
| 1. | DeAngelo Hall | 7 (5 PR/1 FR/1 INT) |
| 2. | Macho Harris | 5 (4 INT/1 KOR) |
| | Greg Stroman | 5 (1 INT/ 4 PR) |
| 3. | Andrew Motuapuaka | 4 (1 INT/3 FR) |
| | André Davis | 4 (4 PR) |

#49 TREMAINE EDMUNDS

LB | 6-5 | 250 | Danville, Va. | Dan River

•Led the Hokies with 10 tackles and had a 1.0 TFL and a PBU vs. Duke (10/28).

Leads the team with 68 tackles (30 solo).

Had eight tackles and 1.0 TFL vs. UNC (10/21).
Ranked second on the team with eight tackles at Boston College (10/7).

Posted nine tackles vs. Clemson (9/30).
Led the team with six tackles and tallied 0.5 TFL vs. Old Dominion (9/23).

Had six tackles and forced a fumble for the second-

consecutive game at East Carolina (9/16).

•Set career-highs with 4.0 TFL and 1.5 sacks to go along with a forced fumble and 14 tackles vs Delaware (9/9).

Collected seven tackles vs. West Virginia (9/3).

- -2017 Butkus Award Semifinalist
- -2017 Preseason All-ACC Football Team
- -2017 Second Team Preseason All-American (SI)

-2017 Bednarik Award Watch List

-2017 Nagurski Trophy Watch List

•2016 Second Team All-ACC (Coaches, AP, ACSMA) •Has two older brothers; Terrell is a redshirt junior safety for the Hokies while Trey played for Tech from 2013-15 and is currently with the New Orleans Saints.

CAREER STATS

| YEAR | GP/GS | UA | Α | TTL | TFL-YDS | SCK-YDS | PD | QBH |
|--------|-------|----|----|-----|----------|---------|----|-----|
| 2015 | 13/2 | 6 | 5 | 11 | 2.5-7 | 0.0-0 | 0 | 0 |
| 2016 | 14/14 | 56 | 50 | 106 | 18.5-68 | 4.5-27 | 4 | 9 |
| 2017 | 8/8 | 30 | 38 | 68 | 6.5-30 | 1.5-19 | 1 | 2 |
| TOTALS | 35/24 | 92 | 93 | 185 | 27.5-105 | 6.0-46 | 5 | 11 |

CAREER HIGHS

| Tackles | 16 at Syracuse, 10/15/16 |
|------------------|------------------------------------|
| Tackles for Loss | 4.0 vs. Delaware, 9/9/17 |
| Sacks | 1.5 2x; last vs. Delaware, 9/9/17 |
| Interceptions | 1 vs. Arkansas, 12/29/16 |
| Pass Breakups | 1, 3x; last vs. Arkansas, 12/29/16 |
| Forced Fumble | 1, 3x; at East Carolina 9/16/17 |
| Fumble Recovery | 1 vs. Liberty, 9/3/16 |

#24 ANTHONY SHEGOG

LB | 6-2 | 230 | R-Sr. | Stafford, Va. | North Stafford • Tallied a pass breakup vs. Clemson (9/30). • Had two tackles wearing Frank Beamer's No. 25 vs. West Viroinia (9/3).

•2016 All-Bowl Team (AP)

•Recorded six tackles, an interception and a forced fumble in the Belk Bowl vs. Arkansas (12/29/16).

CAREER STATS

| YEAR | GP/GS | UA | Α | TTL | TFL-YDS | SCK-YDS | PD | QBH |
|--------|-------|----|----|-----|---------|---------|----|-----|
| 2014 | 6/0 | 1 | 2 | 3 | 0.0-0 | 0.0-0 | 0 | 0 |
| 2015 | 13/5 | 16 | 13 | 29 | 0.5-1 | 0.0-0 | 2 | 1 |
| 2016 | 14/2 | 9 | 13 | 22 | 3.0-14 | 1.5-9 | 3 | 1 |
| 2017 | 8/0 | 5 | 3 | 8 | 0.0-0 | 0.0-0 | 1 | 2 |
| TOTALS | 41/7 | 31 | 31 | 62 | 3 5-15 | 1 5-9 | 7 | 4 |

CAREER HIGHS

| Tackles | 8 vs. North Carolina, 11/21/15 |
|------------------|--------------------------------|
| Tackles for Loss | 1.5 vs. East Carolina, 9/24/16 |
| Sacks | 1.0 vs. Arkansas, 12/29/16 |
| Interceptions | 1 vs. Arkansas, 12/29/16 |
| Pass Breakups | 1, 6x |
| Forced Fumble | 1 vs. Arkansas, 12/29/16 |
| Fumble Recovery | 1, 3x |

DEFENSIVE BACKS

#3 GREG STROMAN

CB | 6-0 | 181 | Bristow, Va. | Stonewall Jackson •Leads the ACC and ranks second in the nation with two punt return TDs.

ACC Specialist of the Week (10/23)
Collected 116 punt return yards on four returns, including a 91-yard punt return TD, vs. UNC (10/21).
His 91-yard return was the third longest in program history and the second longest in Lane Stadium history.
Broke up two passes at Boston College (10/7).
Tallied a pass breakup and returned four punts for 55 yards vs. Clemson (9/30).

•Had a tackle, two PBUs and returned four punts for 34 yards vs. Old Dominion (9/23).

-Had a pass breakup and an interception wearing the No. 25 jersey at East Carolina (9/16).

 Returned a punt 61 yards for a TD, his fourth-career non-offensive TD, vs. Delaware (9/9).

•Had two tackles and a pass breakup vs. West Virginia (9/3).

2017 Hornung Award Watch List

-2017 Jim Thorpe Award Watch List

•2016 Second Team All-ACC (Coaches) •2016 Third Team All-ACC (ACSMA)

CAREER STATS

| YEAR | GP/GS | UA | Α | TTL | TFL-YDS | SCK-YDS | INT | BU | PD |
|--------|-------|----|----|-----|---------|---------|-----|----|----|
| 2014 | 13/1 | 2 | 1 | 3 | 0.0-0 | 0.0-0 | 0 | 1 | 1 |
| 2015 | 13/6 | 16 | 8 | 24 | 0.5-1 | 0.0-0 | 2 | 5 | 7 |
| 2016 | 11/9 | 7 | 6 | 13 | 0.0-0 | 0.0-0 | 3 | 10 | 13 |
| 2017 | 8/8 | 3 | 5 | 8 | 0.0-0 | 0.0-0 | 1 | 8 | 9 |
| TOTALS | 45/24 | 28 | 20 | 48 | 0.5-1 | 0.0-0 | 6 | 24 | 30 |

KICK RETURNS

| YEAR | RET | YDS | YPR | TD | LNG |
|--------|-----|-----|------|----|-----|
| 2014 | 1 | 18 | 18.0 | 0 | 18 |
| 2015 | 0 | 0 | 0.0 | 0 | 0 |
| 2016 | 22 | 460 | 20.9 | 0 | 37 |
| 2017 | 0 | 0 | 0 | 0 | 0 |
| TOTALS | 23 | 478 | 20.8 | 0 | 37 |

PUNT RETURNS

| YEAR | RET | YDS | YPR | TD | LNG |
|--------|-----|------|------|----|-----|
| 2014 | 36 | 249 | 6.9 | 0 | 38 |
| 2015 | 31 | 241 | 7.8 | 1 | 67 |
| 2016 | 25 | 221 | 8.8 | 1 | 87 |
| 2017 | 27 | 346 | 12.8 | 2 | 91 |
| TOTALS | 119 | 1057 | 89 | 4 | 91 |

CAREER HIGHS

| 5, 2x; last vs. UNC, 11/21/15 |
|---------------------------------|
| 0.5 vs. Ohio State, 9/7/15 |
| |
| 2 vs. Liberty, 9/3/16 |
| 3 at North Carolina, 10/8/16 |
| 7 vs. Boston College, 9/17/16 |
| 132 vs. Tulsa, 12/26/15 |
| 91 vs. North Carolina, 10/21/17 |
| |

Tech Career Punt Returns

| Name | Years | Ret. |
|-----------------|---------|------|
| 1. John Ludlow | 1979-82 | 136 |
| 2. Greg Stroman | 2014- | 119 |
| 3. Eddie Royal | 2004-07 | 111 |

Tech Career Punt Return Yards

| Name | Years | Yds |
|-----------------|---------|-------|
| 1. Eddie Royal | 2004-07 | 1,296 |
| 2. Greg Stroman | 2014- | 1,057 |
| 3. Andre Davis | 1998-01 | 872 |

Tech Career Punt Return TDs

| Name | Years | TDs |
|------------------|---------|-----|
| 1. DeAngelo Hall | 2001-03 | 5 |
| 2. Andre Davis | 1998-01 | 4 |
| Frank Loria | 1965-67 | 4 |
| Greg Stroman | 2014- | 4 |
| 4. Eddie Royal | 2004-07 | 3 |

#36 ADONIS ALEXANDER

CB | 6-3 | 197 | Charlotte, N.C. | Independence •Had a solo tackle and a PBU vs. Duke (10/28). •Registered his first career sack vs. Clemson (9/30). •Had five tackles vs. Delaware (9/9).

•Matched his career-high with nine tackles, posted a TFL and broke up a career-best three passes vs. West Virginia (9/3).

CAREER STATS

| YEAR | GP/GS | UA | Α | TTL | TFL-YDS | SCK-YDS | INT | BU | PD |
|--------|-------|----|----|-----|---------|---------|-----|----|----|
| 2015 | 12/8 | 37 | 18 | 55 | 0.5-1 | 0.0-0 | 4 | 6 | 10 |
| 2016 | 13/5 | 31 | 13 | 44 | 2.0-5 | 0.0-0 | 2 | 7 | 9 |
| 2017 | 6/2 | 17 | 2 | 19 | 2.0-8 | 1.0-7 | 0 | 4 | 4 |
| TOTALS | 31/15 | 85 | 33 | 118 | 4.5-14 | 1.0-7 | 6 | 17 | 23 |

CAREER HIGHS

| Tackles | 9, 3x; last vs. West Virginia, 9/3/17 |
|------------------|---------------------------------------|
| Tackles for Loss | 1.0 3x; last vs. Clemson, 9/30/17 |
| Sacks | 1.0 vs. Clemson, 9/30/17 |
| Interceptions | 1, 6x |
| Pass Breakups | 3 vs. West Virginia 9/3/17 |
| Forced Fumble | |
| Fumble Recovery | |

-umble Recovery

#31 BRANDON FACYSON

CB | 6-2 | 197 | Newnan, Ga. | Northgate Posted three solo tackles and a TFL vs. Duke (10/28). +Iad a tackle and a PBU at Boston College (10/7). Posted four tackles, 1.0 TFL and a pass breakup vs. Old Dominion (9/23)

•Tallied a tackle and a pass breakup vs. West Virginia (9/3). •2013 Third Team All-ACC

Tallied a career-high 10 tackles vs. Arkansas (12/29/16).

CAREER STATS

| YEAR | GP/GS | UA | Α | TTL | TFL-YDS | SCK-YDS | INT | BU | PD |
|--------|-------|----|----|-----|---------|---------|-----|----|----|
| 2013 | 12/9 | 20 | 7 | 27 | 2.0-8 | 0.0-0 | 5 | 8 | 13 |
| 2014 | 3/3 | 5 | 1 | 6 | 0.0-0 | 0.0-0 | 0 | 5 | 5 |
| 2015 | 13/10 | 20 | 11 | 31 | 1.0-1 | 0.0-0 | 0 | 10 | 10 |
| 2016 | 14/14 | 32 | 16 | 48 | 4.0-15 | 0.0-0 | 0 | 11 | 11 |
| 2017 | 8/6 | 9 | 5 | 14 | 2.0-5 | 0.0-0 | 0 | 3 | 3 |
| TOTALS | 50/42 | 86 | 40 | 126 | 9.0-29 | 0.0-0 | 5 | 37 | 42 |

CAREER HIGHS

| Tackles | 10 vs. Arkansas, 12/29/16 |
|------------------|-----------------------------|
| Tackles for Loss | 1.0, 8x |
| Sacks | |
| Interceptions | 2 at East Carolina, 9/14/13 |
| Pass Breakups | 4 vs. NC State, 10/9/15 |
| Forced Fumble | 1, 3x |
| Fumble Recovery | 1 at Georgia Tech, 9/26/13 |

#22 TERRELL EDMUNDS

S | 6-2 | 220 | R-Jr. | Danville, Va. | Dan River •Notched an interception and eight tackles vs. Duke (10/28). •Tallied eight tackles and 0.5 sacks vs. UNC (10/27). •Had seven tackles at Boston College (10/7). •Tied for the team lead with 10 tackles vs. Clemson (9/30). •Posted three tackles and a pass breakup at ECU (9/16). •Had his first career sack, 1.5 TFL, eight tackles and returned an INT 55 yards vs. Delaware (9/9). •Recorded seven tackles and two PBUs vs. WVU (9/3). •2016 Honorable Mention All-ACC (Coaches, ACSMA) •2016 All-ACC Team (ESPN.com)

VIRGINIA TECH HOKIES

Moved from rover to free safety in the spring.
Tied for third in the ACC in 2016 with four interceptions.
Older brother, Trey, played for Tech from 2013-15 and is currently with the New Orleans Saints and younger brother, Tremaine, is a junior linebacker for the Hokies.

CAREER STATS

| YEAR | GP/GS | UA | Α | TTL | TFL-YDS | SCK-YDS | INT | BU | PD |
|--------|-------|----|----|-----|---------|---------|-----|----|----|
| 2015 | 13/8 | 16 | 18 | 34 | 1.5-2 | 0.0-0 | 0 | 7 | 7 |
| 2016 | 14/13 | 45 | 44 | 89 | 2.5-4 | 0.0-0 | 4 | 3 | 7 |
| 2017 | 8/8 | 26 | 27 | 53 | 2.0-15 | 1.5-15 | 2 | 3 | 5 |
| TOTALS | 35/29 | 87 | 89 | 176 | 6.0-21 | 1.5-15 | 6 | 13 | 19 |

CAREER HIGHS

| Tackles | 14 at Duke, 11/5/16 |
|------------------|--|
| Tackles for Loss | 1.5 vs. Delaware, 9/9/17 |
| Sacks | 1.0 vs. Delaware, 9/9/17 |
| Interceptions | 1, 6x |
| Pass Breakups | 3 at Boston College, 10/31/15 |
| Forced Fumble | |
| Fumble Recovery | 1, 2x; last at North Carolina, 10/8/16 |

#6 MOOK REYNOLDS

DB | 6-0 | 191 | Jr. | Greensboro, N.C. | Northern Guilford •Racked up six tackles, 2.5 TFL, a forced fumble and a PBU vs. Duke (10/28).

Registered four tackles and 0.5 sacks vs. UNC (10/21).
Led the team with nine tackles at Boston College (10/7).
Had five tackles and 1.5 TFL vs. Clemson (9/30).
Finished with five tackles and had a game-high three quarterback hurries vs. Old Dominion (9/23).
Led the team with 10 tackles and 2.5 TFL at East

Carolina (9/16). •Had a sack and 11 tackles vs. Delaware (9/9).

•Registered six tackles and 0.5 TFL vs. WVU (9/3). •2016 ACC All-Bowl Team (ESPN)

•2016 Honorable Mention All-Bowl Team (AP)

CAREER STATS

| YEAR | GP/GS | UA | Α | TTL | TFL-YDS | SCK-YDS | INT | BU | PD |
|--------|-------|----|----|-----|---------|---------|-----|----|----|
| 2015 | 13/2 | 20 | 10 | 30 | 4.0-17 | 0.0-0 | 0 | 1 | 1 |
| 2016 | 14/13 | 36 | 28 | 64 | 9.5-44 | 2.0-19 | 2 | 6 | 8 |
| 2017 | 8/8 | 32 | 24 | 56 | 8.0-32 | 1.5-12 | 0 | 1 | 1 |
| TOTALS | 35/23 | 88 | 62 | 150 | 21.5-93 | 3.5-31 | 2 | 8 | 10 |

CAREER HIGHS

| Tackles | 11 vs. Delaware, 9/9/17 |
|------------------|-------------------------------|
| Tackles for Loss | 3.0 vs. Arkansas, 12/29/16 |
| Sacks | 2.0 vs. Arkansas, 12/29/16 |
| Interceptions | 1, 2x; last at Pitt, 10/27/16 |
| Pass Breakups | 2, 2x; last at Duke, 11/5/16 |
| Forced Fumble | 1, 2x; vs. Duke, 10/28/17 |
| Fumble Recovery | 1, 2x; last at ECU, 9/26/15 |

#21 REGGIE FLOYD

ROV | 6-0 | 218 | So. | Manassas, Va. | Stonewall Jackson •ACC Co-Defensive Back of the Week (10/23)

Had seven tackles, 1.0 TFL and a 69-yard INT return for a TD, his first career score, vs. North Carolina (10/21).
Had five tackles and a QB hurry at Boston College (10/7).
Tied for the team lead with 10 tackles vs. Clemson (9/30).

•Posted four tackles, 0.5 TFL and forced a fumble vs. Old Dominion (9/23).

Racked up a career-high 10 tackles vs. Delaware (9/9).
 Had five tackles and a PBU in his first career start vs.
 West Virginia (9/3).

CAREER STATS

| YEAR | GP/GS | UA | Α | TTL | TFL-YDS | SCK-YDS | INT | BU | PD |
|--------|-------|----|----|-----|---------|---------|-----|----|----|
| 2016 | 12/0 | 0 | 1 | 1 | 0.5-7 | 0.5-7 | 0 | 0 | 0 |
| 2017 | 8/8 | 25 | 23 | 48 | 1.5-4 | 0.0-0 | 1 | 1 | 2 |
| TOTALS | 20/8 | 25 | 24 | 49 | 2.0-11 | 0.5-7 | 1 | 1 | 2 |

CAREER HIGHS

| Tackles | 10, 2x; last vs. Clemson, 9/30/17 |
|------------------|-----------------------------------|
| Tackles for Loss | 1.0 vs. North Carolina, 10/21/17 |
| Sacks | 0.5 vs. East Carolina, 9/24/16 |
| Interceptions | 1 vs. North Carolina, 10/21/17 |
| Pass Breakups | 1 vs. West Virginia, 9/3/17 |

17 FOOTBALL GAME NOTES .

#20 DEON NEWSOME

DB | 5-11 | 200 | R-Sr. | Hampton, Va. | Hampton Blocked a punt vs. North Carolina (10/21). Posted his first career pass breakup vs. Clemson (9/30). Wore Frank Beamer's No. 25 vs. ODU (9/23).

·Has played on special teams the last two seasons and will play a key role as a DB in 2017.

•Had 19 carries for 93 yards and seven catches for 19 yards as a redshirt freshman.

CAREER STATS

| YEAR | GP/GS | UA | Α | TTL | TFL-YDS | SCK-YDS | INT | BU | PD |
|--------|-------|----|---|-----|---------|---------|-----|----|----|
| 2014 | 12/0 | 2 | 2 | 4 | 0.0-0 | 0.0-0 | 0 | 0 | 0 |
| 2015 | 6/0 | 1 | 0 | 1 | 0.0-0 | 0.0-0 | 0 | 0 | 0 |
| 2016 | 12/0 | 1 | 3 | 4 | 0.0-0 | 0.0-0 | 0 | 0 | 0 |
| 2017 | 8/0 | 2 | 2 | 4 | 0.0-0 | 0.0-0 | 0 | 1 | 1 |
| TOTALS | 38/0 | 6 | 7 | 13 | 0.0-0 | 0.0-0 | 0 | 1 | 1 |

CAREER HIGHS

| Tackles | 2 at Pitt, 10/16/14 |
|------------------|------------------------------|
| Tackles for Loss | |
| Interceptions | |
| Pass Breakups | 1 vs. Clemson, 9/30/17 |
| Forced Fumble | |
| Fumble Recovery | 1 at North Carolina, 10/4/14 |

#7 DEVON HUNTER

ROV | 6-0 | 216 | Fr. | Chesapeake, Va. | Indian River In on a tackle vs. North Carolina (10/21).

A five-star recruit as rated by Scout and a four-star by ESPN and 247Sports.

Rated as the No. 1 safety in the state by Scout and the No. 3 player in the state by ESPN and 247Sports. •First-team All-Atlantic Conference and second-team All-5A South Region pick at defensive back.

Selected to play in the U.S. Army All-American Bowl.

CAREER STATS

| YEAR | GP/GS | UA | Α | TTL | TFL-YDS | SCK-YDS | INT | BU | PD |
|------|-------|----|---|-----|---------|---------|-----|----|----|
| 2017 | 6/0 | 0 | 1 | 1 | 0.0-0 | 0.0-0 | 0 | 0 | 0 |

CAREER HIGHS

| 1 vs. North Carolina, 10/21/17 |
|--------------------------------|
| |
| |
| |
| |
| |

#17 DIVINE DEABLO

S | 6-3 | 210 | So. | Winston-Salem, N.C. | Mount Tabor Out for the season with a left foot fracture.

Notched his first career interception vs. Old Dominion (9/23).

Had 0.5 sacks and two pass breakups at East Carolina (9/16).

 Racked up six tackles, 1.0 TFL and a PBU in his first career game on defense vs. West Virginia (9/3). Registered four tackles and forced a fumble on special

teams as a true freshman Caught one pass for eight yards vs. East Carolina

(9/24/16).

CAREER STATS

| YEAR | GP/GS | UA | Α | TTL | TFL-YDS | SCK-YDS | INT | BU | PD |
|--------|-------|----|---|-----|---------|---------|-----|----|----|
| 2016 | 14/0 | 2 | 2 | 4 | 0.0-0 | 0.0-0 | 0 | 0 | 0 |
| 2017 | 4/0 | 6 | 2 | 8 | 1.5-6 | 0.5-6 | 1 | 3 | 4 |
| TOTALS | 18/0 | 8 | 4 | 12 | 1 5-6 | 0 5-6 | 1 | 3 | 4 |

CAREER HIGHS

| Tackles | 6 vs. West Virginia, 9/3/17 |
|------------------|-------------------------------|
| Tackles for Loss | 1.0 vs. West Virginia, 9/3/17 |
| Sacks | 0.5 at East Carolina, 9/16/17 |
| Interceptions | 1 vs. Old Dominion, 9/23/17 |
| Pass Breakups | 2 at East Carolina, 9/16/17 |
| Forced Fumble | 1 at Pitt, 10/27/16 |
| Fumble Recovery | |

#9 KHALIL LADER

ROV | 5-11 | 180 | R-Fr. | Stone Mountain, Ga. | IMG Academy Blocked a punt at Boston College (10/7). Redshirted as a true freshman.

Rated as a four-star recruit by ESPN Football Recruiting

and ranked the No. 26 cornerback in the country and the No. 61 player in the state as a high school senior.

CAREER STATS

| YEAR | GP/GS | UA | Α | TTL | TFL-YDS | SCK-YDS | INT | BU | PD |
|------|-------|----|---|-----|---------|---------|-----|----|----|
| 2017 | 8/0 | 1 | 1 | 2 | 1.5-1 | 0.0-0 | 0 | 0 | 0 |

CAREER HIGHS

| Tackles | 2 at East Carolina, 9/16/17 |
|------------------|-------------------------------|
| Tackles for Loss | 1.5 at East Carolina, 9/16/17 |
| Sacks | |
| Interceptions | |
| Pass Breakups | |

#26 JOVONN QUILLEN

CB | 6-0 | 187 | So. | Hampton, Va. | Hampton Tallied a tackle and a PBU vs. North Carolina (10/21). Appeared in 11 games as a true freshman. Made three tackles and recovered a fumble at Pitt (10/27).

CAREER STATS

| YEAR | GP/GS | UA | Α | TTL | TFL-YDS | SCK-YDS | INT | BU | PD |
|--------|-------|----|---|-----|---------|---------|-----|----|----|
| 2016 | 11/0 | 1 | 2 | 3 | 0.0-0 | 0.0-0 | 0 | 0 | 0 |
| 2017 | 6/0 | 1 | 1 | 2 | 0.0-0 | 0.0-0 | 0 | 1 | 1 |
| TOTALS | 17/0 | 2 | 3 | 5 | 0.0-0 | 0.0-0 | 0 | 1 | 1 |

CAREER HIGHS

| Tackles | 1, 5x; last vs. Duke, 10/28/17 |
|------------------|--------------------------------|
| Tackles for Loss | |
| Sacks | |
| Interceptions | |
| Passes Defended | 1 vs Duke 10/28/17 |

#28 BRYCE WATTS

CB | 6-0 | 167 | So. | Toms River, N.J. | Toms River North Posted a tackle vs. Duke (10/28). Had two tackles at East Carolina (9/16). Was listed as the top cornerback in the state of New Jersey and the fifth-best cornerback in the east region by Scout.com

2016 All-Group 5 first-team by NJ.com.

CAREER STATS

| YEAR | GP/GS | UA | Α | TTL | TFL-YDS | SCK-YDS | INT | BU | PD |
|--------|-------|----|---|-----|---------|---------|-----|----|----|
| 2017 | 8/0 | 3 | 1 | 4 | 0.0-0 | 0.0-0 | 0 | 1 | 1 |
| TOTALS | 8/0 | 3 | 1 | 4 | 0.0-0 | 0.0-0 | 0 | 1 | 1 |

CAREER HIGHS

| Tackles | 2 at East Carolina, 9/16/17 |
|------------------|-----------------------------|
| Tackles for Loss | |
| Sacks | |
| Interceptions | |
| Passes Defended | 1 vs Old Dominion 9/23/17 |

SPECIALISTS

#46 JOEY SLYE

K | 5-11 | 213 | Stafford, Va. | North Stafford Ranks third in the nation in touchbacks with Austin Seibert of Oklahoma (48) and behind Auburn's Daniel Carlson (49).

Has scored in 40 consecutive games, a program record. Went 3 for 3 on FGs, 2 for 2 on PATs and broke Shayne Graham's career points record at Boston College (10/7). Went 3 for 3 on FGs and 6 for 6 on PATs at East Carolina (9/16).

Broke Shayne Graham's career record at East Carolina with his 69th career FG.

Set a new career high with a 50-yard FG vs. Delaware (9/9)

2017 Lou Groza Award Watch List 2017 Wuerffel Trophy Nominee 2017 All-State Good Works Team 2016 First Team All-ACC (Coaches) 2016 Third Team All-ACC (ACSMA) 2016 Lou Groza Award Semifinalist 2015 Lou Groza Award Semifinalist

FIELD GOALS

| YEAR | GP | M-A | PCT. | 20-29 | 30-39 | 40-49 | 50+ | LNG | BLKD |
|-------|------|--------|------|-------|-------|-------|------|-----|------|
| 2014 | 13 | 20-28 | 71.4 | 10-10 | 6-8 | 4-6 | 0-4 | 49 | 2 |
| 2015 | 13 | 23-30 | 76.7 | 2-2 | 8-9 | 13-16 | 0-3 | 48 | 0 |
| 2016 | 13 | 20-27 | 74.1 | 12-12 | 7-8 | 1-6 | 0-1 | 47 | 1 |
| 2017 | 8 | 13-20 | 65.0 | 5-6 | 6-8 | 1-4 | 1-2 | 50 | 1 |
| TOTAL | S 48 | 76-105 | 72.4 | 29-30 | 27-33 | 19-32 | 1-10 | 50 | 4 |

EXTRA POINTS

| YEAR | M-A | POINTS |
|--------|---------|--------|
| 2014 | 33-34 | 93 |
| 2015 | 41-42 | 110 |
| 2016 | 58-59 | 118 |
| 2017 | 32-32 | 71 |
| TOTALS | 164-167 | 392 |

CAREER HIGHS

| in an o | |
|---|-----|
| 6 at Pitt, 10/27 | /16 |
| oted 6 at Pitt, 10/27 | /16 |
| G 50 vs. Delaware, 9/9 | /17 |
| ttempt 67 vs. Duke, 10/24 | /15 |
| e 7, 5x; last vs. North Carolina, 10/21 | /17 |
| ttempt 67 vs. Duke, 10/24 | /1 |

VIRGINIA TECH RECORD BOOK

| Career Field Goals | | |
|--------------------|---------|-----|
| Name | Years | FGs |
| 1. Joey Slye | 2014- | 76 |
| 2. Shayne Graham | 1996-99 | 68 |
| 3. Brandon Pace | 2003-06 | 58 |

Career Points

| Name | Years | Points |
|-----------------------------------|---------|--------|
| 1. Joey Siye | 2014- | 392 |
| 2. Shayne Graham, K | 1996-99 | 371 |
| Lee Suggs, RB | 1999-02 | 336 |

ACC

| Scoring | |
|------------------------|--------|
| Name | Points |
| 1. Lamar Jackson, LOU | 84 |
| 2. TaQuon Marshall, GT | 72 |
| 3. Joey Slye, VT | 71 |
| Cole Murphy, SU | 71 |
| 4. Creque Blanton, LOU | 70 |

#91 OSCAR BRADBURN

P | 6-1 | 202 | Sydney, Australia | Sydney Secondary Opponents have only four punt return yards this

season, ranking fifth in the Power Five. Placed four of his five punts inside the 10-yard line vs. Duke (10/28).

Punted four balls I-20 and averaged 44.3 yards per punt vs. North Carolina (10/21).

Placed three punts inside the 20 and averaged 43.9 yards per punt at Boston College (10/7).

Averaged 40+ yards per punt for the third-straight game at East Carolina (9/16).

Averaged 45.6 yards per punt and placed two punts inside the 20 yard line vs. Delaware (9/9).

Placed three punts inside the 20-yard line and averaged 46.5 yards per punt playing in his first American rules football game vs. West Virginia (9/3)

Attended the Blackwattle Bay us of Sydney Secondary

College.

Played Australian Rules Football for Sydney Swans Academy.

•Trained at Pro Kick Australia, a training facility in Melbourne that produced two of the three finalists for the 2016 Ray Guy Award.

CAREER STATS

| YEAR | GP | NO. | YDS | AVG | LNG | ΤВ | FC | 120 | 50+ |
|------|----|-----|------|------|-----|----|----|-----|-----|
| 2017 | 8 | 40 | 1731 | 43.3 | 54 | 3 | 19 | 17 | 9 |

CAREER HIGHS

| CAREER HIGHS | |
|-----------------|--------------------------------|
| Punts | 8 vs. West Virginia, 9/3/17 |
| Punting Yards | 372 vs. West Virginia, 9/3/17 |
| Punting Average | 46.5 vs. West Virginia, 9/3/17 |
| | |



🗊 @VT_Football 🚺 @HokiesFB 👤 HokieSports 🌠 hokiesports

VIRGINIA TECH HOKIES

THE LAST TIME

TEAM

| Scored 90+ points | 99, vs. Emory & Henry (11/22/19) |
|-------------------------------------|---|
| Scored 80-89 points | 86, vs. Roanoke College (9/30/1905) |
| Scored 70-79 points | 77, vs. Akron (10/14/95) |
| Scored 60-69 points | 64, at ECU (9/16/17) |
| Scored 50-59 points | 59, vs North Carolina (10/21/17) |
| Scored 40-49 points | 49, vs. Boston College (9/17/16) |
| Back-to-back 40+ games | vs. BC (49), vs. ECU (54), 2016 |
| Three straight 40+ games at NCS | SU (41), vs. CMU (45), vs. WF (52), 2010 |
| Four straight 40+ gamesNCSU (4 | 1), CMU (45), WF (52), Duke (44), 2010 |
| Rushed for 500+ yards | 500, at Pittsburgh (9/11/93) |
| Rushed for 400-499 yards | 444, vs. Marshall (9/12/09) |
| Rushed for 300-399 yards | 308, vs. Western Michigan (9/27/14) |
| Rushed for 200-299 yards | 202, vs North Carolina (10/21/17) |
| Passed for 500+ yards | 504, at Syracuse (11/09/02) |
| Passed for 400-499 yards | 406, at Pittsburgh (10/27/16) |
| Passed for 300-399 yards | 322, vs. Boston College (10/07/17) |
| Passed for 200-299 yards | 200, vs. Duke (10/28/17) |
| Rushed/Passed for 200+ yards | 675, at ECU (9/16/17) |
| | 287 rush, 388 pass |
| Had 600+ yards in total offense | 675, at ECU (9/16/17) |
| Had 500-599 yards in total offens | e 582, vs. ODU (9/23/17) |
| Scored on first offensive play | vs. Appalachian State, 2011 |
| | David Wilson, 20-yard run |
| Won on final offensive play | vs. Virginia (11/24/12) |
| | Cody Journell 29 yd FG |
| Lost on final offensive play | North Carolina (11/21/15) |
| Quinshad Day | vis 5-yd pass from Marquise Williams (OT) |
| Won in overtime | 29-21, vs. Marshall (11/21/13) |
| Lost in overtime | 30-27 (OT), vs. North Carolina (11/21/15) |
| Recorded a safety | vs. East Carolina (9/24/16) |
| Recorded two defensive TDs | vs North Carolina (10/21/17) |
| Zero punts in a game | vs. James Madison (9/11/10) |
| Zero sacks allowed in a game | vs. East Carolina (9/24/16) |
| Recorded a shutout | vs. Boston College (9/17/16) |
| Held opp. to 0 yards or less rushin | ng -15, vs. Florida State (11/08/12) |
| Blocked two kicks in a game | vs. East Carolina (9/24/16) |
| Scored special teams TD | vs North Carolina (10/21/17) |
| 0 1 1 (1 0 1 1) | TD North Concline (40/04/47) |
| Scored defensive & special teams | TD vs North Carolina (10/21/17) |

INDIVIDUAL

| | 253, Darren Evans, vs. Maryland (11/06/08) |
|-------------------------------|---|
| Rushed for 150-199 yards | 157, J.C. Coleman, vs. Cincinnati (12/27/14) |
| Two players rushed for 100 ya | ards NC State (10/02/10) |
| (Da | arren Evans, 160 yds. & Tyrod Taylor, 121 yds.) |
| Three players rushed for 100 | yards at South Carolina (10/12/74) |
| Phil Rogers (120 | 0), Roscoe Coles (111) & George Heath (104) |
| Had 40+ carries 42 | P, Cyrus Lawrence, vs. Memphis St. (10/03/81) |
| Had 30-39 carries 33, T | ravon McMillian, at Boston College (10/31/15) |
| Had 20-29 carries | 22, Jerod Evans, vs. Arkansas (12/29/16) |
| Had two players with 20+ car | rries Logan Thomas (23) & |
| | Trey Edmunds (22) vs. Marshall (9/21/13) |
| Rushed for 6 TDs | Tommy Francisco, vs. VMI (11/24/66) |
| Rushed for 5 TDs | Lee Suggs, at UCF (11/11/00) |
| Rushed for 4 TDs | Trey Edmunds, at Miami (11/09/13) |
| Rushed for 3 TDs | David Wilson, vs. Appalachian State (9/03/11) |
| Rushed for 2 TDs | Jerod Evans vs. Arkansas (12/29/16) |
| Passed for 500+ yards | 504, Bryan Randall, at Syracuse (11/09/02) |
| Passed for 300-499 yards | 322, Josh Jackson at BC (10/07/17) |
| Passed for 200-299 yards | 251, Josh Jackson vs. Clemson (9/30/17) |
| Two QBs each pass for 100+ | - yards vs. Appalachian State (9/03/11) |
| (L | ogan Thomas, 149 yds. & Mark Leal, 113 yds.) |
| | |

| Passed for 5 TDs | Josh Jackson, at ECU (9/16/17) |
|-----------------------------|--|
| Passed for 4 TDs | Jerod Evans, vs. Liberty (9/03/16) |
| Passed for 3 TDs Josl | Jackson, 202, vs North Carolina (10/21/17) |
| Passed for 2 TDs | Josh Jackson, vs. Delaware (9/09/17) |
| Two QBs with 2 TD passes | apiece Logan Thomas and Mark Leal |
| | vs. Appalachian State (9/03/11) |
| Had 50+ pass attempts | 56, Michael Brewer, vs. East Carolina (9/13/14) |
| Had 40-49 pass attempts | 44, Josh Jackson vs. Clemson (9/30/17) |
| Had 30-39 pass attempts | 30, Josh Jackson, at BC (10/07/17) |
| Had 20-29 pass attempts | 20, Josh Jackson, 202, vs UNC (10/21/17) |
| Had 30+ pass completions | |
| Had 20-29 pass completio | , , , , , |
| QB rush/pass for 100 yard | |
| 1 | (101 rush, 214 pass) |
| Had 10+ receptions | 14, Cam Phillips, at ECU (9/16/17) |
| Had 250+ yards receiving | 279, Ernest Wilford, at Syracuse (11/09/02) |
| Had 200-249 yards receivi | |
| Had 100+ yards receiving | 139, Sean Savoy, at BC (10/07/17) |
| Three players with 100+ re | |
| 1 3 | I (143), Bucky Hodges (145), Cam Phillips (109) |
| Had 4 TD receptions | Ernest Wilford at Syracuse (11/09/02) |
| Had 3 TD receptions | Bucky Hodges, vs. Duke (4 OT) (10/24/15) |
| Had 2 TD receptions | Steven Peoples, vs. ODU (9/23/17) |
| Intercepted 3 passes | Kendall Fuller, vs. Duke (10/26/13) |
| Intercepted 2 passes | Greg Stroman, vs. Liberty (9/03/16) |
| Returned a KO for TD | Demitri Knowles, at North Carolina (10/06/12) |
| | Greg Stroman, vs North Carolina (10/21/17) |
| Returned an INT for TD | Reggie Floyd, vs North Carolina (10/21/17) |
| Returned a fumble for TD | Ricky Walker, vs North Carolina (10/21/17) |
| Returned blocked punt for | |
| Returned blocked FG for T | , , , |
| Returned blocked PAT for 2 | , , , |
| Blocked an extra point | Dadi Nicolas, vs. Miami (10/23/14) |
| Blocked a FG | Tim Settle, at ECU (9/16/17) |
| Blocked a punt De | on Newsome, vs North Carolina (10/21/17) |
| Scored a def. and special t | |
| VS. | Arkansas St. (8/25/02) (49-yd. INT & 69-yd. PR) |
| Returned two punts for TD | |
| | vs. Syracuse (10/11/03) (58 & 60 yds.) |
| Successful 2-point converse | |
| | Travon McMillian, rush |
| Made 6 FGs | Joey Slye, at Pittsburgh (10/27/16) |
| Made 5 FGs | Chris Kinzer, vs. Vanderbilt (11/15/86) |
| Made 4 FGs | Joey Slye, at Boston College (10/31/15) |
| Made 3 FGs | Joey Slye, at Boston College (10/07/17) |
| Kicked a 60+ FG 6 | 1, Wayne Latimer, vs. Florida State (10/11/1975) |
| Kicked a 50-59 FG | 50, Joey Slye vs. Delaware (9/09/17) |
| Kicked a 40-49 FG | 47, Joey Slye, vs. Miami (10/20/16) |
| Kicked two 40+ yards FGs | in one game Joey Slye, at Virginia (11/28/15) |
| Kicked a 70+ punt | 75, Michael Branthover, at Duke (10/29/11) |
| Kicked a 60-69 punt | 60, Mitchell Ludwig, vs. Clemson (12/03/16) |



17 FOOTBALL GAME NOTES THE LAST TIME - OPPONENT

ΤΕΔΜ

Scored 70+ points Scored 60-69 points Scored 50-59 points Scored 40-49 points

Rushed for 500+ yards Rushed for 400-499 yards Rushed for 300-399 yards Rushed for 200-299 yards Had 50-99 yards rushing Had FEWER than 50 yards rushing

Passed for 500+ yards Passed for 400-499 yards Had 50-99 yards passing Had FEWER than 50 yards passing

Had 800+ yards in total offense Had 700-799 yards in total offense Had 600-699 yards in total offense Had 500-599 yards in total offense Recorded a safety Recorded a defensive TD Shut out Tech Blocked two kicks in a game Scored a special teams TD Scored defensive & special teams TD

Rushed for 200+ yards Rushed for 150-199 yards 169, James Summers, East Carolina (9/26/15) Rushed for 100-149 yards 106, Justin Crawford vs. WVU (9/03/17) Two players rushed for 100 yards vs. Georgia Tech (11/12/16) Marcus Marshall (143) & Matthew Jordan (142) Three players rushed for 100 yards NEVER 44, Paul Palmer, Temple (10/18/86) Had 40+ carries Had 35-39 carries 38, Derrick Knight, Boston College (11/22/03) Rushed for 6 TDs Willis McGahee, Miami (12/07/02) Rushed for 5 TDs NEVER Chris Brantley, Rutgers (10/31/92) Rushed for 4 TDs Rushed for 3 TDs James Connor, at Pittsburgh (10/27/16) Rushed for 2 TDs Deshaun Watson, vs. Clemson (12/03/16) Passed for 500+ yards NEVER 427, Shane Carden, East Carolina (9/13/14) Passed for 400-499 yards Passed for 300-399 yards 371, Will Grier vs. West Virginia (9/03/17) Passed for 5 TDs NEVER Passed for 4 TDs Thomas Sirk, Duke (4 OT) (10/29/11) Passed for 3 TDs Had 50+ pass attempts 53, Will Grier vs. West Virginia (9/03/17) Had 40-49 pass attempts 44, Dane Evans, Tulsa (12/26/15) Had 30-39 pass attempts 30, Anthony Brown, at BC (10/07/17) 31, Will Grier vs. West Virginia (9/03/17) Had 30+ pass completions Had 20-29 pass comps 23, Deshaun Watson, vs. Clemson (12/03/16) QB rush/pass for 100 yards Eric Dungey, at Syracuse (10/15/16)

Had 11+ receptions 13, Gary Jennings Jr., vs. West Virginia (9/03/17) Had 250+ yards receiving NEVER Had 200-249 yards receiving 224, Cam Worthy, East Carolina (9/13/14)

Had 100+ yards receiving

77, Alabama (10/27/73) 66, Washington & Lee (11/03/51) 52, Tulsa (12/26/15) 42, vs. Clemson (12/03/16)

748, Alabama (10/27/73) 461, Alabama (11/18/72) 309, vs. Georgia Tech (11/12/16) 271, vs. West Virginia (9/03/17) 54, vs North Carolina (10/21/17) 46, vs. Arkansas (12/29/16)

NEVER 450, at Syracuse (10/15/16) 85. vs. ODU (9/23/17) 34, vs. Georgia Tech (11/12/16)

833, Alabama (10/27/73) NEVER 604, Syracuse (11/09/02) 592, vs. West Virginia (9/03/17) Boston College [2] (10/18/08) vs. Clemson (9/30/17) Cincinnati (9/16/95) Duke (9/16/06) Alabama (8/31/13) Alabama (8/31/13)

249, Duke Johnson, Miami (10/23/14)

Will Grier vs. West Virginia (9/03/17)

311 yds passing, 109 yds rushing

107, Trevon Brown, at ECU (9/16/17)

| Two players w/100+ yar | ds receiving | at Syracuse (10/15/16) |
|---------------------------|------------------|-------------------------------------|
| | Ervin I | Phillips, 139 & Brisley Estime, 131 |
| Had 4 TD receptions | C | Chris Brantley, Rutgers (10/31/92) |
| Had 3 TD receptions | | Coby Fleener, Stanford (1/03/11) |
| Had 2 TD receptions | David Stills | s V, vs. West Virginia (9/03/17) |
| Intercepted 3 passes | Aaror | n Beasley, West Virginia (9/22/94) |
| Intercepted 2 passes | Cordrea Tankersl | ey, vs. Clemson, 2016 (12/03/16) |
| | | |
| Returned a KO for TD | С | hristion Jones, Alabama (8/31/13) |
| Returned punt for TD | V | /illiam Likely, Maryland (11/16/13) |
| Returned an INT for TD | Dorian O | 'Daniel, vs. Clemson (9/30/17) |
| Returned/recovered a fun | mble for TD | Alpha Jalloh, vs. Liberty (9/03/16) |
| Returned blocked punt for | or TD | T.J. Lee, East Carolina (8/30/08) |
| Returned blocked FG for | ' TD | NEVER |
| Returned blocked PAT for | or 2 pts Nigel E | Bradham, Florida State (12/04/10) |
| Blocked an extra point | | Ash, Western Michigan (9/27/14) |
| Blocked a FG | Nasir Ad | Iderley, vs. Delaware (9/09/17) |
| Blocked a punt | | Gabriel Terry, Miami (11/1/2012) |
| 2-point conversion | | at Pittsburgh (10/27/16) |
| | Nathar | n Peterman pass to James Conner |
| Made 6 FGs | | NEVER |
| Made 5 FGs | | Alex Henery, Nebraska (9/19/09) |
| Made 4 FGs | | Will Snyderwine, Duke (9/19/09) |
| Made 3 FGs | Harrison Bu | tker, vs. Georgia Tech (11/12/16) |
| Kicked a 60+ FG | | NEVER |
| Kicked a 50-59 FG | 51, Col | e Murphy, at Syracuse (10/15/16) |
| Kicked two 50+ FGs | | 53, Ross Martin, Duke (10/26/13) |
| Kicked a 40-49 FG | , | tker, vs. Georgia Tech (11/12/16) |
| Kicked a 70+ punt | | Alex Henery, Nebraska (9/19/09) |
| Kicked a 60-69 punt | 67, Nicho | blas Conte, vs. Virginia (11/26/16) |
| | | |

TURNOVERS THE LAST TIME TECH...

| Lost two fumbles | at North Carolina (10/08/16) |
|---------------------------|---|
| Lost three fumbles | vs. Miami (10/23/14) |
| Lost four fumbles | vs. Liberty (9/03/16) |
| Lost five or more fumbles | 5, vs. Tennessee (9/10/16) |
| Threw three interceptions | at Miami, Brenden Motley (10/17/15) |
| Threw four interceptions | Logan Thomas vs. Duke (10/26/13) |
| Threw five interceptions | Maurice DeShazo vs. Virginia (11/19/94) |

7, vs. Florida St. (10/10/59)

Threw six or more interceptions

THE LAST TIME AN OPPONENT...

| Lost two fumbles | at ECU (9/16/17) |
|---------------------------------|--------------------------------|
| Lost three fumbles | North Carolina (OT) (11/21/15) |
| Lost four fumbles | Arkansas St. (8/25/02) |
| Lost five or more fumbles | 5, Clemson (9/14/85) |
| Threw three interceptions | Arkansas (12/29/16) |
| Threw four interceptions | Duke (10/26/13) |
| Threw five interceptions | Georgia Tech (11/1/07) |
| Threw six or more interceptions | 6, Rutgers (11/21/98) |

🕼 🗗 @HokiesFB 💁 HokieSports 📭 hokiesports

_VIRGINIA TECH HOKIES

| | | | <u>ACC</u> : 3-1 | Н | OME: | 4-1 | AWAY: 2-0 | NEU | TRAL: 1-0 |
|-----------|---|---|--|---|--|--|--|---|---|
| HEDUL | E & RESULTS | | | | | | | | |
| VT (RANK) | OPPONENT (RANK) | TV | LOCATION | TIME/RESULT | ATTEND. | TOP RUSHER | TOP PASSER | TOP RECEIVER | TOP TACKLER |
| #21/22 | vs. (22/20) West Virginia | ABC | FedExField, Landover, Md. | W, 31-24 | 67,489 | Josh Jackson (11-101-1) | Josh Jackson (15-26-235-1) | Cam Phillips (7-138-1) | Andrew Motuapuaka (12) |
| #18/18 | Delaware | ACC NETWORK EXTRA | Blacksburg, Va. | W, 27-0 | 65,526 | Jalen Holston (8-32-0) | Josh Jackson (16-28-222-2) | Cam Phillips (6-90-1) | Tremaine Edmunds (14) |
| #16/16 | at East Carolina | CBS SN | Greenville, N.C. | W, 64-17 | 43,776 | Travon McMillian (11-72-0) | Josh Jackson (24-31-372-5) | Cam Phillips (14-189-3) | Mook Reynolds (10) |
| #13/13 | Old Dominion | ACC NETWORK EXTRA | Blacksburg, Va. | W, 38-0 | 65,632 | Coleman Fox (11-66-0) | Josh Jackson (20-30-298-3) | Cam Phillips (7-108-0) | Tremaine Edmunds (6) |
| #12/12 | (2/2) Clemson* | ABC | Blacksburg, Va. | L, 17-31 | 65,632 | Coleman Fox (5-39-0) | Josh Jackson (29-44-251-1) | Cam Phillips (7-74-1) | Terrell Edmunds/Reggie Floyd (10) |
| #16/19 | at Boston College* | ESPN2 | Chestnut Hill, Mass. | W, 23-10 | 32,057 | Travon McMillian (17-89-1) | Josh Jackson (22-33-322-1) | Sam Savoy (9-139-1) | Mook Reynolds (9) |
| #14/14 | North Carolina* (HC) | ESPN2 | Blacksburg, Va. | W, 59-7 | 65,632 | Coleman Fox (7-59-0) | Josh Jackson (10-20-132-3) | Cam Phillips (5-49-1) | Andrew Motuapuaka (9) |
| #13/13 | Duke* | ACC NETWORK | Blacksburg, Va. | W, 24-3 | 60,914 | Deshawn McClease (15-75-1) | Josh Jackson (13-27-200-1) | Cam Phillips (4-35-1) | Tremaine Edmunds (10) |
| #13/13 | at Miami* | ABC | Miami Gardens, Fla. | 8 PM | | | | | |
| | at Georgia Tech* | TBA | Atlanta, Ga. | TBA | | | | | |
| | Pitt* | TBA | Blacksburg, Va. | TBA | | | | | |
| | at Virginia* | TBA | Charlottesville, Va. | TBA | | | | | |
| | ACC Championship | TBA | Bank of America Stadium | TBA | | | | | |
| | VER4 HEDULI VT (RANK) #121/22 #18/18 #16/16 #13/13 #12/12 #16/19 #14/14 #13/13 #13/13 | #21/22 vs. (22/20) West Virginia #18/18 Delaware #16/16 at East Carolina #13/13 Old Dominion #12/12 (2/2) Clemson* #16/19 at Boston College* #14/14 North Carolina* (HC) #13/13 Duke* #13/13 at Miami* at Georgia Tech* Pitt* at Virginia* ACC Championship | VERALL: 7-1 HEDULE & RESULTS VT (RANK) OPPONENT (RANK) TV #21/22 vs. (22/20) West Virginia ABC #18/18 Delaware ACCNETWORKETTRA #16/16 at East Carolina CBS SN #13/13 Old Dominion ACCNETWORKETTRA #16/16 at East Carolina CBS SN #13/13 Old Dominion ACCNETWORKETTRA #16/19 at Boston College* ESPN2 #14/14 North Carolina* (HC) ESPN2 #13/13 Duke* ACC NETWORK #13/13 Duke* ABC at Georgia Tech* TBA Pitt* TBA ACC Championship TBA | VERALL: 7-1 VICATION HEDULE & RESULTS VI (RANK) V LOCATION #21/22 vs. (22/20) West Virginia ABC FedExField, Landover, Md. #18/18 Delaware ACCNETWORKETRA Blacksburg, Va. #16/16 at East Carolina CBS SN Greenville, N.C. #13/13 Old Dominion ACNETWORKETRA Blacksburg, Va. #12/12 (2/2) Clemson* ABC Blacksburg, Va. #16/19 at Boston College* ESPN2 Chestrut Hill, Mass. #14/14 North Carolina*(HC) ESPN2 Blacksburg, Va. #13/13 Duke* ACC NETWORK Blacksburg, Va. #13/13 at Georgia Tech* TBA Atlanta, Ga. Pitt* TBA Blacksburg, Va. at Virginia* | VERALL: 7-1 VI LOCATION TIME/RESULT #EDULE & RESULTS VI (RANK) V LOCATION TIME/RESULT #21/22 vs. (22/20) West Virginia ABC FedExField, Landover, Md. W, 31-24 #18/18 Delaware ACNETWORKETTRA Blacksburg, Va. W, 27-0 #16/16 at East Carolina CBS SN Greenville, N.C. W, 64-17 #13/13 Old Dominion ACNETWORKETTRA Blacksburg, Va. L, 17-31 #16/19 at Boston College* ESPN2 Chestrut Hill, Mass. W, 23-10 #14/14 North Carolina" (HC) ESPN2 Delaxeurg, Va. W, 59-7 #13/13 Duke* ACC NETWORK Blacksburg, Va. W, 24-3 #13/13 Duke* ACC NETWORK Blacksburg, Va. W, 24-3 #13/13 at Mami* ABC Mami Gardens, Fla. 8 PM at Georgia Tech* TBA Atlanta, Ga. TBA #13/13 at Wirginia* TBA Chardtresville, Va. TBA Atlottisville Ya. TBA | VERALL: 7-1 MCC: 3-1 HOME: HEDULE & RESULTS ¥21/22 vs. (22/20) West Virginia ABC FedExField, Landover, Md. W, 31-24 67,489 ¥18/18 Delaware ACCNETWORK ETRA Blacksburg, Va. W, 27-0 65,526 #16/16 at East Carolina CBS SN Greenville, N.C. W, 64-17 43,776 #13/13 Old Dominion ACCNETWORK ETRA Blacksburg, Va. L, 17-31 65,632 #16/19 at Boston College* ESPN2 Chestnut Hill, Mass. W, 23-0 65,632 #13/13 Duke* ACC NETWORK ETRA Blacksburg, Va. L, 17-31 65,632 #16/19 at Boston College* ESPN2 Chestnut Hill, Mass. W, 23-10 32,057 #13/13 Duke* ACC NETWORK Blacksburg, Va. W, 59-7 65,632 #13/13 Duke* ACC NETWORK Blacksburg, Va. W, 24-3 60,914 #13/13 at Miami* ABC Miami Gardens, Fla. 8 PM at Georgia Tech* TBA Atlanta, Ga. <td>VERALL: 7-1 MCC: 3-1 HOME: 4-1 HEDULE & RESULTS VI (RANK) V LOCATION TIME/RESULT ATTEND. TOP RUSHER #21/22 vs. (22/20) West Virginia ABC FedExField, Landover, Md. W, 31-24 67,489 Josh Jackson (11-101-1) #18/18 Delaware ACCNETWORKETRA Blacksburg, Va. W, 27-0 65,526 Jalen Holston (6:32-0) #16/16 at East Carolina CBS SN Greenville, N.C. W, 64-17 43,776 Travon McMillian (11-72-0) #13/13 Old Dominion ACCNETWORKETRA Blacksburg, Va. L, 17-31 65,632 Coleman Fox (11-66-0) #12/12 (2/2) Clemson* ABC ESPN2 Chestnut Hill, Mass. W, 23-10 32,057 Travon McMillian (11-78-9-1) #14/14 North Carolina* (HC) ESPN2 Blacksburg, Va. W, 59-7 65,632 Coleman Fox (7-59-0) #13/13 Duke* ACC NETWORK KTMR Blacksburg, Va. W, 24-3 60,914 Deshawn McClease (15-75-1) #13/13 at Miami* ABC Miami Gardens, Fla.</td> <td>VERALL: 7-1 MCC: 3-1 HOME: 4-1 AWAY: 2-0 HEDULE & RESULTS YT (RANK) V LOCATION TIME/RESULT ATTEND. TOP RUSHER TOP PASSER #21/22 vs. (22/20) West Virginia ABC FedExField, Landover, Md. W, 31-24 67,489 Josh Jackson (11-101-1) Josh Jackson (15-26-235-1) #18/18 Delaware ACNETWORKETTRA Blacksburg, Va. W, 27-0 65,526 Jalen Holston (8-32-0) Josh Jackson (16-28-222-2) #16/16 at East Carolina CBS SN Greenville, N.C. W, 64-17 43,776 Travon McMillian (11-72-0) Josh Jackson (24-31-372-5) #13/13 Old Dominion ACXETWORKETTRA Blacksburg, Va. L, 17-31 65,632 Coleman Fox (15-69-0) Josh Jackson (20-30-298-3) #12/12 (2/2) Clemson* ABC Blacksburg, Va. L, 17-31 65,632 Coleman Fox (5-39-0) Josh Jackson (20-30-298-3) #12/12 (2/2) Clemson* ABC Blacksburg, Va. W, 23-10 32,057 Travon McMillian (17-89-1) Josh Jackson (20-30-293-924-92-1) #14/14 North Ca</td> <td>VERALL: 7-1 MCC: 3-1 HOME: 4-1 AVVAY: 2-0 NEU HOME: 4-1 AVVAY: 2-0 NEU HEDULE & RESULTS Y1 (RANK) V LOCATION TIME/RESULT ATTEND. TOP RUSHER TOP PASSER OP PACEIVER #21/22 vs. (22/20) West Virginia ABC FedExField, Landover, Md. W, 31-24 67,489 Josh Jackson (11-101-1) Josh Jackson (15-26-235-1) Cam Philips (7-138-1) #18/18 Delaware ACCIETWORK DTR Blacksburg, Va. W, 27-0 65,526 Jalen Holston (6-32-0) Josh Jackson (16-28-232-2) Cam Philips (7-138-1) #16/16 at East Carolina CBS SN Greenville, N.C. W, 64-17 43,776 Travon McMillian (11-72-0) Josh Jackson (20-30-298-8) Cam Philips (7-108-0) #13/13 Old Dominion ACCIETWORK DTR Blacksburg, Va. L, 17-31 65,632 Coleman Fox (5-39-0) Josh Jackson (10-20-32-3) Cam Philips (7-108-0) #14/14 North Carolina" (HC) ESPN2 Chestnut Hill, Mass. W, 23-10 32,057 Travon McMillian (17-89-1) Josh</td> | VERALL: 7-1 MCC: 3-1 HOME: 4-1 HEDULE & RESULTS VI (RANK) V LOCATION TIME/RESULT ATTEND. TOP RUSHER #21/22 vs. (22/20) West Virginia ABC FedExField, Landover, Md. W, 31-24 67,489 Josh Jackson (11-101-1) #18/18 Delaware ACCNETWORKETRA Blacksburg, Va. W, 27-0 65,526 Jalen Holston (6:32-0) #16/16 at East Carolina CBS SN Greenville, N.C. W, 64-17 43,776 Travon McMillian (11-72-0) #13/13 Old Dominion ACCNETWORKETRA Blacksburg, Va. L, 17-31 65,632 Coleman Fox (11-66-0) #12/12 (2/2) Clemson* ABC ESPN2 Chestnut Hill, Mass. W, 23-10 32,057 Travon McMillian (11-78-9-1) #14/14 North Carolina* (HC) ESPN2 Blacksburg, Va. W, 59-7 65,632 Coleman Fox (7-59-0) #13/13 Duke* ACC NETWORK KTMR Blacksburg, Va. W, 24-3 60,914 Deshawn McClease (15-75-1) #13/13 at Miami* ABC Miami Gardens, Fla. | VERALL: 7-1 MCC: 3-1 HOME: 4-1 AWAY: 2-0 HEDULE & RESULTS YT (RANK) V LOCATION TIME/RESULT ATTEND. TOP RUSHER TOP PASSER #21/22 vs. (22/20) West Virginia ABC FedExField, Landover, Md. W, 31-24 67,489 Josh Jackson (11-101-1) Josh Jackson (15-26-235-1) #18/18 Delaware ACNETWORKETTRA Blacksburg, Va. W, 27-0 65,526 Jalen Holston (8-32-0) Josh Jackson (16-28-222-2) #16/16 at East Carolina CBS SN Greenville, N.C. W, 64-17 43,776 Travon McMillian (11-72-0) Josh Jackson (24-31-372-5) #13/13 Old Dominion ACXETWORKETTRA Blacksburg, Va. L, 17-31 65,632 Coleman Fox (15-69-0) Josh Jackson (20-30-298-3) #12/12 (2/2) Clemson* ABC Blacksburg, Va. L, 17-31 65,632 Coleman Fox (5-39-0) Josh Jackson (20-30-298-3) #12/12 (2/2) Clemson* ABC Blacksburg, Va. W, 23-10 32,057 Travon McMillian (17-89-1) Josh Jackson (20-30-293-924-92-1) #14/14 North Ca | VERALL: 7-1 MCC: 3-1 HOME: 4-1 AVVAY: 2-0 NEU HOME: 4-1 AVVAY: 2-0 NEU HEDULE & RESULTS Y1 (RANK) V LOCATION TIME/RESULT ATTEND. TOP RUSHER TOP PASSER OP PACEIVER #21/22 vs. (22/20) West Virginia ABC FedExField, Landover, Md. W, 31-24 67,489 Josh Jackson (11-101-1) Josh Jackson (15-26-235-1) Cam Philips (7-138-1) #18/18 Delaware ACCIETWORK DTR Blacksburg, Va. W, 27-0 65,526 Jalen Holston (6-32-0) Josh Jackson (16-28-232-2) Cam Philips (7-138-1) #16/16 at East Carolina CBS SN Greenville, N.C. W, 64-17 43,776 Travon McMillian (11-72-0) Josh Jackson (20-30-298-8) Cam Philips (7-108-0) #13/13 Old Dominion ACCIETWORK DTR Blacksburg, Va. L, 17-31 65,632 Coleman Fox (5-39-0) Josh Jackson (10-20-32-3) Cam Philips (7-108-0) #14/14 North Carolina" (HC) ESPN2 Chestnut Hill, Mass. W, 23-10 32,057 Travon McMillian (17-89-1) Josh |

Rankings listed (AP/USA Today/CFB Ranking) HC - Homecoming * - ACC Game

TEAM STATISTICS

| TEAM STATISTICS | HOKIES | OPPONENT |
|--|----------------------|-----------------|
| SCORING | 283 | 92 |
| Points Per Game | 35.4 | 11.5 |
| Points Off Turnovers | 51 | 11.0 |
| FIRST DOWNS | 183 | 111 |
| Rushing | 75 | 49 |
| Passing | 94 | 52 |
| Penalty | 14 | 10 |
| RUSHING YARDAGE | 1440 | 886 |
| Yards gained rushing | 1585 | 1157 |
| Yards lost rushing | 145 | 271 |
| Rushing Attempts | 362 | 289 |
| Average Per Rush | 4.0 | 3.1 |
| Average Per Game | 180.0 | 110.8 |
| TDs Rushing | 13 | 2 |
| PASSING YARDAGE | 2132 | 1390 |
| Comp-Att-Int | 157-254-4 | 102-227-7 |
| Average Per Pass | 8.4 | 6.1 |
| Average Per Catch | 13.6 | 13.6 |
| Average Per Game | 266.5 | 173.8 |
| TDs Passing | 18 | 8 |
| TOTAL OFFENSE | 3572 | 2276 |
| Total Plays | 616 | 516 |
| Average Per Play | 5.8 | 4.4 |
| Average Per Game | 446.5 | 284.5 |
| KICK RETURNS: #-Yards | | |
| PUNT RETURNS: #-Yards | 12-294 | 9-177 |
| INT RETURNS: #-Yards | 31-362 | 4-4 |
| | 7-175 | |
| KICK RETURN AVERAGE | 24.5 | 19.7 |
| PUNT RETURN AVERAGE | 11.7 | 1.0 |
| INT RETURN AVERAGE FUMBLES-LOST | <u>25.0</u> 4-2 | 7.8 |
| PENALTIES-Yards | 39-336 | 61-440 |
| Average Per Game | 42.0 | 55.0 |
| PUNTS-Yards | 42.0 | 69-2776 |
| | 40-1731 | 40.2 |
| Average Per Punt | 43.3 | 40.2 |
| Net punt average | | |
| KICKOFFS-Yards | 55-3545 64.5 | 24-1521 63.4 |
| Average Per Kick | | |
| Net kick average TIME OF POSSESSION/Game | 39.9 | 40.7 |
| | 32:17 | 27:43 |
| 3RD-DOWN Conversions 3rd-Down Pct | 52/127 41% | 31/129 24% |
| 4TH-DOWN Conversions | 6/13 | 24% 6/12 |
| 4th-Down Pct | 46% | 50% |
| SACKS BY-Yards | 19-141 | 13-78 |
| | | |
| MISC YARDS | 0 | 31 |
| TOUCHDOWNS SCORED | 35 | 11 |
| FIELD GOALS-ATTEMPTS | 13-20 | 5-9 |
| ON-SIDE KICKS | 0-1 | 0-0 |
| RED-ZONE SCORES | (32-37) 86% | (10-14) 71% |
| RED-ZONE TOUCHDOWNS | (21-37) 57% | (5-14) 36% |
| PAT-ATTEMPTS | (34-34) 100% | (11-11) 100% |
| ATTENDANCE | 320336 | 75833 |
| Games/Avg Per Game | 5/64067 | 2/37916 |
| Neutral Site Games | | 1/67489 |
| SCORE BY QUARTERS | 2ND 32D | |

| SCORE BI QUA | 1ST | 2ND | 3RD | 4TH | TOTAL |
|---------------|-----|-----|-----|-----|-------|
| Virginia Tech | 48 | 91 | 89 | 55 | 283 |
| Opponents | 30 | 17 | 17 | 28 | 92 |

RUSHING

| RUSHING NAME | GP | ATT | GAIN | LOSS | NET | AVG | TD | LONG | AVG/G |
|-------------------|----|-----|------|------|------|------|----|------|-------|
| Travon McMillian | 8 | 76 | 356 | 3 | 353 | 4.6 | 2 | 23 | 44.1 |
| Deshawn McClease | 7 | 53 | 235 | 1 | 234 | 4.4 | 3 | 23 | 33.4 |
| Coleman Fox | 6 | 38 | 228 | 6 | 222 | 5.8 | 1 | 35 | 37.0 |
| Josh Jackson | 8 | 67 | 271 | 78 | 193 | 2.9 | 2 | 46 | 24.1 |
| Steven Peoples | 5 | 38 | 144 | 4 | 140 | 3.7 | 2 | 12 | 28.0 |
| AJ Bush | 3 | 13 | 119 | 3 | 116 | 8.9 | 0 | 34 | 38.7 |
| Jalen Holston | 7 | 41 | 120 | 7 | 113 | 2.8 | 2 | 10 | 16.1 |
| Sean Savoy | 8 | 16 | 85 | 11 | 74 | 4.6 | 1 | 17 | 9.2 |
| Kalil Pimpleton | 5 | 1 | 4 | 0 | 4 | 4.0 | 0 | 4 | 0.8 |
| Henri Murphy | 5 | 1 | 3 | 0 | 3 | 3.0 | 0 | 3 | 0.6 |
| James Clark | 5 | 3 | 11 | 9 | 2 | 0.7 | 0 | 8 | 0.4 |
| Hezekiah Grimsley | 7 | 1 | 1 | 0 | 1 | 1.0 | 0 | 1 | 0.1 |
| C.J. Carroll | 5 | 5 | 8 | 9 | -1 | -0.2 | 0 | 5 | -0.2 |
| TEAM | 8 | 9 | 0 | 14 | -14 | -1.6 | 0 | 0 | -1.8 |
| TOTAL | 8 | 362 | 1585 | 145 | 1440 | 4.0 | 13 | 46 | 180.0 |
| OPPONENTS | 8 | 289 | 1157 | 271 | 886 | 3.1 | 2 | 42 | 110.8 |

PASSING

| NAME | GP | EFFIC | ATT-CMP-INT | PCT | YDS | TD | LONG | AVG/G |
|----------------|----|--------|-------------|-------|------|----|------|-------|
| Josh Jackson | 8 | 153.89 | 149-239-4 | 62.3 | 2032 | 17 | 70 | 254.0 |
| AJ Bush | 3 | 169.24 | 7-11-0 | 63.6 | 99 | 1 | 20 | 33.0 |
| TEAM | 8 | 0.00 | 0-2-0 | 0.0 | 0 | 0 | 0 | 0.0 |
| Oscar Bradburn | 8 | 108.40 | 1-1-0 | 100.0 | 1 | 0 | 1 | 0.1 |
| Cam Phillips | 8 | 0.00 | 0-1-0 | 0.0 | 0 | 0 | 0 | 0.0 |
| C.J. Carroll | 5 | 0.00 | 0-0-0 | 0.0 | 0 | 0 | 0 | 0.0 |
| TOTAL | 8 | 152.55 | 157-254-4 | 61.8 | 2132 | 18 | 70 | 266.5 |
| OPPONENTS | 8 | 101.83 | 102-227-7 | 44.9 | 1390 | 8 | 76 | 173.8 |

| RECEIVING | | | VDC | | | | |
|-------------------|----|-----|------|------|----|------|-------|
| NAME | GP | NO. | YDS | AVG | TD | LONG | AVG/G |
| Cam Phillips | 8 | 51 | 692 | 13.6 | 6 | 45 | 86.5 |
| Sean Savoy | 8 | 30 | 388 | 12.9 | 4 | 53 | 48.5 |
| Eric Kumah | 8 | 11 | 114 | 10.4 | 1 | 23 | 14.2 |
| Dalton Keene | 8 | 10 | 167 | 16.7 | 0 | 40 | 20.9 |
| C.J. Carroll | 5 | 10 | 124 | 12.4 | 1 | 35 | 24.8 |
| Henri Murphy | 5 | 9 | 129 | 14.3 | 0 | 26 | 25.8 |
| Travon McMillian | 8 | 8 | 128 | 16.0 | 3 | 70 | 16.0 |
| Deshawn McClease | 7 | 6 | 53 | 8.8 | 0 | 24 | 7.6 |
| Chris Cunningham | 8 | 5 | 113 | 22.6 | 0 | 39 | 14.1 |
| Coleman Fox | 6 | 5 | 33 | 6.6 | 0 | 20 | 5.5 |
| Steven Peoples | 5 | 4 | 79 | 19.8 | 2 | 43 | 15.8 |
| James Clark | 5 | 4 | 64 | 16.0 | 0 | 34 | 12.8 |
| Samuel Denmark | 3 | 2 | 28 | 14.0 | 1 | 16 | 9.3 |
| Hezekiah Grimsley | 7 | 2 | 20 | 10.0 | 0 | 13 | 2.9 |
| TOTAL | 8 | 157 | 2132 | 13.6 | 18 | 70 | 266.5 |
| OPPONENTS | 8 | 102 | 1390 | 13.6 | 8 | 76 | 173.8 |

17 FOOTBALL GAME NOTES

2017 STATISTICS

| PUNT RETURNS | | NO. | YDS | | AV | G | T | D | LONG |
|--|---|---|---|---|--------------------------|---------------------------|--|---|--|
| Greg Stroman | | 27 | 346 | | 12 | - | | 2 | 91 |
| C.J. Carroll | | 2 | 4 | ŀ | 2 | .0 | | 0 | 3 |
| Bryce Watts | | 1 | 5 | ; | 5 | .0 | | 0 | 5 |
| Deon Newsome | | 1 | 7 | , | 7 | .0 | | 0 | 0 |
| OTAL | | 31 | 362 | 2 | 11 | .7 | | 2 | 91 |
| OPPONENTS | | 4 | 4 | ŀ | 1 | .0 | | 0 | 5 |
| (ICKOFF RETURNS | | | | | | | | | |
| AME | | NO. | YDS | ; | AV | G | Т | D | LONG |
| lenri Murphy | | 5 | 113 | } | 22 | .6 | | 0 | 30 |
| ames Clark | | 5 | 130 |) | 26 | .0 | | 0 | 44 |
| ravon McMillian | | 2 | 51 | | 25 | .5 | | 0 | 31 |
| OTAL | | 12 | 294 | | 24 | .5 | | 0 | 44 |
| OPPONENTS | | 9 | 177 | , | 19 | .7 | | 0 | 33 |
| NTERCEPTIONS | | | | | | _ | | | |
| | | NO. | YDS | | AV | | 1 | D | LONG |
| errell Edmunds | | 2 | 70 | | 35 | | | 0 | 55 |
| Greg Stroman | | 1 | 10 | | 10 | | | 0 | 10 |
| ndrew Motuapuaka | | 1 | 18 | | 18 | | | 0 | 18 |
| Reggie Floyd | | 1 | 69 | | 69 | | | 1 | 69 |
| Divine Deablo | | 1 | C | | | .0 | | 0 | 0 |
| revon Hill | | 1 | 8 | | | .0 | | 0 | 8 |
| OTAL | | 7 | 175 | | 25 | | | 1 | 69 |
| OPPONENTS | | 4 | 31 | | 7 | .8 | | 1 | 22 |
| UMBLE RETURNS | | | VDC | | | ~ | - | - | 1.010 |
| | | NO. 1 | 12 | | AV 12 | | | 1 1 | 12 |
| Ricky Walker | | | | | | | | 1 | |
| OTAL OPPONENTS | | 0 | <u>1 12 12.0</u> 0 0 0.0 | | | | | 0 | <u>12</u> 0 |
| | NO. | YDS | AVG LO | NG | тв | FC | : 120 |) 50+ | BLKD |
| Oscar Bradburn | 40 | 1731 | 43.3 | 54 | 3 | 19 | 9 17 | ′ 9 | 0 |
| OTAL | 40 | 1731 | 43.3 | 54 | 3 | 19 |) 17 | 9 | 0 |
| OPPONENTS | 69 | 2776 | 40.2 | 58 | 1 | 27 | / 10 |) 11 | 2 |
| | | | | | | | | | |
| | | | | | | | | | |
| | NO. | YDS | AVG | Т | | ОВ | RETN | NET | YDLN |
| AME | NO. 53 | YDS 3415 | AVG 64.4 | T 4 | | OB | RETN 136 | NET 39.7 | |
| IAME oey Slye | | | | 4 | | - | | | 25 |
| IAME bey Slye Brian Johnson OTAL | 53 2 55 | 3415 130 3545 | 64.4 65.0 64.5 | 4 | 7 0 7 | 0 0 0 | 136 41 177 | 39.7 44.5 39.9 | 25 20 25 |
| oey Slye Brian Johnson TOTAL | 53 2 | 3415 130 | 64.4 65.0 | 4 | 7 0 7 | 0 | 136 41 | 39.7 44.5 | 25 20 25 |
| KICKOFFS vame oey Siye 3rian Johnson TOTAL DPPONENTS FIELD GOALS VIELD GOALSEQUENCE BY | 53 2 55 24 PLAYER | 3415 130 3545 1521 | 64.4 65.0 64.5 63.4 | 4 4 1 | 7 0 7 0 | 0 0 0 2 | 136 41 177 294 | 39.7 44.5 39.9 40.7 | 25 20 25 24 |
| IAME oey Siye Brian Johnson OTAL OPPONENTS FIELD GOALS IELD GOAL SEQUENCE BY IAME FG | 53 2 55 24 PLAYER iM-FGA | 3415 130 3545 1521 PCT 0 | 64.4 65.0 64.5 63.4 1-19 20- | 4 4 1 29 3 | 7 0 7 0 0-39 | 0 0 0 2 40-49 | 136 41 177 294 50-99 | 39.7 44.5 39.9 40.7 LG | 25 20 25 24 BLK |
| IAME oey Siye Brian Johnson OTAL OPPONENTS FIELD GOALS IELD GOAL SEQUENCE BY IAME FG | 53 2 55 24 PLAYER iM-FGA | 3415 130 3545 1521 PCT 0 | 64.4 65.0 64.5 63.4 | 4 4 1 29 3 | 7 0 7 0 | 0 0 0 2 | 136 41 177 294 | 39.7 44.5 39.9 40.7 | 25 20 25 24 BLK |
| IAME oey Siye Srian Johnson OTAL OPPONENTS FIELD GOALS IELD GOAL SEQUENCE BY IAME FG oey Siye 1 IELD GOAL SEQUENCE BY | 53 2 55 24 PLAYER iM-FGA 3-20 | 3415 130 3545 1521 PCT 0 65.0 0 | 64.4 65.0 64.5 63.4 1-19 20- 0-0 5- | 4 4 1 29 30 6 (6 | 7 0 7 0 0-39 | 0 0 0 2 40-49 | 136 41 177 294 50-99 | 39.7 44.5 39.9 40.7 LG 50 | 25 20 25 24 BLK |
| IAME oey Slye Brian Johnson OTAL OPPONENTS FIELD GOAL SEQUENCE BY IAME FG oey Slye 1 FIELD GOAL SEQUENCE BY G SEQUENCE | 53 2 55 24 PLAYER iM-FGA 3-20 | 3415 130 3545 1521 PCT 0 65.0 0 | 64.4 65.0 64.5 63.4 1-19 20- 0-0 5- IRGINIA | 4 4 1 29 3 6 (| 7 0 7 0 0-39 | 0 0 0 2 40-49 | 136 41 177 294 50-99 | 39.7 44.5 39.9 40.7 LG 50 | 25 20 25 24 BLK 1 NENTS |
| IAME oey Slye Brian Johnson OTAL OPPONENTS FIELD GOALS IELD GOAL SEQUENCE BY IAME FG oey Slye 1 IELD GOAL SEQUENCE BY G SEQUENCE Vest Virginia | 53 2 55 24 PLAYER iM-FGA 3-20 | 3415 130 3545 1521 PCT 0 65.0 (| 64.4 65.0 64.5 63.4 1-19 20- 0-0 5- IRGINIA 1 (25), | 4 4 1 29 3 6 (FECH 38,32 | 7 0 7 0 0-39 | 0 0 0 2 40-49 | 136 41 177 294 50-99 | 39.7 44.5 39.9 40.7 LG 50 | 25 20 25 24 BLK 1 NENTS (34) |
| IAME Dey Slye Brian Johnson OTAL DPPONENTS FIELD GOALS IELD GOAL SEQUENCE BY IAME FG Dey Slye 1 IELD GOAL SEQUENCE BY G SEQUENCE Vest Virginia Delaware | 53 2 55 24 PLAYER iM-FGA 3-20 | 3415 130 3545 1521 PCT 0 65.0 (| 64.4 65.0 64.5 63.4 1-19 20- 0-0 5- IRGINIA 1 (25),; 50),[46],5 | 4 4 1 29 3 6 (FECH 38,32 1,(24) | 7 0 7 0 0-39 | 0 0 0 2 40-49 | 136 41 177 294 50-99 | 39.7 44.5 39.9 40.7 LG 50 | 25 20 25 24 BLK 1 NENTS (34) 28 |
| IAME Dey Slye Brian Johnson OTAL DPPONENTS FIELD GOALS IELD GOALS IELD GOAL SEQUENCE BY IAME FG Dey Slye 1 IELD GOAL SEQUENCE BY G SEQUENCE Vest Virginia Delaware Tast Carolina | 53 2 55 24 PLAYER iM-FGA 3-20 | 3415 130 3545 1521 PCT 0 65.0 (| 64.4 65.0 64.5 63.4 1-19 20- 0-0 5- IRGINIA 1 (25), 50),[46],5 (25),(34 | 4 4 1 29 3 6 (FECH 38,32 1,(24)),(37) | 7 0 7 0 0-39 | 0 0 0 2 40-49 | 136 41 177 294 50-99 | 39.7 44.5 39.9 40.7 LG 50 | 25 20 25 24 BLK 1 NENTS (34) 28 |
| IAME Dey Slye brian Johnson OTAL OPPONENTS IELD GOALS IELD GOALS IELD GOAL SEQUENCE BY AME Dey Slye 1 IELD GOAL SEQUENCE BY G SEQUENCE Vest Virginia Delaware ast Carolina DId Dominion | 53 2 55 24 PLAYER iM-FGA 3-20 | 3415 130 3545 1521 PCT 0 65.0 (| 64.4 65.0 64.5 63.4 1-19 20- 0-0 5- IRGINIA 1 (25),; 50),[46],5 (25),(34 | 4 4 1 29 3 6 (38,32 1,(24)),(37) 7,(31) | 7 0 7 0 0-39 | 0 0 0 2 40-49 | 136 41 177 294 50-99 | 39.7 44.5 39.9 40.7 LG 50 OPPO | 25 20 25 24 BLK 1 NENTS (34) 28 35),[47] |
| IAME oey Slye Brian Johnson OTAL OPPONENTS FIELD GOALS IELD GOAL SEQUENCE BY IAME FG oey Slye 1 IELD GOAL SEQUENCE BY G SEQUENCE Vest Virginia Delaware ast Carolina DId Dominion Clemson | 53 2 55 24 PLAYER iM-FGA 3-20 | 3415 130 3545 1521 PCT 0 65.0 (| 64.4 65.0 64.5 63.4 1-19 20- 0-0 5- 1RGINIA 7 (25),(46],5 (25),(46],5 (25),(46],5 (25),(46],5 (25),(46],5 (25),(46],5 (25),(46],5 (25),(46],(4),(4),(4),(4),(4),(4),(4),(4),(4),(4) | 4 4 29 3 6 (FECH 38,32 1,(24)),(37) 7,(31) 3),45 | 7 0 7 0 0-39 | 0 0 0 2 40-49 | 136 41 177 294 50-99 | 39.7 44.5 39.9 40.7 LG 50 OPPO | 25 20 25 24 BLK 1 NENTS (34) 28 35),[47] |
| IAME Dey Slye Brian Johnson OTAL DPPONENTS FIELD GOALS IELD GOAL SEQUENCE BY IAME FG Dey Slye 1 IELD GOAL SEQUENCE BY IG SEQUENCE Vest Virginia Delaware i.ast Carolina DId Dominion Did Dominion Boston College | 53 2 55 24 PLAYER iM-FGA 3-20 | 3415 130 3545 1521 PCT 0 65.0 (| 64.4 65.0 64.5 63.4 1-19 20- 0-0 5- 1RGINIA 1 (25), 50),[46],5 (25),(34 22) (25),(34 (4 (4 (34),(29) | 4 4 1 29 3 6 (FECH 38,32 1,(24)),(37) 7,(31) 3),45),(26) | 7 0 7 0 0-39 | 0 0 0 2 40-49 | 136 41 177 294 50-99 | 39.7 44.5 39.9 40.7 LG 50 OPPO | 25 20 25 24 BLK 1 NENTS (34) 28 35),[47] |
| IAME Oey Silve Srian Johnson OTAL OPPONENTS FIELD GOALS IELD GOAL SEQUENCE BY IAME FG Oey Silve 1 IELD GOAL SEQUENCE BY GG SEQUENCE Vest Virginia Delaware Cast Carolina Did Dominion Clemson Soston College Jorth Carolina | 53 2 55 24 PLAYER iM-FGA 3-20 | 3415 130 3545 1521 PCT 0 65.0 (| 64.4 65.0 64.5 63.4 1-19 20- 0-0 5- 1RGINIA 1 (25), 50),[46],5 (25),(34 22) (25),(34 (4 (4 (34),(29) | 4 4 1 29 3 6 6 (FECH 38,32 1,(24)),(37) 7,(31) 3),45),(26)),(26) | 7 0 7 0 0-39 | 0 0 0 2 40-49 | 136 41 177 294 50-99 | 39.7 44.5 39.9 40.7 LG 50 OPPO | 25 20 25 24 BLK 1 NENTS (34) 28 35),[47] |
| IAME oey Slye Brian Johnson OTAL DPPONENTS FIELD GOALS IELD GOALS IELD GOAL SEQUENCE BY IAME FG Oey Slye 1 IELD GOAL SEQUENCE BY GG SEQUENCE Vest Virginia Delaware East Carolina Did Dominion Clemson Boston College Jorth Carolina Duke | 53 2 55 24 PLAYER iM-FGA 3-20 | 3415 130 3545 1521 PCT 0 65.0 (| 64.4 65.0 64.5 63.4 1-19 20- 0-0 5- 1RGINIA 1 (25), 50),[46],5 (25),(34 22) (25),(34 (4 (4 (34),(29) | 4 4 1 29 3 6 (FECH 38,32 1,(24)),(37) 7,(31) 3),45),(26) | 7 0 7 0 0-39 | 0 0 0 2 40-49 | 136 41 177 294 50-99 | 39.7 44.5 39.9 40.7 LG 50 OPPO | 25 20 25 24 BLK 1 NENTS (34) 28 35),[47] - (23),41 40,(32) |
| IAME oey Slye Brian Johnson OTAL OPPONENTS FIELD GOALS FIELD GOAL SEQUENCE BY IAME FG oey Slye 1 FG SEQUENCE Vest Virginia Delaware ast Carolina DId Dominion Clemson Soston College Iorth Carolina Duke fiami | 53 2 55 24 PLAYER iM-FGA 3-20 | 3415 130 3545 1521 PCT 0 65.0 (| 64.4 65.0 64.5 63.4 1-19 20- 0-0 5- 1RGINIA 1 (25), 50),[46],5 (25),(34 22) (25),(34 (4 (4 (34),(29) | 4 4 1 29 3 6 6 (FECH 38,32 1,(24)),(37) 7,(31) 3),45),(26)),(26) | 7 0 7 0 0-39 | 0 0 0 2 40-49 | 136 41 177 294 50-99 | 39.7 44.5 39.9 40.7 LG 50 OPPO | 25 20 25 24 BLK 1 NENTS (34) 28 35),[47] |
| IAME Oey Slye Brian Johnson OTAL OPPONENTS FIELD GOALS EIELD GOAL SEQUENCE BY IAME FG Degy Slye 1 IELD GOAL SEQUENCE BY G SEQUEN | 53 2 55 24 PLAYER iM-FGA 3-20 | 3415 130 3545 1521 PCT 0 65.0 (| 64.4 65.0 64.5 63.4 1-19 20- 0-0 5- 1RGINIA 1 (25), 50),[46],5 (25),(34 22) (25),(34 (4 (4 (34),(29) | 4 4 1 29 3 6 6 (FECH 38,32 1,(24)),(37) 7,(31) 3),45),(26)),(26) | 7 0 7 0 0-39 | 0 0 0 2 40-49 | 136 41 177 294 50-99 | 39.7 44.5 39.9 40.7 LG 50 OPPO | 25 20 25 24 BLK 1 NENTS (34) 28 35),[47] |
| IAME oey Slye Brian Johnson OTAL OPPONENTS FIELD GOALS FIELD GOAL SEQUENCE BY IAME FG oey Slye 1 FG SEQUENCE Vest Virginia Delaware ast Carolina DId Dominion Clemson Soston College Iorth Carolina Duke fiami | 53 2 55 24 PLAYER iM-FGA 3-20 | 3415 130 3545 1521 PCT 0 65.0 (| 64.4 65.0 64.5 63.4 1-19 20- 0-0 5- 1RGINIA 1 (25), 50),[46],5 (25),(34 22) (25),(34 (4 (4 (34),(29) | 4 4 1 29 3 6 6 (FECH 38,32 1,(24)),(37) 7,(31) 3),45),(26)),(26) | 7 0 7 0 0-39 | 0 0 0 2 40-49 | 136 41 177 294 50-99 | 39.7 44.5 39.9 40.7 LG 50 OPPO | 25 20 25 24 BLK 1 NENTS (34) 28 35),[47] - (23),41 40,(32) |

SCORING PAT NAME TD FGS KICK RUSH RCV PASS DXP SAF POINTS Joey Slye 0 13-20 32-32 0-0 0 0-0 0 0 71 Cam Phillips 6 0-0 0-0 0-0 0 0-0 0 0 36 Travon McMillian 5 0-0 0-0 0-0 0 0-0 0 0 30 Sean Savoy 5 0-0 0-0 0-0 0 0-0 0 0 30 Steven Peoples 4 0-0 0-0 0-0 0 0-0 0 0 24 Deshawn McClease З 0-0 0-0 0-0 0 0-0 0 0 18 Josh Jackson 2 0-0 0-0 0-0 0 0-1 0 0 12 2 0-0 0 12 Jalen Holston 0-0 0-0 0-0 0 0 Greg Stroman 12 0-0 0-0 0 2 0-0 0-0 0 0 6 0-0 0-0 0 0-0 0 0 Eric Kumah 1 0-0 Coleman Fox 1 0-0 0-0 0-0 0 0-0 0 0 6 C.J. Carroll 1 0-0 0-0 0-0 0 0-0 0 0 6 Ricky Walker 1 0-0 0-0 0-0 0 0-0 0 0 6 Reggie Floyd 0-0 0-0 0-0 0 0-0 0 0 6 Samuel Denmark 0-0 0-0 0 0 6 0-0 0 0-0 Brian Johnson 0 0-0 2-2 0 0-0 0 0 2 0-0 TOTAL 35 13-20 34-34 283 0-0 0 0-1 0 0 **OPPONENTS** 11 5-9 11-11 0-0 0 0-0 0 0 92

| ALL-PURPOSE NAME | G | RUSH | REC | PR | KOR | IR | тот | AVG/G |
|---------------------|---|------|------|-----|-----|-----|------|-------|
| Cam Phillips | 8 | 0 | 692 | 0 | 0 | 0 | 692 | 86.5 |
| Travon McMillian | 8 | 353 | 128 | 0 | 51 | 0 | 532 | 66.5 |
| Sean Savoy | 8 | 74 | 388 | 0 | 0 | 0 | 462 | 57.8 |
| Greg Stroman | 8 | 0 | 0 | 346 | 0 | 10 | 356 | 44.5 |
| Deshawn McClease | 7 | 234 | 53 | 0 | 0 | 0 | 287 | 41.0 |
| Coleman Fox | 6 | 222 | 33 | 0 | 0 | 0 | 255 | 42.5 |
| Henri Murphy | 5 | 3 | 129 | 0 | 113 | 0 | 245 | 49.0 |
| Steven Peoples | 5 | 140 | 79 | 0 | 0 | 0 | 219 | 43.8 |
| James Clark | 5 | 2 | 64 | 0 | 130 | 0 | 196 | 39.2 |
| Josh Jackson | 8 | 193 | 0 | 0 | 0 | 0 | 193 | 24.1 |
| Dalton Keene | 8 | 0 | 167 | 0 | 0 | 0 | 167 | 20.9 |
| C.J. Carroll | 5 | -1 | 124 | 4 | 0 | 0 | 127 | 25.4 |
| AJ Bush | 3 | 116 | 0 | 0 | 0 | 0 | 116 | 38.7 |
| Eric Kumah | 8 | 0 | 114 | 0 | 0 | 0 | 114 | 14.2 |
| Chris Cunningham | 8 | 0 | 113 | 0 | 0 | 0 | 113 | 14.1 |
| Jalen Holston | 7 | 113 | 0 | 0 | 0 | 0 | 113 | 16.1 |
| Terrell Edmunds | 8 | 0 | 0 | 0 | 0 | 70 | 70 | 8.8 |
| Reggie Floyd | 8 | 0 | 0 | 0 | 0 | 69 | 69 | 8.6 |
| Samuel Denmark | 3 | 0 | 28 | 0 | 0 | 0 | 28 | 9.3 |
| Hezekiah Grimsley | 7 | 1 | 20 | 0 | 0 | 0 | 21 | 3.0 |
| Andrew Motuapuaka | 8 | 0 | 0 | 0 | 0 | 18 | 18 | 2.2 |
| Trevon Hill | 8 | 0 | 0 | 0 | 0 | 8 | 8 | 1.0 |
| Deon Newsome | 8 | 0 | 0 | 7 | 0 | 0 | 7 | 0.9 |
| Bryce Watts | 8 | 0 | 0 | 5 | 0 | 0 | 5 | 0.6 |
| Kalil Pimpleton | 5 | 4 | 0 | 0 | 0 | 0 | 4 | 0.8 |
| TEAM | 8 | -14 | 0 | 0 | 0 | 0 | -14 | -1.8 |
| TOTAL | 8 | 1440 | 2132 | 362 | 294 | 175 | 4403 | 550.4 |
| OPPONENTS | 8 | 886 | 1390 | 4 | 177 | 31 | 2488 | 311.0 |

| 2225 | AVG/G |
|------|-------------------------------|
| 0005 | |
| 2220 | 278.1 |
| 353 | 44.1 |
| 234 | 33.4 |
| 222 | 37.0 |
| 215 | 71.7 |
| 140 | 28.0 |
| 113 | 16.1 |
| 74 | 9.2 |
| 4 | 0.8 |
| 3 | 0.6 |
| 2 | 0.4 |
| 1 | 0.1 |
| 1 | 0.1 |
| -1 | -0.2 |
| -14 | -1.8 |
| 3572 | 446.5 |
| | 284.5 |
| | 3 2 1 1 -1 -14 |

VIRGINIA TECH HOKIES

2017 STATISTICS 2017 DEFENSIVE STATISTICS

| | | | T/ | CKLES | | | SACKS | | PASS DEF | | | | BLKD | |
|-----|-------------------|-------|------|-------|-------|----------|----------|---------|----------|-----|--------|----|------|--------|
| NO. | NAME | GP-GS | SOLO | AST | TOTAL | TFL/YDS | NO-YARDS | INT-YDS | BRUP | QBH | FR-YDS | FF | KICK | SAFETY |
| 49 | Tremaine Edmunds | 8-8 | 30 | 38 | 68 | 6.5-30 | 1.5-19 | | 1 | 2 | | 2 | | |
| 54 | Andrew Motuapuaka | 8-8 | 26 | 33 | 59 | 7.0-13 | 2.5-8 | 1-18 | 3 | 5 | 1-0 | 1 | - | |
| 6 | Mook Reynolds | 8-8 | 32 | 24 | 56 | 8.0-32 | 1.5-12 | | 1 | 3 | | 1 | | |
| 22 | Terrell Edmunds | 8-8 | 26 | 27 | 53 | 2.0-15 | 1.5-15 | 2-70 | 3 | 1 | | | | |
| 21 | Reggie Floyd | 8-8 | 25 | 23 | 48 | 1.5-4 | | 1-69 | 1 | 2 | | 1 | | |
| 94 | Trevon Hill | 8-8 | 14 | 19 | 33 | 6.5-43 | 3.5-31 | 1-8 | | 6 | 2-0 | 1 | - | |
| 25 | Ricky Walker | 8-8 | 12 | 18 | 30 | 6.5-21 | 1.5-10 | | 1 | 6 | 1-12 | - | | |
| 4 | Tim Settle | 8-8 | 11 | 13 | 24 | 9.5-33 | 3.0-15 | | 1 | 2 | | | 1 | |
| 36 | Adonis Alexander | 6-2 | 17 | 2 | 19 | 2.0-8 | 1.0-7 | | 4 | | | - | | |
| 99 | Vinny Mihota | 8-8 | 5 | 12 | 17 | 3.0-15 | 1.5-10 | | | 1 | | - | | |
| 31 | Brandon Facyson | 8-6 | 9 | 5 | 14 | 2.0-5 | | | 3 | | | | | |
| 55 | Jarrod Hewitt | 7-0 | 4 | 6 | 10 | 2.0-4 | | | | 1 | 1-0 | - | | |
| 11 | Houshun Gaines | 7-0 | 5 | 4 | 9 | 2.0-10 | 1.0-9 | | 1 | 2 | | - | | |
| 3 | Greg Stroman | 8-8 | 3 | 5 | 8 | | | 1-10 | 8 | | | | | |
| 7D | Divine Deablo | 4-0 | 6 | 2 | 8 | 1.5-6 | 0.5-5 | 1-0 | 3 | | | | | |
| 24 | Anthony Shegog | 8-0 | 5 | 3 | 8 | | | | 1 | 2 | | | | |
| 56 | Sean Huelskamp | 8-0 | 3 | 2 | 5 | | | | | 1 | | | | |
| 20 | Deon Newsome | 8-0 | 2 | 2 | 4 | | | | 1 | | | - | 1 | |
| 28 | Bryce Watts | 8-0 | 3 | 1 | 4 | | | | 1 | | | - | | |
| 4D | Emmanuel Belmar | 8-0 | 1 | 2 | 3 | 1.0-1 | | | | 2 | | | | |
| 43 | Xavier Burke | 5-0 | | 3 | 3 | 0.5-1 | | | | 1 | | - | | |
| 29 | Dalton Keene | 8-7 | | 2 | 2 | | | | | | | | | |
| 9D | Khalil Ladler | 8-0 | 1 | 1 | 2 | 1.5-1 | | | | | | 1 | 1 | |
| 26 | Jovonn Quillen | 6-0 | 1 | 1 | 2 | | | | 1 | | | | | |
| 46 | Joey Slye | 8-0 | 1 | 1 | 2 | | | | | | | - | | |
| 96 | Jimmie Taylor | 5-0 | 1 | 1 | 2 | 0.5-1 | | | | | | - | | |
| 7 | Devon Hunter | 6-0 | | 1 | 1 | | | | | | | - | | |
| 9 | Drake Deluliis | 1-0 | | 1 | 1 | | | | | | | | | |
| 4R | Dylan Rivers | 3-0 | | 1 | 1 | | | | | | | | • | |
| 18 | Raymon Minor | 3-0 | | 1 | 1 | 0.5-1 | | | | | | | | |
| 40 | Trey Skeens | 4-0 | | 1 | 1 | | | | | | | | | |
| 69 | Yosuah Nijman | 8-8 | | 1 | 1 | | | | | | | | | |
| | TOTAL | 8-0 | 243 | 256 | 499 | 64-244 | 19-141 | 7-175 | 34 | 37 | 5-12 | 7 | 3 | |
| | OPPONENTS | 8-0 | 317 | 372 | 689 | 45.0-148 | 13-78 | 4-31 | 29 | 26 | 2-0 | 2 | 1 | |

RUSHING TACKLES

| NAME | TOTAL |
|-------------------|--------------------------------------|
| Tremaine Edmunds | 58 |
| Andrew Motuapuaka | 46 |
| Reggie Floyd | 36 |
| Terrell Edmunds | 33 |
| Mook Reynolds | 31 |
| Trevon Hill | 28 |
| Ricky Walker | 26 |
| Tim Settle | 20 |
| Vinny Mihota | 12 |
| Jarrod Hewitt | 9 |
| Adonis Alexander | 8 7 6 5 |
| Brandon Facyson | 7 |
| Houshun Gaines | 6 |
| Anthony Shegog | 5 |
| Greg Stroman | 4 |
| Emmanuel Belmar | 3 3 2 2 2 2 2 1 |
| Xavier Burke | 3 |
| Sean Huelskamp | 3 |
| Deon Newsome | 2 |
| Divine Deablo | 2 |
| Jimmie Taylor | 2 |
| Dylan Rivers | 1 |
| Devon Hunter | 1 |
| Raymon Minor | 1 |
| Trey Skeens | 1 |
| Khalil Ladler | 1 |
| Dalton Keene | 1 |
| Bryce Watts | 1 |
| TOTALS | 351 |

| | PASSING TACK | | Т | OTAL |
|---|------------------|-------|---|------|
| Reggie Floyd Adonis Alexander Andrew Motuapuaka Tremaine Edmunds Brandon Facyson Divine Deablo Greg Stroman Vinny Mihota Houshun Gaines Ricky Walker Trevon Hill Drake Deluliis Jarrod Hewitt TOTALS SPECIAL TEAMS TACKLES NAME T KO PU | Mook Reynolds | | | 21 |
| Adonis Alexander Andrew Motuapuaka Tremaine Edmunds Brandon Facyson Divine Deablo Greg Stroman Vinny Mihota Houshun Gaines Ricky Walker Trevon Hill Drake Deluliis Jarrod Hewitt TOTALS SPECIAL TEAMS TACKLES NAME T KO PU | Terrell Edmunds | | | 16 |
| Andrew Motuapuaka Tremaine Edmunds Brandon Facyson Divine Deablo Greg Stroman Vinny Mihota Houshun Gaines Ricky Walker Trevon Hill Drake Deluliis Jarrod Hewitt TOTALS SPECIAL TEAMS TACKLES NAME T KO PU | Reggie Floyd | | | 11 |
| Tremaine Edmunds Brandon Facyson Divine Deablo Greg Stroman Vinny Mihota Houshun Gaines Ricky Walker Trevon Hill Drake Deluliis Jarrod Hewitt TOTALS SPECIAL TEAMS TACKLES NAME T KO PU | Adonis Alexander | | | 10 |
| Brandon Facyson Divine Deablo Greg Stroman Vinny Mihota Houshun Gaines Ricky Walker Trevon Hill Drake Deluliis Jarrod Hewitt TOTALS SPECIAL TEAMS TACKLES NAME T KO PU | Andrew Motuapua | ka | | 8 |
| Divine Deablo Greg Stroman Vinny Mihota Houshun Gaines Ricky Walker Trevon Hill Drake Deluliis Jarrod Hewitt TOTALS SPECIAL TEAMS TACKLES NAME T KO PU | Tremaine Edmunds | 3 | | 7 |
| Greg Stroman Vinny Mihota Houshun Gaines Ricky Walker Trevon Hill Drake Deluliis Jarrod Hewitt TOTALS SPECIAL TEAMS TACKLES NAME T KO PU | Brandon Facyson | | | 6 |
| Vinny Mihota Houshun Gaines Ricky Walker Trevon Hill Drake Deluliis Jarrod Hewitt TOTALS SPECIAL TEAMS TACKLES NAME T KO PL | Divine Deablo | | | 4 |
| Houshun Gaines Ricky Walker Trevon Hill Drake Deluliis Jarrod Hewitt TOTALS SPECIAL TEAMS TACKLES NAME T KO PU | Greg Stroman | | | 4 |
| Ricky Walker Trevon Hill Drake Deluliis Jarrod Hewitt TOTALS SPECIAL TEAMS TACKLES NAME T KO PU | Vinny Mihota | | | 2 |
| Trevon Hill Drake Deluliis Jarrod Hewitt TOTALS SPECIAL TEAMS TACKLES NAME T KO PU | Houshun Gaines | | | 2 |
| Drake Deluliis Jarrod Hewitt TOTALS SPECIAL TEAMS TACKLES NAME T KO PU | Ricky Walker | | | 2 |
| Jarrod Hewitt TOTALS SPECIAL TEAMS TACKLES NAME T KO PU | Trevon Hill | | | 1 |
| TOTALS SPECIAL TEAMS TACKLES NAME T KO PU | Drake Deluliis | | | 1 |
| SPECIAL TEAMS TACKLES | Jarrod Hewitt | | | 1 |
| NAME T KO PU | TOTALS | | | 96 |
| Price Wette 2 1 | | IS TA | | |
| DIVCE Walls 3 | Bryce Watts | 3 | 1 | 2 |

| TOTALS | 19 | 10 | 9 |
|-------------------|----|----|-----|
| Brandon Facyson | 1 | 0 | 1 |
| Divine Deablo | 1 | 0 | 1 |
| Andrew Motuapuaka | 1 | 0 | 1 |
| lovonn Quillen | 2 | 2 | 0 |
| Ferrell Edmunds | 2 | 2 | 0 |
| Deon Newsome | 2 | 1 | 1 |
| Sean Huelskamp | 2 | 1 | 1 |
| loey Slye | 2 | 2 | 0 |
| Anthony Shegog | 3 | 1 | 2 |
| oryce vvalis | 3 | | - 2 |

HOKIES ON COIN FLIPS

Virginia Tech is 5-3 in coin tosses this season.

| GAME | FLIP | SCORE |
|----------------|------|----------|
| West Virginia | WON | W, 31-24 |
| Delaware | WON | W, 27-0 |
| East Carolina | WON | W, 64-17 |
| Old Dominion | LOST | W, 38-0 |
| Clemson | LOST | L, 17-31 |
| Boston College | WON | W, 23-10 |
| North Carolina | LOST | W, 59-7 |
| Duke | WON | W, 24-3 |
| Miami | | |
| Georgia Tech | | |
| Pitt | | |
| Virginia | | |

HOKIES ON OPENING OFFENSIVE DRIVES

| GAME | 1ST HALF | 2ND HALF |
|----------------|--------------|------------|
| West Virginia | Punt | Punt |
| Delaware | Punt | Punt |
| East Carolina | TOUCHDOWN | TOUCHDOWN |
| Old Dominion | Missed FG | TOUCHDOWN |
| Clemson | Punt | Fumble |
| Boston College | INTERCEPTION | FIELD GOAL |
| North Carolina | Missed FG | TOUCHDOWN |
| Duke | Downs | Downs |
| Miami | | |
| Georgia Tech | | |
| Pitt | | |
| Virginia | | |

HOKIES ON OPENING DEFENSIVE SERIES

| GAME | 1ST HALF | 2ND HALF |
|----------------|------------|--------------|
| West Virginia | Punt | FIELD GOAL |
| Delaware | Punt | INTERCEPTION |
| East Carolina | TOUCHDOWN | Punt |
| Old Dominion | Downs | Punt |
| Clemson | FIELD GOAL | Punt |
| Boston College | Punt | Punt |
| North Carolina | Punt | INTERCEPTION |
| Duke | Punt | Punt |
| Miami | | |
| Georgia Tech | | |
| Pitt | | |
| Virginia | | |
| | | |

17 FOOTBALL GAME NOTES .

2017 STATISTICS

BIG PLAYS (MORE THAN 20 YARDS)

| ARDS | | | OPPONENT | YARDS | TYPE | PLAYER(S) | |
|----------|------------|--|-------------------------|-----------|-----------|------------------------------------|---|
| | | PLAYER(S) | | 21 | Pass | Chris Cunningham from Josh Jackson | |
| 0 '0 | PR Pass | Greg Stroman Travon McMillian from Josh Jackson | North Carolina | 21 | Rush | Coleman Fox | |
| | | | East Carolina | 21 | Pass | Chris Cunningham from Josh Jackson | _ |
| 59 24 | INT | Reggie Floyd | North Carolina | 20 | KR | Travon McMillian | |
| 61 | PR | Greg Stroman | Delaware | 20 | Pass | Henri Murphy from Josh Jackson | |
| 55 | INT | Terrell Edmunds | Delaware | 20 | Pass | Dalton Keene from Josh Jackson | _ |
| 53 | Pass | Sean Savoy from Josh Jackson | Boston College | 20 | Pass | Coleman Fox from AJ Bush | _ |
| 46 | Pass | Sean Savoy from Josh Jackson | Boston College | * touchdo | own score | ed on play | |
| 46 | Rush | Josh Jackson | West Virginia | | | | |
| 45 | Pass | Cam Phillips from Josh Jackson | East Carolina | | | | |
| 44 | KR | James Clark | West Virginia | | | | |
| 43 | PR | Greg Stroman | Clemson | | | | |
| 43 | Pass | Steven Peoples from Josh Jackson | Old Dominion | | | | |
| 40 | Pass | Dalton Keene from Josh Jackson | Duke | | | | |
| 39 | Pass | Chris Cunningham from Josh Jackson | West Virginia | | | | |
| 38 | Pass | Sean Savoy from Josh Jackson | Delaware | | | | |
| 35 | Pass | C.J. Carroll from Josh Jackson | Clemson | | | | |
| 35 | Rush | Coleman Fox | North Carolina | | | | |
| 34 | Pass | James Clark from Josh Jackson | East Carolina | | | | |
| 34 33 | Rush | AJ Bush | East Carolina | | | | |
| | Pass | Dalton Keene from Josh Jackson | North Carolina | | | | |
| 32 31 | Pass KR | Cam Phillips from Josh Jackson Travon McMillian | West Virginia | | | | |
| | | | Duke | | | | |
| 31 30 | Pass KR | Cam Phillips from Josh Jackson | East Carolina | | | | |
| 30 30 | Pass | Henri Murphy | Old Dominion Clemson | | | | |
| 29 | Pass | Sean Savoy from Josh Jackson | Old Dominion | | | | |
| 29 | Pass | Cam Phillips from Josh Jackson Dalton Keene from Josh Jackson | Boston College | | | | |
| 29 | Pass | C.J. Carroll from Josh Jackson | Delaware | | | | |
| 29 | Pass | Cam Phillips from Josh Jackson | Delaware | | | | |
| 28 | Pass | Cam Phillips from Josh Jackson | West Virginia | | | | |
| 28 | Pass | Cam Phillips from Josh Jackson | West Virginia | | | | |
| 27 | Pass | Travon McMillian from Josh Jackson | Duke | | | | |
| 26 | Pass | Sean Savoy from Josh Jackson | Duke | | | | |
| 26 | Pass | Henri Murphy from Josh Jackson | Boston College | | | | |
| 26 | Pass | Chris Cunningham from Josh Jackson | Old Dominion | | | | |
| 25 | KR | James Clark | West Virginia | | | | |
| 24 | Pass | Deshawn McClease from Josh Jackson | Old Dominion | | | | |
| 24 | KR | Henri Murphy | Clemson | | | | |
| 24 | KR | James Clark | West Virginia | | | | |
| 24 | Rush | AJ Bush | East Carolina | | | | |
| 23 | Rush | Travon McMillian | Boston College | | | | |
| 23 | Pass | Eric Kumah from Josh Jackson | Boston College | | | | |
| 23 | Pass | Sean Savoy from Josh Jackson | North Carolina | | | | |
| 23 | Rush | Deshawn McClease | Duke | | | | |
| 23 | Pass | Cam Phillips from Josh Jackson | Old Dominion | | | | |
| 23 | Pass | Cam Phillips from Josh Jackson | Old Dominion | | | | |
| 22 | Pass | Sean Savoy from Josh Jackson | West Virginia | | | | |
| 22 | Pass | Cam Phillips from Josh Jackson | West Virginia | | | | |
| 22 | Pass | C.J. Carroll from Josh Jackson | Delaware | | | | |
| 22 | Pass | Cam Phillips from Josh Jackson | Delaware | | | | |
| 22 | KR | Henri Murphy | Clemson | | | | |
| 21 | Pass | Cam Phillips from Josh Jackson | Clemson | | | | |
| 21 | KR | Henri Murphy | Clemson | | | | |
| 21 | KR | James Clark | East Carolina | | | | |

| MO | NEY | PLAYS | (PLAYS RESULTING IN A | 1ST DOWN OR TD) |
|----|-----|-------|-----------------------|-----------------|
|----|-----|-------|-----------------------|-----------------|

| RUSHERS | 1ST | TD | NO. | ATT |
|------------------|-----|----|-----|-----|
| Josh Jackson | 16 | 2 | 17 | 55 |
| Travon McMillian | 16 | 2 | 17 | 76 |
| Deshawn McClease | 10 | 3 | 12 | 53 |
| Coleman Fox | 11 | 1 | 12 | 38 |
| Steven Peoples | 6 | 2 | 8 | 38 |
| Jalen Holston | 6 | 2 | 8 | 41 |
| Sean Savoy | 5 | 1 | 6 | 16 |
| AJ Bush | 4 | 0 | 4 | 13 |
| James Clark | 1 | 0 | 1 | 3 |
| TOTALS | 75 | 13 | 85 | 349 |
| 1st DOWN TOTALS | 19 | 4 | 23 | 173 |
| 2nd DOWN TOTALS | 31 | 6 | 35 | 124 |
| 3rd DOWN TOTALS | 21 | 2 | 23 | 47 |
| 4th DOWN TOTALS | 4 | 1 | 4 | 5 |

| | 1ST | TD | NO. | ATT | RECEIVERS | 1ST | TD | NO. | ATT |
|-------|--------|--------|-----|--------|---------------------|-----|-----------|--------|-----|
| | 16 | 2 | 17 | 55 | Cam Phillips | 34 | 6 | 34 | 51 |
| an | 16 | 2 | 17 | 76 | Sean Savoy | 14 | 4 | 15 | 30 |
| lease | 10 | 3 | 12 | 53 | Eric Kumah | 7 | 1 | 8 | 11 |
| | 11 | 1 | 12 | 38 | Dalton Keene | 7 | 0 | 7 | 10 |
| s | 6 | 2 | 8 | 38 | C.J. Carroll | 5 | 1 | 6 | 10 |
| | 6 | 2 | 8 | 41 | Henri Murphy | 6 | 0 | 6 | 9 |
| | 5 | 1 | 6 | 16 | Travon McMillian | 3 | 3 | 5 | 8 |
| | 4 | 0 | 4 | 13 | Chris Cunningham | 4 | 0 | 4 | 5 |
| | 1 | 0 | 1 | 3 | Steven Peoples | 4 | 2 | 4 | 4 |
| | 75 | 13 | 85 | 349 | Deshawn McClease | 3 | 0 | 3 | 6 |
| | | | | | James Clark | 2 | 0 | 2 | 4 |
| TALS | 19 | 4 | 23 | 173 | Coleman Fox | 2 | 0 | 2 | 5 |
| | | | | | Samuel Denmark | 2 | 1 | 2 | 2 |
| TALS | 31 | 6 | 35 | 124 | Hezekiah Grimsley | 1 | 0 | 1 | 2 |
| | | | | | TOTALS | 94 | 18 | 99 | 157 |
| TALS | 21 | 2 | 23 | 47 | | | | | |
| | | | | | 1st DOWN TOTALS | 37 | 6 | 37 | 59 |
| TALS | 4 | 1 | 4 | 5 | | | | | |
| | | | | | 2nd DOWN TOTALS | 28 | 7 | 31 | 53 |
| | | | | | | | | | |
| | | | | | 3rd DOWN TOTALS | 27 | 4 | 29 | 41 |
| | | | | | 4th DOWN TOTALS | 2 | 1 | 2 | 4 |
| | | | | | THI DOWN IDIALS | 2 | | 2 | 4 |
| | | IV | | QUAL | | | la a lata | | - |
| 9 | VT_Foo | otball | Ы | @Hokie | esFB 🛛 🗶 HokieSport | S | nokie | sports | |
| | | | | | | | | | |

OPPONENT | VT LONG PLAYS BY THE NUMBERS

| NO. | TD |
|-----|---------------------------------------|
| 0 | 0 |
| 1 | 1 |
| 0 | 0 |
| 1 | 1 |
| 2 | 2 |
| 2 | 1 |
| 7 | 2 |
| 12 | 3 |
| 36 | 3 |
| | 0 1 0 1 2 2 7 12 |

| LONG PLAYS BY TYPE | NO. | TD |
|--------------------|-----|----|
| Rushing | 7 | 1 |
| Passing | 39 | 9 |
| Punt returns | 3 | 2 |
| Kick returns | 10 | 0 |
| Interceptions | 2 | 1 |
| Fumble returns | 0 | 0 |
| Other | 0 | 0 |
| TOTAL | 61 | 13 |

20-YARD PLUS BY PLAYER

| PLAYER | NO. | TD | R | Р | KR | PR | IR | FR |
|------------------|-----|----|---|----|----|----|----|----|
| Cam Phillips | 12 | 4 | 0 | 12 | 0 | 0 | 0 | 0 |
| Sean Savoy | 7 | 3 | 0 | 7 | 0 | 0 | 0 | 0 |
| Henri Murphy | 6 | 0 | 0 | 2 | 4 | 0 | 0 | 0 |
| Travon McMillian | 5 | 2 | 1 | 2 | 2 | 0 | 0 | 0 |
| James Clark | 5 | 0 | 0 | 1 | 4 | 0 | 0 | 0 |
| Dalton Keene | 4 | 0 | 0 | 4 | 0 | 0 | 0 | 0 |
| Chris Cunningham | 4 | 0 | 0 | 4 | 0 | 0 | 0 | 0 |
| Greg Stroman | 3 | 2 | 0 | 0 | 0 | 3 | 0 | 0 |
| Coleman Fox | 3 | 0 | 2 | 1 | 0 | 0 | 0 | 0 |
| C.J. Carroll | 3 | 0 | 0 | 3 | 0 | 0 | 0 | 0 |
| Deshawn McClease | 2 | 0 | 1 | 1 | 0 | 0 | 0 | 0 |
| AJ Bush | 2 | 0 | 2 | 0 | 0 | 0 | 0 | 0 |
| Reggie Floyd | 1 | 1 | 0 | 0 | 0 | 0 | 1 | 0 |
| Steven Peoples | 1 | 1 | 0 | 1 | 0 | 0 | 0 | 0 |
| Terrell Edmunds | 1 | 0 | 0 | 0 | 0 | 0 | 1 | 0 |
| Josh Jackson | 1 | 0 | 1 | 0 | 0 | 0 | 0 | 0 |
| Eric Kumah | 1 | 0 | 0 | 1 | 0 | 0 | 0 | 0 |
| TOTAL | 61 | 13 | 7 | 39 | 10 | 3 | 2 | 0 |

VIRGINIA TECH'S LONGEST PLAYS OF THE YEAR

| Rushing | 46 | Josh Jackson vs West Virginia (9/3/2017) |
|---------------|----|--|
| Rushing TD | 23 | Travon McMillian vs Boston College (10/7/2017) |
| Passing | 70 | Travon McMillian from Josh Jackson vs. East Carolina (9/16/2017) |
| Passing TD | 70 | Travon McMillian from Josh Jackson vs. East Carolina (9/16/2017) |
| Punt Return | 91 | Greg Stroman vs North Carolina (10/21/2017) |
| Kick Return | 44 | James Clark vs West Virginia (9/3/2017) |
| INT Return | 69 | Reggie Floyd vs North Carolina (10/21/2017) |
| Fumble Return | 12 | Ricky Walker vs North Carolina (10/21/2017) |
| Punt | 54 | Oscar Bradburn vs West Virginia (9/3/2017) |
| Field Goal | 50 | Joey Slye vs Delaware (9/9/2017) |
| | | |

DRIVE START AVERAGES

| | HO | KIES | OPPONENTS | | |
|-------------|-----|------|-----------|------|--|
| OBTAINED | # | AVG | # | AVG | |
| Kickoff | 24 | 27.8 | 56 | 25.5 | |
| Punt | 69 | 35.1 | 40 | 19.3 | |
| Field goal | 4 | 24.0 | 7 | 36.0 | |
| umble | 5 | 78.6 | 2 | 33.0 | |
| nterception | 7 | 65.6 | 4 | 57.2 | |
| Downs | 5 | 26.8 | 7 | 30.0 | |
| All drives | 114 | 36.6 | 116 | 25.5 | |

2017 STATISTICS

SUPERLATIVES

| MOST BY A HO | | |
|-------------------------------|------|---|
| Rushes | 17 | Travon McMillian at Boston College (Oct 07, 2017) |
| Yards Rushing | 101 | Josh Jackson vs West Virginia (Sep 03, 2017) |
| TD Rushes | 1 | Travon McMillian vs West Virginia (Sep 03, 2017) |
| | | Deshawn McClease vs West Virginia (Sep 03, 2017) |
| | | Josh Jackson vs West Virginia (Sep 03, 2017) |
| | | Jalen Holston at East Carolina (Sep 16, 2017) |
| | | Coleman Fox at East Carolina (Sep 16, 2017) |
| | | Steven Peoples at East Carolina (Sep 16, 2017) |
| | | Deshawn McClease vs Old Dominion (Sep 23, 2017) |
| | | Steven Peoples vs Old Dominion (Sep 23, 2017) |
| | | Sean Savoy vs Clemson (Sep 30, 2017) |
| | | Travon McMillian at Boston College (Oct 07, 2017) |
| | | Jalen Holston vs North Carolina (Oct 21, 2017) |
| | | Josh Jackson vs Duke (Oct 28, 2017) |
| | | Deshawn McClease vs Duke (Oct 28, 2017) |
| Long Rush | 46 | Josh Jackson vs West Virginia (Sep 03, 2017) |
| Pass attempts | 40 | Josh Jackson vs Clemson (Sep 30, 2017) |
| Pass completions | 29 | Josh Jackson vs Clemson (Sep 30, 2017) |
| Yards Passing | 372 | Josh Jackson vs Clemison (Sep 30, 2017) Josh Jackson at East Carolina (Sep 16, 2017) |
| TD Passes | 5 | Josh Jackson at East Carolina (Sep 16, 2017) |
| Long Pass | 70 | Josh Jackson at East Carolina (Sep 16, 2017) |
| Receptions | 14 | Cam Phillips at East Carolina (Sep 16, 2017) |
| | | |
| Yards Receiving | 189 | Cam Phillips at East Carolina (Sep 16, 2017) |
| TD Receptions | 3 | Cam Phillips at East Carolina (Sep 16, 2017) |
| Long Reception Field Goals | 70 | Travon McMillian at East Carolina (Sep 16, 2017) |
| Field Goals | 3 | Joey Slye at East Carolina (Sep 16, 2017) |
| | | Joey Slye at Boston College (Oct 07, 2017) |
| Long Field Goal | 50 | Joey Slye vs Delaware (Sep 09, 2017) |
| Punts | 8 | Oscar Bradburn vs West Virginia (Sep 03, 2017) |
| Punting Avg | 46.5 | Oscar Bradburn vs West Virginia (Sep 03, 2017) |
| Long Punt | 54 | Oscar Bradburn vs West Virginia (Sep 03, 2017) |
| Punts inside 20 | 4 | Oscar Bradburn vs North Carolina (Oct 21, 2017) |
| | | Oscar Bradburn vs Duke (Oct 28, 2017) |
| Long Punt Return | 91 | Greg Stroman vs North Carolina (Oct 21, 2017) |
| Long Kickoff Return | 44 | James Clark vs West Virginia (Sep 03, 2017) |
| Tackles | 14 | Tremaine Edmunds vs Delaware (Sep 09, 2017) |
| Sacks | 1.5 | Tremaine Edmunds vs Delaware (Sep 09, 2017) |
| | | Ricky Walker vs North Carolina (Oct 21, 2017) |
| Tackles For Loss | 4.0 | Tremaine Edmunds vs Delaware (Sep 09, 2017) |
| Interceptions | 1 | Trevon Hill vs West Virginia (Sep 03, 2017) |
| | | Terrell Edmunds vs Delaware (Sep 09, 2017) |
| | | Greg Stroman at East Carolina (Sep 16, 2017) |
| | | Divine Deablo vs Old Dominion (Sep 23, 2017) |
| | | Andrew Motuapuaka vs North Carolina (Oct 21, 2017) |
| | | Reggie Floyd vs North Carolina (Oct 21, 2017) |
| | | Terrell Edmunds vs Duke (Oct 28, 2017) |

VIRGINIA TECH GAME HIGHS

| VIRGINIA TECH | I GAN | |
|------------------|-------|----------------------------------|
| Rushes | 62 | at East Carolina (Sep 16, 2017) |
| Yards Rushing | 287 | at East Carolina (Sep 16, 2017) |
| Yards Per Rush | 5.2 | vs West Virginia (Sep 03, 2017) |
| TD Rushes | 3 | vs West Virginia (Sep 03, 2017) |
| | | at East Carolina (Sep 16, 2017) |
| Pass attempts | 45 | vs Clemson (Sep 30, 2017) |
| Pass completions | 30 | vs Clemson (Sep 30, 2017) |
| Yards Passing | 388 | at East Carolina (Sep 16, 2017) |
| Yards Per Pass | 11.8 | at East Carolina (Sep 16, 2017) |
| TD Passes | 5 | at East Carolina (Sep 16, 2017) |
| Total Plays | 95 | at East Carolina (Sep 16, 2017) |
| Total Offense | 675 | at East Carolina (Sep 16, 2017) |
| Yards Per Play | 7.1 | at East Carolina (Sep 16, 2017) |
| Points | 64 | at East Carolina (Sep 16, 2017) |
| Sacks By | 6 | vs North Carolina (Oct 21, 2017) |
| First Downs | 34 | at East Carolina (Sep 16, 2017) |
| Penalties | 9 | at Boston College (Oct 07, 2017) |
| Penalty Yards | 69 | at East Carolina (Sep 16, 2017) |
| Turnovers | 3 | vs Clemson (Sep 30, 2017) |
| Interceptions By | 2 | vs North Carolina (Oct 21, 2017) |
| Punts | 8 | vs West Virginia (Sep 03, 2017) |
| Punting Avg | 46.5 | vs West Virginia (Sep 03, 2017) |
| Long Punt | 54 | vs West Virginia (Sep 03, 2017) |
| Punts inside 20 | 4 | vs North Carolina (Oct 21, 2017) |
| | | vs Duke (Oct 28, 2017) |
| Long Punt Return | 91 | vs North Carolina (Oct 21, 2017) |

| Rushes | 19 | |
|---------------------|------|--|
| Yards Rushing | 106 | |
| TD Rushes | 1 | FULLER, vs Clemson (Sep 30, 2017) |
| | | FEASTER, vs Clemson (Sep 30, 2017) |
| Long Rush | 42 | Crawford, J, vs West Virginia (Sep 03, 2017) |
| Pass attempts | 53 | Grier, Will, vs West Virginia (Sep 03, 2017) |
| Pass completions | 31 | Grier, Will, vs West Virginia (Sep 03, 2017) |
| Yards Passing | 371 | Grier, Will, vs West Virginia (Sep 03, 2017) |
| TD Passes | 3 | Grier, Will, vs West Virginia (Sep 03, 2017) |
| Long Pass | 76 | MINSHEW, Grdnr, at East Carolina (Sep 16, 2017) |
| Receptions | 13 | Jennings Jr., G, vs West Virginia (Sep 03, 2017) |
| Yards Receiving | 189 | Jennings Jr., G, vs West Virginia (Sep 03, 2017) |
| TD Receptions | 2 | Sills V, David, vs West Virginia (Sep 03, 2017) |
| Long Reception | 76 | BROWN, Trevon, at East Carolina (Sep 16, 2017) |
| Field Goals | 1 | Molina, Mike, vs West Virginia (Sep 03, 2017) |
| | | VERITY, Jake, at East Carolina (Sep 16, 2017) |
| | | AL. SPENCE, vs Clemson (Sep 30, 2017) |
| | | Lichtenberg, C, at Boston College (Oct 07, 2017) |
| | | Parker, A, vs Duke (Oct 28, 2017) |
| Long Field Goal | 35 | VERITY, Jake, at East Carolina (Sep 16, 2017) |
| Punts | 10 | Nick Pritchard, vs Delaware (Sep 09, 2017) |
| | | CATE, Bailey, vs Old Dominion (Sep 23, 2017) |
| | | Sheldon, T, vs North Carolina (Oct 21, 2017) |
| Punting Avg | 48.2 | Sheldon, T, vs North Carolina (Oct 21, 2017) |
| Long Punt | 58 | Sheldon, T, vs North Carolina (Oct 21, 2017) |
| Punts inside 20 | 3 | CATE, Bailey, vs Old Dominion (Sep 23, 2017) |
| Long Punt Return | 5 | Jamie Jarmon, vs Delaware (Sep 09, 2017) |
| Long Kickoff Return | 33 | Wilson, S, vs Duke (Oct 28, 2017) |
| Tackles | 14 | Allen,Z, at Boston College (Oct 07, 2017) |
| Sacks | 3.0 | Landry,H, at Boston College (Oct 07, 2017) |
| Tackles For Loss | 3.0 | Allen,Z, at Boston College (Oct 07, 2017) |
| | | Landry,H, at Boston College (Oct 07, 2017) |
| Interceptions | 1 | CARTER, Sean, vs Old Dominion (Sep 23, 2017) |
| | | O'DANIEL, vs Clemson (Sep 30, 2017) |
| | | A. BRYANT, vs Clemson (Sep 30, 2017) |
| | | Yiadom,I, at Boston College (Oct 07, 2017) |

OPPONENT GAME HIGHS

| OFFORLATA | | |
|------------------|------|----------------------------------|
| Rushes | 46 | vs Delaware (Sep 09, 2017) |
| Yards Rushing | 221 | vs West Virginia (Sep 03, 2017) |
| Yards Per Rush | 6.3 | vs West Virginia (Sep 03, 2017) |
| TD Rushes | 2 | vs Clemson (Sep 30, 2017) |
| Pass attempts | 54 | vs West Virginia (Sep 03, 2017) |
| Pass completions | 31 | vs West Virginia (Sep 03, 2017) |
| Yards Passing | 371 | vs West Virginia (Sep 03, 2017) |
| Yards Per Pass | 8.9 | vs Clemson (Sep 30, 2017) |
| TD Passes | 3 | vs West Virginia (Sep 03, 2017) |
| Total Plays | 89 | vs West Virginia (Sep 03, 2017) |
| Total Offense | 592 | vs West Virginia (Sep 03, 2017) |
| Yards Per Play | 6.7 | vs West Virginia (Sep 03, 2017) |
| Points | 31 | vs Clemson (Sep 30, 2017) |
| Sacks By | 5 | at Boston College (Oct 07, 2017) |
| First Downs | 29 | vs West Virginia (Sep 03, 2017) |
| Penalties | 14 | vs North Carolina (Oct 21, 2017) |
| Penalty Yards | 100 | vs North Carolina (Oct 21, 2017) |
| Turnovers | 3 | at East Carolina (Sep 16, 2017) |
| | | vs North Carolina (Oct 21, 2017) |
| Interceptions By | 2 | vs Clemson (Sep 30, 2017) |
| Punts | 11 | vs North Carolina (Oct 21, 2017) |
| Punting Avg | 43.8 | vs North Carolina (Oct 21, 2017) |
| Long Punt | 58 | vs North Carolina (Oct 21, 2017) |
| Punts inside 20 | 3 | vs Old Dominion (Sep 23, 2017) |
| Long Punt Return | 5 | vs Delaware (Sep 09, 2017) |
| | | |

2017 STATISTICS

VIRGINIA TECH MISCELLANEOUS STATS

| DATE | OWN CONVERSIO | SCORE | OVERALL | 1ST QTR | 2ND QTR | 3RD QTR | 4TH QTR |
|---|--|---------------|-----------------|---------------|---------------------------------------|---------------|---------------------|
| Sept. 3 | vs West Virginia | W 31-24 | 3-15 20.0% | 0-4 0.0% | 2-5 40.0% | 1-3 33.3% | 0-3 0.0% |
| Sept. 9 | Delaware | W 27-0 | 3-11 27.3% | 1-3 33.3% | 0-3 0.0% | 0-2 0.0% | 2-3 66.7% |
| Sept. 16 | at East Carolina | W 64-17 | 9-15 60.0% | 4-5 80.0% | 1-4 25.0% | 2-2 100.0% | 2-4 50.0% |
| Sept. 23 | Old Dominion | W 38-0 | 11-18 61.1% | 3-6 50.0% | 2-3 66.7% | 4-5 80.0% | 2-4 50.0% |
| Sept. 30 | Clemson | L 17-31 | 4-15 26.7% | 1-5 20.0% | 1-3 33.3% | 0-3 0.0% | 2-4 50.0% |
| Oct. 7 | at Boston College | W 23-10 | 8-20 40.0% | 0-2 0.0% | 6-8 75.0% | 2-5 40.0% | 0-5 0.0% |
| Oct. 21 | North Carolina | W 59-7 | 8-17 47.1% | 2-5 40.0% | 3-4 75.0% | 1-3 33.3% | 2-5 40.0% |
| Oct. 28 | Duke | W 24-3 | 6-16 37.5% | 1-3 33.3% | 0-4 0.0% | 2-5 40.0% | 3-4 75.0% |
| Nov. 4 | at Miami | | | | | | |
| Nov. 11 | at Georgia Tech | | | | | | |
| Nov. 18 | Pitt | | | | | | |
| Nov. 24 | at Virginia | | | | | | |
| 101.24 | Virginia Tech | | 52-127 40.9% | 12-33 36.4% | 15-34 44.1% | 12-28 42.9% | 13-32 40.6% |
| | Opponents | | 31-129 24.0% | 12-37 32.4% | 7-34 20.6% | 7-31 22.6% | 5-27 18.5% |
| | Opponents | | 31-129 24.070 | 12-37 32.470 | 7-34 20.070 | 7-31 22:070 | J-27 10.J% |
| | WN CONVERSIO | NG | | | | | |
| DATE | OPPONENT | SCORE | OVERALL | 1ST QTR | 2ND QTR | 3RD QTR | 4TH QTR |
| Sept. 3 | vs West Virginia | W 31-24 | 1-1 100.0% | 1-1 100.0% | 0-0 0.0% | 0-0 0.0% | 0-0 0.0% |
| Sept. 9 | Delaware | W 27-0 | 0-0 0.0% | 0-0 0.0% | 0-0 0.0% | 0-0 0.0% | 0-0 0.0% |
| Sept. 16 | at East Carolina | W 64-17 | 1-1 100.0% | 0-0 0.0% | 0-0 0.0% | 0-0 0.0% | 1-1 100.0% |
| Sept. 23 | Old Dominion | W 38-0 | 0-0 0.0% | 0-0 0.0% | 0-0 0.0% | 0-0 0.0% | 0-0 0.0% |
| Sept. 30 | Clemson | L 17-31 | 3-5 60.0% | 0-0 0.0% | 0-0 0.0% | 1-3 33.3% | 2-2 100.0% |
| Oct. 7 | at Boston College | W 23-10 | 0-1 0.0% | 0-0 0.0% | 0-0 0.0% | 0-0 0.0% | 0-1 0.0% |
| Oct. 21 | North Carolina | W 59-7 | 0-1 0.0% | 0-0 0.0% | 0-0 0.0% | 0-0 0.0% | 0-1 0.0% |
| Oct. 21 | Duke | W 24-3 | 1-4 25.0% | 0-1 0.0% | 0-1 0.0% | 1-2 50.0% | 0-0 0.0% |
| Nov. 4 | at Miami | 11 24 0 | 1 4 20.070 | 0 1 0.078 | 0 1 0.070 | 12 00.070 | 0 0 0.070 |
| Nov. 11 | at Georgia Tech | | | | | | |
| Nov. 18 | Pitt | | | | · · · · · · · · · · · · · · · · · · · | | |
| Nov. 24 | at Virginia | | | | | | |
| 101.24 | Virginia Tech | | 6-13 46.2% | 1-2 50.0% | 0-1 0.0% | 2-5 40.0% | 3-5 60.0% |
| | Opponents | | 6-12 50.0% | 0-1 0.0% | 2-4 50.0% | 2-2 100.0% | 2-5 40.0% |
| | opponento | | 0 12 0010 // | 01000 | 2 4 001070 | 2.2 1001078 | 2 0 401070 |
| | F POSSESSION | | | | | | |
| DATE | OPPONENT | SCORE | OVERALL | 1ST QTR | 2ND QTR | 3RD QTR | 4TH QT |
| Sept. 3 | vs West Virginia | W 31-24 | 31:00 | 7:24 | 6:32 | 7:22 | 9:4 |
| Sept. 9 | Delaware | W 27-0 | 23:13 | 2:33 | 7:13 | 4:39 | 8:4 |
| Sept. 16 | at East Carolina | W 64-17 | 39:13 | 8:18 | 11:57 | 9:56 | 9:0 |
| Sept. 23 | Old Dominion | W 38-0 | 38:15 | 9:03 | 7:02 | 10:00 | 12:1 |
| Sept. 30 | Clemson | L 17-31 | 29:16 | 8:28 | 7:20 | 5:52 | 7:3 |
| Oct. 7 | at Boston College | W 23-10 | 34:03 | 6:00 | 9:21 | 10:47 | 7:5 |
| Oct. 21 | North Carolina | W 59-7 | 29:45 | 6:38 | 6:34 | 5:17 | 11:1 |
| Oct. 28 | Duke | W 24-3 | 33:29 | 9:02 | 5:16 | 10:03 | 9:0 |
| 001.20 | | | | | | | |
| | at Miami | | | | | | |
| Nov. 4 | at Miami | | | | | | |
| Nov. 4 Nov. 11 | at Miami at Georgia Tech | | | | | | |
| Nov. 4 Nov. 11 Nov. 18 | at Miami at Georgia Tech Pitt | | | | | | |
| Nov. 4 Nov. 11 Nov. 18 | at Miami at Georgia Tech Pitt at Virginia | Total | 258:14 | 57:26 | 61:15 | 63:56 | 75:3 |
| Nov. 4 Nov. 11 Nov. 18 Nov. 24 | at Miami at Georgia Tech Pitt | Total Avg. | 258:14 32:16 | 57:26 7:10 | 61:15 7:39 | 63:56 7:59 | |
| Nov. 4 Nov. 11 Nov. 18 | at Miami at Georgia Tech Pitt at Virginia Virginia Tech | Avg. | 32:16 | 7:10 | 7:39 | 7:59 | 75:3 9:2 44:2 |
| Nov. 4 Nov. 11 Nov. 18 | at Miami at Georgia Tech Pitt at Virginia | | | | | | |

RED ZONE STATS

| VIRGINI | A TECH INSIDE (| OPPONENT R | ED-ZONE TIMES | TIMES | TOTAL | | RUSH | PASS | FGS | | | FAILED TO | SCORE INS | | |
|----------|---------------------|------------|------------------|--------|-------|-----|------|------|------|-----|-------|-----------|-----------|------|------|
| DATE | OPPONENT | SCORE | IN RZ | SCORED | PTS | TDS | TDS | TDS | MADE | FGA | DOWNS | INT | FUMB | HALF | GAME |
| Sept. 3 | vs West Virginia | W 31-24 | 6 | 4 | 24 | 3 | 3 | 0 | 1 | 2 | 0 | 0 | 0 | 0 | 0 |
| Sept. 9 | Delaware | W 27-0 | 2 | 2 | 10 | 1 | 0 | 1 | 1 | 0 | 0 | 0 | 0 | 0 | 0 |
| Sept. 16 | at East Carolina | W 64-17 | 8 | 8 | 44 | 5 | 3 | 2 | 3 | 0 | 0 | 0 | 0 | 0 | 0 |
| Sept. 23 | Old Dominion | W 38-0 | 6 | 5 | 31 | 4 | 2 | 2 | 1 | 1 | 0 | 0 | 0 | 0 | 0 |
| Sept. 30 | Clemson | L 17-31 | 2 | 1 | 7 | 1 | 1 | 0 | 0 | 0 | 1 | 0 | 0 | 0 | 0 |
| Oct. 7 | at Boston College | W 23-10 | 4 | 3 | 9 | 0 | 0 | 0 | 3 | 0 | 1 | 0 | 0 | 0 | 0 |
| Oct. 21 | North Carolina | W 59-7 | 6 | 6 | 38 | 5 | 1 | 4 | 1 | 0 | 0 | 0 | 0 | 0 | 0 |
| Oct. 28 | Duke | W 24-3 | 3 | 3 | 17 | 2 | 2 | 0 | 1 | 0 | 0 | 0 | 0 | 0 | 0 |
| Nov. 4 | at Miami | | | | | | | | | | | | | | |
| Nov. 11 | at Georgia Tech | | | | | | | | | | | | | | |
| Nov. 18 | Pitt | | | | | | | | | | | | | | |
| Nov. 24 | at Virginia | | | | | | | | | | | | | | |
| | Totals 32 of 37 (86 | 6.5%) | 37 | 32 | 180 | 21 | 12 | 9 | 11 | 3 | 2 | 0 | 0 | 0 | 0 |

| | ENT INSIDE VIRG | | | TIMES | TIMES | TOTAL | | RUSH | PASS | FGS | | F | AILED TO | SCORE INS | IDE RZ | |
|----------|---------------------|--------|-------|----------|---------------|---------|---------|------|------|------|-----|-------|----------|-----------|--------|------|
| DATE | OPPONENT | SC | ORE | IN RZ | SCORED | PTS | TDS | TDS | TDS | MADE | FGA | DOWNS | INT | FUMB | HALF | GAME |
| Sept. 3 | vs West Virginia | W | 31-24 | 4 | 3 | 17 | 2 | 0 | 2 | 1 | 0 | 0 | 0 | 0 | 1 | 0 |
| Sept. 9 | Delaware | W | 27-0 | 2 | 0 | 0 | 0 | 0 | 0 | 0 | 1 | 0 | 1 | 0 | 0 | 0 |
| Sept. 16 | at East Carolina | W | 64-17 | 2 | 2 | 10 | 1 | 0 | 1 | 1 | 0 | 0 | 0 | 0 | 0 | 0 |
| Sept. 23 | Old Dominion | W | 38-0 | 0 | 0 | 0 | 0 | 0 | 0 | 0 | 0 | 0 | 0 | 0 | 0 | 0 |
| Sept. 30 | Clemson | L | 17-31 | 3 | 3 | 17 | 2 | 2 | 0 | 1 | 0 | 0 | 0 | 0 | 0 | 0 |
| Oct. 7 | at Boston College | W | 23-10 | 1 | 1 | 3 | 0 | 0 | 0 | 1 | 0 | 0 | 0 | 0 | 0 | 0 |
| Oct. 21 | North Carolina | W | 59-7 | 0 | 0 | 0 | 0 | 0 | 0 | 0 | 0 | 0 | 0 | 0 | 0 | 0 |
| Oct. 28 | Duke | W | 24-3 | 2 | 1 | 3 | 0 | 0 | 0 | 1 | 0 | 1 | 0 | 0 | 0 | 0 |
| Nov. 4 | at Miami | | | | | | | | | | | | | | | |
| Nov. 11 | at Georgia Tech | | | | | | | | | | | | | | | |
| Nov. 18 | Pitt | | | | | | | | | | | | | | | |
| Nov. 24 | at Virginia | | | | | | | | | | | | | | | |
| | Totals 10 of 14 (71 | .4%) | | 14 | 10 | 50 | 5 | 2 | 3 | 5 | 1 | 1 | 1 | 0 | 1 | 0 |
| 32 | 🔰 @VT_Fo | otball | | HokiesFB | e Hoki | eSports | hokiesp | orts | | | | | | | | |

VIRGINIA TECH HOKIES

2017 STATISTICS

| VIF | OPPONENT | SCORING SCORING PLAY | PLAYS-YDSTOP |
|----------|--------------------------------|---|-----------------|
| 1 | West Virginia | FG Slye, Joey 25 | 12-58-4:46 |
| 2 | West Virginia | Jackson, J 5 Rush (Slye, Joey) | 8-47-2:55 |
| 3 | West Virginia | McClease, D 12 Rush (Slye, Joey) | 4-71-1:28 |
| 3 | West Virginia | Phillips, C 32 Pass From Jackson, J (Slye, Joey) | 1-32-0:08 |
| 4 | West Virginia | McMillian, T 3 Rush (Slye, Joey) | 6-82-2:23 |
| 1 | Delaware | Stroman, G 61 Punt Return (Slye, Joey) | 0-02-2.23 |
| 2 | Delaware | FG Slye, Joey 50 | 8-40-3:25 |
| 2 | Delaware | McMillian, T 4 Pass From Jackson, J (Slye, Joey) | 6-80-1:39 |
| 4 | Delaware | Phillips, C 28 Pass From Jackson, J (Slye, Joey) | 6-66-2:32 |
| 4 | Delaware | FG Slye, Joey 24 | 4-3-1:19 |
| 1 | East Carolina | Peoples, S 1 Rush (Slye, Joey) | 12-84-4:09 |
| 2 | East Carolina | Phillips, C 10 Pass From Jackson, J (Slye, Joey) | 13-79-4:23 |
| 2 | East Carolina East Carolina | FG Slye, Joey 25 | 11-56-3:25 |
| 2 | East Carolina East Carolina | FG Siye, Joey 25 FG Siye, Joey 34 | 13-62-5:40 |
| 2 | East Carolina East Carolina | | 4-8-1:03 |
| | | FG Slye, Joey 37 | |
| 3 | East Carolina | Phillips, C 31 Pass From Jackson, J (pass failed) | 6-75-2:07 |
| 3 | East Carolina | McMillian, T 70 Pass From Jackson, J (Slye, Joey) | 1-70-0:10 |
| 3 | East Carolina | Phillips, C 45 Pass From Jackson, J (Slye, Joey) | 6-70-2:13 |
| 3 | East Carolina | Savoy, S 9 Pass From Jackson, J (Slye, Joey) | 4-32-1:37 |
| 3 | East Carolina | Holston, J 1 Rush (Slye, Joey) | 7-62-3:49 |
| 4 | East Carolina | Fox, C 5 Rush (Johnson, B) | 2-34-0:51 |
| 1 | | FG Slye, Joey 31 | 7-35-2:29 |
| 2 | | Peoples, S 17 Pass From Jackson, J (Slye, Joey) | 2-41-0:36 |
| 2 | Old Dominion | | 11-79-3:04 |
| 3 | Old Dominion | Peoples, S 43 Pass From Jackson, J (Slye, Joey) | 3-70-1:06 |
| 3 | Old Dominion | | 11-59-4:36 |
| 4 | Old Dominion | McClease, D 5 Rush (Slye, Joey) | 9-64-4:03 |
| 2 | Clemson | FG Slye, Joey 43 | 10-52-4:37 |
| 4 | Clemson | Savoy, S 2 Rush (Slye, Joey) | 1-2-0:04 |
| 4 | Clemson | Savoy, S 30 Pass From Jackson, J (Slye, Joey) | 11-72-3:42 |
| 1 | Boston College | Savoy, S 53 Pass From Jackson, J (Slye, Joey) | 4-77-1:22 |
| 2 | Boston College | FG Slye, Joey 34 | 11-50-4:12 |
| 2 | Boston College | McMillian, T 23 Rush (Slye, Joey) | 11-68-3:55 |
| 3 | Boston College | FG Slye, Joey 29 | 8-64-4:16 |
| 4 | Boston College | FG Slye, Joey 26 | 6-26-2:46 |
| 1 | North Carolina | Walker, R 12 Fumble Return (Slye, Joey) | - |
| 1 | North Carolina | Stroman, G 91 Punt Return (Slye, Joey) | - |
| 2 | North Carolina | McMillian, T 4 Pass From Jackson, J (Slye, Joey) | 12-55-4:54 |
| | North Carolina | Floyd, R 69 Interception Return (Slye, Joey) | - |
| 2 2 | North Carolina | Kumah, E 8 Pass From Jackson, J (Slye, Joey) | 6-70-1:15 |
| 3 | North Carolina | Phillips, C 8 Pass From Jackson, J (Slye, Joey) | 3-15-0:56 |
| 3 | North Carolina | FG Slye, Joey 37 | 4-1-1:09 |
| 3 | North Carolina | Denmark, S 16 Pass From Bush, AJ (Slye, Joey) | 4-70-1:23 |
| 4 | North Carolina | Holston, J 1 Rush (Johnson, B) | 14-75-7:04 |
| 1 | Duke | McClease, D 4 Rush (Slye, Joey) | 9-71-3:58 |
| 2 | Duke | FG Slye, Joey 34 | 4-2-0:36 |
| 2 2 | Duke | Savoy, S 26 Pass From Jackson, J (Slye, Joey) | 3-42-0:15 |
| 2 3 | Duke | Jackson, J 6 Rush (Slye, Joey) | 8-43-4:23 |
| ਤ Tot | | Jaonaon, J O Nuan (Olye, JUey) | 306-2314-116:43 |
| 100 | a13 | | 300-2314-110:43 |

48 Total Scores (13 Run, 18 Pass, 13 FG, 2 S.T., 0 Safety, 2 Defense)

8 First Quarter Scores (2 Run, 1 Pass, 2 FG, 3 S.T., 0 Safety, 1 Defense)

17 Second Quarter Scores (3 Run, 6 Pass, 7 FG, 1 S.T., 0 Safety, 1 Defense)

- 14 Third Quarter Scores (3 Run, 9 Pass, 2 FG, 0 S.T., 0 Safety, 0 Defense)
- 9 Fourth Quarter Scores (5 Run, 2 Pass, 2 FG, 0 S.T., 0 Safety, 0 Defense)

0 Overtime Scores (0 Run, 0 Pass, 0 FG, 0 S.T., 0 Safety, 0 Defense)

| 14 plays - vs. North Carolina (14-75-7:04 TD) |
|---|
| 84 yards - vs. East Carolina (12-84-4:09 TD) |
| 7:04 - vs. North Carolina (14-75-7:04 TD) |
| 2:39 |
| |

| OF | PONENT SCO | ORING SCORING PLAY | PLAYS-YDSTOP |
|-----|--------------------|---|---------------------|
| 2 | West Virginia | Sills V, David 11 Pass From Grier, Will (Molina, Mike) | 10-86-4:34 |
| 3 | West Virginia | FG Molina, Mike 34 | 7-58-2:33 |
| 3 | West Virginia | Sills V, David 10 Pass From Grier, Will (Molina, Mike) | 8-79-2:49 |
| 4 | West Virginia | Jennings Jr., G 60 Pass From Grier, Will (Molina, Mike) | 2-73-0:29 |
| 1 | East Carolina | GRAYSON, Davon 9 Pass From MINSHEW, Grdnr (VERITY, Jake |) 7-75-2:07 |
| 1 | East Carolina | BROWN, Trevon 76 Pass From MINSHEW, Grdnr (VERITY, Jake |) 2-75-0:49 |
| 1 | East Carolina | FG VERITY, Jake 35 | 10-63-3:46 |
| 1 | Clemson | FG AL. SPENCE 23 | 10-47-3:34 |
| 1 | Clemson | FEASTER 60 Pass From K. BRYANT (AL. SPENCE) | 3-66-1:20 |
| 2 | Clemson | FULLER 1 Rush (AL. SPENCE) | 6-75-1:51 |
| 3 | Clemson | FEASTER 1 Rush (AL. SPENCE) | 10-51-5:43 |
| 4 | Clemson | O'DANIEL 22 Interception Return (AL. SPENCE) | - |
| 1 | Boston College | FG Lichtenberg,C 32 | 9-60-3:02 |
| 4 | Boston College | Brown,A 25 Pass From Smith,J (Lichtenberg,C) | 3-75-1:02 |
| 4 | North Carolina | Ratliff, A 43 Pass From Surratt, C (Jones, F) | 8-70-3:56 |
| 2 | Duke | FG Parker, A 31 | 12-80-5:42 |
| Tot | als | | 107-1033-43:17 |
| Ave | rage Scoring Drive | | 7.1 plays-68.9 yds. |

16 Total Scores (2 Run, 8 Pass, 5 FG, 0 S.T., 0 Safety, 1 Defense)

6 First Quarter Scores (0 Run, 3 Pass, 3 FG, 0 S.T., 0 Safety, 0 Defense)
3 Second Quarter Scores (1 Run, 1 Pass, 1 FG, 0 S.T., 0 Safety, 0 Defense)

3 Third Quarter Scores (1 Run, 1 Pass, 1 FG, 0 S.T., 0 Safety, 0 Defense)

4 Fourth Quarter Scores (0 Run, 3 Pass, 0 FG, 1 S.T., 0 Safety, 1 Defense)

0 Overtime Scores (0 Run, 0 Pass, 0 FG, 0 S.T., 0 Safety, 0 Defense)

| Most plays in a se | coring drive: | 12 plays - vs. Duke (12-80-5:42 FG) |
|--------------------|---------------------------|--|
| Longest scoring of | drive: | 86 yards - vs. West Virginia (10-86-4:34 TD) |
| Longest TOP sco | ring drive: | 5:43 - vs. Clemson (10-51-5:43 TD) |
| Average TOP on | offensive scoring drives: | 2:53 |

17 FOOTBALL GAME NOTES _____

2017 STATISTICS

OFFENSIVE GAME-BY-GAME

| PASSING #17 JACKSON, J | • | TT C | ОМР | INT | PCT | VA | RDS | тр | LONG | SACK | | YDS | EFFIC |
|---|--|---|--|---|--|---|--|--|--|-------|----|------|-------|
| West Virginia | | TT C | 15 | 0 | 57.7 | IA | 235 | 1 TD | 39 | | | 2 | 146.3 |
| Delaware | | 28 | 16 | 0 | 57.1 | | 235 | 2 | 39 | 1 | | 5 | 140.3 |
| | | | | | | | | | | | | | |
| East Carolina | | 31 | 24 | 0 | 77.4 | | 372 | 5 | 70 | 1 | | 11 | 231.4 |
| Old Dominion | | 30 | 20 | 1 | 66.7 | | 298 | 3 | 43 | 11 | | 3 | 176.4 |
| Clemson | | 44 | 29 | 2 | 65.9 | | 251 | 1 | 35 | 1 | | 6 | 112.2 |
| Boston College | | 33 | 22 | 1 | 66.7 | | 322 | 1 | 53 | 5 | | 35 | 152.6 |
| North Carolina | | 20 | 10 | 0 | 50.0 | | 132 | 3 | 33 | 1 | | 3 | 154.9 |
| Duke | | 27 | 13 | 0 | 48.1 | | 200 | 1 | 40 | 1 | | 5 | 122.6 |
| TOTALS | 23 | 39 | 149 | 4 | 62.3 | 2 | 2032 | 17 | 70 | 12 | | 70 | 153.9 |
| #6Q BUSH, AJ | A | т с | ОМР | INT | РСТ | YA | RDS | TD | LONG | SACK | | YDS | EFFIC |
| East Carolina | | 2 | 1 | 0 | 50.0 | | 16 | 0 | 16 | 0 | | 0 | 117.2 |
| Old Dominion | | 2 | 1 | 0 | 50.0 | | 13 | 0 | 13 | 0 | | 0 | 104.6 |
| North Carolina | | 7 | 5 | 0 | 71.4 | | 70 | 1 | 20 | 0 | | 0 | 202.6 |
| TOTALS | | 11 | 7 | 0 | 63.6 | | 99 | 1 | 20 | 0 | | 0 | 169.2 |
| #91 BRADBURN, O | A | гт с | ОМР | INT | РСТ | YA | RDS | TD | LONG | SACK | | YDS | EFFIC |
| Clemson | | 1 | 1 | 0 | 100.0 | | 1 | 0 | 1 | 0 | | 0 | 108.4 |
| TOTALS | | 1 | 1 | 0 | 100.0 | | 1 | 0 | 1 | 0 | | 0 | 108.4 |
| #TM TEAM | • | гт с | ОМР | INT | РСТ | VA | RDS | TD | LONG | SACK | | YDS | EFFIC |
| Delaware | A | 1 C | 0 | 0 | 0.0 | IA | 0 | 0 | 0 | 0 | | 0 | 0.0 |
| Duke | | 1 | 0 | 0 | 0.0 | | 0 | 0 | 0 | 0 | | 0 | 0.0 |
| TOTALS | | 2 | 0 | 0 | 0.0 | | 0 | 0 | 0 | 0 | | 0 | 0.0 |
| | | | | | | | - | | | | | | |
| #5 PHILLIPS, C | A | | ОМР | INT | PCT | YA | RDS | TD | LONG | SACK | | YDS | EFFIC |
| West Virginia | | 1 | 0 | 0 | 0.0 | | 0 | 0 | 0 | 0 | | 0 | 0.0 |
| TOTALS | | 1 | 0 | 0 | 0.0 | | 0 | 0 | 0 | 0 | | 0 | 0.0 |
| DUCHING | | | | | | | | | | | | | |
| RUSHING PLAYER | NO-YDS/TD | WVU | DEL | ECU | ODU | CU | BC | UNC | DUKE | MIAMI | GT | PITT | UVA |
| PLAYER | | WVU 9-34/1 | DEL | ECU | ODU 7-41/0 | CU 6-29/0 | BC | UNC | DUKE | MIAMI | GT | PITT | UVA |
| PLAYER McMillian, T RB | 76-353/2 | 9-34/1 | 5-15/0 | 11-72/0 | 7-41/0 | 6-29/0 | 17-88/1 | 11-45/0 | 10-29/0 | MIAMI | GT | PITT | UVA |
| PLAYER McMillian, T RB McClease, D RB | 76-353/2 53-234/3 | 9-34/1 8-51/1 | 5-15/0 3-7/0 | 11-72/0 11-55/0 | 7-41/0 9-35/1 | 6-29/0 3-9/0 | 17-88/1 4-2/0 | 11-45/0 DNP | 10-29/0 15-75/1 | MIAMI | GT | PITT | UVA |
| PLAYER McMillian, T RB McClease, D RB Fox, C RB | 76-353/2 53-234/3 38-222/1 | 9-34/1 8-51/1 DNP | 5-15/0 3-7/0 DNP | 11-72/0 11-55/0 8-34/1 | 7-41/0 9-35/1 11-66/0 | 6-29/0 3-9/0 5-39/0 | 17-88/1 4-2/0 5-14/0 | 11-45/0 DNP 7-58/0 | 10-29/0 15-75/1 2-11/0 | MIAMI | GT | PITT | UVA |
| PLAYER McMillian, T RB McClease, D RB Fox, C RB Jackson, J QB | 76-353/2 53-234/3 38-222/1 67-193/2 | 9-34/1 8-51/1 DNP 11-101/1 | 5-15/0 3-7/0 DNP 8-19/0 | 11-72/0 11-55/0 8-34/1 35/0 | 7-41/0 9-35/1 11-66/0 10-29/0 | 6-29/0 3-9/0 5-39/0 9-13/0 | 17-88/1 4-2/0 5-14/0 143/0 | 11-45/0 DNP 7-58/0 5-19/0 | 10-29/0 15-75/1 2-11/0 7-20/1 | MIAMI | GT | PITT | UVA |
| PLAYER McMillian, T RB McClease, D RB Fox, C RB Jackson, J QB Peoples, S RB | 76-353/2 53-234/3 38-222/1 67-193/2 38-140/2 | 9-34/1 8-51/1 DNP 11-101/1 13-39/0 | 5-15/0 3-7/0 DNP 8-19/0 2-6/0 | 11-72/0 11-55/0 8-34/1 35/0 8-26/1 | 7-41/0 9-35/1 11-66/0 10-29/0 13-62/1 | 6-29/0 3-9/0 5-39/0 9-13/0 DNP | 17-88/1 4-2/0 5-14/0 143/0 DNP | 11-45/0 DNP 7-58/0 5-19/0 DNP | 10-29/0 15-75/1 2-11/0 7-20/1 2-7/0 | MIAMI | GT | PITT | |
| PLAYER McMillian, T RB McClease, D RB Fox, C RB Jackson, J QB Peoples, S RB Bush, AJ QB | 76-353/2 53-234/3 38-222/1 67-193/2 38-140/2 13-116/0 | 9-34/1 8-51/1 DNP 11-101/1 13-39/0 DNP | 5-15/0 3-7/0 DNP 8-19/0 2-6/0 DNP | 11-72/0 11-55/0 8-34/1 35/0 8-26/1 5-66/0 | 7-41/0 9-35/1 11-66/0 10-29/0 13-62/1 4-31/0 | 6-29/0 3-9/0 5-39/0 9-13/0 DNP DNP | 17-88/1 4-2/0 5-14/0 143/0 DNP DNP | 11-45/0 DNP 7-58/0 5-19/0 DNP 4-19/0 | 10-29/0 15-75/1 2-11/0 7-20/1 2-7/0 DNP | MIAMI | GT | PITT | |
| PLAYER McMillian, T RB McClease, D RB Fox, C RB Jackson, J QB Peoples, S RB Bush, AJ QB Holston, J RB | 76-353/2 53-234/3 38-222/1 67-193/2 38-140/2 13-116/0 41-113/2 | 9-34/1 8-51/1 DNP 11-101/1 13-39/0 DNP - | 5-15/0 3-7/0 DNP 8-19/0 2-6/0 DNP 8-32/0 | 11-72/0 11-55/0 8-34/1 35/0 8-26/1 5-66/0 10-39/1 | 7-41/0 9-35/1 11-66/0 10-29/0 13-62/1 4-31/0 DNP | 6-29/0 3-9/0 5-39/0 9-13/0 DNP DNP | 17-88/1 4-2/0 5-14/0 143/0 DNP DNP 5-9/0 | 11-45/0 DNP 7-58/0 5-19/0 DNP 4-19/0 11-15/1 | 10-29/0 15-75/1 2-11/0 7-20/1 2-7/0 DNP 7-18/0 | MIAMI | GT | PITT | UVA |
| PLAYER McMillian, T RB McClease, D RB Fox, C RB Jackson, J QB Peoples, S RB Bush, AJ QB Holston, J RB Savoy, S WR | 76-353/2 53-234/3 38-222/1 67-193/2 38-140/2 13-116/0 41-113/2 16-74/1 | 9-34/1 8-51/1 DNP 11-101/1 13-39/0 DNP - 3-6/0 | 5-15/0 3-7/0 DNP 8-19/0 2-6/0 DNP | 11-72/0 11-55/0 8-34/1 35/0 8-26/1 5-66/0 10-39/1 1-1/0 | 7-41/0 9-35/1 11-66/0 10-29/0 13-62/1 4-31/0 DNP 1-11/0 | 6-29/0 3-9/0 5-39/0 9-13/0 DNP DNP - 2-8/1 | 17-88/1 4-2/0 5-14/0 143/0 DNP DNP 5-9/0 31/0 | 11-45/0 DNP 7-58/0 5-19/0 DNP 4-19/0 11-15/1 3-19/0 | 10-29/0 15-75/1 2-11/0 7-20/1 2-7/0 DNP 7-18/0 3-30/0 | MIAMI | GT | PITT | UVA |
| PLAYER McMillian, T RB McClease, D RB Fox, C RB Jackson, J QB Peoples, S RB Bush, AJ QB Holston, J RB Savoy, S WR Pimpleton, K WR | 76-353/2 53-234/3 38-222/1 67-193/2 38-140/2 13-116/0 41-113/2 16-74/1 1-4/0 | 9-34/1 8-51/1 DNP 11-101/1 13-39/0 DNP - 3-6/0 DNP | 5-15/0 3-7/0 DNP 8-19/0 2-6/0 DNP 8-32/0 - | 11-72/0 11-55/0 8-34/1 35/0 8-26/1 5-66/0 10-39/1 1-1/0 | 7-41/0 9-35/1 11-66/0 10-29/0 13-62/1 4-31/0 DNP 1-11/0 | 6-29/0 3-9/0 5-39/0 9-13/0 DNP DNP | 17-88/1 4-2/0 5-14/0 143/0 DNP DNP 5-9/0 31/0 | 11-45/0 DNP 7-58/0 5-19/0 DNP 4-19/0 11-15/1 3-19/0 1-4/0 | 10-29/0 15-75/1 2-11/0 7-20/1 2-7/0 DNP 7-18/0 3-30/0 DNP | MIAMI | GT | PITT | UVA |
| PLAYER McMillian, T RB McClease, D RB Fox, C RB Jackson, J QB Peoples, S RB Bush, AJ QB Holston, J RB Savoy, S WR Pimpleton, K WR Murphy, H WR | 76-353/2 53-234/3 38-222/1 67-193/2 38-140/2 13-116/0 41-113/2 16-74/1 1-4/0 1-3/0 | 9-34/1 8-51/1 DNP 11-101/1 13-39/0 DNP - 3-6/0 DNP DNP | 5-15/0 3-7/0 DNP 8-19/0 2-6/0 DNP 8-32/0 - - - DNP | 11-72/0 11-55/0 8-34/1 35/0 8-26/1 5-66/0 10-39/1 1-1/0 - | 7-41/0 9-35/1 11-66/0 10-29/0 13-62/1 4-31/0 DNP 1-11/0 - | 6-29/0 3-9/0 5-39/0 9-13/0 DNP DNP - 2-8/1 DNP | 17-88/1 4-2/0 5-14/0 143/0 DNP DNP 5-9/0 31/0 - | 11-45/0 DNP 7-58/0 5-19/0 DNP 4-19/0 11-15/1 3-19/0 1-4/0 1-3/0 | 10-29/0 15-75/1 2-11/0 7-20/1 2-7/0 DNP 7-18/0 3-30/0 DNP DNP | MIAMI | GT | PITT | |
| PLAYER McMilian, T RB McClease, D RB Fox, C RB Jackson, J QB Peoples, S RB Bush, AJ QB Holston, J RB Savoy, S WR Pimpleton, K WR Murphy, H WR Clark, J WR | 76-353/2 53-234/3 38-222/1 67-193/2 38-140/2 13-116/0 41-113/2 16-74/1 1-4/0 1-3/0 3-2/0 | 9-34/1 8-51/1 DNP 11-101/1 13-39/0 DNP - 3-6/0 DNP DNP 1-3/0 | 5-15/0 3-7/0 DNP 8-19/0 2-6/0 DNP 8-32/0 - - DNP | 11-72/0 11-55/0 8-34/1 35/0 8-26/1 5-66/0 10-39/1 1-1/0 - 21/0 | 7-41/0 9-35/1 11-66/0 10-29/0 13-62/1 4-31/0 DNP 1-11/0 - - DNP | 6-29/0 3-9/0 5-39/0 9-13/0 DNP DNP - 2-8/1 | 17-88/1 4-2/0 5-14/0 143/0 DNP DNP 5-9/0 31/0 | 11-45/0 DNP 7-58/0 5-19/0 DNP 4-19/0 11-15/1 3-19/0 1-4/0 1-3/0 | 10-29/0 15-75/1 2-11/0 7-20/1 2-7/0 DNP 7-18/0 3-30/0 DNP | MIAMI | GT | PITT | AVU |
| PLAYER McMillian, T RB McClease, D RB Fox, C RB Jackson, J QB Peoples, S RB Bush, AJ QB Holston, J RB Savoy, S WR Pimpleton, K WR Murphy, H WR Clark, J WR Grimsley, H WR | 76-353/2 53-234/3 38-222/1 67-193/2 38-140/2 13-116/0 41-113/2 16-74/1 1-4/0 1-3/0 3-2/0 1-1/0 | 9-34/1 8-51/1 DNP 11-101/1 13-39/0 DNP - 3-6/0 DNP DNP 1-3/0 DNP | 5-15/0 3-7/0 DNP 8-19/0 2-6/0 DNP 8-32/0 - - DNP - - | 11-72/0 11-55/0 8-34/1 35/0 8-26/1 5-66/0 10-39/1 1-1/0 - 21/0 - | 7-41/0 9-35/1 11-66/0 10-29/0 13-62/1 4-31/0 DNP 1-11/0 - - DNP - | 6-29/0 3-9/0 5-39/0 9-13/0 DNP DNP - 2-8/1 DNP - DNP | 17-88/1 4-2/0 5-14/0 143/0 DNP DNP 5-9/0 31/0 - - DNP | 11-45/0 DNP 7-58/0 DNP 4-19/0 11-15/1 3-19/0 1-4/0 1-3/0 - 1-1/0 | 10-29/0 15-75/1 2-11/0 7-20/1 2-7/0 DNP 7-18/0 3-30/0 DNP DNP DNP | MIAMI | GT | PITT | |
| PLAYER McMilian, T RB McClease, D RB Fox, C RB Jackson, J QB Peoples, S RB Bush, AJ QB Holston, J RB Savoy, S WR Pimpleton, K WR Murphy, H WR Clark, J WR Carroll, C.J. WR | 76-353/2 53-234/3 38-222/1 67-193/2 38-140/2 13-116/0 41-113/2 16-74/1 1-4/0 1-3/0 3-2/0 1-1/0 51/0 | 9-34/1 8-51/1 DNP 11-101/1 13-39/0 DNP - 3-6/0 DNP DNP 1-3/0 DNP - | 5-15/0 3-7/0 DNP 8-19/0 2-6/0 DNP 8-32/0 - - - - - 1-2/0 | 11-72/0 11-55/0 8-34/1 35/0 8-26/1 5-66/0 10-39/1 1-1/0 - 21/0 - 1-5/0 | 7-41/0 9-35/1 11-66/0 10-29/0 13-62/1 4-31/0 DNP 1-11/0 - - DNP - - | 6-29/0 3-9/0 5-39/0 9-13/0 DNP - 2-8/1 DNP - DNP - DNP - 38/0 | 17-88/1 4-2/0 5-14/0 14-3/0 DNP DNP 5-9/0 31/0 - DNP - DNP | 11-45/0 DNP 7-58/0 5-19/0 DNP 4-19/0 11-15/1 3-19/0 1-4/0 1-3/0 - - 1-1/0 DNP | 10-29/0 15-75/1 2-11/0 7-20/1 2-7/0 DNP 7-18/0 3-30/0 DNP DNP - - DNP | MIAMI | GT | PITT | AVU |
| PLAYER McMillian, T RB McClease, D RB Fox, C RB Jackson, J QB Peoples, S RB Bush, AJ QB Holston, J RB Savoy, S WR Pimpleton, K WR Murphy, H WR Clark, J WR Grimsley, H WR | 76-353/2 53-234/3 38-222/1 67-193/2 38-140/2 13-116/0 41-113/2 16-74/1 1-4/0 1-3/0 3-2/0 1-1/0 | 9-34/1 8-51/1 DNP 11-101/1 13-39/0 DNP - 3-6/0 DNP DNP 1-3/0 DNP | 5-15/0 3-7/0 DNP 8-19/0 2-6/0 DNP 8-32/0 - - DNP - - | 11-72/0 11-55/0 8-34/1 35/0 8-26/1 5-66/0 10-39/1 1-1/0 - 21/0 - | 7-41/0 9-35/1 11-66/0 10-29/0 13-62/1 4-31/0 DNP 1-11/0 - - DNP - | 6-29/0 3-9/0 5-39/0 9-13/0 DNP DNP - 2-8/1 DNP - DNP | 17-88/1 4-2/0 5-14/0 143/0 DNP DNP 5-9/0 31/0 - - DNP | 11-45/0 DNP 7-58/0 DNP 4-19/0 11-15/1 3-19/0 1-4/0 1-3/0 - 1-1/0 | 10-29/0 15-75/1 2-11/0 7-20/1 2-7/0 DNP 7-18/0 3-30/0 DNP DNP DNP | MIAMI | GT | PITT | |
| PLAYER McMillian, T RB McClease, D RB Fox, C RB Jackson, J QB Peoples, S RB Bush, AJ QB Holston, J RB Savoy, S WR Pimpleton, K WR Murphy, H WR Clark, J WR Clark, J WR Carroll, C.J. WR TEAM RECEIVING | 76-353/2 53-234/3 38-222/1 67-193/2 38-140/2 13-116/0 41-113/2 16-74/1 1-4/0 1-3/0 3-2/0 1-1/0 51/0 914/0 | 9-34/1 8-51/1 DNP 11-101/1 13-39/0 DNP - 3-6/0 DNP DNP 1-3/0 DNP - - | 5-15/0 3-7/0 DNP 8-19/0 2-6/0 DNP 8-32/0 - - - - - - - 1-2/0 1-0/0 | 11-72/0 11-55/0 8-34/1 35/0 8-26/1 5-66/0 10-39/1 1-1/0 - 21/0 - 1-5/0 25/0 | 7-41/0 9-35/1 11-66/0 10-29/0 13-62/1 4-31/0 DNP 1-11/0 - - - DNP - - 24/0 | 6-29/0 3-9/0 5-39/0 9-13/0 DNP - 2-8/1 DNP - DNP - 38/0 - | 17-88/1 4-2/0 5-14/0 143/0 DNP 5-9/0 31/0 - DNP - DNP - | 11-45/0 DNP 7-58/0 DNP 4-19/0 11-15/1 3-19/0 1-4/0 1-3/0 - 1-1/0 DNP 22/0 | 10-29/0 15-75/1 2-11/0 7-20/1 2-7/0 DNP 7-18/0 3-30/0 DNP DNP - - DNP 23/0 | | | | |
| PLAYER McMillian, T RB McClease, D RB Fox, C RB Jackson, J QB Peoples, S RB Bush, AJ QB Holston, J RB Savoy, S WR Pimpleton, K WR Murphy, H WR Clark, J WR Clark, J WR Carroll, C.J. WR TEAM RECEIVING PLAYER | 76-353/2 53-234/3 38-222/1 67-193/2 38-140/2 13-116/0 41-113/2 16-74/1 1-4/0 1-3/0 3-2/0 1-1/0 51/0 914/0 NO-YDS/TD | 9-34/1 8-51/1 DNP 11-101/1 13-39/0 DNP - 3-6/0 DNP 1-3/0 DNP - - - | 5-15/0 3-7/0 DNP 8-19/0 2-6/0 DNP 8-32/0 - - - 1-2/0 1-0/0 DEL | 11-72/0 11-55/0 8-34/1 35/0 8-26/1 5-66/0 10-39/1 1-1/0 - 21/0 - 1-5/0 25/0 ECU | 7-41/0 9-35/1 11-66/0 10-29/0 13-62/1 4-31/0 DNP 1-11/0 - - - - 24/0 ODU | 6-29/0 3-9/0 5-39/0 9-13/0 DNP DNP - 2-8/1 DNP - - 38/0 - CU | 17-88/1 4-2/0 5-14/0 143/0 DNP DNP 5-9/0 31/0 - - DNP - - DNP - - BC | 11-45/0 DNP 7-58/0 5-19/0 DNP 4-19/0 11-15/1 3-19/0 1-4/0 1-3/0 - - 1-1/0 DNP 22/0 | 10-29/0 15-75/1 2-11/0 7-20/1 2-7/0 DNP 7-18/0 3-30/0 DNP DNP - - DNP 23/0 DUKE | MIAMI | GT | PITT | |
| PLAYER McMilian, T RB McClease, D RB Fox, C RB Jackson, J QB Peoples, S RB Bush, AJ QB Holston, J RB Savoy, S WR Pimpleton, K WR Murphy, H WR Clark, J WR Grimsley, H WR Carroll, C.J. WR TEAM RECEIVING PLAYER Phillips, C WR | 76-353/2 53-234/3 38-222/1 67-193/2 38-140/2 13-116/0 41-113/2 16-74/1 1-4/0 1-3/0 3-2/0 1-1/0 51/0 914/0 NO-YDS/TD 51-692/6 | 9-34/1 8-51/1 DNP 11-101/1 13-39/0 DNP - 3-6/0 DNP DNP 1-3/0 DNP - - - - - - - - - - - - - - - - - - - | 5-15/0 3-7/0 DNP 8-19/0 2-6/0 DNP 8-32/0 - - - - 1-2/0 1-0/0 DEL 6-90/1 | 11-72/0 11-55/0 8-34/1 35/0 8-26/1 5-66/0 10-39/1 1-1/0 - - 21/0 - 1-5/0 25/0 ECU 14-189/3 | 7-41/0 9-35/1 11-66/0 10-29/0 13-62/1 4-31/0 DNP 1-11/0 - - - - 24/0 7-106/0 | 6-29/0 3-9/0 5-39/0 9-13/0 DNP DNP - 2-8/1 DNP - - - - - - - - - - - - - | 17-88/1 4-2/0 5-14/0 143/0 DNP 5-9/0 31/0 - - DNP - - - BNP - - - BC 1-11/0 | 11-45/0 DNP 7-58/0 5-19/0 DNP 4-19/0 11-15/1 3-19/0 1-4/0 1-3/0 - - 1-1/0 DNP 22/0 UNC 5-49/1 | 10-29/0 15-75/1 2-11/0 7-20/1 2-7/0 DNP 7-18/0 3-30/0 DNP DNP - - - - - - - - - - - - - | | | | |
| PLAYER McMillian, T RB McClease, D RB Fox, C RB Jackson, J QB Peoples, S RB Bush, AJ QB Holston, J RB Savoy, S WR Pimpleton, K WR Murphy, H WR Clark, J WR Grimsley, H WR Carroll, C.J. WR TEAM RECEIVING PLAYER Phillips, C WR Savoy, S WR | 76-353/2 53-234/3 38-222/1 67-193/2 38-140/2 13-116/0 41-113/2 16-74/1 1-4/0 1-3/0 3-2/0 1-1/0 51/0 914/0 NO-YDS/TD 51-692/6 30-388/4 | 9-34/1 8-51/1 DNP 11-101/1 13-39/0 DNP - 3-6/0 DNP DNP 1-3/0 DNP - - - - - - - - - - - - - - - - - - - | 5-15/0 3-7/0 DNP 8-19/0 2-6/0 DNP 8-32/0 - - - 1-2/0 1-0/0 DEL | 11-72/0 11-55/0 8-34/1 35/0 8-26/1 5-66/0 10-39/1 1-1/0 - - 21/0 - - 21/0 - - 25/0 ECU 14-189/3 4-30/1 | 7-41/0 9-35/1 11-66/0 10-29/0 13-62/1 4-31/0 DNP 1-11/0 - - - - 24/0 7-106/0 2-28/0 | 6-29/0 3-9/0 5-39/0 9-13/0 DNP DNP - 2-8/1 DNP - - - - - - - - - - - - - | 17-88/1 4-2/0 5-14/0 DNP DNP 5-9/0 31/0 - DNP - DNP - - BNP - - DNP - - - DNP - - - - - - - - - - - - - - - - - - - | 11-45/0 DNP 7-58/0 DNP 4-19/0 11-15/1 3-19/0 1-4/0 1-3/0 - 1-1/0 DNP 22/0 UNC 5-49/1 1-23/0 | 10-29/0 15-75/1 2-11/0 7-20/1 2-7/0 DNP 7-18/0 3-30/0 DNP DNP - - - - - - - - - - - - - | | | | |
| PLAYER McMillian, T RB McClease, D RB Fox, C RB Jackson, J QB Peoples, S RB Bush, AJ QB Holston, J RB Savoy, S WR Pimpleton, K WR Murphy, H WR Clark, J WR Grimsley, H WR Carroll, C.J. WR TEAM RECEIVING PLAYER Phillips, C WR Savoy, S WR Keene, D TE | 76-353/2 53-234/3 38-222/1 67-193/2 38-140/2 13-116/0 41-113/2 16-74/1 1-4/0 1-3/0 3-2/0 1-1/0 51/0 914/0 NO-YDS/TD 51-692/6 30-388/4 10-167/0 | 9-34/1 8-51/1 DNP 11-101/1 13-39/0 DNP - 3-6/0 DNP 1-3/0 DNP 1-3/0 DNP - - - - - - - - - - - - - - - - - - - | 5-15/0 3-7/0 DNP 8-19/0 2-6/0 DNP 8-32/0 - - - - - - - - - - - - - | 11-72/0 11-55/0 8-34/1 35/0 8-26/1 5-66/0 10-39/1 1-1/0 - - 21/0 - - 21/0 - - 25/0 ECU 14-189/3 4-30/1 1-14/0 | 7-41/0 9-35/1 11-66/0 10-29/0 13-62/1 4-31/0 DNP 1-11/0 - - - - - 24/0 7-106/0 2-28/0 1-10/0 | 6-29/0 3-9/0 5-39/0 9-13/0 DNP DNP - 2-8/1 DNP - - - - - - - - - - - - - | 17-88/1 4-2/0 5-14/0 DNP DNP 5-9/0 31/0 - - DNP - - - DNP - - - - - - - - - - - - - - - - - - - | 11-45/0 DNP 7-58/0 5-19/0 DNP 4-19/0 11-15/1 3-19/0 1-4/0 1-3/0 - - 1-1/0 DNP 22/0 UNC 5-49/1 | 10-29/0 15-75/1 2-11/0 7-20/1 2-7/0 DNP 7-18/0 3-30/0 DNP DNP - - - - - - - - - - - - - | | | | |
| PLAYER McMillian, T RB McClease, D RB Fox, C RB Jackson, J QB Peoples, S RB Bush, AJ QB Holston, J RB Savoy, S WR Pimpleton, K WR Murphy, H WR Clark, J WR Clark, J WR Clark, J WR Carroll, C.J. WR TEAM RECEIVING PLAYER Phillips, C WR Savoy, S WR Keene, D TE Murphy, H WR | 76-353/2 53-234/3 38-222/1 67-193/2 38-140/2 13-116/0 41-113/2 16-74/1 1-4/0 1-3/0 3-2/0 1-1/0 51/0 914/0 NO-YDS/TD 51-692/6 30-388/4 10-167/0 9-129/0 | 9-34/1 8-51/1 DNP 11-101/1 13-39/0 DNP - 3-6/0 DNP 1-3/0 DNP 1-3/0 DNP - - - - - - - - - - - - - - - - - - - | 5-15/0 3-7/0 DNP 8-19/0 2-6/0 DNP 8-32/0 - - DNP - - 1-2/0 1-0/0 DEL 6-90/1 4-63/0 - DNP | 11-72/0 11-55/0 8-34/1 35/0 8-26/1 5-66/0 10-39/1 1-1/0 - 21/0 - 21/0 - 1-5/0 25/0 ECU 14-189/3 4-30/1 1-14/0 2-29/0 | 7-41/0 9-35/1 11-66/0 10-29/0 13-62/1 4-31/0 DNP 1-11/0 - - - - - - - - - - - - - - - - - - - | 6-29/0 3-9/0 5-39/0 9-13/0 DNP - 2-8/1 DNP - 2-8/1 DNP - - 2-8/1 DNP - - 2-8/1 DNP - - 2-8/1 2-8/0 - - - - - - - - - - - - - | 17-88/1 4-2/0 5-14/0 143/0 DNP 5-9/0 31/0 - DNP - DNP - BC 1-11/0 9-139/1 4-66/0 3-40/0 | 11-45/0 DNP 7-58/0 DNP 4-19/0 11-15/1 3-19/0 1-4/0 1-3/0 - - 1-1/0 DNP 22/0 UNC 5-49/1 1-23/0 1-33/0 | 10-29/0 15-75/1 2-11/0 7-20/1 2-7/0 DNP 7-18/0 3-30/0 DNP DNP - - - DNP 23/0 DUKE 4-35/0 2-28/1 1-40/0 DNP | | | | |
| PLAYER McMillian, T RB McClease, D RB Fox, C RB Jackson, J QB Peoples, S RB Bush, AJ QB Holston, J RB Savoy, S WR Pimpleton, K WR Murphy, H WR Clark, J WR Carroll, C.J. WR TEAM RECEIVING PLAYER Phillips, C WR Savoy, S WR Keene, D TE Murphy, H WR McMillian, T RB | 76-353/2 53-234/3 38-222/1 67-193/2 38-140/2 13-116/0 41-113/2 16-74/1 1-4/0 1-3/0 3-2/0 1-1/0 51/0 914/0 NO-YDS/TD 51-692/6 30-388/4 10-167/0 9-129/0 8-128/3 | 9-34/1 8-51/1 DNP 11-101/1 13-39/0 DNP - 3-6/0 DNP 1-3/0 DNP 1-3/0 7-138/1 4-42/0 - DNP - - - - - - - - | 5-15/0 3-7/0 DNP 8-19/0 2-6/0 DNP 8-32/0 - - - - - - - 1-2/0 1-0/0 DEL 6-90/1 4-63/0 - - - - - - - - - - - - - | 11-72/0 11-55/0 8-34/1 35/0 8-26/1 5-66/0 10-39/1 1-1/0 - 21/0 - 21/0 - 1-5/0 25/0 ECU 14-189/3 4-30/1 1-14/0 2-29/0 1-70/1 | 7-41/0 9-35/1 11-66/0 10-29/0 13-62/1 4-31/0 DNP 1-11/0 - - - - - - - - - - - - - - - - - - - | 6-29/0 3-9/0 5-39/0 9-13/0 DNP - 2-8/1 DNP - - - - - - - - - - - - - | 17-88/1 4-2/0 5-14/0 143/0 DNP DNP 5-9/0 31/0 - DNP - - DNP - - BC 1-11/0 9-139/1 4-66/0 3-40/0 1-13/0 | 11-45/0 DNP 7-58/0 DNP 4-19/0 11-15/1 3-19/0 1-4/0 1-3/0 1-3/0 - 1-1/0 DNP 22/0 UNC 5-49/1 1-23/0 1-33/0 - 1-4/1 | 10-29/0 15-75/1 2-11/0 7-20/1 2-7/0 DNP 7-18/0 3-30/0 DNP DNP - - - - - - - - - - - - - | | | | |
| PLAYER McMillian, T RB McClease, D RB Fox, C RB Jackson, J QB Peoples, S RB Bush, AJ QB Holston, J RB Savoy, S WR Pimpleton, K WR Murphy, H WR Clark, J WR Carroll, C.J. WR TEAM RECEIVING PLAYER Phillips, C WR Savoy, S WR Keene, D TE Murphy, H WR McMillian, T RB Carroll, C.J. WR | 76-353/2 53-234/3 38-222/1 67-193/2 38-140/2 13-116/0 41-113/2 16-74/1 1-4/0 1-3/0 3-2/0 1-1/0 51/0 914/0 NO-YDS/TD 51-692/6 30-388/4 10-167/0 9-129/0 8-128/3 10-124/1 | 9-34/1 8-51/1 DNP 11-101/1 13-39/0 DNP - - - - - - - - - - - - - - - - - - - | 5-15/0 3-7/0 DNP 8-19/0 2-6/0 DNP 8-32/0 - - - - - - - - - - - - - | 11-72/0 11-55/0 8-34/1 35/0 8-26/1 5-66/0 10-39/1 1-1/0 - - 21/0 - - 21/0 - - 1-5/0 25/0 ECU 14-189/3 4-30/1 1-14/0 2-29/0 2-29/0 - - - - - - - - - - - - - | 7-41/0 9-35/1 11-66/0 10-29/0 13-62/1 4-31/0 DNP 1-11/0 - - - 24/0 7-106/0 2-28/0 1-10/0 1-17/0 - 2-10/1 | 6-29/0 3-9/0 5-39/0 9-13/0 DNP DNP - 2-8/1 DNP - - - - - - - - - - - - - | 17-88/1 4-2/0 5-14/0 DNP 5-9/0 31/0 - - DNP - - - - - - - - - - - - - - - - - - - | 11-45/0 DNP 7-58/0 DNP 4-19/0 11-15/1 3-19/0 1-4/0 1-3/0 - - 1-1/0 DNP 22/0 UNC 5-49/1 1-23/0 1-33/0 - 1-33/0 - 1-4/1 DNP | 10-29/0 15-75/1 2-11/0 7-20/1 2-7/0 DNP 7-18/0 3-30/0 DNP DNP - - - - - - - - - - - - - | | | | |
| PLAYER McMillian, T RB McClease, D RB Fox, C RB Jackson, J QB Peoples, S RB Bush, AJ QB Holston, J RB Savoy, S WR Pimpleton, K WR Murphy, H WR Clark, J WR Clark, J WR Carroll, C.J. WR TEAM PLAYER Phillips, C WR Savoy, S WR Keene, D TE Murphy, H WR McMillian, T RB Carroll, C.J. WR Kumah, E WR | 76-353/2 53-234/3 38-222/1 67-193/2 38-140/2 13-116/0 41-113/2 16-74/1 1-4/0 1-3/0 3-2/0 1-1/0 51/0 914/0 NO-YDS/TD 51-692/6 30-388/4 10-167/0 9-129/0 8-128/3 10-124/1 11-114/1 | 9-34/1 8-51/1 DNP 11-101/1 13-39/0 DNP - - 3-6/0 DNP DNP 1-3/0 DNP - - - - - - - - - - - - - - - - - - - | 5-15/0 3-7/0 DNP 8-19/0 2-6/0 DNP 8-32/0 - - - - - - - 1-2/0 1-0/0 DEL 6-90/1 4-63/0 - - - - - - - - - - - - - | 11-72/0 11-55/0 8-34/1 35/0 8-26/1 5-66/0 10-39/1 1-1/0 - 21/0 - 21/0 - 1-5/0 25/0 ECU 14-189/3 4-30/1 1-14/0 2-29/0 1-70/1 | 7-41/0 9-35/1 11-66/0 10-29/0 13-62/1 4-31/0 DNP 1-11/0 - - - - 24/0 7-106/0 2-28/0 1-10/0 1-17/0 1-17/0 1-17/0 1-5/0 | 6-29/0 3-9/0 5-39/0 9-13/0 DNP - 2-8/1 DNP - - - - - - - - - - - - - | 17-88/1 4-2/0 5-14/0 143/0 DNP DNP 5-9/0 31/0 - DNP - - DNP - - BC 1-11/0 9-139/1 4-66/0 3-40/0 1-13/0 | 11-45/0 DNP 7-58/0 DNP 4-19/0 11-15/1 3-19/0 1-4/0 1-3/0 1-3/0 - 1-1/0 DNP 22/0 UNC 5-49/1 1-23/0 1-33/0 - 1-4/1 | 10-29/0 15-75/1 2-11/0 7-20/1 2-7/0 DNP 7-18/0 3-30/0 DNP DNP - - - - - - - - - - - - - | | | | |
| PLAYER McMillian, T RB McClease, D RB Fox, C RB Jackson, J QB Peoples, S RB Bush, AJ QB Holston, J RB Savoy, S WR Pimpleton, K WR Murphy, H WR Clark, J WR Carroll, C.J. WR TEAM RECEIVING PLAYER Phillips, C WR Savoy, S WR Keene, D TE Murphy, H WR McMillian, T RB Carroll, C.J. WR | 76-353/2 53-234/3 38-222/1 67-193/2 38-140/2 13-116/0 41-113/2 16-74/1 1-4/0 1-3/0 3-2/0 1-1/0 51/0 914/0 NO-YDS/TD 51-692/6 30-388/4 10-167/0 9-129/0 8-128/3 10-124/1 | 9-34/1 8-51/1 DNP 11-101/1 13-39/0 DNP - - - - - - - - - - - - - - - - - - - | 5-15/0 3-7/0 DNP 8-19/0 2-6/0 DNP 8-32/0 - - - - - - - - - - - - - | 11-72/0 11-55/0 8-34/1 35/0 8-26/1 5-66/0 10-39/1 1-1/0 - - 21/0 - - 21/0 - - 1-5/0 25/0 ECU 14-189/3 4-30/1 1-14/0 2-29/0 2-29/0 - - - - - - - - - - - - - | 7-41/0 9-35/1 11-66/0 10-29/0 13-62/1 4-31/0 DNP 1-11/0 - - - 24/0 7-106/0 2-28/0 1-10/0 1-17/0 - 2-10/1 | 6-29/0 3-9/0 5-39/0 9-13/0 DNP DNP - 2-8/1 DNP - - - - - - - - - - - - - | 17-88/1 4-2/0 5-14/0 DNP 5-9/0 31/0 - - DNP - - - - BNP - - - - - - - - - - - - - - - - - - - | 11-45/0 DNP 7-58/0 DNP 4-19/0 11-15/1 3-19/0 1-4/0 1-3/0 - - 1-1/0 DNP 22/0 UNC 5-49/1 1-23/0 1-33/0 - 1-33/0 - 1-4/1 DNP | 10-29/0 15-75/1 2-11/0 7-20/1 2-7/0 DNP 7-18/0 3-30/0 DNP DNP - - - - - - - - - - - - - | | | | |
| PLAYER McMillian, T RB McClease, D RB Fox, C RB Jackson, J QB Peoples, S RB Bush, AJ QB Holston, J RB Savoy, S WR Pimpleton, K WR Murphy, H WR Clark, J WR Clark, J WR Carroll, C.J. WR TEAM PLAYER Phillips, C WR Savoy, S WR Keene, D TE Murphy, H WR McMillian, T RB Carroll, C.J. WR Kumah, E WR | 76-353/2 53-234/3 38-222/1 67-193/2 38-140/2 13-116/0 41-113/2 16-74/1 1-4/0 1-3/0 3-2/0 1-1/0 51/0 914/0 NO-YDS/TD 51-692/6 30-388/4 10-167/0 9-129/0 8-128/3 10-124/1 11-114/1 | 9-34/1 8-51/1 DNP 11-101/1 13-39/0 DNP - - 3-6/0 DNP DNP 1-3/0 DNP - - - - - - - - - - - - - - - - - - - | 5-15/0 3-7/0 DNP 8-19/0 2-6/0 DNP 8-32/0 - DNP - - - - - - - - - - - - - | 11-72/0 11-55/0 8-34/1 35/0 8-26/1 5-66/0 10-39/1 1-1/0 - - 21/0 - - 21/0 - - 25/0 25/0 ECU 14-189/3 4-30/1 1-14/0 2-29/0 1-70/1 - - - - - - - - - - - - - | 7-41/0 9-35/1 11-66/0 10-29/0 13-62/1 4-31/0 DNP 1-11/0 - - - - 24/0 7-106/0 2-28/0 1-10/0 1-17/0 1-17/0 1-17/0 1-5/0 | 6-29/0 3-9/0 5-39/0 9-13/0 DNP DNP - 2-8/1 DNP - - - - - - - - - - - - - | 17-88/1 4-2/0 5-14/0 DNP 5-9/0 31/0 - - DNP - - - - BNP - - - - - - - - - - - - - - - - - - - | 11-45/0 DNP 7-58/0 DNP 4-19/0 11-15/1 3-19/0 1-4/0 1-3/0 - - 1-1/0 DNP 22/0 UNC 5-49/1 1-23/0 1-33/0 - 1-33/0 - 1-4/1 DNP | 10-29/0 15-75/1 2-11/0 7-20/1 2-7/0 DNP 7-18/0 3-30/0 DNP DNP - - - - - - - - - - - - - | | | | |
| PLAYER McMillian, T RB McClease, D RB Fox, C RB Jackson, J OB Peoples, S RB Bush, AJ QB Holston, J RB Savoy, S WR Pimpleton, K WR Murphy, H WR Clark, J WR Clark, J WR Clark, J WR Grimsley, H WR Carroll, C.J. WR Savoy, S WR Keene, D TE Murphy, H WR McAillian, T RB Carroll, C.J. WR Kumah, E WR Cunningham, C TE | 76-353/2 53-234/3 38-222/1 67-193/2 38-140/2 13-116/0 41-113/2 16-74/1 1-4/0 1-3/0 3-2/0 1-1/0 51/0 914/0 NO-YDS/TD 51-692/6 30-388/4 10-167/0 9-129/0 8-128/3 10-124/1 11-114/1 5-113/0 | 9-34/1 8-51/1 DNP 11-101/1 13-39/0 DNP - 3-6/0 DNP 1-3/0 DNP - - - - - - - - - - - - - - - - - - - | 5-15/0 3-7/0 DNP 8-19/0 2-6/0 DNP 8-32/0 - DNP - - - 1-2/0 1-0/0 DEL 6-90/1 4-63/0 - DNP 1-4/1 3-56/0 - - - | 11-72/0 11-55/0 8-34/1 35/0 8-26/1 5-66/0 10-39/1 1-1/0 - - 21/0 - - 21/0 - - 25/0 ECU 14-189/3 4-30/1 1-14/0 2-29/0 1-70/1 - - - - - - - - - - - - - | 7-41/0 9-35/1 11-66/0 10-29/0 13-62/1 4-31/0 DNP 1-11/0 - - - - - - - - - - - - - - - - - - - | 6-29/0 3-9/0 5-39/0 9-13/0 DNP DNP - 2-8/1 DNP - - 38/0 - - CU 7-74/0 4-35/1 2-4/0 3-43/0 2-7/0 3-45/0 3-17/0 | 17-88/1 4-2/0 5-14/0 DNP DNP 5-9/0 31/0 - - DNP - - - DNP - - - - - - - - - - - - - - - - - - - | 11-45/0 DNP 7-58/0 DNP 4-19/0 11-15/1 3-19/0 1-4/0 1-4/0 1-4/0 - 1-1/0 DNP 22/0 UNC 5-49/1 1-23/0 1-33/0 - 1-4/1 DNP 2-23/1 - | 10-29/0 15-75/1 2-11/0 7-20/1 2-7/0 DNP 7-18/0 3-30/0 DNP DNP - - - - - - - - - - - - - | | | | |
| PLAYER McMillian, T RB McClease, D RB Fox, C RB Jackson, J QB Peoples, S RB Bush, AJ QB Holston, J RB Savoy, S WR Pimpleton, K WR Murphy, H WR Clark, J WR Clark, J WR Carroll, C.J. WR TEAM RECEIVING PLAYER Phillips, C WR Savoy, S WR Keene, D TE Murphy, H WR McMillian, T RB Carroll, C.J. WR Kumah, E WR Cunningham, C TE Peoples, S RB | 76-353/2 53-234/3 38-222/1 67-193/2 38-140/2 13-116/0 41-113/2 16-74/1 1-4/0 1-3/0 3-2/0 1-1/0 51/0 914/0 NO-YDS/TD 51-692/6 30-388/4 10-167/0 9-129/0 8-128/3 10-124/1 11-114/1 5-113/0 4-79/2 | 9-34/1 8-51/1 DNP 11-101/1 13-39/0 DNP DNP 1-3/0 DNP 1-3/0 7-138/1 4-42/0 - DNP 1-3/0 2-13/0 2-13/0 - 1-39/0 | 5-15/0 3-7/0 DNP 8-19/0 2-6/0 DNP 8-32/0 - - DNP - - 1-2/0 1-0/0 DEL 6-90/1 4-63/0 - DNP 1-4/1 3-56/0 - - - - - - - - - - - - - | 11-72/0 11-55/0 8-34/1 35/0 8-26/1 5-66/0 10-39/1 1-1/0 - 21/0 - 21/0 - 25/0 ECU 14-189/3 4-30/1 1-14/0 2-29/0 1-70/1 - - - - - - - - - - - - - | 7-41/0 9-35/1 11-66/0 10-29/0 13-62/1 4-31/0 DNP 1-11/0 - - - - - - - - - - - - - - - - - - - | 6-29/0 3-9/0 5-39/0 9-13/0 DNP - 2-8/1 DNP - 2-8/1 DNP - 38/0 - CU 7-74/0 4-35/1 2-4/0 3-43/0 2-7/0 3-45/0 3-45/0 - DNP | 17-88/1 4-2/0 5-14/0 143/0 DNP DNP 5-9/0 31/0 - DNP - DNP - BC 1-11/0 9-139/1 4-66/0 3-40/0 1-13/0 DNP 4-53/0 - - | 11-45/0 DNP 7-58/0 DNP 4-19/0 11-15/1 3-19/0 1-4/0 1-3/0 - - 1-1/0 DNP 22/0 UNC 5-49/1 1-23/0 1-3/0 - - 1-4/1 DNP 2-23/1 - - DNP | 10-29/0 15-75/1 2-11/0 7-20/1 2-7/0 DNP 7-18/0 3-30/0 DNP DNP - - - DNP 23/0 DUKE 4-35/0 2-28/1 1-40/0 DNP 1-27/0 DNP 1-16/0 3-348/0 1-6/0 | | | | |
| PLAYER McMillian, T RB McClease, D RB Fox, C RB Jackson, J OB Peoples, S RB Bush, AJ OB Holston, J RB Savoy, S WR Pimpleton, K WR Murphy, H WR Clark, J WR Carroll, C.J. WR TEAM RECEIVING PLAYER Phillips, C WR Savoy, S WR Keene, D TE Murphy, H WR McMillian, T RB Carroll, C.J. WR Kumah, E WR Cunningham, C TE Peoples, S RB Clark, J WR McClease, D RB | 76-353/2 53-234/3 38-222/1 67-193/2 38-140/2 13-116/0 41-113/2 16-74/1 1-4/0 1-3/0 3-2/0 1-1/0 51/0 914/0 NO-YDS/TD 51-692/6 30-388/4 10-167/0 9-129/0 8-128/3 10-124/1 11-114/1 5-113/0 4-79/2 4-64/0 6-53/0 | 9-34/1 8-51/1 DNP 11-101/1 13-39/0 DNP DNP 1-3/0 DNP - - - - - - - - - - - - - - - - - - - | 5-15/0 3-7/0 DNP 8-19/0 2-6/0 DNP 8-32/0 - DNP - - - - - - - - - - - - - | 11-72/0 11-55/0 8-34/1 35/0 8-26/1 5-66/0 10-39/1 1-1/0 - 21/0 - 21/0 - 25/0 ECU 14-189/3 4-30/1 1-14/0 2-29/0 1-70/1 - - - - - - - - - - - - - | 7-41/0 9-35/1 11-66/0 10-29/0 13-62/1 4-31/0 DNP 1-11/0 - - - - - - - - - - - - - - - - - - - | 6-29/0 3-9/0 5-39/0 9-13/0 DNP DNP - 2-8/1 DNP - - - - - - - - - - - - - | 17-88/1 4-2/0 5-14/0 143/0 DNP DNP 5-9/0 31/0 - DNP - DNP - - BC 1-11/0 9-139/1 4-66/0 3-40/0 1-13/0 DNP 4-53/0 DNP | 11-45/0 DNP 7-58/0 DNP 4-19/0 11-15/1 3-19/0 1-3/0 - 1-3/0 - - 1-4/0 1-3/0 - - - - - - - - - - - - - - - - - - - | 10-29/0 15-75/1 2-11/0 7-20/1 2-7/0 DNP 7-18/0 3-30/0 DNP DNP - - - - - - - - - - - - - | | | | |
| PLAYER McMillian, T RB McClease, D RB Fox, C RB Jackson, J QB Peoples, S RB Bush, AJ QB Holston, J RB Savoy, S WR Pimpleton, K WR Murphy, H WR Clark, J WR Grimsley, H WR Carroll, C.J. WR TEAM Phillips, C WR Savoy, S WR Keene, D TE Murphy, H WR McMillian, T RB Carroll, C.J. WR Kumah, E WR Cunningham, C TE Peoples, S RB Clark, J WR | 76-353/2 53-234/3 38-222/1 67-193/2 38-140/2 13-116/0 41-113/2 16-74/1 1-4/0 1-3/0 3-2/0 1-1/0 914/0 914/0 NO-YDS/TD 51-692/6 30-388/4 10-167/0 9-129/0 8-128/3 10-124/1 11-114/1 5-113/0 4-79/2 4-64/0 6-53/0 5-33/0 | 9-34/1 8-51/1 DNP 11-101/1 13-39/0 DNP DNP 1-3/0 DNP 1-3/0 DNP - - - - - - - - - - - - - - - - - - - | 5-15/0 3-7/0 DNP 8-19/0 2-6/0 DNP 8-32/0 - - - - - - - - - - - - - | 11-72/0 11-55/0 8-34/1 35/0 8-26/1 5-66/0 10-39/1 1-1/0 - - - 21/0 - - - - - - - - - - - - - | 7-41/0 9-35/1 11-66/0 10-29/0 13-62/1 4-31/0 DNP 1-11/0 - - - - - - - - - - - - - - - - - - - | 6-29/0 3-9/0 5-39/0 9-13/0 DNP DNP - 2-8/1 DNP - - - - - - - - - - - - - | 17-88/1 4-2/0 5-14/0 DNP DNP 5-9/0 31/0 - DNP - - DNP - - - BRC 1-11/0 9-139/1 4-66/0 3-40/0 1-13/0 0- NP 4-53/0 - DNP 4-53/0 - | 11-45/0 DNP 7-58/0 DNP 4-19/0 11-15/1 3-19/0 1-4/0 1-3/0 - - 1-4/0 1-3/0 - - 22/0 UNC 5-49/1 1-23/0 1-33/0 - 1-4/1 DNP 2-23/1 - - DNP 2-22/0 DNP | 10-29/0 15-75/1 2-11/0 7-20/1 2-7/0 DNP 7-18/0 3-30/0 DNP DNP | | | | |
| PLAYER McMillian, T RB McClease, D RB Fox, C RB Jackson, J QB Peoples, S RB Bush, AJ QB Holston, J RB Savoy, S WR Pimpleton, K WR Murphy, H WR Clark, J WR Carroll, C.J. WR TEAM Phillips, C WR Savoy, S WR Keene, D TE Murphy, H WR Carroll, C.J. WR Keene, D TE Murphy, H WR Carroll, C.J. WR Keene, D TE Murphy, H WR Carroll, C.J. WR Kumah, E WR Cunningham, C TE Peoples, S RB Clark, J WR McClease, D RB Fox, C RB | 76-353/2 53-234/3 38-222/1 67-193/2 38-140/2 13-116/0 41-113/2 16-74/1 1-4/0 1-3/0 3-2/0 1-1/0 51/0 914/0 NO-YDS/TD 51-692/6 30-388/4 10-167/0 9-129/0 8-128/3 10-124/1 11-114/1 5-113/0 4-79/2 4-64/0 6-53/0 | 9-34/1 8-51/1 DNP 11-101/1 13-39/0 DNP DNP 1-3/0 DNP - - - - - - - - - - - - - - - - - - - | 5-15/0 3-7/0 DNP 8-19/0 2-6/0 DNP 8-32/0 - DNP - - - - - - - - - - - - - | 11-72/0 11-55/0 8-34/1 35/0 8-26/1 5-66/0 10-39/1 1-1/0 - - 21/0 - - 21/0 - - - 25/0 ECU 14-189/3 4-30/1 1-14/0 2-29/0 1-70/1 - - - - - - - - - - - - - | 7-41/0 9-35/1 11-66/0 10-29/0 13-62/1 4-31/0 DNP 1-11/0 - - - 24/0 7-106/0 2-28/0 1-10/0 1-17/0 1-26/0 3-73/2 DNP 2-23/0 - | 6-29/0 3-9/0 5-39/0 9-13/0 DNP DNP - 2-8/1 DNP - - - - - - - - - - - - - | 17-88/1 4-2/0 5-14/0 DNP DNP 5-9/0 31/0 - DNP - - DNP - - - BRC 1-11/0 9-139/1 4-66/0 3-40/0 1-13/0 DNP 4-53/0 - - DNP | 11-45/0 DNP 7-58/0 DNP 4-19/0 11-15/1 3-19/0 1-3/0 - 1-3/0 - - 1-4/0 1-3/0 - - - - - - - - - - - - - - - - - - - | 10-29/0 15-75/1 2-11/0 7-20/1 2-7/0 DNP 7-18/0 3-30/0 DNP DNP - - - - - - - - - - - - - | | | | |

2017 STATISTICS

DEFENSIVE GAME-BY-GAME

| | UA-A | тот | wvu | DEL | ECU | ODU | CU | BC | UNC | DUKE | ΜΙΑΜΙ | GT | PITT | UVA |
|---|--|---|--|---|---|---|---|---|--|---|-------|----|------|-------|
| PLAYER Edmunds, Tr LB | 30-38 | 68 | 5-2 | 6-8 | 3-3 | 2-4 | 2-7 | 6-2 | 4-4 | 2-8 | MIAM | GI | FIII | 014 |
| Motuapuaka, A LB | 26-33 | 59 | 9-3 | 1-7 | 3-3 | 2-1 | 5-4 | 2-4 | 2-7 | 2-4 | | | | |
| Reynolds, M DB | 32-24 | 56 | 5-1 | 5-6 | 6-4 | 4-1 | 2-3 | 4-5 | 2-2 | 4-2 | | | | |
| Edmunds, Te | 26-27 | 53 | 6-1 | 4-4 | 3-0 | 1-1 | 2-8 | 3-4 | 3-5 | 4-4 | | | | |
| Floyd, R DB | 25-23 | 48 | 4-1 | 5-5 | 0-1 | 1-3 | 6-4 | 2-3 | 4-3 | 3-3 | | | | |
| Hill, T DE | 14-19 | 33 | 2-2 | 1-2 | 2-1 | 1-0 | 4-2 | 1-4 | 1-5 | 2-3 | | | | |
| Walker, R DT | 12-18 | 30 | 1-1 | 2-2 | 0-1 | 1-4 | 1-3 | 3-3 | 1-3 | 3-1 | | | | |
| Settle, T DT | 11-13 | 24 | 2-0 | 1-0 | 1-0 | 1-2 | 1-5 | 3-2 | 2-3 | 0-1 | | | | |
| Alexander, A CB | 17-2 | 19 | 9-0 | 3-2 | DNP | DNP | 2-0 | 2-0 | - | 1-0 | | | | |
| Mihota, V DL | 5-12 | 17 | 1-0 | 1-3 | 0-1 | 1-1 | 1-1 | 1-3 | 0-1 | 0-2 | | | | |
| Facyson, B CB | 9-5 | 14 | 0-1 | - | 0-1 | 2-2 | 2-1 | 1-0 | 1-0 | 3-0 | | | | |
| Hewitt, J DT | 4-6 | 10 | - | 0-1 | 1-2 | 1-2 | DNP | - | 2-0 | 0-1 | | | | |
| Gaines, H DE | 5-4 | 9 | 1-1 | - | 1-0 | - | DNP | 0-1 | 2-0 | 1-2 | | | | |
| Shegog, A LB | 5-3 | 8 | 1-1 | - | 2-0 | - | - | 0-1 | 2-0 | 0-1 | | | | |
| Deablo, D DB | 6-2 | 8 | 6-0 | 0-1 | 0-1 | - | DNP | DNP | DNP | DNP | | | | |
| Stroman, G DB | 3-5 | 8 | 0-2 | 1-0 | 1-0 | 0-1 | - | 0-1 | 0-1 | 1-0 | | | | |
| Huelskamp, S LB | 3-2 | 5 | - | - | 3-0 | - | - | 0-2 | - | - | | | | |
| Newsome, D DB | 2-2 | 4 | - | 1-0 | 0-1 | - | 0-1 | - | 1-0 | - | | | | |
| Watts, B DB | 3-1 | 4 | - | - | 1-1 | 1-0 | - | - | - | 1-0 | | | | |
| Burke, X DL | 0-3 | 3 | DNP | DNP | 0-1 | - | DNP | 0-1 | 0-1 | - | | | | |
| Belmar, E DL | 1-2 | 3 | - | - | - | - | 0-1 | 0-1 | 1-0 | - | | | | |
| Keene, D | 0-2 | 2 | - | - | - | - | - | 0-1 | 0-1 | - | | | | |
| Taylor, J DE | 1-1 | 2 | - | 1-0 | 0-1 | - | DNP | DNP | - | DNP | | | | |
| Quillen, J DB | 1-1 | 2 | DNP | DNP | - | - | - | 0-1 | 1-0 | - | | | | |
| Slye, Joey | 1-1 | 2 | - | - | 1-0 | - | - | 0-1 | - | - | | | | |
| Ladler, K DB | 1-1 | 2 | - | - | 1-1 | - | - | - | - | - | | | | |
| Minor, R DL | 0-1 | 1 | DNP | - | 0-1 | - | DNP | DNP | DNP | DNP | | | | |
| Skeens, T | 0-1 | 1 | - | 0-1 | DNP | DNP | - | DNP | - | DNP | | | | |
| Nijman, Y | 0-1 | 1 | - | - | - | - | - | 0-1 | - | - | | | | |
| Deluliis, D | 0-1 | 1 | DNP | DNP | DNP | DNP | DNP | 0-1 | DNP | DNP | | | | |
| Rivers, D LB | 0-1 | 1 | DNP | DNP | - | DNP | DNP | - | 0-1 | DNP | | | | |
| Hunter, D DB | 0-1 | 1 | - | - | - | DNP | DNP | - | 0-1 | - | | | | |
| | | | | | | | | | | | | | | |
| SACKS | UA-A | тот | wvu | DEI | ECU | ODU | CU | BC | UNC | DUKE | | GT | DITT | 11376 |
| | UA-A | 101 | VV V U | DEL | ECU | 000 | ιu | DC. | UNC | DUKE | MIAMI | GI | PITT | UVA |
| | 0.1 | 0.5 | | | 100 | | 107 | | 1011 | 0 5 4 | | - | | |
| Hill, T DE | 3-1 | 3.5 | - | - | 1.0-9 | - | 1.0-7 | - | 1.0-11 | 0.5-4 | | | | |
| Settle, T DT | 2-2 | 3.0 | - 1.0-4 | - | - | - | 1.0-1 | - | 1.0-10 | - | | | | |
| Settle, T DT Motuapuaka, A LB | 2-2 2-1 | 3.0 2.5 | - 1.0-4 1.0-2 | - | - 0.5-5 | - 1.0-1 | 1.0-1 - | - | 1.0-10 | - | | | | |
| Settle, T DT Motuapuaka, A LB Reynolds, M DB | 2-2 2-1 0-3 | 3.0 2.5 1.5 | - 1.0-4 1.0-2 - | - - - 1.0-7 | - 0.5-5 - | - 1.0-1 - | 1.0-1 - - | - | 1.0-10 - 0.5-5 | | | | | |
| Settle, T DT Motuapuaka, A LB Reynolds, M DB Edmunds, Te | 2-2 2-1 0-3 1-1 | 3.0 2.5 1.5 1.5 | - 1.0-4 1.0-2 - - | - - 1.0-7 1.0-9 | - 0.5-5 - - | - 1.0-1 - - | 1.0-1 - - - | | 1.0-10 - 0.5-5 0.5-6 | | | | | |
| Settle, T DT Motuapuaka, A LB Reynolds, M DB Edmunds, Te Edmunds, Tr LB | 2-2 2-1 0-3 1-1 1-1 | 3.0 2.5 1.5 1.5 1.5 | - 1.0-4 1.0-2 - - - | - - - 1.0-7 1.0-9 1.5-19 | - 0.5-5 - - - | - 1.0-1 - - - | 1.0-1 - - - | - - - - | 1.0-10 - 0.5-5 0.5-6 - | | | | | |
| Settle, T DT Motuapuaka, A LB Reynolds, M DB Edmunds, Te Edmunds, Tr LB Mihota, V DL | 2-2 2-1 0-3 1-1 1-1 0-3 | 3.0 2.5 1.5 1.5 1.5 1.5 1.5 | - 1.0-4 1.0-2 - - - - | - - 1.0-7 1.0-9 1.5-19 0.5-2 | - 0.5-5 - - - | - 1.0-1 - - - | 1.0-1 - - - - | | 1.0-10 - 0.5-5 0.5-6 - 0.5-5 | - - - - - 0.5-3 | | | | |
| Settle, T DT Motuapuaka, A LB Reynolds, M DB Edmunds, Te Edmunds, Tr LB Mihota, V DL Walker, R DT | 2-2 2-1 0-3 1-1 1-1 0-3 1-1 | 3.0 2.5 1.5 1.5 1.5 1.5 1.5 1.5 | - 1.0-4 1.0-2 - - - - - - | - - 1.0-7 1.5-19 0.5-2 - | - 0.5-5 - - - - - | - 1.0-1 - - - - | 1.0-1 - - - - - - | - - - - - - | 1.0-10 - 0.5-5 0.5-6 - 0.5-5 1.5-10 | - - - - - 0.5-3 - | | | | |
| Settle, T DT Motuapuaka, A LB Reynolds, M DB Edmunds, Te Edmunds, Tr LB Mihota, V DL Walker, R DT Alexander, A CB | 2-2 2-1 0-3 1-1 1-1 0-3 1-1 1-0 | 3.0 2.5 1.5 1.5 1.5 1.5 1.5 1.5 1.5 1.0 | - 1.0-4 1.0-2 - - - - - - - | - - 1.0-7 1.0-9 1.5-19 0.5-2 - - | - 0.5-5 - - - | - 1.0-1 - - - - - - DNP | 1.0-1 - - - - - 1.0-7 | - - - - - - - - - - | 1.0-10 - 0.5-5 0.5-6 - - 0.5-5 1.5-10 - | - - - - - 0.5-3 - - | | | | |
| Settle, T DT Motuapuaka, A LB Reynolds, M DB Edmunds, Te Edmunds, Tr LB Mihota, V DL Walker, R DT Alexander, A CB Gaines, H DE | 2-2 2-1 0-3 1-1 1-1 0-3 1-1 1-0 1-0 | 3.0 2.5 1.5 1.5 1.5 1.5 1.5 1.5 1.0 1.0 | - 1.0-4 1.0-2 - - - - - - - - | - - 1.0-7 1.0-9 1.5-19 0.5-2 - - - | - 0.5-5 - - - - - DNP - | - 1.0-1 - - - - - DNP - | 1.0-1 - - - - - 1.0-7 DNP | - - - - - - - - - - - - - - | 1.0-10 - 0.5-5 0.5-6 - 0.5-5 1.5-10 - 1.0-9 | - - - - - 0.5-3 - - - - | | | | |
| Settle, T DT Motuapuaka, A LB Reynolds, M DB Edmunds, Te Edmunds, Tr LB Mihota, V DL Walker, R DT Alexander, A CB | 2-2 2-1 0-3 1-1 1-1 0-3 1-1 1-0 | 3.0 2.5 1.5 1.5 1.5 1.5 1.5 1.5 1.5 1.0 | - 1.0-4 1.0-2 - - - - - - - | - - 1.0-7 1.0-9 1.5-19 0.5-2 - - | - 0.5-5 - - - - - | - 1.0-1 - - - - - - DNP | 1.0-1 - - - - - 1.0-7 | - - - - - - - - - - | 1.0-10 - 0.5-5 0.5-6 - - 0.5-5 1.5-10 - | - - - - - 0.5-3 - - | | | | |
| Settle, T DT Motuapuaka, A LB Reynolds, M DB Edmunds, Te Edmunds, Tr LB Mihota, V DL Walker, R DT Alexander, A CB Gaines, H DE | 2-2 2-1 0-3 1-1 1-1 0-3 1-1 1-0 1-0 0-1 | 3.0 2.5 1.5 1.5 1.5 1.5 1.5 1.5 1.0 1.0 | - 1.0-4 1.0-2 - - - - - - - - | - - 1.0-7 1.0-9 1.5-19 0.5-2 - - - | - 0.5-5 - - - - - DNP - | - 1.0-1 - - - - - DNP - | 1.0-1 - - - - - 1.0-7 DNP | - - - - - - - - - - - - - - | 1.0-10 - 0.5-5 0.5-6 - 0.5-5 1.5-10 - 1.0-9 | - - - - - 0.5-3 - - - - | | | | |
| Settle, T DT Motuapuaka, A LB Reynolds, M DB Edmunds, Te Edmunds, Tr LB Mihota, V DL Walker, R DT Alexander, A CB Gaines, H DE Deablo, D DB | 2-2 2-1 0-3 1-1 1-1 0-3 1-1 1-0 0-1 UA-A | 3.0 2.5 1.5 1.5 1.5 1.5 1.5 1.5 1.0 1.0 | - 1.0-4 1.0-2 - - - - - - - - - - - - - | - - 1.0-7 1.0-9 1.5-19 0.5-2 - - - - - - - | - 0.5-5 - - - - - DNP - | - 1.0-1 - - - - - - - - - - - - - - - - - - | 1.0-1 - - - - - 1.0-7 DNP | - - - - - - - DNP BC | 1.0-10 - 0.5-5 0.5-6 - 0.5-5 1.5-10 - 1.0-9 | - - - - - 0.5-3 - - - - | MIAMI | GT | PITT | |
| Settle, T DT Motuapuaka, A LB Reynolds, M DB Edmunds, Te Edmunds, Tr LB Mihota, V DL Walker, R DT Alexander, A CB Gaines, H DE Deablo, D DB TACKLES FOR LOSS | 2-2 2-1 0-3 1-1 1-1 0-3 1-1 1-0 1-0 0-1 | 3.0 2.5 1.5 1.5 1.5 1.5 1.5 1.0 1.0 0.5 | - 1.0-4 1.0-2 - - - - - - - - - - - - - | - - 1.0-7 1.0-9 1.5-19 0.5-2 - - - - | - 0.5-5 - - - - - DNP - 0.5-5 | - 1.0-1 - - - - - DNP - - | 1.0-1 - - - - 1.0-7 DNP DNP | - - - - - - - - - - - - - DNP | 1.0-10 - 0.5-5 0.5-6 - 0.5-5 1.5-10 - 1.0-9 DNP | - - - - - 0.5-3 - - - DNP | MIAMI | | PITT | |
| Settle, T DT Motuapuaka, A LB Reynolds, M DB Edmunds, Te Edmunds, Tr LB Mihota, V DL Walker, R DT Alexander, A CB Gaines, H DE Deablo, D DB TACKLES FOR LOSS PLAYER Settle, T DT Reynolds, M DB | 2-2 2-1 0-3 1-1 1-1 1-0 -3 1-1 1-0 0-1 UA-A 7-5 5-6 | 3.0 2.5 1.5 1.5 1.5 1.5 1.5 1.5 1.0 1.0 0.5 TOT 9.5 8.0 | | - - 1.0-7 1.0-9 1.5-19 0.5-2 - - - - - - - - - - - - - - - - - - | - 0.5-5 - - - - - 0.5-5 - - 0.5-5 - - - 2.5-3 | - 1.0-1 - - - - - - - - - - - - - - - - - - | 1.0-1 - - - - - - - - - - - - - - - - - - | - - - - - - - - - - - - - - - - - - - | 1.0-10 - 0.5-5 0.5-6 - 0.5-5 1.5-10 - 1.0-9 DNP UNC 3.5-17 0.5-5 | - - - - - - - - - - - - - - - - - - - | MIAMI | | PITT | UVA |
| Settle, T DT Motuapuaka, A LB Reynolds, M DB Edmunds, Tr LB Mihota, V DL Walker, R DT Alexander, A CB Gaines, H DE Deablo, D DB TACKLES FOR LOSS PLAYER Settle, T DT Reynolds, M DB Motuapuaka, A LB | 2-2 2-1 0-3 1-1 1-1 1-0 3 1-1 1-0 1-0 0-1 UA-A 7-5 5-6 4-6 | 3.0 2.5 1.5 1.5 1.5 1.5 1.5 1.0 1.0 0.5 TOT 9.5 8.0 7.0 | - 1.0-4 1.0-2 - - - - - - - - - - - - - | - - 1.0-7 1.0-9 1.5-19 0.5-2 - - - - - - - - - - - - - - - - - - | - 0.5-5 - - - - - 0.5-5 - - 2.5-3 1.5-6 | - 1.0-1 - - - - - - - - - - - - - - - - - - | 1.0-1 - - - - - - - - - - - - - - - - - - | - - - - - - - DNP BC | 1.0-10 - 0.5-5 0.5-5 1.5-10 - 1.0-9 DNP UNC 3.5-17 0.5-5 1.5-1 | - - - - - - - - - - - - - - - - - - - | MIAMI | | PITT | UVA |
| Settle, T DT Motuapuaka, A LB Reynolds, M DB Edmunds, Te Edmunds, Tr LB Mihota, V DL Walker, R DT Alexander, A CB Gaines, H DE Deablo, D DB TACKLES FOR LOSS PLAYER Settle, T DT Reynolds, M DB Motuapuaka, A LB Hill, T DE | 2-2 2-1 0-3 1-1 1-1 1-0 -3 1-1 1-0 0-1 0-1 0-1 UA-A 7-5 5-6 4-6 5-3 | 3.0 2.5 1.5 1.5 1.5 1.5 1.5 1.5 1.0 1.0 0.5 TOT 9.5 8.0 | | - - 1.0-7 1.0-9 1.5-19 0.5-2 - - - - - - - - - - - - - - - - - - | - 0.5-5 - - - - - - - 0.5-5 - - - 2.5-3 1.5-6 2.0-11 | - 1.0-1 - - - - - - - - - - - - - - - - - - | 1.0-1 - - - - - - - - - - - - - - - - - - | - - - - - - - - - - - - - - - 0.5-1 | 1.0-10 - 0.5-5 0.5-5 1.5-10 - 1.0-9 DNP UNC 3.5-17 0.5-5 1.5-1 1.0-11 | - - - - - - - - - - - - - - - - - - - | MIAMI | | PITT | UVA |
| Settle, T DT Motuapuaka, A LB Reynolds, M DB Edmunds, Te Edmunds, Tr LB Mihota, V DL Walker, R DT Alexander, A CB Gaines, H DE Deablo, D DB TACKLES FOR LOSS PLAYER Settle, T DT Reynolds, M DB Motuapuaka, A LB Hill, T DE Walker, R DT | 2-2 2-1 0-3 1-1 1-1 0-3 1-1 1-0 0-1 0-1 0-1 UA-A 7-5 5-6 4-6 5-3 4-5 | 3.0 2.5 1.5 1.5 1.5 1.5 1.5 1.0 1.0 0.5 TOT 9.5 8.0 7.0 6.5 6.5 | | - - - - - - - - - - - - - - - - - - - | - 0.5-5 - - - - - - - - - - - - - - - - - - | - - - - - - - - - - - - - - - - - - - | 1.0-1 - - - - - - - - - - - - - - - - - - | - - - - - - - - - - - - - - - - - - - | 1.0-10 - 0.5-5 0.5-6 - 0.5-5 1.5-10 - 1.0-9 DNP UNC 3.5-17 0.5-5 1.5-1 | - - - - - - - - - - - - - - - - - - - | MIAMI | | PITT | UVA |
| Settle, T DT Motuapuaka, A LB Reynolds, M DB Edmunds, Tr LB Mihota, V DL Walker, R DT Alexander, A CB Gaines, H DE Deablo, D DB TACKLES FOR LOSS PLAYER Settle, T DT Reynolds, M DB Motuapuaka, A LB Hill, T DE Walker, R DT Edmunds, Tr LB | 2-2 2-1 0-3 1-1 1-1 1-0 1-0 0-1 UA-A 7-5 5-6 4-6 5-3 4-5 5-3 | 3.0 2.5 1.5 1.5 1.5 1.5 1.5 1.0 1.0 1.0 0.5 TOT 9.5 8.0 7.0 6.5 6.5 | | - - 1.0-7 1.0-9 1.5-19 0.5-2 - - - - - - - - - - - - - - - - - - | - 0.5-5 - - - - - - - 0.5-5 - - - 2.5-3 1.5-6 2.0-11 | - - - - - - - - - - - - - - - - - - - | 1.0-1 - - - - - - - - - - - - - - - - - - | - - - - - - - - - - - - - - - 0.5-1 | 1.0-10 - 0.5-5 0.5-6 - 0.5-5 1.5-10 - 1.0-9 DNP UNC 3.5-17 0.5-5 1.5-1 1.0-11 1.5-10 1.0-2 | - - - - - - - - - - - - - - - - - - - | MIAMI | | PITT | UVA |
| Settle, T DT Motuapuaka, A LB Reynolds, M DB Edmunds, Te Edmunds, Tr LB Mihota, V DL Walker, R DT Alexander, A CB Gaines, H DE Deablo, D DB TACKLES FOR LOSS PLAYER Settle, T DT Reynolds, M DB Motuapuaka, A LB Hill, T DE Walker, R DT Edmunds, Tr LB Mihota, V DL | 2-2 2-1 0-3 1-1 1-1 1-0 0-3 1-1 1-0 0-1 UA-A 7-5 5-6 4-6 5-3 4-5 5-3 1-4 | 3.0 2.5 1.5 1.5 1.5 1.5 1.5 1.0 1.0 1.0 0.5 0.5 8.0 7.0 6.5 6.5 6.5 3.0 | - 1.0-4 1.0-2 - - - - - - - - - - - - - | - - 1.0-7 1.0-9 1.5-19 0.5-2 - - - - - - - - - - - - - - - - - - | - 0.5-5 - - - - - - - - - - - - - - - - - - | - - - - - - - - - - - - - - - - - - - | 1.0-1 - - - - - - - - - - - - - - - - - - | - - - - - - - - - - - - - - - - - - - | 1.0-10 - 0.5-5 0.5-6 - 0.5-5 1.5-10 - 0.NP UNC 3.5-17 0.5-5 1.5-11 1.0-11 1.0-2 0.5-5 | - - - - - - - - - - - - - - - - - - - | MIAMI | | PITT | UVA |
| Settle, T DT Motuapuaka, A LB Reynolds, M DB Edmunds, Te Edmunds, Tr LB Mihota, V DL Walker, R DT Alexander, A CB Gaines, H DE Deablo, D DB TACKLES FOR LOSS PLAYER Settle, T DT Reynolds, M DB Motuapuaka, A LB Hill, T DE Walker, R DT Edmunds, Tr LB Mihota, V DL Edmunds, Te | 2-2 2-1 0-3 1-1 1-1 1-0 1-0 0-1 0-1 UA-A 7-5 5-6 4-6 5-3 4-5 5-3 4-5 5-3 1-4 1-2 | 3.0 2.5 1.5 1.5 1.5 1.5 1.5 1.0 1.0 0.5 TOT 9.5 8.0 7.0 6.5 6.5 6.5 6.5 6.5 3.0 2.0 | | - - 1.0-7 1.0-9 1.5-19 0.5-2 - - - - - - - - - - - - - - - - - - | - 0.5-5 - - - - - - 0.5-5 - - 2.5-3 1.5-6 2.0-11 0.5-1 - - - - - - - - | - 1.0-1 - - - DNP - - - - - - - - - - - - - | 1.0-1 - - - - - - - - - - - - - - - - - - | - - - - - - - - - - - - - - - - - - - | 1.0-10 - 0.5-5 0.5-6 - 0.5-5 1.5-10 - 1.0-9 DNP UNC 3.5-17 0.5-5 1.5-1 1.0-11 1.5-10 1.0-2 | - - - - - - - - - - - - - - - - - - - | MIAMI | | PITT | UVA |
| Settle, T DT Motuapuaka, A LB Reynolds, M DB Edmunds, Te Edmunds, Tr LB Mihota, V DL Walker, R DT Alexander, A CB Gaines, H DE Deablo, D DB TACKLES FOR LOSS PLAYER Settle, T DT Reynolds, M DB Motuapuaka, A LB Hill, T DE Walker, R DT Edmunds, Tr LB Mihota, V DL Edmunds, Te Facyson, B CB | 2-2 2-1 0-3 1-1 1-1 1-0 -3 1-1 1-0 0-3 1-1 0-1 0-1 0-1 0-1 0-1 0-1 0-1 0-1 0-1 | 3.0 2.5 1.5 1.5 1.5 1.5 1.5 1.0 1.0 0.5 TOT 9.5 8.0 7.0 6.5 6.5 6.5 6.5 3.0 0.2.0 2.0 | | - - - - - - - - - - - - - - - - - - - | - 0.5-5 - - - - - - 0.5-5 - - 2.5-3 1.5-6 2.0-11 0.5-1 - - - - - - - - - - - - - - - - - - | - 1.0-1 - - DNP - - ODU 0.5-1 - 1.0-1 - 0.5-0 - 1.0-1 | 1.0-1 - - - - - - - - - - - - - - - - - - | - - - - - - - - - - - - - - - - - - - | 1.0-10 - 0.5-5 0.5-5 1.5-10 - 1.0-9 DNP UNC 3.5-17 0.5-5 1.5-1 1.0-11 1.5-10 1.0-2 0.5-5 0.5-6 - - | - - - - - - - - - - - - - - - - - - - | MIAMI | | PITT | UVA |
| Settle, T DT Motuapuaka, A LB Reynolds, M DB Edmunds, Tr LB Mihota, V DL Walker, R DT Alexander, A CB Gaines, H DE Deablo, D DB TACKLES FOR LOSS PLAYER Settle, T DT Reynolds, M DB Motuapuaka, A LB Mill, T DE Walker, R DT Edmunds, Tr LB Mihota, V DL Edmunds, Te Facyson, B CB Gaines, H DE | 2-2 2-1 0-3 1-1 1-1 1-0 1-0 0-1 UA-A 7-5 5-6 4-6 5-3 4-5 5-3 4-5 5-3 1-4 1-2 2-0 2-0 | 3.0 2.5 1.5 1.5 1.5 1.5 1.5 1.0 0.5 TOT 9.5 8.0 7.0 6.5 6.5 6.5 6.5 3.0 2.0 2.0 | | - - - - - - - - - - - - - - - - - - - | - 0.5-5 - - - - - - 0.5-5 - - 2.5-3 1.5-6 2.0-11 0.5-1 - - - - - - - - | - - - - - - - - - - - - - - - - - - - | 1.0-1 - - - - - - - - - - - - - - - - - - | - - - - - - - - - - - - - - - - - - - | 1.0-10 - 0.5-5 0.5-6 - 0.5-5 1.5-10 - 1.0-9 DNP UNC 3.5-17 0.5-5 1.5-1 1.0-11 1.5-10 1.0-2 0.5-5 0.5-6 - - - - - - - - - - - - - | - - - - - - - - - - - - - - - - - - - | MIAMI | | PITT | UVA |
| Settle, T DT Motuapuaka, A LB Reynolds, M DB Edmunds, Tr LB Mihota, V DL Walker, R DT Alexander, A CB Gaines, H DE Deablo, D DB TACKLES FOR LOSS PLAYER Settle, T DT Reynolds, M DB Motuapuaka, A LB Hill, T DE Walker, R DT Edmunds, Tr LB Mihota, V DL Edmunds, Te Facyson, B CB Gaines, H DE Hewitt, J DT | 2-2 2-1 0-3 1-1 1-1 1-0 0-3 1-1 1-0 0-1 0-1 0-1 UA-A 7-5 5-6 4-6 5-3 4-5 5-3 1-4 1-2 2-0 2-0 1-2 | 3.0 2.5 1.5 1.5 1.5 1.5 1.5 1.0 1.0 1.0 0.5 TOT 9.5 8.0 7.0 6.5 6.5 6.5 6.5 3.0 2.0 2.0 2.0 | | - - - - - - - - - - - - - - - - - - - | - 0.5-5 - - - - - - - - - - - - - - - - - - | - 1.0-1 - - - - - - - - - - - - - | 1.0-1 - - - - - - - - - - - - - - - - - - | - - - - - - - - - - - - - - - - - - - | 1.0-10 - 0.5-5 0.5-5 1.5-10 - 1.0-9 DNP UNC 3.5-17 0.5-5 1.5-1 1.0-11 1.5-10 1.0-2 0.5-5 0.5-6 - - | - - - - - - - - - - - - - - - - - - - | MIAMI | | PITT | UVA |
| Settle, T DT Motuapuaka, A LB Reynolds, M DB Edmunds, Tr LB Mihota, V DL Walker, R DT Alexander, A CB Gaines, H DE Deablo, D DB TACKLES FOR LOSS PLAYER Settle, T DT Reynolds, M DB Motuapuaka, A LB Mill, T DE Walker, R DT Edmunds, Tr LB Mihota, V DL Edmunds, Te Facyson, B CB Gaines, H DE | 2-2 2-1 0-3 1-1 1-1 1-0 1-0 0-1 UA-A 7-5 5-6 4-6 5-3 4-5 5-3 4-5 5-3 1-4 1-2 2-0 2-0 | 3.0 2.5 1.5 1.5 1.5 1.5 1.5 1.0 0.5 TOT 9.5 8.0 7.0 6.5 6.5 6.5 6.5 3.0 2.0 2.0 | - 1.0-4 1.0-2 - - - - - - - - - - - - - | - - - - - - - - - - - - - - - - - - - | - 0.5-5 - - - - - - 0.5-5 - - 2.5-3 1.5-6 2.0-11 0.5-1 - - - - - - - - | - - - - - - - - - - - - - - - - - - - | 1.0-1 - - - - - - - - - - - - - - - - - - | - - - - - - - - - - - - - - - - - - - | 1.0-10 - 0.5-5 0.5-6 - 0.5-5 1.5-10 - 1.0-9 DNP UNC 3.5-17 0.5-5 1.5-1 1.0-11 1.5-10 1.0-2 0.5-5 0.5-6 - - - - - - - - - - - - - | - - - - - - - - - - - - - - - - - - - | MIAMI | | PITT | UVA |
| Settle, T DT Motuapuaka, A LB Reynolds, M DB Edmunds, Tr LB Mihota, V DL Walker, R DT Alexander, A CB Gaines, H DE Deablo, D DB TACKLES FOR LOSS PLAYER Settle, T DT Reynolds, M DB Motuapuaka, A LB Hill, T DE Walker, R DT Edmunds, Tr LB Mihota, V DL Edmunds, Te Facyson, B CB Gaines, H DE Hewitt, J DT | 2-2 2-1 0-3 1-1 1-1 1-0 0-3 1-1 1-0 0-1 0-1 0-1 UA-A 7-5 5-6 4-6 5-3 4-5 5-3 1-4 1-2 2-0 2-0 1-2 | 3.0 2.5 1.5 1.5 1.5 1.5 1.5 1.0 1.0 1.0 0.5 TOT 9.5 8.0 7.0 6.5 6.5 6.5 6.5 3.0 2.0 2.0 2.0 | | - - - - - - - - - - - - - - | - 0.5-5 - - - - - - - - - - - - - - - - - - | - 1.0-1 - - - - - - - - - - - - - | 1.0-1 - - - - - - - - - - - - - - - - - - | - - - - - - - - - - - - - - - - - - - | 1.0-10 - 0.5-5 0.5-6 - 0.5-5 1.5-10 - 1.0-9 DNP UNC 3.5-17 0.5-5 1.5-1 1.0-11 1.5-10 1.0-2 0.5-5 0.5-6 - - - - - - - - - - - - - | - - - - - - - - - - - - - - - - - - - | MIAMI | | PITT | UVA |
| Settle, T DT Motuapuaka, A LB Reynolds, M DB Edmunds, Te Edmunds, Tr LB Mihota, V DL Walker, R DT Alexander, A CB Gaines, H DE Deablo, D DB TACKLES FOR LOSS PLAYER Settle, T DT Reynolds, M DB Motuapuaka, A LB Hill, T DE Walker, R DT Edmunds, Te Facyson, B CB Gaines, H DE Hewitt, J DT Alexander, A CB Deablo, D DB Floyd, R DB | 2-2 2-1 0-3 1-1 1-1 1-0 0-3 1-1 1-0 0-1 0-1 UA-A 7-5 5-6 4-6 5-3 4-5 5-3 1-4 1-2 2-0 2-0 1-2 2-0 | 3.0 2.5 1.5 1.5 1.5 1.5 1.5 1.0 1.0 1.0 0.5 TOT 9.5 8.0 7.0 6.5 6.5 6.5 3.0 2.0 2.0 2.0 2.0 | | - - 1.0-7 1.0-9 1.5-19 0.5-2 - - - - - - - - - - - - - - - - - - | - 0.5-5 - - - - - - - 0.5-5 - - 2.5-3 1.5-6 2.0-11 0.5-1 - - - - - - - - - - - - - - - - - - | - 1.0-1 - - - DNP - - - 0.5-1 - 1.0-1 - 0.5-0 - 1.0-1 - 0.5-2 DNP | 1.0-1 - - - - - - - - - - - - - - - - - - | - - - - - - - - - - - - - - - - - - - | 1.0-10 - 0.5-5 0.5-6 - 0.5-5 1.5-10 - 0.NP UNC 3.5-17 0.5-5 1.5-11 1.0-11 1.0-2 0.5-5 0.5-6 - - - - - - - - - - - - - | - - - - - - - - - - - - - - - - - - - | MIAMI | | PITT | UVA |
| Settle, T DT Motuapuaka, A LB Reynolds, M DB Edmunds, Tr LB Mihota, V DL Walker, R DT Alexander, A CB Gaines, H DE Deablo, D DB TACKLES FOR LOSS PLAYER Settle, T DT Reynolds, M DB Motuapuaka, A LB Hill, T DE Walker, R DT Edmunds, Tr LB Mihota, V DL Edmunds, Te Facyson, B CB Gaines, H DE Hewitt, J DT Alexander, A CB Deablo, D DB Floyd, R DB Ladler, K DB | 2-2 2-1 0-3 1-1 1-1 1-0 0-3 1-1 1-0 0-1 0-1 0-1 0-1 0-1 0-1 0-1 0-1 | 3.0 2.5 1.5 1.5 1.5 1.5 1.5 1.0 1.0 0.5 TOT 9.5 8.0 7.0 6.5 6.5 6.5 6.5 6.5 6.5 3.0 2.0 2.0 2.0 2.0 1.5 | | - - 1.0-7 1.0-9 1.5-19 0.5-2 - - - - - - - - - - - - - - - - - - | - 0.5-5 - - - DNP - 0.5-5 ECU - 2.5-3 1.5-6 2.0-11 0.5-1 - - - - - - - - - - - - - | | 1.0-1 - - - - - - - - - - - - - - - - - - | - - - - - - - - - - - - - - - - - - - | 1.0-10 0.5-5 0.5-6 - 0.5-5 1.5-10 - 1.0-9 DNP UNC 3.5-17 0.5-5 1.5-10 1.0-11 1.5-10 1.0-2 0.5-5 0.5-6 - - - - - - - - - - - - - | - - - - - - - - - - - - - - - - - - - | MIAMI | | PITT | UVA |
| Settle, T DT Motuapuaka, A LB Reynolds, M DB Edmunds, Te Edmunds, Tr LB Mihota, V DL Walker, R DT Alexander, A CB Gaines, H DE Deablo, D DB TACKLES FOR LOSS PLAYER Settle, T DT Reynolds, M DB Motuapuaka, A LB Hill, T DE Walker, R DT Edmunds, Te Facyson, B CB Gaines, H DE Hewitt, J DT Alexander, A CB Deablo, D DB Floyd, R DB | 2-2 2-1 0-3 1-1 1-1 1-0 1-0 0-1 0-1 0-1 0-1 0-1 0-1 | 3.0 2.5 1.5 1.5 1.5 1.5 1.5 1.0 1.0 0.5 TOT 9.5 8.0 7.0 6.5 6.5 6.5 6.5 6.5 6.5 0.2.0 2.0 2.0 2.0 2.0 2.0 1.5 1.5 | | | - 0.5-5 - - - - - - 0.5-5 - - 2.5-3 1.5-6 2.0-11 0.5-1 - - - - - - - - - - - - - - - - - - | | 1.0-1 - - - - - - - - - - - - - - - - - - | - - - - - - - - - - - - - - - - - - - | 1.0-10 - 0.5-5 0.5-6 - 0.5-5 1.5-10 - - 1.0-9 DNP UNC 3.5-17 0.5-5 1.5-1 1.0-11 1.0-11 1.0-2 0.5-5 0.5-6 - 1.0-9 - - - - - - - - - - - - - | - - - - - - - - - - - - - - - - - - - | MIAMI | | PITT | UVA |
| Settle, T DT Motuapuaka, A LB Reynolds, M DB Edmunds, Tr LB Mihota, V DL Walker, R DT Alexander, A CB Gaines, H DE Deablo, D DB TACKLES FOR LOSS PLAYER Settle, T DT Reynolds, M DB Motuapuaka, A LB Hill, T DE Walker, R DT Edmunds, Tr LB Mihota, V DL Edmunds, Te Facyson, B CB Gaines, H DE Hewitt, J DT Alexander, A CB Deablo, D DB Floyd, R DB Ladler, K DB | 2-2 2-1 0-3 1-1 1-1 1-0 1-0 0-1 1-0 0-1 UA-A 7-5 5-6 4-6 5-3 4-5 5-3 4-5 5-3 1-4 1-2 2-0 2-0 1-2 2-0 1-1 0-3 1-1 | 3.0 2.5 1.5 1.5 1.5 1.5 1.5 1.0 0.5 TOT 9.5 8.0 7.0 6.5 6.5 6.5 6.5 6.5 3.0 2.0 2.0 2.0 2.0 2.0 1.5 1.5 | | | - 0.5-5 - - - - - - - - - - - - - - - - - - | | 1.0-1 - - - - - - - - - - - - - - - - - - | - - - - - - - - - - - - - - - - - - - | 1.0-10 0.5-5 0.5-6 - 0.5-5 1.5-10 - 1.0-9 DNP UNC 3.5-17 0.5-5 1.5-10 1.0-11 1.5-10 1.0-2 0.5-5 0.5-6 - - - - - - - - - - - - - | - - - - - - - - - - - - - - - - - - - | MIAMI | | PITT | UVA |
| Settle, T DT Motuapuaka, A LB Reynolds, M DB Edmunds, Tr LB Mihota, V DL Walker, R DT Alexander, A CB Gaines, H DE Deablo, D DB TACKLES FOR LOSS PLAYER Settle, T DT Reynolds, M DB Motuapuaka, A LB Hill, T DE Walker, R DT Edmunds, Tr LB Mihota, V DL Edmunds, Tr LB Mihota, V DL Edmunds, Te Facyson, B CB Gaines, H DE Hewitt, J DT Alexander, A CB Deablo, D DB Floyd, R DB Ladler, K DB Belmar, E DL | 2-2 2-1 0-3 1-1 1-1 1-0 0-3 1-1 1-0 0-1 0-1 0-1 0-1 0-1 0-1 0-1 0-1 | 3.0 2.5 1.5 1.5 1.5 1.5 1.5 1.0 1.0 1.0 0.5 TOT 9.5 8.0 7.0 6.5 6.5 6.5 3.0 2.0 2.0 2.0 2.0 2.0 2.0 1.5 1.5 1.5 | | - - 1.0-7 1.0-9 1.5-19 0.5-2 - - - - - - - - - - - - - - - - - - | - 0.5-5 - - - - - - - - - - - - - - - - - - | | 1.0-1 - - - - - - - - - - - - - - - - - - | - - - - - - - - - - - - - - - - - - - | 1.0-10 - 0.5-5 0.5-6 - 0.5-5 1.5-10 - 1.0-9 DNP UNC 3.5-17 0.5-5 1.5-1 1.0-11 1.0-11 1.0-11 1.0-2 0.5-5 0.5-6 - - - - - - - - - - - - - | - - - - - - - - - - - - - - - - - - - | MIAMI | | PITT | UVA |

17 FOOTBALL GAME NOTES _

2017 STATISTICS

DEFENSIVE GAME-BY-GAME

| INTERCEPTION RETURNS | |
|----------------------|--|
| | |

| PLAYER | NO-YDS | WVU | DEL | ECU | ODU | CU | BC | UNC | DUKE | MIAMI | GT | PITT | UVA |
|--------------------------|--------|-----|------|------|-----|-----|-----|------|------|-------|----|------|-----|
| Edmunds, Te | 2-70 | - | 1-55 | - | - | - | - | - | 1-15 | | | | |
| Stroman, G | 1-10 | - | - | 1-10 | - | - | - | - | - | | | | |
| Hill, T | 1-8 | 1-8 | - | - | - | - | - | - | - | | | | |
| Floyd, R | 1-69 | - | - | - | - | - | - | 1-69 | - | | | | |
| Deablo, D | 1-0 | - | - | - | 1-0 | DNP | DNP | DNP | DNP | | | | |
| Motuapuaka, A | 1-18 | - | - | - | - | - | - | 1-18 | - | | | | |
| FUMBLES FORCED PLAYER | NO-YDS | wvu | DEL | ECU | ODU | CU | BC | UNC | DUKE | ΜΙΑΜΙ | GT | PITT | UVA |
| Edmundo Tr | 0 | | 1 | 1 | | | | | | | | | |

| Hill T | 2 | - | 1 | - | - | - | - | - | 1 | | | | |
|---------------|-----------------|-----|-----|-----|-----|----|----|-----|------|-------|----|------|-----|
| FUMBLES RECOV | VERED NO-YDS | WVU | DEL | ECU | ODU | CU | BC | UNC | DUKE | MIAMI | GT | PITT | UVA |
| Reynolds, M | 1 | - | - | - | - | - | - | - | 1 | | | | |
| Floyd, R | 1 | - | - | - | 1 | - | - | - | - | | | | |
| Ladler, K | 1 | - | - | 1 | - | - | - | - | - | | | | |
| Motuapuaka, A | 1 | - | - | - | - | - | 1 | - | - | | | | |
| Hill, T | 1 | - | - | - | - | - | - | 1 | - | | | | |
| Edmunds, Tr | 2 | - | 1 | 1 | - | - | - | - | - | | | | |

DNP

1

Hewitt, J Motuapuaka, A

Walker, R

FUMBLE RETURNS

SPECIAL TEAMS GAME-BY-GAME

1

| PUNT RETURNS PLAYER | NO-YDS | wvu | DEL | ECU | ODU | CU | BC | UNC | DUKE | MIAMI | GT | PITT | UVA |
|------------------------|-------------|------------|------------|-----------|------------|------------|------------|------------|------------|-------|----|------|-----|
| Stroman, G | 27-346 | 1-5 | 2-58 | 2-7 | 4-34 | 4-55 | 5-31 | 4-116 | 5-40 | | | | |
| Newsome, D | 1-7 | - | - | - | - | - | - | 1-7 | - | | | | |
| Watts, B | 1-5 | - | - | - | - | - | - | 1-5 | - | | | | |
| Carroll, C.J. | 2-4 | - | 1-1 | 1-3 | - | - | DNP | DNP | DNP | | | | |
| KICK RETURNS PLAYER | NO-YDS | wvu | DEL | ECU | ODU | CU | вс | UNC | DUKE | ΜΙΑΜΙ | GT | PITT | UVA |
| Clark, J | 5-130 | 3-93 | - | 2-37 | DNP | DNP | DNP | - | - | | | | |
| Murphy, H | 5-113 | DNP | DNP | - | 1-30 | 4-83 | - | - | DNP | | | | |
| McMillian, T | 2-51 | - | - | - | - | - | - | - | 2-51 | | | | |
| FIELD GOALS PLAYER | FG-FGA (LG) | WVU | DEL | ECU | ODU | CU | BC | UNC | DUKE | MIAMI | GT | PITT | UVA |
| Slye, J | 3-7 (50) | 1-3 (25) | 2-4 (50) | 3-3 (37) | 1-2 (31) | 1-2 (43) | 3-3 (34) | 1-2 (37) | 1-1 (34) | | | | |
| PUNTING PLAYER | NO-YDS-AVG | WVU | DEL | ECU | ODU | CU | BC | UNC | DUKE | MIAMI | GT | PITT | UVA |
| Bradburn, O | 13-600-46.2 | 8-372-46.5 | 5-228-45.6 | 2-92-46.0 | 4-144-36.0 | 5-215-43.0 | 7-307-43.9 | 4-177-44.3 | 5-196-39.2 | | | | |

STARTING LINEUPS

| OFFENSE | TE | LT | LG | С | RG | RT | WR | WR | QB | RB | WR | TE | PK | Р |
|-------------------|----------|-----------|-----------|----------|----------|----------|-------------|----------|------------|--------------|--------------|---------------|---------|-------------|
| vs West Virginia | D. Keene | Y. Nijman | W. Teller | E. Gallo | B. Pfaff | K. Chung | C. Phillips | E. Kumah | J. Jackson | S. Peoples | C.J. Carroll | - | J. Slye | O. Bradburn |
| Delaware | D. Keene | Y. Nijman | W. Teller | E. Gallo | B. Pfaff | K. Chung | C. Phillips | S. Savoy | J. Jackson | T. McMillian | - | C. Cunningham | J. Slye | O. Bradburn |
| at East Carolina | D. Keene | Y. Nijman | W. Teller | E. Gallo | B. Pfaff | K. Chung | C. Phillips | S. Savoy | J. Jackson | T. McMillian | J. Clark | - | J. Slye | O. Bradburn |
| Old Dominion | D. Keene | Y. Nijman | W. Teller | E. Gallo | B. Pfaff | K. Chung | C. Phillips | S. Savoy | J. Jackson | T. McMillian | H. Murphy | - | J. Slye | O. Bradburn |
| Clemson | D. Keene | Y. Nijman | W. Teller | E. Gallo | B. Pfaff | K. Chung | C. Phillips | S. Savoy | J. Jackson | T. McMillian | H. Murphy | - | J. Slye | O. Bradburn |
| at Boston College | D. Keene | Y. Nijman | W. Teller | E. Gallo | B. Pfaff | K. Chung | C. Phillips | S. Savoy | J. Jackson | T. McMillian | E. Kumah | - | J. Slye | O. Bradburn |
| North Carolina | D. Keene | Y. Nijman | W. Teller | E. Gallo | B. Pfaff | K. Chung | C. Phillips | S. Savoy | J. Jackson | T. McMillian | E. Kumah | - | J. Slye | O. Bradburn |
| Duke | D. Keene | Y. Nijman | W. Teller | E. Gallo | B. Pfaff | K. Chung | C. Phillips | S. Savoy | J. Jackson | S. Peoples | E. Kumah | - | J. Slye | O. Bradburn |
| at Miami | | | | | | | | | | | | | | |
| at Georgia Tech | | | | | | | | | | | | | | |
| Pitt | | | | | | | | | | | | | | |
| at Virginia | | | | | | | | | | | | | | |

| DEFENSE | LCB | DT | WHIP | NT | ROV | FS | RCB | LOLB | MLB | RDE | LDE |
|-------------------|------------|-----------|-------------|-----------|----------|-------------|--------------|-------------|---------------|---------|-----------|
| vs West Virginia | G. Stroman | T. Settle | M. Reynolds | R. Walker | R. Floyd | Te. Edmunds | A. Alexander | Tr. Edmunds | A. Motuapuaka | T. Hill | V. Mihota |
| Delaware | G. Stroman | T. Settle | M. Reynolds | R. Walker | R. Floyd | Te. Edmunds | A. Alexander | Tr. Edmunds | A. Motuapuaka | T. Hill | V. Mihota |
| at East Carolina | G. Stroman | T. Settle | M. Reynolds | R. Walker | R. Floyd | Te. Edmunds | B. Facyson | Tr. Edmunds | A. Motuapuaka | T. Hill | V. Mihota |
| Old Dominion | G. Stroman | T. Settle | M. Reynolds | R. Walker | R. Floyd | Te. Edmunds | B. Facyson | Tr. Edmunds | A. Motuapuaka | T. Hill | V. Mihota |
| Clemson | G. Stroman | T. Settle | M. Reynolds | R. Walker | R. Floyd | Te. Edmunds | B. Facyson | Tr. Edmunds | A. Motuapuaka | T. Hill | V. Mihota |
| at Boston College | G. Stroman | T. Settle | M. Reynolds | R. Walker | R. Floyd | Te. Edmunds | B. Facyson | Tr. Edmunds | A. Motuapuaka | T. Hill | V. Mihota |
| North Carolina | G. Stroman | T. Settle | M. Reynolds | R. Walker | R. Floyd | Te. Edmunds | B. Facyson | Tr. Edmunds | A. Motuapuaka | T. Hill | V. Mihota |
| Duke | G. Stroman | T. Settle | M. Reynolds | R. Walker | R. Floyd | Te. Edmunds | B. Facyson | Tr. Edmunds | A. Motuapuaka | T. Hill | V. Mihota |
| at Miami | | | | | | | | | | | |
| at Georgia Tech | | | | | | | | | | | |
| Pitt | | | | | | | | | | | |
| at Virginia | | | | | | | | | | | |

♥ @VT_Football 0 @HokiesFB ♣ HokieSports f hokiesports

2017 STATISTICS

PARTICIPATION GAME-BY-GAME

| PARTICIPATION NO. PLAYER | GP/GS | WVU | DEL | ECU | ODU | CU | BC | UNC | DUKE | MIAMI | GT | PITT | UVA |
|---|-------------------|----------------|----------------|----------------|----------------|----------------|----------------|----------------|----------------|-------|----|------|-----|
| 36 Alexander, A | 6/2 | START | START | | | XXX | XXX | XXX | XXX | | | | |
| 23 Ashby, R | 8/- | XXX | | | | |
| 1D Beckett, T | 2/- | XXX | XXX | | | | | | | | | | |
| 4D Belmar, E | 8/- | XXX | | | | |
| 91 Bradburn, O | 8/- | XXX | | | | |
| 43 Burke, X | <u>5/-</u> 3/- | | | XXX XXX | XXX | | XXX | XXX XXX | XXX | | | | |
| 6Q Bush, AJ 52 Cannon, A | 2/- | | | XXX | XXX XXX | | | | | | | | |
| 86 Carroll, C.J. | 5/1 | START | XXX | XXX | XXX | XXX | | | | | | | |
| 61 Chung, K | 8/8 | START | | | | |
| 89 Clark, J | 5/1 | XXX | XXX | START | | | | XXX | XXX | | | | |
| 1Q Click, J | 1/- | | | XXX | | | | | | | | | |
| 85 Cunningham, C | 8/2 | START | START | XXX | XXX | XXX | XXX | XXX | XXX | | | | |
| 39 Daniel, S | 4/- | | | XXX | XXX | | XXX | XXX | | | | | |
| 7D Deablo, D | 4/- | XXX | XXX | XXX | XXX | | | | | | | | |
| 9 Deluliis, D | 1/- | | | | | | XXX | | | | | | |
| 81 Denmark, S | 3/- | | | XXX | XXX | | | XXX | | | | | |
| 22 Edmunds, Te 49 Edmunds, Tr | 8/8 8/8 | START START | | | | |
| 31 Facyson, B | 8/6 | XXX | XXX | START | START | START | START | START | START | | | | |
| 21 Floyd, R | 8/8 | START | | | | |
| 16 Fox, C | 6/- | | | XXX | XXX | XXX | XXX | XXX | XXX | | | | |
| 47 Fullwood, D | 7/- | XXX | | | | | |
| 11 Gaines, H | 7/- | XXX | XXX | XXX | XXX | | XXX | XXX | XXX | | | _ | |
| 64 Gallo, E | 8/8 | START | | | | |
| 48 Griffith, D | 6/- | | | XXX | XXX | XXX | XXX | XXX | XXX | | | | |
| 19 Grimsley, H | 7/- | | XXX | | | | |
| 55 Hewitt, J | 7/- | XXX | XXX | XXX | XXX | | XXX | XXX | XXX | | | | |
| 94 Hill, T | 8/8 | START | | | | |
| 13 Holston, J 75 Hoyt, Z | <u>7/-</u> 3/- | XXX | XXX | XXX XXX | XXX | XXX | XXX | XXX XXX | XXX | | | | |
| 56 Huelskamp, S | 8/- | XXX | XXX | XXX | XXX | XXX | XXX | XXX | XXX | | | | |
| 7 Hunter, D | 6/- | XXX | XXX | XXX | | | XXX | XXX | XXX | | | | |
| 17 Jackson, J | 8/8 | START | | | | |
| 71 Jackson, T.J. | 2/- | | | XXX | | | | XXX | | | | | |
| 93 Johnson, B | 2/- | | | XXX | | | | XXX | | | | | |
| 29 Keene, D | 8/7 | XXX | START | | | | |
| 83 Kumah, E | 8/3 | XXX | XXX | XXX | XXX | XXX | START | START | START | | | | |
| 9D Ladler, K | 8/- | XXX | | | | |
| 33 McClease, D | 7/- | XXX | XXX | XXX | XXX | XXX | XXX | | XXX | | | | |
| 34 McMillian, T | 8/7 | START START | START | START | START | START | START | START | XXX | | | | |
| 99 Mihota, V 18 Minor, R | 8/8 | | START XXX | START XXX | START XXX | START | START | START | START | | | | |
| 77 Moore, D | 2/- | | | XXX | XXX | | | | | | | | |
| 54 Motuapuaka, A | 8/8 | START | | | | |
| 12 Murphy, H | 5/2 | | | XXX | START | START | XXX | XXX | | | | | |
| 20 Newsome, D | 8/- | XXX | | | | |
| 69 Nijman, Y | 8/8 | START | | | | |
| 67 Osterloh, P | 2/- | | | | | | | XXX | XXX | | | | |
| 8W Patterson, P | 1/- | | | | | | | XXX | | | | | |
| 27 Payne, S | 1/- | | | XXX | | | | | | | | | |
| 32 Peoples, S | 5/1 | XXX | XXX | XXX | XXX | | | | START | | | | |
| 80 Pettit, C 74 Pfaff, B | <u>7/-</u> 8/8 | XXX START | XXX START | START | XXX START | XXX START | XXX START | XXX START | XXX START | | | | |
| 5 Phillips, C | 8/8 | START | | | | |
| 88 Pimpleton, K | 5/- | | XXX | XXX | XXX | | XXX | XXX | | | | | |
| 62 Plantin, D | 5/- | XXX | XXX | XXX | XXX | | | XXX | | | | | |
| 26 Quillen, J | 6/- | | | XXX | XXX | XXX | XXX | XXX | XXX | | | | |
| 6 Reynolds, M | 8/8 | START | | | | |
| 4R Rivers, D | 3/- | | | XXX | | | XXX | XXX | | | | | |
| 2 Rodgers, T | 5/- | | | XXX | XXX | XXX | XXX | XXX | | | | | |
| 15 Savoy, S | 8/8 | START | | | | |
| 2D Seisay, I 4S Settle, T | 1/- | | | | XXX | | STADT | | | | | | |
| 4S Settle, 1 25 Shegog, A | 8/8 | START XXX | | | | |
| 40 Skeens, T | 4/- | XXX | XXX | | | XXX | | XXX | | | | | |
| 46 Slye, Joey | 8/- | XXX | | | | |
| 79 Smith, T | 8/- | XXX | | | | |
| 3 Stroman, G | 8/8 | START | | | | |
| 87 Taylor, C | 8/- | XXX | | | | |
| 96 Taylor, J | 5/- | XXX | XXX | XXX | XXX | | | XXX | | | | | |
| 57 Teller, W | 8/8 | START | | | | |
| 8 Walker, R | 8/8 | START | | | | |
| 28 Watts, B Starts indicated by START: XXX - Played: | 8/- | XXX | | | | |

Starts indicated by START; XXX - Played; ... - Did Not Play

17 FOOTBALL GAME NOTES .

2017 STATISTICS

VIRGINIA TECH TEAM STATISTICS

| | | RUSHING | | | | | REVEIN | /ING | | PAS | SING | | | | KICK R | ETUR | N | | PUNT R | ETURN | | тот |
|----------|-------------------|---------|------|----|----|-----|--------|------|----|-------------|------|----|----|----|--------|------|----|----|--------|-------|----|------|
| DATE | OPPONENT | NO. | YDS | TD | LG | NO. | YDS | TD | LG | CMP-ATT-INT | YDS | TD | LG | NO | YDS | TD | LG | NO | YDS | TD | LG | OFF |
| Sept. 3 | vs West Virginia | 45 | 234 | 3 | 46 | 15 | 235 | 1 | 39 | 15-27-0 | 235 | 1 | 39 | 3 | 93 | 0 | 44 | 1 | 5 | 0 | 5 | 469 |
| Sept. 9 | Delaware | 28 | 81 | 0 | 8 | 16 | 222 | 2 | 38 | 16-29-0 | 222 | 2 | 38 | 0 | 0 | 0 | 0 | 3 | 59 | 1 | 61 | 303 |
| Sept. 16 | at East Carolina | 62 | 287 | 3 | 34 | 25 | 388 | 5 | 70 | 25-33-0 | 388 | 5 | 70 | 2 | 37 | 0 | 21 | 3 | 10 | 0 | 5 | 675 |
| Sept. 23 | Old Dominion | 57 | 271 | 2 | 21 | 21 | 311 | 3 | 43 | 21-32-1 | 311 | 3 | 43 | 1 | 30 | 0 | 30 | 4 | 34 | 0 | 16 | 582 |
| Sept. 30 | Clemson | 28 | 90 | 1 | 19 | 30 | 252 | 1 | 35 | 30-45-2 | 252 | 1 | 35 | 4 | 83 | 0 | 24 | 4 | 55 | 0 | 43 | 342 |
| Oct. 7 | at Boston College | 48 | 109 | 1 | 23 | 22 | 322 | 1 | 53 | 22-33-1 | 322 | 1 | 53 | 0 | 0 | 0 | 0 | 5 | 31 | 0 | 18 | 431 |
| Oct. 21 | North Carolina | 46 | 181 | 1 | 35 | 15 | 202 | 4 | 33 | 15-27-0 | 202 | 4 | 33 | 0 | 0 | 0 | 0 | 6 | 128 | 1 | 91 | 383 |
| Oct. 28 | Duke | 48 | 187 | 2 | 23 | 13 | 200 | 1 | 40 | 13-28-0 | 200 | 1 | 40 | 2 | 51 | 0 | 31 | 5 | 40 | 0 | 14 | 387 |
| Nov. 4 | at Miami | | | | | | | | | | | | | | | | | | | | | |
| Nov. 11 | at Georgia Tech | | | | | | | | | | | | | | | | | | | | | |
| Nov. 18 | Pitt | | | | | | | | | | | | | | | | | | | | | |
| Nov. 24 | at Virginia | | | | | | | | | | | | | | | | | | | | | |
| | Totals | 362 | 1440 | 13 | 46 | 157 | 2132 | 18 | 70 | 157-254-4 | 2132 | 18 | 70 | 12 | 294 | 0 | 44 | 31 | 362 | 2 | 91 | 3572 |
| | Opponent | 289 | 886 | 2 | 42 | 102 | 1390 | 8 | 76 | 102-227-7 | 1390 | 8 | 76 | 9 | 177 | 0 | 33 | 4 | 4 | 0 | 5 | 2276 |

Games: 8

Avg/rush: 4.0

Avg/catch: 13.6

Pass effic: 152.55 KR avg: 24.5

PR avg: 11.7

All purpose avg/game: 550.4

Total offense avg/gm: 446.5

| | | | TACKLES SA | | | | FU | MBLE | PA | SS DEFEN | ISE | BLKD | PA | T ATTEMP | TS | | |
|----------|-------------------|------|------------|-------|----------|----------|----|--------|---------|----------|-----|------|-------|----------|-----|-----|-----|
| DATE | OPPONENT | SOLO | AST | TOTAL | TFL-YDS | NO-YDS | FF | FR-YDS | INT-YDS | QBH | BRK | KICK | KICK | RUN | RCV | SAF | PTS |
| Sept. 3 | vs West Virginia | 52 | 16 | 68 | 5.0-12 | 2.0-6 | 0 | 0-0 | 1-8 | 7 | 9 | 0 | 4-4 | 0 | 0 | 0 | 31 |
| Sept. 9 | Delaware | 32 | 42 | 74 | 12.0-58 | 4.0-37 | 1 | 1-0 | 1-55 | 5 | 2 | 0 | 3-3 | 0 | 0 | 0 | 27 |
| Sept. 16 | at East Carolina | 29 | 24 | 53 | 11.0-31 | 2.0-19 | 2 | 2-0 | 1-10 | 8 | 4 | 1 | 7-7 | 0 | 0 | 0 | 64 |
| Sept. 23 | Old Dominion | 18 | 22 | 40 | 4.0-7 | 1.0-1 | 1 | 0-0 | 1-0 | 5 | 6 | 0 | 5-5 | 0 | 0 | 0 | 38 |
| Sept. 30 | Clemson | 28 | 40 | 68 | 5.0-30 | 3.0-15 | 0 | 0-0 | 0-0 | 1 | 3 | 0 | 2-2 | 0 | 0 | 0 | 17 |
| Oct. 7 | at Boston College | 28 | 42 | 70 | 5.0-10 | 0.0-0 | 1 | 0-0 | 0-0 | 2 | 4 | 1 | 2-2 | 0 | 0 | 0 | 23 |
| Oct. 21 | North Carolina | 29 | 38 | 67 | 13.0-69 | 6.0-56 | 1 | 1-12 | 2-87 | 2 | 2 | 1 | 8-8 | 0 | 0 | 0 | 59 |
| Oct. 28 | Duke | 27 | 32 | 59 | 9.0-27 | 1.0-7 | 1 | 1-0 | 1-15 | 7 | 4 | 0 | 3-3 | 0 | 0 | 0 | 24 |
| Nov. 4 | at Miami | | | | | | | | | | | | | | | | |
| Nov. 11 | at Georgia Tech | | | | | | | | | | | | | | | | |
| Nov. 18 | Pitt | | | | | | | | | | | | | | | | |
| Nov. 24 | at Virginia | | | | | | | | | | | | | | | | |
| | Totals | 243 | 256 | 499 | 64.0-244 | 19.0-141 | 7 | 5-12 | 7-175 | 37 | 34 | 3 | 34-34 | 0 | 0 | 0 | 283 |
| | Opponent | 317 | 372 | 689 | 45.0-148 | 13.0-78 | 2 | 2-0 | 4-31 | 26 | 29 | 1 | 11-11 | 0 | 0 | 0 | 92 |

| | | | | | | PUNTING | | | | | FIEL | D GOALS | | | ŀ | ICKOFFS | | |
|----------|-------------------|----|------|------|----|---------|----|----|-----|-----|----------|---------|------|----|------|---------|----|----|
| DATE | OPPONENT | NO | YDS | AVG | LG | BLKD | TB | FC | 50+ | 120 | ATT-MADE | LG | BLKD | NO | YDS | AVG | TB | OB |
| Sept. 3 | vs West Virginia | 8 | 372 | 46.5 | 54 | 0 | 1 | 3 | 2 | 3 | 3-1 | 25 | 0 | 6 | 390 | 65.0 | 6 | 0 |
| Sept. 9 | Delaware | 5 | 228 | 45.6 | 49 | 0 | 0 | 4 | 0 | 2 | 4-2 | 50 | 1 | 6 | 390 | 65.0 | 6 | 0 |
| Sept. 16 | at East Carolina | 2 | 92 | 46.0 | 51 | 0 | 1 | 0 | 1 | 0 | 3-3 | 37 | 0 | 12 | 767 | 63.9 | 10 | 0 |
| Sept. 23 | Old Dominion | 4 | 144 | 36.0 | 41 | 0 | 0 | 1 | 0 | 1 | 2-1 | 31 | 0 | 7 | 455 | 65.0 | 7 | 0 |
| Sept. 30 | Clemson | 5 | 215 | 43.0 | 51 | 0 | 1 | 3 | 3 | 0 | 2-1 | 43 | 0 | 3 | 195 | 65.0 | 3 | 0 |
| Oct. 7 | at Boston College | 7 | 307 | 43.9 | 51 | 0 | 0 | 5 | 2 | 3 | 3-3 | 34 | 0 | 6 | 390 | 65.0 | 4 | 0 |
| Oct. 21 | North Carolina | 4 | 177 | 44.2 | 53 | 0 | 0 | 2 | 1 | 4 | 2-1 | 37 | 0 | 10 | 635 | 63.5 | 7 | 0 |
| Oct. 28 | Duke | 5 | 196 | 39.2 | 49 | 0 | 0 | 1 | 0 | 4 | 1-1 | 34 | 0 | 5 | 323 | 64.6 | 4 | 0 |
| Nov. 4 | at Miami | | | | | | | | | | | | | | | | | |
| Nov. 11 | at Georgia Tech | | | | | | | | | | | | | | | | | |
| Nov. 18 | Pitt | | | | | | | | | | | | | | | | | |
| Nov. 24 | at Virginia | | | | | | | | | | | | | | | | | |
| | Totals | 40 | 1731 | 43.3 | 54 | 0 | 3 | 19 | 9 | 17 | 20-13 | 50 | 1 | 55 | 3545 | 64.5 | 47 | 0 |
| | Opponent | 69 | 2776 | 40.2 | 58 | 2 | 1 | 27 | 11 | 10 | 9-5 | 35 | 1 | 24 | 1521 | 63.4 | 10 | 2 |

2017 STATISTICS OPPONENT TEAM STATISTICS

| | | | RUSH | NG | | | REVEIVING | | | PAS | SSING | | | KICK RETURN | | | | | тот | | | |
|----------|-------------------|-----|------|----|----|-----|-----------|----|----|-------------|-------|----|----|-------------|-----|----|----|----|-----|----|----|------|
| DATE | OPPONENT | NO. | YDS | TD | LG | NO. | YDS | TD | LG | CMP-ATT-INT | YDS | TD | LG | NO | YDS | TD | LG | NO | YDS | TD | LG | OFF |
| Sept. 3 | vs West Virginia | 35 | 221 | 0 | 42 | 31 | 371 | 3 | 60 | 31-54-1 | 371 | 3 | 60 | 0 | 0 | 0 | 0 | 1 | -3 | 0 | 0 | 592 |
| Sept. 9 | Delaware | 46 | 107 | 0 | 17 | 8 | 116 | 0 | 24 | 8-17-1 | 116 | 0 | 24 | 0 | 0 | 0 | 0 | 1 | 5 | 0 | 5 | 223 |
| Sept. 16 | at East Carolina | 31 | 40 | 0 | 9 | 11 | 241 | 2 | 76 | 11-30-1 | 241 | 2 | 76 | 2 | 40 | 0 | 21 | 1 | -1 | 0 | 0 | 281 |
| Sept. 23 | Old Dominion | 24 | 64 | 0 | 15 | 8 | 85 | 0 | 17 | 8-26-1 | 85 | 0 | 17 | 0 | 0 | 0 | 0 | 0 | 0 | 0 | 0 | 149 |
| Sept. 30 | Clemson | 43 | 146 | 2 | 24 | 12 | 186 | 1 | 60 | 12-21-0 | 186 | 1 | 60 | 1 | 2 | 0 | 2 | 0 | 0 | 0 | 0 | 332 |
| Oct. 7 | at Boston College | 33 | 153 | 0 | 27 | 14 | 191 | 1 | 32 | 14-33-0 | 191 | 1 | 32 | 2 | 43 | 0 | 22 | 1 | 3 | 0 | 3 | 344 |
| Oct. 21 | North Carolina | 42 | 54 | 0 | 27 | 8 | 118 | 1 | 43 | 8-22-2 | 118 | 1 | 43 | 3 | 59 | 0 | 25 | 0 | 0 | 0 | 0 | 172 |
| Oct. 28 | Duke | 35 | 101 | 0 | 33 | 10 | 82 | 0 | 41 | 10-24-1 | 82 | 0 | 41 | 1 | 33 | 0 | 33 | 0 | 0 | 0 | 0 | 183 |
| Nov. 4 | at Miami | | | | | | | | | | | | | | | | | | | | | |
| Nov. 11 | at Georgia Tech | | | | | | | | | | | | | | | | | | | | | |
| Nov. 18 | Pitt | | | | | | | | | | | | | | | | | | | | | |
| Nov. 24 | at Virginia | | | | | | | | | | | | | | | | | | | | | |
| | Opponent totals | 289 | 886 | 2 | 42 | 102 | 1390 | 8 | 76 | 102-227-7 | 1390 | 8 | 76 | 9 | 177 | 0 | 33 | 4 | 4 | 0 | 5 | 2276 |
| | Virginia Tech | 362 | 1440 | 13 | 46 | 157 | 2132 | 18 | 70 | 157-254-4 | 2132 | 18 | 70 | 12 | 294 | 0 | 44 | 31 | 362 | 2 | 91 | 3572 |

Games: 8

Avg/rush: 3.1 Avg/catch: 13.6

Pass effic: 101.83 KR avg: 19.7 PR avg: 1.0

All purpose avg/game: 311.0

Total offense avg/gm: 284.5

| | | | | TACKLES | | SACKS | FU | MBLE | PA | SS DEFEN | SE | BLKD | PA | T ATTEMP | TS | | |
|----------|-------------------|------|-----|---------|----------|----------|----|--------|---------|----------|-----|------|-------|----------|-----|-----|-----|
| DATE | OPPONENT | SOLO | AST | TOTAL | TFL-YDS | NO-YDS | FF | FR-YDS | INT-YDS | QBH | BRK | KICK | KICK | RUN | RCV | SAF | PTS |
| Sept. 3 | vs West Virginia | 41 | 32 | 73 | 8.0-12 | 1.0-2 | 0 | 0-0 | 0-0 | 3 | 4 | 0 | 3-3 | 0 | 0 | 0 | 24 |
| Sept. 9 | Delaware | 27 | 30 | 57 | 2.0-6 | 1.0-5 | 1 | 1-0 | 0-0 | 7 | 1 | 1 | 0-0 | 0 | 0 | 0 | 0 |
| Sept. 16 | at East Carolina | 47 | 68 | 115 | 5.0-24 | 1.0-11 | 0 | 0-0 | 0-0 | 3 | 3 | 0 | 2-2 | 0 | 0 | 0 | 17 |
| Sept. 23 | Old Dominion | 41 | 66 | 107 | 5.0-10 | 1.0-3 | 0 | 0-0 | 1-0 | 2 | 3 | 0 | 0-0 | 0 | 0 | 0 | 0 |
| Sept. 30 | Clemson | 34 | 56 | 90 | 8.0-32 | 2.0-14 | 1 | 1-0 | 2-22 | 6 | 4 | 0 | 4-4 | 0 | 0 | 0 | 31 |
| Oct. 7 | at Boston College | 52 | 38 | 90 | 9.0-46 | 5.0-35 | 0 | 0-0 | 1-9 | 2 | 4 | 0 | 1-1 | 0 | 0 | 0 | 10 |
| Oct. 21 | North Carolina | 38 | 38 | 76 | 6.0-12 | 1.0-3 | 0 | 0-0 | 0-0 | 1 | 4 | 0 | 1-1 | 0 | 0 | 0 | 7 |
| Oct. 28 | Duke | 37 | 44 | 81 | 2.0-6 | 1.0-5 | 0 | 0-0 | 0-0 | 2 | 6 | 0 | 0-0 | 0 | 0 | 0 | 3 |
| Nov. 4 | at Miami | | | | | | | | | | | | | | | | |
| Nov. 11 | at Georgia Tech | | | | | | | | | | | | | | | | |
| Nov. 18 | Pitt | | | | | | | | | | | | | | | | |
| Nov. 24 | at Virginia | | | | | | | | | | | | | | | | |
| | Opponent totals | 317 | 372 | 689 | 45.0-148 | 13.0-78 | 2 | 2-0 | 4-31 | 26 | 29 | 1 | 11-11 | 0 | 0 | 0 | 92 |
| | Virginia Tech | 243 | 256 | 499 | 64.0-244 | 19.0-141 | 7 | 5-12 | 7-175 | 37 | 34 | 3 | 34-34 | 0 | 0 | 0 | 283 |

| | | | | | | PUNTING | | | | | FIEL | D GOALS | | | ĸ | ICKOFFS | | |
|----------|-------------------|----|------|------|----|---------|----|----|-----|-----|----------|---------|------|----|------|---------|----|----|
| DATE | OPPONENT | NO | YDS | AVG | LG | BLKD | TB | FC | 50+ | 120 | ATT-MADE | LG | BLKD | NO | YDS | AVG | TB | OB |
| Sept. 3 | vs West Virginia | 8 | 372 | 46.5 | 54 | 0 | 1 | 3 | 2 | 3 | 3-1 | 25 | 0 | 6 | 390 | 65.0 | 6 | 0 |
| Sept. 9 | Delaware | 5 | 228 | 45.6 | 49 | 0 | 0 | 4 | 0 | 2 | 4-2 | 50 | 1 | 6 | 390 | 65.0 | 6 | 0 |
| Sept. 16 | at East Carolina | 6 | 228 | 38.0 | 51 | 0 | 0 | 2 | 1 | 1 | 2-1 | 35 | 1 | 4 | 260 | 65.0 | 2 | 0 |
| Sept. 23 | Old Dominion | 10 | 415 | 41.5 | 52 | 0 | 0 | 4 | 1 | 3 | 0-0 | 0 | 0 | 1 | 65 | 65.0 | 0 | 0 |
| Sept. 30 | Clemson | 7 | 265 | 37.9 | 53 | 0 | 0 | 3 | 2 | 1 | 2-1 | 23 | 0 | 6 | 374 | 62.3 | 1 | 1 |
| Oct. 7 | at Boston College | 9 | 361 | 40.1 | 56 | 1 | 0 | 2 | 1 | 1 | 2-1 | 32 | 0 | 3 | 195 | 65.0 | 3 | 0 |
| Oct. 21 | North Carolina | 11 | 482 | 43.8 | 58 | 1 | 0 | 4 | 4 | 2 | 0-0 | 0 | 0 | 2 | 130 | 65.0 | 2 | 0 |
| Oct. 28 | Duke | 7 | 302 | 43.1 | 49 | 0 | 0 | 1 | 0 | 0 | 1-1 | 31 | 0 | 2 | 129 | 64.5 | 0 | 0 |
| Nov. 4 | at Miami | | | | | | | | | | | | | | | | | |
| Nov. 11 | at Georgia Tech | | | | | | | | | | | | | | | | | |
| Nov. 18 | Pitt | | | | | | | | | | | | | | | | | |
| Nov. 24 | at Virginia | | | | | | | | | | | | | | | | | |
| | Opponent totals | 69 | 2776 | 40.2 | 58 | 2 | 1 | 27 | 11 | 10 | 9-5 | 35 | 1 | 24 | 1521 | 63.4 | 10 | 2 |
| | Virginia Tech | 40 | 1731 | 43.3 | 54 | 0 | 3 | 19 | 9 | 17 | 20-13 | 50 | 1 | 55 | 3545 | 64.5 | 47 | 0 |

_____ *17 Football game notes* ______

| 3rd Down Conversion Pci Defense (129 ranked)74th Down Conversion Pci (129 ranked)6Blocked Kicks (48 ranked)6Blocked Kicks (48 ranked)4Blocked Kicks Allowed (129 ranked)4Blocked Punts (12 ranked)3Blocked Punts (12 ranked)3Blocked Punts Allowed (129 ranked)3Defensive TDs (24 ranked)2Fewest Penalties (129 ranked)2Fewest Penalties (129 ranked)2Fewest Penalties (129 ranked)2Fewest Penalties (129 ranked)2First Downs Offense (129 ranked)2First Downs Offense (129 ranked)2First Downs Offense (129 ranked)2Fumbles Recovered (127 ranked)5Kickoff Return Defense (129 ranked)3Fumbles Recovered (127 ranked)3Passes Hacl Intercepted (128 ranked)3Passes Hacl Intercepted (128 ranked)3Passing Yards Allowed (129 ranked)3Passing Yards Allowed (129 ranked)3Passing Yards Allowed (129 ranked)3Punt Return Defense (129 ranked)3Punt Return Defense (129 ranked)3Punt Return Defense (129 ranked)3Punt Return Defense (129 ranked)3Passing Yards Allowed (129 ranked)3Punt Return Defense (129 ranked)3Punt Return Defense (129 ranked)3Punt Return Defense (129 ranked)3Punt Return Defense (129 ranked)5Sacks Allowed (129 ranked)5Sacks Al | 5 6 3 2 9 12 1 7 5 1 4 2 4 1 1 1 9 5 1 1 9 5 4 2 4 1 9 5 2 3 2 3 2 3 6 1 9 4 7 2 8 4 1 2 0 4 2 1 | 2 112 7 1 2 1 2 1 2 1 5 3 3 4 5 3 3 3 1 4 2 4 2 4 4 2 4 4 4 4 4 4 4 4 4 4 4 4 4 | 0.409 0.240 0.462 0.500 3 1 2 2 0 0 0.618 2 39 4.88 336 42.00 1111 183 2 5 5 | Wisconsin Michigan Alabama San Diego St. Hawaii 43 teams tied Utah St. 85 teams tied UCF Texas Georgia Tech Georgia Tech Georgia Tech Georgia Tech Georgia Tech UTSA Mississipipi St. Louisville SMU Iowa St. Bowling Green Memphis Florida | 0.535 0.236 1.000 0.000 5 0 0 0 0.744 5 25 3.57 201 28.71 101 101 1212 | Georgia Tech Syracuse Clemson Duke Virginia Tech NC State Wake Forest Syracuse Florida St. NC State Virginia Tech 5 teams tied Clemson Duke Georgia Tech Georgia Tech Georgia Tech Georgia Tech Georgia Tech Uirginia Tech | 0.466 0.238 0.778 0.313 3 3 3 0 2 2 2 2 0 0.675 4 25 3.57 201 28.71 111 246 1 |
|--|--|---|--|---|--|--|--|
| 3rd Down Conversion Pct Defense (129 ranked)74th Down Conversion Pct (129 ranked)6Blocked Kicks (48 ranked)6Blocked Kicks (48 ranked)4Blocked Kicks Allowed (129 ranked)4Blocked Punts (12 ranked)4Blocked Punts (12 ranked)3Blocked Punts (12 ranked)3Defensive TDs (24 ranked)2Fewest Penalties (129 ranked)2Fewest Penalties (129 ranked)2Fewest Penalties (129 ranked)2Fewest Penalties Per Game (129 ranked)2Fewest Penalties Per Game (129 ranked)2First Downs Offense (129 ranked)2First Downs Offense (129 ranked)2First Downs Offense (129 ranked)2Fumbles Lost (129 ranked)2Fumbles Recovered (127 ranked)5Kickoff Return Defense (129 ranked)3Passee Had Intercepted (128 ranked)1Passee Had Intercepted (128 ranked)3Passing Yards Allowed (129 ranked)3Punt Returns (129 ranked)3Punt Returns (129 ranked)3Punt Returns (129 ranked)3Passing Yards Allowed (129 ranked)3Punt Returns (129 ranked)1Passing Vards Pic Completion (129 ranked)3Punt Returns (129 ranked)5Sacks Allowed (129 ranked)5Sacks A | 3 2 9 12 1 7 5 1 4 2 4 1 1 1 9 5 4 3 3 4 3 4 3 4 3 4 3 4 3 4 3 4 3 4 3 4 3 4 3 4 3 4 3 4 3 4 3 4 3 4 3 4 3 4 3 4 4 1 9 4 7 2 8 4 1 2 0 4 | 2 112 7 1 2 1 2 1 2 1 5 3 3 4 5 3 3 3 1 4 2 4 2 4 4 2 4 4 4 4 4 4 4 4 4 4 4 4 4 | 0.240 0.462 0.500 3 1 2 2 0 0 0.618 2 39 4.88 336 42.00 1111 183 2 5 5 | Alabama San Diego St. Hawaii 43 teams tied Utah St. 85 teams tied UCF Texas Georgia Tech Georgia Tech Georgia Tech UTSA Mississippi St. Louisville SMU Iowa St. Bowling Green Memphis | 1.000 0.000 5 0 4 0 0.744 5 25 3.57 201 28.71 101 101 0 246 0 12 | Syracuse Clemson Duke Virginia Tech NC State Wake Forest Syracuse Florida St. NC State Virginia Tech 5 teams tied Clemson Duke Georgia Tech Georgia Tech Georgia Tech Georgia Tech Georgia Tech Virginia Tech Virginia Tech | 0.238 0.778 0.313 3 3 0 2 2 2 2 0 0.675 4 25 3.57 201 28.71 111 246 |
| 4th Down Conversion Pct (129 ranked)74th Down Conversion Pct Defense (129 ranked)6Blocked Kicks (48 ranked)4Blocked Kicks Allowed (129 ranked)4Blocked Punts (12 ranked)3Blocked Punts Allowed (129 ranked)3Defensive TDs (24 ranked)2Fewest Penalties (129 ranked)2First Downs Defense (129 ranked)2First Downs Defense (129 ranked)2Fumbles Lost (129 ranked)2Fumbles Recovered (127 ranked)5Kickoff Returns (129 ranked)1Passes Had Intercepted (128 ranked)1Passes Intercepted (128 ranked)3Passing Offense (129 ranked)3Passing Vards Per Completion (129 ranked)3Passing Vards Per Completion (129 ranked)2Red Zone Defense (129 ranked)1Red Zone Defense (129 ranked)5Rushing Defense (129 ranked)5Sacks Allowed (129 ranked)5Sacks Allowed (129 ranked)5Soring Offense (129 ranked)5Soring Defense (129 ranked)5Sacks Allowed (129 ranked)5 | 1 7 5 1 4 2 4 1 1 1 9 5 4 3 3 4 3 4 3 4 3 5 2 3 6 1 9 4 7 2 8 4 1 2 0 4 | 7 1 2 1 5 3 4 5 3 4 2 4 2 4 2 4 2 4 | 0.500 3 1 2 0 0.618 2 39 4.88 336 42.00 111 183 2 5 19.67 | Alabama San Diego St. Hawaii 43 teams tied Utah St. 85 teams tied UCF Texas Georgia Tech Georgia Tech Georgia Tech UTSA Mississippi St. Louisville SMU Iowa St. Bowling Green Memphis | 1.000 0.000 5 0 4 0 0.744 5 25 3.57 201 28.71 101 101 0 246 0 12 | Clemson Duke Virginia Tech NC State Wake Forest Syracuse Florida St. NC State Virginia Tech 5 teams tied Clemson Duke Georgia Tech Georgia Tech Georgia Tech Georgia Tech Georgia Tech Virginia Tech Virginia Tech | 0.313 3 3 0 2 2 2 0 0.675 4 25 3.57 201 28.71 111 246 |
| 4th Down Conversion Pct Defense (129 ranked)6Blocked Kicks (48 ranked)1Blocked Kicks Allowed (129 ranked)4Blocked Punts (12 ranked)2Completion Percentage (129 ranked)3Defensive TDs (24 ranked)2Fewest Penalties (129 ranked)2Fewest Penalties Per Game (129 ranked)2First Downs Defense (129 ranked)2First Downs Defense (129 ranked)2Fumbles Lost (129 ranked)2Fumbles Recovered (127 ranked)2Kickoff Return Defense (129 ranked)2Net Punting (129 ranked)3Passes Had Intercepted (128 ranked)1Passes Had Intercepted (128 ranked)3Passing Offense (129 ranked)3Passing Vards Allowed (129 ranked)3Passing Vards Per Completion (129 ranked)3Passing Vards Allowed (129 ranked)3Passing Vards Per Completion (129 ranked)3Punt Returns (129 ranked)3Punt Returns (129 ranked)1Red Zone Defense (129 ranked)1Red Zone Offense (129 ranked)5Sacks Allowed (129 ranked)5 <td>1 7 5 1 4 2 4 1 1 1 9 5 4 3 3 4 3 4 3 4 3 5 2 3 6 1 9 4 7 2 8 4 1 2 0 4</td> <td>7 1 2 1 5 3 4 5 3 4 2 4 2 4 2 4 2 4</td> <td>3 1 2 0 0.618 2 39 4.88 336 42.00 1111 183 2 5 19.67</td> <td>Hawaii 43 teams tied Utah St. 85 teams tied UCF Texas Georgia Tech Georgia Tech Georgia Tech Georgia Tech UTSA Mississippi St. Louisville SMU Iowa St. Bowling Green Memphis</td> <td>5 0 4 0 0.744 5 25 3.57 201 28.71 101 101 01 246 0 0 12</td> <td>Virginia Tech NC State Wake Forest Syracuse Florida St. NC State Virginia Tech 5 teams tied Clemson Duke Georgia Tech Georgia Tech Georgia Tech Georgia Tech Virginia Tech Louisville</td> <td>3 3 3 0 2 2 2 2 0 0 0.675 4 25 3.57 201 28.71 111 246</td> | 1 7 5 1 4 2 4 1 1 1 9 5 4 3 3 4 3 4 3 4 3 5 2 3 6 1 9 4 7 2 8 4 1 2 0 4 | 7 1 2 1 5 3 4 5 3 4 2 4 2 4 2 4 2 4 | 3 1 2 0 0.618 2 39 4.88 336 42.00 1111 183 2 5 19.67 | Hawaii 43 teams tied Utah St. 85 teams tied UCF Texas Georgia Tech Georgia Tech Georgia Tech Georgia Tech UTSA Mississippi St. Louisville SMU Iowa St. Bowling Green Memphis | 5 0 4 0 0.744 5 25 3.57 201 28.71 101 101 01 246 0 0 12 | Virginia Tech NC State Wake Forest Syracuse Florida St. NC State Virginia Tech 5 teams tied Clemson Duke Georgia Tech Georgia Tech Georgia Tech Georgia Tech Virginia Tech Louisville | 3 3 3 0 2 2 2 2 0 0 0.675 4 25 3.57 201 28.71 111 246 |
| Blocked Kicks (48 ranked)4Blocked Kicks Allowed (129 ranked)4Blocked Punts (12 ranked)3Completion Percentage (129 ranked)2Fewest Penaties (129 ranked)2Fewest Penaties (129 ranked)2Fewest Penaties (129 ranked)2Fewest Penaties Per Game (129 ranked)2Fewest Penaties Per Game (129 ranked)2Fewest Penaties Per Game (129 ranked)2Fewest Penative Yards (129 ranked)2Frest Downs Defense (129 ranked)2First Downs Offense (129 ranked)2First Downs Offense (129 ranked)2Fumbles Recovered (127 ranked)5Kickoff Return Defense (129 ranked)5Kickoff Return Defense (129 ranked)1Passes Had Intercepted (128 ranked)3Passing Offense (129 ranked)3Passing Offense (129 ranked)3Passing Yards Allowed (129 ranked)3Punt Return Defense (129 ranked)3Punt Return Defense (129 ranked)3Punt Return Gefense (129 ranked)3Punt Return Offense (129 ranked)1Passing Yards Allowed (129 ranked)2Red Zone Defense (129 ranked)1Red Zone Offense (129 ranked)5Sacks Allowed (129 ranked)5Sacks Allowed (129 ranked)4Scoring Defense (129 ranked)4Scoring Defense (129 ranked)4Scoring Offense (129 ranked)4Scoring Defense (129 ranked)4Scoring Offense (129 ranke | 5 1 4 2 4 1 1 1 9 5 3 4 3 4 3 4 3 5 2 3 2 3 6 1 9 4 7 2 8 4 1 2 0 4 | 1 2 1 5 3 4 5 3 4 2 4 2 4 2 4 4 4 4 4 4 4 4 4 4 4 4 4 | 3 1 2 0 0.618 2 39 4.88 336 42.00 1111 183 2 5 19.67 | Hawaii 43 teams tied Utah St. 85 teams tied UCF Texas Georgia Tech Georgia Tech Georgia Tech Georgia Tech UTSA Mississippi St. Louisville SMU Iowa St. Bowling Green Memphis | 5 0 4 0 0.744 5 25 3.57 201 28.71 101 101 01 246 0 0 12 | NC State Wake Forest Syracuse Florida St. NC State Virginia Tech 5 teams tied Clemson Duke Georgia Tech Georgia Tech Georgia Tech Georgia Tech Virginia Tech Louisville | 3 3 0 2 2 2 2 0 0 0.675 4 25 3.57 201 28.71 111 246 |
| Biocked Kicks Allowed (129 ranked)4Biocked Punts (12 ranked)2Biocked Punts Allowed (129 ranked)3Completion Percentage (129 ranked)2Fewest Penaties (129 ranked)2Fewest Penaties (129 ranked)2Fewest Penaties Per Game (129 ranked)2Fewest Penaties Per Game (129 ranked)2Fewest Penaties Per Game (129 ranked)2Fewest Penative Yards (129 ranked)2Frest Downs Defense (129 ranked)2First Downs Offense (129 ranked)2First Downs Offense (129 ranked)2Fumbles Lost (129 ranked)5Kickoff Return Defense (129 ranked)5Kickoff Return Defense (129 ranked)1Passes Had Intercepted (128 ranked)3Passing Offense (129 ranked)3Passing Offense (129 ranked)3Passing Offense (129 ranked)3Passing Offense (129 ranked)3Punt Return Defense (129 ranked)3Punt Return Defense (129 ranked)3Punt Return Offense (129 ranked)3Punt Return Offense (129 ranked)1Punt Return Offense (129 ranked)1Punt Return Offense (129 ranked)1Red Zone Defense (129 ranked)5Rushing Defense (129 ranked)5Sacks Allowed (129 ranked)5Sacks Allowed (129 ranked)5Sacks Allowed (129 ranked)5Sacks Allowed (129 ranked)4Scoring Defense (129 ranked)5Sacks Allowed (129 ranked) | 4 1 1 1 9 5 4 3 3 4 3 5 2 3 2 3 6 1 9 4 7 2 8 4 1 2 0 4 | 1 1 5 3 4 5 3 1 2 4 2 4 2 4 2 4 2 4 | 2 0 0.618 2 39 4.88 336 42.00 1111 183 2 5 19.67 | 43 teams tied Utah St. 85 teams tied UCF Texas Georgia Tech Georgia Tech Georgia Tech Georgia Tech UTSA Mississippi St. Louisville SMU Iowa St. Bowling Green Memphis | 4 0 0.744 5 25 3.57 201 28.71 101 101 101 101 246 0 0 0 | NC State Wake Forest Syracuse Florida St. NC State Virginia Tech 5 teams tied Clemson Duke Georgia Tech Georgia Tech Georgia Tech Georgia Tech Virginia Tech Louisville | 3 0 2 2 2 0 0.675 4 25 3.57 201 28.71 111 246 |
| Blocked Punts (12 ranked)Image: State Sta | 4 1 1 1 9 5 4 3 3 4 3 5 2 3 2 3 6 1 9 4 7 2 8 4 1 2 0 4 | 1 1 5 3 4 5 3 1 2 4 2 4 2 4 2 4 2 4 | 2 0 0.618 2 39 4.88 336 42.00 1111 183 2 5 19.67 | Utah St. 85 teams tied UCF Texas Georgia Tech Georgia Tech Georgia Tech UTSA Mississippi St. Louisville SMU Iowa St. Bowling Green Memphis | 4 0 0.744 5 25 3.57 201 28.71 101 101 101 101 246 0 0 0 | Florida St. NC State Virginia Tech 5 teams tied Clemson Duke Georgia Tech Georgia Tech Georgia Tech Georgia Tech Virginia Tech Louisville Virginia | 2 2 2 0 0.675 4 25 3.57 201 28.71 111 246 |
| Biocked Punts Allowed (129 ranked)Image: Stress of Completion Percentage (129 ranked)Completion Percentage (129 ranked)2Fewest Penalties (129 ranked)2Fewest Penalties Per Game (129 ranked)2Fewest Penalty Yards (129 ranked)2Fewest Penalty Yards (129 ranked)2Fewest Penalty Yards Per Game (129 ranked)2First Downs Defense (129 ranked)2First Downs Offense (129 ranked)2Fumbles Lost (129 ranked)2Fumbles Recovered (127 ranked)5Kickoff Returns (129 ranked)5Kickoff Returns (129 ranked)1Passes Had Intercepted (128 ranked)1Passes Intercepted (128 ranked)3Passing Offense (129 ranked)3Passing Offense (129 ranked)3Passing Offense (129 ranked)3Punt Returns (129 ranked)3Passing Offense (129 ranked)3Punt Returns (129 ranked)3Punt Returns (129 ranked)2Red Zone Defense (129 ranked)1Red Zone Offense (129 ranked)5Rushing Defense (129 ranked)5Rushing Defense (129 ranked)5Sacks Allowed (129 ranked)5Sacks Allowed (129 ranked)4Scoring Offense (129 ranked)4Scoring Defense (129 ranked)5Sacks Allowed (129 ranked)5Sacks Allowed (129 ranked)5Sacks Allowed (129 ranked)5Sacks Allowed (129 ranked)5Scoring Defense (129 ranked) <td>1 1 9 5 4 3 3 4 3 5 2 3 6 1 9 4 7 2 8 4 1 2 0 4</td> <td>1 5 3 4 5 3 3 1 2 4 2 4 2 4 4 4 4 4 4 4 4 4 4 4 4</td> <td>0 0.618 2 39 4.88 336 42.00 1111 183 2 5 5</td> <td>85 teams tied UCF Texas Georgia Tech Georgia Tech Georgia Tech Georgia Tech UTSA Mississippi St. Louisville SMU Iowa St. Bowling Green Memphis</td> <td>0 0.744 5 25 3.57 201 28.71 101 101 101 246 0 0 0</td> <td>NC State Virginia Tech 5 teams tied Clemson Duke Georgia Tech Georgia Tech Georgia Tech Virginia Tech Louisville Virginia</td> <td>2 2 0 0.675 4 25 3.57 201 28.71 111 246</td> | 1 1 9 5 4 3 3 4 3 5 2 3 6 1 9 4 7 2 8 4 1 2 0 4 | 1 5 3 4 5 3 3 1 2 4 2 4 2 4 4 4 4 4 4 4 4 4 4 4 4 | 0 0.618 2 39 4.88 336 42.00 1111 183 2 5 5 | 85 teams tied UCF Texas Georgia Tech Georgia Tech Georgia Tech Georgia Tech UTSA Mississippi St. Louisville SMU Iowa St. Bowling Green Memphis | 0 0.744 5 25 3.57 201 28.71 101 101 101 246 0 0 0 | NC State Virginia Tech 5 teams tied Clemson Duke Georgia Tech Georgia Tech Georgia Tech Virginia Tech Louisville Virginia | 2 2 0 0.675 4 25 3.57 201 28.71 111 246 |
| Completion Percentage (129 ranked)3Defensive TDs (24 ranked)2Fewest Penalties (129 ranked)2Fewest Penalties Per Game (129 ranked)2Fewest Penalty Yards (129 ranked)2Fewest Penalty Yards (129 ranked)2Fewest Penalty Yards Per Game (129 ranked)2First Downs Defense (129 ranked)2First Downs Offense (129 ranked)2Fumbles Lost (129 ranked)5Kickoff Return Defense (129 ranked)5Kickoff Return Defense (129 ranked)1Passes Intercepted (128 ranked)5Sing Offense (129 ranked)1Passes Intercepted (128 ranked)3Passing Offense (129 ranked)3Passing Offense (129 ranked)3Passing Offense (129 ranked)3Passing Yards Allowed (129 ranked)3Punt Return Defense (129 ranked)1Passing Yards Allowed (129 ranked)2Red Zone Offense (129 ranked)5Rushing Defense (129 ranked)5Rushing Defense (129 ranked)5Sacks Allowed (129 ranked)5Sacks Allowed (129 ranked)4Scoring Defense (129 ranked)4Scoring Defense (129 ranked)4Scoring Defense (129 ranked)5Sacks Allowed (129 ranked)5Sacks Allowed (129 ranked)4 <td>9 5 4 3 3 4 3 5 2 3 2 3 6 1 9 4 7 2 8 4 1 2 0 4</td> <td>5 3 4 5 3 3 3 1 4 2 2 4 4</td> <td>0.618 2 39 4.88 336 42.00 111 183 2 5 19.67</td> <td>UCF Texas Georgia Tech Georgia Tech Georgia Tech Georgia Tech UTSA Mississippi St. Louisville SMU Iowa St. Bowling Green Memphis</td> <td>0.744 5 25 3.57 201 28.71 101 101 101 246 0 0 0</td> <td>Clemson Duke Georgia Tech Georgia Tech Georgia Tech Virginia Tech Louisville Virginia</td> <td>0.675 4 25 3.57 201 28.71 111 246</td> | 9 5 4 3 3 4 3 5 2 3 2 3 6 1 9 4 7 2 8 4 1 2 0 4 | 5 3 4 5 3 3 3 1 4 2 2 4 4 | 0.618 2 39 4.88 336 42.00 111 183 2 5 19.67 | UCF Texas Georgia Tech Georgia Tech Georgia Tech Georgia Tech UTSA Mississippi St. Louisville SMU Iowa St. Bowling Green Memphis | 0.744 5 25 3.57 201 28.71 101 101 101 246 0 0 0 | Clemson Duke Georgia Tech Georgia Tech Georgia Tech Virginia Tech Louisville Virginia | 0.675 4 25 3.57 201 28.71 111 246 |
| Defensive TDs (24 ranked)2Fewest Penalties (129 ranked)2Fewest Penalties Per Game (129 ranked)2Fewest Penalty Yards (129 ranked)2Fewest Penalty Yards Per Game (129 ranked)2First Downs Defense (129 ranked)2First Downs Offense (129 ranked)2Fumbles Lost (129 ranked)2Fumbles Recovered (127 ranked)5Kickoff Return Defense (129 ranked)5Kickoff Returns (129 ranked)1Passes Had Intercepted (128 ranked)1Passes Intercepted (125 ranked)3Passing Offense (129 ranked)3Passing Yards Allowed (129 ranked)3Punt Return Defense (129 ranked)2Red Zone Defense (129 ranked)5Rushing Defense (129 ranked)5Sacks Allowed (129 ranked)4Scoring Defense (129 ranked)4Scoring Defense (129 ranked)5Sacks Allowed (129 ranked)5Sacks Allowed (129 ranked)5Sacks Allowed (129 ranked)5Sacks Allowed (129 ranked)5Scoring Defense (129 ranked)5Scorin | 4 3 3 4 3 5 2 3 2 3 6 1 9 4 7 2 8 4 1 2 0 4 | 3 4 5 3 3 1 4 2 4 4 2 4 | 2 39 4.88 336 42.00 1111 183 2 5 5 19.67 | Texas Georgia Tech Georgia Tech Georgia Tech Georgia Tech UTSA Mississippi St. Louisville SMU Iowa St. Bowling Green Memphis | 5 25 3.57 201 28.71 101 101 246 0 0 0 | Duke Georgia Tech Georgia Tech Georgia Tech Virginia Tech Louisville Virginia | 4 25 3.57 201 28.71 111 246 |
| Fewest Penalties (129 ranked)2Fewest Penalties Per Game (129 ranked)2Fewest Penalty Yards (129 ranked)2Fewest Penalty Yards Per Game (129 ranked)2First Downs Defense (129 ranked)2First Downs Offense (129 ranked)2Fumbles Lost (129 ranked)2Fumbles Recovered (127 ranked)5Kickoff Return Defense (129 ranked)5Kickoff Return (129 ranked)1Passes Had Intercepted (128 ranked)1Passes Had Intercepted (128 ranked)3Passing Offense (129 ranked)3Passing Yards Allowed (129 ranked)3Punt Return Defense (129 ranked)3Punt Return Defense (129 ranked)3Punt Return Defense (129 ranked)3Punt Return Defense (129 ranked)1Passing Yards Allowed (129 ranked)2Rut Defense (129 ranked)3Punt Return Defense (129 ranked)1Ruturns (129 ranked)1Ruturns (129 ranked)5Score Offense (129 ranked)5Sacks Allowed (129 ranked)5Sacks Allowed (129 ranked)5Sacks Allowed (129 ranked)5Sacks Allowed (129 ranked)4Scoring Defense (129 ranked)5Scoring Defense (129 ranked)2Scoring Defense (129 ranked)5Scoring Def | 3 4 3 5 2 3 2 3 6 1 9 4 7 2 8 4 1 2 0 4 | 4 5 3 3 1 4 2 4 2 2 4 | 39 4.88 336 42.00 111 183 2 5 5 19.67 | Georgia Tech Georgia Tech Georgia Tech Georgia Tech UTSA Mississippi St. Louisville SMU Iowa St. Bowling Green Memphis | 25 3.57 201 28.71 101 101 246 0 0 0 12 | Georgia Tech Georgia Tech Georgia Tech Georgia Tech Virginia Tech Louisville Virginia | 25 3.57 201 28.71 111 246 |
| Fewest Penalties Per Game (129 ranked)2Fewest Penalty Yards (129 ranked)2Fewest Penalty Yards Per Game (129 ranked)2First Downs Defense (129 ranked)2First Downs Offense (129 ranked)2Fumbles Lost (129 ranked)2Fumbles Recovered (127 ranked)5Kickoff Return Defense (129 ranked)5Kickoff Return Defense (129 ranked)2Net Punting (129 ranked)1Passes Had Intercepted (128 ranked)1Passing Offense (129 ranked)3Passing Offense (129 ranked)3Passing Yards Allowed (129 ranked)3Punt Return Defense (129 ranked)3Punt Return Lefense (129 ranked)1Passing Yards Allowed (129 ranked)1Red Zone Defense (129 ranked)1Red Zone Offense (129 ranked)1Rushing Defense (129 ranked)5Sacks Allowed (129 ranked)5Sacks Allowed (129 ranked)4Scoring Defense (129 ranked)4Scoring Offense (129 ranked)2Scoring Offense (129 ranked)2 <td< td=""><td>3 5 2 3 2 3 6 1 9 4 7 2 8 4 1 2 0 4</td><td>5 3 3 1 4 2 4 2 2 4</td><td>4.88 336 42.00 111 183 2 5 19.67</td><td>Georgia Tech Georgia Tech Georgia Tech UTSA Mississippi St. Louisville SMU Iowa St. Bowling Green Memphis</td><td>3.57 201 28.71 101 101 246 0 0 12</td><td>Georgia Tech Georgia Tech Georgia Tech Virginia Tech Louisville Virginia</td><td> 3.57 201 28.71 111 246 </td></td<> | 3 5 2 3 2 3 6 1 9 4 7 2 8 4 1 2 0 4 | 5 3 3 1 4 2 4 2 2 4 | 4.88 336 42.00 111 183 2 5 19.67 | Georgia Tech Georgia Tech Georgia Tech UTSA Mississippi St. Louisville SMU Iowa St. Bowling Green Memphis | 3.57 201 28.71 101 101 246 0 0 12 | Georgia Tech Georgia Tech Georgia Tech Virginia Tech Louisville Virginia | 3.57 201 28.71 111 246 |
| Fewest Penalty Yards (129 ranked)2Fewest Penalty Yards Per Game (129 ranked)2First Downs Defense (129 ranked)2First Downs Offense (129 ranked)2Fumbles Lost (129 ranked)2Fumbles Recovered (127 ranked)5Kickoff Return Defense (129 ranked)5Kickoff Return Defense (129 ranked)2Net Punting (129 ranked)1Passes Had Intercepted (128 ranked)1Passing Offense (129 ranked)3Passing Vards Allowed (129 ranked)3Passing Yards Allowed (129 ranked)3Punt Return Defense (129 ranked)2Red Zone Defense (129 ranked)1Red Zone Offense (129 ranked)1Red Zone Offense (129 ranked)5Rushing Defense (129 ranked)1Rushing Defense (129 ranked)5Sacks Allowed (129 ranked)4Scoring Defense (129 ranked)4Scoring Offense (129 ranked)2Rushing Defense (129 ranked)5Sacks Allowed (129 ranked)2Scoring Offense (129 ranked)2Scoring Offe | 2 3 2 3 6 1 9 4 7 2 8 4 1 2 0 4 | 3 3 1 4 2 4 4 2 4 | 336 42.00 1111 183 2 5 19.67 | Georgia Tech Georgia Tech UTSA Mississippi St. Louisville SMU Iowa St. Bowling Green Memphis | 201 28.71 101 101 246 0 0 12 | Georgia Tech Georgia Tech Virginia Tech Louisville Virginia | 201 28.71 111 246 |
| Fewest Penalty Yards Per Game (129 ranked)2First Downs Defense (129 ranked)2First Downs Offense (129 ranked)2Fumbles Lost (129 ranked)2Fumbles Recovered (127 ranked)5Kickoff Return Defense (129 ranked)5Kickoff Return Defense (129 ranked)2Net Punting (129 ranked)1Passes Had Intercepted (128 ranked)1Passes Intercepted (125 ranked)3Passing Offense (129 ranked)3Passing Yards per Completion (129 ranked)3Punt Return Defense (129 ranked)2Punt Return Defense (129 ranked)3Punt Return Defense (129 ranked)3Punt Return Defense (129 ranked)1Punt Return Defense (129 ranked)1Punt Return Defense (129 ranked)1Red Zone Offense (129 ranked)1Red Zone Offense (129 ranked)5Sacks Allowed (129 ranked)5Sacks Allowed (129 ranked)4Scoring Defense (129 ranked)2Scoring Offense (129 ranked)2 <t< td=""><td>2 3 6 1 9 4 7 2 8 4 1 2 0 4</td><td>3 1 2 4 2 4 2 2 4</td><td>42.00 111 183 2 5 19.67</td><td>Georgia Tech UTSA Mississippi St. Louisville SMU Iowa St. Bowling Green Memphis</td><td>28.71 101 101 246 0 0 12</td><td>Georgia Tech Virginia Tech Louisville Virginia</td><td>28.71 111 246</td></t<> | 2 3 6 1 9 4 7 2 8 4 1 2 0 4 | 3 1 2 4 2 4 2 2 4 | 42.00 111 183 2 5 19.67 | Georgia Tech UTSA Mississippi St. Louisville SMU Iowa St. Bowling Green Memphis | 28.71 101 101 246 0 0 12 | Georgia Tech Virginia Tech Louisville Virginia | 28.71 111 246 |
| First Downs Defense (129 ranked)2First Downs Offense (129 ranked)2Fumbles Lost (129 ranked)5Fumbles Recovered (127 ranked)5Kickoff Return Defense (129 ranked)2Net Punting (129 ranked)1Passes Had Intercepted (128 ranked)1Passes Intercepted (125 ranked)3Passing Offense (129 ranked)1Passing Yards Per Completion (129 ranked)3Punt Return Defense (129 ranked)3Punt Return Defense (129 ranked)1Passing Yards per Completion (129 ranked)3Punt Return Defense (129 ranked)1Red Zone Offense (129 ranked)1Red Zone Offense (129 ranked)5Rushing Defense (129 ranked)5Sacks Allowed (129 ranked)5Sacks Allowed (129 ranked)4Scoring Defense (129 ranked)2Scoring Offense (129 ranked)2Scoring Offens | 6 1 9 4 7 2 8 4 1 2 0 4 | 1 4 2 4 2 2 4 | 1111 183 2 5 19.67 | UTSA Mississippi St. Louisville SMU Iowa St. Bowling Green Memphis | 101 101 246 0 0 12 | Virginia Tech Louisville Virginia | 111 246 |
| First Downs Offense (129 ranked)2Fumbles Lost (129 ranked)5Fumbles Recovered (127 ranked)5Kickoff Return Defense (129 ranked)5Kickoff Returns (129 ranked)1Passes Had Intercepted (128 ranked)1Passes Intercepted (125 ranked)3Passing Offense (129 ranked)1Passing Yards Allowed (129 ranked)3Punt Returns (129 ranked)1Punt Returns (129 ranked)2Red Zone Defense (128 ranked)1Red Zone Offense (129 ranked)5Rushing Defense (129 ranked)5Sacks Allowed (129 ranked)4Scoring Defense (129 ranked)4Scoring Offense (129 ranked)2Scoring Offense (129 ranked)3Scoring O | 9 4 7 2 8 4 1 2 0 4 | 4 2 4 2 2 4 | 183 2 5 19.67 | Mississippi St. Louisville SMU Iowa St. Bowling Green Memphis | 101 246 0 0 12 | Louisville Virginia | 246 |
| Fumbles Lost (129 ranked)Fumbles Recovered (127 ranked)5Kickoff Return Defense (129 ranked)5Kickoff Returns (129 ranked)1Passes Had Intercepted (128 ranked)1Passes Intercepted (125 ranked)3Passing Offense (129 ranked)3Passing Yards Allowed (129 ranked)3Punt Return Defense (129 ranked)3Punt Returns (129 ranked)3Punt Returns (129 ranked)3Punt Returns (129 ranked)3Punt Returns (129 ranked)2Red Zone Defense (129 ranked)1Red Zone Offense (129 ranked)5Rushing Defense (129 ranked)5Sacks Allowed (129 ranked)4Scoring Defense (129 ranked)4Scoring Offense (129 ranked)2Scoring Offense (129 ranked)3Scoring Of | 7 2 8 4 1 2 0 4 | 2 4 2 4 | 2 5 19.67 | Louisville SMU Iowa St. Bowling Green Memphis | 0 0 12 | Virginia | |
| Fumbles Lost (129 ranked)Image: Second s | 8 4 1 2 0 4 | 4 | 5 19.67 | Iowa St. Bowling Green Memphis | 0 | | 1 |
| Kickoff Return Defense (129 ranked)5Kickoff Returns (129 ranked)1Passes Had Intercepted (128 ranked)1Passes Intercepted (125 ranked)5Passing Offense (129 ranked)3Passing Yards Allowed (129 ranked)1Passing Yards per Completion (129 ranked)3Punt Return Defense (129 ranked)2Punt Returns (129 ranked)2Red Zone Defense (128 ranked)1Red Zone Offense (129 ranked)5Rushing Defense (129 ranked)5Sacks Allowed (129 ranked)5Sacks Allowed (129 ranked)4Scoring Defense (129 ranked)4Scoring Offense (129 ranked)4Scoring Offense (129 ranked)4Scoring Offense (129 ranked)2Scoring Offense (129 ranked)2Scoring Offense (129 ranked)3Scoring Offense (129 ranked) <t< td=""><td>1 2 0 4</td><td>2</td><td>19.67</td><td>Bowling Green Memphis</td><td>12</td><td></td><td></td></t<> | 1 2 0 4 | 2 | 19.67 | Bowling Green Memphis | 12 | | |
| Kickoff Returns (129 ranked)2Net Punting (129 ranked)1Passes Had Intercepted (128 ranked)1Passes Intercepted (125 ranked)5Passing Offense (129 ranked)3Passing Yards Allowed (129 ranked)1Passing Yards per Completion (129 ranked)3Punt Return Defense (129 ranked)2Punt Returns (129 ranked)2Red Zone Defense (128 ranked)1Red Zone Offense (129 ranked)5Rushing Defense (129 ranked)5Sacks Allowed (129 ranked)4Scoring Defense (129 ranked)4Scoring Offense (129 ranked)2Scoring Offense (129 ranked)2Scoring Offense (129 ranked)3Scoring Offense (129 ranked)2Scoring Offense (129 ranked)2Scoring Offense (129 ranked)3Scoring Offense (129 ranked)3< | 0 4 | 4 | | Florida | | Louisville | 7 |
| Net Punting (129 ranked)1Passes Had Intercepted (128 ranked)1Passes Intercepted (125 ranked)5Passing Offense (129 ranked)3Passing Yards Allowed (129 ranked)1Passing Yards per Completion (129 ranked)3Punt Return Defense (129 ranked)2Punt Returns (129 ranked)1Punt Returns (129 ranked)1Red Zone Defense (128 ranked)1Red Zone Offense (129 ranked)5Rushing Defense (129 ranked)5Sacks Allowed (129 ranked)4Scoring Defense (129 ranked)4Scoring Offense (129 ranked)2Scoring Offense (129 ranked)3Scoring Offense (129 ranked)3 <td></td> <td></td> <td></td> <td></td> <td>0.00</td> <td>Clemson</td> <td>19.41</td> | | | | | 0.00 | Clemson | 19.41 |
| Passes Had Intercepted (128 ranked) 1 Passes Intercepted (125 ranked) 5 Passing Offense (129 ranked) 3 Passing Yards Allowed (129 ranked) 1 Passing Yards per Completion (129 ranked) 3 Punt Return Defense (129 ranked) 3 Punt Returns (129 ranked) 2 Red Zone Defense (128 ranked) 1 Red Zone Offense (129 ranked) 5 Rushing Defense (129 ranked) 5 Rushing Defense (129 ranked) 5 Sacks Allowed (129 ranked) 4 Scoring Defense (129 ranked) 4 Scoring Offense (129 ranked) 2 | 2 1 | 1 | 24.50 | Wyoming | 30.79 | Duke | 26.84 |
| Passes Intercepted (125 ranked) 5 Passing Offense (129 ranked) 3 Passing Yards Allowed (129 ranked) 1 Passing Yards per Completion (129 ranked) 3 Punt Return Defense (129 ranked) 2 Punt Returns (129 ranked) 2 Red Zone Defense (128 ranked) 1 Red Zone Offense (129 ranked) 1 Rushing Defense (129 ranked) 5 Sacks Allowed (129 ranked) 5 Sacks Allowed (129 ranked) 4 Scoring Defense (129 ranked) 2 | | | 41.68 | Texas | 44.95 | Virginia Tech | 41.68 |
| Passing Offense (129 ranked) 3 Passing Yards Allowed (129 ranked) 1 Passing Yards per Completion (129 ranked) 3 Punt Return Defense (129 ranked) 2 Punt Returns (129 ranked) 1 Red Zone Defense (128 ranked) 1 Red Zone Offense (129 ranked) 1 Rushing Defense (129 ranked) 5 Sacks Allowed (129 ranked) 5 Scoring Defense (129 ranked) 4 Scoring Offense (129 ranked) 2 | 8 4 | 4 | 4 | Georgia Tech | 0 | Georgia Tech | 0 |
| Passing Yards Allowed (129 ranked) 1 Passing Yards per Completion (129 ranked) 3 Punt Return Defense (129 ranked) 2 Red Zone Defense (128 ranked) 1 Red Zone Offense (129 ranked) 5 Rushing Defense (129 ranked) 1 Rushing Defense (129 ranked) 5 Sacks Allowed (129 ranked) 5 Scoring Defense (129 ranked) 4 Scoring Offense (129 ranked) 2 | 56 | 6 | 7 | South Fla. | 16 | Boston College | 13 |
| Passing Yards per Completion (129 ranked) 3 Punt Return Defense (129 ranked) 2 Punt Returns (129 ranked) 2 Red Zone Defense (128 ranked) 1 Red Zone Offense (129 ranked) 5 Rushing Defense (129 ranked) 1 Rushing Defense (129 ranked) 5 Sacks Allowed (129 ranked) 4 Scoring Defense (129 ranked) 2 Scoring Offense (129 ranked) 2 Scoring Offense (129 ranked) 2 | 8 5 | 5 | 266.5 | Washington St. | 386.7 | Louisville | 333.3 |
| Punt Return Defense (129 ranked) 2 Punt Returns (129 ranked) 2 Red Zone Defense (128 ranked) 1 Red Zone Offense (129 ranked) 5 Rushing Defense (129 ranked) 1 Rushing Offense (129 ranked) 1 Sacks Allowed (129 ranked) 5 Scoring Defense (129 ranked) 4 Scoring Offense (129 ranked) 2 | 4 2 | 2 | 173.8 | Tennessee | 148.6 | Clemson | 162.9 |
| Punt Returns (129 ranked) 2 Red Zone Defense (128 ranked) 1 Red Zone Offense (129 ranked) 5 Rushing Defense (129 ranked) 1 Rushing Offense (129 ranked) 5 Sacks Allowed (129 ranked) 4 Scoring Defense (129 ranked) 4 Scoring Defense (129 ranked) 2 | 3 5 | 5 | 13.58 | Navy | 30.09 | Georgia Tech | 16.27 |
| Red Zone Defense (128 ranked) 1 Red Zone Offense (129 ranked) 5 Rushing Defense (129 ranked) 1 Rushing Offense (129 ranked) 5 Sacks Allowed (129 ranked) 4 Scoring Defense (129 ranked) 4 Scoring Defense (129 ranked) 2 | 5 2 | 2 | 1.00 | Utah | -1.00 | Miami (FL) | 0.00 |
| Red Zone Offense (129 ranked) 5 Rushing Defense (129 ranked) 1 Rushing Offense (129 ranked) 5 Sacks Allowed (129 ranked) 4 Scoring Defense (129 ranked) 4 Scoring Defense (129 ranked) 2 | 4 5 | 5 | 11.68 | Kentucky | 20.80 | Pittsburgh | 19.50 |
| Rushing Defense (129 ranked) 1 Rushing Offense (129 ranked) 5 Sacks Allowed (129 ranked) 4 Scoring Defense (129 ranked) 4 Scoring Offense (129 ranked) 2 | 2 2 | 2 | 0.714 | Troy | 0.577 | Virginia | 0.682 |
| Rushing Offense (129 ranked) 5 Sacks Allowed (129 ranked) 4 Scoring Defense (129 ranked) 2 Scoring Offense (129 ranked) 2 | 2 7 | 7 | 0.865 | Georgia | 1.000 | Miami (FL) | 0.926 |
| Rushing Offense (129 ranked) 5 Sacks Allowed (129 ranked) 4 Scoring Defense (129 ranked) 2 Scoring Offense (129 ranked) 2 | | | | FIU | 1.000 | | |
| Rushing Offense (129 ranked) 5 Sacks Allowed (129 ranked) 4 Scoring Defense (129 ranked) 2 Scoring Offense (129 ranked) 2 | | | 110.0 | Louisiana | 1.000 | Vincinia Taab | 110.0 |
| Sacks Allowed (129 ranked) 4 Scoring Defense (129 ranked) 2 Scoring Offense (129 ranked) 2 | 3 1 | | 110.8 | Alabama | 66.4 | Virginia Tech | 110.8 |
| Scoring Defense (129 ranked) Scoring Offense (129 ranked) 2 | 1 5 | | 180.0 | Navy | 376.1 | Georgia Tech | 347.9 |
| Scoring Offense (129 ranked) 2 | 2 3 | | 1.63 | Army West Point | 0.13 | - | 0.78 |
| | 2 1 | | 11.5 | Alabama | 9.8 | Virginia Tech | 11.5 |
| | 92 | | 35.4 | UCF | 51.0 | Louisville | 36.7 |
| | 1 5 | | 5.63 | Missouri | 3.13 | Miami (FL) | 4.71 |
| | 9 2 | | 152.55 | Oklahoma | 199.96 | Wake Forest | 163.71 |
| | 7 0 | | 101.83 | Wisconsin | 95.96 | Miami (FL) | 97.90 |
| | 73 | | 2.38 | Clemson | 4.00 | Clemson | 4.00 |
| | 8 6 | | 8.0 | Wake Forest | 9.3 | Wake Forest | 9.3 |
| | 8 6 9 4 | | 32:16 | Navy | 35:44 | Georgia Tech | 34:52 |
| | 8 6 9 4 2 4 | | 284.5 | Alabama | 236.0 | Clemson | 282.0 |
| | 8 6 9 4 2 4 9 2 | | 446.5 | Oklahoma | 586.1 | Louisville | 549.3 |
| | 8 6 9 4 2 4 9 2 2 4 | 4 | | | 2.00 | Miami (FL) | 1.43 |
| | 8 6 9 4 2 4 9 2 2 4 9 3 | 4 3 | 0.75 | Wyoming | | Boston College | 17 |
| Turnovers Lost (129 ranked) Winning Percentage (127 ranked) | 8 6 9 4 2 4 9 2 2 4 | 4 3 6 | 0.75 12 6 | Wyoming Wyoming NC State | 24 | NC State | 4 |

VIRGINIA TECH HOKIES

| | | National | Conference | | | | Conference | |
|--|---|---------------------------|------------------|------------------|--|----------|--|--------|
| Statistic | Player | Rank | Rank | Value | National Leader | Value | Leader | Value |
| All Purpose (200 ranked) | Cam Phillips | 149 | 19 | 86.50 | Saquon Barkley, Penn St. | 206.25 | Greg Dortch, Wake Forest | 161.25 |
| Blocked Kicks (1 ranked) | | | | | 15 players tied | 2 | Brian Burns, Florida St. | 2 |
| Combined Kick Returns (200 ranked) | Greg Stroman | 54 | 10 | 346 | Michael Walker, Boston College | 912 | Michael Walker, Boston College | 912 |
| Completion Percentage (119 ranked) | Josh Jackson | 42 | 4 | 0.623 | Mckenzie Milton, UCF | 0.729 | Kelly Bryant, Clemson | 0.675 |
| Completions Per Game (100 ranked) | Josh Jackson | 45 | 7 | 18.63 | Tyler Rogers, New Mexico St. | 29.13 | Eric Dungey, Syracuse | 25.13 |
| Field Goal Percentage (105 ranked) | Joey Slye | 76 | 7 | 0.650 | Dominik Eberle, Utah St. | 0.933 | Blanton Creque, Louisville | 0.917 |
| Field Goals Per Game (130 ranked) | Joey Slye | 19 | 4 | 1.63 | Matt Gay, Utah | 2.38 | Cole Murphy, Syracuse | 2.00 |
| Forced Fumbles (47 ranked) | Tremaine Edmunds | 47 | 3 | 0.25 | Dante Sawyer, South Carolina | 0.57 | Chucky Williams, Louisville | 0.33 |
| Fumbles Recovered (72 ranked) | Trevon Hill Jarrod Hewitt Andrew Motuapuaka Ricky Walker | 9 72 72 72 72 | 1 3 3 3 | 2 1 1 1 | Brian Keyes, UNLV | 4 | William Harris, Boston College Trevon Hill, Virginia Tech | 2 2 |
| Interceptions Per Game (97 ranked) | Terrell Edmunds | 97 | 9 | 0.3 | Deshon Elliott, Texas | 0.8 | Michael Jackson, Miami (FL) | 0.6 |
| Kickoff Return TDs (10 ranked) | | | | | Tony Pollard, Memphis Isaiah Harper, Old Dominion | 3 3 | Lamont Simmons, Georgia Tech Anthony Ratliff-Williams, North Carolina | 1 |
| Kickoff Returns (98 ranked) | | | | | Tony Pollard, Memphis | 41.9 | Joe Reed, Virginia | 26.7 |
| Passes Defended (31 ranked) | | | | | Joshua Jackson, Iowa | 2.1 | Mark Gilbert, Duke | 1.7 |
| Passing Efficiency (119 ranked) | Josh Jackson | 16 | 2 | 153.9 | Mckenzie Milton, UCF | 199.7 | John Wolford, Wake Forest | 167.9 |
| Passing TDs (129 ranked) | Josh Jackson | 19 | 2 | 17 | Will Grier, West Virginia Drew Lock, Missouri | 28 28 | Lamar Jackson, Louisville | 18 |
| Passing Yards (130 ranked) | Josh Jackson | 31 | 5 | 2,032 | Mason Rudolph, Oklahoma St. | 2,866 | Lamar Jackson, Louisville | 2,808 |
| Passing Yards Per Game (130 ranked) | Josh Jackson | 32 | 5 | 254.0 | Mason Rudolph, Oklahoma St. | 358.3 | Lamar Jackson, Louisville | 312.0 |
| Passing Yards per Completion (119 ranked) | Josh Jackson | 22 | 4 | 13.64 | Jake Fromm, Georgia | 15.99 | Malik Rosier, Miami (FL) | 14.48 |
| Points Responsible For (196 ranked) | Josh Jackson Joey Slye | 29 94 | 4 11 | 114 71 | Lamar Jackson, Louisville | 194 | Lamar Jackson, Louisville | 194 |
| Points Responsible For Per Game (199 ranked) | Josh Jackson Joey Slye | 34 96 | 6 10 | 14.3 8.9 | Will Grier, West Virginia | 23.0 | Lamar Jackson, Louisville | 21.6 |
| Punt Return TDs (8 ranked) | Greg Stroman | 2 | 1 | 2 | Dante Pettis, Washington | 3 | Quadree Henderson, Pittsburgh Greg Stroman, Virginia Tech | 2 2 |
| Punt Returns (58 ranked) | Greg Stroman | 13 | 4 | 12.8 | Mike Hughes, UCF | 20.5 | Braxton Berrios, Miami (FL) | 16.3 |
| Punting (105 ranked) | Oscar Bradburn | 36 | 8 | 43.3 | Johnny Townsend, Florida | 49.5 | Tom Sheldon, North Carolina | 46.8 |
| Receiving TDs (122 ranked) | Cam Phillips Sean Savoy Travon McMillian | 28 73 122 | 3 7 13 | 6 4 3 | David Sills, West Virginia | 15 | Greg Dortch, Wake Forest | 9 |
| Receiving Yards (200 ranked) | Cam Phillips Sean Savoy | 24 145 | 3 18 | 692 388 | Michael Gallup, Colorado St. | 1,167 | Steve Ishmael, Syracuse | 843 |
| Receiving Yards Per Game (199 ranked) | Cam Phillips Sean Savoy | 27 148 | 3 20 | 86.5 48.5 | Michael Gallup, Colorado St. | 129.7 | Steve Ishmael, Syracuse | 105.4 |
| Receptions Per Game (199 ranked) | Cam Phillips Sean Savoy | 21 143 | 6 17 | 6.4 3.8 | Trey Quinn, SMU | 9.9 | Steve Ishmael, Syracuse | 8.3 |
| Rush Yards Per Carry (177 ranked) | | | | | Khalil Tate, Arizona | 13.42 | Travis Homer, Miami (FL) | 6.32 |
| Rushing TDs (185 ranked) | Deshawn McClease | 185 | 21 | 3 | Devin Singletary, Fla. Atlantic | 18 | Lamar Jackson, Louisville | 14 |
| Rushing Yards (200 ranked) | Travon McMillian | 177 | 22 | 353 | Bryce Love, Stanford | 1,387 | Lamar Jackson, Louisville | 1,029 |
| Rushing Yards Per Game (200 ranked) | Travon McMillian | 189 | 22 | 44.1 | Bryce Love, Stanford | 198.1 | Lamar Jackson, Louisville | 114.3 |
| Sacks (83 ranked) | | | | | Joe Ostman, Central Mich. | 1.25 | Bradley Chubb, NC State | 0.94 |
| Scoring (197 ranked) | Joey Slye | 26 | 3 | 8.9 | Kerryon Johnson, Auburn | 14.0 | Taquon Marshall, Georgia Tech | 10.3 |
| Solo Tackles (51 ranked) | | | | | Joe Dineen Jr., Kansas | 8.0 | Parris Bennett, Syracuse | 5.3 |
| Tackles For Loss (37 ranked) | | | | | Sutton Smith, Northern III. | 2.5 | Bradley Chubb, NC State | 2.1 |
| Total Interceptions (68 ranked) | Terrell Edmunds | 68 | 8 | 2 | Deshon Elliott, Texas | 6 | Lukas Denis, Boston College | 5 |
| Total Offense (200 ranked) | Josh Jackson | 29 | 6 | 278.1 | Lamar Jackson, Louisville | 426.3 | Lamar Jackson, Louisville | 426.3 |
| Total Points Scored (150 ranked) | Joey Slye | 24 | 3 | 71 | Devin Singletary, Fla. Atlantic | 108 | Lamar Jackson, Louisville | 84 |
| Total Tackles (143 ranked) | Tremaine Edmunds Andrew Motuapuaka | 52 129 | 8 17 | 8.5 7.4 | Frank Ginda, San Jose St. | 13.8 | Quin Blanding, Virginia | 10.4 |
| Total Touchdowns (106 ranked) | Cam Phillips | 106 | 12 | 6 | Devin Singletary, Fla. Atlantic | 18 | Lamar Jackson, Louisville | 14 |
| Yards per Pass Attempt (119 ranked) | Josh Jackson | 19 | 3 | 8.50 | Mckenzie Milton, UCF | 11.28 | John Wolford, Wake Forest | 9.17 |
| Yards per Reception (200 ranked) | Cam Phillips | 168 | 17 | 13.57 | Aaron Cephus, Rice | 28.57 | Andre Levrone, Virginia | 22.61 |