# VIRGINIA TECH 2016 FIUTHALL

AMERICA'S LONGEST ACTIVE BOWL STREAK - 24 STRAIGHT | 11 CONFERENCE TITLES - 4 ACC TITLES | HOME OF THE #LPD - 775.0 SACKS & 356 INTS LEAD FBS SINCE 1996 | 100% GRADUATION RATE OF SENIORS SINCE 2012



#### HOKIES SEEK FIFTH ACC TITLE

- Virginia Tech (AP No. 19, Coaches No. 18) squares off with Clemson at Camping World Stadium in Orlando (12/3) as the Hokies seek a fifth ACC Championship. Since VT joinied the ACC in 2004, no team owns more ACC Championships (4). FSU also has four.
- VT is appearing in the ACC Championship Game for the first time since facing Clemson in the 2011 game.
- Virginia Tech will make its first appearance in Orlando since claiming a 13-10 OT win vs. Rutgers (12/28/12) in the Russell Athletic Bowl.
- The Hokies have won five of their last six games and are coming off a 52-10 victory vs. UVA (11/26), marking VT's 13th consecutive win against the Cavaliers.
- Clemson boasts a 25-2 record since the start of the 2015 campaign with those only losses coming by a 45-40 count vs. Alabama (1/11/16) in the 2015 CFB Playoff Championship Game and a 43-42 home loss vs. Pitt (11/12/16) that snapped a nine-game win streak.
- Virginia Tech is seeking its first 10-win season since 2011 which would make Justin Fuente the first coach in school history to claim 10 wins in his debut campaign.
- Virginia Tech's last win in this series was a 41-23 victory at Clemson (10/6/07). The Tigers own three straight wins vs. VT, getting a 38-17 win in the last meeting (10/20/12).
- Clemson registered a 56-7 win vs. S. Carolina (11/26).

#### **KEY STATS ON ACC CHAMPIONSHIP CLASH**

- The Hokies are 7-2 in ACC play dating back to last season's 23-20 win at UVA (11/28/15).
- VT is bowl eligible for the 24th consecutive season, the longest active streak recognized by the NCAA.
- VT is 2-2 & Clemson is 3-1 vs. common ACC foes.

- VI IS 2-2 C	K CIEII	18011 18 3-1	i vs. comin	UII ACC I	ues.
Team	VT I	Result	Cle	mson Re	sul
Pitt	W	39-36	L	43-42	
GT	L	30-20	W	26-7	
BC	W	49-0	W	56-10	
Syracuse	L	31-17	W	54-0	

- The Hokies are 40-3 (.930) in ACC play when scoring 30+ points, including a 5-0 mark in 2016.
- Clemson is 67-5 (.931) under Dabo Swinney when scoring 30+ points.
- Virginia Tech has outscored its foes by a 39.9-16.3 ppg margin in its nine wins in 2016.
- Virginia Tech is +6 (17 takes/11 gives) in its nine wins and -8 (3 takes/11 gives) in its three losses.
- Dating back to the start of the 2015 season Clemson is -3 (47 takes/50 gives) in the turnover column.
- Virginia Tech owns 38-3 record (.927) dating back to 1996 when forcing three or more INTs.
- Clemson QB Deshaun Watson threw three INTs in a 43-42 loss vs. Pitt (11/12), completing 52 of 70 passes for 580 yards with three TDs in that game.

### **HOKIES AMONG ACC'S ELITE**

- Since the Hokies joined the ACC in 2004, no team has claimed more ACC Championships (4) or ACC Coastal Division titles than Virginia Tech (6).
- Dating back to 2004, Virginia Tech (4) and Florida State (4) are tied for the most ACC titles, while no team can top Tech's 75 victories in ACC play.

# **ACC LEADERS - CONFERENCE WINS, 2004-PRESENT**

Record	Win %	Team AC	CC Titles	Div. Tit
75-29	.721	VT	4	6
73-31	.702	Clemson	2	4
72-32	.692	FSU	4	5

#### **QB COMPARISON - VT'S EVANS, CU'S WATSON**

QB	Comp-Att (%)	Yards	TD/IN1	Rate	Tot Off.
<b>Evans</b>	226-354 (63.8%)	3,039	26/5	157.4	312.7 ypg
Watsor	n 306-453 (67.5%)	3,626	34/14	153.4	339.2 ypg

- Evans has already established VT single-season records for TD passes (26), TDs accounted for (34) and total offense (3,752). He is 205 passing yards away from breaking Don Strock's VT mark (3,243) which has stood since 1972.
- Among P5 passers, he ranks fourth (5.2 TD/INT ratio), fifth (1.4 INT%) and seventh (157.4 rating).
- Evans is VT's leading rusher with 713 yards and eight TDs.
- VT is 7-1 this season when Evans doesn't throw an INT.
   The Hokies are 44-11 (.800) all-time in ACC games without throwing an INT.
- VT single-season marks already broken by Evans are in bold below. Here's a look at how his numbers project to 14 games.

Stat	12 Gms	14 Gms	Record Entering 2016		
Pass TDs	26	30	24	Tyrod Taylor in 2010	
Total TDs	34	39	30	L. Thomas in 2014	
Total Off	3,752	4,377	3,500	Logan Thomas in 2012	
Pass Yds	3,039	3,545	3,243	Don Strock in 1972	
Comp %	63.8	63.8	63.7	Bryan Randall in 2002	
Pass YPG	253.3	253.2	294.8	Don Strock in 1972	
YPG Off	312.7	312.7	288.2	Don Strock in 1972	
Rating	157.4	157.4	154.8	Tyrod Taylor in 2010	
TD/INT	5.2	5.2	4.8	Tyrod Taylor in 2010	

# DISRUPTIVE #LPD DOING IT AGAIN IN 2016

- Among P5 defenses, only Michigan (20.9%) & Wisconsin (26.6%) have lower third-down conversion rates than Virginia Tech's Lunch Pail D (26.8%).
- VT (98.0) is seventh in the FBS in TFLs, while Clemson (104.0) is tied for second behind Michigan (115.0).
- VT ranks eighth in the P5 in pass defense (186.4 ypg), while Clemson is fifth (180.2 ypg).
- VT is tied for the ACC-low by allowing 18 Red Zone TDs.
- LB Andrew Motuapuaka leads VT with 102 tackles (47 solo). He scored the fourth defensive TD of his career with a 70-yard fumble return vs. UVA (11/26).

#### **ACC DEFENSIVE LEADERS. 2016**

<b>TFLs</b>	Player	PDs Per Gm	Player
21.0	Price, Pitt	1.3 (13 total)	Borders, Duke
20.5	Landry, BC	1.25 (15)	Austin, GT
20.0	Chubb, NCST	1.22 (11)	Stroman, VT
19.0	Lee, WF	1.08 (13)	Alexander, Lou
17.5	Baron, VT	1.08 (13)	Elder, Miami
17.5	Walker, FSU	1.08 (13)	McFadden, FSU

#### **MORE ACC TITLE GAME TIDBITS**

- Three of VT's last four wins have come by exactly three points.
- Clemson's two losses the past two seasons have come by a combined six points.
- Clemson has outscored VT 33.0-10.0 ppg in the last three meetings between the two schools.
- Virginia Tech will host Clemson next season, marking the first regular season visit by the Tigers to Lane Stadium since 2011.

# K JOEY SLYE = SCORING THREAT FOR VT

- K Joey Slye (63) is six made FGs shy of breaking the VT career record of 68 set by longtime NFL K Shayne Graham. His 20 made FGs on the season are tied for ninth among FBS players.
- Slye is third in VT history with 311 points and needs 26 more to bypass RB Lee Suggs (336) for second. His 108 points are second among ACC kickers and are fifth among all players.

#### FORD 63 YARDS FROM VT TRIPLE CROWN

- Ford needs 63 rec. yards to break Jarrett Boykin's VT record of 2,884 and become the only ACC player to hold sole possession of his school's career records for catches, rec. yards and TD catches.
- Clemson's Sammy Watkins holds school records for career receptions (240) & receiving yards (3,391) and shares the TD reception mark with DeAndre Hopkins (27).
- VT's Ford, Cam Phillips & Bucky Hodges have combined for 169 catches, 2,323 receiving yards and 18 TDs in 2016.

### VT RECORD BOOK - CAREER RECEIVING

No. 200	Player Isaiah Ford	Yards 2,822	Rank 2nd	TDs 24	Rank 1st
184	Jarrett Boykin	2,884	1st	18	4th
165	Danny Coale	2,658	3rd	8	
147	Cam Phillips	1,856	8th	9	
127	Bucky Hodges	1,654	11th	20	3rd

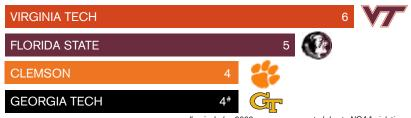
#### HOKIES SEEK ANOTHER FAST START

- VT has led at halftime in eight of its nine wins. The Hokies rebounded from a 24-14 halftime deficit to register a 34-31 win at Notre Dame (11/19). VT has trailed at halftime in its three losses.
- VT owns a 208-131 first-half scoring edge in 2016, while Clemson owns a 288-80 advantage. VT & Clemson led by a combined margin of 63-0 at halftime in their rivalry games last week.
- Clemson has led or been tied at half in every game this season.
- The Tigers have shut out nine opponents in the first quarter in 2016, owning a 152-20 edge in the opening period.
- The last time Clemson trailed at halftime was the 2016 CFB Playoff Semifinal (12/31/15). Oklahoma held a 17-16 halftime lead but was shut out in the second half of a 37-17 Clemson victory.
- Virginia Tech has shut out six opponents in the first quarter UVA, Pitt, UNC, ECU, BC and Tennessee.
- Clemson has posted 20 games with 50+ points under Swinney, including four this season.

# **MOST ACC CHAMPIONSHIPS SINCE 2004**

# VIRGINIA TECH FLORIDA STATE CLEMSON WAKE 1

# **MOST ACC CHAMPIONSHIP GAME APPEARANCES SINCE 2005**



#### # = includes 2009 appearance vacated due to NCAA violations

# **VIRGINIA TECH FOOTBALL CONFERENCE CHAMPIONSHIPS**

Year	Record	Conference	Coach
1909	6-1	South Atlantic	Branch Bocock
1916	7-2	South Atlantic	Jack Ingersoll
1918	7-0	South Atlantic	Charles Bernier
1963	8-2	Southern	Jerry Claiborne
1995	10-2	Big East	Frank Beamer
1996	10-2	Big East	Frank Beamer
1999	11-1	Big East	Frank Beamer
2004	10-3	ACC	Frank Beamer
2007	11-3	ACC	Frank Beamer
2008	10-4	ACC	Frank Beamer
2010	11-3	ACC	Frank Beamer







# 4 STRAIGHT

\*\*As recognized by the NCAA\*

# TOP 5 ALL-TIME LONGEST BOWL STREAKS

	School	Seasons	Started	Ended
1.	Nebraska	35	1969	2003
2.	Michigan	33	1975	2007
3.	Alabama	25	1959	1983
4.	Virginia Tech	24^	1993	present
	Florida State	24*	1982	2005

<sup>^ -</sup> Eligible for a 24th this season





<sup>\* -</sup> Streak snapped due to bowl appearance vacated by NCAA

# BROADCAST INFORMATION

<b>Kickoff</b> 8:00 p.m.
Television       ABC         play-by-play       Chris Fowler         analyst       Kirk Herbstreit         sidelines       Samantha Ponder
National Radio
National Radio - SiriusXM Channels Sirius (Tech)
Local Radio Virginia Tech IMG Sports play-by-play
<b>Digital</b> Hokies Xtra & TuneIn (VTfeed; free on downloaded apps)

# ACC STANDINGS

COASTAL	Conf.	Overall
1. #Virginia Tech	6-2	9-3
<ol><li>North Carolina</li></ol>	5-3	8-4
Miami	5-3	8-4
Pittsburgh	5-3	8-4
5. Georgia Tech	4-4	8-4
6. Duke	1-7	4-8
Virginia	1-7	2-10

ATLANTIC	Conf.	Overall
1. #Clemson	7-1	11-1
Louisville	7-1	9-3
<ol><li>Florida State</li></ol>	5-3	9-3
4. Wake Forest	3-5	6-6
NC State	3-5	6-6
<ol><li>Boston College</li></ol>	2-6	6-6
Syracuse	2-6	4-8

<sup># -</sup> clinched berth in 2016 ACC Championship game

# **ACC SCHEDULE**

#### Week 14

Saturday, Dec. 3

ACC Championship game Atlantic Division winner Clemson (11-1, 7-1 ACC)

vs.

Coastal Division winner Virginia Tech (9-3, 6-2 ACC)

# TODAY'S COACHING MATCHUP

Virginia Tech	School	Clemson
-	Coach	
	Alma Mater	
	Record at School	
35-26 (Fifth Season)	Overall Record	same
	Record vs. Opponent	
	Record vs. Coach	

# TECH VS. CLEMSON

See page 11 for last meeting recap

Games Played - in this series: 33 Series Started: 1900

 Overall Record: 12-20-1
 Home: 4-8
 Away: 6-9-1

 Last 20 meetings: 6-14 (below)
 Neutral: 2-3
 \*ACC: 2-2

Date	Ranked VT/Opp Location		Score	
Sat., Oct 20, 2012	-/14	Clemson, S.C. *	L, 17-38	
Sat., Dec 3, 2011	5/21	Charlotte, N.C.	L, 10-38	
Sat., Oct 1, 2011	11/13	Blacksburg, Va. *	L, 3-23	
Sat., Oct 6, 2007	15/22	Clemson, S.C. *	W, 41-23	
Thu., Oct 26, 2006	-/10	Blacksburg, Va. *	W, 24-7	
Mon., Jan 1, 2001	6/16	Jacksonville, Fla.	W, 41-20	
Thu., Sep 23, 1999	8/-	Blacksburg, Va.	W, 31-11	
Sat., Sep 12, 1998	-/-	Clemson, S.C.	W, 37-0	
Sat., Sep 16, 1989	-/7	Blacksburg, Va.	L, 7-27	
Sat., Sep 3, 1988	-/4	Clemson, S.C.	L, 7-40	
Sat., Sep 12, 1987	-/10	Blacksburg, Va.	L, 10-22	
Sat., Sep 13, 1986	-/-	Clemson, S.C.	W, 20-14	
Sat., Sep 14, 1985	-/-	Blacksburg, Va.	L, 17-20	
Sat., Nov 10, 1984	-/-	Clemson, S.C.	L, 10-17	
Sat., Oct 4, 1980	-/-	Clemson, S.C.	L, 10-13	
Sat., Oct 13, 1979	-/-	Blacksburg, Va.	L, 0-21	
Sat., Oct 7, 1978	-/-	Clemson, S.C.	L, 7-38	
Sat., Oct 1, 1977	-/-	Blacksburg, Va.	L, 13-31	
Sat., Oct 1, 1960	-/7	Clemson, S.C.	L, 7-13	
Sat., Nov 3, 1956	15/13	Clemson, S.C.	L, 6-21	

	<u>iecn</u>	Opponent
Total Points (Average)	475 (14)	597 (18)
Most Points Scored	50 (1924)	40 (1988)
Fewest Points Scored	0 (1979)	0 (1998)
Shutouts By	4	4
Largest Margin of Victory	44 (1924)	35 (1945)
Smallest Margin of Victory	6 (1986)	3 (1985)

# TODAY IN TECH FOOTBALL HISTORY

Games Played - on this date, Dec. 3: 2

Overall Record: 0-2 Home: 0-0 Away: 0-0 Neutral: 0-2

Date	Tech Rank	Opponent	Score
Saturday, 2011	5	vs. #21 Clemson^	L, 10-38
Saturday, 2005	5	vs. Florida State!	L, 22-27

^ = 2011 ACC Championship game - Bank of America Stadium, Charlotte, N.C. ! = 2005 ACC Championship game - Jacksonville Municipal Stadium, Jacksonville, Fla.

	<u>Tech</u>	Opponent
Total Points (Average)	32 (16)	65 (32)
Most Points Scored	22 (2005)	38 (2011)
Fewest Points Scored	10 (2011)	27 (2005)
Shutouts By	0	0
Largest Margin of Victory	-	28 (2011)
Smallest Margin of Victory	-	5 (2005)

# JUSTIN FUENTE @CoachFuente

HEAD COACH



# THE FUENTE FILE

Coaching Exp.: 1	6th season, 1st at Tech
Head Coach:	5th season, 1st at Tech
<b>Record at Memph</b>	is: 26-23
Record at Tech:	9-3
Overall Record:	35-26
Hometown:	Tulsa, Oklahoma
High School:	Union (1995)
College:	Murray State (1999)
Playing Exp:	Oklahoma (1995-96)
Ī	Murray State (1997-98)
Family:	Wife - Jenny
Daughters - Ce	cilia, Caroline, Charlotte

### COACHING HISTORY

Year	School	Position
2016	Virginia Tech	Head Coach
2012-15	Memphis	Head Coach
2009-11	TCU	Co-Offensive
		Coordinator/QB:
2007-08	TCU	Running Backs
2004-06	Illinois State	Offensive
		Coordinator/QBs
2001-03	Illinois State	Quarterbacks

# BOWL GAMES/PLAYOFF COACHED (8 GAMES)

OUAUII	LD (U UAN	ILUJ
2015	Birmingham*	Memphis
2014	Miami Beach	Memphis
2011	Poinsettia	TCU
2010	Rose	TCU
2009	Fiesta	TCU
2008	Poinsettia	TCU
2007	Texas	TCU
2006	FCS Playoffs	Illinois St.

\*Joined VT prior to bowl game

# PLAYING HIGHLIGHTS

- Was recruited to the University of Oklahoma by Howard Schnellenberger and played two seasons for the Sooners.
- Saw duty in 20 games at OU and led the Sooners to a 30-27 upset in win overtime against No. 25 Texas in the Red River Shootout (10/12/96) in the inaugural Big 12 contest between the two longtime rivals. Also set an OU freshman record with 11 TD passes that season.
- Transferred to Murray State, the same school that Frank Beamer coached prior accepting the Virginia Tech job in 1987.
- Set 11 schools records during his two-year career at Murray State, completing 458 of 794 passes (57.7%) for 6,372 yards with 50 touchdowns and 20 interceptions, good for a 140.8 rating. Also scored two rushing TDs and had a 15-yard reception.
- Posted a career-high 553 yards at Southern Illinois (9/11/99) and threw for 470 yards and five TDs in his final game against Kentucky Wesleyan (11/20/99), leading the Racers to a 53-0 victory.
- Named the 1999 Ohio Valley Conference Offensive Player of the Year and was a finalist for the Walter Payton Award.
- Played professionally for the Arena Football League's Oklahoma Wranglers before embarking on his coaching career.

# PROMINENT QB PUPILS

Paxton Lynch (Memphis)
D1-2016 (26th overall) – Denver
Completed 555 of 856 (64.8%) of his
passes for 6,807 yards with 50 TDs and 13
INTs in 2014-15.

# Andy Dalton (TCU) D2-2011 (35th overall) - Cincinnati

Two-time Pro Bowler completed 63.8 percent (408 of 639) of his passes for 5,613 yards with 50 TDs and 14 INTs at TCU (2009-10). In 77 career NFL regular season starts, entering 2016, has thrown for 18,008 yards with 124 TDs and 73 INTs, leading the Bengals to five straight playoff berths.

#### **Casey Pachall (TCU)**

Completed 66.5 percent of his throws (228 of 343) with 25 TDs and seven INTs in 2011.



# THE MEMPHIS TURNARNUND

- Compiled a 19-6 record in his final two seasons at Memphis, guiding the Tigers to back-to-back bowl berths after inheriting a program that went 5-31 in three years before his arrival.
- Unanimous selection as 2014 American Athletic Conference Coach of the Year when he led Memphis to its first conference title since 1971.
- Guided Memphis to a 15-game winning streak that included a 37-24 win over No. 13 Ole Miss (10/17/15).
- The Tigers concluded a 10-3 season in 2014 with a 55-48 double-OT triumph over BYU in the Miami Beach Bowl, the first 10-win season for the Tigers since 1938.

- Memphis posted a 9-3 regular season mark in 2015, capped by a 63-0 win vs.
   SMU in Fuente's finale as the Tigers' head coach.
- Fuente's final game as Memphis head coach was a 63-0 win vs. SMU (11/28/15). QB Paxton Lynch tied an FBS record with seven touchdown passes in the first half of that game. Lynch threw for a school-record 28 TD passes on the 2015 season.
- Memphis outscored its opponents by an average margin of 20.7 points per game during a run of 15 consecutive wins from 2014-15, scoring 652 points (43.5 ppg), while allowing only 341 (22.7 ppg).
- Memphis scored 471 points in 2014,

- shattering the old school record of 430 points set in 2004, while allowing a mere 19.5 points per game, a figure that ranked 11th among FBS squads.
- The Tigers went +11 (31 takeaways/20 giveaways) in the turnover column in 2014, finishing the campaign ranked in both the AP Top 25 and in the USA Today/Amway Coaches Polls, a first in school history.
- Fuente's squad led Conference USA in total defense in league games in 2012, giving up just 331.6 ypg.
- The Tigers also excelled on special teams under Fuente as Tom Hornsey won the 2013 Ray Guy Award as the nation's top collegiate punter.

### **YOUNGEST POWER FIVE COACHES**

• Tech head coach Justin Fuente is currently the youngest coach in the ACC by four years over NC State's Dave Doeren and the youngest by 10 years in the Coastal (UVa's Bronco Mendenhall).

Below is where he stacks up among Power 5 coaches.

	Coach	School	Age
1.	Matt Campbell	Iowa State	36
2.	Kliff Kingsbury	Texas Tech	37
3.	D.J. Durkin	Maryland	38
4.	Barry Odom	Missouri	39
5.	Justin Fuente	Virginia Tech	40

# IN A VERY RARE CLASS

- Coach Fuente is now currently tied for the most wins as a first-year head coach at Virginia Tech with C.P. Miles, who went 9-1 in 1905, his first of two seasons at Tech.
- Fuente's nine victories this year are better than the previous eight coaches at the school, whose highest win total in each of their first year at the school was four.

	<b>Head Coach</b>	Season	Wins	Overall
1.	Justin Fuente	2016	9	9-3
	C.P. Miles	1905	9	9-1
3.	Henry B. Redd	1932	8	8-1
4.	H.M. McEver	1942	7	7-2-1
	B.C. Cubbage	1921	7	7-3
	Jack Ingersoll	1916	7	7-2
	C.R. Williams	1907	7	7-2

# FUENTE VS. SCHOOLS

	Virginia Tech		Memphis		Ove	Overall	
Opponent	W-L	PCT	W-L	PCT	W-L	PCT	
Arkansas State			1-1	.500	1-1	.500	
Austin Peay			1-0	1.000	1-0	1.000	
Boston College	1-0	1.000			1-0	1.000	
Bowling Green			1-0	1.000	1-0	1.000	
BYU			1-0	1.000	1-0	1.000	
Cincinnati			2-1	.667	2-1	.667	
Connecticut			1-1	.500	1-1	.500	
Duke	1-0	1.000	0-2	.000	1-2	.333	
East Carolina	1-0	1.000	0-1	.000	1-1	.500	
Georgia Tech	0-1	.000			0-1	.000	
Houston			0-3	.000	0-3	.000	
Kansas			1-0	1.000	1-0	1.000	
Liberty	1-0	1.000			1-0	1.000	
Louisville			0-1	.000	0-1	.000	
Marshall			0-1	.000	0-1	.000	
Miami (Fla.)	1-0	1.000			1-0	1.000	
Middle Tennessee			1-2	.333	1-2	.333	
Missouri State			1-0	1.000	1-0	1.000	
Navy			0-1	.000	0-1	.000	
North Carolina	1-0	1.000			1-0	1.000	
Notre Dame	1-0	1.000			1-0	1.000	
Ole Miss			1-1	.500	1-1	.500	
Pitt	1-0	1.000			1-0	1.000	
Rice			1-0	1.000	1-0	1.000	
SMU			2-2	.500	2-2	.500	
Southern Miss			1-0	1.000	1-0	1.000	
Syracuse	0-1	.000			0-1	.000	
Temple			1-2	.333	1-2	.333	
Tennessee	0-1	.000			0-1	.000	
Tennessee Martin			1-1	.500	1-1	.500	
Tulane			3-0	1.000	3-0	1.000	
Tulsa			2-0	1.000	2-0	1.000	
UAB			1-0	1.000	1-0	1.000	
UCF			0-2	.000	0-2	.000	
USF			3-0	1.000	3-0	1.000	
UCLA			0-1	.000	0-1	.000	
Virginia	1-0	1.000			1-0	1.000	
Totals	9-3	.750	26-23	.531	35-26	.574	

# FUENTE VS. HEAD COACHES

FUENIE V	J. HEAD GUAL	П	Εð	
Head Coach	School (s)	W	L	Pct.
Addazio, Steve	Boston College	1	0	1.000
Babers, Dino	Syracuse/Bowling Green*	1	1	.500
Bailiff, David	Rice*	1	0	1.000
Blankenship, Bill	Tulsa*	1	0	1.000
Beaty, Dave	Kansas*	1	0	1.000
Cannon, Kirby	Austin Peay*	1	0	1.000
Cutcliffe, David	Duke*	1	2	.333
Diaco, Bob	Connecticut*	1	0	1.000
Fedora, Larry	North Carolina	1	0	1.000
Freeze, Hugh	Ole Miss*	1	1	.500
Gil, Turner	Liberty	1	0	1.000
Harsin, Bryan	Arkansas State*	1	0	1.000
Herman, Tom	Houston*	0	1	.000
Holliday, John	Marshall*	0	1	.000
Johnson, Curtis	Tulane*	3	0	1.000
Johnson, Ellis	Southern Miss*	1	0	1.000
Johnson, Paul	Georgia Tech	0	1	.000
Jones, Butch	Tennessee	0	1	.000
Jones, June	SMU*	1	2	.333
Kelly, Brian	Notre Dame	1	0	1.000
Levine, Tony	Houston*	0	2	.000
Malzahn, Gus	Arkansas State*	0	1	.000
McGee, Garrick	UAB*	1	0	1.000
McNeill, Ruffin	East Carolina*	0	1	.000
Mendenhall, Bronco	Virginia/BYU*	2	0	1.000
Montgomery, Philip	Tulsa*	1	0	1.000
<b>Montgomery, Scottie</b>	East Carolina	1	0	1.000
Mora, Him	UCLA*	0	1	.000
Morris, Chad	SMU*	1	0	1.000
Narduzzi, Pat	Pitt	1	0	1.000
Niumatalolo, Ken	Navy*	0	1	.000
O'Leary, George	UCF*	0	2	.000
Petrino, Bobby	Louisville*	0	1	.000
Richt, Mark	Miami	1	0	1.000
Rhule, Matt	Temple*	1	2	.333
Simpson, Jason	Tenn. Martin*	1	1	.500
Steckel, Dave	Missouri State*	1	0	1.000
Stockstill, Rick	Middle Tenn.*	1	2	.333
Taggart, Willie	USF*	3	ō	1.000
Tuberville, Tommy	Cincinnati*	2	1	.667
Weist, T.J.	Connecticut*	0	1	.000
At Memphis* - Four se		26	23	.531
At Tech - First season (		9	3	.750
Overall - Five seasons		35	26	.574
TOTAL TIVE SEASONS	(2012 pico.)	55	20	.07 4

# FUENTE IN THE STATE OF

	Virgin	ia Tech	Mer	nphis	Ov	erall
Opponent	W-L	PCT	W-L	PCT	W-L	PCT
Alabama			1-0	1.000	1-0	1.000
Arkansas			0-1	.000	0-1	.000
California			0-1	.000	0-1	.000
Connecticut			0-1	.000	0-1	.000
Florida			3-0	1.000	3-0	1.000
Indiana	1-0	1.000			1-0	1.000
Kansas			1-0	1.000	1-0	1.000
Kentucky			0-1	.000	0-1	.000
Louisiana			1-0	1.000	1-0	1.000
Mississippi			0-1	.000	0-1	.000
New York	0-1	.000			0-1	.000
North Carolina	2-0	1.000	0-2	.000	2-2	.500
Ohio			2-0	1.000	2-0	1.000
Oklahoma			1-0	1.000	1-0	1.000
Pennsylvania	1-0	1.000	1-1	.500	2-1	.667
Tennessee	0-1	.500	15-11	.577	15-12	.556
Texas			1-3	.250	1-3	.250
Virginia	5-1	.833			5-1	.833
West Virginia			0-1	.000	0-1	.000
Totals	9-3	.750	26-23	.531	35-26	.574

# CAREER/ACTIVE STARTS CHART

	<u>2016</u>	<b>Streak</b>	Career
Carroll, C.	1	-	1
Chung, K.	2	-	3
Conte, A.	12	25	35
Evans, J.	12	12	12
Ford, I.	12	16	35
Gallo, E.	10	9	23
Hodges, B.	12	27	35
McLaughlin, J.	12	25	47
McMillian, T.	7	-	14
Motley, B.	-	-	6
Nijman, Y.	12	12	12
Peoples, S.	6	1	6
Pettit, C.	3	1	3
Phillips, C.	11	-	30
Rogers, S.	10	5	23
Teller, W.	10	10	28
Williams, M.	-	-	8

#### **STARTED EVERY GAME IN 2016**

Six Hokies: Conte, Evans, Ford, Hodges, McLaughlin and Nijman.

#### LONGEST ACTIVE STREAKS

Hodges	27
Conte	25
McLaughlin	25

# TIGHT END CHARTS

Top four tights ends in school history

	Rec.	<u>TDs</u>	<u>Yards</u>
Bucky Hodges (2013-)	127	20	1,654
Mike Burnop (1970-72)	90	5	1,141
Steve Johnson (1984-87)	84	8	1,058
Ken Barefoot (1965-67)	68	8	752

### **ACC Career TD Receptions list**

Name, School	Years	TDs
1. Bucky Hodges, VT	2013-	20
Heath Miller, UVA	2002-04	20
3. Nick O'Leary, FSU	2011-14	17
4. Jordan Leggett, CU	2013-	16
5. Three tied at		12

# THE OFFENSE

#### Hokies' offensive production: 450+ yards seven times including 500+ three times

• In 12 games this season, Tech has turned in at least 450 yards of total offense in seven including back-to-back games with at least 500 - 523 vs. Miami (10/20/16) and 556 at Pittsburgh (10/27). They had a season high 579 vs. Virginia (11/26) and have accumulated 5,435 total yards of offense overall.

• This year marks just the fourth time in the last 30 years that a Tech offense produced six games with at least 450 total yards in a game - 1993, 1999 and 2000. However, each of those teams finished the regular season with just those six games with at least 450 total yards.

• That 1993 squad also had the most 500+ total yard games with five during the regular season, while the 1992, 1999 and 2000 teams all ended the regular season with three games with at least 500.

• Tech is averaging 452.9 yards per game, the most ever for a single season at the school. The top three marks prior - 1999 (451.8), 1993 (444.1) and 2000 (426.4).

• With 14 games projected for the season, the chart right shows where Tech could finish if it keeps pace with its current averages, breaking seven single-season school records.

Single Season Team Records						
Category	Current	Projection	Top Mark	Season		
Passing Att.	379	442 (2)	456	2014		
Passing Comp.	236	275 (1)	271	2014		
Passing Yards	3,133	3,655 (1)	3,348	1972		
Total Offense	5,435	6,341 (1)	5,782	2011		
Total Plays	938	1,094 (1)	995	2011		
Passing TDs	28	33 (1)	24	4x, 2015		
Total TDs	51	60 (3)	61	2x, 2003		
Total Points	420	490 (1)	474	2010		

#### Tech rushes and passes its way to win vs. Virginia

• The 579 total yards of offense vs. Virginia (11/26) included 289 yards on the ground - the fifth-best rushing attack for the Hokies in an ACC game. The last time they had more than 275 on the ground vs. an ACC team was 291 vs. Wake Forest (10/16/10).

• The offense also had 290 passing yards, marking the 50th time in the last 30 years, and the fourth time this season, the team has had at least 200 yards of both rushing and passing. The Hokies are 45-5 in such games and have won 27 straight.

#### Evans turns in one of top Tech QB performances at Pittsburgh

• QB Jerod Evans finished the game at Pittsburgh (10/27) with 406 passing yards and 33 net rushing yards for 439 total yards offense, the most ever for a Tech QB (passing and total yards) in an ACC game and the third best mark ever. The top ACC game prior was Logan Thomas at Boston College (11/2/13), who had 391 passing yards and 429 total yards.

• The 406 passing yards also marked only the second time in the last 30 seasons that Tech passed for 400 or more yards in a game and it was the first against an ACC opponent.

• The top two marks ever for a Hokies' QB were by Don Strock vs. Houston (10/7/72) as he passed for 527 yards and had 516 total yards and Bryan Randall at Syracuse (11/9/02) in a three-overtime contest. Randall had 504 passing yards and 495 total yards.

#### Tech used its running game, control of clock in rain for victory at UNC

• The Hokies rushed for 189 yards in the 34-3 win at UNC (10/8) on 66 rushing attempts. That was the third-most rushing attempts by the team in the past 30 years. The most was 72 at Pittsburgh (9/11/93) followed by 71 at Cincinnati (10/15/88) - which were both victories.

• Ironically, over the past 10 seasons, in ACC play, the most rushing attempts was 57, done twice, in wins at North Carolina (10/4/14) and vs. Virginia (11/24/12).

• Since 1987, the Hokies have had more than 60 rushing attempts just 15 times and are 14-1 in those games, while those 66 rushes helped Tech control the clock. They held the ball for 39:59 in the game, the third best mark over the past 30 seasons - 41:26 vs. Wake Forest (10/16/10) and 41:03 at North Carolina (10/4/14).

#### Hodges top tight end at Tech, moving up the charts for tight ends in ACC

• TE Bucky Hodges holds school records for TEs (chart on left) and is moving up the ACC charts. He is currently tied for the most for TDs and is fourth in both receptions and yards.

ACC Tight End Career Receptions

er kecepti	ons	ACC Tight End Career Receiving Yards				
School	Years	Recs	Name	School	Years	Yards
Virginia	2002-04	144	1. Eric Ebron	UNC	2011-13	1,805
WF	1989-92	142	<ol><li>John Henry Mills</li></ol>	WF	1989-92	1,735
Maryland	1990-92	134	<ol><li>Heath Miller</li></ol>	Virginia	2002-04	1,703
VT	2014-	127	4. Bucky Hodges	VT	2014-	1,654
NC State	2008-11	126	<ol><li>Ferrell Edmunds</li></ol>	Maryland	1984-87	1,641
	School Virginia WF Maryland VT	Virginia         2002-04           WF         1989-92           Maryland         1990-92           VT         2014-	School         Years         Recs           Virginia         2002-04         144           WF         1989-92         142           Maryland         1990-92         134           VT         2014-         127	School         Years         Recs         Name           Virginia         2002-04         144         1. Eric Ebron           WF         1989-92         142         2. John Henry Mills           Maryland         1990-92         134         3. Heath Miller           VT         2014-         127         4. Bucky Hodges	School         Years         Recs         Name         School           Virginia         2002-04         144         1. Eric Ebron         UNC           WF         1989-92         142         2. John Henry Mills         WF           Maryland         1990-92         134         3. Heath Miller         Virginia           VT         2014-         127         4. Bucky Hodges         VT	School         Years         Recs         Name         School         Years           Virginia         2002-04         144         1. Eric Ebron         UNC         2011-13           WF         1989-92         142         2. John Henry Mills         WF         1989-92           Maryland         1990-92         134         3. Heath Miller         Virginia         2002-04           VT         2014-         127         4. Bucky Hodges         VT         2014-

2016 Starters Game By Game											
Opponent	QB	RB	RB	WR	WR	TE	LT	LG	С	RG	RT
Liberty	Evans	Rogers	Peoples	Ford	Phillips	Hodges	Nijman	Pettit	Gallo	Conte	McLaughlin
Tennessee	Evans	Rogers	McMillian	Ford	Phillips	Hodges	Nijman	Pettit	Chung	Conte	McLaughlin
B. College	Evans	Rogers	McMillian	Ford	Phillips	Hodges	Nijman	Teller	Chung	Conte	McLaughlin
E. Carolina	Evans	McMillian	Peoples	Ford	Phillips	Hodges	Nijman	Teller	Gallo	Conte	McLaughlin
N. Carolina	Evans	Rogers	Peoples	Ford	Phillips	Hodges	Nijman	Teller	Gallo	Conte	McLaughlin
Syracuse	Evans	Rogers	Peoples	Ford	Phillips	Hodges	Nijman	Teller	Gallo	Conte	McLaughlin
Miami	Evans	McMillian	Peoples	Ford	Phillips	Hodges	Nijman	Teller	Gallo	Conte	McLaughlin
Pitt	Evans	Rogers	McMillian	Ford	Phillips	Hodges	Nijman	Teller	Gallo	Conte	McLaughlin
Duke	Evans	Rogers	McMillian	Ford	Phillips	Hodges	Nijman	Teller	Gallo	Conte	McLaughlin
G. Tech	Evans	Rogers	McMillian	Ford	Phillips	Hodges	Nijman	Teller	Gallo	Conte	McLaughlin
Notre Dame	Evans	Rogers	Carroll (WR)	Ford	Phillips	Hodges	Nijman	Teller	Gallo	Conte	McLaughlin
Virginia	Evans	Rogers	Peoples	Ford	Hodges	Pettit	Nijman	Teller	Gallo	Conte	McLaughlin
Clemson		<u>-</u>					-				

Tech	Career TD Reception	ns list	
Nan	ne	Years	TDs
1.	Isaiah Ford	2014-	24
2.	Antonio Freeman	1991-94	22
3.	Bucky Hodges	2014-	20
4.	Jarrett Boykin	2008-11	18
	Ricky Scales	1972-74	18
	Andre Davis	1998-01	18
Tech	Career Receiving ya	ards list	
<u>Nan</u>	ne	Years	<u>Yards</u>
1.	Jarrett Boykin	2008-11	2,884
2.	Isaiah Ford	2014-	2,822
3.	Danny Coale	2008-11	2,658
4	Ricky Scales	1972-74	2,272
5	Antonio Freeman	1991-94	2,200
6	Ernest Wilford	2000-03	2,052
7.	Andre Davis	1998-01	1,986
8.	Cam Phillips	2014-	1,856
9.	Marcus Davis	2009-12	1,827
10.	Josh Morgan	2004-07	1,817
11.	Eddie Royal	2004-07	1,778
12.	Bucky Hodges	2014-	1,654
13.	Myron Richardson	1986-89	1,541
	Career Receptions		
Nan		Years	Rec.
1.	Isaiah Ford	2014-	200
2.	Jarrett Boykin	2008-11	184
3.	Danny Coale	2008-11	165
4.	Cam Phillips	2014-	147
5.	Bucky Hodges	2014-	127
6.	Ernest Wilford	2000-03	126
6.	Ernest Wilford ne 2016 season marke	2000-03	126

# Ford sets season records, school records, and now school career records

• In his first two seasons, WR Isaiah Ford became the fastest player at Tech to reach 10 career TD receptions (19 games), fastest player to 1,000 career receiving yards (17 games) and fastest player to 100 career receptions (22 games).

• After setting single-season records last year in receptions (75), yards (1,164) and TDs (11), Ford is etching his name at the top of the charts on those three career charts (see left) as well.

- Ford also set school records for catching at least TWO passes in consecutive games previously held by Danny Coale (22, from 10/16/10 to 1/3/12) and at least one pass held by Ernest Wilford (27, from 8/25/02 to 12/26/03) when he caught at least two in his first 30 games at Tech.
- His streak ended at UNC (10/8), the first and only time in his career he did not catch a pass.
- Ford also holds school records for consecutive games with a receiving touchdown (5) and consecutive 100-yard receiving games (5).

# Phillips, Hodges give Hokies three career 1,000-yard receivers

- WR Cam Phillips and TE Bucky Hodges are also climbing in Tech's history books.
- Before last year, no Hokie had ever caught more than 70 career passes before his junior season and only three had ever gone over 1,000 career receiving yards. Ford, Phillips and Hodges all eclipsed those marks during the 2015 season.

• The 2016 season marked the first time in school history three players entered the year with more than 1,000 career receiving yards. During the 2007 season, though, a total of four Hokies ended the year with 1,000-plus yards, the only other time the Hokies had three-or-more 1,000-yard receivers on the same field.

#### Nine Hokies register their first career reception this season

- Coming into the season, not one other WR on Tech's roster other than Ford or Phillips had a reception to his name, or even played in a game.
- WRs C.J. Carroll, Henri Murphy and Devin Wilson each notched their first collegiate catches in the game against Liberty, as did RB Shai McKenzie.
- Since the opener, WRs Jaylen Bradshaw, Divine Deablo and Sean Daniel, RB Steven Peoples and TE Chris Cunningham have each notched their first career receptions as well.

#### Carroll sets career-highs in back-to-back games

- C.J. Carroll posted a career-high in receiving yards in back-to-back games, including a career-high five catches for 65 yards vs. Georgia Tech (11/12) and a career-high 80 yards at Notre Dame (11/19).
- Carroll's effort at Notre Dame included a 62-yard catch and run a career-long for him and a teamlong for the season - that came up six yards shy of his first collegiate touchdown.
  - The last Hokie WR not named Ford or Phillips to catch a TD was Willie Byrn vs. Maryland (11/16/13).

#### Rogers a triple threat for the Hokies

- Tech RB Sam Rogers notched his first 100-yard rushing game with 105 vs. Virginia (11/26), which included his first two rushing TDs of the year one of which included a career-long run of 31 yards.
- With his first rushing TD, Rogers became the first player at Tech since Tony Kennedy to have a rushing TD, a passing TD and a receiving TD in the same season. Kennedy had 3 rushing, 1 passing and 1 receiving TD during the 1992 season. Rogers has 2 rushing, 1 passing and 3 receiving.

#### Hokies tied school record for most consecuitve quarters scoring in ACC game

- Before being held to no poins in the third quarter at Duke (11/5), Tech had scored in a school record-tying 12 straight ACC quarters (single season, non-OT) which starter during the third quarter at Syracuse (10/15) and ran through the second quarter against the Blue Devils.
- The record was first set at 12 straight during the 2005 season when the Hokies scored in every quarter from the first quarter at NC State (9/4) to the fourth quarter vs. Georgia Tech (9/24).

#### Offensive line brought back quartet with experience

- Not since the Hokies returned 93 starts on the offensive line for the start of the 2011 season had Tech seen so much experience coming back up front.
- Led by RT Jonathan McLaughlin, who had 35 career starts entering the season, the Hokies returned 90 career starts, just one of 19 teams in the NCAA with that many. Only North Carolina (131) had more career starts on the OL than the Hokies among ACC teams.
- McLaughlin started in every game he played, while offensive lineman Augie Conte returned with 23 career starts. Linemen Wyatt Teller (18), Eric Gallo (13) and Kyle Chung (1) also owned starts.
- In 2011, Blake DeChristopher (37), Jaymes Brooks (28), Greg Nosal (14) and Andrew Lanier (14), along with Andrew Miller, helped Tech register 186.9 yards rushing per game, 226.1 yards passing per game and allowed just 17 sacks during an 11-3 season and an ACC Championship game appearance.
- October 12, the Foundation for Teamwork announced its midseason Joe Moore Award Honor Roll, which identifies notable performances by offensive line units in games played through October 8 and the Hokies' line was one of 17 recognized.

# TOP 21 CONSECUTIVE SCORING TEAMS

Virginia Tech has scored in **281** straight games dating back to the 1995 season.

That is tied for the ninth-longest streak ever in the history of the NCAA by an FBS school & the sixth-longest active streak.

Sch	ool	Years	Games
1.	Michigan	1984-14	365
2.	BYU	1975-03	361
3.	Florida	1988-	359
4.	TCU	1992-	305
5.	Air Force	1992-	297
6.	Tennessee	1994-	284
7.	Ohio State^	1993-	283
8.	Texas	1980-04	282
9.	Virginia Tech	1995-	281
10.	Washington State	1984-08	280
11.	Georgia	1995-	274
12.	Washington	1981-04	271
13.	Nebraska	1996-	270
14.	Oregon	1985-07	267
15.	<b>Boise State</b>	1997-	250
16.	Georgia Tech	1997-	249
17.	Texas Tech	1997-	245
18.	Colorado	1988-08	242
19.	Oklahoma	1998-	238
20.	Kansas State	1996-15	234
21.	UCLA	1971-92	233
	Nebraska	1974-91	233

**Bold** = active streak ^ = 13 games vacated by NCAA

# TEAM RESULTS FOR QBS SINCE 1987

Over the past 30 seasons, the Hokies have seen 20 men start a game at quarterback. Below are their results, ranked by wins.

Name	Years	Record	Pct.
Taylor, Tyrod	2007-10	34-8	.810
Randall, Bryan	2002-04	26-12	.684
Thomas, Logan	2011-13	26-14	.650
Vick, Michael	1999-00	21-1	.955
Druckenmiller, Jim	1995-96	20-4	.833
DeShazo, Maurice	1992-94	19-14-1	.586
Glennon, Sean	2006-08	18-8	.692
Furrer, Will	1988-91	16-18-1	.486
Clark, Al	1997-98	12-7	.632
Vick, Marcus	2005	11-2	.846
Noel, Grant	2001-02	10-4	.714
Brewer, Michael	2014-15	11-9	.550
Evans, Jerod	2016-	9-3	.750
Sorensen, Nick	1997-98	3-1	.750
Motley, Brende	n 2015-	3-3	.500
Young, Cam	1988-89	3-3	.500
Meyer, Dave	1998-00	2-1	.667
Chapman, Erik	1987	2-9	.182
Wooten, Rodd	1989, 91	1-2	.333
Koel, Treg	1992	0-1	.000
Totals	247	-124-2	.665

# CAREER/ACTIVE STARTS CHART

	2016	Streak	Career
Alexander, A.	3	3	11
Baron, W.	12	12	20
Clark, C.	12	35	38
Edmunds, Te.	11	2	19
Edmunds, Tr.	12	13	14
Ekanem, K.	11	5	37
Facyson, B.	12	12	34
Greene, D.	-	-	1
Hill, T.	1	-	1
Huelskamp, S.	-	-	2
Mihota, V.	12	12	13
Motuapuaka, A.	12	21	27
Reynolds, M.	12	12	13
Shegog, A.	1	-	6
Stroman, G	9	-	15
Walker, R.	5	-	5
Williams, N.	7	1	17

#### **STARTED EVERY GAME IN 2016**

Seven Hokies: Baron, Clark, Tr. Edmunds, Facyson, Mihota, Motuapuaka, Reynolds

#### **LONGEST ACTIVE STREAKS**

Clark	35
Motuapuaka	21

# **DEFENSIVE SCORES**

1987 - PRESENT

90 Total TDs scored by the defense 58 pass interceptions last Andrew Motuapuaka (18 yds) vs. Furman (9/12/15)

30 fumble returns

# last Andrew Motuapuaka (70 yds) vs. Virginia (11/26/16)

2 fumble recoveries last Carl Bradley (in End Zone) at Rutgers (8/30/97)

11 Total safeties registered by the defense last vs. East Carolina (9/24/16)

# THE DEFENSE

#### The Return of #Sacksburg - they pile up against Miami and in Lane

- For the first time in three years and for just the ninth time in the past 30 seasons, the Tech defense produced at least 8.0 sacks in a game in the win over Miami (10/20).
- It was also just the third time in an ACC contest they had 8.0 sacks in a game, with the other two times vs. Pittsburgh (10/12/13) and vs. Duke (9/16/06).
- The most sacks the team has notched in a single game over the last 30 seasons was 9.0 at Pittsburgh (10/30/99), Tech's last win (30-17) in the Steel City before its 39-36 win (10/27).
- Adding that effort to a 6.0-sack effort against East Carolina (9/24) and five games at home with at least one, Tech recorded 17.0 of its 26.0 sacks this season in Lane Stadium.

#### Four Hokies with at 10.0 tackles vs. Georgia Tech, first time since 2003

- In their loss to Georgia Tech (11/12), the Hokies had four players LB Andrew Motuapuaka (14), LB Tremaine Edmunds (12), DT Woody Baron (10) and DE Vinny Mihota (10) with double figures in tackles in the same game for the first time since vs. Boston College (11/22/03) with Mikal Baaqee (15), Brandon Manning (14), DeAngelo Hall (13), Vegas Robinson (12) and Michael Crawford (12).
- For Baron and Mihota, it was a season and career high, while Baron added 3.0 TFLs to help him to his team-high 17.5 for the season and 26.5 for his career.
- Motuapuaka, who leads the team 102 tackles, added a team-high 11 at Notre Dame (11/19), which now gives him nine games this season and 20 games in his career with at least seven tackles and he has four games this season and 10 games in his career with at least 10.

#### Eight Hokies with at least five tackles at Duke, four notch career highs

- In their win at Duke (11/5), a total of eight Hokies registered at least five tackles, led by Terrell Edmund's career-high 14 the third-highest total for a Tech player this season while his brother Tremaine Edmunds notched 10.
- Woody Baron had nine, Chuck Clark and Andrew Motuapuaka each tallied eight. Mook Reynolds had seven, Trevon Hill had a career high six and Brandon Facyson tied his career high with five tackles.

#### Two Hokies get first career starts, Baron steps up for injured starters

- In the Miami win (10/20), the Hokies needed to use a different starting 11 for the first time in 2016, due to injuries to DE Ken Ekanem and DT Nigel Williams. RDE Trevon Hill and NT Ricky Walker notched their first career starts for Tech while NT Woody Baron moved over to the DT position for the first time this season and all turned in career performances.
  - Hill had five tackles including 1.5 sacks and Walker added three tackles and a half sack.
- It was the senior Baron, though, that turned a historic performance up front, tying for the most tackles-for-loss (4.5) for a single Hokie player in a single game in the last 30 years. He matched Barry Booker's effort at Virginia (11/24/07).
- He set a then career high with six total tackles, while his 24 TFL yards was the sixth most for a player in a single game in the same span.

#### **Hokies pitch shutout against Boston College**

- For the first time since the Hokies' game against Bowling Green (9/22/12), Bud Foster's defense shut out an opponent, when Tech registered the 49-0 victory against Boston College (9/17) in the team's ACC opener at Lane Stadium.
- The shutout, the 31st for Tech in the Foster era, also marked the first blanking of an ACC opponent since the team's 38-0 win at Virginia (11/26/11) and the first home shutout win over an ACC team since a 17-0 win over Virginia (11/25/06).
- The defense helped Tech register a 49-point win, which was the largest by the Hokies in an ACC game since a 45-point win at Duke (45-0, 9/10/05) and a 44-point win at home vs. Georgia Tech (51-7, 9/24/05). It tied the largest ever win in an ACC game at 49 points in the Hokies' 55-6 win over Maryland (11/18/04).

#### Defense features plenty of experience on the first team

- Led by DE Ken Ekanem (entering season with 26 consecutive starts) and S Chuck Clark (23 straight starts), the defense had a combined 15 Hokies returning that had 142 combined starts under their belts and included 126 for the players listed at first string.
  - The Hokies had a total of five players with at least 10-plus starts on the field to start the Liberty

2016 Starters Game By Game											
Opponent	RDE	NT	DT	LDE	WHIP	MLB	LOLB	RCB	FS	ROV	LCB
Liberty	Ekanem	Baron	Williams	Mihota	Reynolds	Motuapuaka	Tr. Edmunds	Stroman	Clark	Te. Edmunds	Facyson
Tennessee	Ekanem	Baron	Williams	Mihota	Reynolds	Motuapuaka	Tr. Edmunds	Stroman	Clark	Te. Edmunds	Facyson
B. College	Ekanem	Baron	Williams	Mihota	Reynolds	Motuapuaka	Tr. Edmunds	Stroman	Clark	Te. Edmunds	Facyson
E. Carolina	Ekanem	Baron	Williams	Mihota	Reynolds	Motuapuaka	Tr. Edmunds	Stroman	Clark	Te. Edmunds	Facyson
N. Carolina	Ekanem	Baron	Williams	Mihota	Reynolds	Motuapuaka	Tr. Edmunds	Stroman	Clark	Te. Edmunds	Facyson
Syracuse	Ekanem	Baron	Williams	Mihota	Reynolds	Motuapuaka	Tr. Edmunds	Stroman	Clark	Te. Edmunds	Facyson
Miami	Hill	Walker	Baron	Mihota	Reynolds	Motuapuaka	Tr. Edmunds	Stroman	Clark	Te. Edmunds	Facyson
Pitt	Ekanem	Walker	Baron	Mihota	Reynolds	Motuapuaka	Tr. Edmunds	Stroman	Clark	Te. Edmunds	Facyson
Duke	Ekanem	Walker	Baron	Mihota	Reynolds	Motuapuaka	Tr. Edmunds	Stroman	Clark	Te. Edmunds	Facyson
G. Tech	Ekanem	Walker	Baron	Mihota	Shegog	Motuapuaka	Tr. Edmunds	Alexander	Clark	Reynolds	Facyson
Notre Dame	Ekanem	Walker	Baron	Mihota	Reynolds	Motuapuaka	Tr. Edmunds	Alexander	Clark	Te. Edmunds	Facyson
Virginia	Ekanem	Baron	Williams	Mihota	Reynolds	Motuapuaka	Tr. Edmunds	Alexander	Clark	Te. Edmunds	Facyson
Clameon											-

game, which included cornerback Brandon Facyson (22), linebacker Andrew Motuapuaka (15) and tackle Nigel Williams (10).

• Tech started the same 11 men through the first six games until the Miami contest (10/20).

#### Stroman back to defense full time, picks off two in opener

- During the 2014 Military Bowl, DB Greg Stroman worked for the first time on the offensive side of the ball, rushing twice for four yards and catching one pass for six.
- Last season, he was used occasionally on offense and actually started one game NC State (10/9/15) as a wide receiver. He rushed seven times last year for 12 yards.
- For the 2016 campaign, Stroman is now solely a DB, making a start in the season opener and doubled his output for career INTs as he entered the game with two picks.
- He became the first Hokie since Brandon Facyson at East Carolina (9/14/13) to pick off two passes in the game with his effort in the season opener.

#### Stroman and Alexander are individual streak stoppers

- Stroman has a total of three INTs this season, five in his career, getting his third at UNC (10/8) while also ending UNC's Mitch Trubisky's streak of 243 straight pass attempts without a pick and UNC's interception streak for the season, which reached 185 pass attempts.
- DB Adonis Alexander, who had four INTs last year as a freshman and has one this year a second quarter pick against Boston College (9/18) sealed Tech's win over NC State last season (10/9/15) by ending Wolfpack quarterback Jacoby Brissett's streak of 241 straight passes without an interception with a pick in the fourth quarter.

#### Clark and Edmunds are tackling machines

- For the first time since the Hokies joined the ACC, a DB reached the century mark for total tackles. In 2015, S Chuck Clark recorded 107, highlighted by his 16 straight games with at least five and his four games a year ago with at least 10 (five for his career).
- In the last 38 games, Clark has notched at least five tackles 28 times, at least seven 21 times and has six games with at least 10, including a season-high 11 against ECU (9/24).
- LB Tremaine Edmunds had notched five straight games with at least seven tackles before the Pitt game (10/27) and led the team at Syracuse (10/15) with 16, and vs. Miami (10/20) with 10. He had 10 more at Duke (11/5) and has four 10+ tackle games this season.
- In fact, his 16.0 tackles against the Orange is tied for the second-most ever in an ACC game behind Jack Tyler (9/3/12) and Chase Williams (9/20/14), who each had 17 against Georgia Tech in Lane Stadium.
- Lastly, Edmunds has etched his name in the Tech record books, as he has now registered a TFL in 13 straight games. His streak started in the bowl game vs. Tulsa (12/26/15) and is current entering today's game. The previous record was held by Jason Worilds at 12 straight (9/13/08 to 9/5/09).

# Motuapuaka and Stroman are in rare company

• LB Andrew Motuapuaka and CB Greg Stroman have each scored three or more TDs in their Tech careers either on defense or special teams.

Below is where they rank since 1987.

DeAngelo Hall
 Macho Harris
 Marho Harris
 (4 INT/1 KOR)
 Andrew Motuapuaka
 André Davis
 Greg Stroman
 Tied with five others
 (5 PR/1 FR/1 INT)
 (4 INT/3 FR)
 (4 PR)
 (4 PR)
 (3 (1 FR/2 PR)

LUNCH PAIL D





The famed Virginia Tech Lunch Pail has come to symbolize the blue-collar approach of the Hokies' defense under longtime defensive coordinator Bud Foster.



In 1995, Foster served as co-defensive coordinator with Rod Sharpless, whose mother-in-law found the original Lunch Pail in Mercerville, New Jersey. The pail once belonged to a coal miner and after a record-setting defensive season, the Lunch Pail became an iconic part of Hokies' lore.



The Pail travels wherever the Hokies go and its care is only entrusted to a defensive leader.



Before the start of every season, a signed mission statement from the defense is placed in The Pail. Then every week, unit goals, team goals and keys to success are placed in The Pail, plus the turf from any road victories.



Since 2007, The Pail has also contained the names of the 32 fallen Hokies taken in the April 16 tragedy.



Corey Moore – whose jersey No. 56 is retired by Tech – is the only player who has ever earned lifetime possession of an incarnation of The Pail from Foster.

# LONGEST TENURED FBS ASSISTANTS

**ACTIVE and CONTINUOUS** 

Only nine assistant coaches in the country have been at their schools since 1996, and Virginia Tech has two of them.

- 1. 1983 Gary Campbell Oregon RB
- 2. 1987 \*Bud Foster Virginia Tech Assoc. HC, DC
- 3. 1993 Jerry Brown Northwestern Asst. HC, DB

1993 Don Pellum - Oregon LB

 1994 Odell Haggins - Florida State Assoc. HC, DT

1994 Mo Latimore - Kansas State DL

7. 1996 Charley Wiles - Virginia Tech DL

1996 Andy Hill - Missouri Assoc, HC, WR

1996 Dale Pehrson - Navy DC, DL

\* - Tech's Foster, who became the Hokies' defensive coordinator in 1995, is also the nation's longest-tenured DC. Ohio State's Luke Fickell is the second-longest, taking over the Buckeyes' DC duties in 2005.

courtesy of CoachingSearch.com's Chris Vannini

# TECH AMONG FBS LEADERS

1996 - PRESENT

Rank	Category	No.
1st	Sacks	775.0
1st	Sack Yards	-5,340
1st	Interceptions	356
1st	INT Pct.	4.4
1st	Third-Down Pct.	31.4
1st	Completion Pct.	50.4
1st	Pass Defense	187.7 ypg
2nd	INT Return TDs	44
2nd	Passer Rating	105.9
2nd	TD/INT Ratio	0.77
3rd	Total Defense	304.4 ypg
3rd	Takeaways	572
6th	Rush Defense	116.7 ypg

# THE LUNCH PAIL D

BY THE NUMBERS UNDER FOSTER

- 93-1 when holding foes to 10 points or fewer
- 68 defensive TDs
- 48 different Hokies have scored defensive TDs
- 40 players selected in NFL Draft
- 41 games with three or more INTs
- 31 shutouts
- 9 players drafted in first or second rounds
- 3 players earned Super Bowl rings LB Cornell Brown, S Pierson Prioleau, S Kam Chancellor
- 3 Pro Bowlers S Kam Chancellor, CB Brandon Flowers, CB DeAngelo Hall

# CAREER/ACTIVE STARTS CHART

	2016	Streak	Career
Bynum (H)	12	12	12
Ludwig (P)	12	12	12
Slye, J. (PK/KO)	12	38	38
Taylor, C. (LS)	12	14	14

#### **STARTED EVERY GAME IN 2016**

Four Hokies: Bynum, Ludwig, Slye, Taylor.

#### **LONGEST ACTIVE STREAKS**

Slye

38

# SPECIAL TEAM SCORES

1987 - PRESENT

57 Total TDs scored by special teams

21 punt returns

# last Greg Stroman (87 yds) vs. East Carolina (9/24/16)

20 blocked punts last Anthony Shegog (19 yds) at Purdue (9/19/15)

9 kickoff returns last Demitri Knowles (93 yds) at North Carolina (10/6/12)

5 blocked field goals

# last Adonis Alexander (75 yds) at Duke (11/5/16)

1 fumble recovery last Tee Butler (in End Zone) vs. Syracuse (10/16/99)

1 fumble return last Andrew Motuapuaka (on KO)

vs. Western Michigan (9/27/14)
11 Total safeties resulted on special teams
last vs. Liberty (9/3/16)

# **BLOCK PARTY**

- Over the past 30 seasons, Tech special teams have blocked 68 punts, 44 field goal attempts and 28 point-after attempts for a total of 140 in 373 games approx. 1 every 2.66 games.
- Tech has blocked three FGAs this year, the most since the team blocked three during the 2004 season.
- The four total blocks this season (includes a punt) marks the most since 2008, when the Hokies had five blocks which included 2 PATs, 2 FGAs and 1 punt.
- In Tech's win vs. East Carolina (9/24), the Hokies blocked both a FGA and a punt, which had last happened vs. Marshall (9/21/13).
- Credited with the block on the 26-yard FGA was DT Tim Settle, while WR Cam Phillips was the player who blocked the punt.
- At Syracuse (10/15), Vinny Mihota blocked a 53-yard FGA in the second quarter for the Hokies' second blocked FGA this season.
- Greg Stroman notched the 30-yard FGA block at Duke (11/5) that was returned for a TD by Adonis Alexander.

# **SPECIAL TEAMS**

#### Beamer's retired No. 25 makes a return to the field

- Head coach Justin Fuente and the Hokies will pay homage to Frank Beamer and Virginia Tech's legacy of excellence on special teams this season by selecting a special teams player of the week who will wear No. 25.
- "Thanks to Coach Beamer, his assistants and many talented student-athletes, Virginia Tech has become synonymous with special teams success," Fuente said.
- With Coach Beamer's blessing, his retired No. 25 will be worn by a player who exemplifies the role special teams played during Virginia Tech's rise to national prominence.
- "I'm so very humbled by this thoughtful gesture by Coach Fuente," Beamer said. "I'm grateful that he reached out for my blessing to use the number 25 in this way.
- "I'm really honored that a member of the special teams will get to wear my old number every week. Of course, it's not just a recognition of me, it's about all those coaches and kids who made special teams part of our identity at Virginia Tech."

"25" Game By Game								
Opponent	Honoree							
Liberty	FB Steven Peoples							
Tennessee	LB Sean Huelskamp							
B. College	DT Tim Settle							
E. Carolina	DB Greg Stroman							
N. Carolina	WR Cam Phillips							
Syracuse	K Joey Slye							
Miami	WHIP Anthony Shegog							
Pitt	WR Divine Deablo							
Duke	S Chuck Clark							
Ga. Tech	CB Adonis Alexander							
Notre Dame	WR C.J. Carroll							
Virginia	RB Sam Rogers							
Clemson								
Bowl opp.								

#### Stroman takes punt to the house in win over ECU, joins Motuapuaka

- Greg Stroman's 87-yard punt return for a TD vs. East Carolina (9/24) was tied for the third-longest in school history and was the second longest in Lane Stadium. It's also the second longest in the nation this year FSU's Jesus Wilson had an 89-yard return.
- It was Stroman's second career punt return for a TD and his third career defensive or special teams TD. He is now one of 10 Hokies (since 1987) to have three or more defensive or special teams TDs in a Tech career (see chart last page).

### Stroman 1 of 4 players in the nation with 200+ punt, 400+ kickoff return yards

- Despite missing three games, Greg Stroman is one of five players nationally with over 200 punt return and 400 kickoff return yards he has 221 punt return yards and 460 kick return yards.
- The only other players that can claim that are Arizona State's Tim White (254, 709), USC's Adoree'
   Jackson (302, 671), Iowa's Desmond King (245, 680) and Pitt's Quadree Henderson (250, 871).

### Stroman climbing charts for punt returners

- Stroman is third all-time in the school's record book for career punt returns with 92 and his 711 return yards rank him eighth.
- In Tech's history, only two men have ever returned more than 100 punts, John Ludlow (136, 1979-82) and Eddie Royal (111, 2004-07), while Royal is the only man to go over 900 yards in punt returns finishing his career with 1,296 punt return yards.

#### Slye's six FGs, 21 points puts him in ACC, school record books

- In the Hokies' win at Pittsburgh, K Joey Slye connected on a career-high six FG attempts and also made three extra points, giving him 21 points in the 39-36 victory.
- The 21 points broke the school record for most points in a game by kicking set by Mickey Thomas with 18 vs. Vanderbilt (11/4/89).
- The six FGs made tied a single game record for makes at Tech set by Thomas with six in that Vanderbilt game and in the ACC now done five times. The last player to do it was Clemson's Richard Jackson vs. Boston College (9/19/09).
- Slye has made at least two FGs in a game five times this year, 19 times in his career; three in a game twice this year, nine times in career; and four-plus in a game once this year, three times in career.

#### Slye moving up all-time schools lists in field goals made and scoring

- Last season, Tech kicker Joey Slye was 23 of 30 on field goal attempts, and in his career is now 63 of 84. His 23 makes in 2015 tied the school record set by Dustin Keys in 2008. The junior is five shy of Shayne Graham's school record of 68, currently ranking second.
  - On Tech's all-time scoring list, Slye is third with 311 points and second among kickers.

Tech Career FG Leaders	Tech (	areer Sco	ring Leaders	· ·	
Name	Years	FGs	Name, pos.	Years	Pts
1. Shayne Graham	1996-99	68	1. Shayne Graham, K	1996-99	371
2. Joey Slye	2014-	63	2. Lee Suggs, RB	1999-02	336
3. Brandon Pace	2003-06	58	3. Joey Slye, K	2014-	311
4. Chris Kinzer	1985-88	47	4. Brandon Pace, K	2003-06	310
5. Cody Journell	2010-13	44	<ol><li>Carter Warley, K</li></ol>	2000-03	307

#### Slye almost automatic inside 40 yards, is perfect from inside 30

- In his career, Joey Slye is 45 of 49 (91.8 percent) from inside 40 yards and had made 24 straight dating back to a 37-yard attempt at East Carolina (9/26/15) before his only miss this season from that distance 34 yards at Duke (11/5). He is a perfect 24 for 24 in his career from inside of 30 yards.
- Of note, Slye's career long is 49 yards, and so has never made a kick over 50 (missed all eight attempts). Inside of 50 yards, Slye is 63 of 76 (82.9 percent) from inside 50.

#### Alexander scores first Tech TD on blocked FG return

- At Duke (11/5), Adonis Alexander scooped up a blocked 30-yard FGA by AJ Reed, which was blocked by Greg Stroman, and raced 75-yards for a TD his first career touchdown at Tech
- It was Tech's first FG block return for a TD since D.J. Parker (78 yards) vs. Georgia Tech (9/24/05) and fifth in last 30 seasons. It was also Tech's fourth blocked kick of the season (see "Block Party" left).

# LAST MEETING

# VIRGINIA TECH 14 CLEMSON

<u>17</u>

#### MEMORIAL STADIUM - CLEMSON, S.C. - OCTOBER 20, 2012 - ATTENDANCE: 83,338

Virginia Tech got off to a fast start and its defense played well for most of the game, but three first-half turnovers allowed the Clemson Tigers to get back in the game and they went on to knock off the Hokies 38-17 in an ACC game played Saturday afternoon. With the loss, the Hokies fell to 4-4, 2-2 in ACC play. Clemson, ranked 14th nationally going into the game, moved to 6-1 overall, 3-1 in the league and knocked off the Hokies for the third straight time.

"I think, in the end, it gets down to four or five or six plays," Tech coach Frank Beamer said. "A couple we didn't make, and then a couple, they got points off of or field position off of. The effort was great all the way around. I think we played hard ... We've played good football at times and inconsistent football at times. We're still looking for that consistent football team. We just need to put our heads down and keep working."

Tech grabbed a quick 7-0 lead, scoring on a 29-yard touchdown pass from quarterback Logan Thomas to receiver Corey Fuller on its first possession of the game. But turnovers allowed Clemson to take a lead that the Tigers never would relinquish.

The Hokies led 7-3 early in the second quarter and were set to get the ball after Tech's defense had stopped Clemson's high-powered offense on three straight downs. The Tigers punted the ball, but the punt touched Tech's Christian Reeves, and the Tigers' Tony Steward recovered at the Tech 26. That led to a 1-yard touchdown run by Clemson quarterback Tajh Boyd with 9:29 left in the first half that gave the Tigers a 10-7 lead.

Thomas then made a mistake for the Hokies three minutes later. Clemson's Jonathan Meeks intercepted a Thomas pass that floated a little high, and he returned it 74 yards for a touchdown that gave the Tigers a 17-7 lead with 3:46 left in the first half.

"The ball just came out of my hand bad," Thomas said. "It just slipped out. The back end got up and it floated. I knew it right away [that the pass would be intercepted]."

The Hokies cut the lead to 17-10 at halftime on a 40-yard field goal by Cody Journell, but Clemson put the game away with two touchdowns in the third quarter – one on a 12-yard run by Andre Ellington and one on a 37-yard pass from Boyd to DeAndre Hopkins – as the Hokies' offense sputtered in the third. Tech had just 30 yards of offense in the third and missed a golden scoring opportunity when Thomas overthrew a wide-open Dyrell Roberts for what would have been a touchdown.

The Hokies actually out-gained Clemson 406-295 for the game, and the Hokies held the advantage in time of possession (33:57-26:03). Tech also sacked Boyd five times and intercepted him once. But the Hokies' four turnovers put them at a disadvantage way too often and were the difference in the game.

"We did everything we wanted to on offense pretty much the whole game," Thomas said. "I thought we had a great statistical day. We were able to move the ball, but it didn't equate to points because of turnovers. It wasn't that we couldn't score points. It was that we didn't.".

SCORING	1	2	3	4		F
Virginia Tech	7	3	0	7	-	17
Clemson	3	14	14	7	-	38

VT (10:28 - 1st) - Fuller pass from Thomas (Journell kick)

CU (:00 - 1st) - Catanzaro 27 FG

**CU (9:29 - 2nd)** - Boyd 1 run (Catanzaro kick)

CU (3:46 - 2nd) - Meeks 74 interception return (Catanzaro kick)

VT (:03 - 2nd) - Journell 40 FG

CU (4:30 - 3rd) - Ellington 12 run (Catanzaro kick)

CU (:05 - 3rd) - Hopkins 37 pass from Boyd (Catanzaro kick)

VT (9:52 - 4th) - Thomas 19 run (Journell kick)

CU (1:33 - 4th) - Boyd 1 run (Catanzaro kick)

CO (1:33 - 4th) - Boyd Trun (Catanzaro kick)							
TEAM STATS	VT	CU					
First downs	23	15					
Rushing yds.	49-199	45-135					
Passing yds.	207	160					
Return yds.	71	170					
Passes	15-29-3	12-21-1					
Punts-avg.	5-34.2	7-33.4					
Fumbles-lost	4-1	2-0					
Penalties-yds.	3-21	4-39					
Time of poss.	33:57	26:03					

### **INDIVIDUAL STATS**

**Rushing -** VT: Thomas 21-99, Gregory 5-29, Scales 4-27, Coleman 12-19, Holmes 5-18, Roberts 1-17, Knowles 1-(-10); CU: Ellington 19-96, Boyd 20-27, Howard 1-11, McDowell 2-2, Watkins 3-(-1)..

**Passing -** VT: Thomas 15-28-2 207, Davis 0-1-1 0; CU: Boyd 12-21-1 160. **Receiving -** VT: Davis 6-58, Fuller 4-96, Roberts 2-46, Holmes 1-6, Knowles 1-4, Coleman 1-(-3); Watkins 8-84, Hopkins 3-68, Ellington 1-8.

# FOOTBALL HISTORY

All-Time Tech Record (1892-present;	123 seasons)
Overall	.728*-460-46
Conference	
In Blacksburg	375-112-13
Behind Lane Hall (1892)	1-0-0
Sheib Field (1894-1901)	13-1-0
Gibboney Field (1902-08)	19-2-0
Miles Field (1909-25)	60-3-3
Miles Stadium (1926-64)	67-25-4
Lane Stadium (1965-; 52nd seaso	on) 215-81-6
	004 045 44
On the road	
Neutral sites	
Televised games	
Overtime games	
When ranked	
Opponent ranked	52-87-1
Both teams ranked	34-25
VT ranked higher	22-11
Opponent ranked highed includes forfeit by Temple during 1986 season	12-14

	<u>iecn</u>	Opponent
Total points scored (Ave.)	25,361 (21)	17,678 (14)
Most Points Scored	99 (1919)	77 (1973)
Shutouts By (last)	247 (2016)	144 (1995)
Largest Margin of Victory	99 (1919)	71 (1973)
Smallest Margin of Victory	1 (2014)	1 (2004)

# TECH IN OVERTIME (6-6)

<u>Date</u>	Opponent	<u>Tech</u>	Opp	Result	<u>In</u>
9/19/98	at Miami	27	20	W	OT
11/9/02	at Syracuse	42	50	L	3OT
11/15/03	at Temple	24	23	W	OT
1/3/12	vs. Michigan	20	23	L	OT
9/3/12	Georgia Tech	20	17	W	OT
11/17/12	at Boston College	30	23	W	OT
12/28/12	vs. Rutgers	13	10	W	OT
9/21/13	Marshall	29	21	W	3OT
11/16/13	Maryland	24	27	L	OT
11/22/14	at Wake Forest	3	6	L	2OT
10/24/15	Duke	43	45	L	4OT
11/21/15	North Carolina	27	30	L	OT

# WHAT IS A HOKIE?

That's the most frequently asked question regarding Virginia Tech athletics. The answer leads back to 1896 when Virginia Agricultural and Mechanical College changed its name to Virginia Polytechnic Institute. With the change came the necessity for writing a new cheer and a contest for such a purpose was held by the student body. Senior O.M. Stull won first prize for his "Old Hokie" yell which still is used today.

Later, when asked if "Hokie" had any special meaning, Stull explained the words he used had no hidden or symbolic meaning, but had been thought up in an effort to get attention. Hokie soon became a nickname for all Tech teams and for those people loyal to Tech athletics. Following is the "Old Hokie" yell in its original form:

Hoki, Hoki, Hoki Hy! Tech! Tech! V.P.I.! Sola-Rex Sola-Rah Polytech-Vir-gin-i-a!! Rae, Ri, V.P.I.

# Tech returns to the national rankings - was in Top 20 in College Football Playoff rankings

- During its 23 straight bowl appearances streak, last season was the only time the Hokies were never ranked in the AP Top 25 poll at any point during the season.
  - The Hokies not only returned to the Top 25 this season in the AP rankings, but were also among the top 20 in the CFP rankings.
- The last time Tech was ranked this late in a season (in the month of November or later) was 2011, when the Hokies rose to No. 5 in the AP rankings and played in the ACC Championship game against Clemson and earned a spot in a BCS Bowl the Sugar.

	Pre	2	3	4	5	6	7	8	9	10	11	12	13	14	15	F	
AP	-	-	-	RV	RV	25	17	RV	25	23	18	RV	RV	19			
Coache	es -	-	-	-	RV	RV	19	RV	25	21	22	RV	RV	18			
CFP	-	-	-	-	-	-	-	-	-	19	14	-	-				

#### The Tech Record Book Watch

- Jerod Evans is having one of the best seasons ever for a quarterback at the school. He is either currently leading or approaching the top five best marks ever for a single season in many categories.
  - Check out the categories and where he currently stands below, along with where the team stands in many of those same categories

	-9	
Passing Stats		
Quarterback	Season	Comp.
<ol> <li>Michael Brewer</li> </ol>	2014	262
2. Logan Thomas	2012	234
<ol><li>Don Strock</li></ol>	1972	228
4. Logan Thomas	2013	227
5. Jerod Evans	2016	226
6. Logan Thomas	2011	220
Quarterback	Season	Att.
1. Michael Brewer	2014	441
2. Logan Thomas	2012	429
3. Don Strock	1972	427
4. Logan Thomas	2013	402
5. Logan Thomas	2011	391
Jerod Evans	2016	354
Quarterback	Season	Yds.
1. Don Strock	1972	3,243
2. Jerod Evans	2016	3,039
3. Logan Thomas	2011	3,013
4. Logan Thomas	2012	2,976
5. Logan Thomas	2013	2,907
6. Tyrod Taylor	2010	2,743
o. Tyrod Taylor	2010	2,740
Quarterback	Season	TDs
1. Jerod Evans	2016	26
<ol><li>Tyrod Taylor</li></ol>	2010	24
<ol><li>Maurice DeShazo</li></ol>	1993	22
<ol><li>Bryan Randall</li></ol>	2004	21
<ol><li>Will Furrer</li></ol>	1990	19
Logan Thomas	2011	19
Quarterback	Season	Pct.
1. Jerod Evans	2016	63.8
2. Bryan Randall	2002	63.7
3. Marcus Vick	2005	61.2
4. Bryan Randall	2003	61.2
5. Sean Glennon	2007	60.9
Rushing Stats  Quarterback	Season	Att.
1. Logan Thomas	2012	174
Bryan Randall	2002	171
3. Logan Thomas	2013	162
4. Jerod Evans	2016	161
5. Bob Schweickert	1963	155
	2011	153
6. Logan Thomas	2011	103
Quarterback	Season	Yds.
1. Bob Schweickert	1963	839
2. Tyrod Taylor	2008	738
3. Jerod Evans	2016	713
4. Tyrod Taylor	2010	659

ons ever for a quarterba	ck at the s	chool. He is
categories.		
rrently stands below, alc	ng with w	here the tea
,	Ü	
Total Yards		
Quarterback	Season	Yds.
1. Jerod Evans	2016	3,752
<ol><li>Logan Thomas</li></ol>	2012	3,500
<ol><li>Logan Thomas</li></ol>	2011	3,482
<ol><li>Tyrod Taylor</li></ol>	2010	3,402
<ol><li>Logan Thomas</li></ol>	2013	3,251
6. Don Strock	1972	3,170
Total Touchdowns		
Quarterback	Season	TDs (P/R)
1. Jerod Evans	2016	34 (26/8)
2. Logan Thomas	2011	30 (19/11)
3. Tyrod Taylor	2010	29 (24/5)
4. Logan Thomas	2012	27 (18/9)
5. Maurice DeShazo	1993	25 (22/3)
o. Maarioo Booriazo	1000	20 (22/0)
TD/INT Ratio		
Quarterback	Season	Ratio
1. Jerod Evans	2016	5.20
<ol><li>Tyrod Taylor</li></ol>	2010	4.80
<ol><li>Jim Drunkenmiller</li></ol>	1996	3.40
4. Al Clark	1997	3.33
<ol><li>Maurice DeShazo</li></ol>	1993	3.14
Most Vords nor Att		
Most Yards per Att.	C	Vd- / 844
Quarterback	Season	Yds/Att.
1. Tyrod Taylor	2009	9.51
2. Maurice DeShazo	1993	9.04
3. Tyrod Taylor	2010	8.71
4. Bryan Randall	2002	8.60
5. Jerod Evans	2016	8.58
Touchdown Percentage	e	
Quarterback	Season	TD%
<ol> <li>Frank Eastman</li> </ol>	1959	14.7
<ol><li>Maurice DeShazo</li></ol>	1993	9.6
<ol><li>Tyrod Taylor</li></ol>	2010	7.6
4. Jerod Evans	2016	7.3
Steve Casey	1980	7.3
Interception Percentag		INITO
Quarterback	Season	INT%
1. Jerod Evans	2016	1.4
2. Al Clark	1997	1.6
<ol><li>Tyrod Taylor</li></ol>	2010	1.6
<ol><li>Jim Drunkenmiller</li></ol>	1996	2.0
<ol><li>Tyrod Taylor</li></ol>	2009	2.1
Interceptionless Streak	(	
Quarterback	Season	Streak
1. Sean Glennon	2007	149
Michael Brewer	2014	134
3. Tyrod Taylor	2010	125
5. Tyrou raylor	2010	110

Team Single-Seaso Season	on Records Passing Atts.
1. 2014	456
2. 1972	440
3. 2012	437
4. 2013	432
5. 2011	405
2016	379
2010	0/3
Season	Passing Comp
1. 2014	271
2. 2013	243
2011	243
4. 2016	236
5. 1972	233
Season	Passing Yds.
1. 1972	3,348
2. 2011	3,166
3. 2016	,
	3,133
4. 2013	3,071
5. 2012	3,002
Season	Total Offense
1. 2011	5,782
2. 2010	5,632
3. 2016	5,435
4. 2003	5,223
5. 2002	5,203
C	Total Diama
Season	Total Plays
1. 2011	995
2. 2014	963
3. 2012	944
4. 2015	939
2007	939
2016	938
Season	Passing TDs
1. 2016	28
2. 4x, last 2015	24
Season	Total Plays
1. 2003	61
2000	61
3. 2010	59
4. 1999	57
5. 2002	56
2016	<b>51</b>
C	Takal Delet
Season	Total Points
1. 2010	474
2. 2003	460
3. 1999	455
4. 2000	443
5. 2005	440
2016	420

119

118\*

2011

2016

617

585

4. Logan Thomas

5. Jerod Evans

2000

1999

5. Michael Vick

6. Michael Vick

#### Hokies top team over past 18 years in Rivalry Games

- Over the past 18 seasons (since 1999), Virginia Tech has dominated its in-state FBS rival like no other major program, which includes its 52-10 victory this season (11/26).
- While not an exhaustive list, here is a look at how the Hokies 17-1 record vs. UVA stacks up over the past 18 years against some of the other notable national in-state rivalries.

	RECORD	TEAM	RIVAL	RIVALRY/TROPHY	<b>CURRENT WIN STREAK</b>	TEAM	
1.	17-1 (.944)	Virginia Tech	Virginia	Commonwealth Cup	13 Games	Virginia Tech	
2.	14-4 (.778)	USC	UCLA	Victory Bell	2 Games	USC	
3.	13-4 (.765)	Oklahoma	Oklahoma St.	Bedlam	1 Game	Oklahoma	
4.	13-5 (.722)	Washington	Washington St.	Apple Cup	4 Games	Washington	
5.	12-6 (.667)	Oregon	Oregon State	Civil War	1 Game	Oregon State	
6.	11-7 (.611)	Clemson	South Carolina	The Palmetto Bowl	3 Games	Clemson	
	11-7 (.611)	Stanford	California	Big Game	7 Games	Stanford	
8.	11-8 (.579)	Florida State	Miami	(includes a bowl game)	7 Games	Florida State	
9.	10-8 (.556)	Florida State	Florida	Sunshine Showdown	4 Games	Florida State	
10.	9-9 (.500)	Alabama	Auburn	Iron Bowl	3 Games	Alabama	
	9-9 (.500)	Michigan	Michigan St.	Paul Bunyan	1 Game	Michigan	
	9-9 (.500)	Miss. State	Ole Miss	Egg Bowl	1 Game	Miss. State	

# Hokies tie for second-largest comeback by points over past 30 years

- Twice in its game at Notre Dame (11/19), the Hokies faced a 17-point deficit, with the second one at 24-7 with 6:00 left in the second quarter tied for the second-largest deficit overcome for a victory in the program's past 30 years.
- Tech trailed by 20 in the first quarter in a game vs. Duke (10/13/12) and came back for a 41-20 victory for the largest ever comeback.
- The only other time the Hokies trailed by 17 points and earned a win was at NC State (10/2/10), trailing17-0 early in the second quarter before pulling out a 41-30 win.
- Tech has trailed by 10 or more points at any point in a game and came back to get a win just 26 times since 1987.

#### Comebacks of 10 points or more since 1987

SEASON	OPPONENT	DEFICIT	SCORE	QTR	CLOCK	FINAL SCORE
1989	at NC State	10	0-10	1	5:03	25-23
1990	at East Carolina	14	0-14	1	3:21	24-23
1994	at Southern Miss	14	0-14	1	5:01	24-14
1995	at Virginia	15	14-29	3	10:51	36-29
1995	vs. Texas	10	0-10	2	13:19	28-10
1997	Miami	10	3-13	1	0:36	27-25
1998	at Miami	10	3-13	2	6:32	27-20 (OT)
1999	Miami	10	0-10	1	4:35	43-10
2000	at Syracuse	14	0-14	1	2:21	22-14
2002	vs. Air Force	10	0-10	1	7:36	20-13
2004	at Georgia Tech	14	0-14	2	9:00	34-20
2005	vs. Louisville	11	3-14	1	2:53	35-24
2005	vs. Louisville	11	13-24	4	13:37	35-24
2007	at Boston College	10	0-10	2	11:33	30-16
2008	at North Carolina	14	3-17	3	6:44	20-17
2010	East Carolina	10	0-10	1	5:42	49-27
2010	East Carolina	10	7-17	2	14:50	49-27
2010	at NC State	17	0-17	2	14:11	41-30
2010	Georgia Tech	14	0-14	1	4:44	28-21
2011	at Wake Forest	10	0-10	1	6:47	38-17
2012	Duke	20	0-20	1	3:12	41-20
2012	at Boston College	10	3-13	2	0:04	30-23 (OT)
2012	vs. Rutgers	10	0-10	1	2:38	13-10 (OT)
2013	Maryland	14	7-21	3	12:58	24-21
2014	at Duke	10	0-10	1	8:06	17-16
2015	NC State	10	0-10	2	13:56	28-13
2015	at Georgia Tech	14	0-14	1	1:00	23-21
2016	at Notre Dame	17	0-17	2	14:53	34-31
2016	at Notre Dame	17	7-24	2	6:00	34-31

Teams Under Fuente	2016	Career
Home		
Road		
Neutral		
Grass Artificial Turf		
Won Coin Toss		
Lost Coin Toss		
Fuente Teams' Record When		
Leading after the 1st quarter	6-1	22-10
Trailing after the 1st quarter	1-2 2-0	10-15
Leading at halftime		
Trailing at halftime	1-3	6-20
Tied at halftime		
Leading after 3rd quarter Trailing after 3rd quarter		
Tied after 3rd quarter	0-0	2-22
Leading with less than 2:00 to play	9-0	32-2
Trailing with less than 2:00 to play	0-3	1-23
Tied with less than 2:00 to play		
Scores first Opponent scores first		
Scores 20+ points	1-2 9-2	33-13
Opponent scores 20+ points		
Holds opponent to 20 points or less	6-0	24-2
Game is decided by 3 points or less	3-0	5-3
Game is decided by 10 points or less Fuente Teams' Record When	s0-1	6-11
Less than 150 yards rushing	0-1	5-19
150+ yards rushing	9-2	30-7
200+ yards passing		
300+ yards passing		
300+ yards total offense		
400+ yards total offense		
70+ total plays		
80+ total plays		
Fuente Teams' Record When		05.40
Allowing less than 150 yards rushing 150+ yards rushing		
200+ yards passing	3-1	12-18
300+ yards passing	2-1	9-10
300+ yards total offense		
400+ yards total offense		
500+ yards total offense		
80+ total plays		
Fuente Teams' Record When		
Committing fewer turnovers		
Committing more turnovers		
Turnovers are the same Having fewer penalty yards		
Having more penalty yards		
Penalty yards are even		
Leading time of possession		
Trailing time of possession	0-2	11-16
Fuente Teams' High & Low Water Largest halftime lead		
Largest halftime deficit		
Highest number of plays		
Lowest number of plays	68	48
Opponent highest number of plays		
Opponent lowest number of plays		
Warmest Game Temperature Coldest Game Temperature	37°	94 37°
Fuente Teams' For		
Day Games		
Night Games (5 p.m. kickoff or later)		
Games with temperatures in 50s		
Games with temperatures in 50s Games with temperatures in 60s		
Games with temperatures in 70s	4-1	10-6
danies with temperatures in 7 commis		
Games with temperatures in 90s Games with temperatures in 90s	0-1	5-4

# TAKING OVER A WINNING PROGR

Virginia Tech head coach Justin Fuente became the seventh head coach in FBS history to take over a program that had at least 23 consecutive winning seasons before taking the reins. Below is the complete list and the wins for the new coach in his first season.

<b>Years</b>	School	Prior Coaches	New Coach	Wins
36	Nebraska	Bob Devaney/Tom Osborne	Frank Solich	9
33*	Florida State	Bobby Bowden	Jimbo Fisher	10
25	Alabama	Bear Bryant	Ray Perkins	8
23	Oklahoma	Jim Mackenzie/Chuck Fairbanks/Barry Switzer	Gary Gibbs	7
23	Michigan	Bo Schembechler/Gary Moeller/Lloyd Carr	Rich Rodriguez	3
23	Florida	Six coaches during the span^	Will Muschamp	7
23	Virginia Tech	Frank Beamer	<b>Justin Fuente</b>	9

- ^ Galen Hall, Gary Darnell, Steve Spurrier, Ron Zook, Charlie Strong, Urban Meyer
- Due to NCAA sanctions, the 2006 and 2007 seasons resulted in vacated wins, but were winning seasons before the penalties.

- During Week 2 of the College Football season, ABC received the top three overnights across all its networks and was led by the Hokies' game against Tennessee with the Battle at Bristol getting a 3.8 overnight rating.
- Meanwhile, ESPN's stream of the Battle at Bristol was the network's most-streamed game of the week (86,000 AMA & 403,000 unique viewers).
- The Hokies have brought ESPN a couple other ratings successes, which includes a pair of Top Opening Weekend games and the Most Watched Regular Season CFB Games on ESPN according to SportsMediaWatch.com.

ESPN/ABC Top 5 Opening Weekend CFB Games			ımes	Most Wat	ched Reg. Season Games	on
Rating*	Date	Game	Network	Date	Game	Vi
1. 7.2	Mon, 9/5/05	Miami at Florida State	ABC	11/29/14	Auburn-Alabama	1
2. 6.7	Mon, 9/6/10	Boise State vs. Virginia Tech	ESPN	9/12/09	USC-Ohio State	1
3. 6.6	Mon, 9/7/15	Ohio State at Virginia Tech	ESPN	9/7/15	Ohio State-Virginia Tech	10
4. 6.1	Mon, 9/4/06	Florida State at Miami	ESPN	9/6/10	<b>Boise State-Virginia Tech</b>	1 9
5. 5.8	Sat., 9/2/06	Notre Dame at Georgia Tech	ABC	9/4/06	Miami-Florida State	9
		* - over	night rating			

# **TECH RECEIVES TOP RANKINGS**

The Princeton Review came out with its annual college rankings last Wednesday and the publication ranked Virginia Tech at No. 1 in both "Best Quality of Life" and "Their Students Love These Colleges" among 381 colleges and universities nationwide.

The Princeton Review is a college admission services company that offers test preparation services, tutoring and admissions resources, online courses and other various other resources for students. It has been in existence for more than 30 years.

Tech also ranked No. 4 in "Best Campus Food" and No. 7 in the categories of "Happiest Students," "Lots of Race/Class Interaction," and "Town-Gown Relations are Great."

Here is a listing of where Virginia Tech ranked:

THE DECT AND COLLEG	·FC
THE BEST 381 COLLEC	3E5
Best Quality of Life	#1
Their Students Love These Colleges	#1
Best Campus Food	#4
Happiest Students	#7
Lots of Race/Class Interaction	#7
Town-Gown Relations are Great	#7
Best Alumni Network	. #10
Colleges That Pay You Back w/o Aid	. #18

# **HOKIES ARE STREAK STOPPERS**

Significant Winning Streaks Stopped By Tech

The Hokies have ended some significant win streaks by teams over the years and added one more this season with their victory at North Carolina this year. Check out the streak stoppers below.

Streak	School	Tech win	When
39 regular win streak	#2 Miami	31-7	Nov. 1, 2003
29 home non-con win streak	#19 Texas A&M	13-3	Sept. 21, 2002
25 regular win streak	#8 Ohio State	35-21	Sept. 6, 2014
9 unbeaten streak	#9 Texas	28-10	Dec. 31, 1995
9 home win streak	#17 North Carolina	34-3	Oct 8 2016

# **2016 HONORS LIST**

**DT Woody Baron** 

First Team All-ACC, ACSMA (11/28)

ACC Player of the Week at DL, Pro Football Focus (11/8)

ACC Defensive Line Player of the Week, ACC (10/24)

**S Chuck Clark** 

Honorable Mention All-ACC, ACSMA (11/28)

Bednarik Award Preseason Watch List

ACC Preseason Third Team Defense, Athlon Sports

Reese's Senior Bowl Watch List

**OL Augie Conte** 

Third Team All-ACC, ACSMA (11/28)

Offensive Coordinator Brad Cornelsen

Offensive coordinator Coach of the Week, CoachingSearch.com (10/30)

LB Tremaine Edmunds

Second Team All-ACC, ACSMA (11/28)

ACC Defensive Linebacker Player of the Week, ACC (10/24)

**ROV Terrell Edmunds** 

Honorable Mention All-ACC, ACSMA (11/28)

ACC Defensive Back Player of the Week, ACC (10/24)

**DE Ken Ekanem** 

Honorable Mention All-ACC, ACSMA (11/28)

ACC Defensive Line Player of the Week, ACC (9/26)

Nagurski Trophy Preseason Watch List

ACC Preseason Second Team Defense, Athlon Sports

Reese's Senior Bowl Watch List

**QB Jerod Evans** 

The Earl Campbell Tyler Rose Award Semifinalist (11/21)

Davey O'Brien National Quarterback of the Year Semifinalist (11/10)

ACC X-factor of the Week, Southern Pigstaff.com (10/30)

Davey O'Brien "Great 8" Quarterback of the Week (10/30)

Manning Award Star of the Week, sponsored by Allstate Sugar Bowl (10/24)

Davey O'Brien "Great 8" Quarterback of the Week (10/24)

Maxwell Award Watch List addition (10/19)

Manning Award Watch List addition, sponsored by Allstate Sugar Bowl (10/12)

Manning Award Star of the Week, sponsored by Allstate Sugar Bowl (9/29)

Earl Campbell Tyler Rose Award, Player of the Week Honorable Mention (9/27)

Earl Campbell Tyler Rose Award, Player of the Week Honorable Mention (9/20)

**CB Brandon Facyson** 

ACC Preseason Fourth Team Defense, Athlon Sports

**WR Isaiah Ford** 

Second Team All-ACC, ACSMA (11/28)

ACC Player of the Week at WR, Pro Football Focus (9/7)

Herbie Nominee: Best Kept Secret

All-ACC Preseason Football Team

Biletnikoff Award Preseason Watch List

Maxwell Award Preseason Watch List

Preseason All-America Second Team, Athlon Sports

ACC Preseason First Team Offense, Athlon Sports

**Defensive Coordinator Bud Foster** 

Linebackers Coach of the Week, CoachingSearch.com (10/16)

Defensive Coordinator of the Week, Athlon Sports (10/9)

**Head Coach Justin Fuente** 

George Munger Collegiate Coach of the Year Semifinalist (11/18)

ESPN Midseason Coach of the Year via Mark Schlabach (10/19)

CampusInsiders Midseason Coach of the Year via Jonathan Bass (10/21)

Rimington Trophy Preseason Watch List

TE Bucky Hodges
Third Team All-ACC, ACSMA (11/28)

John Mackey Award Semifinalst (11/14)

John Mackey Tight End of the Week, Honorable Mention (11/1)

John Mackey Tight End of the Week (10/26)

John Mackey Award Midseason Watch List

John Mackey Award Preseason Watch List

ACC Preseason Second Team Offense, Athlon Sports

OL Jonathan McLaughlin

Third Team All-ACC, ACSMA (11/28)

ACC Preseason Fourth Team Offense, Athlon Sports

**RB Travon McMillian** 

Maxwell Award Preseason Watch List

ACC Preseason Third Team Offense, Athlon Sports

LB Andrew Motuapuaka

Third Team All-ACC, ACSMA (11/28)

ACC Defensive Linebacker Player of the Week, ACC (11/28)

Team of the Week honoree, Pro Football Focus (10/11)

**Tech Offensive Line** 

Joe Moore Midseason Honor Roll (10/12)

P Mitchell Ludwig

National Punter of the Week, Pro Football Focus (10/25)

**FB Sam Rogers** 

Reese's Senior Bowl participant (11/14)

Midseason All-America Team, Pro Football Focus (10/27)

Dante Hall Award Watch List

Herbie Nominee: Unsung Hero

Preseason FBS Second Team All-American, Football Gameplan

Wuerffel Trophy Preseason Watch List

Reese's Senior Bowl Watch List

**Coach James Shibest** 

Special Teams Coordinator of the Week, CoachingSearch.com (9/25)

K Joey Slye

Third Team All-ACC, ACSMA (11/28)

ACC Specialist of the Week (10/31)

ACC Special Teams Player of the Week, Southern Pigstaff.com (10/30) Groza Award Preseason Watch List

Third Team All-ACC, ACSMA (11/28)

**DB Greg Stroman** 

ESPN.com's midseason All-ACC team, via Andrea Adelson (10/19)

ACC Player of the Week at DB, Pro Football Focus (9/7)

ACC Player of the Week at DL, Pro Football Focus (11/8)

**OL Wyatt Teller** 

Honorable Mention All-ACC, ACSMA (11/28)

National Player of the Week at Guard, Pro Football Focus (11/8)

Outland Trophy Preseason Watch List

ACC Preseason Third Team Offense, Athlon Sports **DT Ricky Walker** 

Italics = preseason honor

# HOKIES UNVEIL NEW EQUIPMENT TRUCK

The latest addition to the Virginia Tech football roster rolled into Blacksburg Aug. 31 morning on 18 wheels. In partnership with Lawrence Transportation, this 53-foot-long semi trailer will transport tons of equipment, gear and supplies as the Hokies travel this year.

Conder Flag Company of Roanoke performed the wrapping of the trailer that features the same updated graphics and wordmarks featured prominently in the Hokies' football facility.

Head coach Justin Fuente's signature terms Hard Smart Tough are also part of the trailer design. It took approximately 16 hours to complete the wrap process over a two-week period.

According to Tech's associate director of equipment services, Sam Nichols, the trailer features LED interior lighting, a 4,000-pound liftgate and walking boards.



# LANE STADIUM

# A TRUE HOMEFIELD ADVANTAGE



# NO. 1

# Best Homefield Advantage in College Football (Rivals.com)

Lane Stadium doesn't blow people away by the brute strength of a massive stadium, but with knowledgeable fans that always reach a frenzied pitch at the right time, the Hokies make the most of their numbers.

Every good stadium has at least one end designed for deafening noise levels, and the enclosed South End Zone at Lane Stadium fits the bill perfectly. Holding more than 11,000 screaming Virginia Tech fans, the section amplifies noise and renders audibles useless. That's not to mention the isolation factor. With the nearest major airport nearly 45 minutes away, opponents' fans are never out in force at Lane Stadium.

# NO. 2

# Best College Football Town in America (USA Today Survey)

# NO. 2

# Scariest Venue for Opposing Teams (ESPN the Magazine)

The two loudest places I've ever seen a game are Lane Stadium and the Orange Bowl, but the Hokies' home crowd is a lot more consistent. The whole place rocks when they crank up "Enter Sandman." I remember watching a decent BC team go there on a Thursday night and completely melt down.

# NO. 2

# Best Entrances in College Footbal (Sports Illustrated)

This entrance is one of the purest slices of Americana you will ever experience.

# NO. 6

College Football Stadium & Tailgate Fans Should Visit Before They Die (Bleacher Report)

# NO. 7

Loudest College Football Stadium (Bleacher Report)

# LANE STADIUM FAST FACTS

Capacity	66,233
Seasons	52nd in 2016
Inaugural Season	1965
Construction Began	April 1964
New Press Box/West Side C	completed2006
<b>South End Zone Expansion</b>	Completed 2002
Longest Tech Win Streak	16 games
(9	9/4/99 - 10/13/01)
<b>Elevation Above Sea Level.</b>	2.057 feet

# LANE STADIUM - HOME OF THE HOKIES

Rising high into the mountainous sky of the New River Valley, Virginia Tech's Lane Stadium enters its 51st year of football competition in 2015. The Tech football team has enjoyed over two decades of success, going to 23 straight bowl games and winning 10 or more games eight straight seasons from 2004-11. A big part of that success is the home-field advantage the Hokies enjoy at Lane Stadium/Worsham Field.

Sitting at roughly 2,057 feet above sea level, the stadium is the second-highest among all FBS schools in the eastern United States, trailing only Appalachian State (3,300). Completed in 1965, Lane Stadium/Worsham Field has gone through numerous changes, renovations and additions. But through it all, it has always been regarded as one of the finest places to watch – and toughest places for opponents to play – a college football game.

# THE HOKIE STONE

Before each home football game, Virginia Tech football players and coaching staff enter Lane Stadium through a tunnel. On the stadium-side entrance to Worsham Field, they pass beneath a Hokie Stone, which they touch for good luck and is flanked by these words: "For those who have passed. For those to come ... Reach for Excellence."

# **ENTER SANDMAN**

The history behind Virginia Tech's use of Metallica's "Enter Sandman" started during the 2000 season. That summer Tech added a new scoreboard to Lane Stadium and the athletics marketing team decided to use the scoreboard for an entrance video. The group considered "Welcome to the Jungle" by Guns N' Roses and "Sirius" by the Alan Parsons Project before settling on "Enter Sandman." It has been the entrance song for the Hokies ever since.

# MILESTONE GAMES

	DATE	<b>OPPONENT</b>	RESULT
Inaugural Game & Win	10/2/65	William & Mary	W 9-7
First Televised Game	10/29/66	Florida State	W 23-21
First Night Game	11/25/82	Virginia	W 21-14
First Win Under Beamer	10/3/87	Navy	W 31-11
First ESPN Game	11/24/90	Virginia	W 38-13
Worsham Field Dedicated	9/5/92	James Madison	W 49-10
First BIG EAST Game	9/26/92	West Virginia	L 16-7
First BIG EAST Win	10/16/93	Temple	W 55-7
100th Win	9/22/94	West Virginia	W 34-6
First Thursday Night Game	9/22/94	West Virginia	W 34-6
Program's 1,000th Game	9/4/99	James Madison	W 47-0
First College Gameday			
Appearance	10/16/99	Syracuse	W 62-0
First ACC Game & Win	9/18/04	Duke	W 41-17
200th Win	10/13/12	Duke	W 41-20
Beamer's Final Home Win	10/9/15	N.C. State	W 28-13
Beamer's Final Home Game	11/21/15	North Carolina	L 30-27 OT
300th Game	11/20/16	Miami	W, 37-16

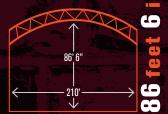
# VIRGINIA TECH PRACTICE FACILITY



737 jets can fit inside the building (nose to tail)



Over 86 feet from the field to the bottom of the truss—a must for the kicking game!



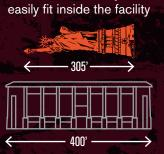
Square feet of glass and translucent panels, which is just over half an acre



Square feet of Hokie Stone on the facade

Tons
of specially engineered steel were utilized

The Statue of Liberty could







7,905,108

Cubic feet of space, enough room to fill

0LYMPIC POOLS 60,000

Square feet of precast concrete panels with the majority of weighing over





Porticoes feature the same values as the eight pylons of Virginia Tech's War Memorial: Brotherhood, Honor, Leadership, Sacrifice, Service, Loyalty, Duty and Ut Prosim

# HOKIES ON CURRENT NFL ROST ERS - 15

(as of Nov. 28, 2016)

OL	Nick Becton (IR)	Chicago
Т	Duane Brown	Houston
S	Kam Chancellor	Seattle
S	Antone Exum, Jr. (IR)	Minnesota
CB	Brandon Flowers	San Diego
CB	Kendall Fuller	Washington
WR	Corey Fuller	Detroit
CB	Kyle Fuller (IR)	Chicago
OT	Laurence Gibson (PS)	N.Y. Giants
CB	DeAngelo Hall (IR)	Washington
LB	Dadi Nicolas	Kansas City
G	Vinston Painter	Washington
WR	Eddie Royal	Chicago
DE	Darryl Tapp	New Orleans
QB	Tyrod Taylor	Buffalo

IR - Injured Reserve PS - Practice Squad

PUP - Reserve/Physically unable to perform

# NFL WEEK 12 HIGHLIGHTS

There are currently 15 Hokies on NFL rosters in 2016. Below are some of their efforts during the 12th week of the NFL season.

#### **Duane Brown - Houston Texans**

• Brown made his seventh start of the NFL season at left tackle in Houston's 21-13 loss over San Diego.

#### Kam Chancellor - Seattle Seahawks

• Chancellor recorded his second interception of the season, 12th of his career, in Seattle's 14-5 loss at Tampa Bay. He also defended one pass and tied for second on the team in tackles, totaling seven solo stops.

#### **Kendall Fuller - Washington Redskins**

• Fuller recorded his fifth start of the season, tallying five tackles in Washington's 31-26 loss at Dallas on Thanksgiving Day.

#### **Vinston Painter - Washington Redskins**

• Painter made his third appearance of the NFL season on the offensive line in Washington's 31-26 loss at Dallas on Thanksgiving Day.

#### Eddie Royal - Chicago Bears

 Royal made an appearance in Chicago's 27-21 over Tennessee on Sunday, recording one reception on the day.

### **Darryl Tapp - New Orleans Saints**

• Tapp tallied two tackles in New Orleans' 49-21 win over the Los Angeles Rams on Sunday, the team's first win since week 10.

#### Tyrod Taylor - Buffalo Bills

• Taylor finished with 204 yards of total offense in Buffalo's 28-21 victory over Jacksonville. He passed for 166 yards, throwing a 16-yard touchdown pass to put the Bills ahead for good late in the fourth quarter. Taylor also rushed for 38 yards and one seven-yard touchdown run, helping the team win its second game in a row.

# THE REAL #DBU

No school can boast more career INTs by active NFL defensive backs than Virginia Tech. Below are the most current numbers as of games played entering Nov. 28.

1. Virginia Tech	82
2. South Carolina	
3. Florida	65
4. Texas	62
Alabama	62

ACTIVE HOKIES	INTS
DeAngelo Hall	43
Brandon Flowers	21
Kam Chancellor	12
Kyle Fuller	6

# TWO-TIME NFL COACH OF THE YEAR

Bruce Arians took a long and winding path before finally becoming an NFL head coach. This former Tech quarterback has a penchant for getting the best out of passers at the pro level with his notable pupils including Super Bowl champions Peyton Manning and Ben Roethlisberger, as well as the likes of Carson Palmer and Andrew Luck.

# **BRUCE ARIANS**

Quarterback - Virginia Tech (1972-74)

#### **Head Coach - Arizona Cardinals (2013-present)**

Assistant Offensive Line

- Associated Press NFL Coach of the Year Indianapolis Colts (2012)
- Associated Press NFL Coach of the Year Arizona Cardinals (2014)



Bruce Arians pictured (left) as a Virginia Tech quarterback, and most recently as head coach of the Arizona Cardinals, proudly sporting his Hokies' swag.



# OTHER HOKIES IN NFL ROLES

Malcolm Blacken Washington Director of Player Development **Eugene Chung** Philadelphia Assistant O-Line/Tight Ends/Run Game **Keith Gray** Philadelphia Assistant Strength & Conditioning **Anthony Midget** Houston **Assistant Secondary Chris Peduzzi** Philadelphia Head Athletic Trainer Nick Rapone Arizona **Defensive Backs Nick Sorensen** Seattle Asst. Special Teams/Asst. DBs

EUGENE CHUNG

Todd Washington Baltimore

# Unofficial Depth Chart (as of 11/28/16)

# FS

19 Clark 6-0 • 205 • Sr.

23 Greene 5-10 • 196 • r-Sr.

# **DEFENSE**

# LCB

31 Facyson 6-2 • 197 • r-Jr.

36 Alexander 6-3 • 193 • So.

# **RCB**

3 Stroman 6-0 • 180 • Jr.

36 Alexander

# WHIP

6-0 • 183 • So.

24 Shegog 6-2 • 213 • r-Jr.

### MLB

54 Motuapuaka 6-0 • 233 • r-Jr.

56 Huelskamp 6-1 • 222 • r-Jr.

# **LOLB**

**ROVER** 

22 Te. Edmunds

20 Newsome

6-2 • 210 • r-So.

5-11 • 193 • r-Jr.

49 Tr. Edmunds 6-5 • 236 • So.

14 Beckett 5-10 • 214 • Fr.

# **RDE**

4 Ekanem 6-3 • 260 • r-Sr.

94 Hill 6-3 • 240 • r-Fr.

### NT

60 Baron 6-2 • 280 • Sr.

98 Walker 6-2 • 282 • r-So.

# DT

8 N. Williams

97 Settle 6-3 • 328 • r-Fr.

### LDE

99 Mihota 6-5 · 264 · r-So.

43 Dooley 6-5 • 252 • r-Jr.

# WR

1 Ford 6-2 • 195 • Jr.

15 Bradshaw 6-1 • 202 • r-So.

# 

69 Nijman 6-7 • 300 • So.

79 T. Smith 6-3 • 295 • r-Fr

# LG

**57 Teller**6-5 • 308 • r-Jr.
80 Pettit

6-3 • 298 • r-So.

# C

64 Gallo 6-2 • 295 • Jr.

61 Chung 6-3 • 290 • r-Jr.

# RG

72 Conte 6-6 · 305 · r-Sr.

74 Pfaff 6-5 • 293 • r-So.

# RT

71 McLaughlin 6-5 • 294 • Sr.

67 Osterloh 6-8 • 326 • r-Jr.

# WR

**OFFENSE** 

' Hodges 6-7 • 245 • r-Jr.

88 Deablo 6-3 • 208 • Fr.

# WR

5 Phillips 6-0 • 199 • Jr.

86 Carroll 5-8 • 167 • r-So.

# RB

45 Rogers 5-11 • 230 • Sr.

34 McMillian 6-0 • 205 • r-So.

### QB

Evans 6-3 • 238 • Jr.

9 Motley 6-4 • 230 • r-Sr.

# ΠE

85 Cunningham 6-2 - 236 - r-Fr.

82 Burke 6-3 • 255 • r-Fr.

# **SPECIALISTS**

K P KR PR	KO	н	PS	KS
46 Slye 90 Ludwig 3 Stroman 3 Stroma 6-0 - 180 - Jr.				
93 Johnson 6-1 • 161 • Fr. 46 Slye 5-11 • 210 • Jr. 12 Murphy 5-8 • 167 • r	93 Johnson 6-1 • 161 • Fr	86 Carroll 5-8 • 167 • r-So.	89 Bynum 6-4 • 233 • r-Fr.	89 Bynum 6-4 • 233 • r-Fr.
23 Greene 5-10 • 196 • r-Sr. 5 Phillips 6-0 • 199 • J				

# 2016 VIRGINIA TECH FOOTBALL NUMERICAL

1	#	NAMEPOS	#	NAME	VL	POS	нт	WT	YR	HOMETOWN	HS/LAST SCHOOL
17   Jahpup Allugres											
63         Enik Banks         CB         4         Jer Geg Stroman         2         DB         6'0'         180         Jr.         Bristow, Va.         Sthreelle, Va.         Centerelle, Va.											
35				-	2						
				_		DE		260		•	
14   Tavanfe Backett. LB   5   Cam Phillips   2   WR   6'0"   199   Jr.   Laurel, Md.   DeMatha			4	Jerod Evans	-			238		•	Mansfield
Mook Reynolds		-		Cam Phillips	2					•	
27										•	
Pail Patterson   Williams   Standard   Williams   Standard   Williams   Standard   Williams   Wil				-							
15   Jaylen Bradshaw   WR   8   Nigel Williams   3   DT   6'.2'   297   -5r. Richmond, Va. Benedictine   189   Wright Bynum   LS   9   Krail Ladler   9   Krail Ladler   9   Krail Ladler   9   Krail Ladler   180   Krai						WR					
Note					3					•	•
By Wright Byrum				-							
52					2						-
16	52		11		-			218		•	_
Sero Carter	36		11	Houshun Gaines	-	DE		248	r-Fr.		•
10	86	•	12	Henri Murphy	-	WR	5' 10"	175	So.	-	Dollarway
165   Kyle Chung	30		13		-	TE	6' 4"	223	r-So.	Poland, Ohio	
61   Syle Chung	65	Matt ChristOL	14	Tavante Beckett	-	LB	5' 10"	214	Fr.		Indian River
19   Chuck Clark	61	Kyle ChungOL	15	Jaylen Bradshaw	-	WR	6' 1"	202	r-So.	-	Oscar Smith
11   Jack Click.	19		16	•	-	RB	5'11"	193	r-Fr.		Salem
22   Augie Conte.			17	Jahque Alleyne	1	FS	6' 1"	177	So.		Ocean Lakes
Benedictine	72	Augie ConteOL	17	Josh Jackson	-	QB	6' 1"	211	Fr.	_	Saline
89         Sean Daniel			18	Raymon Minor	-	LB	6' 2"	231	r-So.		Benedictine
Samuel Denmark. WR   21 Reggie Floyd   - DB 6'0" 205 Fr.   Manassas, Va.   Stonewall Jackson   Dankwoome   2 S 6'11" 193 r-Jr.   Hampton, Va.   Hampton   Stonewall Jackson   Dankwoome   2 S 6'0" 210 r-So.   Danwille, Va.   Dan River   Dan River	39		18	Chase Mummau	-	QB		183			Lee-Davis
12   12   13   13   13   14   14   15   15   17   16   17   17   18   17   18   17   18   17   18   17   18   17   18   17   18   18	88	Divine DeabloWR	19	Chuck Clark	3	DB	6' 0"	205	Sr.	Suffolk, Va.	King's Fork
81 Samuel Denmark         WR         21 Reggie Floyd         - DB         6° 0°         205 FS         Manassas, Va.         Stonewall Jackson           13 Seth Dooley         DE         22 Ferrell Edmunds         ROV         4° 2°         10° 1° 10°         FS.         6° 10°         10°         FS.         Portwountly Va.         Woodrow Wilson           12 Terrell Edmunds         LB         24 Anthony Shegog         2         LB         6° 2°         213 r-Jr.         Partor Model         Morth Stafford         Morth Stafford         Morth Stafford         Morth Stafford         Morth Stafford         Hampton, Va.         Mordbridge         Morth Stafford         Hampton         Mordbridge         LC. Bird         Markington         Mordbridge         LC. Bird         Markington         Mordbridge         LC. Bird         LC. Bird         LC. Bird         Markington         LC. Bird         LC. Bird         LC. Bird	52		20	Deon Newsome	2	S	5'11"	193	r-Jr.	Hampton, Va.	
Seth Dooley			21	Reggie Floyd	-	DB	6' 0"	205	Fr.	•	Stonewall Jackson
13	43				1	ROV	6' 2"	210	r-So.	Danville, Va.	
A			23	Der'Woun Greene	2	FS	5' 10"	196	r-Sr.		Woodrow Wilson
Fremaine EdmundsLB	22	Terrell EdmundsROV	24	Anthony Shegog	2	LB	6' 2"	213	r-Jr.	Stafford, Va.	North Stafford
4         Jerod Evans         DE         27         Dominic Benson         -         WR         6' 2"         183         Fr.         Woodbridge, Va.         Woodbridge           4         Jerod Evans         OB         27         Shaw Payee         -         CB         6' 3"         192         So.         Chesterfield, Va.         LC. Bird           31         Brandon Facyson         OB         28         Shai McKenzie         1         RB         5' 11"         215. Fr.         -         Amelia County           11         Rabis Ford         WR         9         DuWayne Johnson         CB         6' 1"         183 Fr.         Amelia County           16         Coleman Fox         RB         30         Eron Carter         -         LB         6' 1"         231         Fr.         Palatka         Palatka <td>49</td> <td>Tremaine EdmundsLB</td> <td>26</td> <td>• • • •</td> <td>-</td> <td>DB</td> <td>6' 0"</td> <td>176</td> <td>Fr.</td> <td>Hampton, Va.</td> <td>Hampton</td>	49	Tremaine EdmundsLB	26	• • • •	-	DB	6' 0"	176	Fr.	Hampton, Va.	Hampton
A   Jerod Evans	4		27	Dominic Benson	-	WR		183	Fr.		•
1		Jerod EvansQB	27		-	CB	6' 3"	192	So.	_	
21   Reggie Floyd.   DB   28   Curtis Williams   - CB   5'9"   176   r-Jr.   Amelia, Va.   Amelia,	31		28		1	RB	5' 11"	215	r-So.		
1   Isaiah Ford			28	Curtis Williams	-	CB	5' 9"	176	r-Jr.	_	_
Fract   Palatka   Flat   Palatka	1		29	DuWayne Johnson	-	CB	6' 1"	185	r-Fr.		
Houshun Gaines	16		30		-	LB	6' 1"	231	Fr.	_	Palatka
Houshun Gaines	47	Darius Fullwood DE	30	Jordan Jefferson	-	WR	5' 8"	170	Fr.	Goochland, Va.	Goochland
37	11		31	Brandon Facyson	2	CB	6' 2"	197	r-Jr.		Northgate
23   Der'Woun Greene	37	Johnathan GalanteLB	32		1	FB	5' 9"	218	So.	Galax, Va.	Galax
48         Daniel Griffith	64	Eric GalloOL	33		-	RB	5' 9"	180	r-Fr.		Oscar Smith
A8   Daniel Grifffith LB   35   Erikk Banks   -   CB   5' 10"   185   r-Jr.   Coeburn, Va.   Eastside	23		34	Travon McMillian	1	RB	6' 0"	205	r-So.		C.D. Hylton
80   Casey Harman	48	Daniel GriffithLB	35	Erikk Banks	-	CB	5' 10"	185	r-Jr.		
Henry	80		35	Michael Santamaria	-	K	5' 9"	174	r-So.	Athens, Ga.	Athens Academy
1	41		36	Adonis Alexander	1	CB	6' 3"	193	So.	Charlotte, N.C.	-
Trevon Hill	55		37	Johnathan Galante	1	LB	5' 9"	208	Sr.	Blacksburg, Va.	Christiansburg
76         Jarrett Hopple         OL         39         Tyrone Thornton         -         DB         5' 9"         193         r-Fr.         Boston, Mass.         Newton South           75         Zachariah Hoyt         OL         40         Emmanuel Belmar         -         LB         6' 2"         228         Fr.         Suwanee, Ga.         Collins Hill           44         Tre Hubbard         LB         41         Kevin Henry         -         WR         5' 10"         165         Fr.         Greensboro, N.C.         Jireh Prep           56         Sean Huelskamp         LB         41         John Jennings         -         DB         5' 11"         165         Fr.         Greensboro, N.C.         Jireh Prep           56         Sean Huelskamp         LB         41         John Jennings         -         DB         41         John Jennings         DB         41         Trey Skeens         -         FB         5' 11"         216         r-Fr.         Wytheville, Va.         George Wythe           56         T.J. Jackson         OL         42         Elisha Boyd         -         CB         6' 2"         185         r-Fr.         Wytheville, Va.         Heritage           30         <	94		38	Alden Carpenter	-	ROV	6' 0"	189	r-Jr.	Leesburg, Va.	Tuscarora
76         Jarrett Hopple	7	Bucky HodgesTE	39	Sean Daniel	-	WR	5' 9"	183	Fr.	Chesapeake, Va.	Oscar Smith
75         Zachariah Hoyt         OL         40         Emmanuel Belmar         -         LB         6' 2"         228         Fr.         Suwanee, Ga.         Collins Hill           44         Tre Hubbard         LB         41         Kevin Henry         -         WR         5' 10"         165         Fr.         Greensboro, N.C.         Jireh Prep           56         Sean Huelskamp         LB         41         John Jennings         -         DB         5' 11"         165         So.         Clifton, Va.         Centreville           12         Josh Jackson         QB         41         Trey Skeens         -         FB         5' 11"         216         r-Fr.         Wytheville, Va.         George Wythe           56         T.J. Jackson         OL         42         Elisha Boyd         -         CB         6' 2"         185         r-So.         Newport News, Va.         Heritage           30         Jordan Jefferson         WR         42         Marshawn Williams         1         RB         6' 0"         227         r-So.         Hampton, Va.         Phoebus           41         John Jennings         DB         43         Seth Dooley         2         DE         6' 5"         2	76		39	Tyrone Thornton	-	DB	5' 9"	193	r-Fr.	Boston, Mass.	Newton South
44         Tre Hubbard         LB         41         Kevin Henry         -         WR         5' 10"         165         Fr.         Greensboro, N.C.         Jireh Prep           56         Sean Huelskamp         LB         41         John Jennings         -         DB         5' 11"         165         So.         Clifton, Va.         Centreville           12         Josh Jackson         OB         41         Trey Skeens         -         FB         5' 11"         216         r-Fr.         Wytheville, Va.         George Wythe           56         T.J. Jackson         OL         42         Elisha Boyd         -         CB         6' 2"         185         r-So.         Newport News, Va.         Heritage           30         Jordan Jefferson         WR         42         Marshawn Williams         1         RB         6' 0"         227         r-So.         Hampton, Va.         Phoebus           41         John Jennings         DB         43         Seth Dooley         2         DE         6' 5"         252         r-Jr.         Salem, Va.         Ocean Lakes           93         Brian Johnson         P         44         Tre Hubbard         -         LB         5' 11"         230 <td>75</td> <td></td> <td>40</td> <td></td> <td>-</td> <td>LB</td> <td>6' 2"</td> <td>228</td> <td>Fr.</td> <td>Suwanee, Ga.</td> <td>Collins Hill</td>	75		40		-	LB	6' 2"	228	Fr.	Suwanee, Ga.	Collins Hill
12         Josh Jackson	44		41	Kevin Henry	-	WR	5' 10"	165	Fr.	Greensboro, N.C.	Jireh Prep
56         T.J. Jackson	56		41	John Jennings	-	DB	5' 11"	165	So.	Clifton, Va.	Centreville
Jordan Jefferson	12	Josh JacksonQB	41	Trey Skeens	-	FB	5' 11"	216	r-Fr.	Wytheville, Va.	George Wythe
41 John Jennings	56	T.J. JacksonOL	42	Elisha Boyd	-	CB	6' 2"	185	r-So.	Newport News, Va.	Heritage
Brian Johnson	30	Jordan JeffersonWR	42	Marshawn Williams	1	RB	6' 0"	227	r-So.	Hampton, Va.	Phoebus
93 Brian Johnson	41	John JenningsDB	43	Seth Dooley	2	DE	6' 5"	252	r-Jr.	Salem, Va.	Glenvar
50 Patrick KearnsOL 68 Connor KishOL 70 Kevin KishOL 61 Joe KoshutaBB 63 Eric KumahWR 9 Khalil LadlerCB 70 Mitchell LudwigP 71 Afairs Fullwood 72 Keyin KishOL 74 Darius Fullwood 75 DE 6'3" 76'3" 77 Evifford, Va. 78 Darius Fullwood 79 DE 6'3" 70 DE 6'3" 70 College Park, Md. 70 College Park, Md. 70 Ur Lady of Good Counsel 70 Counsel Park, Va. 71 Darius Fullwood 72 LB 73 College Park, Md. 74 Darius Fullwood 75 DE 6'3"	93		44	Tre Hubbard	-	LB	5' 11"	233	Fr.	Virginia Beach, Va.	Ocean Lakes
50 Patrick Kearns	29	DuWayne Johnson CB	45	Sam Rogers	3	RB	5'11"	230	Sr.	Mechanicsville, Va.	Hanover
70 Kevin Kish	50		46	Joey Slye	2	K	5'11"	210	Jr.	Stafford, Va.	North Stafford
70 Kevin Kish	68		47		-	DE	6'3"	252	r-Fr.	College Park, Md.	Our Lady of Good Counsel
61 Joe KoshutaLB 48 D.J. Reid - RB 6'1" 235 r-So. Chester, Va. Thomas Dale 83 Eric KumahWR 49 Tremaine Edmunds 1 LB 6'5" 236 So. Danville, Va. Dan River 9 Khalil LadlerCB 50 Patrick Kearns - OL 6'5" 288 Fr. Adairsville, Ga. Darlington School 87 Bodhi LongLS 51 Hundley McCurry - LS 5'11" 190 Fr. Summerville, S.C. Summerville 90 Mitchell LudwigP 52 Austin Cannon - OL 6'2" 302 Fr. Mechanicsville, Va. Atlee	70	Kevin KishOL	48	Daniel Griffith	-	LB	6' 0"	216	Fr.		Nansemond-Suffolk Academy
83 Eric Kumah	61		48	D.J. Reid	-	RB	6' 1"	235	r-So.	Chester, Va.	Thomas Dale
9 Khalil Ladler			49	Tremaine Edmunds	1	LB	6' 5"	236	So.	Danville, Va.	Dan River
87 Bodhi Long	9		50	Patrick Kearns	-	OL	6' 5"	288	Fr.	Adairsville, Ga.	Darlington School
90 Mitchell LudwigP 52 Austin Cannon - OL 6'2" 302 Fr. Mechanicsville, Va. Atlee			51	Hundley McCurry	-	LS	5'11"	190	Fr.		
	90		52	•	-	OL	6' 2"	302	Fr.		Atlee
	33		52	Clay Dean	-	DL	6' 2"	260	Fr.	Purcellville, Va.	Woodgrove

#	NAMEPOS	#	NAME	VL	POS	HT	WT	YR	HOMETOWN	HS/LAST SCHOOL
51	Hundley McCurryLS	53	Wayne Mutter	-	Р	5' 9"	160	Sr.	Grundy, Va.	Grundy
28	Shai McKenzieRB	53	Trent Young	1	LB	5' 10"	214	r-So.	Richmond, Va.	Douglas Freeman
71	Jonathan McLaughlin OL	54	Andrew Motuapuaka	2	LB	6' 0"	233	r-Jr.	Virginia Beach, Va.	Salem
34	Travon McMillianRB	55	Jarrod Hewitt	-	DL	6' 1"	299	Fr.	Venice, Fla.	Venice
99	Vinny MihotaDL	56	Sean Huelskamp	2	LB	6' 1"	222	r-Jr.	Centreville, Va.	Chantilly
18	Raymon MinorLB	56	T.J. Jackson	-	OL	6' 6"	324	Fr.	Cumberland, Va.	Cumberland County
66	Billy Ray MitchellOL	57	Wyatt Teller	2	OL	6' 5"	308	r-Jr.	Bealeton, Va.	Liberty
95	Chaska MoonLS	58	Zack Treser	-	LB	6' 5"	225	r-Fr.	Blacksburg, Va.	Blacksburg
77	Demetri MooreOL	60	Woody Baron	3	DT	6' 2"	280	Sr.	Nashville, Tenn.	Brentwood Academy
9	Brenden MotleyQB	61	Kyle Chung	-	OL	6' 3"	290	r-Jr.	Ponte Vedra Beach, Fla.	Ponte Vedra
54	Andrew MotuapuakaLB	61	Joe Koshuta	-	LB	6' 1"	255	r-Fr.	Vienna, Va.	Madison
18	Chase MummauQB	62	D'Andre Plantin	-	OL	6' 5"	295	r-Fr.	Norcross, Ga.	Norcross
12	Henri MurphyWR	63	Daniel Bailey	-	OL	6' 3"	301	r-Fr.	Abingdon, Va.	Abingdon
53	Wayne MutterP	64	Eric Gallo	2	OL	6' 2"	295	Jr.	Richboro, Pa.	Council Rock South
20	Deon NewsomeS	65	Matt Christ	-	OL	6' 3"	274	r-Fr.	Sterling, Va.	Dominion
69	Yosuah NijmanOL	66	Billy Ray Mitchell	-	OL	6' 4"	285	r-So.	Westwood, N.J.	Paramus Catholic
67	Parker OsterlohOL	67	Parker Osterloh	1	OL	6' 8"	326	r-Jr.	Williamsburg, Va.	Warhill
8	Phil PattersonWR	68	Connor Kish	-	OL	6' 2"	280	r-Fr.	Oceanside, Calif.	El Camino
27	Shawn PayneCB	69	Yosuah Nijman	1	OL	6' 7"	300	So.	Maplewood, N.J.	Columbia
32	Steven PeoplesFB	70	Kevin Kish	-	OL	6' 2"	286	r-Fr.	Oceanside, Calif.	El Camino
80	Colt PettitOL	71	Jonathan McLaughlin	3	OL	6' 5"	294	Sr.	Mauldin, S.C.	Mauldin
74	Braxton PfaffOL	72	Augie Conte	3	OL	6' 6"	305	r-Sr.	Richmond, Va.	Blessed Sacrament Hugueno
5	Cam PhillipsWR	74	Braxton Pfaff	-	OL	6' 5"	293	r-So.	Lynchburg, Va.	Liberty Christian Academ
62	D'Andre Plantin OL	75	Zachariah Hoyt	-	OL	6' 5"	285	Fr.	Salem, Va.	Salem
26	Jovonn Quillen DB	76	Jarrett Hopple	-	OL	6' 7"	293	Fr.	Suffolk, Va.	Nansemond River
48	D.J. ReidRB	77	Demetri Moore	-	OL	6' 6"	303	Jr.	Fairborn, Ohio	Huffman
92	Matt ReinhartLB	79	Tyrell Smith	-	OL	6' 3"	295	r-Fr.	North Brunswick, N.J.	Don Bosco Prep
6	Mook ReynoldsFS	80	Casey Harman	-	TE	6' 3"	245	r-Fr.	Swords Creek, Va.	Honaker
2	Tyree Rodgers DB	80	Colt Pettit	-	TE	6' 3"	298	r-So.	Deshler, Ohio	Patrick Henry
90	Dalton RoeDT	81	Samuel Denmark	-	WR	6' 0"	183	Fr.	Hanahan, S.C.	Huger
45	Sam RogersRB	82	Xavier Burke	-	TE	6' 3"	255	r-Fr.	Lawrenceville, Va.	Brunswick
35	Michael SantamariaK	83	Eric Kumah	-	WR	6' 2"	210	Fr.	Woodbridge, Va.	Forest Park
97	Tim SettleDT	85	Chris Cunningham	-	TE	6' 2"	236	r-Fr.	Jacksonville, Fla.	Atlantic Coast
24	Anthony ShegogLB	86	C.J. Carroll	-	WR	5' 8"	167	r-So.	Olney, Md.	Our Lady of Good Counse
41	Trey SkeensFB	87	Bodhi Long	-	WR	6' 3"	200	Fr.	Richmond, Va.	Douglas Freeman
46	Joey SlyeK	87	Colton Taylor	1	LS	6' 1"	220	r-Jr.	Salem, Va.	Salem
79	Tyrell SmithOL	88	Divine Deablo	-	WR	6' 3"	208	Fr.	Winston-Salem, N.C.	Mount Tabor
91	Steve SobczakDT	89	Wright Bynum	-	LS	6' 4"	233	r-Fr.	Columbia, S.C.	Ben Lippen
3	Greg StromanDB	89	Devin Wilson	-	WR	6' 3"	206	Jr.	McKees Rocks, Pa.	Montour
87	Colton TaylorLS	90	Mitchell Ludwig	2	Р	5' 11"	198	r-Jr.	Abingdon, Va.	Abingdon
96	Jimmie Taylor DE	90	Dalton Roe	-	DT	6' 1"	263	r-Jr.	Williamsburg, Va.	Jamestown
57	Wyatt Teller OL	91	Steve Sobczak	-	DT	6' 1"	287	r-So.	Milford, Va.	Massaponax
39	Tyrone Thornton DB	92	Matt Reinhart	-	LB	6' 2"	228	r-Fr.	Shoemakersville, Pa.	Berks Catholic
58	Zack TreserLB	92	Robert Warfel	-	K	5' 10"	164	Sr.	Woodgrove, Va.	Paeonian Springs
98	Ricky WalkerDT	93	Brian Johnson	-	Р	6' 1"	161	Fr.	Washington, D.C.	Gonzaga
92	Robert WarfelK	94	Trevon Hill	-	DE	6' 3"	240	r-Fr.	Virginia Beach, Va.	Salem
28	Curtis WilliamsCB	95	Chaska Moon	-	LS	5' 10"	227	r-Fr.	Wake Forest, N.C.	Wake Forest
42	Marshawn Williams RB	96	Jimmie Taylor	-	DE	6' 2"	240	Fr.	Jacksonville, N.C.	Southwest-Onslow
8	Nigel WilliamsDT	97	Tim Settle	-	DT	6' 3"	328	r-Fr.	Manassas, Va.	Stonewall Jackson
89	Devin WilsonWR	98	Ricky Walker	1	DT	6' 2"	282	r-So.	Hampton, Va.	Bethel
53	Trent YoungLB	99	Vinny Mihota	1	DL	6' 5"	264	r-So.	Fredericksburg, Va.	Massaponax

# **IN-GAME STAFF**

Justin Fuente	Head Coach
Bud Foster	Assoc. Head Coach/
Defen	sive Coordinator/Linebackers
Charley Wiles	Defensive Line
Vance Vice	Offensive Line
James Shibest	Special Teams/Tight Ends
Holmon Wiggin	sWide Receivers
Galen Scott	Assistant HC/Safeties

# **IN THE PRESS BOX**

Zohn Burden	Running Backs
Brad Cornelsen	Offensive Coordinator/
	Quarterbacks
Brian Mitchell	Cornerbacks

# PRONUNCIATION GUIDE

JAHQUE ALLEYEjał	-KΔY ΔΙΙΕΝ
ZOHN Burden (Coach)	
Augie CONTE	
Brad CORNELSEN (Coach)C	
Terrell Edmunds	tuh-RELL
Ken EKANEM	ee-CAN-um
JEROD Evans	juh-ROD
Brandon FACYSON	FAY-sun
Johnathan GALANTEg	juh-LAHN-tay
DER'WOUN Greene	.DARE-ee-on
Sean HUELSKAMPI	HULES-camp
DuWAYNE Johnson	Dwayne
Joe KOSHUTACO	O-SHOOT-uh
KHALIL Ladler	kuh-LEAL

SHAI McKenzie	SHY
Travon McMILLIAN	mick-MILL-en
Vinny MIHOTA	muh-HOE-ta
Andrew MOTUAPUAK	A
mo-T	OO-uh-poo-WAH-kuh
Chase MUMMAU	MOO-ma
YOSUAH NIJMAN	YOSH-u-ah NYJ-man
Parker OSTERLOH	OH-ster-low
Colt PETTIT	PEH-tit
	FAFF
	shih-GOG James
SHIBEST (Coach)	SHE-best
Steve SOBCZAK	SOB-check



	PASSING SEASON   GP   GS   EFFIC.   COMP   ATT   PCT.   YDS   TD   LNG   INT											RI	JSHIN	G	
SEASON	GP	GS	EFFIC.	COMP	ATT	PCT.	YDS	TD	LNG	INT	ATT	YDS	AVG	LNG	TD
2016	12	12	157.37	226	354	63.8	3039	26	62	5	161	713	4.4	55	8

- Earl Campbell Tyler Rose Award Semifinalist
- Davey O'Brien Award Semifinalist Maxwell Award Watch List

- Manning Award Midseason Watch List Manning Award Star of the Week (9/26)
- Davey O'Brien Award "Great 8" performance (Week 8, Week 9)
- Ranks third in the ACC and seventh in the Power Five with a 157.4 passer rating.
- Ranks third in the ACC with 34 total offensive TDs and is tied for fourth with 26 TD passes.
- Ranks eighth in the Power Five with an 5.20 TD/INT ratio and ranks ninth with a 7.3 TD pct.
- His 26 TD passes are the most in a single season in program history, passing Tyrod Taylor's 24 TD passes
- Leads the team with 713 rushing yards.
- Tossed 118 consecutive passes without an INT the
- fifth-longest streak at Tech in the past 30 seasons. Threw for 253 yards on 16 of 27 passing with two TD
- throws and a rushing TD vs. Virginia (11/26). Led the team with 67 rushing yards with a 23-yard TD run and threw for two TDs on 22 of 29 passing for 267 yards at Notre Dame (11/19).
- yards at wore barne (1775). Threw for 316 yards on 32 of 45 passing and ran for 75 yards with two rushing TDs vs Georgia Tech (11/12). Had a team-high 83 rushing yards with a seven-yard
- TD run and 192 yards on 15 of 27 passing at Duke
- Threw for a *career-high 403 yards* on 24 of 44 nassing with two TD passes at Pitt (10/27).
- His 403-passing yard performance was only the second 400-yard passing game by a VT QB in the

- Passed for 259 yards with two passing TDs and rushed for a *career-high 98 yards* vs. Miami (10/20). Threw for 307 yards on 20 of 33 passing and led the
- team with 61 rushing yards at Syracuse (10/15). Had an one-yard rushing TD on a **season-high 21**
- attempts two passing TDs at North Carolina (10/8). Threw for 282 yards on 13 of 20 passing and led the team with 97 yards on the ground, including a *career-long 55-yard TD run*, vs. East Carolina (9/24).
  - Went 16 for 28 for 253 yards and five TD passes to go along with 48 yards on the ground vs. Boston College (9/17).
- Tied the program's single-game record with five TD passes first set by Bryan Randall at Syracuse
- Completed 20 of 28 passes for 214 yards and TD pass vs. Tennessee (9/10).
  Is the only QB in Tech history to throw for at least 200
- yards in his four starts. Set a school record with four touchdown passes for a
- Tech QB in his first start vs. Liberty (9/3) and also had a team-high 46 rushing yards.
  - Won the starting job after a three-way quarterback battle in training camp.
- Is the first junior college quarterback to start for the Hokies in the modern era.
- Played the last two seasons at Trinity Valley CC after beginning his career at the Air Force Academy.
- 2015 Southwest Junior College Football Conference MVP.
- 2015 First Team SWJCFC.



	PASSING													RUSHING				
SEASON	GP	GS	EFFIC.	COMP	ATT	PCT.	YDS	TD	LNG	INT	ATT	YDS	AVG	LNG	TD			
2013	1	0	0.00	0	0	0.0	0	0	0	0	0	0	0.0	0	0			
2014	4	0	80.93	1	3	33.3	17	0	17	0	14	72	5.1	24	0			
2015	10	6	128.85	92	164	56.1	1155	11	61	7	88	224	2.5	22	3			
2016	7	0	95.52	9	20	45.0	81	1	31	0	20	124	6.2	26	2			
Career	22	6	124.52	102	187	54.5	1253	12	61	7	122	420	3.4	26	5			

- Went two for three passing, tossed a 31-yard TD and rushed five times for 32 yards vs. Virginia (11/26).
- Replaced an injured Jerod Evans in the second half and rushed seven times for 24 yards at Pitt (10/27).
- Saw reserve duty at North Carolina (10/8).
- Rushed for 68 yards on eight attempts vs. East Carolina (9/24).
- Ran the ball twice for 37 yards and had his fourth career rushing TD vs. Boston College (9/17).
- Completed five of nine passes for 31 yards vs. Liberty (9/3).
- Started six games after QB Michael Brewer's injury vs. Ohio State (9/7/15) and went 3-3.
- Set career-highs in attempts (35), completions (20), yards (281), rush attempts (19), rush yards (85) at ECU (9/26/15).
- Went 14 for 23 for 136 yards and a touchdown and ran 11 times for 26 yards at Miami (10/17/15).
- Went 14 for 28 for 158 yards with a career-high three TD passes and ran nine times for 44 yards vs. NC
- Went 15 for 23 for 230 yards and two TDs at Purdue (9/19/15). Ran 15 times for 24 yards and a five-yard



											R	USHING	ì		
SEASON	GP	GS	EFFIC.	COMP	ATT	PCT.	YDS	TD	LNG	INT	ATT	YDS	AVG	LNG	TD
2016	0	0	0	0	0	0	0	0	0	0	0	0	0	0	0

- Rated as a 4-star recruit by ESPN Football Recruiting and the 184th player in the 2016 ESPN Top 300.
- Also ranked as the No. 9 dual-threat quarterback and the No. 4 player in the state by ESPN.
- Rivals listed him No. 22 by position and No. 12 overall in the state.
- Father, Fred Jackson, has been a football coach for more than 40 years, including 23 seasons at Michigan.
- Fred was an all-conference quarterback at Jackson State after leading the conference in passing as a senior.
- Brother, Jeremy, was a wide receiver at Michigan from 2010-13.



			RUSHII	NG				RECEIVING					
SEASON	GP	GS	ATT	YDS	AVG	LONG	TD	NO	YDS	AVG	LONG	TD	
2013	13	2	5	9	1.8	3	0	12	78	6.5	18	0	
2014	13	6	32	140	4.4	17	0	20	230	11.5	26	1	
2015	13	5	61	260	4.3	29	2	16	193	12.1	51	2	
2016	12	10	61	269	4.4	32	2	19	251	13.2	52	3	
CAREER	51	23	159	678	4.3	32	4	67	752	11.2	52	6	

- Reese's Senior Bowl participant
- Pro Football Focus Midseason All-American
- Dante Hall Award Watch List
- Herbie Nominee: Unsung Hero
- Wuerffel Trophy Preseason Watch List
- Reese's Senior Bowl Watch List
- Set career-highs with 15 carries, 105 rushing yards and two rushing TDs vs. Virginia (11/26).
- Rushed four times for 26 yards and caught four passes for 30 yards at Notre Dame (11/19).
- Carried the ball eight times for 22 yards at Duke (11/5).
- Caught two passes for a career-best 72 yards and tossed his first career TD pass for a 13-yard score to FB Steven Peoples vs. Miami (10/20).
- Rushed eight times for 21 yards at Syracuse (10/15).
- Caught a TD pass for the third consecutive game, a 22-yard reception, at North Carolina (10/8).
- Caught a four yard TD pass vs. Boston College (9/17).
- Caught three passes for 47 yards and a seven yard TD catch vs. Tennessee (9/10).
- Rushed for 23 yards on seven carries in the season-opener vs. Liberty (9/3)



			RUSHI									
	RECEIVING											
SEASON	GP	GS	ATT	YDS	AVG	LONG	TD	NO	YDS	AVG	LONG	TD
2015	13	7	200	1043	5.2	63	7	12	64	5.3	19	1
2016	12	6	129	600	4.7	69	4	10	112	11.2	31	3
CAREER	25	13	329	1643	5.0	69	11	22	176	8.0	31	4

- Maxwell Award Preseason Watch List
- Athlon Sports Preseason Third Team Offense
- Ranks 25th in program history with 1,643 career rushing yards.
- Caught a 31-yard TD pass vs. Virginia (11/27).
- Turned in 72 yards rushing on 15 carries and a 14-yard TD run at Duke (11/5).
- Had a season-high 131 rushing yards on 18 carries vs. Miami (10/20).
- Led the team with 76 rushing yards on 17 carries and a rushing TD at North Carolina (10/8).
- Caught a 13-yard TD pass, his second receiving TD of the season, vs. East Carolina (9/24).
- Posted a 15-yard TD reception and a seven-yard TD run vs. Boston College (9/17).
- Rushed for 127 yards, including a career-long 69-yard TD run, on 14 carries vs. Tennessee (9/10), his fourth career 100-yard rushing game.
- Had 13 carries for 39 yards vs. Liberty (9/3).
- Had 16 carries for 81 yards and two touchdowns in the Independence Bowl vs. Tulsa (12/26/15).
- Had 29 carries for a career-high 142 yards and two touchdowns and one catch for two yards vs. Duke (10/24/15).
- Had a career-high 33 carries for 105 yards at Boston College (10/31/15).



	RECEIVING												
SEASON	GP	GS	NO	YDS	AVG	LONG	TD						
2016	8	0	3	25	8.3	10	0						

- Caught three passes for 25 yards vs. East Carolina (9/24).
- Made his Tech debut in the season-opening victory over Liberty (9/3).
- Did not see playing time last season after redshirting as a true freshman.
- A first-team 6A all-state selection by VirginiaPreps at wide receiver.
- A 2013 American Family Insurance First-Team All-USA Virginia Football selection.
- Led South Hampton Roads' public school players in receiving during the regular season and finished with 65 catches for 1,102 yards and 18 touchdowns .



	RECEIVING													
SEASON	GP	GS	NO	YDS	AVG	LONG	TD							
2014	13	11	56	709	12.7	33	6							
2015	13	12	75	1164	15.5	75	11							
2016	12	12	69	949	13.8	47	7							
Career	38	35	200	2822	14.1	75	24							

- ACSMA Second Team All-ACC
- 2016 Preseason All-ACC
- Biletnikoff Award Preseason Watch List
- Maxwell Award Preseason Watch List Herbie Nominee: Best Kent Secret
- Ranks fourth in the ACC with 80.1 receiving ypg and is
- tied for fourth with seven TD catches.
- His 24 career TD catches are the most among active ACC players and are the most in VT history, surpassing the previous mark of 22 held by Antonio Freeman.
- Ranks second all-time in career receiving yards at Tech with 2,822.
- Ranks first on the Hokies' all-time receptions list with 200. Hauled in four passes for 68 yards vs. Virginia (11/26).
- Led the team with 86 receiving yards and seven catches at Notre Dame (11/19).
- Caught eight passes for 85 yards with a five-yard TD catch vs Georgia Tech (11/12).
- Racked up a team-high 62 yards receiving on four catches at Duke (11/5).
- Had 10 catches and 143 receiving yards, both season-highs, with a TD reception and a career-long 26-yard rush at Pitt (10/27).
- Caught eight passes for 83 yards and had a 12-yard TD catch at Syracuse (10/15).

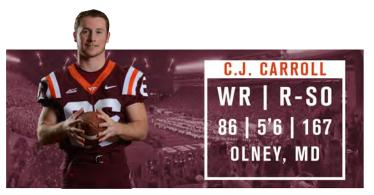
- Caught four passes for 117 yards and a 24-yard TD catch vs. East Carolina (9/24). Caught four passes for 91 yards and two TD catches
- for eight and 30 yards vs. Boston College (9/17). Caught 11 passes for 117 yards in the win vs. Liberty
- (9/3).
- Set a school record with 30 consecutive games with a
- least one reception (8/30/14-9/24/16). Had five straight games with a receiving TD (11/12/15-9/3/16), four straight 100-yard receiving games (11/21/15-9/3/16); both school records.
- Set the school single-season record with 11 TD catches in 2015 (Andre Davis/Antonio Freeman, 9 TD catches).
- Set the school record for catches in a season with 75 (prev. Jarrett Boykin with 61 in 2011).
- First Virginia Tech player to have more than 1.000 receiving yards in a single season.
- Set two career-highs and program bowl game records with 12 catches and 227 yards receiving in the Independence Bowl vs. Tulsa (12/26/15)
  - Had a *career-best three TD catches* vs. NC State (10/9/15).



CAM PHILLIPS WR | JR 5 | 6'0 | 199 LAUREL, MD

	RECEIVING											
SEASON	GP	GS	NO	YDS	AVG	LONG	TD					
2014	13	9	40	498	12.5	36	3					
2015	13	10	49	582	11.9	60	2					
2016	12	11	58	776	13.4	55	4					
Career	38	30	147	1856	12.6	60	9					

- Ranks fourth in the program's record book with 147 receptions and ranks eighth with 1.856 receiving yards.
- Ranks ninth in the ACC with 776 receiving yards and ranks seventh with 58 receptions.
- Had a game-high 87 receiving yards with six catches and a 39-yard TD reception vs. Virginia (11/26)
- Caught six passes for 56 yards and had a 16-yard TD catch at Notre Dame (11/19). Racked up a *career-high 10 catches* for 82 yards vs. Georgia Tech (11/12).
- Tallied three catches for 37 yards at Duke (11/5).
- Caught six passes for a *career-high 109 yards* and had a team-high 43 rushing yards at Pitt (10/27). Had seven catches for 64 yards vs. Miami (10/20).
- Had three catches for 83 yards at Syracuse (10/15).
- Had 42 all-purpose yards and recorded a tackle on special teams at North Carolina (10/8). Caught a 55-yard TD, blocked a punt and was credited with a half sack on a fake punt attempt vs. East Carolina (9/24).
- Had two receptions for 53 yards vs. Boston College (9/17).
- Matched his career-high with seven receptions for 77 yards vs. Tennessee (9/10).
  - Caught five passes for 53 yards with a 23-yard TD in the season-opener vs. Liberty (9/3).
- Ranked second on the team in receptions and receiving yards in 2015.



	RECEIVING												
SEASON	GP	GS	NO	YDS	AVG	LONG	TD						
2015	2	0	0	0	0	0	0						
2016	12	1	17	253	14.9	62	0						
Career	14	1	17	253	14.9	62	0						

- Had three receptions with a career-high 80 receiving yards in his first career start at Notre Dame
- Caught a *career-best five catches* and 65 receiving yards vs. Georgia Tech (11/12).
- Racked up 27 receiving yards on three catches at Duke (11/5).
- Had two catches and 33 receiving yards at Syracuse (10/15).
- Had 39 yards receiving including a 27-yard reception vs. Boston College (9/17).
- Rushed for 24 yards on two attempts and collected his first career catches vs. Liberty (9/3).
- Appeared in games vs. Furman (9/12/15) and at Purdue (9/19/15).
- Redshirted and worked on the scout team as a freshman.



			RECEIV	ING			
SEASON	GP	GS	NO	YDS	AVG	LONG	TD
2014	13	10	45	526	11.7	50	7
2015	13	13	40	530	13.3	46	6
2016	12	12	42	598	14.2	42	7
Career	38	35	127	1654	13.0	50	20

- ACSMA Third Team All-ACC
- Mackey Award Semifinalist
- Mackey Award Midseason Tight End of the Week Honorable Mention (11/2)
- Mackey Award Midseason Watch List
- Mackey Award Preseason Watch List
- Athlon Sports Preseason Second Team Offense
- Ranks fifth in program history with 127 receptions, ranks 12th with 1,654 receiving yards and ranks third with 20 career TD catches.
- Has started in 27 consecutive games, the longest active streak on the offense
- Had four catches for 69 yards and season-long 42-yard TD catch vs. Virginia (11/26). Caught a seven-yard TD pass at Notre Dame (11/19).
- - Caught two passes for 24 yards at Duke (11/5).
- Had six receptions and a career-high 145 receiving yards at Pitt (10/27).
- Caught a *career-high seven passes* for 66 yards and had two TD grabs vs. Miami (10/20).
- Had 79 receiving yards on five catches and had a 10-yard TD reception at Syracuse (10/15).
- Caught a game-long 28 yard pass at North Carolina (10/8).
- Caught two passes for 47 yards vs. East Carolina (9/24).
- Had four receptions for 48 yards vs. Boston College (9/17).
- Had three catches and four rushes for 22 yards vs. Tennessee (9/10), becoming the program's all-time tight end leader
- Registered his third career multi-TD receiving game with scoring grabs of 18 and 20 yards vs. Liberty (9/3). Set a *career-high* with *three touchdown catches* vs. Duke (10/24/15).



			RE	CEIVING			
SEASON	GP	GS	NO	YDS	AVG	LONG	TD
2016	12	0	1	8	8.0	8	0

- Forced a fumble and had two tackles wearing Frank Beamer's No. 25 on special teams at Pitt (10/27).
- Registered his first career reception for eight yards vs. East Carolina (9/24).
- Made his collegiate debut vs. Liberty (9/3).
- Rated as a 4-star recruit by ESPN and the 172nd player in the 2016 ESPN Top 300.
- Ranked the No. 9 player in the state of North Carolina and the No. 22 wide receiver in the country by ESPN.
- Rivals listed him No. 70 by position and No. 20 overall in the state.



	RECEIVING												
SEASON	SEASON GP GS NO YDS AVG LONG TD												
2016	11	1	5	43	8.6	13	3						

- Caught an 11-yard TD pass at Pitt (10/27).
- Hauled in an 11-yard reception vs. Miami (10/20).
- Caught a two-point conversion at Syracuse (10/15).
- Had a one-yard TD catch at North Carolina (10/8).
- Had one reception for 13 yards vs. East Carolina (9/24).
- Caught his first career pass, a seven-yard TD reception, vs. Boston College (9/17).
- Saw duty at TE in his first career game vs. Liberty (9/3).
- Redshirted as a true freshman.
- Ranked as the No. 11 tight end in the country and the No. 104 player in his state by ESPN Recruiting
- Ranked as the No. 53 tight end in the country by 247Sports.
- Listed as the No. 45 tight end in the country by Scout.
- Majoring in property management.



			RE	CEIVING									
SEASON	ASON GP GS NO YDS AVG LONG TD												
2015	1	0	0	0	0	0	0						
2016	6	0	0	0	0	0	0						
Career	7	0	0	0	0	0	0						

- Saw the field in Tech's victory vs. Liberty (9/3).
- Appeared in one game at East Carolina (9/26/15) and later redshirted.
- Signed with Virginia Tech in 2014, but spent a semester at Fork Union.
- Enrolled at Tech in January 2015.
- Rated the No. 7 Prep School Recruit in the country by the 247Sports Composite Rankings.
- Listed as the No. 1 prep tight end and the No. 3 prep player in Virginia by 247Sports.



				FIELD	GOALS						X-PTS	POINTS
SEASON	GAMES	MDE-ATT	PCT	1-19	20-29	30-39	40-49	50+	LNG	BLKD	MDE-ATT	PUINTS
2014	13	20-28	71.4	0-0	10-10	6-8	4-6	0-4	49	2	33-34	93
2015	13	23-30	76.7	0-0	2-2	8-9	13-16	0-3	48	0	41-42	110
2016	12	20-26	76.9	0-0	12-12	7-8	1-5	0-1	47	1	48-49	108
Career	38	63-84	75.0	0-0	24-24	21-25	18-27	0-8	49	3	122-125	311

- ACSMA Third Team All-ACC
- Lou Groza Award Preseason Watch List
- 2015 Lou Groza Award Semifinalist
- Five made FGs shy of tying Shayne Graham's school record of 68.
- Ranks third on the school's all-time scoring list with 311 career points.
- Ranks second among ACC kickers in scoring with 108 points.
- Went 2 for 2 on FGs, including the go-ahead FG from 20 yards, at Notre Dame (11/19).
- Set career-highs with six made FGs and 21 points, a program single-game record, at Pitt (10/27).
- His six made FGs at Pitt tied an ACC and program single game record.
- Went 3 for 4 on FGs, including a season-long 47 yarder, and 4 for 4 on PATs vs. Miami (10/20).
- Booted a 26 yard FG at Syracuse (10/15).
- Was 2 for 2 on FGs and 4 for 4 on extra points at North Carolina (10/8).
- Kicked a 20-field field goal and converted seven extra points, matching his career-high for the third time, vs. East Carolina (9/24).
- Went seven for seven on extra points vs. Boston College (9/17).
- Hit a 26-yard field goal and three PATs vs. Tennessee (9/10)
- Went two for three on field goals and four for four on extra points in the season-opening win vs. Liberty (9/3).
- Went two of two on field goals and a career-best seven-of-seven on extra points in the Independence Bowl vs. Tulsa (12/16/15).



			RUSHI	RUSHING								
SEASON	GP	GS	ATT	YDS	AVG	LONG	TD	NO	YDS	AVG	LONG	TD
2014	9	8	124	475	3.8	42	4	4	18	4.5	14	0
2016	9	0	59	244	4.1	19	2	1	2	2.0	2	0
CAREER	18	8	183	719	3.9	42	6	5	20	4.0	14	0

- Is out for the remainder of the season with a knee injury suffered at Notre Dame (11/19).
- Had eight carries for 28 yards at Notre Dame (11/19).
- Had a two-yard TD run at Pitt (10/27).
- Carried the ball six times for 28 yards vs. Miami (10/20).
- Rushed five times for 23 yards at Syracuse (10/15).
- Had 10 carries for 30 yards at North Carolina (10/8).
- Registered a six-yard TD run, his first since 2014, vs. East Carolina (9/24).
- Had 15 carries for 81 yards in his first appearance of the season vs. Boston College (9/17).
- Sat out 2015 as a redshirt.
- Rushed for a career-best 119 yards on 14 carries vs. Western Michigan (9/27/14).



	PUNTING											
SEASON	GAMES	NO.	YDS	AVG	LONG	TB	FC	I-20	50+			
2016	12	56	2,134	38.1	61	2	25	25	8			

- Went over 2,000 punting yards and placed two punts inside the 20 at Notre Dame (11/19).
- Placed three punts inside the 20 at Pitt (10/27).
- Averaged a season-best 47.6 yards per punt, booted a career-long 61 yard punt and placed four balls inside the 20 vs. Miami (10/20).
- Averaged 41.6 yards per punt and placed two punt inside the 20 yard line at Syracuse (10/15).
- Had a career-long 58-yard punt with one touchback at North Carolina (10/8).
- Placed three punts inside the 20 vs. East Carolina (9/24).
- Punted four balls inside the 20-yard line vs. Boston College (9/17).
- Booted a 43-vard punt with two fair catches vs. No. 17 Tennessee (9/10).
- Averaged 39 yards per punt including a 52-yarder in his first game as a punter vs. Liberty (9/3).
- Did not see playing time last season.
- Joined the program as an invited walk-on.




SEASON	GP	GS
2015	12	0
2016	12	12
Career	24	12

- Made his 12th straight start at left tackle vs. Virginia (11/26).
- Started at left tackle vs. Tennessee (9/10).
- Registered his first-career start at left tackle vs. Liberty (9/3).
- Appeared in 12 games as a freshman.
- His parents are originally from Suriname, a country in South America.
- Was a top-flight shot put competitor at Columbia High School.



SEASON	GP	GS
2016	12	0

- Spent last season redshirting.
- A 2013 All-New Jersey second-team selection.
- A first-team all-state selection by the Star-Ledger following his senior season.
- A second-team all-state choice by MSG Varsity as a senior.
- Listed as the No. 27 prospect in New Jersey by Rivals coming out of high school.



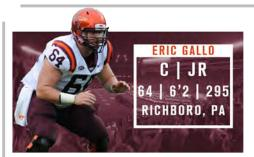
SEASON	GP	GS
2015	1	0
2016	12	3
Career	13	3

- Started at tight end wearing No. 90 vs. Virginia (11/26).
- Saw time at tight end wearing No. 80 at Notre Dame
- Started at left guard vs. Tennessee (9/10).
- Registered his first career start at left guard vs. Liberty (9/3).
- Redshirted as a true freshman.
- Dressed for several games early on but sustained an injury in practice the week of the Georgia Tech game.
- Later underwent season-ending surgery on his left shoulder.
- Majoring in consumer studies.



SEASON	GP	GS
2014	13	6
2015	13	12
2016	12	10
Career	38	28

- ACSMA Honorable Mention All-ACC
- Pro Football Focus National Guard of the Week
- Outland Trophy Preseason Watch List
- Athlon Sports ACC Preseason Third Team Offense
- First start of the season came at left guard vs. Boston College (9/17).
- Played in all 13 games with 12 starts at left guard as a sophomore.



SEASON	GP	GS
2014	3	0
2015	13	13
2016	11	10
Career	27	23

- Rimington Trophy Preseason Watch List
- Started and played 13 games at center in 2015.
- Majoring in finance.



SEASON	GP	GS
2014	1	0
2015	4	1
2016	6	2
Career	11	3

- Saw time at guard at Notre Dame (11/19).
- Appeared at guard in the win at Duke (11/5).
- Made his second consecutive start at center vs. Boston College (9/17).
- Started at center vs. Tennessee (9/10)
- Made first career start vs. NC State (10/9/15).
- Father, Eugene, was an All-American offensive lineman at Virginia Tech and an NFL player who now coaches in the NFL with the Philadelphia Eagles



SEASON	GP	GS
2013	5	0
2014	13	10
2015	13	13
2016	12	12
Career	43	35

- ACSMA Third Team All-ACC
- Has started in 25 consecutive games, tied for the secondlongest streak on the offense.
- Started and played in all 13 games at right guard in 2015.



SEASON	GP	GS
2014	1	0
2015	2	0
2016	9	0
Career	12	0

- Saw the field in the win vs. Liberty (9/3)
  - Played in two games in 2015.



SEASON	GP	GS
2013	13	13
2014	9	9
2015	13	13
2016	12	12
Career	47	47

- ACSMA Third Team All-ACC
- Athlon Sports ACC Preseason Fourth Team Offense
- Has started all 12 games at right tackle this season.
- His 47 career starts are the most on the team.
- Has started in 25 consecutive games on the offensive line dating back to last season, tied for the second-longest streak on the offense.
- Started and played all 13 games at left tackle in 2015.



SEASON	GP	GS
2014	5	0
2015	12	0
2016	7	0
Career	24	0

- Played in 12 games last season.
  - Appeared on special teams in six games.



TACKLES					SACKS	ACKS PASS DEFENSE				PUNT RETURNS					
SEASON	GP	GS	UA	Α	TTL	TFL-YDS	NO-YDS	INT	BU	PD	NO.	YDS	AVG	TD	LONG
2014	13	1	2	1	3	0.0-0	0.0-0	0	1	1	36	249	6.9	0	38
2015	13	6	16	8	24	0.5-1	0.0-0	2	5	7	31	241	7.8	1	67
2016	9	9	5	6	11	0.0-0	0.0-0	3	8	11	25	221	8.8	1	87
Career	35	16	23	15	38	0.5-1	0.0-0	5	14	19	92	711	7.7	2	87

- ACSMA Third Team All-ACC
- Midseason FSPN.com All-ACC
- DNP vs. Georgia Tech (11/12), at Notre Dame (11/19) and vs. Virginia (11/26) due to an ankle injury.
- One of two FBS players (Adoree Jackson, USC) with 450+ KO return yards, 200+ punt return yards and three or more INTs.
- Leads the ACC with 25 punt returns and ranks third with 221 punt return yards.
- Ranks 24th in the Power Five with 681 combined punt/KO return yards.
- Tied for seventh in the ACC with 11 passes defended and is tied for fifth with three INTs.
- Blocked a 30-yard FG attempt that was returned by CB Adonis Alexander for a 75-yard TD at Duke (11/5).
- Picked up a tackle and two pass breakups at Pitt (10/27).
- Had two tackles, a pass breakup and 90 KO return yards at Syracuse (10/15).
- Attempted the first two punts of his career to go along with an INT and a career-best three pass breakups at North Carolina (10/8).
- Returned a punt 87 yards for a TD, a career-long the third-longest in program history, and had a pass breakup vs. East Carolina (9/24).
- Had two tackles vs. Boston College (9/17).
- Averaged 21.2 yards per kick on returns vs. Tennessee (9/10).
- Set a career-high with two interceptions and had three passes defended vs. Liberty (9/3).
- Set a career-high with 132 punt return yards in the Independence Bowl vs. Tulsa (12/21/15).
- Returned a career-high of five punt returns with four tackles in his start at Purdue (9/19/15).



		T/	CKLES		SACKS	PA	SS D	EFENSE		
SEASON	GP	GS	UA	Α	TTL	TFL-YDS	NO-YDS	INT	BU	PD
2014	0	0	0	0	0	0	0	0	0	0
2015	1	0	0	0	0	0	0	0	0	0
2016	11	0	1	3	4	0.5-0	0.0-0	0	0	0
Career	12	0	1	3	4	0.5-0	0.0-0	0	0	0

- Posted a tackle and 0.5 TFL, the first of his career, vs. Virginia (11/26).
- Had a tackle on special teams at Pitt (10/27).
- Recorded two tackles, the first of his career, vs. Boston College (9/17).
- Saw first action of the season and a fielded a punt vs. Liberty (9/3)
- Appeared in one game last season, his collegiate debut, against Furman (9/12/15).
- Majoring in building construction and real estate.



		1	ACKLES	3			SACKS	PAS	S DEFI	ENSE
SEASON	GP	GS	UA	Α	TTL	TFL-YDS	NO-YDS	INT	BU	PD
2013	12	9	20	7	27	2.0-8	0.0-0	5	8	13
2014	3	3	5	1	6	0.0-0	0.0-0	0	5	5
2015	13	10	20	11	31	1.0-1	0.0-0	0	10	10
2016	12	12	24	12	36	4.0-15	0.0-0	0	11	11
Career	40	34	69	31	100	7.0-24	0.0-0	5	34	39

- Athlon Sports ACC Preseason Fourth Team Defense
- 2013 Third Team All-ACC
- Tied for seventh in the ACC with 11 PDs.
- Had two tackles, one TFL and three PBUs vs. Virginia (11/26).
- Was in on a TFL vs. Georgia Tech (11/12).
- Had five tackles and a pass breakup at Duke (11/5).
- Matched his career-high of five tackles for a third time and had a TFL at Pitt (10/27).
- Had two tackles and forced a fumble vs. Miami (10/20).
- Tallied three tackles and two pass breakups at Syracuse (10/15). Had 0.5 TFL and forced a fumble at North Carolina (10/8).
- Tallied four tackles, a TFL and three pass breakups vs. Boston College (9/17).
- Had two tackles vs. Tennessee (9/10).
- Broke up two passes and had three tackles vs. Liberty (9/3).
- Collected two tackles, a pass breakup and pass defended vs. Ohio State (9/7/15).
- Made three tackles with a breakup and pass defended vs. Pittsburgh (10/3/15).
- Set career-highs with four pass breakups and four passes defended vs. NC State (10/9/15).



		TAC	KLES				SACKS	PA	SS DEFE	NSE
SEASON	GP	GS	UA	Α	TTL	TFL-YDS	NO-YDS	INT	BU	PD
2016	0	0	0	0	0	0	0	0	0	0

- Rated as a three-star recruit by 247Sports, Scout and Rivals.
- Scout ranked him No. 2 by position in the state of New Jersey, while Rivals had him ranked the No. 21 overall athlete in the state and 247Sports has him No. 28.
- As a quarterback, threw for 1,569 yards and 13 touchdowns his senior season (to only six interceptions) and ran for 262 yards and four scores.
- On defense, had 16 tackles, five interceptions and four pass break-ups.



		T/	ACKLES				SACKS	PA	SS DEF	ENSE
SEASON	GP	GS	UA	Α	TTL	TFL-YDS	NO-YDS	INT	BU	PD
2013	12	2	8	14	22	0.0-0	0.0-0	0	0	0
2014	13	11	50	23	73	8.5-21	1.5-9	1	11	12
2015	13	13	65	42	107	3.0-10	1.0-8	1	8	9
2016	12	12	42	35	77	2.5-5	0.0-0	0	2	2
Career	50	38	165	114	279	14.0-36	2.5-17	2	21	23

- ACSMA Honorable Mention All-ACC
- Bednarik Award Preseason Watch List
- Athlon Sports ACC Preseason Third Team Defense
- Reese's Senior Bowl Watch List
- Ranks third on the squad with 77 tackles (42 solo).
- Had three tackles and 24 return yards off an INT caught by CB Adonis Alexander vs. Virginia (11/26)
- Tallied eight total tackles and 0.5 TFL at Duke (11/5).
- Had seven total tackles and a TFL at Pitt (10/27).
- Ranked second on the team with nine total tackles vs. Miami (10/20).
- Recorded seven total tackles at Syracuse (10/15).
- Had three total tackles and a TFL at North Carolina (10/8).
- Had a team-best 11 tackles and a pass defended vs. East Carolina (9/24).
- Forced the first fumble of his career vs. Boston College (9/17).
- Registered his eighth straight game of five tackles or more after tallying eight vs. Tennessee (9/10).
- Tied for the team-high with seven total tackles vs. Liberty (9/3).
- Registered a career-high of 13 tackles vs. Furman (9/12/15).
- Made six tackles with a career-high three passes defended at Boston College (10/31/15).



			TACKLE	S			SACKS	PAS	S DEFE	NSE
SEASON	GP	GS	UA	Α	TTL	TFL-YDS	NO-YDS	INT	BU	PD
2013	13	0	5	3	8	0.0-0	0.0-0	0	1	1
2014	9	1	1	3	4	0.0-0	0.0-0	0	0	0
2015	11	0	5	3	8	0.0-0	0.0-0	0	0	0
2016	10	0	7	2	9	0.0-0	0.0-0	0	0	0
Career	43	1	18	11	29	0.0-0	0.0-0	0	1	1

- Posted four tackles vs. Virginia (11/26).
- Had two tackles, both solo stops, at Notre Dame (11/19).
- Returned two kicks for 40 yards at Duke (11/5).
- Returned a kick off 15 yards at Syracuse (10/15).
- Recovered a fumble on special teams vs. East Carolina (9/24).
- Had two tackles vs. Tennessee (9/10).
- Had two kickoff returns for 75 total yards including a 39-yard return in the Independence Bowl vs. Tulsa (12/26/15).
- Recorded a career-high five tackles vs. Furman (9/12/15).
- Returned a kickoff for a career-long 82 yards with two additional returns at Purdue (9/19/15).
- Had three kickoff returns for 58 yards with a long of 24 at Miami (10/17/15).
- Had a 41-yard kickoff return at Virginia (11/28/15).



		TAC	KLES				SACKS	PAS	S DEF	ENSE
SEASON	GP	GS	UA	Α	TTL	TFL-YDS	NO-YDS	INT	BU	PD
2015	13	8	16	18	34	1.5-2	0.0-0	0	7	7
2016	12	11	39	33	72	1.5-3	0.0-0	3	3	6
Career	25	19	55	51	106	3.0-5	0.0-0	3	10	13

- ACSMA Honorable Mention All-ACC
- ACC Defensive Back of the Week (10/24).
- Tied for fifth in the ACC with three INTs.
- Tallied three tackles vs. Virginia (11/26).
- Had eight total tackles at Notre Dame (11/19).
- Led the team with a career-high 14 total tackles at Duke (11/5).
- Led the team with 10 tackles to go along with a TFL and PB at Pitt (10/27).
- Had an INT and seven tackles vs. Miami (10/20).
- Had two tackles and his second INT of the season at Syracuse (10/15).
- Tallied four tackles, a pass breakup and recovered a fumble at East Carolina (10/8).
- Ranks third on the team with 24 tackles (11 solo).
- Posted eight tackles and 0.5 TFL vs. East Carolina (9/24).
- Had four tackles vs. Boston College (9/17).
- Racked up seven tackles with a pass breakup vs. Tennessee (9/10).
- Tallied his first career interception and had five tackles vs. Liberty (9/3).



		1	TACKLES	;			SACKS	PAS	SS DEF	ENSE
SEASON	GP	GS	UA	Α	TTL	TFL-YDS	NO-YDS	INT	BU	PD
2014	12	0	2	2	4	0.0-0	0.0-0	0	0	0
2015	6	0	1	0	1	0.0-0	0.0-0	0	0	0
2016	10	0	0	3	3	0.0-0	0.0-0	0	0	0
Career	28	0	3	5	8	0.0-0	0.0-0	0	0	0

- Had a tackle vs. Virginia (11/26).
- Assisted on a tackle vs. Tennessee (9/10)
- Recorded a tackle vs. NC State (10/9/15).
- Father, Myron, played football at Vrginia Tech.
- Cousin of former Hokie player Tyrel Wilson.
- Majoring in residential environments and design.



		1	TACKLE	S			SACKS		PASS	DEFEN	SE
SEASON	GP	GS	UA	Α	TTL	TFL-YDS	NO-YDS	INT	BU	PD	QBH
2013	11	0	1	2	3	0.0-0	0.0-0	0	0	0	0
2014	13	13	26	27	53	14.5-83	9.5-72	0	1	1	19
2015	13	13	18	21	39	9.5-38	4.5-18	0	3	3	6
2016	11	11	16	15	31	8.5-38	6.5-35	0	2	2	11
Career	48	37	61	65	126	32.5-159	20.5-125	0	6	6	36

- ACSMA Honorable Mention All-ACC
- Nagurski Trophy Preseason Watch List
- Athlon Sports Preseason Second Team Defense
- Reese's Senior Bowl Watch List
- ACC Defensive Player of the Week (9/26).
- Had two tackles, a sack and three OBH vs. Virginia (11/26).
- Registered six tackles, two TFL and one sack at Notre Dame (11/19).
- Had two tackles and a QB hurry vs. Georgia Tech (11/12).
- Did not play due to injury vs. Miami (10/20).
- Tallied a pass breakup at North Carolina (10/8).
- Had 2.0 sacks, five total tackles and two QB hurries vs. East Carolina (9/24).
- Posted three tackles, a TFL and two QB hurries vs. Boston College (9/17).
- Had 1.5 sacks and a broke up a pass vs. Tennessee (9/10).
- Turned in four tackles, a QB hurry and a sack vs. Liberty (9/3).
- Posted a career-high nine tackles with 2.5 tackles for loss, 1.5 sacks and one pass defended vs. NC State (10/9/15).
- Tallied a career-high three sacks vs. North Carolina (10/4/14).
- Career-high 3.5 tackles for loss came vs. East Carolina (9/13/14)



							SACKS		PASS	DEFE	ISE
SEASON GP GS UA A TTL TFL-YDS								INT	BU	PD	QBH
2016	2016 12 1 12 19 31 5.0-18								0	0	3

- Tallied two tackles vs. Virginia (11/26).
- Posted three tackles and 0.5 TFL at Notre Dame (11/19).
- Had 0.5 TFL vs. Georgia Tech (11/12).
- Racked up a career-best six total tackles at Duke (11/5).
- Registered 1.5 sacks in his first career start vs. Miami (10/20).
- Had four total tackles at Syracuse (10/15).
- Set a career-high with 2.0 TFL vs. East Carolina (9/24).
- Had two tackles and 0.5 TFL, the first of his career, vs. Boston College (9/17).
- Posted two tackles and a QB hurry in his Tech debut vs. Liberty (9/3).
- Spent last season redshirting.
- Listed as the No. 21 weakside defensive end in the nation and the No. 17 prospect in the state by Rivals.
- Ranked as the No. 231 prospect in the country, the No. 4 weakside defensive end in the country and the No. 12 player in his state by 247Sports.
- Was listed as the No. 46 defensive end in the country and the No. 8 defensive end in the East by Scout.
- Ranked as the No. 30 defensive end in the country, the No. 39 player in his region and the No. 13
  player in the state by ESPN Recruiting Nation.



			TACKLES	3			SACKS	I	PASS	DEFE	NSE
SEASON	GP	GS	UA	Α	TTL	TFL-YDS	NO-YDS	INT	BU	PD	QBH
2014	0	0	0	0	0	0	0	0	0	0	0
2015	12	1	4	8	12	2.5-9	1.0-5	0	0	0	0
2016	12	12	19	22	41	7.0-23	2.0-16	0	1	1	3
Career	24	13	23	30	53	9.5-32	3.0-21	0	1	1	3

- Recorded his first PBU vs. Virginia (11/26).
- Had a career-high 10 tackles vs. Georgia Tech (11/12).
- Racked up four tackles and 0.5 TFL at Pitt (10/27).
- Had a *career-high 2.5 TFL* and 2.0 sacks vs. Miami (10/20).
- Tallied six total tackles, 1.5 TFL and blocked a FG attempt at Syracuse (10/15).
- Posted 2.0 TFL at North Carolina (10/8).
- Had two tackles and 0.5 TFL vs. Boston College (9/17).
- Recorded four tackles and two QB hurries vs. Liberty (9/3).
- His older brother, Anthony, was a starting center for Virginia's football team



			TACKLE	S			SACKS		PASS [	DEFEN	SE
SEASON									BU	PD	QBH
2014	13	0	3	2	5	0.0-0	0.0-0	0	0	0	0
2015	11	0	0	4	4	0.0-0	0.0-0	0	0	0	0
2016	10	0	2	1	3	1.5-7	0.5-4	0	0	0	0
Career 34 0 5 7 12 1.5-7							0.5-4	0	0	0	0

- Assisted on his first-career sack at Duke (11/5).
- Recorded his first-career TFL vs. East Carolina (9/24).
- Appeared in 11 games as a redshirt sophomore.
- Recorded first tackle of the season vs. Furman (9/12/15).
- Tied a career high two tackles vs. NC State (10/9/15).

  Made one tackle vs. Duke (10/24/15).



			TACKLE	S			SACKS	PAS	SS DEF	ENSE
SEASON	GP	GS	NO-YDS	INT	BU	PD				
2015	13	2	20	10	30	4.0-17	0.0-0	0	1	1
2016	12	12	29	25	54	6.0-20	0.0-0	2	5	7
Career	25	14	49	10.0-37	0.0-0	2	6	8		

- Had four tackles, a TFL and his first-career forced fumble vs. Virginia (11/26).
- Had five total tackles and 1.5 TFL at Notre Dame (11/19).
- Racked up five total tackles vs. Georgia Tech (11/12).
- Had seven tackles, two PBs and a QB hurry at Duke (11/5).
- Tallied six tackles, a TFL and an INT at Pitt (10/27).
- Ranked second on the team with nine total tackles and has a pass breakup at Syracuse (10/15).
- Posted three total tackles vs. Miami (10/20).
- Tallied two tackles and a TFL at North Carolina (10/8).
- Had three total tackles and a QB hurry vs. East Carolina (9/24).
- Turned in four tackles and 0.5 TFL vs. Boston College (9/17)
- Had a TFL and his first career interception vs. Tennessee (9/10).
- Matched the team-lead with two pass breakups vs. Liberty (9/3).
- Had two tackles and recovered a fumble in his collegiate debut vs. Ohio State (9/7/15),
- Had a *career-best 2.0 tackles for loss* vs. NC State (10/9/15).
- Made a *career-high nine tackles* in the Independence Bowl vs. Tulsa (12/26/15).



		T/	CKLES	3			SACKS	PAS	S DEFI	ENSE
SEASON	GP	GS	UA	Α	TTL	TFL-YDS	NO-YDS	INT	BU	PD
2014	6	0	1	2	3	0.0-0	0.0-0	0	0	0
2015	13	5	16	13	29	0.5-1	0.0-0	0	2	2
2016	12	1	4	9	13	2.0-6	0.5-1	0	3	3
Career	31	6	21	24	45	2.5-7	0.5-1	0	5	5

- Recorded a PBU at Notre Dame (11/19).
- Had three tackles, 0.5 TFL, a PBU and a fumble recovery in his first start of the season vs. Georgia Tech (11/12).
- Had a pass breakup at Pitt (10/27).
- Posted 0.5 sacks, 1.5 TFL and four total tackles vs. East Carolina (9/24).
- Had two tackles vs. Tennessee (9/10).
- Credited with an assisted tackle vs. Liberty (9/3).
- Started and had seven tackles in the Independence Bowl vs. Tulsa (12/26/15).
- Recovered a fumble against Ohio State (9/7/15).
- Tallied three tackles in his first collegiate start at Boston College (10/31/15).
- Collected four tackles and a pass defended after starting at Georgia Tech (11/12/15).
- Recorded a career-high eight tackles and one fumble recovery vs. North Carolina (11/21/15).
- Was in on his first-career tackle for loss at Virginia (11/28/15).



		1	TACKLI	ES			SACKS	PAS	S DEFE	NSE
SEASON	GP	GS	UA	Α	TTL	TFL-YDS	NO-YDS	INT	BU	PD
2014	12	4	27	27	54	4.0-11	2.0-8	0	0	0
2015	11	11	41	32	73	11.5-49	4.0-39	1	3	4
2016	12	12	47	55	102	5.0-18	2.0-11	2	4	6
Career	35	27	115	114	229	20.5-78	8.0-58	3	7	10

- ACSMA Third Team All-ACC
- ACC Linebacker of the Week (11/28)
- Pro Football Focus National Team of the Week (10/11).
- Leads the team and ranks 10th in the ACC with 102 total tackles (47 solo).
- Posted six tackles, an INT and a fumble recovery returned 70 yards for a TD vs. Virginia (11/26).
- Had a team-high 11 total tackles at Notre Dame (11/19).
- Led the team with 14 tackles and had a sack vs. Georgia Tech (11/12).
- Racked up eight tackles and 0.5 TFL at Duke (11/5).
- Registered four tackles, 0.5 TFL and a forced fumble at Pitt (10/27).
- Had two tackles and tied his career-high with two pass breakups vs. Miami (10/20).
- Tallied eight tackles and a pass breakup at Syracuse (10/15).
- Had a team-high 12 tackles, 1.5 TFL, 0.5 sacks and an INT at North Carolina (10/8).
- Racked up eight tackles and a half sack vs. East Carolina (9/24).
- Posted seven tackles and his fourth-career fumble recovery vs. Boston College (9/17).
- Has posted seven or more tackles in eight-consecutive games.
   Shared the team-high with seven tackles us. Liberty (9/3)
- Shared the team-high with seven tackles vs. Liberty (9/3).
   Had a season-high of 12 tackles, tying a career-high 2.5 tackles for loss at Georgia Tech (11/12/15).
- Had a *career-high 15 tackles* with a TFL vs. Tennessee (9/10).
- Career-high two sacks came at Wake Forest (11/22/14).



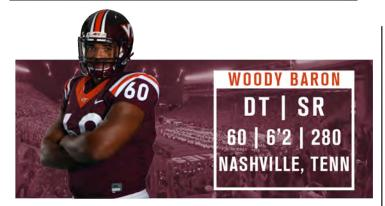
		TAC	KLES				SACKS	PAS	S DEFE	NSE
SEASON	GP	GS	UA	Α	TTL	TFL-YDS	NO-YDS	INT	BU	PD
2014	2	0	1	1	2	0.0-0	0.0-0	0	0	0
2015	4	2	7	6	13	3.5-11	1.0-8	1	0	1
2016	12	0	3	7	10	0.0-0	0.0-0	0	0	0
Career	18	2	11	14	25	3.5-11	1.0-8	1	0	1

- Had two tackles and QBH vs. Virginia (11/26).
- Had three tackles at Notre Dame (11/19).
- Picked up a tackle vs. Georgia Tech (11/12).
  Was in on two tackles vs. Tennessee (9/10).
- Posted two tackles vs. Liberty (9/3).
- Collected two tackles vs. Furman (9/12/15).
- Made one tackle, defended one pass and recorded his first-career interception at Purdue (9/19/15).
- Set career-highs with 10 tackles and 3.5 tackles for loss at East Carolina (9/26/15).



		TAC	CKLES				SACKS	PAS	S DEFE	NSE
SEASON	GP	GS	UA	Α	TTL	TFL-YDS	NO-YDS	INT	BU	PD
2015	13	2	6	5	11	2.5-7	0.0-0	0	0	0
2016	12	12	47	44	91	17.0-62	4.5-27	0	2	2
Career	25	14	53	49	102	19.5-69	4.5-27	0	2	2

- ACSMA Second Team All-ACC
- ACC Linebacker of the Week (10/24)
- Ranks second on the team and seventh in the ACC with 17.5 TFLs.
- Ranks second on the team and 15th in the conference with 91 total tackles.
- Recorded five tackles and 1.5 TFL vs. Virginia (11/26).
- Had seven tackles, 0.5 TFL and a PBU at Notre Dame (11/19).
- Registered two TFL, 12 tackles and forced a fumble vs. Georgia Tech (11/12).
- Had 10 tackles and a sack at Duke (11/5).
- Collected three tackles and a TFL at Pitt (10/27).
- Had a team-high 10 total tackles with two TFLs and one sack vs. Miami (10/20).
- Led the team and set a *career-high with 16 total tackles* with 1.5 TFL at Syracuse (10/15).
- Posted seven tackles, 1.5 TFL, a sack and a pass breakup at North Carolina (10/8).
- Had nine tackles and a career-high 1.5 sacks vs. East Carolina (9/24).
- Had seven tackles and matched his career-high with 2.5 TFL vs. Boston College (9/17).
- Recorded two tackles and 0.5 tackles for loss vs. Tennessee (9/10).
- Recovered a fumble, had three tackles and a TFL vs. Liberty (9/3).



		1	ACKLES				SACKS	PASS DEFENS			NSE
SEASON	GP	GS	UA	Α	TTL	TFL-YDS	NO-YDS	INT	BU	PD	QBH
2013	13	0	4	4	8	0.0-0	0.0-0	0	0	0	4
2014	12	2	1	6	7	1.0-1	0.5-1	0	0	0	2
2015	13	5	16	12	28	8.0-31	3.0-22	0	0	0	1
2016	12	12	34	16	50	17.5-65	4.5-25	0	0	0	5
Career	50	19	55	38	93	26.5-97	8.0-48	0	0	0	12

- ACSMA First Team All-ACC
- Pro Football Focus ACC Team of the Week (week 10)
- ACC Defensive Lineman of the Week (10/24)
- Tied for fifth in the ACC with 17.5 TFL.
- Turned in two tackles and 0.5 TFL vs. Virginia (11/26).
- Had two tackles and a TFL at Notre Dame (11/19).
- Set a career-high with 10 tackles and had 3.0 TFL vs. Georgia Tech (11/12).
- Collected nine tackles, with 3.5 TFL and 0.5 sacks at Duke (11/5).
- Set *career-highs* with *4.5 TFLs and 2.5 sacks* vs. Miami (10/20).
- Had five tackles, 2.0 TFL and a sack at Syracuse (10/15).
- Racked up three tackles, a half sack and a nine-yard fumble recovery at North Carolina (10/8).
- Posted a TFL vs. East Carolina (9/24).
- Had two tackles, including a TFL, vs. Boston College (9/17).
- Had three total tackles and 0.5 TFL vs. Tennessee (9/10).
- Had five total tackles vs. Liberty (9/3).



		TAI	CKLES				SACKS	PAS	S DEFE	NSE
SEASON	GP	GS	UA	Α	TTL	TFL-YDS	NO-YDS	INT	BU	PD
2015	12	8	37	18	55	0.5-1	0.0-0	4	6	10
2016	11	3	23	12	35	1.0-1	0.0-0	2	6	8
Career	23	11	60	30	90	1.5-2	0.0-0	6	12	18

- Racked up four tackles, a QBH and an INT vs. Virginia (11/26).
- Tied his career-high with nine tackles and tallied a PBU at Notre Dame (11/19).
- Had a tackle and a PBU in his first start of the season vs. Georgia Tech (11/12).
- Returned a blocked FG for a 75-yard TD to go along with three tackles and a PB at Duke (11/5).
- Had four tackles, including three solo stops, at Pitt (10/27).
- Tallied three total tackles, a pass defended and recovered a blocked FG vs. East Carolina (9/24).
- Had four tackles, two passes defended and his first interception of the season vs. Boston College (9/17).
- Posted two tackles in his first appearance of the season vs. Tennessee (9/10).
- Had a career-high nine tackles including 0.5 TFL vs. Duke (10/24/15).
- Picked off a pass and tallied a career-high three passes defended vs. Virginia (11/28/15).



		T	ACKLES				SACKS	I	PASS	DEFEN	ISE
SEASON	GP	GS	UA	Α	TTL	TFL-YDS	NO-YDS	INT	BU	PD	QBH
2014	11	0	1	8	9	1.0-5	0.0-0	0	0	0	0
2015	0	0	0	0	0	0	0	0	0	0	0
2016	12	4	10	16	26	6.0-24	1.5-14	0	4	4	4
Career	23	4	11	24	35	7.0-29	1.5-14	0	4	4	4

- Pro Football Focus ACC Team of the Week (week 10)
- Posted a tackle and 0.5 TFL at Notre Dame (11/19).
- Registered four tackles vs. Georgia Tech (11/12).
- Had two tackles and a sack at Duke (11/5).
- Had three tackles, a TFL and a pass breakup at Pitt (10/27).
- Tallied three tackles and 0.5 sacks in his first career start vs. Miami (10/20).
- Had a career-high four tackles and a pass breakup at Syracuse (10/15).
- Posted three tackles and had a personal-best 2.5 TFL vs. East Carolina (9/24).
- Had three tackles, 0.5 TFL and his first-career pass breakup vs. Boston College (9/17).
- Tallied his first tackle of the season vs. Tennessee (9/10).
- Appeared in the season-opener vs. Liberty (9/3) and registered a QB hurry.
- Redshirted last season
- Played in 11 games as a true freshman.



	TACKLES								PASS DEFENSE		
SEASON	GP	GS	UA	Α	TTL	TFL-YDS	NO-YDS	INT	BU	PD	QBH
2013	13	0	7	7	14	7.0-23	2.0-9	0	0	0	4
2014	13	10	15	19	34	9.5-46	4.5-31	0	0	0	10
2015	13	0	5	3	8	1.5-2	0.0-0	0	1	1	0
2016	10	8	8	5	13	4.0-7	0.5-1	0	1	1	1
Career	49	18	35	34	69	22.0-78	7.0-41	0	2	2	15

- Matched his career-high of 2.0 TFL vs. Virginia (11/26).
- Saw time at DT and on special teams vs. Georgia Tech (11/12) and at Notre Dame (11/19).
- Did not play due to an ankle injury vs. Miami (10/20), at Pitt (10/27), at Duke (11/5).
- Had 0.5 TFL and a pass breakup at North Carolina (10/8).
- Had two tackles, including a TFL, vs. East Carolina (9/24).
- Tallied two tackles, vs. Boston College (9/17).
- Had a half sack and four total tackles vs. Tennessee (9/10).
- Collected three total tackles, including two solo stops, vs. Liberty (9/3).
- Logged one pass breakup and defended a pass vs. Furman (9/12/15).
- Recorded a season-high three tackles with 1.0 tackle for loss at Georgia Tech (11/12/15).
- Registered a career-high two sacks at Wake Forest (11/22/14).
- Last matched his career-high of five tackles vs. Virginia (11/28/15)



			TACKLI	ES			SACKS	I	PASS	DEFEN	ISE
SEASON	GP	GS	UA	Α	TTL	TFL-YDS	NO-YDS	INT	BU	PD	QBH
2016	12	0	6	9	15	5.5-11	0.0-0	0	0	0	2

- Picked up a TFL vs. Virginia (11/26).
- Had a TFL at Notre Dame (11/19).
- Collected two tackles and 0.5 TFL vs. Georgia Tech (11/12).
- Had two tackles and 0.5 TFL vs. Miami (10/20).
- Tallied two tackles, 0.5 TFL and a QB hurry at North Carolina (10/8).
- Had two tackles, 0.5 TFL and blocked a 26-yard FG attempt vs. East Carolina (9/24).
- Registered his first-career TFL and finished with 1.5 vs. Tennessee (9/10).
- Made his Tech debut vs. Liberty (9/3).
- Spent last season redshirting.
- Now weighs 328 pounds after dropping a significant amount of weight in the offseason.
- Ranked as the No. 19 overall player in the country, the No. 4 defensive tackle in the country, the No. 2 player in his region and the No. 2 player in the state by ESPN Recruiting Nation.
- Rated as the No. 39 overall player in the country by PrepStar.
- Listed as the No. 174 player nationally, the No. 17 defensive tackle in the country and the No. 10 prospect in Virginia by Rivals.

#### LANE STADIUM • BLACKSBURG, VA. • SEPT. 3, 2016 • ATT: 62,234

Virginia Tech quarterback Jerod Evans threw for 221 yards and four touchdowns to lead the Hokies to a 36-13 season-opening victory over Liberty on Saturday, handing head coach Justin Fuente his first victory.

Fuente, who spent the previous four seasons at Memphis, took over in January for Frank Beamer, who retired after 29 years as Tech's head coach.

Evans, a junior-college transfer from Texas who enrolled this past January, completed 20 of 32 passes. The Hokies trailed 13-10 in the second quarter before Evans threw touchdown passes to Isaiah Ford and Bucky Hodges on the Hokies' last two possessions of the first half.

Ford caught 11 passes for 117 yards and Hodges caught two touchdown passes. Joey Slye hit two field goals of 34 yards.

Liberty amassed just 160 yards of offense, scoring all of its points off of Tech turnovers. The Hokies lost four fumbles - their only blemishes on the day. **BIGGEST PLAYS** 

- Tech trailed 13-10 in the second guarter and faced a fourth-and-1 from the Liberty 43. Fuente elected to go for it and Evans went 37 yards on a keeper to the Liberty 6. Two plays later, Evans hit Ford for the go-ahead 5-yard touchdown pass.
- Evans and Hodges connected on a third-down conversion toward the end of the first half. Tech faced third-and-10 from the Liberty 41 and Evans hit Hodges for a 20-yard gain to the Liberty 21. Four plays later, Evans found Hodges for an 18-yard TD that gave the Hokies a 24-13 lead with 24 seconds left in the first half.
- Terrell Edmunds had an interception and He and Johnathan Galante tackled a Liberty punt returner in the end zone for a safety. On the ensuing possession, Evans found Hodges for a 20-yard touchdown play.

#### **FUENTE ON HIS FIRST GAME**

- "The atmosphere here is fantastic. It's what college football is all about. People at Virginia Tech take a lot of pride in the game-day atmosphere, and they should. It was incredible
- "My thought process coming into the game was how would our kids handle this? How do they respond when things don't go well. There were some times when things were kind of ugly looking, but I liked the way our kids dug in there and plowed away. The atmosphere was fantastic and I'm please with the way the kids responded to adversity.

#### **IMPORTANT NOTES**

- Fuente became the first Tech coach to win his debut since Jerry Claiborne opened his tenure with a victory over William & Mary in 1961.
- Ford's 117 yards receiving marked the fourth straight game in which he has recorded more than 100 yards receiving - a school record.
- Ford has caught at least two passes in 27 straight games, tying a school record for consecutive games with at least one reception (Ernest Wilford, 2002-03).
- Ford's touchdown reception marked the 18th of his career, tying him for second place on Tech's career touchdown receptions list with Jarrett Boykin (2008-11), Ricky Scales (1972-74) and André Davis (1998-2001).
- Greg Stroman's two interceptions gave him four for his career.

SCORING		1	2	3	4		F
Liberty		6	7	0	0	-	13
Virginia Tech		7	17	9	3	-	36
VT (10:50 - 1st)	-	Phillips 23	pass fr	om Eva	ns (Sl	e ki	ck)
LU (2:47 - 1st)	-	Macon 2 r	un (Rob	ert kick	failed	)	
VT (14:15 - 2nd)	_	Slvo 34 F0	<u>-</u>				

LU (12:40 - 2nd) Jalloh 71 fumble return (Robert kick) VT (3:31 - 2nd) Ford 5 pass from Evans (Slye kick) VT (:24 - 2nd) Hodges 18 pass from Evans (Slye kick) VT (12:50 - 3rd) Team safety

Hodges 20 pass from Evans (Slye kick) VT (10:10 - 3rd)

VT (8:46 - 4th) Slye 34 FG

 $\mathbf{H}\mathbf{U}$ **TEAM STATS** First downs 24 11 Rushing yds. 48-206 35-90 Passing yds. 252 70 Return yds. 0 Passes 25-41-0 9-27-3 Punts-avg. 5-39.0 8-40.0 Fumbles-lost 5-4 1-1 Penalties-yds. 4-33 13-75 Time of poss. 33:42 26:18

#### **INDIVIDUAL STATS**

Rushing - VT: Evans 5-46, McMillian 13-39, McClease 8-27, Carroll 2-24, Rogers 7-23, McKenzie 4-22, Phillips 5-14, Motley 1-5, Hodges 1-4, Murphy 1-3, Team 1 (-11); LU: Mosley 9-47, Macon 12-34, Masha 9-13, Hickson 3-9, Calvert 1-1, Team 1 (-14).

Passing - VT: Evans 20-32-0 221, Motley 5-9-0 31; LU: Masha 9-25-2 70, Calvert 0-2-1 0. Receiving - VT: Ford 11-117, Phillips 5-53, Hodges 3-42, McKenzie 2-11, Carroll 2-9, Murphy 1-12, Wilson 1-8; LU: Farrow 2-24, Parker 2-15, King 2-7, Shells 1-15, Couamin 1-6, Smith 1-3.

# GAME TWO VIRGINIA TECH 17 TENNESSEE 45

#### BRISTOL MOTOR SPEEDWAY - BRISTOL, TENN. - SEPT. 10, 2016 - ATT: 156,990

Virginia Tech got off to a great start in its game against the No. 17 Tennessee Volunteers, but turnovers and penalties turned out to be its undoing, as the Hokies fell to the Volunteers 45-24 on Saturday night at Bristol Motor Speedway.

The long-anticipated event drew a crowd of 156,990 fans and broke college football's single-game attendance record, surpassing the 115,109 fans who witnessed Michigan and Notre Dame at Michigan Stadium in 2013.

Tennessee quarterback Josh Dobbs threw three touchdown passes and rushed for two more, as the Volunteers rallied from a 14-0 deficit to knock off the Hokies in the first regular-season meeting between the two teams since 1937.

Virginia Tech (1-1) jumped out to a 14-0 lead in the first quarter on a 7-yard touchdown pass from quarterback Jerod Evans to Sam Rogers and a 69-yard touchdown run by tailback Travon McMillian. But an Evans fumble led to a 5-yard touchdown pass from Dobbs to Jauan Jennings early in the second quarter and that started a Volunteers' string of 31 unanswered points.

Dobbs completed 10 of 19 for 91 yards, with three touchdowns and an interception. He also ran for 106 yards.

McMillian paced the Hokies with 127 yards rushing and the score. Evans completed 20 of 28 for 208 yards and a touchdown.

36

- Virginia Tech out-gained Tennessee (400-330), ran more plays (73-65) and had the time of possession advantage (31:44-28:16).
- Tech turned the ball over five times in the game and Tennessee scored 21 points off those turnovers. All five were fumbles. The Hokies have now lost nine fumbles
- The momentum of the game changed when a poor snap from center Kyle Chung threw off the timing of a handoff between Evans and C.J. Carroll early in the second quarter. Tennessee recovered at the Tech 5 and scored on the next play.
- The Hokies cut the Tennessee lead to 31-17 on a field goal by Joey Siye late in the third quarter, but three of their next four possessions ended in fumbles.
- The Hokies were penalized eight times for 101 yards.
- McMillian's touchdown run marked the longest run of his career. His 100-yard performance marked the fourth of his career.
- Shai McKenzie's 2-yard touchdown run in the fourth quarter marked the fourth of his career and his first since Sept. 27, 2014 against Western Michigan. **FUENTE QUOTES**

"Well, obviously (the turnovers) reared its head in huge ways the first two ball games. We've got to do a better job. We've obviously got to do a better job either teaching or understanding or emphasizing ball security. We're inadequate to say the least right now. We'll look at it and come up with a plan, but what we're doing, what we've done in the past, hasn't been an issue. Obviously, we need to change or modify it in order to give ourselves a chance."

"At times, we lacked discipline out there, which is very disappointing. That falls on me.".

SCORING	1	2	3	4		F
Virginia Tech	14	0	3	7	-	24
Tennessee	0	24	7	14	-	45
VT (4:32 - 1st)	Rogers 7	7 pass fro	m Evar	ns (Slye	e kicl	<b>(</b> )
VT (2:48 - 1st)	McMillia	n 69 run (	(Slye ki	ck)		
UT (14:43 - 2nd) -	Jennings	5 pass f	rom Do	bbs (N	/ledle	y kick)
UT (9:42 - 2nd) -	Malone 3	38 pass f	rom Do	bbs (N	1edle	y kick)
UT (5:30 - 2nd) -	Medley 3	34 FG				-
UT (:39 - 2nd) -	Dobbs 5	run (Med	dley kic	k)		
UT (7:04 - 3rd) -	Kamara :	23 pass f	rom Do	bbs (N	/ledle	y kick)
VT (3:41 - 3rd)	Slye 34	FG				-
UT (6:45 - 4th) -	Dobbs 2	7 run (Me	edley ki	ick)		
UT (6:32 - 4th) -	Kelly 4 ru	ın (Medle	y kick)			
VT (3:28 - 4th)	McKenzi	e 2 run (S	Slye kic	:k)		
<b>TEAM STATS</b>	VT		UT			
First downs	21		16			
Rushing yds.	45-186	4	6-239			
Passing yds.	208		91			
Return yds.	104		16			
Passes	20-28-0	10	0-19-1			
Punts-avg.	5-34.4		6-42.5			
Fumbles-lost	5-5		2-0			
Penalties-yds.	8-95		6-60			
Time of poss.	31:44		28:16			
INDIVIDUAL CTATO						

Rushing - VT: McMillian 13-127, Hodges 4-22, McKenzie 5-21, Rogers 4-20, Evans 16-18, Carroll 1 (-1), Team 1 (-21); UT: Dobbs 14-106, Hurd 22-99, Fils-Aime 4-19, Kamara 3-9, Byrd 1-5, Kelly 1-4, Dowdy 1 (-3).

Passing - VT: Evans 20-28-0 208; UT: Dobbs 10-19-1 91.

Receiving - VT: Phillips 7-77, Ford 5-51, Rogers 3-47, Hodges 3-13, McKenzie 1-17, McMillian 1-3; UT: Kamara 3-25, Malone 2-46, Jennings 2-7, Croom 1-9, Smith 1-3, Hurd 1-1



# GAME THREE

# **BOSTON COLLEGE** VIRGINIA TECH

49

#### LANE STADIUM • BLACKSBURG, VA. • SEPT. 17, 2016 • ATT: 60,054

Virginia Tech quarterback Jerod Evans tied a school record with five touchdowns passes and the Hokies' defense recorded the team's first shutout since 2012, as the Hokies blanked Boston College 49-0 on Saturday in Tech's ACC opener.

Tech moved to 2-1 overall on the season and 1-0 in the ACC. The win marked the second consecutive for the Hokies over BC (1-2, 0-2 ACC) and the seventh in the past nine meetings. The shutout marked the first by Tech since it beat Bowling Green 37-0 in 2012. It marked the Hokies' first shutout of an ACC foe since 2011 when they won 38-0 at Virginia. The shutout marked Tech's first ACC shutout at home since it won 17-0 over UVA in 2006.

Virginia Tech's defense put forth a dominating effort, holding the Eagles to 124 yards. The Hokies forced a three-and-out on 10 BC possessions.

Evans' five scoring tosses tied the mark held by former quarterback Bryan Randall, who threw five touchdown passes in Tech's 50-42 triple overtime loss at Syracuse in 2002. Offensively, the Hokies amassed 476 yards, including 223 on the ground. Marshawn Williams, playing in his first game since tearing his ACL in 2014, led the

Evans threw a 15-yard scoring pass to Travon McMillian on the Hokies' second possession to open the scoring and then added touchdown passes of 8 and 30 vards to Isaiah Ford. The latter came with 1:42 left in the first half and gave the Hokies a 21-0 lead, which they took into the locker room.

#### **BIG PLAYS**

- Greg Stroman's 29-yard punt return set up Ford's 30-yard touchdown reception. It marked Stroman's longest punt return of the season and the seventh of his career
- Bucky Hodges hauled in two 17-yard receptions on the same possession in the second quarter and that led to the 8-yard touchdown pass to Ford.
- Evans' 36-yard pass to Cam Phillips on the Hokies' first possession of the second half led to the 7-yard touchdown pass from Evans to Cunningham.
- Leading 28-0 and facing a fourth-and-1 from the BC 20, Tech went for it and Evans gained 12 yards on a keeper leading to his TD pass to Sam Rogers for a 35-0 lead.
- Evans' 47-yard pass to Ford on Tech's final possession of the third quarter led to McMillian's 7-yard touchdown run and gave the Hokies a 42-0 lead.

### **FUENTE QUOTES**

"I don't pay too much attention to (Evans') numbers. I pay more attention to the grade sheet in terms of our decisions on a play-by-play basis. He certainly made some good plays out there and missed a few. I will say this, the last three weeks, he has approached it with a great mindset. It is obviously important for him to play well. You can see that by his preparation. He is a good listener and tries to do what we ask him to do and sometimes he does it on a consistent basis."

"If we eliminate mistakes and stay healthy and do a great job of preparing and doing the things that good teams do, then we'll have that opportunity. My caution to our kids is that you have to do this every day. Do we have a chance to play well on Saturdays regardless of the opponent? Absolutely. That doesn't mean we'll win every game. But it's up to us to give ourselves that opportunity and we gave ourselves that opportunity this week, and in turn, we got some good results."

_	_	_	_		
s	С	Ю	R	IN	IG.

Boston College		0	0	0	0	-	0
Virginia Tech		14	7	21	7	-	49
VT (9:17 - 1st)	-	McMillian 1	5 pas	s from E	vans (	Slye	kick)
VT (1:15 - 1st)	-	Ford 8 pas	s from	Evans (	Slye k	ick)	
VT (1:42 - 2nd)	-	Ford 30 pass from Evans (Slye kick)					
VT (11:42 - 3rd)	-	Cunningham 7 pass from Evans (Slye kick)					
VT (7:15 - 3rd)	-	Rogers 4 pass from Evans (Slye kick)					:)
VT (2:25 - 3rd)	-	McMillian 7 run (Slye kick)					
VT (10:33 - 4th)	-	Motley 26	run (Sl	ve kick)			

(10:33 - 4th)	-	iviotiey 26	run (Siye kick)
<b>TEAM STATS</b>		VT	LU
First downs		25	6
Rushing yds.		50-223	28-44
Passing yds.		253	80
Return yds.		105	46
Passes		16-27-1	9-29-1
Punts-avg.		6-36.7	13-41.3
Fumbles-lost		0-0	1-1
Penalties-yds.		7-55	12-93
Time of poss		35:15	24:45

#### **INDIVIDUAL STATS**

Rushing — VT: Williams 15-81, Evans 9-48, Motley 2-37, McMillian 12-36, Rogers 3-15, Reid 3-11, Click 2-1, Team 2 (-3), McKenzie 2 (-3); BC: Jones 5-17, Towles 5-17, Rouse 2-8, Wade 2-4, Hilliman 10-2, Walker 1-0, Willis 3 (-4).

Passing - VT: Evans 16-23-1 253, Motley 0-3-0 0, Click 0-1-0 0; BC: Towles 9-28-1 80, Wade 0-1-0 0.

Receiving - VT: Ford 4-91, Hodges 4-48, Phillips 2-53, Carroll 2-39, McMillian 2-11, Cunningham 1-7, Rogers 1-4; BC: Sweeney 2-30, Garrison 2-14, Smith 2-14, Walker 1-13, Callinan 1-5. Jones 1-4.



### GAME FOUR

# EAST CAROLINA VIRGINIA TECH

#### LANE STADIUM • BLACKSBURG, VA. • SEPT. 24, 2016 • ATT: 63,712

Virginia Tech quarterback Jerod Evans threw three touchdown passes and ran for a score, and the Hokies made three big plays on special teams, as they scuttled the East Carolina Pirates 54-17 in a non-conference game Saturday afternoon.

The Hokies (3-1) scored on their final five possessions of the first half, including all four of their second-quarter possessions. They jumped out to a 38-0 halftime lead, overwhelming East Carolina (2-2) and snapping a two-game losing streak to

Evans completed 13 of 20 passes for a career-high 282 yards and rushed for a career-high 97 more. He entered the game having thrown an ACC-best 10 touchdown passes and has thrown just one interception on the season. He threw touchdown passes of 24 yards to Isaiah Ford, 13 yards to Travon McMillian and 45 yards to Cam Phillips.

Three of the big special teams plays came in the first half. Greg Stroman scored the Hokies' first touchdown on an 87-yard punt return in the first quarter, and a blocked field goal led to a touchdown pass from Evans to Ford. Phillips blocked a punt by East Carolina punter Worth Gregory in the second quarter, and the Hokies took advantage, scoring on a 13-yard pass from Evans to McMillian.

ECU quarterback Philip Nelson had 362 yards passing and two touchdown tosses to Jimmy Williams. The Pirates had 443 yards of offense, but committed the three special teams mistakes, fumbled once and were sacked six times...

- Stroman's punt returned tied for the third-longest punt return in the modern era (post-1950) and the second career punt return for a touchdown.
- Stroman became just one of 10 Hokies since 1987 to score three or more touchdowns on defense or special teams in his career.
- Ford caught four passes for 117 yards and a TD. The touchdown reception marked the 21st of his career, leaving him one shy of Antonio Freeman's school record.
- Tech's two blocks marked the first time the Hokies had blocked two kicks in the same game since a win over Marshall on Sept. 21, 2013.
- The Hokies scored at least 49 points in back-to-back games for the first time since 1999 when they scored 58 against Rutgers and 62 against Syracuse.

#### **FUENTE QUOTES**

"I think our guys are learning how we want them to prepare. That doesn't guarantee that we'll jump out on everyone like that. I do think we have a good mindset and have a good plan. We've got intelligent players who can make adjustments when we need to. I see our team continuing to understand what we're shooting for, so to speak and how we want to play and how we want to prepare.'

"I think he's pretty good. He's been judicious with the ball and he's going to the right place most of the time. He had a couple of balls that I wish he had given us a little better chance to catch today, but he made some plays. He made a big play with his feet in the second half. He's been pretty efficient.'

SCORING		1	2	3	4		F
East Carolina		0	0	14	3	-	17
Virginia Tech		14	24	9	7	-	54
VT (10:38 - 1st)	-	Stroman 8	7 punt	return (	Slye ki	ck)	
VT (1:46 - 1st)	-	Williams 6	run (S	lye kick)	)		
VT (10:31 - 2nd)	-	Ford 24 p	ass fror	n Evans	(Slye	kick)	
VT (9:06 - 2nd)	-	McMillian	13 pas	s from E	vans (	Slye	kick)
VT (4:40 - 2nd)	-	Slye 20 F	G				
VT (1:05 - 2nd)	-	Phillips 13	pass f	rom Eva	ins (SI	ye kid	ck)
ECU (14:49 - 3rd)	-	Williams 7	5 pass	from N	elson (	Verit	y kick)
VT (4:51 - 3rd)	-	Team Safe	ety				
VT (4:27 - 3rd)	-	Evans 55	run (Sly	e kick)			
ECH (0:47 0:4)		1 A CH: -				\ / ·	12.13

ECU (3:17 - 3rd) -Williams 70 pass from Nelson (Verity kick) VT (12:21 - 4th) Motley 1 run (Slve kick)

ECU (6:32 - 4th) Verity 27 FG

<b>TEAM STATS</b>	VT	ECU
First downs	18	16
Rushing yds.	45-167	35-81
Passing yds.	295	362
Return yds.	156	57
Passes	15-23-0	17-34-0
Punts-avg.	6-45.3	6-38.3
Fumbles-lost	0-0	1-1
Penalties-yds.	4-28	5-43
Time of poss.	30:03	29:57

#### INDIVIDUAL STATS

Rushing - VT: Evans 10-97, Rogers 9-29, Motley 5-26, McKenzie 4-11, McMillian 9-10, Williams 3-8, Ford 1-1, Team 4 (-15); ECU: Scott 14-69, Summers 10-34, Anderson 2-5, Team 1 (-1), Nelson 7 (-11), Gregory 1 (-15).

Passing - VT: Evans 13-20-0 282, Motley 2-2-0 13, Ford 0-1-0 0; ECU: Nelson 17-34-0 362. Receiving — VT: Ford 4-117, Bradshaw 3-25, Hodges 2-47, Phillips 1-55, Cunningham 1-13, McMillian 1-13, Rogers 1-12, Deablo 1-8, Wilson 1-5; ECU: Jones 10-115, Williams 3-179, Johnson 2-44, Bishop 1-14, Scott 1-10.



#### KENAN MEMORIAL STADIUM • CHAPEL HILL, N.C. • OCT. 8, 2016 • ATT: 33,000

Playing in a downpour courtesy of Hurricane Matthew, Jerod Evans threw two touchdown passes and rushed for a score, and Virginia Tech's defense forced four turnovers, as the No. 25 Hokies rolled to a 34-3 victory over No. 17 North Carolina on Saturday in an ACC game played at Kenan Stadium.

The win marked Tech's first as a ranked team since 2014 when the Hokies beat Duke in Durham, North Carolina. Tech moved to 4-1 overall on the season, 2-0 in the ACC, and the Hokies also moved to 6-1 against the Tar Heels in games in Chapel Hill since they joined the ACC for the 2004-05 season.

North Carolina had its nine-game home winning streak snapped and fell to 4-2, 2-1 ACC. The Tar Heels failed to score a touchdown in a game for the first time since a 13-0 loss to NC State in Raleigh, North Carolina in 2011.

The four North Carolina turnovers led to 20 Virginia Tech points, and a dropped snap by North Carolina punter Tom Sheldon also led to a Tech touchdown.

North Carolina's first two turnovers led to field goals by Hokies' kicker Joey Slye. Arguably the biggest play in the game came on the Tar Heels' first possession of the second half when quarterback Mitch Trubisky fumbled, and Tech's Woody Baron recovered. That turnover led to a 22-yard touchdown pass from Evans to Sam Rogers that gave the Hokies a 20-3 lead.

Trubisky, who came into the game leading the nation in completion percentage (76.0) and ninth in passing yards per game (342.2), completed just 13 of 33 for 58 yards, with two interceptions.

Evans completed 7 of 17 for 75 yards. He also rushed for 49 yards on a careerhigh 21 carries. Tailback Travon McMillian rushed for 76 yards, as the Hokies amassed 189 of their 264 total yards on the ground.

#### BIG PLAYS

- Andrew Motuapuaka's second career INT led to the Hokies' final TD, which came on a 4-yard run by McMillian, his third of the season and the 10th of his career.
- Sheldon dropped a snap early in the third quarter, and Tech's Cam Phillips tackled him at the UNC 4. Tech later went for it on fourth down, and Evans scored on a 1-yard run – his second rushing touchdown of the season.
- Greg Stroman's third interception of the season came in the first quarter at the North Carolina 20 and led to a 35-yard field goal by Joey Slye for the Hokies' first score.
   The interception marked the fifth of Stroman's career.
- Slye's second FG also came about because of a North Carolina turnover. Tech's Brandon Facyson stripped Khris Francis of the ball, and the Hokies' Terrell Edmunds recovered at the North Carolina 39. That turnover led to a 28-yard field goal by Slye.
- Tech led 6-3 late in the first half before Evans found Bucky Hodges for a 28-yard gain to the North Carolina 1. That marked Hodges' first – and only – reception of the game and led to Evans' touchdown pass to Cunningham.

### FUENTE QUOTE

"I'm awfully proud of our guys in all phases of the game to come in here and pull off the victory. Obviously, it wasn't perfect, but it was a great team effort. We beat a very talented, very well coached, very tough North Carolina team that we have a tremendous amount of respect for. The on thing I will say about the weather is at least you knew that it was going to be something like this leading up to it. I don't know if there is anything schematically that you can do, but at least emotionally we were prepared for whatever Mother Nature threw at us."

SCORING		1	2	3	4		F	
Virginia Tech		6	7	14	7	-	34	
North Carolina		0	3	0	0	-	3	
VT (9:33 - 1st)	-	Slye 35 FG						
VT (5:22 - 1et)	_	Slyo 28 FG						

VT (5:23 - 1st) - Slye 28 FG NC (10:59 - 2nd) - Weiler 28 FG

VT (1:50 - 2nd) - Cunningham 1 pass from Evans (Slye kick)
VT (12:43 - 3rd) - Rogers 22 pass from Evans (Slye kick)

VT (10:13 - 3rd) - Rogers 22 pass from Evar VT (10:13 - 3rd) - Evans 1 run (Slye kick) VT (6:13 - 4th) - McMillian 7 run (Slye kick)

(0	monimum r run (e.ge m				
TEAM STATS	VT	NC			
First downs	18	8			
Rushing yds.	66-189	29-73			
Passing yds.	75	58			
Return yds.	25	39			
Passes	7-17-0	13-33-2			
Punts-avg.	5-37.6	6-45.7			
Fumbles-lost	7-2	3-2			
Penalties-yds.	5-29	8-49			
Time of poss.	39:59	20:01			

### INDIVIDUAL STATS

**Rushing** — VT: McMillian 17-76, Evans 21-49, Williams 10-30, McKenzie 5-25, Phillips 4-22, Carroll 1-10, Rogers 1-1, Ludwig 1-(-11), Team 6 (-13); NC: Logan 14-67, Francis 3-26, Brown 3-0, Trubisky 8-(-2), Sheldon 1-(18).

Passing — VT: Evans 7-17-0 75; NC: Trubisky 13-33-2 58.

Receiving — VT: Phillips 2-20, McMillian 2-4, Hodges 1-28, Rogers 1-22, Cunningham 1-1; NC: Logan 6-30, Hollins 2-8, Switzer 2-2, Howard 1-12, Proehl 1-7, Bargas 1-(-1).



# GAME SIX 17 VIRGINIA TECH 17

# SYRACUSE 31

#### CARRIER DOME - SYRACUSE, N.Y. - OCT. 15, 2016 - ATT: 33,838

Virginia Tech quarterback Jerod Evans threw for a career-best 307 yards, but it wasn't enough as the No. 17 Hokies fell 31-17 to Syracuse in an ACC game.

With the loss, the Hokies fell to 4-2 overall, 2-1 in the ACC. Tech is now 2-7 at the Carrier Dome. Syracuse moved to 3-4 overall, 1-2 in the ACC.

"First of all, congratulations to Coach [Dino] Babers and his kids," Virginia Tech coach Justin Fuente said. "They played really, really well today. They beat us in all three phases of the game. That falls on me, and we obviously didn't play as well as we should have. That's obviously my responsibility."

The Hokies trailed for much of the game, but tied it early in the fourth quarter on a 10-yard touchdown pass from Evans to receiver Bucky Hodges. The touchdown cut the lead to 17-15, but the Hokies went for two points and converted when Evans found Chris Cunningham for the two, tying the game at 17 with 13:53 remaining.

But Syracuse scored touchdowns on back-to-back possessions to seal the win. Quarterback Eric Dungey's 1-yard run with 7:56 remaining gave the Orangemen a 24-17 lead, and less than three minutes later, Deontae Strickland's 16-yard touchdown run pushed the lead to 31-17.

The game featured more than 1,000 yards of total offense. Unfortunately for the Hokies, Syracuse racked up 561 yards, with Dungey throwing for 311 yards and running for 106. He also threw for a touchdown and ran for one.

Evans completed 20 of 33, with two touchdown passes and one interception, as the Hokies finished with 468 total yards.

#### **BIG PLAYS**

- Virginia Tech appeared to cut the game to 14-10 following a 17-yard TD run by Jerod Evans on fourth-and-1 from the Syracuse 17. The officials, though, called a holding penalty on the play, negating the TD, and Slye missed a 45-yard FGA.
- Tech's impressive drive to start the second half was highlighted by a 21-yard pass from Evans to receiver Cam Phillips that gave the Hokies a first down at the Syracuse 12. On the next play, Evans found Ford for the score.
- Evans threw a ball short of Hodges on the first play of the fourth quarter, but Hodges adjusted on it and came up with it for a 27-yard gain to the Syracuse 25. That ultimately led to Evans' 10-yard touchdown pass to Hodges.
- On Syracuse's next drive, it marched into Tech territory and faced a fourth-and-2 from the Tech 37. The Orangemen went for it, and Dungey found Ervin Phillips for a 5-yard gain that gave them the first down. Syracuse went on to score what would be the winning touchdown moments later on Dungey's 1-yard run with 7:56 left.
- Evans tied his career high for completions and set a career high for attempts.
- Ford recorded his 22nd career touchdown reception when he hauled in the 12yard score from Evans. With that reception, he tied former Tech receiver Antonio Freeman for the school record in career touchdown receptions.
- Hodges' touchdown reception marked the 16th of his career. He is now tied for sixth on the all-time list with former receiver Josh Morgan (2004-07).
- Right tackle Jonathan McLaughlin started his 41st career game.
- Defensive end Ken Ekanem started his 32nd consecutive game the longest such streak on the squad.

SCORING	1	2	3	4		F
Virginia Tech	3	0	6	8	-	17
Syracuse	7	10	0	14	-	31
SYR (13:11 - 1st) -	Philips 58	pass fro	om Dui	ngey (N	/lurpl	ny kick)
VT (6:13 - 1st) -	Slye 36 F	Ġ				

SYR (14:49 - 2nd) - Estime 84 pass from Strickland (Murphy kick)
SYR (:04 - 2nd) - Murphy 51 FG

VT (11:19 - 3rd) - Ford 12 pass from Evans (Slye kick blocked)

VT (13:53 - 4th) - Hodges 10 pass from Evans (Cunningham from Evans)
SYR (7:56 - 4th) - Dungey 1 run (Murphy kick)

SYR (5:23 - 4th) - Strickland 16 run (Murphy kick)

TEAM STATS	VT	SYR
First downs	21	32
Rushing yds.	39-161	45-156
Passing yds.	307	405
Return yds.	118	41
Passes	20-33-1	30-55-1
Punts-avg.	5-41.6	3-48.7
Fumbles-lost	1-1	1-0
Penalties-yds.	7-53	8-55
Time of poss.	26:35	33:25

#### INDIVIDUAL STATS

**Rushing** — VT: Evans 11-61, McMillian 9-39, Williams 5-23, Rogers 8-21, Phillips 2-9, Hodges 1-6, Carroll 3-2; SYR: Dungey 24-106, Strickland 16-69, Neal 2-0, Team 2-(-9), Phillips 1-(-10).

**Passing** — VT: Evans 20-33-1 307; SYR: Dungey 28-53-1 311, Strickland 1-1-0 84, Philips 1-1-0 10.

**Receiving** — VT: Ford 8-83, Hodges 5-79, Phillips 3-83, Carroll 2-33, Peoples 1-27, Williams 1-2; SYR: Philips 11-139, Estime 8-131, Ishmael 6-81, Etta-Towa 5-54.

# RGINIA TECH

## 37

GAME SEVEN

#### LANE STADIUM • BLACKSBURG, VA. • OCT. 20, 2016 • ATT: 63,507

Paced by quarterback Jerod Evans' 259 yards passing, Travon McMillian's 131 yards rushing and a defense that recorded a season-high eight sacks, Virginia Tech rolled to a 37-16 victory over Miami in an ACC game played Thursday night.

Joey Slye added three field goals for the Hokies, who moved to 5-2 overall, 3-1 in the ACC. Tech snapped a two-game losing streak to Miami, which fell to 4-3 overall,

Despite playing without starting defensive linemen Ken Ekanem and Nigel Williams, the Hokies' defense played one of its most productive games of the season, holding Miami to 42 yards rushing in addition to getting the eight sacks. Miami quarterback Brad Kaaya threw for 323 yards, but was sacked the eight times.

The Hokies led 16-9 at halftime thanks to three field goals from Slye and a touchdown pass from Evans to Bucky Hodges. Tech then broke things open with two touchdowns in the third quarter, scoring on a 12-yard pass from Evans to Hodges and a 13-yard touchdown strike from running back Sam Rogers to fullback Steven Peoples. The latter gave the Hokies a 30-16 lead with 4:01 left in the third.

McMillian rushed a season-high 18 times and finished with the second-most rushing yards in his career. The game marked his second 100-yard performance of the season (Tennessee) and was the biggest chunk of an evening in which Tech rushed for a season-high 251 yards.

Evans, who sealed the game with a 34-yard, fourth-quarter touchdown run, completed 21 of 33, with two touchdowns and no interceptions, and he also rushed for 98 yards. The Hokies finished with 523 yards of offense.

- Sam Rogers' career-long 52-yard reception in the second quarter set up Hodges' 7-yard touchdown reception. The touchdown was the only one of the half for the Hokies, and Rogers' reception broke his previous career long of 51 yards, which came last season against Ohio State.
- Tech faced third-and-7 from the Miami 38 late in the first half when Evans found Isaiah Ford for a 9-yard gain to the Miami 29. The drive stalled after that, but the play led to a 38-yard field goal by Slye to give the Hokies a 16-3 lead.
- Miami cut the Tech lead to 23-16 midway through the third quarter, but the Hokies answered with a 75-yard drive. An 11-yard pass from Evans to Hodges on thirdand-9 kept the drive going and ultimately led to a 13-yard touchdown pass from Sam Rogers to Steven Peoples that gave the Hokies a 30-16 lead.
- Miami's best chance in the fourth ended at the Tech 25. The Canes faced a thirdand-14, and Tech's Trevon Hill sacked Kaaya on the play for a 6-yard loss. Kaaya's pass on fourth down fell incomplete, giving the Hokies the ball with 5:51 to go.

#### **FUENTE QUOTE**

"We didn't have time to dwell on what happened last week, as much as we didn't like it. We had to pour all of our focus into the game because it was coming quickly. I felt good about our plan and the way we practiced heading into the game. I felt confident in our ability to attack the short week. I think our kids sensed that and accepted the plan in terms of what we were going to do offensively and defensively - and went out

and executed it very well.						
SCORING	- 1	2	3	4		F
Miami	3	6	7	0	-	16
Virginia Tech	3	13	14	7	-	37

Slye 47 FG VT (10:45 - 1st) UM (1:42 - 1st) Badgley 29 FG VT (8:35 - 2nd) Slye 27 FG

VT (5:51 - 2nd) Hodges 7 pass from Evans (Slye kick)

VT (1:28 - 2nd) Slye 38 FG

UM (:19 - 2nd) Berrios 25 pass from Kaaya (Badgley kick) VT (10:01 - 3rd) Hodges 12 pass from Evans (Slye kick) UM (7:57 - 3rd) Herndon 35 pass from Kaaya (Badgley kick) Peoples 13 pass from Rogers (Slye kick) VT (4:01 - 3rd)

VT (2:45 - 4th) Evans 34 run (Slye kick)

TEAM STATS	VT	UM
First downs	28	15
Rushing yds.	44-251	29-42
Passing yds.	272	323
Return yds.	5	0
Passes	22-34-0	23-38-1
Punts-avg.	5-47.6	8-42.1
Fumbles-lost	0-0	1-0
Penalties-yds.	2-25	6-62
Time of poss.	30:32	29:28

#### **INDIVIDUAL STATS**

Rushing - VT: McMillian 18-131, Evans 13-98, Williams 6-28, Carroll 1-9, Rogers 1-0, Phillips 1-(-1), Team 3-(-11), Ford 1-(-11); UM: Yearby 9-59, Walton 11-38, Kaaya 9-(55). Passing - VT: Evans 21-33-0 259, Rogers 1-1-0 13; UM: Kaaya 23-38-1 323. Receiving - VT: Hodges 7-66. Phillips 7-64, Ford 4-46, Rogers 2-72, Peoples 1-13, Cunningham 1-11; UM: Coley 5-49, Herndon 4-53, Richards 3-78, Njoku 3-69, Walton 3-11, Berrios 2-25, Lewis 2-25, Harris 1-13.

## 25 VIRGINIA TECH **PITTSBURGH** 36

#### HEINZ FIELD - PITTSBURGH, PA. - OCT. 27, 2016 - ATT: 40,254

Virginia Tech kicker Joey Slye tied a school and ACC record with six field goals and Jerod Evans threw for 406 yards and two touchdowns, lifting the Hokies to a 39-36 victory over Pittsburgh in an ACC game Thursday night. With the win, the Hokies moved to 6-2 overall, 4-1 in the ACC and stayed in position with North Carolina in the battle for the Coastal Division crown. The Hokies also won in Pittsburgh for the first time since 1999 and won at Heinz Field for the first time.

Pittsburgh (5-3, 2-2 ACC) tied the game at 29 on a 5-yard TD run by offensive lineman Brian O'Neill and two-point conversion pass from Nathan Peterman to James Conner with 13:25 left in the game. But the Hokies took a 32-29 lead on Slye's sixth field goal, which came with 9:39 to go, and then Evans threw a 16-yard touchdown pass to Isaiah Ford with 7:20 remaining, giving the Hokies a 39-29 lead.

The TD reception capped a string in which Tech scored on six straight drives The Panthers scored on a TD pass from Peterman to Jester Weah with 2:31 left, but the Hokies got a first down on the ensuing possession and ran out the clock.

Tech finished with 556 yards of offense. Evans completed 24 of 40, and Ford, Bucky Hodges and Cam Phillips all finished with more than 100 yards receiving marking the first time in school history that three players have caught more than 100 yards worth of passes in a single game.

Pittsburgh's James Conner rushed for 141 yards and three touchdowns. The Panthers finished with 458 yards.

 After taking a 3-0 lead on a 31-yard FG by Slye, Tech's second score came courtesy of a Pittsburgh turnover. On the ensuing kickoff, Pittsburgh's Quadree Henderson was stripped by Divine Deablo, and Tech's Jovon Quillen recovered. That led to a 21-yard field goal by Slye to give the Hokies a 6-0 lead.

A costly Pittsburgh penalty helped the Hokies score toward the end of the first half. Ryan Lewis and Bucky Hodges got tangled up near the goal line and Lewis received a flag for pass interference, giving the Hokies a first down at the Pittsburgh 21. That ultimately led to an 11-yard touchdown pass from Evans to Chris Cunningham.

• Evans' best pass of the game came late in the third quarter when he completed a beautiful ball to Cam Phillips for a 35-yard gain to the Pittsburgh 2. On the next play, Marshawn Williams scored, giving the Hokies a 29-21 lead.

• Tech's final TD came on a three-play drive. It started with a 41-yard pass to Phillips and ended with Ford's 23rd career TD catch, breaking the school record. **FUENTE QUOTE** 

"I'm awfully proud of our guys for the way they played," Tech coach Justin Fuente said of his team. "Obviously, it wasn't perfect, but we played a really good football team - a good football team in all three phases of the game. Every time we got a stop, or every time we gained yards, they were hard earned. Our kids did a great job battling through the ups and downs and ebbs and flows of the ball game. We found a way to get the job done, and I'm awfully proud of kids. It was a great team effort."

						5.
SCORING	1	2	3	4		F
Virginia Tech	6	10	13	10	-	39
Pittsburgh	0	14	7	15	-	36
VT (11.0F 1-4)	Ch 01 F/	$\hat{}$				

T (11:05 - 1st) Slye 31 FG VT (8:05 - 1st) Slye 21 FG VT (13:08 - 2nd) Slye 22 FG

Conner 6 run (Blewitt kick) PITT (4:14 - 2nd)

VT (2:00 - 2nd) Cunningham 11 pass from Evans (Slye kick)

PITT (:14 - 2nd) Conner 1 run (Blewitt kick) PITT (11:27 - 3rd) -Conner 1 run (Blewitt kick)

VT (7:00 - 3rd) Slye 26 FG VT (2:44 - 3rd) Slye 37 FG

VT (:07 - 3rd) Williams 2 run (Slye kick) PITT (13:25 - 4th) -

O'Neill 5 run (Conner from Peterman) VT (9:39 - 4th) Slye 22 FG

VT (7:20 - 4th) Ford 16 pass from Evans (Slye kick) PITT (2:31 - 4th) Weah 7 pass from Peterman (Blewitt kick)

<b>TEAM STATS</b>	VT	PITT
First downs	29	17
Rushing yds.	39-150	32-180
Passing yds.	406	278
Return yds.	98	57
Passes	24-43-0	14-23-1
Punts-avg.	3-31.3	6-39.8
Fumbles-lost	1-0	3-1
Penalties-yds.	4-35	9-63
Time of poss.	33:17	26:43

#### **INDIVIDUAL STATS**

Rushing - VT: Phillips 5-43, Evans 11-33, Williams 8-29, Ford 1-26, Motley 7-24, Team 1-(-1), McMillian 6-(-3); PITT: Conner 19-141, Peterman 5-33, O'Neill 1-5, Aston 1-4, Ford 1-1, Henderson 5-(-4). Passing — VT: Evans 24-40-0 406. Motley 0-3-0 0: PITT: Peterman 13-22-1 267: Tipton 1-1-0 11. Receiving - VT: Ford 10-143, Hodges 6-145, Phillips 6-109, Cunningham 1-11, Rogers 1- (-2); PITT: Weah 4-46, Henderson 3-47, Ford 3-59, Orndoff 2-96, Peterman 1-11, Tipton 1-19.

TATS \ BOX SCORES\SPECALIYSTATS\PLAYER PAGES\WRGINIA TECH\TEAM NOTES\COACH FUENTE



## GAME NINE

## 23 VIRGINIA TECH 24

## DUKE 21

#### BROOKS FIELD AT WWS - DURHAM, N.C. - NOV. 5, 2016 - ATT: 38,217

Virginia Tech QB Jerod Evans accounted for 275 yards, Tech's defense got just enough stops, and the Hokies' offense held the ball for the final 4:06 of the game in lifting the No. 23 Hokies to a hard-fought 24-21 victory over Duke.

The win moved Tech to 7-2 overall, 5-1 in the ACC and kept the Hokies tied with North Carolina atop the Coastal Division. Tech holds the tiebreaker over the Tar Heels by virtue of its victory over North Carolina earlier this season.

The Hokies weren't the offensive juggernaut that they were the past two games, finishing with 399 yards. Defensively, they allowed 227 yards rushing. But they cobbled enough plays together to hold off a stubborn Duke team.

The Hokies – who have won seven straight in Durham going back to 1982 – led 21-7 at halftime, thanks to TD runs by Travon McMillian and Evans and a blocked field goal returned for a touchdown by Adonis Alexander. But the Blue Devils cut the lead to 24-21 on a 2-yard touchdown run by QB Daniel Jones with 7:10 left.

Tech went three-and-out on the ensuing possession, but the Hokies' defense forced a Duke punt, giving them the ball with 4:06 left. Tech never gave up the ball, converting twice on third down to drain the clock for the win.

Evans completed 15 of 27 for 192 yards and he also rushed for 83 yards and a touchdown. McMillian rushed for 72 yards, as Tech finished with 207 yards rushing. **BIG PLAYS** 

- Ford caught just four passes, but made the biggest catch of the game when he hauled in a 15-yard pass from Evans on third-and-4 on Tech's final drive. Evans' 4-yard run in third-and-3 a few plays later enabled Tech to run out the clock
- Duke tried to climb back into the game early in the second half, driving to the Tech 20, but the Hokies got sacks from Ken Ekanem and Woody Baron in a three-play span and that forced the Blue Devils to punt.
- On the Hokies' final scoring drive of the first half, they converted twice on third down before Evans scored in a fourth-down run. With the Hokies facing a third-and-9 from the Tech 48, Evans rushed for 10 yards and a first down at the Duke 42. With them facing a third-and-7 from the Duke 39, Evans completed a 23-yard pass to Cam Phillips for a first down at the Duke 16.
- Evans' 20-yard pass to Bucky Hodges in the second quarter gave the Hokies a first down at the Duke 16. Two plays later, McMillian scored on a 14-yard run.

#### **GAME NOTES**

- Greg Stroman's blocked FG marked the Hokies' fourth blocked kick of the season (three FGs and a punt). The last time Tech blocked four kicks in a season was 2008 when it blocked five and last blocked three FGs in one season in 2004.
- Terrell Edmunds finished with a career-high 14 tackles, while Woody Baron had 3.5 TFLs and has 13 on the year. He and Tremaine Edmunds are tied for the team lead.
- "I think the elite teams and the good teams, where we want to be, those teams find a way to win, no matter when it's ugly, or how ugly it looks," Tech receiver Isaiah Ford said. "When adversity hits, they find a way to win, and that's what we did tonight."
- "I'm proud of our kids and the way they finished the ball game," Tech coach Justin Fuente said. "We knew it was going to be tough coming in here. Duke is much better than their record. They're very well coached, and they play hard. I'm awfully happy to find a way to win the game. We knew it was going to be hard from the start. We faced some adversity and responded."

como davorony ana recipor	iaca.					
SCORING	1	2	3	4		F
Virginia Tech	7	14	0	3	-	24
Duke	7	0	7	7	-	21

**VT (7:35 - 1st)** - McMillian 14 run (Slye kick)

**DU (3:55 - 1st)** - Wilson 3 run (Reed kick)

VT (12:40 - 2nd) - Alexander 75 blocked FG return (Slye kick)

**VT (6:57 - 2nd)** - Evans 7 run (Slye kick) **DU (4:00 - 3rd)** - Jones 7 run (Reed kick)

VT (14:09 - 4th) - Slye 27 FG

**DU (7:10 - 4th)** - Jones 2 run (Reed kick)

. (	201100 2 1411 (11004 111011			
<b>TEAM STATS</b>	VT	DU		
First downs	23	24		
Rushing yds.	52-207	45-227		
Passing yds.	192	148		
Return yds.	82	27		
Passes	15-27-0	18-31-0		
Punts-avg.	6-35.0	7-40.3		
Fumbles-lost	0-0	1-0		
Penalties-yds.	6-58	6-46		
Time of poss.	30:02	29:58		

#### **INDIVIDUAL STATS**

**Rushing** — VT: Evans 18-83, McMillian 15-72, Rogers 8-22, Peoples 2-13, Williams 3-13, Phillips 3-8, Hodges 1-0, Team 2-(-4); DU: Jones 18-99, Wilson 21-76, Ajeigbe 6-52. **Passing** — VT: Evans 15-27-0 192; DU: Jones 18-31-0 148.

Receiving — VT: Ford 4-62, Phillips 3-37, Carroll 3-27, McMillian 2-33, Hodges 2-24, Murphy 1-9; DU: Taylor 6-31, Young 4-48, Schneider 2-19, Ajeigbe 2-1, Helm 1-22, Chambers 1-19, Wilson 1-5, Koppenhaver 1-3.

## **GEORGIA TECH**

30

GAME TEN

## 18 VIRGINIA TECH 20

#### LANE STADIUM • BLACKSBURG, VA. • NOV. 12, 2016 • ATT: 65,632

Jerod Evans threw for a touchdown and ran for two scores, but Virginia Tech turned the ball over four times and that was its undoing, as the No. 18 Hokies fell 30-20 to Georgia Tech at Lane Stadium on Saturday.

With the loss, the Hokies fell to 7-3 overall, 5-2 in the ACC. Georgia Tech moved to 6-4 overall, 3-4 in league play. Virginia Tech still can clinch the Coastal Division crown with a win over Virginia in the regular-season finale.

The Hokies played one of their worst games of the season. They turned the ball over four times, botched a short field-goal attempt, had a terrible snap right before halftime that ultimately led to a Georgia Tech touchdown right before halftime, allowed five sacks and gave up more than 300 yards rushing.

The Hokies cut a 20-0 deficit to 20-7 on a 5-yard touchdown pass from Evans to Isaiah Ford with 12:30 left in the third quarter. They were in position to cut into it even more on their next possession, driving to the Georgia Tech 35. But Evans threw his second interception, ending the threat.

An Evans fumble in the fourth quarter led to a 56-yard touchdown run by Marcus Marshall. The Yellow Jackets scored 17 points off turnovers.

Marshall rushed for 143 yards for the Yellow Jackets. Backup quarterback Matthew Jordan, playing in place of an injury.

Evans threw for 316 yards and rushed for 75 to pace the Hokies.

#### **GAME NOTES**

- Virginia Tech had four players linebacker Andrew Motuapauaka (14), linebacker Tremaine Edmunds (12), defensive tackle Woody Baron (10) and defensive end Vinny Mihota (10) with double figures in tackles in the same game for the first time since the Boston College game on Nov. 22, 2003. In that game, Mikal Baaqee (15), Brandon Manning (14), DeAngelo Hall (13), Vegas Robinson (12) and Michael Crawford (12) all were in double figures.
- Evans now has 22 touchdown passes on the season and needs just three more to pass Tyrod Taylor (24, 2010) for the Tech single-season record. He is now responsible for 28 touchdowns and needs just three more to pass Logan Thomas' single-season mark (30, 2011).
- Evans saw his streak of consecutive passes without an interception end at 118 the fifth-longest such streak in the past 30 seasons.
- Ford caught eight passes for 85 yards and the touchdown. With the eight receptions, he broke Jarrett Boykin's record (184, 2008-11) for career receptions. He now has 189 in his career.
- Ford also moved into second place on the list for career receiving yardage, passing Danny Coale (2,658, 2008-11). He now has 2,668 and needs 217 yards to pass Boykin's all-time mark of 2,884.
- Cam Phillips set a career high with 10 receptions and now has 135 for his career a number that moved him into fourth place on the all-time list.
- Both DB Adonis Alexander and WHIP Anthony Shegog made their first starts of the season, but have nine and six starts respectively in their Tech careers.

#### FUENTE QUOTE

"We turned the ball over right from the start [on the opening kickoff] and never got anything going," Virginia Tech coach Justin Fuente said. "In the end, we didn't play well enough. We didn't deserve to win the ball game. They did. Credit to them."

anything going, T	9	.a	J <b>J</b> GOL				
well enough. We o	didn'	t deserve to	win the	ball g	ame. Tl	hey c	lid. Cre
SCORING		1	2	3	4		F
Georgia Tech		6	14	0	10	-	30
Virginia Tech		0	0	7	13	-	20
GT (10:49 - 1st)	-	Butker 40	FG				
GT (2:01 - 1st)	-	Butker 39	FG				
GT (8:56 - 2nd)	-	Jordan 53	run (Bu	ıtker kid	ck)		
GT (:30 - 2nd)	-	Jordan 3 r	un (But	ker kick	()		
VT (12:40 - 3rd)	-	Ford 5 pas	ss from	Evans	(Slye k	ick)	
GT (11:01 - 4th)	-	Butker 35	FG				
GT (9:16 - 4th)	-	Marshall 5	6 run (E	Butker l	kick)		
VT (4:37 - 4th)	-	Evans 8 ru	ın (Slye	kick)			
VT (:37 - 4th)	-	Evans 7 ru	ın (Evar	s run f	ailed)		
TEAM STATS		GT		VT			
First downs		15		25			
Rushing yds.		58-309	3	3-121			
Passing yds.		34		316			
Return yds.		19		107			
Passes		2-7-0	32	2-45-2			
Punts-avg.		6-42.5		4-40.3			

#### Penalties-yds. Time of poss. INDIVIDUAL STATS

Fumbles-lost

Rushing — VT: Evans 18-75, McMillian 10-39, Phillips 1-12, Rogers 1-7, Williams 1-4, Carroll 1-2, Team 1-(-18); GT: Marshall 19-143, Jordan 32-121, Lynch 2-24, Willis 3-21, Team 2-1.

3-2

4-35

24:05

Passing — VT: Evans 32-45-2 316, Team 0-2-0 0; GT: Jordan 2-7-0 34.

4-1

7-35

35:55

Receiving — VT: Phillips 10-82, Ford 8-85, Carroll 5-65, Rogers 4-37, Hodges 3-22, McMillian 1-17, Murphy 1-8; GT: Jeune 1-24, Stewart 1-20.



### GAME ELEVEN

## VIRGINIA TECH

34

## NOTRE DAME 31

#### NOTRE DAME STADIUM • NOTRE DAME, IND. • NOV. 19, 2016 • ATT: 80,795

Virginia Tech kicker Joey Slye hit a 20-yard field goal with 4:21 left and that was the game winner, as the Hokies twice rallied from 17-point deficits to knock off Notre Dame 34-31 on a blustery Saturday evening at historic Notre Dame Stadium.

The Hokies trailed 17-0 and 24-7 in the first half, but rallied in the second half. They cut the lead to 24-21 on their first possession of the second half when Steven Peoples scored on a 2-yard run.

Notre Dame pushed the lead back to 10 when Josh Adams scored on a 67-yard run with 3:49 left in the third. But the Hokies scored the final 13 points of the game.

Tech tied the game at 31 on a 7-yard touchdown pass from quarterback Jerod Evans to Bucky Hodges with 9:13 remaining. After a stop, the Hokies got the ball back and embarked on a 10-play, 51-yard drive that led to Slye's game-winning field goal.

Notre Dame tried to mount one last drive in the final minute, but Tech's defense stopped the Irish on fourth down at the Tech 47 on the game's final play.

Evans paced the Hokies, accounting for 334 yards of offense. He was 22 of 29 for 267 yards, with two TDs and an interception, and rushed for 67 yards and a TD. Notre Dame amassed 435 yards of offense, but Tech's defense held the Irish to just six first downs in the second half.

#### **BIG PLAYS**

- On the Hokies' game-winning drive, Evans accounted for 49 of the 51 yards. His total included a 20-yard pass to Isaiah Ford early in the possession that started things for the Hokies and led to Slye's game-winning field goal.
- C.J. Carroll hauled in a 62-yard pass early in the third quarter that led to Peoples' 2-yard touchdown run. That score cut the Notre Dame lead to 24-21.
- With 10 points, Slye became the fifth player in Tech history to score 300 points in a career. He needs just seven more FGs to break Shayne Graham's school record.
- With two TD passes and a TF run, Evans increased his total TDs to 31, breaking the single-season record of 30 held by former quarterback Logan Thomas (2014).
- Evans' two TD passes now give him 24 on the season, tying the school record held by Tyrod Taylor (2010).
- Peoples set a career high with 11 carries in the game. His previous career high was two carries. He finished with 32 yards rushing.

#### **FUENTE QUOTES**

"I'm awfully grateful when I think back on all the football games I've been a part of in my life. The first thought is not throwing a post for a touchdown, or scoring a touchdown, or calling a play that results in a touchdown, or any of those things. It's always getting a chance to share those things with other people.

"Virginia Tech is a special place. I don't mean just a special place to coach football. It's a special place to be a part of and the pride that people have in Virginia Tech, whether they work at Virginia Tech or live in Blacksburg or went to school there, is palpable. You can see it. Sometimes, you can see it a little bit easier at road football games. It was a great example of that today. Watching the Hokie Nation turn out and watch those kids ... To get that reward is special."

SCORING	1	2	3	4		F
Virginia Tech	0	14	7	13	-	34
Notre Dame	10	14	7	0	-	31

ND (11:51 - 1st) - Adams 1 run (Toon kick)

ND (4:26 - 1st) - Yoon 25 FG

ND (14:53 - 2nd) - Finke 31 pass from Kizer (Toon kick)

**VT (11:28 - 2nd)** - Evans 23 run (Slye kick)

ND (6:00 - 2nd) - Boykin 18 pass from Kizer (Toon kick)
VT (1:18 - 2nd) - Phillips 16 pass from Evans (Slye kick)

**VT (12:39 - 3rd)** - Peoples 2 run (Slye kick)

ND (3:49 - 3rd) - Adams 67 run (Toon kick)

VT (13:35 - 4th) - Slye 23 FG

VT (9:13 - 4th) - Hodges 16 pass from Evans (Slye kick)

VT (4:16 - 4th) - Slye 20 FG

<b>TEAM STATS</b>	VT	ND
First downs	25	22
Rushing yds.	47-152	36-200
Passing yds.	267	249
Return yds.	122	80
Passes	22-29-1	17-34-0
Punts-avg.	4-30.5	7-38.0
Fumbles-lost	4-1	1-0
Penalties-yds.	5-35	10-78
Time of poss.	32:45	27:15

#### **INDIVIDUAL STATS**

**Rushing** — VT: Evans 18-67, Peoples 11-32, Williams 8-28, Rogers 4-26, Phillips 1-4, Ford 1-3, McMillian 1-2, Team 3-(-10); ND: Admas 13-100, Kizer, 16-69, Folston 5-23, Sanders 2-8. **Passing** — VT: Evans 22-29-1 267; ND: Kizer 16-33-0 235, Zaire 1-1-0 14.

Receiving — VT: Ford 7-86, Phillips 6-56, Rogers 4-30, Carroll 3-80, Hodges 2-15; ND: St. Brown 6-90, Sanders 3-24, Holmes 2-26, Stepherson 2-18, Finke 1-31, Adams 1-22, Claypool 1-20,Boykin 1-18.



## VIRGINIA

1 በ

GAME TWELVE

## VIRGINIA TECH

52

#### LANE STADIUM • BLACKSBURG, VA. • NOV. 26, 2016 • ATT: 63,120

Playing in his final game at Lane Stadium, Tech RB Sam Rogers rushed for a career-high 105 yards and scored two TDs, as the Hokies rolled to a 52-10 victory over rival Virginia on Saturday afternoon to claim the Commonwealth Cup yet again.

The Hokies closed the regular season with wins in five of their final six games, moving to 9-3 overall, 6-2 in the ACC. Tech beat Virginia (2-10, 1-7) for the 13th straight time and for the 17th time in the past 18 meetings. The Cavaliers closed the season with seven straight losses.

The Hokies already had clinched the ACC's Coastal Division crown for the sixth time by virtue of North Carolina's loss to NC State on Friday and thus had earned a spot in the ACC title game next Saturday. With their nine wins, the Hokies have registered their most wins in a season since recording 11 victories in 2011.

Rogers got the Hokies started with an 8-yard touchdown run late in the first quarter, and following another Tech score, he added a 32-yard touchdown run midway through the second quarter to push the lead to 21-0. Jerod Evans' 1-yard touchdown run right before halftime gave the Hokies a 28-point lead – their largest halftime lead in the series since 2001.

Things only got worse. UVA went three-and-out on its first drive to start the second half, and the Hokies scored on their first offensive play when Jerod Evans hit Bucky Hodges for a 42-yard touchdown that sparked a 24-point quarter that put the game away. Virginia turned the ball over three times in the game, one of which was returned for a touchdown, and amassed just 247 yards against the Hokies' defense

UVA played three quarterbacks who combined to complete just 13 of 36 for 139 yards, with a touchdown and two interceptions. Taquan Mizzell led the Cavaliers with 113 yards rushing.

Rogers' 100-yard performance was the first of his career, as the Hokies racked up a season-high 289 yards rushing and finished with a season-high 579 total yards.

#### Evans set the school single-season total offense record finishing with 3,752 yards

- of total offense, breaking the mark of 3,500 yards set by Logan Thomas in 2012.
- Ford's 29-yard reception marked the 200th reception of his career. The junior from Jacksonville, Florida, who has caught at least one reception in 38 of his 39 career games, became the 17th player in ACC history to record 200 receptions.
- Motuapuaka returned a fumble 70 yards for a touchdown in this game. He has scored four touchdowns in his career an unheard of number for a defensive player. Three of his touchdowns have come on fumble returns, with the other coming on an interception return.

#### **FUENTE QUOTE**

"To me, it's always about the process, giving ourselves a chance" Fuente said following the game. "Going through the season, and at the end, looking back and saying, 'This is what we accomplished.' I don't try to limit them [the players] by what I think they could be. We just focus on each day and the process of contining to improve and do things the right way – and trying to teach off those teachable moments, good or bad, as we move forward. We focus on those types of things, and at the end of the year, tally them up and you guys tell us if we were any good or not."

SCORING				•	4			
Virginia		0	0	3	7	-	10	
Virginia Tech		7	21	24	0	-	52	
VT (2:54 - 1st)	-	Rogers 8 i	un (Sly	e kick)				
VT (10:40 - 2nd)	-	Phillips 39	pass f	rom Eva	ıns (Sly	e kid	ck)	
VT (7:06 - 2nd)	-	Rogers 32	run (S	lye kick)	)			
VT (2:45 - 2nd)	-	Evans 1 ru	ın (Slye	kick)				
VT (13:22 - 3rd)	-	Hodges 4:	2 pass	from Ev	ans (S	lye k	ick)	
VT (11:27 - 3rd)	-	Slye 24 FO	3					
VA (7:19 - 3rd)	-	Hayward 2	29 FG					
VT (6:49 - 3rd)	-	Motuapual	ka 70 f	umble re	eturn (S	Slye I	kick)	
VT (2:37 - 3rd)	-	McMillian :	31 pas	s from N	/lotley (	(Slye	kick)	
VA (9:29 - 4th)	-	Zaccheaus	s 39 pa	ss from	Benke	ert (H	layward	kick)
TEAM STATS		VA	s 39 pa	ss from VT	Benke	ert (H	layward	kick)
,			s 39 pa		Benke	ert (H	layward	kick)
TEAM STATS		VA	·	VT	Benke	ert (H	layward	kick)
TEAM STATS First downs		<b>VA</b> 14	·	<b>VT</b> 29	Benke	ert (H	layward	kick)
TEAM STATS First downs Rushing yds.		<b>VA</b> 14 31-108	·	VT 29 51-289	Benke	ert (H	layward	kick)
First downs Rushing yds. Passing yds.		VA 14 31-108 139 28 13-36-2	Ę	VT 29 51-289 290	Benke	ert (H	layward	kick)
First downs Rushing yds. Passing yds. Return yds.		VA 14 31-108 139 28	1	VT 29 51-289 290 118	Benke	ert (H	layward	kick)
First downs Rushing yds. Passing yds. Return yds. Passes Punts-avg. Fumbles-lost	6	VA 14 31-108 139 28 13-36-2	1	29 51-289 290 118 8-30-0 4-33.5 3-2	Benke	ert (H	layward	kick)
First downs Rushing yds. Passing yds. Return yds. Passes Punts-avg.	6	VA 14 31-108 139 28 13-36-2 10-42.3	1	29 51-289 290 118 8-30-0 4-33.5	Benke	ert (H	layward	kick)
First downs Rushing yds. Passing yds. Return yds. Passes Punts-avg. Fumbles-lost	6	VA 14 31-108 139 28 13-36-2 10-42.3 2-1	1	29 51-289 290 118 8-30-0 4-33.5 3-2	Benke	ert (H	layward	kick)

#### **INDIVIDUAL STATS**

Rushing — VT: Rogers 15-105, Reid 9-54, Evans 11-38, McMillian 5-32, Motley 5-32, Peoples 3-15, Daniel 1-10, Phillips 1-4, Team 1-(-1); VA: Mizzell 22-113, Hamm 1-2, Johns 1-1, Benkert 2-0, Ellis 2-0, Reed 1-0, Brewer 1-(-2), Team 1-(-6).

Passing — VT: Evans 16-27-0 253, Motley 2-3-0 37; VA: Benkert 9-26-0 122, Johns 4-10-2 17.

Receiving — VT: Phillips 6-87, Hodges 4-69, Ford 4-68, Rogers 2-29, McMillian 1-31, Daniel 1-6; VA: Dowling 3-26, Johnson 3-17, Zaccheaus 2-49, Eldridge 2-15, Reed 1-28, Dubois 1-6, Mizzell 1-(-2).

# THE LAST TIME

## **TEAM**

ILAW	
Scored 90+ points	99, vs. Emory & Henry, 1919
Scored 80-89 points	86, vs. Roanoke College, 1905
Scored 70-79 points	77, vs. Akron, 1995
Scored 60-69 points	66, vs. Appalachian State, 2011
Scored 50-59 points	52, vs. Virginia, 2016
Scored 40-49 points	49, vs. Boston College, 2016
Back-to-back 40+ games	vs. BC (49), vs. ECU (54), 2016
	(41), vs. CMU (45), vs. WF (52), 2010
Four straight 40+ gamesNCSU (41),	CMU (45), WF (52), Duke (44), 2010
Rushed for 500+ yards	500, at Pittsburgh, 1993
Rushed for 400-499 yards	444, vs. Marshall, 2009
Rushed for 300-399 yards	308, vs. Western Michigan, 2014
Rushed for 200-299 yards	289, vs. Virginia, 2016
Passed for 500+ yards	504, at Syracuse, 2002
Passed for 400-499 yards	406, at Pittsburgh, 2016
Passed for 300-399 yards	316 vs. Georgia Tech, 2016
Passed for 200-299 yards	297, vs. Virginia, 2016
Rushed/Passed for 200+ yards	vs. Virginia, 2016
	289 rush, 297 pass
Had 600+ yards in total offense	605, vs. Wake Forest, 2010
Had 500-599 yards in total offens	, , ,
Scored on first offensive play	at Pittsburgh, 2016
	Joey Slye 31yd FG
Won on final offensive play	vs. Virginia, 2012
	Cody Journell 29 yd FG
Lost on final offensive play	North Carolina, 2015
	5-yd pass from Marquise Williams (OT)
Won in overtime	29-21, vs. Marshall, 2013
Lost in overtime	30-27 (OT), vs. North Carolina, 2015
Recorded a safety	vs. East Carolina, 2016
Recorded two defensive TDs	at Boston College, 2008
Zero punts in a game	vs. James Madison, 2010
Zero sacks allowed in a game	vs. East Carolina, 2016
Recorded a shutout	vs. Boston College, 2016
Held opp. to 0 yards or less rushing	-15, vs. Florida State, 2012
Blocked two kicks in a game	vs. East Carolina, 2016
Scored special teams TD	vs. East Carolina, 2016
Scored defensive & special teams TD	
Played an overtime game	vs. Duke [4 OT], 2015

## INDIVIDUAL

INDIVIDUAL	
Rushed for 200+ yards	253, Darren Evans, vs. Maryland, 2008
Rushed for 150-199 yards	157, J.C. Coleman, vs. Cincinnati, 2014
Two players rushed for 100 ya	ards NC State, 2010
(D	arren Evans, 160 yds. & Tyrod Taylor, 121 yds.)
Three players rushed for 100	yards at South Carolina, 1974
Phil Rogers (12	0), Roscoe Coles (111) & George Heath (104)
Had 40+ carries	42, Cyrus Lawrence, vs. Memphis St., 1981
Had 30-39 carries	33, Travon McMillian, at Boston College, 2015
Had 20-29 carries	21, Travon McMillian, North Carolina, 2015
Had two players with 20+ ca	rries Logan Thomas (23) &
	Trey Edmunds (22) vs. Marshall, 2013
Rushed for 6 TDs	Tommy Francisco, vs. VMI, 1966
Rushed for 5 TDs	Lee Suggs, at UCF, 2000
Rushed for 4 TDs	Trey Edmunds, at Miami, 2013
Rushed for 3 TDs	David Wilson, vs. Appalachian State, 2011
Rushed for 2 TDs	Sam Rogers, vs. Virginia, 2016
Passed for 500+ yards	504, Bryan Randall, at Syracuse, 2002
Passed for 300-499 yards	316, Jerod Evans, vs. Georgia Tech, 2016
Passed for 200-299 yards	253, Jerod Evans, vs. Virginia, 2016
Two QBs each pass for 100+	yards vs. Appalachian State, 2011
(L	ogan Thomas, 149 yds. & Mark Leal, 113 yds.)

Passed for 5 TDs	Jerod Evans, vs Boston College, 2016
Passed for 4 TDs	Jerod Evans, vs. Liberty, 2016
Passed for 3 TDs	Jerod Evans, vs. East Carolina, 2016
Passed for 2 TDs	Jerod Evans, vs. Virginia, 2016
Two QBs with 2 TD passes api	ece Logan Thomas and Mark Leal
	vs. Appalachian State, 2011
Had 50+ pass attempts	56, Michael Brewer, vs. East Carolina, 2014
Had 40-49 pass attempts	45, Jerod Evans, vs Georgia Tech, 2016
Had 30-39 pass attempts	33, Jerod Evans, Miami, 2016
Had 20-29 pass attempts	27, Jerod Evans vs. Virginia, 2016
Had 30+ pass completions	32, Jerod Evans, vs. Georgia Tech, 2016
Had 20-29 pass completions	s 22, Jerod Evans, at Notre Dame, 2016
QB rush/pass for 100 yards	Jerod Evans, vs. Georgia Tech, 2016
	(101 rush, 316 pass)
Had 10+ receptions	10, Cam Phillips, vs. Georgia Tech, 2016
Had 250+ yards receiving	279, Ernest Wilford, at Syracuse, 2002
Had 200-249 yards receiving	227, Isaiah Ford, vs. Tulsa, 2015
Had 100+ yards receiving	117, Isaiah Ford, vs. East Carolina, 2016
Three players with 100+ rec	
	Bucky Hodges (145), Cam Phillips (109)
Had 4 TD receptions	Ernest Wilford at Syracuse, 2002
Had 3 TD receptions	Bucky Hodges, vs. Duke (4 OT), 2015
Had 2 TD receptions	Isaiah Ford, vs. Boston College, 2016
Intercepted 3 passes	Kendall Fuller, vs. Duke, 2013
Intercepted 2 passes	Greg Stroman, vs. Liberty, 2016
Returned a KO for TD	Demitri Knowles, at North Carolina, 2012
Returned punt for TD	Greg Stroman, vs. East Carolina, 2016
Returned an INT for TD	Andrew Motuapuaka, vs. Furman, 2015
Returned a fumble for TD	Andrew Motuapuaka vs. Virginia, 2016
Returned blocked punt for TD	Adonis Alexander, at Purdue, 2015
Returned blocked FG for TD	D.J. Parker, vs. Georgia Tech, 2005
Returned blocked PAT for 2 pts	, ,
Blocked an extra point	Dadi Nicolas, vs. Miami, 2014
Blocked a FG	Greg Stroman, at Duke, 2016
Blocked a punt	Cam Phillips, vs. East Carolina, 2016
Scored a def. and special team	
	Arkansas St., 2002 (49-yd. INT & 69-yd. PR)
Returned two punts for TDs	DeAngelo Hall
0 (10 :	vs. Syracuse, 2003 (58 & 60 yds.)
Successful 2-point conversion	vs. Duke (4 OT), 2015
Made C FCo	Travon McMillian, rush
Made 6 FGs	Joey Slye, at Pittsburgh, 2016
Made 5 FGs	Chris Kinzer, vs. Vanderbilt, 1986
Made 4 FGs	Joey Slye, at Boston College, 2015
Made 3 FGs	Joey Slye, vs. Miami, 2016
Kicked a 60+ FG	61, Wayne Latimer, vs. Florida State, 1975
Kicked a 50-59 FG	56, Cody Journell, at Boston College, 2013
Kicked a 40-49 FG	47, Joey Slye, vs. Miami, 2016
Kicked two 40+ yards FGs in c	, , , , , , , , , , , , , , , , , , , ,
Kicked a 70+ punt	75, Michael Branthover, at Duke, 2011 61, Mitchell Ludwig, vs. Miami, 2016
Kicked a 60-69 punt	or, whichen Ludwig, vs. whami, 2016



# THE LAST TIME - OPPONENT

_			_	_	_
-	_	_	-	100	
		_	//	- 1	V I
		г.	ш		W
		_			

Scored 70+ points	77, Alabama 1973
Scored 60-69 points	66, Washington & Lee, 1951
Scored 50-59 points	52 ,Tulsa, 2015
Scored 40-49 points	45, vs. Tennessee, 2016
Rushed for 500+ yards	748, Alabama, 1973
Rushed for 400-499 yards	461, Alabama, 1972
Rushed for 300-399 yards	309, vs. Georgia Tech, 2016
Rushed for 200-299 yards	200, at Notre Dame, 2016
Had 50-99 yards rushing	73, at North Carolina, 2016
Had FEWER than 50 yards rushing	42, vs. Miami, 2016
Passed for 500+ yards	NEVER
Passed for 400-499 yards	450, at Syracuse, 2016
Passed for 350-399 yards	362, vs. East Carolina, 2016
Had 50-99 yards passing	58, at North Carolina, 2016
Had 50-99 yards passing Had FEWER than 50 yards passing	58, at North Carolina, 2016 34, vs. Georgia Tech, 2016
Had FEWER than 50 yards passing	34, vs. Georgia Tech, 2016
Had FEWER than 50 yards passing Had 800+ yards in total offense	<b>34, vs. Georgia Tech, 2016</b> 833, Alabama, 1973
Had FEWER than 50 yards passing Had 800+ yards in total offense Had 700-799 yards in total offense	<b>34, vs. Georgia Tech, 2016</b> 833, Alabama, 1973 NEVER
Had FEWER than 50 yards passing  Had 800+ yards in total offense  Had 700-799 yards in total offense  Had 600-699 yards in total offense	<b>34, vs. Georgia Tech, 2016</b> 833, Alabama, 1973 NEVER 604, Syracuse, 2002
Had FEWER than 50 yards passing Had 800+ yards in total offense Had 700-799 yards in total offense	<b>34, vs. Georgia Tech, 2016</b> 833, Alabama, 1973 NEVER
Had FEWER than 50 yards passing  Had 800+ yards in total offense Had 700-799 yards in total offense Had 600-699 yards in total offense Had 500-599 yards in total offense	34, vs. Georgia Tech, 2016 833, Alabama, 1973 NEVER 604, Syracuse, 2002 563, vs. Tulsa, 2015
Had FEWER than 50 yards passing  Had 800+ yards in total offense Had 700-799 yards in total offense Had 600-699 yards in total offense Had 500-599 yards in total offense Recorded a safety	34, vs. Georgia Tech, 2016  833, Alabama, 1973  NEVER  604, Syracuse, 2002  563, vs. Tulsa, 2015  Boston College [2], 2008
Had FEWER than 50 yards passing  Had 800+ yards in total offense Had 700-799 yards in total offense Had 600-699 yards in total offense Had 500-599 yards in total offense  Recorded a safety Recorded a defensive TD	34, vs. Georgia Tech, 2016  833, Alabama, 1973
Had FEWER than 50 yards passing  Had 800+ yards in total offense Had 700-799 yards in total offense Had 600-699 yards in total offense Had 500-599 yards in total offense Recorded a safety Recorded a defensive TD Shut out Tech	34, vs. Georgia Tech, 2016  833, Alabama, 1973
Had FEWER than 50 yards passing  Had 800+ yards in total offense Had 700-799 yards in total offense Had 600-699 yards in total offense Had 500-599 yards in total offense Recorded a safety Recorded a defensive TD Shut out Tech Blocked two kicks in a game	34, vs. Georgia Tech, 2016  833, Alabama, 1973
Had FEWER than 50 yards passing  Had 800+ yards in total offense Had 700-799 yards in total offense Had 600-699 yards in total offense Had 500-599 yards in total offense Recorded a safety Recorded a defensive TD Shut out Tech	34, vs. Georgia Tech, 2016  833, Alabama, 1973

## INDIVIDUAL

Had 11+ receptions

Had 250+ yards receiving

Rushed for 200+ yards	249, Duke Johnson, Miami, 2014
Rushed for 150-199 yards	169, James Summers, East Carolina, 2015
Rushed for 100-149 yards	118, Taquan Mizzell, vs. Virginia, 2016
Two players rushed for 100	
Marcus	s Marshall (143) & Matthew Jordan (142)
Three players rushed for 100 ya	
Had 40+ carries	44, Paul Palmer, Temple, 1986
Had 35-39 carries	38, Derrick Knight, Boston College, 2003
Rushed for 6 TDs	Willis McGahee, Miami, 2002
Rushed for 5 TDs	NEVER
Rushed for 4 TDs	Chris Brantley, Rutgers, 1992
Rushed for 3 TDs	James Connor, at Pittsburgh, 2016
Rushed for 2 TDs	Matthew Jordan, vs. Georgia Tech, 2016
Passed for 500+ yards	NEVER
Passed for 400-499 yards	427, Shane Carden, East Carolina, 2014
Passed for 400-499 yards Passed for 300-399 yards	427, Shane Carden, East Carolina, 2014 323, Brad Kaaya, vs. Miami, 2016
Passed for 400-499 yards Passed for 300-399 yards Passed for 5 TDs	427, Shane Carden, East Carolina, 2014 323, Brad Kaaya, vs. Miami, 2016 NEVER
Passed for 400-499 yards Passed for 300-399 yards	427, Shane Carden, East Carolina, 2014 323, Brad Kaaya, vs. Miami, 2016
Passed for 400-499 yards Passed for 300-399 yards Passed for 5 TDs Passed for 4 TDs Passed for 3 TDs	427, Shane Carden, East Carolina, 2014 323, Brad Kaaya, vs. Miami, 2016 NEVER Thomas Sirk, Duke (4 OT), 2011 Josh Dobbs, vs. Tennessee, 2016
Passed for 400-499 yards Passed for 300-399 yards Passed for 5 TDs Passed for 4 TDs Passed for 3 TDs Had 50+ pass attempts	427, Shane Carden, East Carolina, 2014 323, Brad Kaaya, vs. Miami, 2016 NEVER Thomas Sirk, Duke (4 OT), 2011 Josh Dobbs, vs. Tennessee, 2016 53, Eric Dungey, at Syracuse, 2016
Passed for 400-499 yards Passed for 300-399 yards Passed for 5 TDs Passed for 4 TDs Passed for 3 TDs Had 50+ pass attempts Had 40-49 pass attempts	427, Shane Carden, East Carolina, 2014 323, Brad Kaaya, vs. Miami, 2016 NEVER Thomas Sirk, Duke (4 OT), 2011 Josh Dobbs, vs. Tennessee, 2016 53, Eric Dungey, at Syracuse, 2016 44, Dane Evans, Tulsa, 2015
Passed for 400-499 yards Passed for 300-399 yards Passed for 5 TDs Passed for 4 TDs Passed for 3 TDs Had 50+ pass attempts Had 40-49 pass attempts Had 30-39 pass attempts	427, Shane Carden, East Carolina, 2014 323, Brad Kaaya, vs. Miami, 2016 NEVER Thomas Sirk, Duke (4 OT), 2011 Josh Dobbs, vs. Tennessee, 2016 53, Eric Dungey, at Syracuse, 2016 44, Dane Evans, Tulsa, 2015 31, Daniel Jones, at Duke, 2016
Passed for 400-499 yards Passed for 300-399 yards Passed for 5 TDs Passed for 4 TDs Passed for 3 TDs Had 50+ pass attempts Had 40-49 pass attempts Had 30-39 pass attempts Had 30+ pass completions	427, Shane Carden, East Carolina, 2014 323, Brad Kaaya, vs. Miami, 2016 NEVER Thomas Sirk, Duke (4 OT), 2011 Josh Dobbs, vs. Tennessee, 2016 53, Eric Dungey, at Syracuse, 2016 44, Dane Evans, Tulsa, 2015 31, Daniel Jones, at Duke, 2016 30, Dominique Davis, East Carolina, 2010
Passed for 400-499 yards Passed for 300-399 yards Passed for 5 TDs Passed for 4 TDs Passed for 3 TDs Had 50+ pass attempts Had 40-49 pass attempts Had 30-39 pass attempts	427, Shane Carden, East Carolina, 2014 323, Brad Kaaya, vs. Miami, 2016 NEVER Thomas Sirk, Duke (4 OT), 2011 Josh Dobbs, vs. Tennessee, 2016 53, Eric Dungey, at Syracuse, 2016 44, Dane Evans, Tulsa, 2015 31, Daniel Jones, at Duke, 2016

311 yds passing, 109 yds rushing

NEVER

11, Ervin Phillips, at Syracuse, 2016

H-1000 040	004 Care Weether Fred Careline 0044
Had 200-249 yards receiving	224, Cam Worthy, East Carolina, 2014
,	79, Jimmy Williams, vs. East Carolina, 2016
Two players w/100+ yards r	• • • • • • • • • • • • • • • • • • • •
	Ervin Phillips, 139 & Brisley Estime, 131
Had 4 TD receptions	Chris Brantley, Rutgers, 1992
Had 3 TD receptions	Coby Fleener, Stanford, 2011
Had 2 TD receptions	Jimmy Williams, vs. East Carolina, 2016
Intercepted 3 passes	Aaron Beasley, West Virginia, 1994
Intercepted 2 passes	Arti Burns, Miami, 2015
Returned a KO for TD	Christion Jones, Alabama, 2013
Returned punt for TD	William Likely, Maryland, 2013
Returned an INT for TD	David Dean, Virginia, 2014
Returned/recovered a fumb	ole for TD Alpha Jalloh, vs. Liberty, 2016
Returned blocked punt for TD	T.J. Lee, East Carolina, 2008
Returned blocked FG for TD	NEVER
Returned blocked PAT for 2 pts	Nigel Bradham, Florida State, 2010
Blocked an extra point	Richard Ash, Western Michigan, 2014
Blocked a FG	Jaquan Johnson, vs. Miami, 2016
Blocked a punt	Gabriel Terry, Miami, 2012
2-point conversion	at Pittsburgh, 2016
•	Nathan Peterman pass to James Conner

Made 6 FGs	NEVER
Made 5 FGs	Alex Henery, Nebraska, 2009
Made 4 FGs	Will Snyderwine, Duke, 2009
Made 3 FGs	Harrison Butker, vs. Georgia Tech, 2016
Kicked a 60+ FG	NEVER
Kicked a 50-59 FG	51, Cole Murphy, at Syracuse, 2016
Kicked two 50+ FGs	51 & 53, Ross Martin, Duke, 2013
Kicked a 40-49 FG	40, Harrison Butker, vs. Georgia Tech, 2016

Kicked a 70+ punt 76, Alex Henery, Nebraska, 2009
Kicked a 60-69 punt 65, Tyler Newsome, at Notre Dame, 2016

## TURNOVERS

#### THE LAST TIME TECH...

Lost two fumbles	at North Carolina, 2016
Lost three fumbles	vs. Miami, 2014
Lost four fumbles	vs. Liberty, 2016
Lost five or more fumbles	5, vs. Tennessee, 2016

Threw three interceptions	at Miami, Brenden Motley, 2015
Threw four interceptions	vs. Duke, 2013
Threw five interceptions	vs. Virginia, 1994
Threw six or more interceptions	7, vs. Florida St., 1959

#### THE LAST TIME AN OPPONENT...

Lost two fumbles	at North Carolina, 2016
Lost three fumbles	North Carolina (OT), 2015
Lost four fumbles	Arkansas St., 2002
Lost five or more fumbles	5, Clemson, 1985
Threw three interceptions	Ohio State, 2014
Threw four interceptions	Duke, 2013
Threw five interceptions	Georgia Tech, 2007
Threw six or more interceptions	6, Rutgers, 1998

#### **VIRGINIA TECH FOOTBALL** 2016 SEASON - AS OF NOVEMBER 27

RECORD	OVERALL	HOME	AWAY	NEUTRAL
ALL GAMES	9-3	5-1	4-1	0-1
CONFERENCE	6-2	3-1	3-1	0-0
NON-CONFERENCE	3-1	2-0	1-0	0-1

	DATE	OPPONENT	LOCATION	TV	SC	ORE	ATTEND
	Sep 03, 2016	Liberty	Blacksburg, Va.	ACC NETWORK	W	36-13	62,234
!	Sep 10, 2016	vs. (17/14) Tennessee	Bristol Motor Speedway	ABC	L	24-45	156,990
*	Sep 17, 2016	Boston College	Blacksburg, Va.	ESPNU	W	49-0	60,054
	Sep 24, 2016	East Carolina	Blacksburg, Va.	ACC NETWORK	W	54-17	63,712
*	Oct 08, 2016	at (17/16) North Carolina	Chapel Hill, N.C.	ABC/ESPN2	W	34-3	33,000
*	Oct 15, 2016	at Syracuse	Syracuse, N.Y.	ESPNU	L	17-31	33,838
*	Oct 20, 2016	Miami	Blacksburg, Va.	ESPN	W	37-16	63,507
*	Oct 27, 2016	at Pittsburgh	Pittsburgh, Pa.	ESPN	W	39-36	63,507
*	Nov 05, 2016	at Duke	Durham, N.C.	ESPNU	W	24-21	38,217
*	Nov 12, 2016	Georgia Tech	Blacksburg, Va.	ESPNU	L	20-30	65,632
	Nov 19, 2016	at Notre Dame	Notre Dame, Ind.	NBC	W	34-31	80,795
*	Nov 26, 2016	Virginia	Blacksburg, Va.	ESPN2	W	52-10	63,120
%	Dec 03, 2016	vs. (3/3) Clemson	Camping World Stadium	ABC	8 PM		
* -	* - Atlantic Coast Conference Game		Rankings: (AP/Coaches)				
1-	Rattle at Bristol (Bristol	Tenn )					

% - ACC Championship (Orlando, Fla.)

RUSHING	GP	ATT	GAIN	LOSS	NET	AVG	TD	LONG	AVG/G
Jerod Evans	12	161	883	170	713	4.4	8	55	59.4
Travon McMillian	12	129	638	38	600	4.7	4	69	50.0
Sam Rogers	12	61	270	1	269	4.4	2	32	22.4
Marshawn Williams	9	59	247	3	244	4.1	2	19	27.1
Brenden Motley	7	20	126	2	124	6.2	2	26	17.7
Cam Phillips	12	23	116	1	115	5.0	0	20	9.6
Shai McKenzie	6	20	82	6	76	3.8	1	9	12.7
D.J. Reid	5	12	65	0	65	5.4	0	18	13.0
Steven Peoples	12	16	60	0	60	3.8	1	7	5.0
C.J. Carroll	12	9	50	4	46	5.1	0	16	3.8
Bucky Hodges	12	7	32	0	32	4.6	0	7	2.7
Deshawn McClease	1	8	28	1	27	3.4	0	7	27.0
Isaiah Ford	12	4	30	11	19	4.8	0	26	1.6
Sean Daniel	1	1	10	0	10	10.0	0	10	10.0
Henri Murphy	11	1	3	0	3	3.0	0	3	0.3
Jack Click	1	2	2	1	1	0.5	0	2	1.0
Mitchell Ludwig	12	1	0	11	-11	-11.0	0	0	-0.9
TEAM	12	25	0	91	-91	-3.6	0	0	-7.6
TOTAL	12	559	2642	340	2302	4.1	20	69	191.8
OPPONENTS	12	449	2128	379	1749	3.9	18	67	145.8

PASSING	GP	EFFIC	ATT-CMP-INT	PCT	YDS	TD	LONG	AVG/G
Jerod Evans	12	157.37	226-354-5	63.8	3039	26	62	253.2
Brenden Motley	7	95.52	9-20-0	45.0	81	1	31	11.6
TEAM	12	0.00	0-2-0	0.0	0	0	0	0.0
Jack Click	1	0.00	0-1-0	0.0	0	0	0	0.0
Sam Rogers	12	539.20	1-1-0	100.0	13	1	13	1.1
Isaiah Ford	12	0.00	0-1-0	0.0	0	0	0	0.0
TOTAL	12	153.45	236-379-5	62.3	3133	28	62	261.1
OPPONENTS	12	104.32	175-366-12	47.8	2237	13	84	186.4

RECEIVING	GP	NO.	YDS	AVG	TD	LONG	AVG/G
Isaiah Ford	12	69	949	13.8	7	47	79.1
Cam Phillips	12	58	776	13.4	4	55	64.7
Bucky Hodges	12	42	598	14.2	7	42	49.8
Sam Rogers	12	19	251	13.2	3	52	20.9
C.J. Carroll	12	17	253	14.9	0	62	21.1
Travon McMillian	12	10	112	11.2	3	31	9.3
Chris Cunningham	11	5	43	8.6	3	13	3.9
Henri Murphy	11	3	29	9.7	0	12	2.6
Shai McKenzie	6	3	28	9.3	0	17	4.7
Jaylen Bradshaw	8	3	25	8.3	0	10	3.1
Steven Peoples	12	2	40	20.0	1	27	3.3
Devin Wilson	6	2	13	6.5	0	8	2.2
Divine Deablo	12	1	8	8.0	0	8	0.7
Sean Daniel	1	1	6	6.0	0	6	6.0
Marshawn Williams	9	1	2	2.0	0	2	0.2
TOTAL	12	236	3133	13.3	28	62	261.1
OPPONENTS	12	175	2237	12.8	13	84	186.4

TEAM STATISTICS	HOKIES	
SCORING	420	253
Points Per Game	35.0	21.1
Points Off Turnovers	54	64
FIRST DOWNS	286	196
Rushing	120	86
Passing	146	91
Penalty	20	19
RUSHING YARDAGE	2302	1749
Yards gained rushing	2642	2128
Yards lost rushing	340	379
Rushing Attempts	559	449
Average Per Rush	4.1	3.9
Average Per Game	191.8	145.8
TDs Rushing	20	18
PASSING YARDAGE	3133	2237
Comp-Att-Int	236-379-5	175-366-12
Average Per Pass	8.3	6.1
Average Per Catch	13.3	12.8
Average Per Game	261.1	186.4
TDs Passing	28	13
TOTAL OFFENSE	5435	3986
Total Plays	938	815
Average Per Play	5.8	4.9
Average Per Game	452.9	332.2
KICK RETURNS: #-Yards	35-757	20-360
PUNT RETURNS: #-Yards	41-336	11-45
INT RETURNS: #-Yards	12-42	5-22
KICK RETURN AVERAGE	21.6	18.0
PUNT RETURN AVERAGE	8.2	4.1
INT RETURN AVERAGE	3.5	4.4
FUMBLES-LOST	29-17	20-8
PENALTIES-Yards	59-516	94-690
Average Per Game	43.0	57.5
PUNTS-Yards	58-2214	86-3564
Average Per Punt	38.2	41.4
Net punt average	36.7	35.9
KICKOFFS-Yards	81-5221	56-3472
Average Per Kick	64.5	62.0
Net kick average	40.9	39.6
TIME OF POSSESSION/Game	31:43	28:17
3RD-DOWN Conversions	76/182	48/179
3rd-Down Pct	42%	27%
4TH-DOWN Conversions	8/13	10/21
4th-Down Pct	62%	48%
SACKS BY-Yards	26-163	24-128
MISC YARDS	112	24 120
TOUCHDOWNS SCORED	51	32
FIELD GOALS-ATTEMPTS	20-27	10-15
ON-SIDE KICKS	0-2	0-0
RED-ZONE SCORES	(52-60) 87%	(26-33) 79%
RED-ZONE TOUCHDOWNS	(34-60) 57%	(18-33) 55%
PAT-ATTEMPTS	(48-49) 98%	(29-31) 94%
I AI AI ILIVIF IO	(40-43) 30%	(25-31) 54%

ATTENDANCE	HOKIES	OPPONENT
TOTAL	378259	226104
Games/Avg Per Game	6/63043	5/45221
Neutral Site Games		1/156990

SCORE BY QUARTERS	1ST	2ND	3RD	4TH	TOTAL
Virginia Tech	81	127	127	85	420
Opponents	39	92	52	70	253

PUNT RETURNS	NO.	YDS	AVG	TD	LONG
Greg Stroman	25	221	8.8	1	87
C.J. Carroll	10	96	9.6	0	19
Cam Phillips	4	29	7.2	0	15
Curtis Williams	1	-8	-8.0	0	0
TEAM	1	-2	-2.0	0	0
Adonis Alexander	0	0	0.0	0	0
TOTAL	41	336	8.2	1	87
OPPONENTS	11	45	4.1	0	20

INTERCPETIONS	NO.	YDS	AVG	TD	LONG
Greg Stroman	3	0	0.0	0	0
Terrell Edmunds	3	15	5.0	0	15
Andrew Motuapuaka	2	0	0.0	0	0
Adonis Alexander	2	-1	-0.5	0	0
Mook Reynolds	2	4	2.0	0	3
TOTAL	12	42	3.5	0	24
OPPONENTS	5	22	4.4	0	19

KICK RETURNS	NO.	YDS	AVG	TD	LONG
Greg Stroman	22	460	20.9	0	37
Henri Murphy	5	154	30.8	0	40
Der'Woun Greene	5	113	22.6	0	37
Tim Settle	2	15	7.5	0	9
Sam Rogers	1	15	15.0	0	15
Adonis Alexander	0	0	0.0	0	0
TOTAL	35	757	21.6	0	40
OPPONENTS	20	360	18.0	0	31

FUMBLE RETURNS	NO.	YDS	AVG	TD	LONG
Andrew Motuapuaka	2	79	39.5	1	70
Woody Baron	1	9	9.0	0	9
Adonis Alexander	0	0	0.0	1	0
TOTAL	3	88	29.3	2	70
OPPONENTS	1	71	71.0	1	71

FG SEQUENCE	VIRGINIA TECH	OPPONENTS
Liberty	52,(34),(34)	-
Tennessee	47,(26)	(34),47
Boston College	-	-
East Carolina	(20)	[26],(27)
North Carolina	(35),(28)	(28)
Syracuse	(36),45	[53],(51),51
Miami	(47),(27),(38),[42]	(29)
Pitt	(31),(21),(22),(26),(37),(22)	-
Duke	34,(27)	[30]
Georgia Tech	[38]	(40),(39),(35)
Notre Dame	(23),(20)	(25)
Virginia	45,(24)	(29)
Clemson		
Bowl Game		
		· · · · · · · · · · · · · · · · · · ·

Numbers in (parentheses) indicate field goal was made. Numbers in [brackets] indicate field goal was blocked.

PUNTING	NO.	YDS	AVG	LONG	TB	FC	120	50+	BLKD
Mitchell Ludwig	56	2134	38.1	61	2	25	25	8	0
Greg Stroman	2	80	40.0	45	0	0	1	0	0
TOTAL	58	2214	38.2	61	2	25	26	8	0
OPPONENTS	86	3564	41.4	67	7	20	15	14	1

KICKOFFS	NO.	YDS	AVG	TB	OB	RETN	NET	YDLN
Joey Slye	81	5221	64.5	62	0	360	40.9	24
TOTAL	81	5221	64.5	62	0	360	40.9	24
OPPONENTS	56	3472	62.0	20	1	757	39.6	25

				PA	TS				
SCORING	TD	FGS	KICK	RUSH	RCV	PASS	DXP	SAFETY	POINTS
Joey Slye	0	20-26	48-49	0-0	0	0-0	0	0	108
Jerod Evans	8	0-0	0-0	0-1	0	1-1	0	0	48
Isaiah Ford	7	0-0	0-0	0-0	0	0-0	0	0	42
Travon McMillian	7	0-0	0-0	0-0	0	0-0	0	0	42
Bucky Hodges	7	0-0	0-0	0-0	0	0-0	0	0	42
Sam Rogers	5	0-0	0-0	0-0	0	0-0	0	0	30
Cam Phillips	4	0-0	0-0	0-0	0	0-0	0	0	24
Chris Cunningham	3	0-0	0-0	0-0	1	0-0	0	0	20
Steven Peoples	2	0-0	0-0	0-0	0	0-0	0	0	12
Marshawn Williams	2	0-0	0-0	0-0	0	0-0	0	0	12
Brenden Motley	2	0-0	0-0	0-0	0	0-0	0	0	12
Greg Stroman	1	0-0	0-0	0-0	0	0-0	0	0	6
Shai McKenzie	1	0-0	0-0	0-0	0	0-0	0	0	6
Adonis Alexander	1	0-0	0-0	0-0	0	0-0	0	0	6
Andrew Motuapuaka	1	0-0	0-0	0-0	0	0-0	0	0	6
TEAM	0	0-1	0-0	0-0	0	0-0	0	2	4
TOTAL	51	20-27	48-49	0-1	1	1-1	0	2	420
OPPONENTS	32	10-15	29-31	0-0	1	1-1	0	0	253

TOTAL OFFENSE	G	PLAYS	RUSH	PASS	TOTAL	AVG/G
Jerod Evans	12	515	713	3039	3752	312.7
Travon McMillian	12	129	600	0	600	50.0
Sam Rogers	12	62	269	13	282	23.5
Marshawn Williams	9	59	244	0	244	27.1
Brenden Motley	7	40	124	81	205	29.3
Cam Phillips	12	23	115	0	115	9.6
Shai McKenzie	6	20	76	0	76	12.7
D.J. Reid	5	12	65	0	65	13.0
Steven Peoples	12	16	60	0	60	5.0
C.J. Carroll	12	9	46	0	46	3.8
Bucky Hodges	12	7	32	0	32	2.7
Deshawn McClease	1	8	27	0	27	27.0
Isaiah Ford	12	5	19	0	19	1.6
Sean Daniel	1	1	10	0	10	10.0
Henri Murphy	11	1	3	0	3	0.3
Jack Click	1	3	1	0	1	1.0
Mitchell Ludwig	12	1	-11	0	-11	-0.9
TEAM	12	27	-91	0	-91	-7.6
TOTAL	12	938	2302	3133	5435	452.9
OPPONENTS	12	815	1749	2237	3986	332.2

FIELD GOALS	FGM-FGA	PCT	01-19	20-29	30-39	40-49	50-99	LG	BLK
Joey Slye	20-26	76.9	0-0	12-12	7-8	1-5	0-1	47	1
TEAM	0-1	0.0	0-0	0-0	0-1	0-0	0-0	0	1

ALL PURPOSE	G	RUSH	REC	PR	KOR	IR	TOT	AVG/G
Isaiah Ford	12	19	949	0	0	0	968	80.7
Cam Phillips	12	115	776	29	0	0	920	76.7
Jerod Evans	12	713	0	0	0	0	713	59.4
Travon McMillian	12	600	112	0	0	0	712	59.3
Greg Stroman	9	0	0	221	460	0	681	75.7
Bucky Hodges	12	32	598	0	0	0	630	52.5
Sam Rogers	12	269	251	0	15	0	535	44.6
C.J. Carroll	12	46	253	96	0	0	395	32.9
Marshawn Williams	9	244	2	0	0	0	246	27.3
Henri Murphy	11	3	29	0	154	0	186	16.9
Brenden Motley	7	124	0	0	0	0	124	17.7
Der'Woun Greene	10	0	0	0	113	0	113	11.3
Shai McKenzie	6	76	28	0	0	0	104	17.3
Steven Peoples	12	60	40	0	0	0	100	8.3
D.J. Reid	5	65	0	0	0	0	65	13.0
Chris Cunningham	11	0	43	0	0	0	43	3.9
Deshawn McClease	1	27	0	0	0	0	27	27.0
Jaylen Bradshaw	8	0	25	0	0	0	25	3.1
Chuck Clark	12	0	0	0	0	24	24	2.0
Sean Daniel	1	10	6	0	0	0	16	16.0
Terrell Edmunds	12	0	0	0	0	15	15	1.2
Tim Settle	12	0	0	0	15	0	15	1.2
Devin Wilson	6	0	13	0	0	0	13	2.2
Adonis Alexander	11	0	0	0	0	-1	9	0.8
Divine Deablo	12	0	8	0	0	0	8	0.7
Mook Reynolds	12	0	0	0	0	4	4	0.3
Jack Click	1	1	0	0	0	0	1	1.0
Curtis Williams	11	0	0	-8	0	0	-8	-0.7
Mitchell Ludwig	12	-11	0	0	0	0	-11	-0.9
TEAM	12	-91	0	-2	0	0	-93	-7.8
TOTAL	12	2302	3133	336	757	42	6580	548.3
OPPONENTS	12	1749	2237	45	360	22	4413	367.8

DEFENSIVE STATISTICS

DEFENSIVE STATISTICS			TACKLE	S		SACKS		PASS DEF		FUMI	BLES	BLKD	
LEADERS	GP-GS	SOLO	AST	TOTAL	TFL/YDS	NO-YARDS	INT-YDS	BRUP	OBH	RCV-YDS	FF	KICK	SAFETY
54 Andrew Motuapuaka	12	47	55	102	5.0-18	2.0-11	2-0	4	4	2-79	1		
49 Tremaine Edmunds	12	47	44	91	17.0-62	4.5-27		2	8	1-0	1		
19 Chuck Clark	12	42	35	77	2.5-5		0-24	2			1		
22 Terrell Edmunds	12	39	33	72	1.5-3		3-15	3		1-0			
6 Mook Reynolds	12	29	25	54	6.0-20		2-4	5	4		1		
60 Woody Baron	12	34	16	50	17.5-65	4.5-25			5	1-9			
99 Vinny Mihota	12	19	22	41	7.0-23	2.0-16		1	3			1	
31 Brandon Facyson	12	24	12	36	4.0-15			11			2		
36 Adonis Alexander	11	23	12	35	1.0-1		21	6	1				
94 Trevon Hill	12	12	19	31	5.0-18	1.5-9			3				
4D Ken Ekanem	11	16	15	31	8.5-38	6.5-35		2	11				
98 Ricky Walker	12	10	16	26	6.0-24	1.5-14		4	4				
97 Tim Settle	12	6	9	15	5.5-11				2			1	
8 Nigel Williams	10	8	5	13	4.0-7	0.5-1		1	1				
24 Anthony Shegog	12	4	9	13	2.0-6	0.5-1		3	1	1-0			
3 Greg Stroman	9	5	6	11			3-0	8				1	
56 Sean Huelskamp	12	3	7	10					1				
23 Der'Woun Greene	10	7	2	9						1-0			
14 Tavante Beckett	12	2	4	6	0.5-1								
11 Houshun Gaines	10		4	4	0.5-1	0.5-1							
88 Divine Deablo	12	2	2	4							1		
2D Curtis Williams	11	1	3	4	0.5-0								
91 Steve Sobczak	9		4	4	0.5-4	0.5-4			1				
26 Jovonn Quillen	10	1	2	3						1-0			
43 Seth Dooley	10	2	1	3	1.5-7	0.5-4							
5 Cam Phillips	12		3	3	1.0-17	0.5-8						1	
32 Steven Peoples	12		3	3									
20 Deon Newsome	10		3	3									
96 Jimmie Taylor	2		2	2	0.5-1								
90 Mitchell Ludwig	12	1	1	2									
21 Reggie Floyd	10		1	1	0.5-7	0.5-7							
44 Tre Hubbard	3	1		1							1		
42 Marshawn Williams	9		1	1									
46 Joey Slye	12	1		1									
37 Johnathan Galante	11		1	1									
38 Alden Carpenter	3	1		1									
17 Jahque Alleyne	2		1	1									
50 Jamieon Moss	1	1		1									
TM TEAM	12												2
TOTAL	12	388	378	766	98-354	26-163	12-42	52	49	8-88	8	4	2
OPPONENTS	12	498	482	980	70.0-238	24-128	5-22	27	32	17-71	14	3	

DII	CHI	NG	TΛ	CKL	FS

PLAYER	NO.
Andrew Motuapuaka	79
Tremaine Edmunds	67
Chuck Clark	53
Terrell Edmunds	43
Woody Baron	40
Vinny Mihota	36
Trevon Hill	26
Mook Reynolds	25
Ken Ekanem	22
Ricky Walker	22
Tim Settle	14
Brandon Facyson	13
Nigel Williams	12
Adonis Alexander	11
Der'Woun Greene	7
Anthony Shegog	7
Tavante Beckett	6
Sean Huelskamp	4
Steve Sobczak	3
Curtis Williams	3
Deon Newsome	3
Grea Stroman	3

PLAYER	NO.
Houshun Gaines	3
Jimmie Taylor	2
Marshawn Williams	1
Jahque Alleyne	1
Seth Dooley	1
Jamieon Moss	1
TOTALS	508

<b>PASSING</b>	<b>TACKLES</b>
DLAVED	NO

PLAYER	NO.
Mook Reynolds	26
Terrell Edmunds	24
Adonis Alexander	23
Brandon Facyson	20
Chuck Clark	18
Andrew Motuapuaka	18
Tremaine Edmunds	17
Greg Stroman	8
Woody Baron	4
Trevon Hill	3
Ricky Walker	2
Vinny Mihota	2
Der'Woun Greene	2
Ken Ekanem	1
Seth Dooley	1
Tim Settle	1
Sean Huelskamp	1
Cam Phillips	1
TOTALS	172

## SPECIAL TEAMS TACKLES

PLAYER	TOTAL	KO	PUNT
Sean Huelskamp	5	4	1
Terrell Edmunds	5	1	4
Anthony Shegog	5	3	2
Chuck Clark	5	5	0
Steven Peoples	3	3	0
Divine Deablo	3	3	0
Jovonn Quillen	3	3	0
Mitchell Ludwig	2	0	2
Joey Slye	1	0	1
Johnathan Galante	1	0	1
Alden Carpenter	1	1	0
Andrew Motuapuaka	1	0	1
Curtis Williams	1	1	0
Adonis Alexander	1	1	0
Mook Reynolds	1	0	1
TOTALS	38	25	13

#### **RED ZONE ANALYSIS**

VIRGINIA TECH
---------------

	IA ILCII			TIME	TIMES	TOTAL		RUSH	PASS	FG		FA	LED TO SC	ORE INSIDE	RZ	
DATE	OPPONENT		SCORE	IN RZ	SCORED	PTS	TDS	TDS	TDS	MADE	FG ATT	DOWNS	INT	FUMB	HALF	GAME
Sep 03	Liberty	W	36-13	6	5	27	3	0	3	2	0	0	0	1	0	0
Sep 10	vs. Tennessee	L	24-45	3	3	17	2	1	1	1	0	0	0	0	0	0
Sep 17	Boston College	W	49-0	5	5	35	5	1	4	0	0	0	0	0	0	0
Sep 24	East Carolina	W	54-17	5	4	24	3	2	1	1	0	1	0	0	0	0
Oct 08	at North Carolina	W	34-3	6	5	27	3	2	1	2	0	0	0	1	0	0
Oct 15	at Syracuse	L	17-31	5	3	17	2	0	2	1	1	0	1	0	0	0
Oct 20	Miami	W	37-16	4	4	24	3	0	3	1	0	0	0	0	0	0
Oct 27	at Pittsburgh	W	39-36	9	9	39	3	1	2	6	0	0	0	0	0	0
Nov 05	at Duke	W	24-21	4	3	17	2	2	0	1	1	0	0	0	0	0
Nov 12	Georgia Tech	L	20-30	4	3	20	3	2	1	0	1	0	0	0	0	0
Nov 19	at Notre Dame	W	34-31	5	5	27	3	1	2	2	0	0	0	0	0	0
Nov 26	Virginia	W	52-10	4	3	17	2	2	0	1	0	0	0	0	1	0
Dec 03	vs. Clemson															
	Bowl Game															
	Totals 52 of 60 (86.7%)			60	52	291	34	14	20	18	3	1	1	2	1	0

**OPPONENT** 

UPPUI				TIME	TIMES	TOTAL		RUSH	PASS	FG		FAI	LED TO SC	ORE INSIDE	RZ	
DATE	OPPONENT	S	CORE	IN RZ	SCORED	PTS	TDS	TDS	TDS	MADE	FG ATT	DOWNS	INT	FUMB	HALF	GAME
Sep 03	Liberty	W	36-13	1	1	6	1	1	0	0	0	0	0	0	0	0
Sep 10	vs. Tennessee	L	24-45	5	5	31	4	2	2	1	0	0	0	0	0	0
Sep 17	Boston College	W	49-0	0	0	0	0	0	0	0	0	0	0	0	0	0
Sep 24	East Carolina	W	54-17	3	1	3	0	0	0	1	1	1	0	0	0	0
Oct 08	at North Carolina	W	34-3	2	1	3	0	0	0	1	0	1	0	0	0	0
Oct 15	at Syracuse	L	17-31	3	2	14	2	2	0	0	0	1	0	0	0	0
Oct 20	Miami	W	37-16	2	1	3	0	0	0	1	0	1	0	0	0	0
Oct 27	at Pittsburgh	W	39-36	5	5	36	5	4	1	0	0	0	0	0	0	0
Nov 05	at Duke	W	24-21	5	3	21	3	3	0	0	1	1	0	0	0	0
Nov 12	Georgia Tech	L	20-30	3	3	13	1	1	0	2	0	0	0	0	0	0
Nov 19	at Notre Dame	W	34-31	3	3	17	2	1	1	1	0	0	0	0	0	0
Nov 26	Virginia	W	52-10	1	1	3	0	0	0	1	0	0	0	0	0	0
Dec 03	vs. Clemson															
	Bowl Game															
	Totals 26 of 33 (78.8%)			33	26	150	18	14	4	8	2	5	0	0	0	0

#### **MONEY PLAYS**

Money plays are defined as plays resulting in first down or a touchdown.

1ST	TD	NO.	ATT
48	8	52	136
24	4	25	129
10	2	12	59
6	2	7	20
6	2	7	61
7	0	7	23
5	1	6	20
4	1	5	16
4	0	4	12
3	0	3	9
1	0	1	4
1	0	1	8
1	0	1	1
120	20	131	535
27	8	34	254
51	7	53	175
37	2	37	95
5	3	7	11
	48 24 10 6 6 7 5 4 4 3 1 1 1 1 120 27	48         8           24         4           10         2           6         2           6         2           7         0           5         1           4         1           4         0           3         0           1         0           1         0           120         20             27         8           51         7           37         2	48         8         52           24         4         25           10         2         12           6         2         7           6         2         7           7         0         7           5         1         6           4         1         5           4         0         4           3         0         3           1         0         1           1         0         1           1         0         1           120         20         131           27         8         34           51         7         53           37         2         37

RECEPTIONS	1ST	TD	NO.	REC
Isaiah Ford	47	7	50	69
Cam Phillips	32	4	32	58
Bucky Hodges	28	7	31	42
Sam Rogers	9	3	11	19
C.J. Carroll	11	0	11	17
Travon McMillian	7	3	7	10
Chris Cunningham	3	3	5	5
Steven Peoples	2	1	2	2
Shai McKenzie	2	0	2	3
Henri Murphy	2	0	2	3
Jaylen Bradshaw	2	0	2	3
Devin Wilson	1	0	1	2
TOTALS	146	28	156	236

1st DOWN TOTALS	50	13	54	101
2nd DOWN TOTALS	58	10	62	83
			•	
3rd DOWN TOTALS	37	5	39	51
4th DOWN TOTALS	1	0	1	1
				_

**DRIVE START AVERAGES** 

	HO	KIES	OPPONENTS		
OBTAINED	#	AVG	#	AVG	
Kickoff	56	26.8	83	24.5	
Punt	86	32.6	58	24.4	
Field goal	5	33.6	7	28.6	
Fumble	8	64.4	17	54.8	
Interception	12	51.2	5	33.4	
Downs	11	38.5	5	36.4	
All drives	178	33.9	175	28.2	

#### **SUPERLATIVES**

Long Kickoff Return Tackles

Tackles For Loss

Long Punt Return

Interceptions

Sacks

40 16 2.5

2

<b>INDIVIDUAL G</b>	AME HI	GHS			
Rushes	21	Jerod Evans at North Carolina (Oct 08, 2016)			
Yards Rushing	131	Travon McMillian vs Miami (Oct 20, 2016)			
TD Rushes	2	Jerod Evans vs Georgia Tech (Nov 12, 2016)			
		Sam Rogers vs Virginia (Nov 26, 2016)			
Long Rush	69	Travon McMillian vs Tennessee (Sep 10, 2016)			
Pass attempts	45	Jerod Evans vs Georgia Tech (Nov 12, 2016)			
Pass completions	32	Jerod Evans vs Georgia Tech (Nov 12, 2016)			
Yards Passing	406	Jerod Evans at Pitt (Oct 27, 2016)			
TD Passes	5	Jerod Evans vs Boston College (Sep 17, 2016)			
Long Pass	62	Jerod Evans at Notre Dame (Nov 19, 2016)			
Receptions	11	Isaiah Ford vs Liberty (Sep 03, 2016)			
Yards Receiving	145	Bucky Hodges at Pitt (Oct 27, 2016)			
TD Receptions	2	Bucky Hodges vs Liberty (Sep 03, 2016			
		Isaiah Ford vs Boston College (Sep 17, 2016)			
		Bucky Hodges vs Miami (Oct 20, 2016)			
Long Reception	62	C.J. Carroll at Notre Dame (Nov 19, 2016)			
Field Goals	6	Joey Slye at Pitt (Oct 27, 2016)			
Long Field Goal	47	Joey Slye vs Miami (Oct 20, 2016)			
Punts	6	Mitchell Ludwig vs Boston College (Sep 17, 2016)			
		Mitchell Ludwig vs East Carolina (Sep 24, 2016)			
		Mitchell Ludwig at Duke (Nov 05, 2016)			
Punting Avg	47.6	Mitchell Ludwig vs Miami (Oct 20, 2016)			
Long Punt	61	Mitchell Ludwig vs Miami (Oct 20, 2016)			
Punts inside 20	4	Mitchell Ludwig vs Boston College (Sep 17, 2016)			
		Mitchell Ludwig vs Miami (Oct 20, 2016)			
Long Punt Return	87	Greg Stroman vs East Carolina (Sep 24, 2016)			

Rushes	66	at North Carolina (Oct 08, 2016)
Yards Rushing	289	vs Virginia (Nov 26, 2016)
Yards Per Rush	5.7	vs Miami (Oct 20, 2016)
TD Rushes	3	vs East Carolina (Sep 24, 2016)
		vs Virginia (Nov 26, 2016)
Pass attempts	47	vs Georgia Tech (Nov 12, 2016)
Pass completions	32	vs Georgia Tech (Nov 12, 2016)
Yards Passing	406	at Pitt (Oct 27, 2016)
Yards Per Pass	12.8	vs East Carolina (Sep 24, 2016)
TD Passes	5	vs Boston College (Sep 17, 2016)
Total Plays	89	vs Liberty (Sep 03, 2016)
Total Offense	579	vs Virginia (Nov 26, 2016)
Yards Per Play	7.1	vs Virginia (Nov 26, 2016)
Points	54	vs East Carolina (Sep 24, 2016)
Sacks By	8	vs Miami (Oct 20, 2016)
First Downs	29	at Pitt (Oct 27, 2016)
		vs Virginia (Nov 26, 2016)
Penalties	8	vs Tennessee (Sep 10, 2016)
Penalty Yards	95	vs Tennessee (Sep 10, 2016)
Turnovers	5	vs Tennessee (Sep 10, 2016)
Interceptions By	3	vs Liberty (Sep 03, 2016)
Punts	6	vs Boston College (Sep 17, 2016)
		vs East Carolina (Sep 24, 2016)
		at Duke (Nov 05, 2016
Punting Avg	47.6	vs Miami (Oct 20, 2016)
Long Punt	61	vs Miami (Oct 20, 2016
Punts inside 20	4	vs Boston College (Sep 17, 2016
		vs Miami (Oct 20, 2016)

OPPONENT INDIVIDUAL GAME HIGHS							
Rushes	32	Jordan, M., vs Georgia Tech (Nov 12, 2016)					
Yards Rushing	143	Marshall, M., vs Georgia Tech (Nov 12, 2016)					
TD Rushes	3	Conner, J., at Pitt (Oct 27, 2016)					
Long Rush	67	ADAMS, Josh, at Notre Dame (Nov 19, 2016)					
Pass attempts	53	Dungey, E., at Syracuse (Oct 15, 2016)					
Pass completions	28	Dungey, E., at Syracuse (Oct 15, 2016)					
Yards Passing	362	NELSON, Philip, vs East Carolina (Sep 24, 2016)					
TD Passes	3	Dobbs, J., vs Tennessee (Sep 10, 2016)					
Long Pass	84	Strickland, D., at Syracuse (Oct 15, 2016)					
Receptions	11	Philips, E., at Syracuse (Oct 15, 2016)					
Yards Receiving	179	WILLIAMS, Jimmy, vs East Carolina (Sep 24, 2016)					
TD Receptions	2	WILLIAMS, Jimmy, vs East Carolina (Sep 24, 2016)					
Long Reception	84	Estime, B., at Syracuse (Oct 15, 2016)					
Field Goals	3	Butker, H., vs Georgia Tech (Nov 12, 2016)					
Long Field Goal	51	Murphy, C., at Syracuse (Oct 15, 2016)					
Punts	13	Knoll,M, vs Boston College (Sep 17, 2016)					
Punting Avg	48.7	Hofrichter, S., at Syracuse (Oct 15, 2016)					
Long Punt	67	Conte, N, vs Virginia (Nov 26, 2016)					
Punts inside 20	4	Rodwell, R., vs Georgia Tech (Nov 12, 2016)					
Long Punt Return	20	Estime, B., at Syracuse (Oct 15, 2016)					
Long Kickoff Return	31	Willis,M, vs Boston College (Sep 17, 2016)					
Tackles	16	Humphreys, B, at Duke (Nov 05, 2016)					

Saint-Amour, A., vs Georgia Tech (Nov 12, 2016)
Price, E., at Pitt (Oct 27, 2016)

Austin, Law., vs Georgia Tech (Nov 12, 2016)

2.0

3.0

2

Sacks

Henri Murphy vs Virginia (Nov 26, 2016) Tremaine Edmunds at Syracuse (Oct 15, 2016)

Woody Baron vs Miami (Oct 20, 2016)

Woody Baron vs Miami (Oct 20, 2016)

vs East Carolina (Sep 24, 2016)

Greg Stroman vs Liberty (Sep 03, 2016)

Tackles For Loss

Interceptions

OPPONENT TE	AM GA	ME HIGHS
Rushes	58	vs Georgia Tech (Nov 12, 2016)
Yards Rushing	309	vs Georgia Tech (Nov 12, 2016)
Yards Per Rush	5.6	at Pitt (Oct 27, 2016)
TD Rushes	4	at Pitt (Oct 27, 2016)
Pass attempts	55	at Syracuse (Oct 15, 2016)
Pass completions	30	at Syracuse (Oct 15, 2016)
Yards Passing	405	at Syracuse (Oct 15, 2016)
Yards Per Pass	12.1	at Pitt (Oct 27, 2016)
TD Passes	3	vs Tennessee (Sep 10, 2016)
Total Plays	100	at Syracuse (Oct 15, 2016)
Total Offense	561	at Syracuse (Oct 15, 2016)
Yards Per Play	8.3	at Pitt (Oct 27, 2016)
Points	45	vs Tennessee (Sep 10, 2016)
Sacks By	5	vs Georgia Tech (Nov 12, 2016)
First Downs	32	at Syracuse (Oct 15, 2016)
Penalties	13	vs Liberty (Sep 03, 2016)
Penalty Yards	93	vs Boston College (Sep 17, 2016)
Turnovers	4	vs Liberty (Sep 03, 2016)
		at North Carolina (Oct 08, 2016)
Interceptions By	2	vs Georgia Tech (Nov 12, 2016)
Punts	13	vs Boston College (Sep 17, 2016)
Punting Avg	48.7	at Syracuse (Oct 15, 2016)
Long Punt	67	vs Virginia (Nov 26, 2016)
Punts inside 20	4	vs Georgia Tech (Nov 12, 2016)
Long Punt Return	20	at Syracuse (Oct 15, 2016)

87

## **LONG PLAYS BY THE NUMBERS**

Syracuse

LONG PLAYS BY YARDS	NO.	TD
100+	0	0
90-99	0	0
80-89	1	1
70-79	1	1
60-69	2	1
50-59	4	2
40-49	5	1
30-39	21	5
20-29	55	6
20-29	55	6

LONG PLAYS BY TYPE	NO.	TD
Rushing	14	6
Passing	50	9
Punt returns	3	1
Kick returns	20	0
Interceptions	1	0
Fumble returns	1	1
Other	1	1
TOTAL	90	18

#### **LONGEST PLAYS OF THE YEAR**

vasi	ıııy	
69	Travon McMillian vs Tennessee	Sept. 10

Rush	ing Touchdown	
69	Travon McMillian vs Tennessee	

rassing		
62	C.J. Carroll from Jerod Evans	
	vs Notre Dame	Nov. 2

rassing louchdown		
55	Cam Phillips from Jerod Evans	
	ve Fact Carolina	Cont 9/

Punt l	Return	
87	Greg Stroman vs East Carolina	Sept. 24

Kick Return

40	Henri Murphy vs Virginia	Nov. 26
Inter	ception Return	

Fumb	le Return	
70	Andrew Motuapuaka vs Virginia	Nov. 26

Adonis Alexander & Chuck Clark vs Virginia

Field Goal Return		
75	Adonis Alexander vs Duke	Nov. 5

Punt		
61	Mitchell Ludwig vs Miami	Oct. 2

	Field Goal	
ı	47 . Jney Slye vs Miami	Oct 20

OPPONENT
East Carolina
Duke
Virginia
Tennessee
Notre Dame
East Carolina

East Carolina

Miami

YARDS TYPE PLAYER(S)

29 Pass C.J. Carroll from Jerod Evans

52	Pass	Cam Phillips from Jerod Evans	Syracuse
47	Pass	Isaiah Ford from Jerod Evans	Boston College
45	Pass	Isaiah Ford from Jerod Evans	East Carolina
*42	Pass	Bucky Hodges from Jerod Evans	Virginia
41	Pass	Cam Phillips from Jerod Evans	Pitt
40	KR	Henri Murphy	Virginia

**20-YARD PLAYS** YARDS TYPE PLAYER(S)

\*87 PR Greg Stroman

\*55 Rush Jerod Evans

\*55 Pass Cam Phillips from Jerod Evans

52 Pass Sam Rogers from Jerod Evans

\*75 FGR Adonis Alexander \*70 FR Andrew Motuapuaka \*69 Rush Travon McMillian 62 Pass C.J. Carroll from Jerod Evans

*39	Pass	Cam Phillips from Jerod Evans	Virginia
39	Pass	Isaiah Ford from Jerod Evans	East Carolina
37	Rush	Jerod Evans	Liberty
37	KR	Greg Stroman	Syracuse
37	KR	Der'Woun Greene	Georgia Tech
36	Pass	Bucky Hodges from Jerod Evans	Pitt
36	Pass	Cam Phillips from Jerod Evans	Boston College
36	KR	Henri Murphy	Notre Dame
35	Pass	Cam Phillips from Jerod Evans	Pitt
35	Pass	Bucky Hodges from Jerod Evans	East Carolina
34	KR	Henri Murphy	Notre Dame
34	Rush	Travon McMillian	Miami
*34	Rush	Jerod Evans	Miami
34	KR	Greg Stroman	Tennessee
33	KR	Greg Stroman	Liberty
*32	Rush	Sam Rogers	Virginia
31	Pass	Bucky Hodges from Jerod Evans	Pitt
*31	Pass	Travon McMillian from Brenden Motley	Virginia
*30	Pass	Isaiah Ford from Jerod Evans	Boston College
*30	Pass	Isaiah Ford from Jerod Evans	Boston College
30	Pass	Sam Rogers from Jerod Evans	Virginia
30	Pass	Sam Rogers from Jerod Evans	Tennessee

29	Pass	C.J. Carroll from Jerod Evans	Syracuse
29	PR	Greg Stroman	Boston College
29	Pass	Isaiah Ford from Jerod Evans	Virginia
28	KR	Greg Stroman	Liberty
28	Pass	Bucky Hodges from Jerod Evans	North Carolina
28	KR	Henri Murphy	Notre Dame
28	KR	Greg Stroman	Tennessee
27	Pass	Bucky Hodges from Jerod Evans	Syracuse
27	Pass	C.J. Carroll from Jerod Evans	Boston College
27	Pass	Steven Peoples from Jerod Evans	Syracuse
27	Pass	Isaiah Ford from Jerod Evans	Pitt
26	KR	Greg Stroman	East Carolina
26	Rush	Isaiah Ford	Pitt
26	KR	Greg Stroman	North Carolina
*26	Rush	Brenden Motlev	Boston College
26	Pass	Isaiah Ford from Jerod Evans	Pitt
25	Pass	Isaiah Ford from Jerod Evans	Liberty
24	Pass	Isaiah Ford from Jerod Evans	Pitt
24	Pass	C.J. Carroll from Jerod Evans	Georgia Tech
24	Pass	Isaiah Ford from Jerod Evans	Notre Dame
*24	Pass	Isaiah Ford from Jerod Evans	East Carolina
23	INT	Adonis Alexander & Chuck Clark	Virginia
*23	Rush	Jerod Evans	Notre Dame
*23	Pass	Cam Phillips from Jerod Evans	Liberty
23	Pass	Cam Phillips from Jerod Evans	Duke
23	Pass	Bucky Hodges from Jerod Evans	Pitt
22	Pass	Travon McMillian from Jerod Evans	Duke
22	KR	Greg Stroman	East Carolina
22	Rush	Travon McMillian	Miami
22	Pass	Isaiah Ford from Jerod Evans	Liberty
22	Pass	Isaiah Ford from Jerod Evans	Duke
*22	Pass	Sam Rogers from Jerod Evans	North Carolina
21	Pass	Cam Phillips from Jerod Evans	Syracuse
21	KR	Greg Stroman	Duke
21	KR	Der'Woun Greene	Georgia Tech
21	Rush	Travon McMillian	Duke
21	KR	Greg Stroman	Syracuse
21	KR	Greg Stroman	Tennessee
21	KR	Greg Stroman	Boston College
20	Pass	Sam Rogers from Jerod Evans	Miami
20	Pass	Isaiah Ford from Jerod Evans	Notre Dame
20	KR	Der'Woun Greene	Duke
20	Pass	Bucky Hodges from Jerod Evans	Duke
20	Pass	Bucky Hodges from Jerod Evans	Pitt
20	Pass	Sam Rogers from Jerod Evans	Georgia Tech
20	Pass	Cam Phillips from Jerod Evans	Miami
20	Pass	Isaiah Ford from Jerod Evans	Liberty
20	KR	Der'Woun Greene	Duke
20	Rush	Cam Phillips	Pitt
20	Pass	Bucky Hodges from Jerod Evans	Duke
20	PR	Greg Stroman	Pitt
20	1111	urcy outfinding	FILL

		_	
* Touchdown	Scored	On	Plav

#### **20-YARD PLUS PLAYS BY PLAYER**

PLAYER	NO.	TD	RUSH	PASS	KR	PR	IR	FR
Isaiah Ford	16	2	1	15	0	0	0	0
Greg Stroman	15	1	0	0	12	3	0	0
Cam Phillips	11	3	1	10	0	0	0	0
Bucky Hodges	11	2	0	11	0	0	0	0
Sam Rogers	7	2	1	6	0	0	0	0
Travon McMillian	7	2	5	2	0	0	0	0
Jerod Evans	5	3	5	0	0	0	0	0
C.J. Carroll	5	0	0	5	0	0	0	0
Der'Woun Greene	4	0	0	0	4	0	0	0
Henri Murphy	4	0	0	0	4	0	0	0
Brenden Motley	1	1	1	0	0	0	0	0
Andrew Motuapuaka	1	1	0	0	0	0	0	1
Steven Peoples	1	0	0	1	0	0	0	0
Adonis Alexander & Chuck Clark	1	0	0	0	0	0	1	0
TOTAL	90	18	14	50	20	3	1	2

Sept. 10

Nov. 26

#### **2016 VIRGINIA TECH SCORING DRIVES**

٥.	•	0	DI VI TOD
	Opp.	Scoring Play  Dhilling C 22 Dags From Evens J (Shee Jack)	Plays-YdsTOP
1 2	Liberty Liberty	Phillips, C 23 Pass From Evans, J (Slye, Joey) FG Slye, Joey 34	2-24-0:33 10-54-3:27
2	Liberty	Ford, I 5 Pass From Evans, J (Slye, Joey)	9-63-2:50
2	Liberty	Hodges, B 18 Pass From Evans, J (Slye, Joey)	8-70-2:16
3	Liberty	Team Safety	-
3	Liberty	Hodges, B 20 Pass From Evans, J (Slye, Joey)	7-50-2:40
4	Liberty	FG Slye, Joey 34	17-80-6:36
1	Tennessee	Rogers, S 7 Pass From Evans, J (Slye, Joey)	8-62-3:11
1	Tennessee Tennessee	McMillian, T 69 Rush (Slye, Joey)	2-77-0:47
ა 4	Tennessee	FG Slye, Joey 26 McKenzie, S 2 Rush (Slye, Joey)	7-42-3:16 10-79-3:00
1	Boston College	McMillian, T 15 Pass From Evans, J (Slye, Joey)	8-58-2:37
1	Boston College	Ford, I 8 Pass From Evans, J (Slye, Joey)	7-55-3:21
2	Boston College	Ford, I 30 Pass From Evans, J (Slye, Joey)	1-30-0:07
3	Boston College	Cunningham, C 7 Pass From Evans, J (Slye, Joey)	6-77-2:16
3	Boston College	Rogers, S 4 Pass From Evans, J (Slye, Joey)	7-42-2:57
3	Boston College	McMillian, T 7 Rush (Slye, Joey)	6-80-2:34
4	Boston College	Motley, B 26 Rush (Slye, Joey)	10-82-4:17
1 1	East Carolina	Stroman, G 87 Punt Return (Slye, Joey)	- 6-66-2:13
2	East Carolina East Carolina	Williams, M 6 Rush (Slye, Joey) Ford, I 24 Pass From Evans, J (Slye, Joey)	6-57-2:06
2	East Carolina	McMillian, T 13 Pass From Evans, J (Slye, Joey)	3-24-1:07
2	East Carolina	FG Slye, Joev 20	5-52-2:21
2	East Carolina	Phillips, C 55 Pass From Evans, J (Slye, Joey)	5-70-1:38
3	East Carolina	Team Safety	-
3	East Carolina	Evans, J 55 Rush (Slye, Joey)	1-50-0:17
4	East Carolina	Motley, B 1 Rush (Slye, Joey)	3-15-0:54
1	North Carolina	FG Slye, Joey 35	4-3-0:49
1	North Carolina	FG Slye, Joey 28	9-28-3:47
2	North Carolina	Cunningham, C 1 Pass From Evans, J (Slye, Joey)	6-41-1:55
3	North Carolina	Rogers, S 22 Pass From Evans, J (Slye, Joey)	1-22-0:06
3 4	North Carolina North Carolina	Evans, J 1 Rush (Slye, Joey) McMillian, T 4 Rush (Slye, Joey)	4-4-1:48 4-29-2:01
1	Syracuse	FG Slye, Joey 36	9-49-3:40
3	Syracuse	Ford, I 12 Pass From Evans, J (kick blocked)	9-83-3:41
4	Syracuse	Hodges, B 10 Pass From Evans, J (Cunningham, C pass)	8-66-2:43
1	Miami	FG Slye, Joey 47	8-35-2:40
2	Miami	FG Slye, Joey 27	6-35-2:15
2	Miami	Hodges, B 7 Pass From Evans, J (Slye, Joey)	3-83-0:51
2	Miami	FG Slye, Joey 38	10-51-2:44
3	Miami	Hodges, B 12 Pass From Evans, J (Slye, Joey)	4-70-1:34
3	Miami	Peoples, S 13 Pass From Rogers, S (Slye, Joey)	9-75-3:56
4 1	Miami Pittsburgh	Evans, J 34 Rush (Slye, Joey) FG Slye, Joey 31	6-75-3:06 10-76-4:01
1	Pittsburgh	FG Slye, Joey 21	7-15-2:54
2	Pittsburgh	FG Slye, Joey 22	9-46-4:05
2	Pittsburgh	Cunningham, C 11 Pass From Evans, J (Slye, Joey)	7-76-2:14
3	Pittsburgh	FG Slye, Joey 26	12-70-4:27
3	Pittsburgh	FG Slye, Joey 37	7-50-2:03
3	Pittsburgh	Williams, M 2 Rush (Slye, Joey)	5-68-1:37
4	Pittsburgh	FG Slye, Joey 22	10-70-3:46
4	Pittsburgh	Ford, I 16 Pass From Evans, J (Slye, Joey)	3-57-0:31
1	Duke	McMillian, T 14 Rush (Slye, Joey)	6-54-2:17
2 2	Duke Duke	Alexander 75 yd Blocked Field Goal Return (Slye, Joey) Evans, J 7 Rush (Slye, Joey)	- 12_66_/I-21
4	Duke Duke	FG Slye, Joey 27	12-66-4:31 14-68-4:46
3	Georgia Tech	Ford, I 5 Pass From Evans, J (Slye, Joey)	7-26-2:16
4	Georgia Tech	Evans, J 8 Rush (Slye, Joey)	13-89-3:14
4	Georgia Tech	Evans, J 7 Rush	12-93-2:25
2	Notre Dame	Evans, J 23 Rush (Slye, Joey)	9-61-3:25
2	Notre Dame	Phillips, C 16 Pass From Evans, J (Slye, Joey)	10-75-4:42
3	Notre Dame	Peoples, S 2 Rush (Slye, Joey)	5-75-2:21
4	Notre Dame	FG Slye, Joey 23	12-66-5:14
4	Notre Dame	Hodges, B 7 Pass From Evans, J (Slye, Joey)	8-49-3:20
4	Notre Dame	FG Slye, Joey 20	10-51-4:14

Qtr.	. Орр.	Scoring Play	Plays-YdsTOP
1	Virginia	Rogers, S 8 Rush (Slye, Joey)	6-33-2:15
2	Virginia	Phillips, C 39 Pass From Evans, J (Slye, Joey)	10-99-4:01
2	Virginia	Rogers, S 32 Rush (Slye, Joey)	6-69-1:55
2	Virginia	Evans, J 1 Rush (Slye, Joey)	10-67-2:41
3	Virginia	Hodges, B 42 Pass From Evans, J (Slye, Joey)	1-42-0:08
3	Virginia	FG Slye, Joey 24	6-29-1:17
3	Virginia	Motuapuaka, A 70 Fumble Return (Slye, Joey)	-
3	Virginia	McMillian, T 31 Pass From Motley, B (Slye, Joey)	6-74-2:04
	Totals		487-3822-177:41
	Average Scori	ng Drive	7.1 plays-55.4 yds.

#### **VIRGINIA TECH SCORING**

73 Total Scores (20 Run, 28 Pass, 20 FG, 1 S.T., 2 Safety, 1 Defense)
15 First Quarter Scores (4 Run, 4 Pass, 6 FG, 1 S.T., 0 Safety, 0 Defense)
20 Second Quarter Scores (4 Run, 11 Pass, 5 FG, 0 S.T., 0 Safety, 0 Defense)
22 Third Quarter Scores (5 Run, 10 Pass, 4 FG, 3 S.T., 2 Safety, 1 Defense)
15 Fourth Quarter Scores (7 Run, 3 Pass, 5 FG, 0 S.T., 0 Safety, 0 Defense)
0 Overtime Scores (0 Run, 0 Pass, 0 FG, 0 S.T., 0 Safety, 0 Defense)

Most plays in a scoring drive:	17 plays - vs. Liberty (17-80-6:36 FG)
Longest scoring drive:	99 yards - vs. Virginia (10-99-4:01 TD)
Longest TOP scoring drive:	6:36 - vs. Liberty (17-80-6:36 FG)
Average TOP on offensive scoring drives:	2:34

#### **OPPONENTS**

Most plays in a scoring drive:	17 plays - vs. Syracuse (17-75-5:57 TD)
Longest scoring drive:	85 yards - vs. Duke (11-85-4:00 TD)
Longest TOP scoring drive:	7:27 - vs. Georgia Tech (13-47-7:27 TD)
Average TOP on offensive scoring drives:	2:33

## TEAM GAME-BY-GAME VIRGINIA TECH

VIKGIN	INIA TECH																					
			RUSHI	NG			RIAVAN	/ING		PAS	SSING				KICK R	HU:	N		PUNT F	RETURN		TOT
DATE	OPPONENT	NO.	YDS	TD	LG	NO.	YDS	TD	LG	CMP-ATT-INT	YDS	TD	LG	NO	YDS	TD	LG	NO	YDS	TD	LG	OFF
Sep 03	Liberty	48	206	0	37	25	252	4	25	25-41-0	252	4	25	2	61	0	33	5	16	0	19	458
Sep 10	vs. Tennessee	45	186	2	69	20	214	1	30	20-28-0	214	1	30	5	106	0	34	1	-2	0	0	400
Sep 17	Boston College	50	223	2	26	16	253	5	47	16-27-1	253	5	47	1	21	0	21	9	84	0	29	476
Sep 24	East Carolina	45	167	3	55	15	295	3	55	15-23-0	295	3	55	3	61	0	26	3	95	1	87	462
Oct 08	at North Carolina	66	189	2	15	7	75	2	28	7-17-0	75	2	28	1	26	0	26	1	-1	0	0	264
Oct 15	at Syracuse	39	161	0	16	20	307	2	52	20-33-1	307	2	52	5	105	0	37	2	13	0	14	468
Oct 20	Miami	44	251	1	34	22	272	3	52	22-34-0	272	3	52	0	0	0	0	3	5	0	6	523
Oct 27	at Pittsburgh	39	150	1	26	24	406	2	41	24-43-0	406	2	41	5	64	0	18	4	33	0	20	556
Nov 05	at Duke	52	207	2	21	15	192	0	23	15-27-0	192	0	23	4	77	0	21	3	5	0	5	399
Nov 12	Georgia Tech	33	121	2	17	32	316	1	24	32-47-2	316	1	24	3	73	0	37	3	34	0	16	437
Nov 19	at Notre Dame	47	152	2	23	22	267	2	62	22-29-1	267	2	62	4	107	0	36	4	15	0	7	419
Nov 26	Virginia	51	289	3	32	18	290	3	42	18-30-0	290	3	42	2	56	0	40	3	39	0	17	579
Dec 03	vs. Clemson																					
	Bowl Game																					
	Totals	559	2302	20	69	236	3133	28	62	236-379-5	3133	28	62	35	757	0	40	41	336	1	87	5435
	Opponent	449	1749	18	67	175	2237	13	84	175-366-12	2237	13	84	20	360	0	31	11	45	0	20	3986

GAMES: 12 AVG/RUSH: 4.1 AVG/CATCH: 13.3 PASS EFFIC: 153.45 KR AVG: 21.6 PR AVG: 8.2

ALL PURPOSE AVG/GAME: 548.3 TOTAL OFFENSE AVG/GM: 452.9

			ī	ACKLES		SACKS	FUN	IBLE	PA	SS DEFEN	SE	BLKD	PA	T ATTEMF	TS		
DATE	OPPONENT	SOLO	AST	TOTAL	TFL-YDS	NO-YDS	FF	FR-YDS	INT-YDS	QBH	BRK	KICK	KICK	RUN	RCV	SAF	PTS
Sep 03	Liberty	28	26	54	2.0-7	1.0-6	0	1-0	3-15	5	5	0	4-4	0	0	1	36
Sep 10	vs. Tennessee	33	36	69	7.0-29	2.0-10	0	0-0	1-3	0	3	0	3-3	0	0	0	24
Sep 17	Boston College	17	40	57	8.0-18	0.0-0	1	1-9	1-0	8	6	0	7-7	0	0	0	49
Sep 24	East Carolina	28	48	76	16.0-63	6.0-40	0	1-0	0-0	6	4	2	7-7	0	0	1	54
Oct 08	at North Carolina	30	20	50	10.0-38	2.0-12	1	2-9	2-0	2	7	0	4-4	0	0	0	34
Oct 15	at Syracuse	47	28	75	5.0-15	1.0-2	0	0-0	1-0	7	6	1	1-0	0	1	0	17
Oct 20	Miami	35	24	59	12.0-69	8.0-57	1	0-0	1-0	3	2	0	4-4	0	0	0	37
Oct 27	at Pittsburgh	34	20	54	7.0-17	0.0-0	3	1-0	1-1	2	5	0	3-3	0	0	0	39
Nov 05	at Duke	45	32	77	7.0-34	3.0-23	0	0-0	0-0	2	4	1	3-3	0	0	0	24
Nov 12	Georgia Tech	34	38	72	8.0-21	1.0-6	1	1-0	0-0	2	2	0	2-2	0	0	0	20
Nov 19	at Notre Dame	29	42	71	7.0-21	1.0-2	0	0-0	0-0	4	3	0	4-4	0	0	0	34
Nov 26	Virginia	28	24	52	9.0-22	1.0-5	1	1-70	2-23	8	5	0	7-7	0	0	0	52
Dec 03	vs. Clemson																
	Bowl Game																
	Totals	388	378	766	98.0-354	26.0-163	8	8-88	12-42	49	52	4	49-48	0	1	2	420
	Opponent	498	482	980	70.0-238	24.0-128	14	17-71	5-22	32	27	3	31-29	0	1	0	253

						PUNTING			FIEL	D GOALS			ŀ	(ICKOFFS				
DATE	OPPONENT	NO	YDS	AVG	LG	BLKD	TB	FC	50+	120	ATT-MADE	LG	BLKD	NO	YDS	AVG	TB	OB
Sep 03	Liberty	5	195	39.0	52	0	0	2	1	1	3-2	34	0	7	455	65.0	7	0
Sep 10	vs. Tennessee	5	172	34.4	43	0	0	2	0	1	2-1	26	0	5	325	65.0	5	0
Sep 17	Boston College	6	220	36.7	45	0	0	4	0	4	0-0	0	0	8	534	66.8	6	0
Sep 24	East Carolina	6	272	45.3	57	0	0	2	1	3	1-1	20	0	9	585	65.0	6	0
Oct 08	at North Carolina	5	188	37.6	58	0	1	0	1	1	2-2	35	0	7	455	65.0	5	0
Oct 15	at Syracuse	5	208	41.6	51	0	0	3	2	2	2-1	36	0	4	260	65.0	3	0
Oct 20	Miami	5	238	47.6	61	0	1	1	2	4	4-3	47	1	8	520	65.0	8	0
Oct 27	at Pittsburgh	3	94	31.3	37	0	0	2	0	3	6-6	37	0	10	635	63.5	6	0
Nov 05	at Duke	6	210	35.0	43	0	0	5	0	2	2-1	27	0	5	324	64.8	4	0
Nov 12	Georgia Tech	4	161	40.2	52	0	0	2	1	1	1-0	0	1	3	137	45.7	2	0
Nov 19	at Notre Dame	4	122	30.5	40	0	0	1	0	2	2-2	23	0	7	416	59.4	2	0
Nov 26	Virginia	4	134	33.5	43	0	0	1	0	2	2-1	24	0	9	582	64.7	8	0
Dec 03	vs. Clemson																	
	Bowl Game																	
	Totals	54	2080	38.5	61	0	2	24	8	24	25-19	47	2	72	4639	64.4	54	0
	Opponent	76	3141	41.3	65	1	5	17	12	13	14-9	51	3	53	3289	62.1	19	1

TEAM GAME-BY-GAME OPPONENTS

OPPON	LINIS		RUSHI	NG			REVEN	/ING		PAS	SSING				KICK R	ETUR	N		TOT			
DATE	OPPONENT	NO.	YDS	TD	LG	NO.	YDS	TD	LG	CMP-ATT-INT	YDS	TD	LG	NO	YDS	TD	LG	NO	YDS	TD	LG	OFF
Sep 03	Liberty	35	90	1	12	9	70	0	15	9-27-3	70	0	15	0	0	0	0	1	-2	0	0	160
Sep 10	vs. Tennessee	46	239	3	40	10	91	3	38	10-19-1	91	3	38	0	0	0	0	2	16	0	14	330
	Boston College	28	44	0	9	9	80	0	22	9-29-1	80	0	22	2	46	0	31	0	0	0	0	124
Sep 24	East Carolina	35	81	0	25	17	362	2	75	17-34-0	362	2	75	3	61	0	25	2	-4	0	0	443
Oct 08	at North Carolina	29	73	0	23	13	58	0	12	13-33-2	58	0	12	2	39	0	21	0	0	0	0	131
Oct 15	at Syracuse	45	156	2	18	30	405	2	84	30-55-1	405	2	84	1	21	0	21	1	20	0	20	561
	Miami	29	42	0	41	23	323	2	48	23-38-1	323	2	48	0	0	0	0	1	0	0	0	365
Oct 27	at Pittsburgh	32	180	4	40	14	278	1	71	14-23-1	278	1	71	4	57	0	20	0	0	0	0	458
Nov 05	at Duke	45	227	3	29	18	148	0	30	18-31-0	148	0	30	1	22	0	22	1	5	0	5	375
Nov 12	Georgia Tech	58	309	3	56	2	34	0	24	2-7-0	34	0	24	1	8	0	8	2	8	0	9	343
Nov 19	at Notre Dame	36	200	2	67	17	249	2	31	17-34-0	249	2	31	5	78	0	23	1	2	0	2	449
	Virginia	31	108	0	21	13	139	1	39	13-36-2	139	1	39	1	28	0	28	0	0	0	0	247
Dec 03	vs. Clemson																					
	Bowl Game																					
	Opponent totals	449	1749	18	67	175	2237	13	84	175-366-12	2237	13	84	20	360	0	31	11	45	0	20	3986
	Virginia Tech	559	2302	20	69	236	3133	28	62	236-379-5	3133	28	62	35	757	0	40	41	336	1	87	5435

GAMES: 12 AVG/RUSH: 3.9 AVG/CATCH: 12.8 PASS EFFIC: 104.32 KR AVG: 18.0 PR AVG: 4.1

ALL PURPOSE AVG/GAME: 367.8 TOTAL OFFENSE AVG/GM: 332.2

			TACKLES		SACKS	FUN	<b>MBLE</b>	P.F	SS DEFEN	SE	BLKD	PA	T ATTEMF	TS		
DATE OPPONENT	SOLO	AST	TOTAL	TFL-YDS	NO-YDS	FF	FR-YDS	INT-YDS	QBH	BRK	KICK	KICK	RUN	RCV	SAF	PTS
Sep 03 Liberty	48	44	92	3.0-15	1.0-11	3	4-71	0-0	10	3	0	2-1	0	0	0	13
Sep 10 vs. Tennessee	50	30	80	8.0-25	3.0-15	2	5-0	0-0	2	2	0	6-6	0	0	0	45
Sep 17 Boston College	33	62	95	5.0-21	1.0-10	0	0-0	1-19	2	1	0	0-0	0	0	0	0
Sep 24 East Carolina	24	56	80	6.0-13	0.0-0	0	0-0	0-0	0	0	0	2-2	0	0	0	17
Oct 08 at North Carolina	31	62	93	6.0-34	2.0-19	1	2-0	0-0	2	5	0	0-0	0	0	0	3
Oct 15 at Syracuse	52	10	62	5.0-11	1.0-2	1	1-0	1-0	1	1	1	4-4	0	0	0	31
Oct 20 Miami	34	42	76	8.0-26	3.0-8	0	0-0	0-0	3	2	1	2-1	0	0	0	16
Oct 27 at Pittsburgh	45	28	73	8.0-20	3.0-10	1	0-0	0-0	2	3	0	4-4	0	1	0	36
Nov 05 at Duke	45	42	87	7.0-20	3.0-11	0	0-0	0-0	2	3	0	3-3	0	0	0	21
Nov 12 Georgia Tech	45	28	73	7.0-28	5.0-26	3	2-0	2-3	4	2	1	3-3	0	0	0	30
Nov 19 at Notre Dame	53	28	81	2.0-13	1.0-12	1	1-0	1-0	1	1	0	4-4	0	0	0	31
Nov 26 Virginia	39	48	87	5.0-12	1.0-4	2	2-0	0-0	3	4	0	1-1	0	0	0	10
Dec 03 vs. Clemson																
Bowl Game																
Opponent totals	498	482	980	70.0-238	24.0-128	14	17-71	5-22	32	27	3	31-29	0	1	0	253
Virginia Tech	388	378	766	98.0-354	26.0-163	8	8-88	12-42	49	52	4	49-48	0	1	2	420

						PUNTING					FIEL	D GOALS			K	CICKOFFS		
DATE	OPPONENT	NO	YDS	AVG	LG	BLKD	TB	FC	50+	120	ATT-MADE	LG	BLKD	NO	YDS	AVG	TB	OB
Sep 03	Liberty	8	320	40.0	52	0	0	1	1	1	0-0	0	0	4	263	65.8	1	1
Sep 10	vs. Tennessee	6	255	42.5	53	0	1	3	1	2	2-1	34	0	8	516	64.5	3	0
Sep 17	Boston College	13	537	41.3	51	0	1	1	1	0	0-0	0	0	1	63	63.0	0	0
Sep 24	East Carolina	6	230	38.3	62	1	0	1	2	1	2-1	27	1	5	311	62.2	2	0
Oct 08	at North Carolina	6	274	45.7	53	0	1	1	2	0	1-1	28	0	2	126	63.0	1	0
Oct 15	at Syracuse	3	146	48.7	56	0	0	1	1	0	3-1	51	1	6	372	62.0	1	0
Oct 20	Miami	8	337	42.1	55	0	0	3	2	3	1-1	29	0	4	260	65.0	4	0
Oct 27	at Pittsburgh	6	239	39.8	46	0	0	1	0	0	0-0	0	0	6	342	57.0	1	0
Nov 05	at Duke	7	282	40.3	48	0	2	2	0	2	1-0	0	1	4	253	63.2	0	0
Nov 12	Georgia Tech	6	255	42.5	54	0	0	2	1	4	3-3	40	0	7	442	63.1	4	0
Nov 19	at Notre Dame	7	266	38.0	65	0	0	1	1	0	1-1	25	0	6	341	56.8	2	0
Nov 26	Virginia	10	423	42.3	67	0	2	3	2	2	1-1	29	0	3	183	61.0	1	0
Dec 03	vs. Clemson																	
	Bowl Game																	
	Opponent totals	86	3564	41.4	67	1	7	20	14	15	15-10	51	3	56	3472	62.0	20	1
	Virginia Tech	58	2214	38.2	61	0	2	25	8	26	27-20	47	2	81	5221	64.5	62	0

Evans, J QB	<b>OFFENSE</b>	<b>GAME-B</b>	Y-GAM	E												
McMillian, T RB         129-600/4         13-39/0         14-127/1         12-36/1         9-10/0         17-76/1         9-39/0         18-131/0         63/0         15-72/1         10-39/0         1-2/0         5-32/0           Rogers, S RB         61-269/2         7-23/0         4-20/0         3-15/0         9-29/0         1-1/0         8-21/0         1-0/0         -         8-22/0         1-7/0         4-26/0         15-105/2           Williams, M RB         59-244/2         DNP         DNP         15-81/0         3-8/1         10-30/0         5-23/0         6-28/0         8-29/1         3-13/0         1-4/0         8-28/0         DNP           Motley, B QB         20-124/2         1-5/0         DNP         2-37/1         5-26/1         -         DNP         -         7-24/0         DNP         DNP         DNP         5-32/0         DNP	RUSHING	NO-YDS/TD	LIBERTY	TENN.	BC	ECU	UNC	SU	MIAMI	PITT	DUKE	GT	ND	VA	CU	BOWL
Rogers, S RB         61-269/2         7-23/0         4-20/0         3-15/0         9-29/0         1-1/0         8-21/0         1-0/0         -         8-22/0         1-7/0         4-26/0         15-105/2           Williams, M RB         59-244/2         DNP         DNP         15-81/0         3-8/1         10-30/0         5-23/0         6-28/0         8-29/1         3-13/0         1-4/0         8-28/0         DNP           Motley, B QB         20-124/2         1-5/0         DNP         2-37/1         5-26/1         -         DNP         -         7-24/0         DNP         DNP         DNP         5-32/0           Phillips, C WR         23-115/0         5-14/0         -         -         -         4-22/0         2-9/0         11/0         5-43/0         3-8/0         1-12/0         1-4/0         1-4/0           McKenzie, S RB         20-76/1         4-22/0         5-21/1         23/0         4-11/0         5-25/0         -         DNP	Evans, J QB	161-713/8	5-46/0	16-18/0	9-48/0	10-97/1	21-49/1	11-61/0	13-98/1	11-33/0	18-83/1	18-75/2	18-67/1	11-38/1		
Williams, M RB   59-244/2   DNP   DNP   15-81/0   3-8/1   10-30/0   5-23/0   6-28/0   8-29/1   3-13/0   1-4/0   8-28/0   DNP   Motley, B QB   20-124/2   1-5/0   DNP   2-37/1   5-26/1   -   DNP   -   7-24/0   DNP   DNP	McMillian, T RB	129-600/4	13-39/0	14-127/1	12-36/1	9-10/0	17-76/1	9-39/0	18-131/0	63/0	15-72/1	10-39/0	1-2/0	5-32/0		
Motley, B QB         20-124/2         1-5/0         DNP         2-37/1         5-26/1         -         DNP         -         7-24/0         DNP         DNP         DNP         5-32/0           Phillips, C WR         23-115/0         5-14/0         -         -         4-22/0         2-9/0         11/0         5-43/0         3-8/0         1-12/0         1-4/0         1-4/0           McKenzie, S RB         20-76/1         4-22/0         5-21/1         2-3/0         4-11/0         5-25/0         -         DNP	Rogers, S RB	61-269/2	7-23/0	4-20/0	3-15/0	9-29/0	1-1/0	8-21/0	1-0/0	-	8-22/0	1-7/0	4-26/0	15-105/2		
Phillips, C WR   23-115/0   5-14/0   -   -   4-22/0   2-9/0   11/0   5-43/0   3-8/0   1-12/0   1-4/0   1-4/0   McKenzie, S RB   20-76/1   4-22/0   5-21/1   23/0   4-11/0   5-25/0   -   DNP   D	Williams, M RB	59-244/2	DNP	DNP	15-81/0	3-8/1	10-30/0	5-23/0	6-28/0	8-29/1	3-13/0	1-4/0	8-28/0	DNP		
McKenzie, S RB         20-76/1         4-22/0         5-21/1         2-3/0         4-11/0         5-25/0         -         DNP         D	Motley, B QB	20-124/2	1-5/0	DNP	2-37/1	5-26/1	-	DNP	-	7-24/0	DNP	DNP	DNP	5-32/0		
Reid, D.J. RB         12-65/0         -         -         3-11/0         DNP	Phillips, C WR	23-115/0	5-14/0	-	-	-	4-22/0	2-9/0	11/0	5-43/0	3-8/0	1-12/0	1-4/0	1-4/0		
Peoples, S FB         16-60/1         -         -         -         -         -         -         2-13/0         -         11-32/1         3-15/0           Carroll, C.J. WR         9-46/0         2-24/0         11/0         -         -         1-10/0         3-2/0         1-9/0         -         -         1-2/0         -         -           Hodges, B TE         7-32/0         1-4/0         4-22/0         -         -         -         1-6/0         -         -         1-0/0         -         -         -         -           McClease, D RB         8-27/0         8-27/0         DNP         DNP <td>McKenzie, S RB</td> <td>20-76/1</td> <td>4-22/0</td> <td>5-21/1</td> <td>23/0</td> <td>4-11/0</td> <td>5-25/0</td> <td>-</td> <td>DNP</td> <td>DNP</td> <td>DNP</td> <td>DNP</td> <td>DNP</td> <td>DNP</td> <td></td> <td></td>	McKenzie, S RB	20-76/1	4-22/0	5-21/1	23/0	4-11/0	5-25/0	-	DNP	DNP	DNP	DNP	DNP	DNP		
Carroll, C.J. WR 9-46/0 2-24/0 11/0 1-10/0 3-2/0 1-9/0 1-2/0 Hodges, B TE 7-32/0 1-4/0 4-22/0 1-6/0 1-0/0	Reid, D.J. RB	12-65/0	-	-	3-11/0	DNP	DNP	-	DNP	DNP	DNP	DNP	DNP	9-54/0		
Hodges, B TE 7-32/0 1-4/0 4-22/0 1-6/0 1-0/0 McClease, D RB 8-27/0 8-27/0 DNP	Peoples, S FB	16-60/1	-	-	-	-	-	-	-	-	2-13/0	-	11-32/1	3-15/0		
McClease, D RB         8-27/O         8-27/O         DNP	Carroll, C.J. WR	9-46/0	2-24/0	11/0	-	-	1-10/0	3-2/0	1-9/0	-	-	1-2/0	-	-		
Ford, I WR	Hodges, B TE	7-32/0	1-4/0	4-22/0	-	-	-	1-6/0	-	-	1-0/0	-	-	-		
Daniel, S WR         1-10/0         DNP	McClease, D RB	8-27/0	8-27/0	DNP	DNP	DNP	DNP	DNP	DNP	DNP	DNP	DNP	DNP	DNP		
Murphy, H WR 1-3/0 1-3/0 DNP	Ford, I WR	4-19/0	-	-	-	1-1/0	-	-	111/0	1-26/0	-	-	1-3/0	-		
Click, J QB 2-1/0 DNP DNP 2-1/0 DNP	Daniel, S WR	1-10/0	DNP	DNP	DNP	DNP	DNP	DNP	DNP	DNP	DNP	DNP	DNP	1-10/0		
	Murphy, H WR	1-3/0	1-3/0	DNP	-	-	-	-	-	-	-	-	-	-		
Ludwig M	Click, J QB	2-1/0	DNP	DNP	2-1/0	DNP	DNP	DNP	DNP	DNP	DNP	DNP	DNP	DNP		
Ludwig in 1 1770	Ludwig, M	111/0	-	-	-	-	111/0	-	-	-	-	-	-	-		
TEAM 2591/0 11/0 121/0 23/0 415/0 613/0 - 33/0 12/0 24/0 118/0 310/0 11/0	TEAM	2591/0	11/0	121/0	23/0	415/0	613/0	-	33/0	12/0	24/0	118/0	310/0	11/0		

RECEIVING	NO-YDS/TD	LIBERTY	TENN.	BC	ECU	UNC	SU	MIAMI	PITT	DUKE	GT	ND	VA	CU	BOWL
Ford, I WR	69-949/7	11-117/1	5-51/0	4-91/2	4-117/1	-	8-83/1	4-46/0	10-143/1	4-62/0	8-85/1	7-86/0	4-68/0		
Phillips, C WR	58-776/4	5-53/1	7-77/0	2-53/0	1-55/1	2-20/0	3-83/0	7-64/0	6-109/0	3-37/0	10-82/0	6-56/1	6-87/1		
Hodges, B TE	42-598/7	3-42/2	3-13/0	4-48/0	2-47/0	1-28/0	5-79/1	7-66/2	6-145/0	2-24/0	3-22/0	2-15/1	4-69/1		
Carroll, C.J. WR	17-253/0	2-9/0	-	2-39/0	-	-	2-33/0	-	-	3-27/0	5-65/0	3-80/0	-		
Rogers, S RB	19-251/3	-	3-47/1	1-4/1	1-12/0	1-22/1	-	2-72/0	12/0	-	4-37/0	4-30/0	2-29/0		
McMillian, T RB	10-112/3	-	1-3/0	2-11/1	1-13/1	2-4/0	-	-	-	2-33/0	1-17/0	-	1-31/1		
Cunningham, C TE	5-43/3	-	-	1-7/1	1-13/0	1-1/1	-	1-11/0	1-11/1	-	-	DNP	-		
Peoples, S FB	2-40/1	-	-	-	-	-	1-27/0	1-13/1	-	-	-	-	-		
Murphy, H WR	3-29/0	1-12/0	DNP	-	-	-	-	-	-	1-9/0	1-8/0	-	-		
McKenzie, S RB	3-28/0	2-11/0	1-17/0	-	-	-	-	DNP	DNP	DNP	DNP	DNP	DNP		
Bradshaw, J WR	3-25/0	-	-	-	3-25/0	-	-	-	DNP	DNP	DNP	DNP	-		
Wilson, D WR	2-13/0	1-8/0	-	-	1-5/0	DNP	-	DNP	DNP	DNP	DNP	DNP	-		
Deablo, D WR	1-8/0	-	-	-	1-8/0	-	-	-	-	-	-	-	-		
Daniel, S WR	1-6/0	DNP	DNP	DNP	DNP	DNP	DNP	DNP	DNP	DNP	DNP	DNP	1-6/0		
Williams, M RB	1-2/0	DNP	DNP	-	-	-	1-2/0	-	-	-	-	-	DNP		

PASSING										
#4 EVANS, J	ATT	COMP	INT	PCT	YARDS	TD	LONG	SACK	YDS	EFFIC
Liberty	32	20	0	62.5	221	4	25	1	11	161.8
Tennessee	28	20	0	71.4	208	1	30	3	15	145.6
Boston College	23	16	1	69.6	253	5	47	1	10	225.0
East Carolina	20	13	0	65.0	282	3	55	0	0	232.9
North Carolina	17	7	0	41.2	75	2	28	2	19	117.1
Syracuse	33	20	1	60.6	307	2	52	1	2	152.7
Miami	33	21	0	63.6	259	2	52	3	8	149.6
Pitt	40	24	0	60.0	406	2	41	3	10	161.8
Duke	27	15	0	55.6	192	0	23	3	11	115.3
Georgia Tech	45	32	2	71.1	316	1	24	5	26	128.5
Notre Dame	29	22	1	75.9	267	2	62	1	12	169.1
Virginia	27	16	0	59.3	253	2	42	1	4	162.4
TOTALS	354	226	5	63.8	3039	26	62	24	128	157.4

#9 MOTLEY, B	ATT	COMP	INT	PCT	YARDS	TD	LONG	SACK	YDS	EFFIC
Liberty	9	5	0	55.6	31	0	12	0	0	84.5
Boston College	3	0	0	0.0	0	0	0	0	0	0.0
East Carolina	2	2	0	100.0	13	0	8	0	0	154.6
Pitt	3	0	0	0.0	0	0	0	0	0	0.0
Virginia	3	2	0	66.7	37	1	31	0	0	280.3
TOTALS	20	9	0	45.0	81	1	31	0	0	95.5

#45 ROGERS, S	ATT	COMP	INT	PCT	YARDS	TD	LONG	SACK	YDS	EFFIC
Miami	1	1	0	100.0	13	1	13	0	0	539.2
TOTALS	1	1	0	100.0	13	1	13	0	0	539.2

#TM TEAM	ATT	COMP	INT	PCT	YARDS	TD	LONG	SACK	YDS	EFFIC
Georgia Tech	2	0	0	0.0	0	0	0	0	0	0.0
TOTALS	2	0	0	0.0	0	0	0	0	0	0.0

#1 FORD, I	ATT	COMP	INT	PCT	YARDS	TD	LONG	SACK	YDS	EFFIC
East Carolina	1	0	0	0.0	0	0	0	0	0	0.0
TOTALS	1	0	0	0.0	0	0	0	0	0	0.0

#11 CLICK, J	ATT	COMP	INT	PCT	YARDS	TD	LONG	SACK	YDS	EFFIC
Boston College	1	0	0	0.0	0	0	0	0	0	0.0
TOTALS	1	0	0	0.0	0	0	0	0	0	0.0

DEFENSE	GAMF-	RY-GAN	1F													
TACKLES	UA-A	TOT	LIBERTY	TENN.	BC	ECU	UNC	SU	MIAMI	PITT	DUKE	GT	ND	VA	CU	BOWL
Motuapuaka, A LB	47-55	102	2-5	9-6	2-5	2-6	7-5	4-4	2-0	2-2	4-4	6-8	4-7	3-3		
Edmunds, Tr LB	47-44	91	3-0	0-2	1-6	2-7	5-2	10-6	7-3	2-1	4-6	7-5	3-4	3-2		
Clark, C DB	42-35	77	4-3	6-3	1-3	3-8	3-0	3-4	6-3	5-2	5-3	1-2	4-2	1-2		
Edmunds, Te	39-33	72	3-2	3-4	1-3	4-4	2-2	2-0	5-2	6-4	8-6	-	2-6	3-0		
Reynolds, M	29-25	54	1-2	1-2	2-2	0-3	2-0	6-3	2-1	4-2	5-2	2-3	1-4	3-1		
Baron, W DT	34-16	50	1-4	1-2	2-0	1-0	2-1	5-0	5-1	1-1	7-2	7-3	2-0	0-2		
Mihota, V DL	19-22	41	1-3	1-0	0-2	1-0	2-3	4-2	1-4	2-2	1-0	5-5	1-1	-		
Facyson, B CB	24-12	36	3-0	1-1	3-1	3-1	2-1	3-0	2-0	4-1	2-3	0-1	0-2	1-1		
Alexander, A CB	23-12	35	DNP	1-1	2-2	2-1	0-1	3-0	1-0	3-1	1-2	1-0	6-3	3-1		
Ekanem, K DE	16-15	31	3-1	3-2	1-2	1-4	-	2-0	DNP	1-0	1-0	0-2	2-4	2-0		
Hill, T DE	12-19	31	0-2	1-1	0-2	2-1	1-0	1-3	1-4	-	4-2	0-1	0-3	2-0		
Walker, R DT	10-16	26	-	0-1	0-3	2-1	1-0	2-2	1-2	1-2	2-0	1-3	0-1	0-1		
Settle, T DT	6-9	15	-	2-1	0-1	0-2	1-1	0-1	1-1	-	-	0-2	1-0	1-0		
Shegog, A LB	4-9	13	1-0	0-2	-	1-3	-	1-0	0-1	-	-	1-2	-	0-1		
Williams, N DT	8-5	13	2-1	2-2	-	2-0	0-1	-	DNP	DNP	-	-	-	2-1		
Stroman, G DB	5-6	11	2-0	-	0-2	0-1	0-1	0-2	1-0	1-0	1-0	DNP	DNP	DNP		
Huelskamp, S LB	3-7	10	1-1	0-2	-	-	-	-	-	-	-	1-0	1-2	0-2		
Greene, D	7-2	9	-	2-0	0-1	-	-	-	DNP	DNP	-	-	2-0	3-1		
Beckett, T CB	2-4	6	-	0-1	1-2	-	-	-	-	-	-	-	-	1-1		
Deablo, D	2-2	4	-	-	-	-	1-0	-	-	1-1	-	-	0-1	-		
Williams, C CB	1-3	4	-	-	1-1	-	-	-	DNP	0-1	-	-	-	0-1		
Sobczak, S DT	0-4	4	-	DNP	-	0-1	-	0-1	0-1	DNP	-	-	DNP	0-1		
Gaines, H DE	0-4	4	DNP	DNP	-	0-1	0-1	-	0-1	-	-	-	-	0-1		
Newsome, D	0-3	3	-	0-1	0-1	-	DNP	DNP	-	-	-	-	-	0-1		
Peoples, S	0-3	3	-	-	-	0-2	-	-	-	-	-	-	0-1	-		
Phillips. C	0-3	3	-	-	-	0-1	0-1	-	-	-	0-1	-	-	-		
Ouillen, J DB	1-2	3	-	DNP	0-1	DNP	1-0	-	-	_	-	_	0-1	-		
Dooley, S DE	2-1	3	_	DNP	-	1-0	-	-	-	DNP	0-1	1-0	-	-		
Ludwig, M	1-1	2	_	0-1	_	-	-	1-0	-	-	-	-	_	-		
Taylor, J DE	0-2	2	0-1	0-1	DNP	DNP	DNP	DNP	DNP	DNP	DNP	DNP	DNP	DNP		
Alleyne, J FS	0-2 0-1	1	DNP	DNP	DNP	DNP	DNP	DNP	DNP	DNP	DNP	- DINI	DNP	0-1		
Sive, Joey	1-0	1	DINF	DINF	- DINF	DINF	DINF	DIVI	DINF	DINF	DINF	1-0	DINI	U-1		
Galante, J CB	0-1	1	0-1	-	-	-	-	DNP	-	-	-	1-0	-	-		
,	1-0	1	DNP	DNP	DNP	1-0	DNP	DNP	DNP	- DNP	- DNP	DNP	-			
Carpenter, A						-								- DND		
Moss, J LB	1-0	1	1-0	DNP	DNP	DNP	DNP	DNP	DNP	DNP	DNP	DNP	DNP	DNP		
Williams, M	0-1	1	DNP	DNP	- PND	- PND	- PND	-	-	-	-	0-1	- PND	DNP		
Hubbard, T LB	1-0	1	DNP	DNP	DNP	DNP	DNP	DNP	-	1-0	-	DNP	DNP	DNP		
Floyd, R DB	0-1	1	-	-	-	0-1	-	-	-	-	-	DNP	DNP	-		

SACKS	UA-A	TOT	LIBERTY	TENN.	BC	ECU	UNC	SU	MIAMI	PITT	DUKE	GT	ND	VA	CU	BOWL
Ekanem, K DE	5-3	6.5	1.0-6	1.5-9	-	2.0-13	-	-	DNP	-	-	-	1.0-2	1.0-5		
Baron, W DT	3-3	4.5	-	-	-	-	0.5-3	1.0-2	2.5-16	-	0.5-4	-	-	-		
Edmunds, Tr LB	4-1	4.5	-	-	-	1.5-8	1.0-6	-	1.0-8	-	1.0-5	-	-	-		
Mihota, V DL	1-2	2.0	-	-	-	-	-	-	2.0-16	-	-	-	-	-		
Motuapuaka, A LB	1-2	2.0	-	-	-	0.5-2	0.5-3	-	-	-	-	1.0-6	-	-		
Walker, R DT	1-1	1.5	-	-	-	-	-	-	0.5-4	-	1.0-10	-	-	-		
Hill, T DE	1-1	1.5	-	-	-	-	-	-	1.5-9	-	-	-	-	-		
Dooley, S DE	0-1	0.5	-	DNP	-	-	-	-	-	DNP	0.5-4	-	-	-		
Shegog, A LB	0-1	0.5	-	-	-	0.5-1	-	-	-	-	-	-	-	-		
Floyd, R DB	0-1	0.5	-	-	-	0.5-7	-	-	-	-	-	DNP	DNP	-		
Williams, N DT	0-1	0.5	-	0.5-1	-	-	-	-	DNP	DNP	-	-	-	-		
Phillips, C	0-1	0.5	-	-	-	0.5-8	-	-	-	-	-	-	-	-		
Gaines, H DE	0-1	0.5	DNP	DNP	-	0.5-1	-	-	-	-	-	-	-	-		
Sobczak, S DT	0-1	0.5	-	DNP	-	-	-	-	0.5-4	DNP	-	-	DNP	-		

<b>DEFENSE G</b>	AME-B	Y-GAME	<b>E</b>													
TACKLES FOR LOSS	UA-A	TOT	LIBERTY	TENN.	BC	ECU	UNC	SU	MIAMI	PITT	DUKE	GT	ND	VA	CU	BOWL
Baron, W DT	15-5	17.5	-	0.5-3	1.0-3	1.0-2	0.5-3	2.0-3	4.5-24	-	3.5-14	3.0-8	1.0-4	0.5-1		
Edmunds, Tr LB	12-10	17.0	1.0-1	0.5-2	2.5-5	2.0-9	1.5-6	1.5-11	2.0-10	1.0-3	1.0-5	2.0-3	0.5-0	1.5-7		
Ekanem, K DE	5-7	8.5	1.0-6	1.5-9	1.0-1	2.0-13	-	-	DNP	-	-	-	2.0-4	1.0-5		
Mihota, V DL	3-8	7.0	-	-	0.5-1	-	2.0-3	1.5-1	2.5-17	0.5-1	-	-	-	-		
Walker, R DT	3-6	6.0	-	-	0.5-2	2.5-5	-	-	0.5-4	1.0-2	1.0-10	-	0.5-1	-		
Reynolds, M	5-2	6.0	-	1.0-4	0.5-2	-	1.0-1	-	-	1.0-4	-	-	1.5-7	1.0-2		
Settle, T DT	3-5	5.5	-	1.5-4	-	0.5-1	0.5-1	-	0.5-1	-	-	0.5-0	1.0-3	1.0-1		
Motuapuaka, A LB	3-4	5.0	-	1.0-5	-	0.5-2	1.5-4	-	-	0.5-1	0.5-0	1.0-6	-	-		
Hill, T DE	3-4	5.0	-	-	0.5-2	2.0-4	-	-	1.5-9	-	-	0.5-1	0.5-2	-		
Facyson, B CB	3-2	4.0	-	-	1.0-2	-	0.5-9	-	-	1.0-1	-	0.5-1	-	1.0-2		
Williams, N DT	3-2	4.0	-	0.5-1	-	1.0-3	0.5-0	-	DNP	DNP	-	-	-	2.0-3		
Clark, C DB	2-1	2.5	-	-	-	-	1.0-1	-	-	1.0-3	0.5-1	-	-	-		
Shegog, A LB	1-2	2.0	-	-	-	1.5-4	-	-	-	-	-	0.5-2	-	-		
Edmunds, Te	0-3	1.5	-	-	-	0.5-1	-	-	-	1.0-2	-	-	-	-		
Dooley, S DE	1-1	1.5	-	DNP	-	1.0-3	-	-	-	DNP	0.5-4	-	-	-		
Phillips, C	0-2	1.0	-	-	-	0.5-8	0.5-9	-	-	-	-	-	-	-		
Alexander, A CB	0-2	1.0	DNP	-	0.5-0	-	0.5-1	-	-	-	-	-	-	-		
Beckett, T CB	0-1	0.5	-	-	-	-	-	-	-	-	-	-	-	0.5-1		
Williams, C CB	0-1	0.5	-	-	-	-	-	-	DNP	-	-	-	-	0.5-0		
Floyd, R DB	0-1	0.5	-	-	-	0.5-7	-	-	-	-	-	DNP	DNP	-		
Gaines, H DE	0-1	0.5	DNP	DNP	-	0.5-1	-	-		-	-	-	-	-		
Sobczak, S DT	0-1	0.5	-	DNP	-	-	-	-	0.5-4	DNP	-	-	DNP	-		
Taylor, J DE	0-1	0.5	-	0.5-1	DNP	DNP	DNP	DNP	DNP	DNP	DNP	DNP	DNP	DNP		

RETURNS G	AME-B	<b>-GAME</b>													
<b>PUNT RETURNS</b>	NO-YDS	LIBERTY	TENN.	BC	ECU	UNC	SU	MIAMI	PITT	DUKE	GT	ND	VA	CU	BOWL
Stroman, G	25-221	3-22	-	7-50	2-94	11	2-13	3-5	4-33	3-5	DNP	DNP	DNP		
Carroll, C.J.	10-96	1-2	-	2-34	-	-	-	-	-	-	3-34	3-9	1-17		
Phillips, C	4-29	-	-	-	1-1	-	-	-	-	-	-	1-6	2-22		
TEAM	12	-	12	-	-	-	-	-	-	-	-	-	-		
Williams, C	18	18	-	-	-	-	-	DNP	-	-	-	-	-		

KICK RETURNS	NO-YDS	LIBERTY	TENN.	BC	ECU	UNC	SU	MIAMI	PITT	DUKE	GT	ND	VA	CU	BOWL
Stroman, G	22-460	2-61	5-106	1-21	3-61	1-26	4-90	-	4-58	2-37	DNP	DNP	DNP		
Murphy, H	5-154	-	DNP	-	-	-	-	-	-	-	-	3-98	2-56		
Greene, D	5-113	-	-	-	-	-	1-15	DNP	DNP	2-40	2-58	-	-		
Settle, T	2-15	-	-	-	-	-	-	-	1-6	-	-	1-9	-		
Rogers, S	1-15	-	-	-	-	-	-	-	-	-	1-15	-	-		

INT. RETURNS	NO-YDS	LIBERTY	TENN.	BC	ECU	UNC	SU	MIAMI	PITT	DUKE	GT	ND	VA	CU	BOWL
Edmunds, Te	3-15	1-15	-	-	-	-	1-0	1-0	-	-	-	-	-		
Stroman, G	3-0	2-0	-	-	-	1-0	-	-	-	-	DNP	DNP	DNP		
Motuapuaka, A	2-0	-	-	-	-	1-0	-	-	-	-	-	-	1-0		
Reynolds, M	2-4	-	1-3	-	-	-	-	-	1-1	-	-	-	-		
Alexander, A	21	DNP	-	1-0	-	-	-	-	-	-	-	-	11		

<b>FUMBLE RETURNS</b>	NO-YDS	LIBERTY	TENN.	BC	ECU	UNC	SU	MIAMI	PITT	DUKE	GT	ND	VA	CU	BOWL
Motuapuaka, A	2-79	-	-	1-9	-	-	-	-	-	-	-	-	1-70		
Baron, W	1-9	-	-	-	-	1-9	-	-	-	-	-	-	-		

NO.		GP/GS	LIBERTY	TENN.	BC	ECU	UNC	SU	MIAMI	PITT	DUKE	GT	ND	VA	CU	BOWL
	Alexander, A	11/3		XXX	XXX	XXX	XXX	XXX	XXX	XXX	XXX	START	START	START		
17	Alleyne, J	2/- 2/-				XXX	XXX					XXX		XXX		
35 60	Banks, E Baron, W	12/12	START	START	START	START	START	START	START	START	START	START	START	START		
14	Beckett, T	12/-	XXX	XXX	XXX	XXX	XXX	XXX	XXX	XXX	XXX	XXX	XXX	XXX		
15	Bradshaw, J	8/-	XXX	XXX	XXX	XXX	XXX	XXX	XXX					XXX		
82	Burke, X	6/-	XXX	XXX	XXX	XXX	XXX	XXX								
8H	Bynum, W	12/-	XXX	XXX	XXX	XXX	XXX	XXX	XXX	XXX	XXX	XXX	XXX	XXX		
38	Carpenter, A	3/-				XXX					 VVV		XXX	XXX		
86 61	Carroll, C.J. Chung, K	12/1 6/2	XXX	XXX START	XXX START	XXX	XXX	XXX	XXX	XXX	XXX	XXX	START XXX	XXX		
19	Clark, C	12/12	START	START	START	START	START	START	START	START	START	START	START	START		
10		1/-			XXX											
72	Conte, A	12/12	START	START	START	START	START	START	START	START	START	START	START	START		
85	Cunningham, C	11/1	XXX	XXX	XXX	XXX	XXX	XXX	XXX	XXX	START	XXX		XXX		
39	Daniel, S	1/-												XXX		
88	Deablo, D	12/-	XXX	XXX	XXX	XXX	XXX	XXX	XXX	XXX	XXX	XXX	XXX	XXX		
43 13	Dooley, S Durkin, C	10/- 3/-	XXX		XXX	XXX	XXX	XXX	XXX		XXX	XXX	XXX	XXX		
22	Edmunds, Te	12/11	START	START	START	START	START	START	START	START	START	XXX	START	START		
49	Edmunds, Tr	12/12	START	START	START	START	START	START	START	START	START	START	START	START		
4D	Ekanem, K	11/11	START	START	START	START	START	START		START	START	START	START	START		
4	Evans, J	12/12	START	START	START	START	START	START	START	START	START	START	START	START		
31	Facyson, B	12/12	START	START	START	START	START	START	START	START	START	START	START	START		
21	Floyd, R	10/-	XXX	XXX	XXX	XXX	XXX	XXX	XXX	XXX	XXX	 CTADT	 CTADT	XXX		
17	Ford, I Fullwood, D	12/12 1/-	START	START	START	START	START	START	START	START	START	START	START	START XXX		
47 11	Gaines, H	10/-			XXX	XXX	XXX	XXX	XXX	XXX	XXX	XXX	XXX	XXX		
37	Galante, J	11/-	XXX	XXX	XXX	XXX	XXX		XXX	XXX	XXX	XXX	XXX	XXX		
64	Gallo, E	11/10	START		XXX	START	START	START	START	START	START	START	START	START		
23	Greene, D	10/-	XXX	XXX	XXX	XXX	XXX	XXX			XXX	XXX	XXX	XXX		
94	Hill, T	12/1	XXX	XXX	XXX	XXX	XXX	XXX	START	XXX	XXX	XXX	XXX	XXX		
7	Hodges, B	12/12	START	START	START	START	START	START	START	START	START	START	START	START		
44	Hubbard, T	3/-							XXX	XXX	XXX					
56	Huelskamp, S	12/- 11/-	XXX	XXX	XXX	XXX	XXX	XXX	XXX	XXX	XXX	XXX	XXX	XXX		
83 90	Kumah, E Ludwig, M	12/-	XXX	XXX	XXX	XXX	XXX	XXX	XXX	XXX	XXX	XXX	XXX	XXX		
33	McClease, D	1/-	XXX													
28	McKenzie, S	6/-	XXX	XXX	XXX	XXX	XXX	XXX								
71	McLaughlin, J	12/12	START	START	START	START	START	START	START	START	START	START	START	START		
34	McMillian, T	12/6	XXX	START	START	START	XXX	XXX	START	START	XXX	START	XXX	XXX		
99	Mihota, V	12/12	START	START	START	START	START	START	START	START	START	START	START	START		
66	Mitchell, B	2/-			XXX	XXX										
95 50	Moon, C Moss, J	1/-	XXX		•••	XXX		•••		•••		•••				
	Motley, B	7/-	XXX		XXX	XXX	XXX		XXX	XXX				XXX		
	Motuapuaka, A	12/12	START	START	START	START	START	START	START	START	START	START	START	START		
	Murphy, H	11/-	XXX		XXX	XXX	XXX	XXX	XXX	XXX	XXX	XXX	XXX	XXX		
20	Newsome, D	10/-	XXX	XXX	XXX	XXX			XXX	XXX	XXX	XXX	XXX	XXX		
	Nijman, Y	12/12	START	START	START	START	START	START	START	START	START	START	START	START		
	Osterloh, P	7/-	 VVV				XXX	XXX		XXX	XXX	XXX	XXX	XXX		
	Payne, S	3/- 12/6	XXX START	XXX	XXX	START	START	START	START	XXX	XXX	XXX	XXX	XXX START		
	Peoples, S Pettit, C	12/6	START	START	XXX	XXX	XXX	XXX	XXX	XXX	XXX	XXX	XXX	START		
74		9/-	XXX	XXX	XXX	XXX	XXX	XXX	XXX				XXX	XXX		
5		12/11	START	START	START	START	START	START	START	START	START	START	START	XXX		
62	Plantin, D	3/-			XXX								XXX	XXX		
	Quillen, J	10/-	XXX		XXX		XXX	XXX	XXX	XXX	XXX	XXX	XXX	XXX		
	Reid, D.J.	5/-	XXX	XXX	XXX			XXX						XXX		
6	Reynolds, M	12/12	START	START	START	START	START	START	START	START	START	START	START	START		
45 07	Rogers, S Settle, T	12/10 12/-	START	START XXX	START XXX	XXX	START	START	XXX	START XXX	START	START XXX	START XXX	START XXX		
	Shegog, A	12/-	XXX	XXX	XXX	XXX	XXX	XXX	XXX	XXX	XXX	START	XXX	XXX		
	Slye, Joey	12/-	XXX	XXX	XXX	XXX	XXX	XXX	XXX	XXX	XXX	XXX	XXX	XXX		
	Smith, T	12/-	XXX	XXX	XXX	XXX	XXX	XXX	XXX	XXX	XXX	XXX	XXX	XXX		
91	Sobczak, S	9/-	XXX		XXX	XXX	XXX	XXX	XXX		XXX	XXX		XXX		
3	Stroman, G	9/9	START	START	START	START	START	START	START	START	START					
87		11/-	XXX	XXX	XXX	XXX	XXX		XXX	XXX	XXX	XXX	XXX	XXX		
96		2/-	XXX	XXX												
	Teller, W	12/10	XXX	XXX	START	START	START	START	START	START	START	START	START	START		
30	Walker, R Williams, C	12/5 11/-	XXX	XXX	XXX	XXX	XXX	XXX	START	START XXX	START XXX	START XXX	START	XXX		
	T VVIIII/AITIS, L				XXX	XXX	XXX	XXX	XXX	XXX	XXX	XXX	XXX			
2D		Q/_					. ^^^	. ^/^/	1 ////	1 VVV	. ^/^/		. ^^^			
		9/- 10/7	START	START	START	START	START	START			XXX	XXX	XXX	START		



#### BY-QUARTER STATISTIC

DATE   OPPONENT   SCORE   OVERALL   1ST QTR   2ND QTR   3RD QTR   47H QTR   OT QTR	3RD-D0	OWN CONVERSION	S													
Sep 10         vs. Tennessee         L         24-45         6-13         46.2%         4-5         80.0%         0-3         0.0%         0-3         0.0%         2-2         100.0%           Sep 17         Boston College         W         49-0         7-14         50.0%         2-4         50.0%         0-3         0.0%         1-2         50.0%         4-5         80.0%           Sep 24         East Carolina         W         54-17         5-14         35.7%         1-4         25.0%         1-2         50.0%         2-5         40.0%         1-3         33.3%           Oct 08         at North Carolina         W         34-3         8-20         40.0%         1-6         16.7%         3-5         60.0%         1-4         25.0%         3-5         60.0%           Oct 15         at Syracuse         L         17-31         4-13         30.8%         1-5         20.0%         2-5         40.0%         1-2         50.0%         0-1         0.0%           Oct 20         Miami         W         37-16         4-13         30.8%         0-3         0.0%         1-4         25.0%         2-4         50.0%         2-4         50.0%         2-5         40.0%	DATE	OPPONENT		SCORE	OVE	RALL	1ST	QTR	2ND	QTR	3RD	QTR	4TH	QTR	OT	QTR
Sep 17         Boston College         W         49-0         7-14         50.0%         2-4         50.0%         0-3         0.0%         1-2         50.0%         4-5         80.0%           Sep 24         East Carolina         W         54-17         5-14         35.7%         1-4         25.0%         1-2         50.0%         2-5         40.0%         1-3         33.3%         0           Oct 08         at North Carolina         W         34-3         8-20         40.0%         1-6         16.7%         3-5         60.0%         1-4         25.0%         3-5         60.0%           Oct 15         at Syracuse         L         17-31         4-13         30.8%         1-5         20.0%         2-5         40.0%         1-2         50.0%         0-1         0.0%           Oct 20         Miami         W         37-16         4-13         30.8%         0-3         0.0%         1-4         25.0%         1-2         50.0%         0-1         0.0%           Oct 27         at Pittsburgh         W         39-36         4-14         28.6%         2-5         40.0%         0-2         0.0%         0-2         0.0%         2-5         40.0%	Sep 03	Liberty	W	36-13	10-20	50.0%	1-3	33.3%	3-7	42.9%	2-4	50.0%	4-6	66.7%		
Sep 24         East Carolina         W         54-17         5-14         35.7%         1-4         25.0%         1-2         50.0%         2-5         40.0%         1-3         33.3%           Oct 08         at North Carolina         W         34-3         8-20         40.0%         1-6         16.7%         3-5         60.0%         1-4         25.0%         3-5         60.0%           Oct 15         at Syracuse         L         17-31         4-13         30.8%         1-5         20.0%         2-5         40.0%         1-2         50.0%         0-1         0.0%           Oct 20         Miami         W         37-16         4-13         30.8%         0-3         0.0%         1-4         25.0%         1-2         50.0%         0-1         0.0%           Oct 27         at Pittsburgh         W         39-36         4-14         28.6%         2-5         40.0%         0-2         0.0%         0-2         0.0%         2-5         40.0%           Nov 05         at Duke         W         24-21         8-18         44.4%         2-4         50.0%         3-6         50.0%         1-3         33.3%         2-5         40.0%           Nov 19	Sep 10	vs. Tennessee	L	24-45	6-13	46.2%	4-5	80.0%	0-3	0.0%	0-3	0.0%	2-2	100.0%		
Oct 08         at North Carolina         W         34-3         8-20         40.0%         1-6         16.7%         3-5         60.0%         1-4         25.0%         3-5         60.0%           Oct 15         at Syracuse         L         17-31         4-13         30.8%         1-5         20.0%         2-5         40.0%         1-2         50.0%         0-1         0.0%           Oct 20         Miami         W         37-16         4-13         30.8%         0-3         0.0%         1-4         25.0%         2-4         50.0%           Oct 27         at Pittsburgh         W         39-36         4-14         28.6%         2-5         40.0%         0-2         0.0%         0-2         0.0%         2-5         40.0%           Nov 05         at Duke         W         24-21         8-18         44.4%         2-4         50.0%         3-6         50.0%         1-3         33.3%         2-5         40.0%           Nov 12         Georgia Tech         L         20-30         6-14         42.9%         1-2         50.0%         1-3         33.3%         2-5         40.0%           Nov 19         at Notre Dame         W         34-31         6-14	Sep 17	Boston College	W	49-0	7-14	50.0%	2-4	50.0%	0-3	0.0%	1-2	50.0%	4-5	80.0%		
Oct 15         at Syracuse         L         17-31         4-13         30.8%         1-5         20.0%         2-5         40.0%         1-2         50.0%         0-1         0.0%           Oct 20         Miami         W         37-16         4-13         30.8%         0-3         0.0%         1-4         25.0%         1-2         50.0%         2-4         50.0%           Oct 27         at Pittsburgh         W         39-36         4-14         28.6%         2-5         40.0%         0-2         0.0%         0-2         0.0%         2-5         40.0%           Nov 05         at Duke         W         24-21         8-18         44.4%         2-4         50.0%         3-6         50.0%         1-3         33.3%         2-5         40.0%           Nov 12         Georgia Tech         L         20-30         6-14         42.9%         1-2         50.0%         1-4         25.0%         2-4         50.0%         2-4         50.0%           Nov 19         at Notre Dame         W         34-31         6-14         42.9%         0-2         0.0%         3-4         75.0%         1-3         33.3%         2-5         40.0%	Sep 24	East Carolina	W	54-17	5-14	35.7%	1-4	25.0%	1-2	50.0%	2-5	40.0%	1-3	33.3%		
Oct 20 Miami         W         37-16 4-13 30.8%         0-3 0.0% 1-4 25.0%         1-2 50.0% 2-4 50.0%         2-4 50.0%           Oct 27 at Pittsburgh         W         39-36 4-14 28.6% 2-5 40.0% 0-2 0.0%	Oct 08	at North Carolina	W	34-3	8-20	40.0%	1-6	16.7%	3-5	60.0%	1-4	25.0%	3-5	60.0%		
Oct 27         at Pittsburgh         W         39-36         4-14         28.6%         2-5         40.0%         0-2         0.0%         0-2         0.0%         2-5         40.0%           Nov 05         at Duke         W         24-21         8-18         44.4%         2-4         50.0%         3-6         50.0%         1-3         33.3%         2-5         40.0%           Nov 12         Georgia Tech         L         20-30         6-14         42.9%         1-2         50.0%         1-4         25.0%         2-4         50.0%         2-4         50.0%           Nov 19         at Notre Dame         W         34-31         6-14         42.9%         0-2         0.0%         3-4         75.0%         1-3         33.3%         2-5         40.0%	Oct 15	at Syracuse	L	17-31	4-13	30.8%	1-5	20.0%	2-5	40.0%	1-2	50.0%	0-1	0.0%		
Nov 05         at Duke         W         24-21         8-18         44.4%         2-4         50.0%         3-6         50.0%         1-3         33.3%         2-5         40.0%           Nov 12         Georgia Tech         L         20-30         6-14         42.9%         1-2         50.0%         1-4         25.0%         2-4         50.0%         2-4         50.0%           Nov 19         at Notre Dame         W         34-31         6-14         42.9%         0-2         0.0%         3-4         75.0%         1-3         33.3%         2-5         40.0%	Oct 20	Miami	W	37-16	4-13	30.8%	0-3	0.0%	1-4	25.0%	1-2	50.0%	2-4	50.0%		
Nov 12         Georgia Tech         L         20-30         6-14         42.9%         1-2         50.0%         1-4         25.0%         2-4         50.0%         2-4         50.0%           Nov 19         at Notre Dame         W         34-31         6-14         42.9%         0-2         0.0%         3-4         75.0%         1-3         33.3%         2-5         40.0%	Oct 27	at Pittsburgh	W	39-36	4-14	28.6%	2-5	40.0%	0-2	0.0%	0-2	0.0%	2-5	40.0%		
Nov 19 at Notre Dame W 34-31 6-14 42.9% 0-2 0.0% 3-4 75.0% 1-3 33.3% 2-5 40.0%	Nov 05	at Duke	W	24-21	8-18	44.4%	2-4	50.0%	3-6	50.0%	1-3	33.3%	2-5	40.0%		
	Nov 12	Georgia Tech	L	20-30	6-14	42.9%	1-2	50.0%	1-4	25.0%	2-4	50.0%	2-4	50.0%		
Nov 26   Virginia   W   52-10   8-15   53.3%   3-5   60.0%   3-5   60.0%   0-1   0.0%   2-4   50.0%	Nov 19	at Notre Dame	W	34-31	6-14	42.9%	0-2	0.0%	3-4	75.0%	1-3	33.3%	2-5	40.0%		
	Nov 26	Virginia	W	52-10	8-15	53.3%	3-5	60.0%	3-5	60.0%	0-1	0.0%	2-4	50.0%		
Dec 03 vs. Clemson	Dec 03	vs. Clemson														
Bowl Game South Game		Bowl Game														
Virginia Tech         68-167         40.7%         15-43         34.9%         17-45         37.8%         12-34         35.3%         24-45         53.3%         0-0         0.09		Virginia Tech			68-167	40.7%	15-43	34.9%	17-45	37.8%	12-34	35.3%	24-45	53.3%	0-0	0.0%
Opponents         45-163         27.6%         12-44         27.3%         11-43         25.6%         13-43         30.2%         9-33         27.3%         0-0         0.09		Opponents			45-163	27.6%	12-44	27.3%	11-43	25.6%	13-43	30.2%	9-33	27.3%	0-0	0.0%

4TH-DOWN CONVERSIONS
----------------------

DATE	OPPONENT		SCORE	OVE	RALL	1ST	QTR	2ND	QTR	3RD	QTR	4TH	QTR	OT	QTR
Sep 03	Liberty	W	36-13	1-1	100.0%	0-0	0.0%	1-1	100.0%	0-0	0.0%	0-0	0.0%		
Sep 10	vs. Tennessee	L	24-45	0-0	0.0%	0-0	0.0%	0-0	0.0%	0-0	0.0%	0-0	0.0%		
Sep 17	Boston College	W	49-0	1-1	100.0%	0-0	0.0%	0-0	0.0%	1-1	100.0%	0-0	0.0%		
Sep 24	East Carolina	W	54-17	0-2	0.0%	0-0	0.0%	0-0	0.0%	0-1	0.0%	0-1	0.0%		
Oct 08	at North Carolina	W	34-3	1-2	50.0%	0-0	0.0%	0-0	0.0%	1-2	50.0%	0-0	0.0%		
Oct 15	at Syracuse	L	17-31	0-1	0.0%	0-0	0.0%	0-1	0.0%	0-0	0.0%	0-0	0.0%		
Oct 20	Miami	W	37-16	0-0	0.0%	0-0	0.0%	0-0	0.0%	0-0	0.0%	0-0	0.0%		
Oct 27	at Pittsburgh	W	39-36	0-0	0.0%	0-0	0.0%	0-0	0.0%	0-0	0.0%	0-0	0.0%		
Nov 05	at Duke	W	24-21	2-2	100.0%	0-0	0.0%	1-1	100.0%	1-1	100.0%	0-0	0.0%		
Nov 12	Georgia Tech	L	20-30	1-2	50.0%	0-0	0.0%	0-0	0.0%	0-1	0.0%	1-1	100.0%		
Nov 19	at Notre Dame	W	34-31	1-1	100.0%	0-0	0.0%	0-0	0.0%	1-1	100.0%	0-0	0.0%		
Nov 26	Virginia	W	52-10	1-1	100.0%	0-0	0.0%	1-1	100.0%	0-0	0.0%	0-0	0.0%		
Dec 03	vs. Clemson														
	Bowl Game														
	Virginia Tech			8-13	61.5%	0-0	0.0%	3-4	75.0%	4-7	57.1%	1-2	50.0%	0-0	0.0%
	Opponents			10-21	47.6%	3-5	60.0%	1-3	33.3%	3-7	42.9%	3-6	50.0%	0-0	0.0%

TIME OF POSSESSI	ION
------------------	-----

DATE	OPPONENT		SCORE	OVERALL	1ST QTR	2ND QTR	3RD QTR	4TH QTR
Sep 03	Liberty	W	36-13	33:42	5:50	9:10	7:19	11:23
Sep 10	vs. Tennessee	L	24-45	31:44	10:53	7:32	6:01	7:18
Sep 17	Boston College	W	49-0	35:15	8:27	7:46	7:58	11:04
Sep 24	East Carolina	W	54-17	30:03	6:36	7:12	9:02	7:13
Oct 08	at North Carolina	W	34-3	39:59	9:05	9:47	7:41	13:26
Oct 15	at Syracuse	L	17-31	26:35	8:36	7:10	7:30	3:19
Oct 20	Miami	W	37-16	30:32	6:26	7:21	8:15	8:30
Oct 27	at Pittsburgh	W	39-36	33:17	10:20	6:22	8:07	8:28
Nov 05	at Duke	W	24-21	30:02	7:42	7:38	6:40	8:02
Nov 12	Georgia Tech	L	20-30	24:05	3:30	5:18	7:42	7:35
Nov 19	at Notre Dame	W	34-31	32:45	2:31	9:56	9:35	10:43
Nov 26	Virginia	W	52-10	32:42	9:09	9:14	3:29	10:50
Dec 03	vs. Clemson							
	Bowl Game							
	Virginia Tech	Total		380:41	89:05	94:26	89:19	107:51
	virginia iecii	Avg.		31:43	7:25	7:52	7:26	8:59
	0	Total		339:19	90:55	85:34	90:41	72:09
	Opponents	Avg.		28:16	7:34	7:07	7:33	6:00

#### **NCAA Statistics**

## Virginia Tech - 2016-17 Football Ranking Summary thru games 11/26/2016

	National	Conference				Conference	
Statistic	Rank	Rank	Value	National Leader	Value	Leader	Value
3rd Down Conversion Pct (128 ranked)	58	9	0.418	Navy	0.570	Clemson	0.513
3rd Down Conversion Pct Defense (128 ranked)	4		0.268	Michigan	0.209	Virginia Tech	0.268
4th Down Conversion Pct (128 ranked)	32	5	0.615	South Fla.	0.938	Louisville	0.714
4th Down Conversion Pct Defense (128 ranked)	56	8	0.476	Alabama	0.211	Duke	0.250
Blocked Kicks (70 ranked)	10	2	4	Texas St. Ga. Southern	7 7	Miami (FL)	5
Blocked Kicks Allowed (127 ranked)	88	9	3	33 teams tied	0	Virginia	0
Blocked Punts (21 ranked)	21	4	1	Michigan	4	Miami (FL)	3
Blocked Punts Allowed (128 ranked)	1	1	0	74 teams tied	0	8 teams tied	0
Completion Percentage (128 ranked)	29	5	0.623	Western Mich.	0.715	North Carolina	0.690
Defensive TDs (34 ranked)	34	5	2	Alabama	9	Pittsburgh	4
Fewest Penalties (128 ranked)	22	3	59	Navy	30	Georgia Tech	49
Fewest Penalties Per Game (128 ranked)	21	3	4.92	Navy	2.73	Georgia Tech	4.08
Fewest Penalty Yards (128 ranked)	25	4	522	Navy	256	Georgia Tech	428
Fewest Penalty Yards Per Game (128 ranked)	23	4	43.50	Navy	23.27	Georgia Tech	35.67
First Downs Defense (128 ranked)	12	2	196	Alabama	156	Boston College	184
First Downs Offense (128 ranked)	21	4	286	Texas Tech	360	Clemson	318
Fumbles Lost (128 ranked)	127	13	17	Nevada Iowa	2 2	Miami (FL)	3
Fumbles Recovered (128 ranked)	53	10	8	Minnesota	16	Wake Forest	14
Kickoff Return Defense (128 ranked)	15		18.00	Bowling Green	15.05	Boston College	17.24
Kickoff Returns (128 ranked)			21.63	Pittsburgh	29.03	Pittsburgh	29.03
Net Punting (128 ranked)	79		36.71	Utah	44.90	Miami (FL)	40.71
Passes Had Intercepted (127 ranked)		3	5	Western Mich.	1	North Carolina	4
asses riau intercepteu (127 fairieu)		3	3	Western Mich.	<u> </u>	Georgia Tech	4
Passes Intercepted (128 ranked)	38	4	12	Wisconsin	21	Clemson	16
Passing Offense (128 ranked)	39	8	261.6	Texas Tech	463.0	Clemson	336.3
Passing Yards Allowed (128 ranked)	17	3	186.4	Michigan	135.9	Clemson	180.2
Passing Yards per Completion (128 ranked)	38	6	13.30	Air Force	25.33	Georgia Tech	20.44
Punt Return Defense (128 ranked)	16	2	4.09	North Carolina	0.75	North Carolina	0.75
Punt Returns (128 ranked)	61	12	8.20	Texas A&M	28.58	Syracuse	17.39
Red Zone Defense (128 ranked)	36	5	0.788	Vanderbilt	0.659	Wake Forest	0.756
Red Zone Offense (128 ranked)	45	4	0.867	Florida St.	0.963	Florida St.	0.963
Rushing Defense (128 ranked)	39	8	145.8	Alabama	68.7	North Carolina St.	104.7
Rushing Offense (128 ranked)	50	5	191.8	New Mexico	360.9	Georgia Tech	257.4
Sacks Allowed (128 ranked)	60	7	2.00	Troy	0.55	Pittsburgh	0.75
Scoring Defense (128 ranked)	20	3	21.1	Alabama	11.4	Clemson	17.0
Scoring Offense (128 ranked)	35	5	35.0	Louisville	45.3	Louisville	45.3
Tackles for Loss Allowed (128 ranked)	68	5	5.83	Missouri	2.92	Clemson	4.75
Team Passing Efficiency (128 ranked)	16	5	153.58	Oklahoma	191.87	North Carolina	159.76
Team Passing Efficiency Defense (128 ranked)	10	2	104.32	Ohio St.	91.43	Clemson	100.24
Team Sacks (128 ranked)	55	10	2.17	Florida St.	3.92	Florida St.	3.92
Team Tackles for Loss (128 ranked)	7	3	8.2	Michigan	9.6	Clemson	8.7
Time of Possession (128 ranked)	35	4	31:43	Wisconsin	35:12	Florida St.	33:31
Total Defense (128 ranked)	19	4	332.2	Alabama	246.8	Clemson	307.9
Total Offense (128 ranked)	38	4	453.4	Texas Tech	564.5	Louisville	558.8
Turnover Margin (128 ranked)	77		-0.17	Washington	1.50	Wake Forest	0.67
÷ · , ,				Western Mich.	1.50	Miami (FL)	0.67
				The second secon	1	Lance to the second	l or
Turnovers Gained (127 ranked)	46	6	20	Washington	30	Wake Forest	25
Turnovers Gained (127 ranked) Turnovers Lost (128 ranked)	46 102		20	Washington Western Mich.	5	Make Forest Miami (FL)	10

Statistic	Player		Conference	Vale	Notional Leader	Value	Conference	Volum
Statistic	Player	Rank	Rank	1	National Leader		Leader	Value
All Purpose (200 ranked)	Isaiah Ford	196	20	80.67	Christian McCaffrey, Stanford	211.55	,	170.50
Blocked Kicks (4 ranked)					Trey Hendrickson, Fla. Atlantic Vincent Taylor, Oklahoma St.	4	Dexter Lawrence, Clemson RJ McIntosh, Miami (FL)	2 2
Combined Kick Returns (200 ranked)	Greg Stroman	24	5	681	Sean Riley, Syracuse	1,125	Sean Riley, Syracuse	1,125
Completion Percentage (111 ranked)	Jerod Evans	24	4	0.638	Zach Terrell, Western Mich.	0.717	Mitch Trubisky, North Carolina	0.689
Completions Per Game (100 ranked)	Jerod Evans	45	7	18.83	Luke Falk, Washington St.	34.42	Eric Dungey, Syracuse	25.56
Field Goal Percentage (108 ranked)	Joey Slye	49	5	0.769	Gary Wunderlich, Ole Miss	0.957	Mike Knoll, Boston College	0.917
Field Goals Per Game (130 ranked)	Joey Slye	10	1	1.67	Daniel Carlson, Auburn	2.17	Michael Badgley, Miami (FL) Joey Slye, Virginia Tech	1.67 1.67
Forced Fumbles (33 ranked)					Harold Landry, Boston College	0.58	Harold Landry, Boston College	0.58
Fumbles Recovered (25 ranked)	Andrew Motuapuaka	25	4	2	Keishawn Bierria, Washington	5	Connor Strachan, Boston College	4
Interceptions Per Game (144 ranked)	Greg Stroman Terrell Edmunds	35 84	5 6	0.3 0.3	Rasul Douglas, West Virginia	0.7	Tarvarus McFadden, Florida St.	0.7
Kickoff Return TDs (8 ranked)					Quadree Henderson, Pittsburgh	3	Quadree Henderson, Pittsburgh	3
Kickoff Returns (111 ranked)	Greg Stroman	80	11	20.9	Kylen Towner, Western Ky.	36.7	T.J. Logan, North Carolina	32.9
Passes Defended (29 ranked)	Greg Stroman	25	3	1.2	Tedric Thompson, Colorado	1.8	Breon Borders, Duke	1.3
					Ahkello Witherspoon, Colorado	1.8	,	
Passing Efficiency (111 ranked)	Jerod Evans	13	3	157.5	Baker Mayfield, Oklahoma	194.7	Nate Peterman, Pittsburgh	161.2
Passing TDs (159 ranked)	Jerod Evans	17	4	26	Logan Woodside, Toledo	43	Deshaun Watson, Clemson	34
Passing Yards (130 ranked)	Jerod Evans	25	6	3,045	Patrick Mahomes, Texas Tech	5,052	Deshaun Watson, Clemson	3,626
Passing Yards Per Game (130 ranked)	Jerod Evans	35	7	253.8	Patrick Mahomes, Texas Tech	421.0	Deshaun Watson, Clemson	302.2
Passing Yards per Completion (111 ranked)	Jerod Evans	29	5	13.47	Trace McSorley, Penn St.	16.17	Lamar Jackson, Louisville	15.41
Points Responsible For (198 ranked)	Jerod Evans Joey Slye	14 87	3 14	206 108	Patrick Mahomes, Texas Tech	318	Lamar Jackson, Louisville	308
Points Responsible For Per Game (195 ranked)	Jerod Evans Joey Slye	18 101	3 14	17.2 9.0	Patrick Mahomes, Texas Tech	26.5	Lamar Jackson, Louisville	25.7
Punt Return TDs (7 ranked)	Greg Stroman	7	1	1	Christian Kirk, Texas A&M	3	6 players tied	1
Punt Returns (64 ranked)	Greg Stroman	32	7	8.8	Brisly Estime, Syracuse	17.7	Brisly Estime, Syracuse	17.7
Punting (117 ranked)	Mitchell Ludwig	108	12	38.1	JK Scott, Alabama	48.0	Nicholas Conte, Virginia	44.3
Receiving TDs (166 ranked)	Isaiah Ford Bucky Hodges	59 59	7 7	7	Corey Davis, Western Mich.	17	Amba Etta-Tawo, Syracuse	14
	Cam Phillips	166	24	4				
Receiving Yards (200 ranked)	Isaiah Ford Cam Phillips Bucky Hodges	37 79 148	4   9   19	949 776 598	Zay Jones, East Carolina	1,746	Amba Etta-Tawo, Syracuse	1,482
Receiving Yards Per Game (200 ranked)	Isaiah Ford Cam Phillips	41 87	4 9	79.1 64.7	Zay Jones, East Carolina	145.5	Amba Etta-Tawo, Syracuse	123.5
	Bucky Hodges	160	21	49.8				
Receptions Per Game (195 ranked)	Isaiah Ford Cam Phillips	34 76	6	5.8 4.8	Zay Jones, East Carolina	13.2	Amba Etta-Tawo, Syracuse	7.8
Rush Yards Per Carry (178 ranked)	Bucky Hodges Travon McMillian	178	10	4.65	Teriyon Gipson, New Mexico	9.23	Brandon Radcliff, Louisville	6.64
	Jerod Evans	126	11	4.43				
Rushing TDs (182 ranked)	Jerod Evans	90	8	8	Will Worth, Navy	25	Lamar Jackson, Louisville	21
Rushing Yards (200 ranked)	Jerod Evans Travon McMillian	123 152	10 14	713 600	D'Onta Foreman, Texas	2,028	Dalvin Cook, Florida St.	1,620
Rushing Yards Per Game (200 ranked)	Jerod Evans Travon McMillian	129 162	10 15	59.4 50.0	D'Onta Foreman, Texas	184.4	Dalvin Cook, Florida St.	135.0
Sacks (72 ranked)	Ken Ekanem	57	11	0.59	Harold Landry, Boston College Demarcus Walker, Florida St.	1.25 1.25	Harold Landry, Boston College Demarcus Walker, Florida St.	1.25 1.25
Scoring (200 ranked)	Joey Slye	23	5	9.0	Will Worth, Navy	13.6	Lamar Jackson, Louisville	10.5
Solo Tackles (44 ranked)					Nate Holley, Kent St.	8.9	Quin Blanding, Virginia	5.8
Tackles For Loss (31 ranked)	Woody Baron Tremaine Edmunds	16 19	5 7	1.5 1.4	Haason Reddick, Temple	1.8	Ejuan Price, Pittsburgh	1.8
Total Interceptions (59 ranked)	Terrell Edmunds Greg Stroman	59 59	5 5	3	Rasul Douglas, West Virginia Tarvarus McFadden, Florida St.	8 8	Tarvarus McFadden, Florida St.	8
Total Offense (200 ranked)	Jerod Evans	17	4	313.2	Patrick Mahomes, Texas Tech	442.7	Lamar Jackson, Louisville	410.7
Total Points Scored (129 ranked)	Joey Slye	20	5	108	Jeremy McNichols, Boise St.	162	Lamar Jackson, Louisville	126
Total Tackles (146 ranked)	Andrew Motuapuaka Tremaine Edmunds	54 112	10 15	8.5 7.6	Rodney Butler, New Mexico St.	13.6	Micah Kiser, Virginia	11.2
Total Touchdowns (123 ranked)					Jeremy McNichols, Boise St.	27	Lamar Jackson, Louisville	21
Yards per Pass Attempt (111 ranked)	Jerod Evans	15	3	8.60	Baker Mayfield, Oklahoma	10.87	Nate Peterman, Pittsburgh	9.03
	I .		1	1	I .	1	I .	

## VS CIEMSON - ACC CHAMPIONSHIP GAME - MEDIA SCHEDULE

TO OLLINOUN AUG GIIAMII IGNOIIII GAML MILDIA GGIILDGLL							
esday Friday	Saturday	Sunday					
, ,	GAME DAY vs. Clemson - 8 p.m.	Teleconference availability after					
day Camping Wor	·ld	announcement of					
Stadium - 1 p.	.m. Postgame Coaches	Bowl selection -					
ilability	Fuente, Foster & select players	ТВА					
(	Fuente press conference at Camping Wor	ailability  Fuente press conference at Camping World Stadium - 1 p.m.  GAME DAY vs. Clemson - 8 p.m.  Postgame Coaches Fuente, Foster &					

## VIRGINIA TECH MEDIA INFORMATION

#### **MONDAY - MEDIA LUNCHEON**

Mondays, media members are invited to the Veatch Family Lounge, which is located on the second floor of the Jamerson Athletic Center, to take part in a joint press conference with Coach Justin Fuente and selected players in the football player's lounge. A light lunch is served at 11:30 a.m. with interviews beginning at 12 p.m., with Coach Fuente starting at the podium. The players and coaches who come to Monday's media luncheon will not be available post-practice on Tuesday.

A video feed of the press conference is available for free, both live and archived, on hokiesportscom. Media may watch this feed outside of the Veatch Family Lounge, but can not ask questions.

Media may ONLY park in the softball/track lot without a visitor's pass. Tickets will be the responsibility of the offender.

#### **TUESDAY - MEDIA INTERVIEWS**

Tuesdays, selected individuals will be available post practice. These interviews will take place outside the Veatch Family Lounge at approximately 6 p.m.

Media members are asked to wait in the basketball work area located in Cassell Coliseum until a member of the Strategic Communications staff brings the media members to the lounge area.

Media coming for campus for post-practice interviews do not need a visitor's parking pass (after 5 p.m.). If members plan to come on campus during normal business hours (8 a.m. to 5 p.m.), they must stop at the Visitor's Center and get a parking pass Tickets will be the responsibility of the offender.

#### WEDNESDAY - ACC TELECONFERENCE (Have ended)

The ACC football coaches will be featured on a weekly teleconference, beginning Wednesday, Aug. 31 and continuing each Wednesday until Nov. 22 (changed for this week only). Each coach will be available for 10 minutes, with Coach Justin Fuente scheduled to start at 11:50 a.m.

Members of the media can secure the number by contacting the ACC office at (336) 851-6062.

#### **ACC VIDEO CLIP SERVICE**

ACC Advanced Media will utilize the ACC Video Clip Service (AVCS) to provide football highlights and press conference excerpts to broadcast media across the conference footprint. This service will provide video content to media outlets in a more timely fashion, in an easy to access and download format, at no cost. To register for the AVCS contact Scott McBurney, Assistant Commissioner/ACC Advanced Media, at smcburney@theacc.org or call 336.369.4646.

#### WWW.HOKIESPORTS.COM

The official web site of Virginia Tech athletics is home to all the football knowledge you need. Schedules, results, rosters, bios, stats, general releases and game notes can be found here and are always up to date. The Gameday section (only available for home games) has live stats, radio and television coverage information and other pertinent information.

#### HOKIESPORTS.COM/MEDIA

This media-only, password-protected web site is designed to make the media's job easier. Here you will find high-resolution, color head shots of every Tech football player and coach available to download, along with logos and other information.

#### HOKIESPORTS.COM/MEDIA/CREDENTIALS

Tech's online site to request single-game press box or photo credentials. No email requests please! WWW.THEACC.COM

Updated standings, results, schedules, stats and notes are on the site each week during the season. WWW.COLLEGEPRESSBOX.COM

collegepressbox.com is the official media web site for ACC football. Access and download weekly game notes, quotes, stats, media guides and more for the conference and each of its 12 member schools. Login information will be distributed to accredited media or you can apply for a password by sending an e-mail to password@collegepressbox.com.

#### JUST VIRGINIA TECH, PLEASE

While the full name of the school is Virginia Polytechnic Institute and State University, the school is commonly referred to as "Virginia Tech."

Founded in 1872, as Virginia Agricultural and Mechanical College, the university changed its named to Virginia Polytechnic Institute in 1896.

Fans of the athletic department, as well as media covering the Hokies, shortened the name to VPI, but it eventually became Virginia Tech.

The "State University" was added in 1970 to bring the official title to what it is today.

Those covering Hokie athletics are asked to refer to the university as simply "Virginia Tech."

Virginia Tech University, VPI and SU, VPI&SU, VT or VA Tech are not recognized names and should not be used.

## WHO TO CONTACT

#### STRATEGIC COMMUNICATIONS OFFICE

21 Beamer Way

Room 460, Jamerson Athletic Center Blacksburg, Va. 24061

Office: (540) 231-6726 • Fax: (540) 231-6984

#### **Virginia Tech Football Contacts**

Requests for Coaches, Players Associate AD, Strategic Communications

540.231.9965 | morisvt@vt.edu

Requests for Credentials

Associate Dir., Strategic Communications Marc Mullen

540.231.1894 | marcm@vt.edu

Assistant Dir., Strategic Communications 540.231.3387 | lpeter@vt.edu

Requests for Photographs Director, Photography and Design Dave Knachel 540.231.1838 | dknachel@vt.edu

Requests for Virginia Tech Radio Assistant Director of Broadcast Services Andrew Allegretta 540.961.7604 ext. 5 andrew.allegretta@img.com

## VIRGINIA TECH FOOTBALL SOCIAL MEDIA



#### **FACEBOOK**

facebook.com/hokiesports



#### **TWITTER**

@VT Football



## **INSTAGRAM**

vthokiefootball



### **SNAPCHAT**

**HokieSports**