AMERICA'S LONGEST ACTIVE BOWL STREAK - 24 STRAIGHT | 11 CONFERENCE TITLES - 4 ACC TITLES | HOME OF THE #LPD - 769.0 SACKS & 354 INTS LEAD FBS SINCE 1996 | 100% GRADUATION RATE OF SENIORS SINCE 2012



VT CONTINUES COASTAL TRIP AT DUKE

- No. 23 VT takes to the road for the fourth time in five games as the Hokies visit Duke (11/5).
- Tech has won five of its last six contests and is coming off a 39-36 win at Pitt (10/27).
- The Hokies are 10-2 in ACC play against Duke, including a 5-0 mark at Wallace Wade Stadium.
- Tech is 19-2 all-time in ACC games in the state of North Carolina, including three ACC title games.
- VT sits atop the ACC Coastal race at 4-1 and already owns a win over 4-1 North Carolina.
- Duke is coming off a 38-35 loss at GT (10/29).
- The Hokies are seeking to register three consecutive games with 500+ net yards of total offense for the first time in team history.
- Duke is 0-4 in ACC play and has been outscored by a 77-120 margin in those games. The Blue Devils have lost four of their last five ACC games but won a four-OT, 45-43 thriller last season at VT (10/24/15).

QB JEROD EVANS ON RECORD PACE

 QB Jerod Evans is coming off a season-high 406yard performance at Pitt (10/27). He is on pace to throw 34 TDs over 13 games in 2016.

VT RECORD BOOK - TD PASSES. SEASON

TDs	Player	Year	Rate	YPG
24	Tyrod Taylor	2010	154.8	195.9
22	Maurice Deshazo	1993	157.5	189.1
21	Bryan Randall	2004	134.5	174.2
21	Jerod Evans	2016	166.0	251.4

- His 2,461 yards of total offense already rank as the 11th-best seasonal total in VT history. He's on pace for 3,999 yards over 13 games. The current mark of 3,500 yards was set by QB Tyrod Taylor in 2011.
- Evans is the second-leading rusher on the squad with 450 net yards, just five yards behind RB Travon McMillian (455).
- He is on pace to finish the season with 731 rushing yards, which would be the second-highest seasonal mark by a Hokies' QB over the past 20 seasons behind Taylor (738 in 2008).
- Dating back to 1996, Evans could join Taylor, Michael Vick, Logan Thomas and Bryan Randall as the only QBs in Tech history to produce a 500-yard rushing season over that span.
- He ranks fourth among P5 QBs with 251.4 rating.

P5 LEADERS - PASS EFFICIENCY

Rating	Player	Team	YPG
195.8	Baker Mayfield	Oklahoma	323.0
195.6	Jake Browning	Washington	236.9
173.1	Sam Darnold	USC	195.6
166.0	Jerod Evans	Virginia Tech	251.4
162.2	Justin Herbert	Oregon	249.0

#24STRAIGHT BOWL BERTHS

- Virginia Tech is bowl eligible for the 24th consecutive season, the longest active streak recognized by the NCAA.
- Duke owns 12 all-time bowl berths, including four straight under David Cutcliffe. Last season's 44-41 Pinstripe Bowl victory for the Blue Devils was Duke's first bowl win since a 7-6 win vs. Arkansas in the 1961 Cotton Bowl.

VT'S OFFENSIVE OPPULENCE IN 2016

 After eight games, the Hokies are on pace for one of their most productive seasons in team history. Here's a look at where Tech's current numbers would project and rank in the record book through 13 games.

8-GAME STATS, 13-GAME PROJECTIONS

Stat	8 Gms	13 GMs	Projection	Current Record
Total Off.	3,601	5,915	1st	5,782 in 2011
Pass TDs	22	41	1st	24 - three times
Pass YPG	258.5	258.5	1st	236.2 in 2013
TD %	8.9	8.9	1st	7.5 in 2004
INT %	8.0	0.8	1st	1.5 in 2010
Points	290	471	2nd	474 in 2010
YPG	450.1	450.1	2nd	451.8 in 1999
Pass Eff	159.1	159.1	2nd	165.9 in 1999
Off, TDs	33	53	3rd	55 in 2000

KEY STATS ON HOKIES, BLUE DEVILS

- The Hokies are 39-3 (.929) in ACC play when scoring 30+points, including a 20-1 (.952) mark on the road.
- VT has averaged 41.5 ppg in its six wins in 2016, scoring 30+ points in all those contests.
- Duke is 5-17 at home under David Cutcliffe when permitting 30+ points, including four straight losses.
- VT is outscoring opponents 67-16 in the first quarter and has shut out five teams in the opening quarter. Duke was outscored 14-0 at GT (10/29) and trailed 28-7 at half.
- VT is outscoring opponents 122-59 in the second half, while Duke has been outscored 111-101 in the second half.
- Duke has outscored its opponents by a slim 196-191 margin in 2016 (24.5-23.9 ppg).

GOT BUCKY?

- TE Bucky Hodges is averaging 96.7 ypg over his last three contests, catching 18 passes for 290 yards and three TDs.
- Hodges had a career-high 145 yards at Pitt (10/27). He got his first career 100-yard game with five catches for 101 yards and a personal-best three TDs vs. Duke (10/24/15).
- VT had three 100-yard receivers in a game for the first time in team history at Pitt (10/27) as WRs Isaiah Ford (143) and Cam Phillips (109) also hit triple digits.
- Ford's 23 career TD catches are a VT record and the most of any active ACC player. Hodges (18) is third.

ACTIVE ACC LEADERS - CAREER TD RECS.

TDs	Player	Team	Recs	Yds
23	Isaiah Ford	Virginia Tech	177	2,521
20	Mack Hollins	UNC	81	1,667
18	Bucky Hodges	Virginia Tech	116	1,524

MORE SIZZLING STATS ON QB JEROD EVANS

- Among P5 QBs with at least 20 TD passes, QB Jerod Evans owns the best TD/INT (10.5). His 9.3 TD pct. ranks fifth among P5 passers.
- Louisville's Lamar Jackson (16.0) is the only ACC passer averaging more yards per completion than Evans (14.3), while only Jackson (22) and Clemson's Deshaun Watson (22) own more TD passes.

POWER FIVE LEADERS - TD/INT RATIO

Ratio 10.5	Player Jerod Evans	Team Virginia Tech	TDs 21	INTs 2
9.3	Jake Browning	Washington	28	3
9.0	Mitch Trubisky	UNC	18	2
*Minimum 9	On The			

POWER FIVE LEADERS - TD PERCENTAGE

TD %	Player	Team	TDs	Atts
14.6	Jake Browning	Washington	28	192
12.0	Baker Mayfield	Oklahoma	27	237
10.3	Sam Darnold	USC	18	175
9.9	Justin Herbert	Oregon	12	121
9.3	Jerod Evans	Virginia Tech	21	226

THE #LPD LIVES HERE

• VT, Michigan and Florida are the only three Power Flve defenses that rank in the top five in third down pct. and completion pct.

P5 LEADERS - THIRD-DOWN & COMP. PCT.

Pct.	Team	Con/Att	Comp	Pct. & P5	Rank
15.5	Michigan	16/103	41.7	80-192	2nd
25.2	Virginia Tech	30/119	48.4	125-258	5th
27.8	Florida	27/97	39.3	68-173	1st
28.2	Louisville	33/117	53.1	137-258	14th
29.0	Wisconsin	31/107	54.1	132-244	18th

- Virginia Tech ranks sixth in the P5 in first downs allowed (121) and is 10th in opponent passer rating (107.8).
- In the ACC, only Clemson at 0.42 (5 TDs/12 INTs) owns a better defensive TD/INT ratio than VT at 1.00 (10 TDs/10 INTs), while only Duke (105) has allowed fewer completions than VT (125).

HOTTEST HOKIES INDIVIDUAL NOTES

- K Joey Slye leads ACC kickers in made FGs (16) and PPG (10.0). Only QB Lamar Jackson (96) has more total points (80).
- WR Isaiah Ford is tied for third in the ACC in YPG (81.0) and receptions per game (5.8).
- CB Greg Stroman is tied for the ACC lead with 11 PDs, while LB Tremaine Edmunds (12.0) is tied for third in TFLs. Stroman and S Terrell Edmunds are tied for fifth in the ACC with three INTs.

TURNOVERS COULD BE KEY

- VT is tied for third in the ACC at +2 (16 takes/14 gives) in turnover differential, while Duke is last at -5 (16 takes/21 gives).
- Tech is +7 (14 takes/7 gives) in its six victories and -5 (2 takes/7 gives) in its two losses. Duke is +1 (8 takes/7 gives) in its three wins and -6 (14 gives/8 gives) in its five losses.

MOST ACC CHAMPIONSHIPS SINCE 2004

VIRGINIA TECH

FLORIDA STATE



CLEMSON





VIRGINIA TECH FOOTBALL CONFERENCE CHAMPIONSHIPS

Year	Record	Conference	Coach
1909	6-1	South Atlantic	Branch Bocock
1916	7-2	South Atlantic	Jack Ingersoll
1918	7-0	South Atlantic	Charles Bernier
1963	8-2	Southern	Jerry Claiborne
1995	10-2	Big East	Frank Beamer
1996	10-2	Big East	Frank Beamer
1999	11-1	Big East	Frank Beamer
2004	10-3	ACC	Frank Beamer
2007	11-3	ACC	Frank Beamer
2008	10-4	ACC	Frank Beamer
2010	11-3	ACC	Frank Beamer











#24 STRAIGHT

**As recognized by the NCAA*

TOP 5 ALL-TIME LONGEST BOWL STREAKS

	School	Seasons	Started	Ended
1.	Nebraska	35	1969	2003
2.	Michigan	33	1975	2007
3.	Alabama	25	1959	1983
4.	Virginia Tech	24^	1993	present
	Florida State	24	1982	2005*

^{^ -} Eligible for a 24th this season





^{* -} Streak snapped due to bowl appearance vacated by NCAA

BROADCAST INFORMATION

Television	ESPNU
play-by-play	Clay Matvick
analyst	ousty Dvoracek
sideline	none
National Radio - SiriusXN	/I Channels
Sirius	Channel 132
XM	Channel 193
Internet (Tech)	Channel 969
Local Radio Virginia Te	ch IMG Sports
play-by-play	Jon Laaser
analyst	Mike Burnop
sidelineAnd	drew Allegretta
local station	105.3 FM
Digital Hokies	s Xtra & TuneIn
(VTfeed; free on dow	nloaded apps)

ACC STANDINGS

through Oct. 30

COASTAL	Conf.	Overall
Virginia Tech	4-1	6-2
North Carolina	4-1	6-2
Pittsburgh	2-2	5-3
Georgia Tech	2-3	5-3
Miami	1-3	4-4
Virginia	1-3	2-6
Duke	0-4	3-5

ATLANTIC	Conf.	Overall
Clemson	5-0	8-0
Louisville	5-1	7-1
Wake Forest	2-2	5-3
Syracuse	2-2	4-4
Florida State	2-3	5-3
NC State	1-3	4-4
Boston College	1-4	4-4

ACC SCHEDULE

Week 10

Saturday, Nov. 5

Louisville (7-1, 5-1) at Boston College (4-4, 1-4) Georgia Tech (5-3, 2-3) at UNC (6-2, 4-1) Pittsburgh (5-3, 2-2) at Miami (4-4, 1-3) Virginia (2-6, 1-3) at Wake Forest (5-3, 2-2) Syracuse (4-4, 2-2) at Clemson (7-0, 4-0) Virginia Tech (6-2, 4-1) at Duke (3-5, 0-4) Florida State (5-3, 2-3) at NC State (4-4, 1-3)

Non-conference Opponents

Liberty (5-3) vs. Presbyterian College (2-5) Tennessee (5-3) vs. Tennessee Tech (3-5) East Carolina (3-5) at Tulsa (6-2) Notre Dame (3-5) vs. Navy (5-2)

TODAY'S COACHING MATCHUP

Virginia Tech	School	Duke
	Coach	
Murray State (1999)	Alma Mater	Rhode Island (1990)
6-2 (First Season)	Record at School	51-58 (Ninth Season)
32-25 (Fifth Season)	Overall Record	95-87 (15th Season)
0-2	Record vs. Opponent	2-6
0-2	Record vs. Coach	2-0

TECH VS. DUKE

See page 11 for last meeting recap

Games Played - in the series: 23			Series Started: 1937	/
Overall Record: 14-9			Home: 7-2	Away: 6-2
	Last 10 meetings: 8	-2 (below)	Neutral: 1-5	* ACC: 10-2
	Date	Ranked VT/Opp	Location	Score
	Sat., Oct 24, 2015	- / 23	Blacksburg, Va. *	L (4OT), 43-45
	Sat., Nov 15, 2014	- / 19	Durham, N.C. *	W, 17-16
	Sat., Oct 26, 2013	16 / -	Blacksburg, Va. *	L, 10-13
	Sat., Oct 13, 2012	-/-	Blacksburg, Va. *	W, 41-20
	Sat., Oct 29, 2011	15 / -	Durham, N.C. *	W, 14-10
	Sat., Oct 23, 2010	23 / -	Blacksburg, Va. *	W, 44-7
	Sat., Oct 3, 2009	6 / -	Durham, N.C. *	W, 34-26
	Sat., Nov 22, 2008	-/-	Blacksburg, Va. *	W, 14-3
	Sat., Oct 13, 2007	12 / -	Durham, N.C. *	W, 43-14
	Sat., Sep 16, 2006	14/-	Blacksburg, Va. *	W, 36-0
			<u>Tech</u>	Opponent
	Total Points (Averag	ge)	532 (23)	439 (19)
	Most Points Scored	İ	48 (1969)	55 (1951)
	Fewest Points Scor	ed	0 (1948)	0 (2006)
	Shutouts By		3 (2006)	3 (1948)
	Largest Margin of V	ictory	45 (2005)	49 (1951)
	Smallest Margin of	Victory	1 (2014)	2 (2015)

Tech's Top performances - last 10 matchups

Completions: 24, Brendan Motley (2015)
Rush Atts: 29, Travon McMillian (2015)
Receptions: 9, Isaiah Ford (2015)
Rackles: 14, Cody Grimm (2009)
INTs: 2 (2x), last Victor Harris (2008)

Pass Yards: 327, Tyrod Taylor (2009)
Rush Yards: 183, J.C. Coleman (2012)
Rec. Yards: 144 (2x), last Marcus Davis (2012)
Sacks: 3, Kenny Younger (2006)
BrUps: 3, Kyle Fuller (2011)

TODAY IN TECH FOOTBALL HISTORY

Games Played - on this date, Nov. 5: 17					
Overall Record: 8-8-1		Home: 1-3	Away: 5-3		
Last 10 times: 4-5-1 (b	elow)	Neutral: 2-2-1	ACC: 0-1		
Date	Tech Rank	Opponent	Score		
Thursday, 2009	22	at East Carolina	W, 16-3		
Saturday, 2005	3	#5 Miami *	L, 7-27		
Saturday, 1988	-	at Louisville	L, 3-13		
Saturday, 1983	-	at Tulane	W, 26-10		
Saturday, 1977	-	#15 Florida State	L, 21-23		
Saturday, 1966	-	at Wake Forest	W, 11-0		
Saturday, 1960	-	Davidson	L, 7-9		
Saturday, 1955	-	vs. Clemson	L, 16-21		
Friday, 1954	18	at George Washingto	on W, 20-13		
Saturday, 1949	-	vs. Washington & Lee	T, 6-6		
		<u>Tech</u>	Opponent		
Total Points (Average))	265 (16)	153 (9)		
Most Points Scored		54 (1921)	27 (2005)		
Fewest Points Scored		0 (198)	0 (1966)		
Shutouts By		4 (1966)	2 (1938)		

Largest Margin of Victory

Smallest Margin of Victory

47 (1921)

7 (1954)

20 (2005)

2 (1977)

JUSTIN FUENTE ** @CoachFuente

HEAD COACH



THE FUENTE FILE

Coaching Exp.: 16th season, 1st at Tech
Head Coach:5th season, 1st at Tech
Record at Memphis: 26-23
Record at Tech: 6-2
Overall Record: 32-25
Hometown:Tulsa, Oklahoma
High School:Union (1995)
College: Murray State (1999)
Playing Exp: Oklahoma (1995-96)
Murray State (1997-98)
Family:Wife - Jenny
Daughters - Cecilia, Caroline, Charlotte

COACHING HISTORY

1	Year	School	Position
2	2016	Virginia Tech	Head Coach
2	2012-15	Memphis	Head Coach
2	2009-11	TCU	Co-Offensive
			Coordinator/QBs
2	2007-08	TCU	Running Backs
2	2004-06	Illinois State	Offensive
			Coordinator/QBs
2	2001-03	Illinois State	Quarterbacks

BOWL GAMES/PLAYOFF COACHED (8 GAMES)

OUAUII	LD (U UAN	II L U)
2015	Birmingham*	Memphis
2014	Miami Beach	Memphis
2011	Poinsettia	TCU
2010	Rose	TCU
2009	Fiesta	TCU
2008	Poinsettia	TCU
2007	Texas	TCU
2006	FCS Playoffs	Illinois St.

*Joined VT prior to bowl game

PLAYING HIGHLIGHTS

- Was recruited to the University of Oklahoma by Howard Schnellenberger and played two seasons for the Sooners.
- Saw duty in 20 games at OU and led the Sooners to a 30-27 upset in win overtime against No. 25 Texas in the Red River Shootout (10/12/96) in the inaugural Big 12 contest between the two longtime rivals. Also set an OU freshman record with 11 TD passes that season.
- Transferred to Murray State, the same school that Frank Beamer coached prior accepting the Virginia Tech job in 1987.
- Set 11 schools records during his two-year career at Murray State, completing 458 of 794 passes (57.7%) for 6,372 yards with 50 touchdowns and 20 interceptions, good for a 140.8 rating. Also scored two rushing TDs and had a 15-yard reception.
- Posted a career-high 553 yards at Southern Illinois (9/11/99) and threw for 470 yards and five TDs in his final game against Kentucky Wesleyan (11/20/99), leading the Racers to a 53-0 victory.
- Named the 1999 Ohio Valley Conference Offensive Player of the Year and was a finalist for the Walter Payton Award.
- Played professionally for the Arena Football League's Oklahoma Wranglers before embarking on his coaching career.

PROMINENT QB PUPILS

Paxton Lynch (Memphis)
D1-2016 (26th overall) – Denver
Completed 555 of 856 (64.8%) of his
passes for 6,807 yards with 50 TDs and 13
INTs in 2014-15.

Andy Dalton (TCU) D2-2011 (35th overall) - Cincinnati

Two-time Pro Bowler completed 63.8 percent (408 of 639) of his passes for 5,613 yards with 50 TDs and 14 INTs at TCU (2009-10). In 77 career NFL regular season starts, entering 2016, has thrown for 18,008 yards with 124 TDs and 73 INTs, leading the Bengals to five straight playoff berths.

Casey Pachall (TCU)

Completed 66.5 percent of his throws (228 of 343) with 25 TDs and seven INTs in 2011.



THE MEMPHIS TURNARNUND

- Compiled a 19-6 record in his final two seasons at Memphis, guiding the Tigers to back-to-back bowl berths after inheriting a program that went 5-31 in three years before his arrival.
- Unanimous selection as 2014 American Athletic Conference Coach of the Year when he led Memphis to its first conference title since 1971.
- Guided Memphis to a 15-game winning streak that included a 37-24 win over No. 13 Ole Miss (10/17/15).
- The Tigers concluded a 10-3 season in 2014 with a 55-48 double-OT triumph over BYU in the Miami Beach Bowl, the first 10-win season for the Tigers since 1938.

- Memphis posted a 9-3 regular season mark in 2015, capped by a 63-0 win vs. SMU in Fuente's finale as the Tigers' head coach.
- Fuente's final game as Memphis head coach was a 63-0 win vs. SMU (11/28/15). QB Paxton Lynch tied an FBS record with seven touchdown passes in the first half of that game. Lynch threw for a school-record 28 TD passes on the 2015 season.
- Memphis outscored its opponents by an average margin of 20.7 points per game during a run of 15 consecutive wins from 2014-15, scoring 652 points (43.5 ppg), while allowing only 341 (22.7 ppg).
- Memphis scored 471 points in 2014,

- shattering the old school record of 430 points set in 2004, while allowing a mere 19.5 points per game, a figure that ranked 11th among FBS squads.
- The Tigers went +11 (31 takeaways/20 giveaways) in the turnover column in 2014, finishing the campaign ranked in both the AP Top 25 and in the USA Today/Amway Coaches Polls, a first in school history.
- Fuente's squad led Conference USA in total defense in league games in 2012, giving up just 331.6 ypg.
- The Tigers also excelled on special teams under Fuente as Tom Hornsey won the 2013 Ray Guy Award as the nation's top collegiate punter.

YOUNGEST POWER FIVE COACHES

• Tech head coach Justin Fuente is the currently the youngest coach in the ACC by four years over NC State's Dave Doeren and the youngest by 10 years in the Coastal (UVa's Bronco Mendenhall).

Below is where he stacks up among Power 5 coaches.

	Coach	School	Age
1.	Matt Campbell	Iowa State	36
2.	Kliff Kingsbury	Texas Tech	37
3.	D.J. Durkin	Maryland	38
4.	Barry Odom	Missouri	39
5.	Justin Fuente	Virginia Tech	40

FACING NEW FOES

- Fuente faced 32 head coaches, 27 schools and coached in 13 different states during his four season at Memphis.
- This season, he adds nine new coaches, while facing three old ones. Entering the year, he was 1-0 against Syracuse's Dino Babers (Bowling Green) and Virginia's Bronco Mendenhall (BYU). Duke's David Cutcliffe had beaten Fuente in two prior meetings. He is now 1-1 versus Babers after the loss at Syracuse (10/15).
- Fuente adds 10 new schools to the list of programs faced, but will face Duke (0-2) for a third time and East Carolina for the second time. He is now 1-1 against ECU after this year's win (9/24).
- Fuente adds three new states to those where he's coached a game adding New York (Syracuse) and Indiana (Notre Dame) this year. The season opener against Liberty marked Fuente's first game coached in the state of Virginia.

FUENTE VS. SCHOOLS

	Virgin	ia Tech	Men	nphis	Ove	erall
Opponent	W-L	PCT	W-L	PCT	W-L	PCT
Arkansas State			1-1	.500	1-1	.500
Austin Peay			1-0	1.000	1-0	1.000
Boston College	1-0	1.000			1-0	1.000
Bowling Green			1-0	1.000	1-0	1.000
BYU			1-0	1.000	1-0	1.000
Cincinnati			2-1	.667	2-1	.667
Connecticut			1-1	.500	1-1	.500
Duke			0-2	.000	0-2	.000
East Carolina	1-0	1.000	0-1	.000	1-1	.500
Georgia Tech						
Houston			0-3	.000	0-3	.000
Kansas			1-0	1.000	1-0	1.000
Liberty	1-0	1.000			1-0	1.000
Louisville			0-1	.000	0-1	.000
Marshall			0-1	.000	0-1	.000
Miami (Fla.)	1-0	1.000			1-0	1.000
Middle Tennessee			1-2	.333	1-2	.333
Missouri State			1-0	1.000	1-0	1.000
Navy			0-1	.000	0-1	.000
North Carolina	1-0	1.000			1-0	1.000
Notre Dame						
Ole Miss			1-1	.500	1-1	.500
Pitt	1-0	1.000			1-0	1.000
Rice			1-0	1.000	1-0	1.000
SMU			2-2	.500	2-2	.500
Southern Miss			1-0	1.000	1-0	1.000
Syracuse	0-1	.000			0-1	.000
Temple			1-2	.333	1-2	.333
Tennessee	0-1	.000			0-1	.000
Tennessee Martin			1-1	.500	1-1	.500
Tulane			3-0	1.000	3-0	1.000
Tulsa			2-0	1.000	2-0	1.000
UAB			1-0	1.000	1-0	1.000
UCF			0-2	.000	0-2	.000
USF			3-0	1.000	3-0	1.000
UCLA			0-1	.000	0-1	.000
Virginia						
Totals	6-2	.750	26-23	.531	32-25	.561

FUENTE VS. HEAD COACHES

FUENIE V	J. HEAD GUAL			
Head Coach	School (s)	W	L	Pct.
Addazio, Steve	Boston College	1	0	1.000
Babers, Dino	Syracuse/Bowling Green*		1	.500
Bailiff, David	Rice*	1	0	1.000
Blankenship, Bill	Tulsa*	1	0	1.000
Beaty, Dave	Kansas*	1	0	1.000
Cannon, Kirby	Austin Peay*	1	0	1.000
Cutcliffe, David	Duke*	0	2	.000
Diaco, Bob	Connecticut*	1	0	1.000
Fedora, Larry	North Carolina	1	0	1.000
Freeze, Hugh	Ole Miss*	1	1	.500
Gil, Turner	Liberty	1	0	1.000
Harsin, Bryan	Arkansas State*	1	0	1.000
Herman, Tom	Houston*	0	1	.000
Holliday, John	Marshall*	0	1	.000
Johnson, Curtis	Tulane*	3	0	1.000
Johnson, Ellis	Southern Miss*	1	0	1.000
Johnson, Paul	Georgia Tech	0	0	
Jones, Butch	Tennessee	0	1	.000
Jones, June	SMU*	1	2	.333
Kelly, Brian	Notre Dame	0	0	
Levine, Tony	Houston*	Ō	2	.000
Malzahn, Gus	Arkansas State*	0	1	.000
McGee, Garrick	UAB*	1	0	1.000
McNeill, Ruffin	East Carolina*	0	1	.000
Mendenhall, Bronco	Virginia/BYU*	1	0	1.000
Montgomery, Philip	Tulsa*	i	Ö	1.000
Montgomery, Scottie		1	0	1.000
Mora, Him	UCLA*	Ö	1	.000
Morris, Chad	SMU*	1	Ö	1.000
Narduzzi, Pat	Pitt	1	0	1.000
Niumatalolo, Ken	Navy*	Ö	1	.000
O'Leary, George	UCF*	0	2	.000
Petrino, Bobby	Louisville*	0	1	.000
Richt, Mark	Miami	1	Ó	1.000
Rhule, Matt	Temple*	1	2	.333
Simpson, Jason	Tenn. Martin*	1	1	.500
	Missouri State*	1	0	1.000
Steckel, Dave		1	2	.333
Stockstill, Rick	Middle Tenn.* USF*	3	0	
Taggart, Willie				1.000
Tuberville, Tommy	Cincinnati*	2	1	.667
Weist, T.J.	Connecticut*	0	1	.000
At Memphis* - Four se		26	23	.531
At Tech - First season (6	2	.750
Overall - Five seasons	(2012-pres.)	32	25	.561

FUENTE IN THE STATE OF

TOERTE IN THE STATE OF							
	Virginia Tech		Men	Memphis		Overall	
Opponent	W-L	PCT	W-L	PCT	W-L	PCT	
Alabama			1-0	1.000	1-0	1.000	
Arkansas			0-1	.000	0-1	.000	
California			0-1	.000	0-1	.000	
Connecticut			0-1	.000	0-1	.000	
Florida			3-0	1.000	3-0	1.000	
Indiana							
Kansas			1-0	1.000	1-0	1.000	
Kentucky			0-1	.000	0-1	.000	
Louisiana			1-0	1.000	1-0	1.000	
Mississippi			0-1	.000	0-1	.000	
New York	0-1	.000			0-1	.000	
North Carolina	1-0	1.000	0-2	.000	1-2	.333	
Ohio			2-0	1.000	2-0	1.000	
Oklahoma			1-0	1.000	1-0	1.000	
Pennsylvania	1-0	1.000	1-1	.500	2-1	.667	
Tennessee	0-1	.500	15-11	.577	15-12	.556	
Texas			1-3	.250	1-3	.250	
Virginia	4-0	1.000			4-0	1.000	
West Virginia			0-1	.000	0-1	.000	
Totals	6-2	.750	26-23	.531	32-25	.561	

CAREER/ACTIVE STARTS CHART

	<u>2016</u>	Streak	Career
Chung, K.	2	-	3
Conte, A.	8	21	31
Evans, J.	8	8	8
Ford, I.	8	12	31
Gallo, E.	6	5	19
Hodges, B.	8	23	31
McLaughlin, J.	8	21	43
McMillian, T.	5	2	12
Motley, B.	-	-	6
Nijman, Y.	8	8	8
Peoples, S.	5	-	5
Pettit, C.	2	-	2
Phillips, C.	8	8	27
Rogers, S.	6	1	19
Teller, W.	6	6	24
Williams, M.	-	-	8

STARTED EVERY GAME IN 2016

Seven Hokies: Conte, Evans, Ford, Hodges, McLaughlin, Nijman, and Phillips.

LONGEST ACTIVE STREAKS

Hodges	23
Conte	21
McLaughlin	21

TIGHT END CHARTS

Top four tights ends in school history

	Rec.	<u>TDs</u>	Yards
Bucky Hodges (2013-)	116	18	1,524
Mike Burnop (1970-72)	90	5	1,141
Steve Johnson (1984-87)	84	8	1,058
Ken Barefoot (1965-67)	68	8	752

ACC Career TD Receptions list

Name, School	Years	TDs
1. Heath Miller, UVA	2002-04	20
2. Bucky Hodges, VT	2013-	18
3. Nick O'Leary, FSU	2011-14	17
4. Jordan Leggett, CU	2013-	15
5. Three tied at		12

THE OFFENSE

Hokies' offensive production, 450+ yards in six of first eight games

- In eight games this season, Tech has turned in at least 450 yards of total offense in six of them including back-to-back games with at least 500 523 vs. Miami (10/20/16) and 556 at Pittsburgh (10/27)- and has 3,601 total yards of offense.
- The last season Tech compiled at least 450 yards of total offense in five of the first seven games was 1993, but no team had ever gone over 450 in six of the first eight.
- That 1993 squad, though, had the most total yards through the first eight games with 3,734, while the team that set the school record for total offense for a season was the 2011 program and had 3,416 through eight games.
- Currently, Tech is averaging 450.1 yards per game, and only three times did a team average 425.0 ypg or better 1999 (451.8), 1993 (444.1) and 2000 (426.4) but aren't in the top six for total yards because of no league title games and bowl game stats didn't count.

Tech rushes and passes its way to wins over Miami and at Pittsburgh

- The 523 total yards of offense vs. Miami (10/20) included 251 yards on the ground the ninth-best rushing attack for the Hokies in an ACC game. The last time they had more than 250 on the ground vs. an ACC team was 269 against Duke (10/13/12).
- The offense also had 272 passing yards, marking the 49th time in the last 30 years, and the third time this season, the team has had at least 200 yards of both rushing and passing. The Hokies are 44-5 in such games and have won 26 straight.
- Tech improved to 51-8 since joining the ACC when rushing for 150 or more yards with their 150 at Pittsburgh (10/27), to go along with 406 passing yards for a total of 556 yards.
- It was only the second time in the last 30 seasons that Tech passed for 400 or more yards in a game 504 in an overtime loss at Syracuse (11/9/02).

Evans turns in one of top Tech QB performances at Pittsburgh

- QB Jerod Evans finished the game at Pittsburgh (10/27) with 406 passing yards and 33 net rushing yards for 439 total yards offense, the most ever for a Tech QB (passing and total yards) in an ACC game and the third best mark ever. The top ACC game prior was Logan Thomas at Boston College (11/2/13), who had 391 passing yards and 429 total yards.
- The top two marks ever for a Hokies' QB were by Don Strock vs. Houston (10/7/72) as he passed for 527 yards and had 516 total yards and Bryan Randall at Syracuse (11/9/02) in a three-overtime contest. Randall had 504 passing yards and 495 total yards.

Tech used running game in rain for victory at UNC

- The Hokies rushed for 189 yards in the 34-3 win at UNC (10/8) on 66 rushing attempts. That was the third-most rushing attempts by the team in the past 30 years. The most was 72 at Pittsburgh (9/11/93) followed by 71 at Cincinnati (10/15/88) which were both victories.
- Ironically, over the past 10 seasons, the most rushing attempts was 57, done twice, in wins at North Carolina (10/4/14) and vs. Virginia (11/24/12).
- Since 1987, the Hokies have had more than 60 rushing attempts just 15 times and are 14-1 in those games, while those 66 rushes helped Tech control the clock. They held the ball for 39:59 in the game, the third best mark over the past 30 seasons 41:26 vs. Wake Forest (10/16/10) and 41:03 at North Carolina (10/4/14).

Hodges moving up the charts for tight ends

- TE Bucky Hodges holds several Tech records for TEs (see chart on left) as he passed Tech Hall of Famer and color analyst for Tech's radio broadcast Mike Burnop for the top spot in receptions and yards this year, while reaching the TD mark early last season.
- For career numbers in the conference, Hodges currently sits in the number two slot for touchdowns (*chart left*) and has started moving up the top 10 in receptions and yards.
- He is fifth on the ACC's TE receptions list, with NC State's George Bryan, 126
 (2008-11) next on the list and he's seventh on the receiving yards list, with UVA's Bruce
 McGonnigal, 1,556 (1987-90) and FSU's Nick O'Leary, 1,591 (2011-14) within reach today.

2016 Starters Game By Game											
Opponent	QB	RB	RB	WR	WR	TE	LT	LG	С	RG	RT
Liberty	Evans	Rogers	Peoples	Ford	Phillips	Hodges	Nijman	Pettit	Gallo	Conte	McLaughlin
Tennessee	Evans	Rogers	McMillian	Ford	Phillips	Hodges	Nijman	Pettit	Chung	Conte	McLaughlin
B. College	Evans	Rogers	McMillian	Ford	Phillips	Hodges	Nijman	Teller	Chung	Conte	McLaughlin
E. Carolina	Evans	Peoples	McMillian	Ford	Phillips	Hodges	Nijman	Teller	Gallo	Conte	McLaughlin
N. Carolina	Evans	Rogers	Peoples	Ford	Phillips	Hodges	Nijman	Teller	Gallo	Conte	McLaughlin
Syracuse	Evans	Rogers	Peoples	Ford	Phillips	Hodges	Nijman	Teller	Gallo	Conte	McLaughlin
Miami	Evans	McMillian	Peoples	Ford	Phillips	Hodges	Nijman	Teller	Gallo	Conte	McLaughlin
Pitt	Evans	McMillian	Rogers	Ford	Phillips	Hodges	Nijman	Teller	Gallo	Conte	McLaughlin
Duke											_
G. Tech											
Notre Dame											

Virginia

Tech Career TD Receptions list						
Na	me	Years	TDs			
1.	Isaiah Ford	2014-	23			
2.	Antonio Freeman	1991-94	22			
3.	Bucky Hodges	2014-	18			
	Jarrett Boykin	2008-11	18			
	Ricky Scales	1972-74	18			
	Andre Davis	1998-01	18			
7.	Josh Morgan	2004-07	16			

Tech Career Receiving vards list

Н		Garoor Roccitii	ig jaias	
	Nar	ne	Years	Yards
	1.	Jarrett Boykin	2008-11	2,884
	2.	Danny Coale	2008-11	2,658
	3.	Isaiah Ford	2014-	2,521
	4.	Ricky Scales	1972-74	2,272
	5.	Antonio Freeman	1991-94	2,200
	10.	Eddie Royal	2004-07	1,778
	11.	Cam Phillips	2014-	1,594
	12.	Myron Richardson	1986-89	1,541
	13.	Bucky Hodges	2014-	1,524
	14.	Bryan Still	1992-95	1,458

Tech Career Receptions list

reen Gareer Receptions hat								
Nar	ne	Years	Rec.					
1	Jarrett Boykin	2008-11	184					
2.	Isaiah Ford	2014-	177					
3.	Danny Coale	2008-11	165					
4.	Ernest Wilford	2000-03	126					
5.	Cam Phillips	2014-	122					
	Josh Morgan	2004-07	122					
7.	Antonio Freeman	1991-94	120					
8.	Eddie Royal	2004-07	119					
9.	Bucky Hodges	2014-	110					
10.	Ricky Scales	1972-74	113					

Ford sets season records, school records, knocking on career's door

- WR Isaiah Ford did a lot at Tech through his first two seasons. Just a sample, Ford became the fastest player at Tech to reach 10 career TD receptions (19 games), fastest player to 1,000 career receiving yards (17 games) and fastest player to 100 career receptions (22 games).
- After setting single-season records last year in receptions (75), yards (1,164) and TDs (11), Ford is quickly climbing the charts on those three career charts (see left).
- Ford had caught at least TWO passes in every game of his career (30), which was a school record previously held by Danny Coale (22, from 10/16/10 to 1/3/12). The record for catching at least one pass was held by Ernest Wilford (8/25/02 to 12/26/03) at 27 straight games, before Ford broke that record as well.
- However, his streak ended when he was held without a catch at UNC (10/8), the first time in his career.
- · Ford also holds school records for consecutive games with a receiving touchdown (5) and consecutive 100-yard receiving games.

Phillips, Hodges gives Hokies three career 1.000-vard receivers

- WR Cam Phillips and TE Bucky Hodges are also climbing in Tech's history books.
- Before last year, no Hokie had ever caught more than 70 career passes before his junior season and only three had ever gone over 1,000 career receiving yards. However, Ford,

Phillips and Hodges all eclipsed those milestones during the 2015 season.

 The 2016 season marked the first time in school history that three players entered the year with more than 1,000 career receiving yards. During the 2007 season a total of four Hokies ended the year with 1,000-plus yards, the only other time Tech had three-plus 1,000yard receivers on the same field.

Seven Hokies register their first career reception this season

- · Coming into the season, not one other WR on Tech's roster other than Phillips and Ford - had a reception to his name, or even played in a game.
- WRs C.J. Carroll, Henri Murphy and Devin Wilson each notched their first collegiate catches in the game against Liberty, with Carroll getting two. RB Shai McKenzie also had his first two career pass catches in the opener for 11 yards.
- Since the opener, WRs Jaylen Bradshaw and Divine Deablo, RB Steven Peoples and TE Chris Cunningham have each notched their first career receptions as well.

Cunningham becoming Red Zone weapon

- TE Chris Cunningham has caught just five passes this season for a total of 43 yards.
- However, three of those receptions have gone for TDs, with his longest TD reception going for 11 yards. His season long is a 13-yard catch vs. ECU (9/24).

Offensive line brought back quartet with experience

- Not since the Hokies returned 93 starts on the offensive line for the start of the 2011 season has Tech seen so much experience coming back up front.
- Led by RT Jonathan McLaughlin, who had 35 career starts entering the season, the Hokies returned 90 career starts, just one of 19 teams in the NCAA with that many. Only North Carolina (131) had more career starts on the OL than the Hokies among ACC teams.
- McLaughlin had started in every game he has played, while offensive lineman Augie Conte returned with 23 career starts. Offensive linemen Wyatt Teller (18), Eric Gallo (13) and Kyle Chung (1) also all owned starting experience for Tech.
- In 2011, Blake DeChristopher (37), Jaymes Brooks (28), Greg Nosal (14) and Andrew Lanier (14), along with Andrew Miller, helped the Hokies to register 186.9 yards rushing per game, 226.1 yards passing per game and allowed just 17 sacks during an 11-3 season.
- October 12, the Foundation for Teamwork announced its midseason Joe Moore Award Honor Roll, which identifies notable performances by offensive line units in games played through October 8 and the Hokies' line was one of 17 recognized.

TOP 21 CONSECUTIVE **SCORING TEAMS**

Virginia Tech has scored in 277 straight games dating back to the 1995 season.

That is now the 10th-longest streak ever in the history of the NCAA by an FBS school & the sixth-longest active streak.

Sch	ool	Years	Games		
1.	Michigan	1984-14	365		
2.	BYU	1975-03	361		
3.	Florida	1988-	355		
4.	TCU	1992-	301		
5.	Air Force	1992-	293		
6.	Texas	1980-04	282		
7.	Tennessee	1994-	280		
	Washington State	1984-08	280		
9.	Ohio State^	1993-	279		
10.	Virginia Tech	1995-	277		
11.	Washington	1981-04	271		
12.	Georgia	1995-	270		
13.	Oregon	1985-07	267		
14.	Nebraska	1996-	266		
15.	Boise State	1997-	246		
16.	Georgia Tech	1997-	245		
17.	Colorado	1988-08	242		
18.	Texas Tech	1997-	241		
19.	Oklahoma	1998-	235		
20.	Kansas State	1996-15	234		
21.	UCLA	1971-92	233		
	Nebraska	1974-91	233		

Bold = active streak ^ = 13 games vacated by NCAA

TEAM RESULTS FOR QBS SINCE 1987

Over the past 30 seasons, the Hokies have seen 20 men start a game at quarterback. Below are their results, ranked by wins.

below are their results, ranked by wins.								
Name	Years	Record	Pct.					
Taylor, Tyrod	2007-10	34-8	.810					
Randall, Bryan	2002-04	26-12	.684					
Thomas, Logan	2011-13	26-14	.650					
Vick, Michael	1999-00	21-1	.955					
Druckenmiller, Jim	1995-96	20-4	.833					
DeShazo, Maurice	1992-94	19-14-1	.586					
Glennon, Sean	2006-08	18-8	.692					
Furrer, Will	1988-91	16-18-1	.486					
Clark, Al	1997-98	12-7	.632					
Vick, Marcus	2005	11-2	.846					
Noel, Grant	2001-02	10-4	.714					
Brewer, Michael	2014-15	11-9	.550					
Evans, Jerod	2016-	6-2	.750					
Sorensen, Nick	1997-98	3-1	.750					
Motley, Brende	n 2015-	3-3	.500					
Young, Cam	1988-89	3-3	.500					
Meyer, Dave	1998-00	2-1	.667					
Chapman, Erik	1987	2-9	.182					
Wooten, Rodd	1989, 91	1-2	.333					
Koel, Treg	1992	0-1	.000					
Totals	244	-123-2	664					

CAREER/ACTIVE STARTS CHART

	2016	Streak	Career
Alexander, A.	-	-	8
Baron, W.	8	8	16
Clark, C.	8	31	34
Edmunds, Te.	8	8	16
Edmunds, Tr.	8	9	10
Ekanem, K.	7	-	33
Facyson, B.	8	8	30
Greene, D.	-	-	1
Hill, T.	1	-	1
Huelskamp, S.	-	-	2
Mihota, V.	8	8	9
Motuapuaka, A.	8	17	23
Reynolds, M.	8	8	9
Shegog, A.	-	-	5
Stroman, G	8	9	14
Walker, R.	2	2	2
Williams, N.	6	-	16

STARTED EVERY GAME IN 2016

Nine Hokies: Baron, Clark, Te. Edmunds, Tr. Edmunds, Facyson, Mihota, Motuapuaka, Reynolds, Stroman,.

LONGEST ACTIVE STREAKS

Clark	31
Motuapuaka	17

DEFENSIVE SCORES

1987 - PRESENT

88 Total TDs scored by the defense 58 pass interceptions last Andrew Motuapuaka (18 yds) vs. Furman (9/12/15)

28 fumble returns last Chuck Clark (20 yds) at Purdue (9/19/15)

2 fumble recoveries last Carl Bradley (in End Zone) at Rutgers (8/30/97)

11 Total safeties registered by the defense last vs. East Carolina (9/24/16)

THE DEFENSE

The Return of #Sacksburg - they pile up against Miami and in Lane

- For the first time in three years and for just the ninth time in the past 30 seasons, the Tech defense produced at least 8.0 sacks in a game in the win over Miami (10/20).
- It was also just the third time in an ACC contest they had 8.0 sacks in a game, with the other two times vs. Pittsburgh (10/12/13) and vs. Duke (9/16/06).
- Ironically, the most sacks the team has notched in a single game over the last 30 seasons was at Pittsburgh (10/30/99), Tech's last win (30-17) in the Steel City before Thursday's 39-36 win (10/27).
- Adding that effort to a 6.0-sack effort against East Carolina (9/24), Tech has recorded 15.0 of its 20.0 sacks this season in Lane Stadium.

Two Hokies get first starts, Baron steps up for injured starters

- For the first time this year in the Miami win (10/20), the Hokies needed to use a different starting 11 due to injuries to DE Ken Ekanem and DT Nigel Williams. RDE Trevon Hill and NT Ricky Walker notched their first career starts for Tech while NT Woody Baron moved over to the DT position for the first time this season and all turned in career performances.
 - Hill had five tackles including 1.5 sacks and Walker added three tackles and a half sack.
- It was the senior Baron, though, that turned a historic performance up front, tying for the most tackles-for-loss (4.5) for a single Hokie player in a single game in the last 30 years with Barry Booker at Virginia (11/24/07).
- He set a career high with six total tackles, while his 24 TFL yards was the sixth most for a player in a single game in the same span.

Defense stingy in first two ACC games

- In Tech's first two ACC games this season, the Hokies' defense turned in four straight halves in ACC play where its opponents had not reached 100 yards of total offense. Against Boston College (9/17), they held the Eagles to 92 yards in the first half and 32 in the second. At UNC (10/8), the Tar Heels had 80 yards in the first half and 51 in the second.
- Tech also picked off two passes and recovered two fumbles in its win at UNC (10/8), and had one of each in the win vs. Boston College (9/17).
 - The Hokies had allowed just three points in its first two ACC games.

Hokies pitch shutout against Boston College

- For the first time since the Hokies' game against Bowling Green (9/22/12), Bud Foster's defense shut out an opponent, when Tech registered the 49-0 victory against Boston College (9/17) in the team's ACC opener at Lane Stadium.
- The shutout, the 31st for Tech in the Foster era, also marked the first blanking of an ACC opponent since the team's 38-0 win at Virginia (11/26/11) and the first home shutout win over an ACC team since a 17-0 win over Virginia (11/25/06).
- The defense helped Tech register a 49-point win, which was the largest by the Hokies in an ACC game since a 45-point win at Duke (45-0, 9/10/05) and a 44-point win at home vs. Georgia Tech (51-7, 9/24/05). It tied the largest ever win in an ACC game at 49 points in the Hokies' 55-6 win over Maryland (11/18/04).

Defense features plenty of experience on the first team

- Led by DE Ken Ekanem (entering season with 26 consecutive starts) and S Chuck Clark (23 straight starts), the defense had a combined 15 Hokies returning that had 142 combined starts under their belts and included 126 for the players listed at first string.
- The Hokies had a total of five players with at least 10-plus starts on the field to start the Liberty game, which included cornerback Brandon Facyson (now 23), linebacker Andrew Motuapuaka (16) and tackle Nigel Williams (11).
 - Tech started the same 11 men through the first six games until the Miami game (10/20).

2016 Starters Game By Game											
Opponent	RDE	NT	DT	LDE	WHIP	MLB	LOLB	RCB	FR	ROV	LCB
Liberty	Ekanem	Baron	Williams	Mihota	Reynolds	Motuapuaka	Tr. Edmunds	Stroman	Clark	Te. Edmunds	Facyson
Tennessee	Ekanem	Baron	Williams	Mihota	Reynolds	Motuapuaka	Tr. Edmunds	Stroman	Clark	Te. Edmunds	Facyson
B. College	Ekanem	Baron	Williams	Mihota	Reynolds	Motuapuaka	Tr. Edmunds	Stroman	Clark	Te. Edmunds	Facyson
E. Carolina	Ekanem	Baron	Williams	Mihota	Reynolds	Motuapuaka	Tr. Edmunds	Stroman	Clark	Te. Edmunds	Facyson
N. Carolina	Ekanem	Baron	Williams	Mihota	Reynolds	Motuapuaka	Tr. Edmunds	Stroman	Clark	Te. Edmunds	Facyson
Syracuse	Ekanem	Baron	Williams	Mihota	Reynolds	Motuapuaka	Tr. Edmunds	Stroman	Clark	Te. Edmunds	Facyson
Miami	Hill	Walker	Baron	Mihota	Reynolds	Motuapuaka	Tr. Edmunds	Stroman	Clark	Te. Edmunds	Facyson
Pitt	Ekanem	Walker	Baron	Mihota	Reynolds	Motuapuaka	Tr. Edmunds	Stroman	Clark	Te. Edmunds	Facyson
Duke					-	•					-
G. Tech											
Notre Dame											
Virginia											

Stroman back to defense full time, picks off two in opener

- During the 2014 Military Bowl, DB Greg Stroman worked for the first time on the offensive side of the ball, rushing twice for four yards and catching one pass for six.
- Last season, he was used occasionally on offense and actually started one game NC State (10/9/15) as a wide receiver. He rushed seven times last year for 12 yards.
- For the 2016 campaign, Stroman is now solely a DB, making a start in the season opener and doubled his output for career INTs as he entered the game with two picks.
- He became the first Hokie since Brandon Facyson at East Carolina (9/14/13) to pick off two passes in the game with his effort in the season opener.

Stroman and Alexander are individual streak stoppers

- Stroman has a total of three INTs this season, five in his career, getting his third at UNC (10/8) while also ending UNC's Mitch Trubisky's streak of 243 straight pass attempts without a pick and UNC's interception streak for the season, which reached 185 pass attempts.
- DB Adonis Alexander, who had four INTs last year as a freshman and has one this year a second quarter pick against Boston College (9/18) sealed Tech's win over NC State last season (10/9/15) by ending Wolfpack quarterback Jacoby Brissett's streak of 241 straight passes without an interception with a pick in the fourth quarter.

Clark and Edmunds are tackling machines

- For the first time since the Hokies joined the ACC, a DB reached the century mark for total tackles. In 2015, S Chuck Clark recorded 107, highlighted by his 16 straight games with at least five and his four games a year ago with at least 10 (five for his career).
- In the last 34 games, Clark has notched at least five tackles 26 times, at least seven 20 times and has six games with at least 10, including a season-high 11 against ECU (9/24).
- LB Tremaine Edmunds had notched five straight games with at least seven tackles before the Pitt game (10/27) and led the team at Syracuse (10/15) with 16, and vs. Miami (10/20) with 10. He also leads the Hokies with 12.0 TFLs.
- In fact, his 16.0 tackles against the Orange is tied for the second-most ever in an ACC game behind Jack Tyler (9/3/12) and Chase Williams (9/20/14), who ironically each had 17 against Georgia Tech in Lane Stadium.

Motuapuaka and Stroman are in rare company

• LB Andrew Motuapuaka and CB Greg Stroman have each scored three TDs in their Tech careers either on defense or special teams. Below is where they rank since 1987.

DeAngelo Hall
 FR/1 FR/1 INT)
 Macho Harris
 HNT/1 KOR)

3. André Davis 4 (4 PR)

4. Andrew Motuapuaka 3 (1 INT/2 FR)
Greg Stroman 3 (1 FR/2 PR)

Xavier Adibi 3 (2 INT/1 FR)
Ike Charlton 3 (2 INT/1 FR)

Ricky Hall 3 (1 PR/1 BPR/1 RBP) Jason Lallis 3 (2 FR/1 INT)

Eddie Royal 3 (3 PR)

LUNCH PAIL D





The famed Virginia Tech Lunch Pail has come to symbolize the blue-collar approach of the Hokies' defense under longtime defensive coordinate Bud Foster.



In 1995, Foster served as co-defensive coordinator with Rod Sharpless, whose mother-in-law found the original Lunch Pail in Mercerville, New Jersey. The pail once belonged to a coal miner and after a record-setting defensive season, the Lunch Pail became an iconic part of Hokies' lore.



The Pail travels wherever the Hokies go and its care is only entrusted to a defensive leader.



Before the start of every season, a signed mission statement from the defense is placed in The Pail. Then every week, unit goals, team goals and keys to success are placed in The Pail, plus the turf from any road victories.



Since 2007, The Pail has also contained the names of the 32 fallen Hokies taken in the April 16 tragedy.



Corey Moore – whose jersey No. 56 is retired by Tech – is the only player who has ever earned lifetime possession of an incarnation of The Pail from Foster.

LONGEST TENURED FBS ASSISTANTS

ACTIVE and CONTINUOUS

Only nine assistant coaches in the country have been at their schools since 1996, and Virginia Tech has two of them.

- 1. 1983 Gary Campbell Oregon RB
- 2. 1987 *Bud Foster Virginia Tech Assoc. HC, DC
- 3. 1993 Jerry Brown Northwestern Asst. HC, DB

1993 Don Pellum - Oregon LB

 1994 Odell Haggins - Florida State Assoc. HC, DT

1994 Mo Latimore - Kansas State DL

7. 1996 Charley Wiles - Virginia Tech DL

1996 Andy Hill - Missouri Assoc. HC. WR

1996 Dale Pehrson - Navy DC, DL

* - Tech's Foster, who became the Hokies' defensive coordinator in 1995, is also the nation's longest-tenured DC. Ohio State's Luke Fickell is the second-longest, taking over the Buckeyes' DC duties in 2005.

courtesy of CoachingSearch.com's Chris Vannini

TECH AMONG FBS LEADERS

1996 - PRESENT

Rank	Category	No.
1st	Sacks	769.0
1st	Sack Yards	-5,304
1st	Interceptions	354
1st	INT Pct.	4.5
1st	INT Return TDs	44
1st	Third-Down Pct.	31.4
1st	Completion Pct.	50.4
2nd	Passer Rating	106.0
2nd	Total Defense	303.6 ypg
T-2nd	TD/INT Ratio	0.76
3rd	Pass Defense	188.4 ypg
3rd	Takeaways	568
6th	Rush Defense	115.2 ypg

THE LUNCH PAIL D

BY THE NUMBERS UNDER FOSTER

- 92-1 when holding foes to 10 points or fewer
- 67 defensive TDs
- 48 different Hokies have scored defensive TDs
- 40 players selected in NFL Draft
- 41 games with three or more INTs
- 31 shutouts
- 9 players drafted in first or second rounds
- 3 players earned Super Bowl rings LB Cornell Brown, S Pierson Prioleau, S Kam Chancellor
- 3 Pro Bowlers S Kam Chancellor, CB Brandon Flowers, CB DeAngelo Hall

CAREER/ACTIVE STARTS CHART

	2016	Streak	Career
Ludwig (P)	8	8	8
Slye, J. (PK/KO)	8	34	34
Taylor, C. (LS)	8	10	10

STARTED EVERY GAME IN 2016

Three Hokies: Ludwig, Slye, Taylor.

LONGEST ACTIVE STREAKS

Slye

SPECIAL TEAM

1987 - PRESENT

56 Total TDs scored by special teams 21 punt returns

last Greg Stroman (87 yds) vs. East Carolina (9/24/16)

- 20 blocked punts last Anthony Shegog (19 yds) at Purdue (9/19/15)
- 9 kickoff returns last Demitri Knowles (93 yds) at North Carolina (10/6/12)
- 4 blocked field goals last D.J. Parker (78 yds) vs. Georgia Tech (9/24/05)
- 1 fumble recovery last Tee Butler (in End Zone) vs. Syracuse (10/16/99)
- 1 fumble return last Andrew Motuapuaka (on KO) vs. Western Michigan (9/27/14)
- 11 Total safeties resulted on special teams last vs. Liberty (9/3/16)

BLOCK PARTY

- Over the past 30 seasons, Tech special teams have blocked 68 punts, 43 field goal attempts and 28 point-after attempts for a total of 139 in 369 games - approx. 1 every 2.65 games.
- In Tech's win vs. East Carolina (9/24), the Hokies blocked both a FGA and a punt, which had last happened vs. Marshall (9/21/13).
- Credited with the block on the FGA was DT Tim Settle, while WR Cam Phillips was the player who blocked the punt.
 Phillips, along with Reggie Floyd, also stopped a fake punt attempt with a sack.
- Lastly, it was only the second time in the last 30 years that Tech blocked two kicks and returned a punt for a TD, which also happened in that Marshall game.

SPECIAL TEAMS

Beamer's retired No. 25 makes a return to the field

- Head coach Justin Fuente and the Hokies will pay homage to Frank Beamer and Virginia Tech's legacy of excellence on special teams this season by selecting a special teams player of the week who will wear No. 25.
- With Coach Beamer's blessing, his retired No. 25 will be worn by a player who exemplifies the role special teams played during Virginia Tech's rise to national prominence.
- "I'm so very humbled by this thoughtful gesture by Coach Fuente," Beamer said. "I'm grateful that he reached out for my blessing to use the number 25 in this way.
- "I'm really honored that a member of the special teams will get to wear my old number every week. Of course, it's not just a recognition of me, it's about all those coaches and kids who made special teams part of our identity at Virginia Tech."

"25" Game By Game							
Opponent	Honoree						
Liberty	FB Steven Peoples						
Tennessee	LB Sean Huelskamp						
B. College	DT Tim Settle						
E. Carolina	DB Greg Stroman						
N. Carolina	WR Cam Phillips						
Syracuse	K Joey Slye						
Miami	WHIP Anthony Shegog						
Pitt	WR Divine Deablo						
Duke							
G. Tech							
Notre Dame							
Virginia							

Stroman takes punt to the house in win over ECU, joins Motuapuaka

- Greg Stroman's 87-yard punt return for a TD vs. East Carolina (9/24) was tied for the third-longest in school history and was the second longest in Lane Stadium. It's also the second longest in the nation this year FSU's Jesus Wilson had an 89-yard return.
- It was Stroman's second career punt return for a TD and his third career defensive or special teams TD. He is now one of 10 Hokies (since 1987) to have three or more defensive or special teams TDs in a Tech career (see chart last page).

Stroman 1 of 3 players in the nation with 200+ punt, 400+ kickoff return yards

- Greg Stroman has 216 punt return yards and 423 kick return yards, making him just one of three players in the country with over 200 punt return and 400 kickoff return yards.
- The only other players in the country that can claim that is Arizona State's Tim White (246, 514) and USC's Adoree' Jackson (204, 405).

Stroman climbing charts for punt returners

- Stroman is already fourth all-time in the school's record book for career punt returns with 89 and his 706 return yards rank him eighth.
- In Tech's history, only two men have ever returned more than 100 punts, John Ludlow (136, 1979-82) and Eddie Royal (111, 2004-07), while Royal is the only man to go over 900 yards in punt returns finishing his career with 1,296 punt return yards.

Slye's six FGs, 21 points puts him in ACC, school record books

- In the Hokies' win at Pittsburgh, K Joey Slye connected on a career-high six FG attempts and also made three extra points, giving him 21 points in the 39-36 victory.
- The 21 points broke the school record for most points in a game by kicking set by Mickey Thomas with 18 vs. Vanderbilt (11/4/89).
- The six FGs made tied a single game record for makes at Tech set by Thomas with six in that Vanderbilt game and in the ACC now done five times. The last player to do it was Clemson's Richard Jackson vs. Boston College (9/19/09).
- Slye has now made at least two FGs in a game four times this season, 18 times in his career; three in a game twice this season, nine times in his career; and four in a game once this year and three times in his career.

Slye moving up all-time lists in field goals made and scoring

• Last season, Tech kicker Joey Slye was 23 of 30 on field goal attempts, and in his career is now 59 of 78. His 23 makes in 2015 tied the school record set by Dustin Keys in 2008. The junior is nine shy of Shayne Graham's school record of 68, currently ranking second.

• On Tech's all-time scoring list, Slye is fifth with 283 points and fourth among kickers. .

Tech Career FG L	eaders	-	Tech Career Scoring Leaders			
Name	Years	FGs	Name, pos.	Years	Pts	
1. Shayne Graham	1996-99	68	1. Shayne Graham, K	1996-99	371	
2. Joey Slye	2014-	59				
3. Brandon Pace	2003-06	58	Carter Warley, K	2000-03	307	
4. Chris Kinzer	1985-88	47	5. Joey Slye, K	2014-	283	

Slye almost automatic inside 40 yards

- In his career, Joey Slye is 41 of 44 (93.2percent) from inside 40 yards and has made 24 straight dating back to his only miss from that distance last year a 37-yard attempt at East Carolina (9/26/15). Ironically, his only other misses from inside 40 were two blocked kicks during his freshman year. He is a perfect 20 for 20 in his career from inside of 30.
- Of note, Slye's career long is 49 yards, and so has never made a kick over 50 (missed all eight attempts). Inside of 50 yards, Slye is 59 of 70 (84.3 percent) from inside 50.



LAST MEETING

23 DUKE (40T) 45

VIRGINIA TECH

LANE STADIUM • BLACKSBURG, VA. • OCTOBER 24, 2015 • ATTENDANCE: 63,257

BLACKSBURG – Virginia Tech tailback Travon McMillian rushed for a career-high 142 yards, but it wasn't enough as the Hokies came up on the losing end of a 45-43 four-overtime affair with the No. 23 Duke Blue Devils.

Duke QB Thomas Sirk threw a 25-yard touchdown pass to Erich Schneider in the fourth overtime and then ran in the two-point conversion to give Duke the wild win in the first four-overtime game in ACC history. With the loss, Tech fell to 3-5 overall, 1-3 in the ACC. Duke moved to 6-1 overall, 3-0 in league play.

The Hokies had taken a 43-37 lead on a 1-yard TD run by McMillian to start the fourth overtime. Tech went for two points, as required by NCAA rules, but quarterback Michael Brewer's pass attempt to Isaiah Ford was broken up by a Duke defender.

Duke immediately went to work. On the Blue Devils' first play, Sirk lofted a strike to Schneider, who scored, and then he ran in the two-point conversion for the win. Tech lost despite out-gaining Duke 452-449. Led by McMillian, the Hokies rushed for 182 yards. McMillian carried the ball a career-high 29 times and scored twice.

Brewer completed 24 of 45 for 270 yards, with three touchdowns. Sirk paced Duke's attack, throwing for 270 yards and four touchdowns. He also rushed for 109 yards on 18 carries.

GAME NOTES

- The last time Tech lost scoring 40+ points was a 52-49 defeat to California on Dec. 26, 2003 at the Insight Bowl in Phoenix, Arizona.
- The 4 OTs set a school record for Tech and is the most played in an ACC game.
- Bucky Hodges had a career-high 101 yards receiving and 3 TDs.

SCORING	1	2	3	4	OT1	OT2	OT3	OT4		F
Duke	14	0	7	3	3	7	3	8	-	43
Virginia Tech	7	3	6	8	3	7	3	6	-	45

DU (9:49 - 1st) - McCaffrey 1 pass from Sirk (Martin kick)

VT (7:21 - 1st) - Hodges 16 pass from Brewer (Slye kick)

DU (4:51 - 1st) - McCaffrey 16 pass from Sirk (Martin kick

VT (13:07 - 2nd) - Slye 44 FG

DU (10:17 - 3rd) - Wilson 58 run (Martin kick)

VT (:27 - 3rd) - McMillian 2 run (Motley 2-pt failed)

DU (11:48 - 4th) - Martin 41 FG

VT (2:07 - 4th) - Hodges 23 pass from Brewer (McMillian rush)

DU (OT1) - Martin 38 FG; VT (OT1) - Slye 37 FG

VT (OT2) - Hodges 11 pass from Brewer (Slye kick)

DU (OT2) - Nash 4 pass from Sirk (Martin kick)

DU (OT3) - Martin 20 FG; VT (OT3) - Slye 40 FG

VT (OT4) - McMillian 1 run (Brewer pass failed)

DU (OT4) - Schneider 25 pass from Sirk (Sirk run)

TEAM STATS	VT	SYR
First downs	20	18
Rushing yds.	53-182	32-179
Passing yds.	270	270
Return yds.	71	27
Passes	24-47-0	19-40-0
Punts-avg.	7-45.4	5-42.2
Fumbles-lost	0-0	0-0
Penalties-yds.	5-35	7-22
Time of poss.	23:09	36:51

INDIVIDUAL STATS

Rushing — VT: McMillian 29-142, Rogers 8-34, Edmunds 5-13, Motley 2-8, Stroman 1-4, Brewer 8-(-12); DUKE: Sirk 18-109, Wilson 4-60, Powell 7-15, Boehme 2-2, Duncan 1-(-7).

Passing — VT: Brewer 24-25-0 270, Motley 0-1-0, Ford, 0-1-0; DUKE: Sirk 19-39-0 270, Boehme 0-1-0.

Receiving — VT: Phillips 3-23, Hodges 5-101, Ford 9-67, Malleck 4-43, McMillian 1-2, Rogers 2-34; DUKE: McCaffrey 6-94, Barnes 5-47, Nash 3-72, Schneider 3-40, Reeves 2-17.

FOOTBALL HISTORY

All-Time Tech Record (1892-presen	t: 123 seasons)
Overall	•
Conference	
In Blacksburg	374-111-13
Behind Lane Hall (1892)	
Sheib Field (1894-1901)	13-1-0
Gibboney Field (1902-08)	19-2-0
Miles Field (1909-25)	60-3-3
Miles Stadium (1926-64)	
Lane Stadium (1965-; 52nd sea	son) 214-80-6
On the road	199-217-14
Neutral sites	151-131-19
Televised games	205-100
Overtime games	6-6
When ranked	155-53-1
Opponent ranked	52-87-1
Both teams ranked	34-25
VT ranked higher	22-11
Opponent ranked highed	12-14
- includes forfeit by Temple during 1986 season	

	<u>Tech</u>	<u>Opponent</u>
Total points scored (Ave.)	25,231 (21)	17,586 (14)
Most Points Scored	99 (1919)	77 (1973)
Fewest Points Scored	0 (1995)	0 (2016)
Shutouts By (last)	247 (2016)	144 (1995)
Largest Margin of Victory	99 (1919)	71 (1973)
Smallest Margin of Victory	1 (2014)	1 (2004)

LARGEST COMEBACKS

1987 - PRESENT

Biggest Second-Half Comeback Victories:

15 points Virginia (1995) trailed 29-14 after 3rd won 36-29

14 points North Carolina (2008) trailed 17-3 in 3rd won 20-17

11 points Louisville (2004) trailed 24-13 in 4th won 35-24

Biggest Total Comeback Victory:

20 points Duke (2012) trailed 20-0 in 1st won 41-20

TECH IN OVERTIME (6-6)

<u>Date</u>	Opponent	<u>Tech</u>	Орр	Result	<u>In</u>
9/19/98	at Miami	27	20	W	OT
11/9/02	at Syracuse	42	50	L	3OT
11/15/03	at Temple	24	23	W	OT
1/3/12	vs. Michigan	20	23	L	OT
9/3/12	Georgia Tech	20	17	W	OT
11/17/12	at Boston College	30	23	W	OT
12/28/12	vs. Rutgers	13	10	W	OT
9/21/13	Marshall	29	21	W	3OT
11/16/13	Maryland	24	27	L	OT
11/22/14	at Wake Forest	3	6	L	2OT
10/24/15	Duke	43	45	L	4OT
11/21/15	North Carolina	27	30	L	OT

2016 HONORS LIST

DT Woody Baron

ACC Defensive Line Player of the Week, ACC (10/24)

S Chuck Clark

Bednarik Award Preseason Watch List

ACC Preseason Third Team Defense, Athlon Sports

Reese's Senior Bowl Watch List

Offensive Coordinator Brad Cornelsen

Offensive coordinator Coach of the Week, CoachingSearch.com (10/30)

LB Tremaine Edmunds

ACC Defensive Linebacker Player of the Week, ACC (10/24)

ROV Terrell Edmunds

ACC Defensive Back Player of the Week, ACC (10/24)

DE Ken Ekanem

ACC Defensive Line Player of the Week, ACC (9/26)

Nagurski Trophy Preseason Watch List

ACC Preseason Second Team Defense, Athlon Sports

Reese's Senior Bowl Watch List

QB Jerod Evans

ACC X-factor of the Week, Southern Pigstaff.com (10/30)

Davey O'Brien "Great 8" Quarterback of the Week (10/30)

Manning Award Star of the Week, sponsored by Allstate Sugar Bowl (10/24)

Davey O'Brien "Great 8" Quarterback of the Week (10/24)

Maxwell Award Watch List addition (10/19)

Manning Award Watch List addition, sponsored by Allstate Sugar Bowl (10/12)

Manning Award Star of the Week, sponsored by Allstate Sugar Bowl (9/29)

Earl Campbell Tyler Rose Award, Player of the Week Honorable Mention (9/27)

Earl Campbell Tyler Rose Award, Player of the Week Honorable Mention (9/20)

CB Brandon Facyson

ACC Preseason Fourth Team Defense, Athlon Sports

WR Isaiah Ford

ACC Player of the Week at WR, Pro Football Focus (9/7)

Herbie Nominee: Best Kept Secret All-ACC Preseason Football Team

Biletnikoff Award Preseason Watch List

Maxwell Award Preseason Watch List

Preseason All-America Second Team, Athlon Sports

ACC Preseason First Team Offense, Athlon Sports

Defensive Coordinator Bud Foster

Linebackers Coach of the Week, CoachingSearch.com (10/16)

Defensive Coordinator of the Week, Athlon Sports (10/9)

Head Coach Justin Fuente

ESPN Midseason Coach of the Year via Mark Schlabach (10/19)

CampusInsiders Midseason Coach of the Year via Jonathan Bass (10/21)

C Eric Gallo

Rimington Trophy Preseason Watch List

TE Bucky Hodges

John Mackey Tight End of the Week (10/26)

Mackey Award Midseason Watch List

Mackey Award Preseason Watch List

ACC Preseason Second Team Offense, Athlon Sports

OL Jonathan McLaughlin

ACC Preseason Fourth Team Offense, Athlon Sports

RB Travon McMillian

Maxwell Award Preseason Watch List

ACC Preseason Third Team Offense, Athlon Sports

LB Andrew Motuapuaka

Team of the Week honoree, Pro Football Focus (10/11)

Tech Offensive Line

Joe Moore Midseason Honor Roll (10/12)

P Mitchell Ludwig

National Punter of the Week, Pro Football Focus (10/25)

FB Sam Rogers

Midseason All-America Team, Pro Football Focus (10/27)

Dante Hall Award Watch List

Herbie Nominee: Unsung Hero

Preseason FBS Second Team All-American, Football Gameplan

Wuerffel Trophy Preseason Watch List

Reese's Senior Bowl Watch List

Coach James Shibest

Special Teams Coordinator of the Week, CoachingSearch.com (9/25)

K Joey Slye

ACC Specialist of the Week (10/31)

ACC Special Teams Player of the Week, Southern Pigstaff.com (10/30)

Groza Award Preseason Watch List

DB Greg Stroman

ESPN.com's midseason All-ACC team, via Andrea Adelson (10/19)

ACC Player of the Week at DB, Pro Football Focus (9/7)

OL Wyatt Teller

Outland Trophy Preseason Watch List

ACC Preseason Third Team Offense, Athlon Sports

HOKIES/NORTH CAROLINA TIES

Seven members of the Tech football team call the Tar Heel State home, while six Duke players' hometowns reside in the state of Virginia. Below are those players that crossed the border.

Tech - Adonis Alexander (Charlotte), Divine Deablo (Winston-Salem), Houshun Gaines (Rocky Mount), Kevin Henry and Mook Reynolds (Greensboro), Chaska Moon (Wake Forest) and Jimmie Taylor (Jacksonville).

Duke - Scott Bracey (Richmond), Miles Hudzick (Reston), Collin Wareham (McLean), Mark Birmingham (Ashburn), Scott Jones (Newport News) and Jake Kite.

HOKIES ARE STREAK STOPPERS

Significant Winning Streaks Stopped By Tech

The Hokies have ended some significant win streaks by teams over the years and added one more this season with their victory at North Carolina this year. Check out the streak stoppers below.

Streak	School	Tech wir	n When
39 regular win streak	#2 Miami	31-7	Nov. 1, 2003
29 home non-con win streak	#19 Texas A&M	13-3	Sept. 21, 2002
25 regular win streak	#8 Ohio State	35-21	Sept. 6, 2014
9 unbeaten streak	#9 Texas	28-10	Dec. 31, 1995
9 home win streak	#17 North Carolina	34-3	Oct. 8, 2016

HOKIES UNVEIL NEW EQUIPMENT TRUCK

The latest addition to the Virginia Tech football roster rolled into Blacksburg Aug. 31 morning on 18 wheels. In partnership with Lawrence Transportation, this 53-foot-long semi trailer will transport tons of equipment, gear and supplies as the Hokies travel this year.

Conder Flag Company of Roanoke performed the wrapping of the trailer that features the same updated graphics and wordmarks featured prominently in the Hokies' football facility.

Head coach Justin Fuente's signature terms Hard Smart Tough are also part of the trailer design. It took approximately 16 hours to complete the wrap process over a two-week period.

According to Tech's associate director of equipment services, Sam Nichols, the trailer features LED interior lighting, a 4,000-pound liftgate and walking boards.



T	0040	0
Teams Under Fuente	<u>2016</u> 4-∩	<u>Career</u>
Road		
Neutral		
Grass	6-0	10-4
rtificial Turf		
Von Coin Toss		
ost Coin Toss	4-1	18-12
uente Teams' Record When	- 1	01.10
eading after the 1st quarterrailing after the 1st quarter		
ied after the 1st quarteried		
eading at halftime		
railing at halftime		
ied at halftime	0-0	1-2
eading after 3rd quarter	6-0	30-2
railing after 3rd quarter		
ied after 3rd quarter		
eading with less than 2:00 to play		
railing with less than 2:00 to play	0-2	1-22
Fied with less than 2:00 to play Scores first	0-0	2-1
Opponent scores first		
Scores 20+ points		
Opponent scores 20+ points		
Holds opponent to 20 points or less		
Game is decided by 3 points or less	1-0	3-3
Game is decided by 10 points or les	s0-0	6-10
Fuente Teams' Record When		
Less than 150 yards rushing		
150+ yards rushing	6-2	27-7
200+ yards passing		
300+ yards passing		
300+ yards total offense 300+ yards total offense	4-1 4-9	25-14
500+ yards total offense5		
70+ total plays	3-2	19-14
30+ total plays	2-0	13-4
Fuente Teams' Record When		
Allowing less than 150 yards rushing		
I50+ yards rushing		
200+ yards passing 300+ yards passing		
300+ yards bassing 300+ yards total offense		
400+ yards total offense4		
500+ yards total offense		
70+ total plays		
80+ total plays		
Fuente Teams' Record When		
Committing fewer turnovers		
Committing more turnovers	0-2	4-15
Turnovers are the same		
Having fewer penalty yards		
Having more penalty yards Leading time of possession		
Trailing time of possession		
Fuente Teams' High & Low Wate		
Largest halftime lead		
Largest halftime deficit		
Highest number of plays		
Lowest number of plays		
Opponent highest number of plays		
Opponent lowest number of plays		
Warmest Game Temperature	84°	94°
Coldest Game Temperature	52	38°
Fuente Teams' For Day Games	4-1	16.10
Day Games Night Games (5 p.m. kickoff or later)		
Games with temperature 49 or below		
Games with temperatures in 50s		
Games with temperatures in 60s		
Games with temperatures in 70s	4-1	10-6
Games with temperatures in 80s	0-1	5-4
Games with temperatures in 90s	0-0	1-3

TAKING OVER A WINNING PROGI

Virginia Tech head coach Justin Fuente became the seventh head coach in FBS history to take over a program that had at least 23 consecutive winning seasons before taking the reigns. Below is the complete list.

Years	School	Prior Coaches	New Coach
36	Nebraska	Bob Devaney/Tom Osborne	Frank Solich
33*	Florida State	Bobby Bowden	Jimbo Fisher
25	Alabama	Bear Bryant	Ray Perkins
23	Oklahoma	Jim Mackenzie/Chuck Fairbanks/Barry Switzer	Gary Gibbs
23	Michigan	Bo Schembechler/Gary Moeller/Lloyd Carr	Rich Rodriguez
23	Florida	Six coaches during the span ^	Will Muschamp
23	Virginia Tech	Frank Beamer	Justin Fuente

- ^ Galen Hall, Gary Darnell, Steve Spurrier, Ron Zook, Charlie Strong, Urban Meyer
- Due to NCAA sanctions, the 2006 and 2007 seasons resulted in vacated wins, but were winning seasons before the penalties.

- During Week 2 of the College Football season, ABC received the top three overnights across all its networks and was led by the Hokies' game against Tennessee with the Battle at Bristol getting a 3.8 overnight rating.
- Meanwhile, ESPN's stream of the Battle at Bristol was the network's most-streamed game of the week (86,000 AMA & 403,000 unique viewers).
- The Hokies have brought ESPN a couple other ratings successes, which includes a pair of Top Opening Weekend games and the Most Watched Regular Season CFB Games on ESPN according to SportsMediaWatch.com.

E	Most Wate			
Rating*	Date Date	Game	Network	Date
1. 7.2	Mon, 9/5/05	Miami at Florida State	ABC	11/29/14
2. 6.7	Mon, 9/6/10	Boise State vs. Virginia Tech	ESPN	9/12/09
3. 6.6	Mon, 9/7/15	Ohio State at Virginia Tech	ESPN	9/7/15
4. 6.1	Mon, 9/4/06	Florida State at Miami	ESPN	9/6/10
5. 5.8	Sat., 9/2/06	Notre Dame at Georgia Tech	ABC	9/4/06
l		* - over	night rating	

Most Watched Reg. Season Games on ESPN						
Date	Game	Viewers				
11/29/14	Auburn-Alabama	13.53M				
9/12/09	USC-Ohio State	10.59M				
9/7/15	Ohio State-Virginia Tech	10.59M				
9/6/10	Boise State-Virginia Tech	9.89M				
9/4/06	Miami-Florida State	9.12M				

TECH RECEIVES TOP RANKINGS

The Princeton Review came out with its annual college rankings last Wednesday and the publication ranked Virginia Tech at No. 1 in both "Best Quality of Life" and "Their Students Love These Colleges" among 381 colleges and universities nationwide.

The Princeton Review is a college admission services company that offers test preparation services, tutoring and admissions resources, online courses and other various other resources for students. It has been in existence for more than 30 years.

Tech also ranked No. 4 in "Best Campus Food" and No. 7 in the categories of "Happiest Students," "Lots of Race/Class Interaction," and "Town-Gown Relations are Great."

THE BEST 381 COLLEGES

Here is a listing of where Virginia Tech ranked:

Best Quality of Life	#1
Their Students Love These Colleges	
Best Campus Food	#4
Happiest Students	#7
Lots of RacalClass Interaction	#7

Town-Gown Relations are Great.....#7 Best Alumni Network.....#10 Colleges That Pay You Back w/o Aid #18

WHAT'S A HOKIE?

That's the most frequently asked question regarding Virginia Tech athletics. The answer leads back to 1896 when Virginia Agricultural and Mechanical College changed its name to Virginia Polytechnic Institute. With the change came the necessity for writing a new cheer and a contest for such a purpose was held by the student body. Senior O.M. Stull won first prize for his "Old Hokie" yell which still is used today.

Later, when asked if "Hokie" had any special meaning, Stull explained the words he used had no hidden or symbolic meaning, but had been thought up in an effort to get attention. Hokie soon became a nickname for all Tech teams and for those people loyal to Tech athletics. Following is the "Old Hokie" yell in its original form:

Hoki, Hoki, Hoki Hy! Tech! Tech! V.P.I.! Sola-Rex Sola-Rah Polytech-Vir-gin-i-a!! Rae, Ri, V.P.I.

HOKIES ON CURRENT NFL ROST ERS - 15

(as of Oct. 31, 2016)

OL	Nick Becton (IR)	Chicago
T	Duane Brown	Houston
S	Kam Chancellor	Seattle
S	Antone Exum, Jr. (IR)	Minnesota
СВ	Brandon Flowers	San Diego
СВ	Kendall Fuller	Washington
WR	Corey Fuller (PUP)	Detroit
СВ	Kyle Fuller (IR)	Chicago
OT	Laurence Gibson (PS)	N.Y. Giants
СВ	DeAngelo Hall (IR)	Washington
LB	Dadi Nicolas	Kansas City
G	Vinston Painter	Washington
WR	Eddie Royal	Chicago
DE	Darryl Tapp	New Orleans
QB	Tyrod Taylor	Buffalo

IR - Injured Reserve PS - Practice Squad

PUP - Reserve/Physically unable to perform

NFL WEEK 8 HIGHLIGHTS

There are currently 15 Hokies on NFL rosters in 2016 below are some of their performances during the eighth week of the NFL season.

Duane Brown - Houston Texans

 Brown made his fourth start of the NFL season at left tackle in Houston's 20-13 win over Detroit.

Brandon Flowers - San Diego Chargers

• Flowers appeared in his first game since week three, recording one solo tackle and a pass defended in San Diego's 27-19 loss at Denver.

Kendall Fuller - Washington Redskins

• Fuller made seven solo stops in Washington's 27-27 draw vs. Cincinnati on Sunday, at Wembley Stadium, in London.

Dadi Nicolas - Kansas City Chiefs

 Nicolas tallied one pass break up in Kansas City's 30-14 win over Indianapolis on Sunday.

Tyrod Taylor - Buffalo Bills

• Taylor went 19 for 38, totaling 183 passing yards. He also put 48 yards on the ground, taking one into the end zone for the score, in Buffalo's 41-25 loss vs. New England.

THE REAL #DBU

No school can boast more career INTs by active NFL defensive backs than Virginia Tech. Below are the most current numbers as of games played entering Oct. 31

1. Virginia Tech	.79
2. South Carolina	
3. Florida	63
4. Texas	60
5. Alabama	54

ACTIVE HOKIES	INTS
DeAngelo Hall	43
Brandon Flowers	20
Kam Chancellor	10
Kvle Fuller	6

TWO-TIME NFL COACH OF THE YEAR

Bruce Arians took a long and winding path before finally becoming an NFL head coach. This former Tech quarterback has a penchant for getting the best out of passers at the pro level with his notable pupils including Super Bowl champions Peyton Manning and Ben Roethlisberger, as well as the likes of Carson Palmer and Andrew Luck.

BRUCE ARIANS

Quarterback - Virginia Tech (1972-74)

Head Coach – Arizona Cardinals (2013-present)

- Associated Press NFL Coach of the Year Indianapolis Colts (2012)
- Associated Press NFL Coach of the Year Arizona Cardinals (2014)



Bruce Arians pictured (left) as a Virginia Tech quarterback, and most recently as head coach of the Arizona Cardinals, proudly sporting his Hokies' swag.



OTHER HOKIES IN NFL ROLES

Malcolm Blacken Washington Director of Player Development **Eugene Chung** Philadelphia Assistant O-Line/Tight Ends/Run Game **Keith Gray** Philadelphia Assistant Strength & Conditioning **Anthony Midget** Houston **Assistant Secondary** Chris Peduzzi Philadelphia Head Athletic Trainer Nick Rapone Arizona **Defensive Backs Nick Sorensen** Seattle Asst. Special Teams/Asst. DBs Todd Washington Baltimore Assistant Offensive Line

EUGENE CHUNG



LANE STADIUM

A TRUE HOMEFIELD ADVANTAGE



NO. 1

Best Homefield Advantage in College Football (Rivals.com)

Lane Stadium doesn't blow people away by the brute strength of a massive stadium, but with knowledgeable fans that always reach a frenzied pitch at the right time, the Hokies make the most of their numbers.

Every good stadium has at least one end designed for deafening noise levels, and the enclosed South End Zone at Lane Stadium fits the bill perfectly. Holding more than 11,000 screaming Virginia Tech fans, the section amplifies noise and renders audibles useless. That's not to mention the isolation factor. With the nearest major airport nearly 45 minutes away, opponents' fans are never out in force at Lane Stadium.

NO. 2

Best College Football Town in America (USA Today Survey)

NO. 2

Scariest Venue for Opposing Teams (ESPN the Magazine)

The two loudest places I've ever seen a game are Lane Stadium and the Orange Bowl, but the Hokies' home crowd is a lot more consistent. The whole place rocks when they crank up "Enter Sandman." I remember watching a decent BC team go there on a Thursday night and completely melt down.

NO. 2

Best Entrances in College Footbal (Sports Illustrated)

This entrance is one of the purest slices of Americana you will ever experience.

NO. 6

College Football Stadium & Tailgate Fans Should Visit Before They Die (Bleacher Report)

NO. 7

Loudest College Football Stadium (Bleacher Report)

LANE STADIUM FAST FACTS

Capacity	66,233
Seasons	
Inaugural Season	1965
Construction Began	April 1964
New Press Box/West Side Cor	npleted 2006
South End Zone Expansion Co	mpleted2002
Longest Tech Win Streak	16 games
(9/4	/99 – 10/13/01)
Elevation Above Sea Level	2,057 feet

LANE STADIUM - HOME OF THE HOKIES

Rising high into the mountainous sky of the New River Valley, Virginia Tech's Lane Stadium enters its 51st year of football competition in 2015. The Tech football team has enjoyed over two decades of success, going to 23 straight bowl games and winning 10 or more games eight straight seasons from 2004-11. A big part of that success is the home-field advantage the Hokies enjoy at Lane Stadium/Worsham Field.

Sitting at roughly 2,057 feet above sea level, the stadium is the second-highest among all FBS schools in the eastern United States, trailing only Appalachian State (3,300). Completed in 1965, Lane Stadium/Worsham Field has gone through numerous changes, renovations and additions. But through it all, it has always been regarded as one of the finest places to watch – and toughest places for opponents to play – a college football game.

THE HOKIE STONE

Before each home football game, Virginia Tech football players and coaching staff enter Lane Stadium through a tunnel. On the stadium-side entrance to Worsham Field, they pass beneath a Hokie Stone, which they touch for good luck and is flanked by these words: "For those who have passed. For those to come .. Reach for Excellence."

ENTER SANDMAN

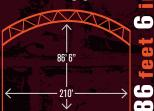
The history behind Virginia Tech's use of Metallica's "Enter Sandman" started during the 2000 season. That summer Tech added a new scoreboard to Lane Stadium and the athletics marketing team decided to use the scoreboard for an entrance video. The group considered "Welcome to the Jungle" by Guns N' Roses and "Sirius" by the Alan Parsons Project before settling on "Enter Sandman." It has been the entrance song for the Hokies ever since.

MILESTONE GAMES

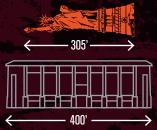
Inaugural Game & Win	DATE 10/2/65	OPPONENT William & Mary	RESULT W 9-7
First Televised Game	10/29/66	Florida State	W 23-21
First Night Game	11/25/82	Virginia	W 21-14
First Win Under Beamer	10/3/87	Navy	W 31-11
First ESPN Game	11/24/90	Virginia	W 38-13
Worsham Field Dedicated	9/5/92	James Madison	W 49-10
First BIG EAST Game	9/26/92	West Virginia	L 16-7
First BIG EAST Win	10/16/93	Temple	W 55-7
100th Win	9/22/94	West Virginia	W 34-6
First Thursday Night Game	9/22/94	West Virginia	W 34-6
Program's 1,000th Game	9/4/99	James Madison	W 47-0
First College Gameday			
Appearance	10/16/99	Syracuse	W 62-0
First ACC Game & Win	9/18/04	Duke	W 41-17
200th Win	10/13/12	Duke	W 41-20
Beamer's Final Home Win	10/9/15	N.C. State	W 28-13
Beamer's Final Home Game	11/21/15	North Carolina	L 30-27 OT
300th Game	11/20/16	Miami	W, 37-16

Square 737 jets can fit inside feet of △Tons Square feet of the building (nose to tail) glass and of specially engineered Hokie Stone translucent steel were utilized on the facade panels, which is just over half an acre

Over 86 feet from the field to the bottom of the truss—a must for the kicking game!



The Statue of Liberty could easily fit inside the facility





7,905,108
Cubic feet of space, enough room to fill

89
OLYMPIC



Square feet of precast concrete panels with the majority of weighing over

Porticoes feature the same values as the eight pylons of Virginia Tech's War Memorial: Brotherhood, Honor, Leadership, Sacrifice, Service, Loyalty, Duty and Ut Prosim

Unofficial Depth Chart (as of 10/31/16)

FS

19 Clark 6-0 • 205 • Sr.

23 Greene 5-10 • 196 • r-Sr.

ROVER

22 Te. Edmunds 6-2 · 210 · r-So.

20 Newsome 5-11 • 193 • r-Jr.

DEFENSE

LCB

31 Facyson 6-2 197 r-Jr.

36 Alexander 6-3 • 193 • So.

RCB

Stroman 6-0 • 180 • Jr. -OR-

36 Alexander 6-3 • 193 • So.

WHIP

Reynolds 6-0 · 183 · So.

24 Shegog 6-2 • 213 • r-Jr.

MLB

54 Motuapuaka 6-0 • 233 • r-Jr.

56 Huelskamp 6-1 • 222 • r-Jr.

LOLB

49 Tr. Edmunds 6-5 • 236 • So.

14 Beckett 5-10 • 214 • Fr.

RDE

Ekanem 6-3 • 260 • r-Sr.

94 Hill 6-3 • 240 • r-Fr.

NT

60 Baron 6-2 • 280 • Sr.

98 Walker 6-2 • 282 • r-So.

Dī

N. Williams 6-2 · 297 · r-Sr.

97 Settle 6-3 • 328 • r-Fr.

LDE

99 Mihota

6-5 • 264 • r-So. 43 Dooley 6-5 • 252 • r-Jr.

OFFENSE

WR

Ford 6-2 • 195 • Jr.

15 Bradshaw 6-1 • 202 • r-So.

69 Nijman 6-7 • 300 • So.

79 T. Smith 6-3 • 295 • r-Fr

LG

57 Teller 6-5 • 308 • r-Jr.

58 Pettit 6-3 • 298 • r-So.

C

64 Gallo 6-2 • 295 • Jr.

61 Chung 6-3 • 290 • r-Jr.

RG

72 Conte 6-6 • 305 • r-Sr.

74 Pfaff 6-5 • 293 • r-So.

RT

71 McLaughlin 6-5 • 294 • Sr.

67 Osterloh 6-8 • 326 • r-Jr.

WR

Hodges 6-7 • 245 • r-Jr.

88 Deablo 6-3 • 208 • Fr.

WR

Phillips 6-0 • 199 • Jr.

86 Carroll 5-8 • 167 • r-So.

RB

45 Rogers 5-11 • 230 • Sr.

34 McMillian 6-0 • 205 • r-So.

QB

Evans 6-3 • 238 • Jr.

9 Motley 6-4 • 230 • r-Sr. -OR-

17 Jackson 6-1 • 211 • Fr.

ΠE

Cunningham 6-2 • 236 • r-Fr.

82 Burke 6-3 • 255 • r-Fr.

SPECIALISTS

	K	P	KR	PR	КО	Н	PS	KS
	Slye 5-11 • 210 • Jr.				46 Slye 5-11 • 210 • Jr.	89 Bynum 6-4 • 233 • r-Fr.	87 Taylor 6-1 • 220 • r-Jr.	87 Taylor 6-1 · 212 · r-Jr.
93	Johnson 6-1 • 161 • Fr.	46 Slye 5-11 • 210 • Jr.	23 Greene 5-10 • 196 • r-Sr.	86 Carroll 5-8 • 167 • r-So.	93 Johnson 6-1 • 161 • Fr.		89 Bynum 6-4 • 233 • r-Fr.	89 Bynum 6-4 • 233 • r-Fr.

2016 VIRGINIA TECH FOOTBALL NUMERICAL

1	#	NAMEPOS	#	NAME	VL	POS	нт	WT	YR	HOMETOWN	HS/LAST SCHOOL
17 Jahgue Alleyne											
58											
15 Sinkk Banks				-	2					•	
				_		DE		260		•	
14 Tavaníe Backett			4	Jerod Evans	-			238		•	Mansfield
Mook Reynolds		-		Cam Phillips	2					•	
27										,	
Pair				-							
15 Jaylen Bradshaw WR 8 Nigel Williams 3 DT 6'.2" 297 ~5x. Richmond, Va. Benedictine 189 Wright Byruum LS 9 Khall Ladler 9 Khall Ladler 180						WR					
8					3					•	•
By Wright Bynum				-							
52					2						-
15										•	_
Be December Dece	36		11	Houshun Gaines	-	DE		248	r-Fr.		•
10		•	12	Henri Murphy	-	WR		175	So.	-	
65 Kglr Chung			13		-	TE		223			
19 Chuck Clark.				Tavante Beckett	-	LB		214			Indian River
19 Druck Clark DB 1 Jack (Circk DB 17 Jahrque Alleyre 1 FS 61 11 193 r.Fr.			15	Jaylen Bradshaw	-	WR		202	r-So.	•	Oscar Smith
11 Jack Click.				•	-						
22 Augie Conte.			17	Jahque Alleyne	1	FS		177	So.		Ocean Lakes
Sear Daniel.						_				_	
Sean Daniel					_						
Billowing Deablo				,	_	_					
Samuel Denmark. WR 21 Reggie Floyd - DB 6'0" 20'5 Fr. Manassas, Va. Stonewall Jackson Dar Wood Samuel Denmark. WR 21 Reggie Floyd - DB 6'0" 20'5 Fr. Manassas, Va. Stonewall Jackson Dar Wood Samuel Denmark. WR 21 Reggie Floyd - DB 6'0" 20'5 Fr. Manassas, Va. Stonewall Jackson Dar Wood Samuel Denmark. WR 21 Reggie Floyd - DB 6'0" 20'5 Fr. Manassas, Va. Dan River D					3					,	
Samuel Denmark										•	
Seth Dooley										-	
13					1					'	
Part											
AB Tremaine Edmunds. LB 26 Jovonn Cuillen - DB 6 ° 0" 176 Fr. Hampton, Va. Hampton A Ken Ekanem DE 27 Dominic Benson - DB 6 ° 0" 176 Fr. Hampton, Va. Woodbridge, Va. Woodbridge, Va. C. Brid Simple Moodbridge, Va. C. Amelia, Va. Amelia County Moodbridge, Va. Callax, Va. Amelia County Moodbridge, Va. Callax, Va. Galax, Va. Galax, Va. Galax C. Galax, Va. Galax Gala										,	
4				• • • •						,	
A Jerod Evans											•
Brandon Facyson CB 28 Shai McKenzie 1 RB 5' 11" 215 r-So. Washington, Pa. Amelia, Va. A										_	
21 Reggie Floyd											
1 saiah Ford. WR 29 DuWayne Johnson CB 6' 1" 185 r-Fr. Washington, D.C. H.D. Woodson										_	_
16 Coleman Fox											
Darius Fullwood										_	
Houshun Gaines										•	
37 Johnathan Galante. LB 32 Steven Peoples 1 FB 5'9" 218 So. Galax, Va. Galax											
Eric Gallo											•
23 Der'Woun Greene											
48 Daniel Griffith											
80 Casey HarmanTE 35 Michael Santamaria - K 5' 9" 174 r-So. Athens, Ga. Athens Academy					<u>'</u>						
41 Kevin Henry					_					'	
1											-
Trevon Hill										•	•
7 Bucky Hodges										_	
76 Jarrett Hopple OL 39 Tyrone Thornton - DB 5' 9" 193 r-Fr. Boston, Mass. Newton South 75 Zachariah Hoyt OL 40 Emmanuel Belmar - LB 6' 2" 228 Fr. Suwanee, Ga. Collins Hill 44 Tre Hubbard LB 41 Kevin Henry - WR 5' 10" 165 Fr. Greensboro, N.C. Jireh Prep 56 Sean Huelskamp LB 41 John Jennings - DB 5' 11" 165 Fr. Greensboro, N.C. Jireh Prep 56 Sean Huelskamp LB 41 John Jennings - DB 5' 11" 216 r-Fr. Wytheville, Va. Centreville 56 T.J. Jackson OL 42 Elisha Boyd - CB 6' 2" 185 r-Fr. Wytheville, Va. Heritage 30 Jordan Jefferson WR 42 Marshawn Williams 1 RB 6' 0" <td></td>											
75 Zachariah Hoyt OL 40 Émmanuel Belmar - LB 6' 2" 228 Fr. Suwanee, Ga. Collins Hill 44 Tre Hubbard LB 41 Kevin Henry - WR 5' 10" 165 Fr. Greensboro, N.C. Jireh Prep 56 Sean Huelskamp LB 41 John Jennings - DB 5' 11" 165 So. Clifton, Va. Centreville 12 Josh Jackson OB 41 Trey Skeens - FB 5' 11" 216 r-Fr. Wytheville, Va. George Wythe 56 T.J. Jackson OL 42 Elisha Boyd - CB 6' 2" 185 r-So. Newport News, Va. Heritage 30 Jordan Jefferson WR 42 Marshawn Williams 1 RB 6' 0" 227 r-So. Hampton, Va. Phoebus 41 John Jennings DB 43 Seth Dooley 2 DE 6' 5" 2											
44 Tre Hubbard LB 41 Kevin Henry - WR 5' 10" 165 Fr. Greensboro, N.C. Jireh Prep 56 Sean Huelskamp LB 41 John Jennings - DB 5' 11" 165 So. Clifton, Va. Centreville 12 Josh Jackson QB 41 Trey Skeens - FB 5' 11" 216 r-Fr. Wytheville, Va. George Wythe 56 T.J. Jackson OL 42 Elisha Boyd - CB 6' 2" 185 r-So. Newport News, Va. Heritage 30 Jordan Jefferson WR 42 Marshawn Williams 1 RB 6' 0" 227 r-So. Hampton, Va. Phoebus 41 John Jennings DB 43 Seth Dooley 2 DE 6' 5" 252 r-Jr. Salem, Va. Glenvar 9 DuWayne Johnson P 44 Tre Hubbard - LB 5' 11" 230										'	
56Sean HuelskampLB41John Jennings-DB5'11"165So.Clifton, Va.Centreville12Josh JacksonQB41Trey Skeens-FB5'11"216r-Fr.Wytheville, Va.George Wythe56T.J. JacksonQL42Elisha Boyd-CB6'2"185r-So.Newport News, Va.Heritage30Jordan JeffersonWR42Marshawn Williams1RB6'0"227r-So.Hampton, Va.Phoebus41John JenningsDB43Seth Dooley2DE6'5"252r-Jr.Salem, Va.Glenvar93Brian JohnsonP44Tre Hubbard-LB5'11"233Fr.Virginia Beach, Va.Ocean Lakes29DuWayne JohnsonCB45Sam Rogers3RB5'11"230Sr.Mechanicsville, Va.Hanover50Patrick KearnsOL46Joey Slye2K5'11"210Jr.Stafford, Va.North Stafford68Connor KishOL47Darius Fullwood-DE6'3"252r-Fr.College Park, Md.Our Lady of Good Counsel70Kevin KishOL48Daniel Griffith-LB6'0"216Fr.Suffolk Academy70KoshutaLB48D.J. Reid-RB6'1"235r-So.Chester, Va.Thomas Dale <td></td>											
12 Josh Jackson				,						•	•
56 T.J. Jackson											
Jordan JeffersonWR John JenningsDB J				-							
41 John Jennings										-	
93 Brian Johnson										-	
DuWayne JohnsonCB 45 Sam Rogers 3 RB 5'11" 230 Sr. Mechanicsville, Va. Hanover 50 Patrick KearnsOL 46 Joey Slye 2 K 5'11" 210 Jr. Stafford, Va. North Stafford 68 Connor KishOL 47 Darius Fullwood - DE 6'3" 252 r-Fr. College Park, Md. Our Lady of Good Counsel Kevin KishOL 48 Daniel Griffith - LB 6'0" 216 Fr. Suffolk, Va. Nansemond-Suffolk Academy 50 Fr. Suffolk, Va. Nansemond-Suffolk Academy 51 Joe KoshutaWR 52 Khalil LadlerWR 53 Eric KumahWR 54 Tremaine Edmunds 55 Patrick Kearns - OL 6'5" 288 Fr. Adairsville, Ga. Darlington School 56 Summerville 57 Mechanicsville, Va. Hanover North Stafford Our Lady of Good Counsel Fr. Suffolk, Va. Nansemond-Suffolk Academy Nansemond-Suffolk Academy Thomas Dale Dan River Dan River Dan River Darlington School Fr. Summerville, S.C. Summerville Mitchell LudwigP 52 Austin Cannon OL 6'2" 302 Fr. Mechanicsville, Va. Atlee				•							
50 Patrick KearnsOL 68 Connor KishOL 70 Kevin KishOL 61 Joe KoshutaBB 63 Eric KumahWR 9 Khalil LadlerCB 50 Patrick Kearns 70 L 50 Daniel Griffith 50 Patrick Kearns 51 Hundley McCurry 52 Austin Cannon 53 Patrick Kearns 54 So. Danville, Va. Dan River 55 Patrick Kearns 56 Patrick Kearns 57 Danville, Va. Dan River 58 Patrick Kearns 59 Mitchell LudwigP 50 Mitchell LudwigP 51 Austin Cannon 52 R Bodhi Long											
68 Connor Kish				_							
70 Kevin Kish										•	
61 Joe Koshuta											•
83 Eric Kumah					-						,
9 Khalil Ladler	61										
87 Bodhi LongLS 51 Hundley McCurry - LS 5'11" 190 Fr. Summerville, S.C. Summerville 52 Austin Cannon - OL 6'2" 302 Fr. Mechanicsville, Va. Atlee	83				1						
90 Mitchell LudwigP 52 Austin Cannon - OL 6'2" 302 Fr. Mechanicsville, Va. Atlee	9				-			288	Fr.	Adairsville, Ga.	
90 Mitchell Ludwig	87		51	Hundley McCurry	-			190	Fr.	Summerville, S.C.	
	90		52	Austin Cannon	-	OL	6' 2"	302	Fr.	Mechanicsville, Va.	Atlee
	33		52	Clay Dean	-	DL	6' 2"	260	Fr.	Purcellville, Va.	Woodgrove

#	NAME	POS	#	NAME	VL	POS	нт	WT	YR	HOMETOWN	HS/LAST SCHOOL
51	Hundley McCurry		53	Wayne Mutter	-	Р	5' 9"	160	Sr.	Grundy, Va.	Grundy
28	Shai McKenzie		53	Trent Young	1	LB	5' 10"	214	r-So.	Richmond, Va.	Douglas Freeman
71	Jonathan McLaughlin	1 OL	54	Andrew Motuapuaka	2	LB	6' 0"	233	r-Jr.	Virginia Beach, Va.	Salem
34	Travon McMillian	RB	55	Jarrod Hewitt	-	DL	6' 1"	299	Fr.	Venice, Fla.	Venice
99	Vinny Mihota		56	Sean Huelskamp	2	LB	6' 1"	222	r-Jr.	Centreville, Va.	Chantilly
18	Raymon Minor		56	T.J. Jackson	-	OL	6' 6"	324	Fr.	Cumberland, Va.	Cumberland County
66	Billy Ray Mitchell		57	Wyatt Teller	2	OL	6' 5"	308	r-Jr.	Bealeton, Va.	Liberty
95	Chaska Moon		58	Colt Pettit	-	OL	6'3"	298	r-So.	Deshler, Ohio	Patrick Henry
77	Demetri Moore	OL	58	Zack Treser	-	LB	6' 5"	225	r-Fr.	Blacksburg, Va.	Blacksburg
9	Brenden Motley	QB	60	Woody Baron	3	DT	6' 2"	280	Sr.	Nashville, Tenn.	Brentwood Academy
54	Andrew Motuapuaka	LB	61	Kyle Chung	-	OL	6'3"	290	r-Jr.	Ponte Vedra Beach, Fla.	Ponte Vedra
18	Chase Mummau	QB	61	Joe Koshuta	-	LB	6' 1"	255	r-Fr.	Vienna, Va.	Madison
12	Henri Murphy	WR	62	D'Andre Plantin	-	OL	6' 5"	295	r-Fr.	Norcross, Ga.	Norcross
53	Wayne Mutter	P	63	Daniel Bailey	-	OL	6'3"	301	r-Fr.	Abingdon, Va.	Abingdon
20	Deon Newsome		64	Eric Gallo	2	OL	6' 2"	295	Jr.	Richboro, Pa.	Council Rock South
69	Yosuah Nijman	OL	65	Matt Christ	-	OL	6'3"	274	r-Fr.	Sterling, Va.	Dominion
67	Parker Osterloh	OL	66	Billy Ray Mitchell	-	OL	6' 4"	285	r-So.	Westwood, N.J.	Paramus Catholic
8	Phil Patterson	WR	67	Parker Osterloh	1	OL	6' 8"	326	r-Jr.	Williamsburg, Va.	Warhill
27	Shawn Payne	CB	68	Connor Kish	-	OL	6' 2"	280	r-Fr.	Oceanside, Calif.	El Camino
32	Steven Peoples	FB	69	Yosuah Nijman	1	OL	6' 7"	300	So.	Maplewood, N.J.	Columbia
58	Colt Pettit	OL	70	Kevin Kish	-	OL	6' 2"	286	r-Fr.	Oceanside, Calif.	El Camino
74	Braxton Pfaff	OL	71	Jonathan McLaughlin	3	OL	6' 5"	294	Sr.	Mauldin, S.C.	Mauldin
5	Cam Phillips	WR	72	Augie Conte	3	OL	6' 6"	305	r-Sr.	Richmond, Va.	Blessed Sacrament Huguend
62	D'Andre Plantin	OL	74	Braxton Pfaff	-	OL	6' 5"	293	r-So.	Lynchburg, Va.	Liberty Christian Acaden
26	Jovonn Quillen	DB	75	Zachariah Hoyt	-	OL	6' 5"	285	Fr.	Salem, Va.	Salem
48	D.J. Reid		76	Jarrett Hopple	-	OL	6' 7"	293	Fr.	Suffolk, Va.	Nansemond River
92	Matt Reinhart	LB	77	Demetri Moore	-	OL	6' 6"	303	Jr.	Fairborn, Ohio	Huffman
6	Mook Reynolds	FS	79	Tyrell Smith	-	OL	6' 3"	295	r-Fr.	North Brunswick, N.J.	Don Bosco Prep
2	Tyree Rodgers		80	Casey Harman	-	TE	6' 3"	245	r-Fr.	Swords Creek, Va.	Honaker
90	Dalton Roe	DT	81	Samuel Denmark	-	WR	6' 0"	183	Fr.	Hanahan, S.C.	Huger
45	Sam Rogers	RB	82	Xavier Burke	-	TE	6' 3"	255	r-Fr.	Lawrenceville, Va.	Brunswick
35	Michael Santamaria	K	83	Eric Kumah	-	WR	6' 2"	210	Fr.	Woodbridge, Va.	Forest Park
97	Tim Settle		85	Chris Cunningham	-	TE	6' 2"	236	r-Fr.	Jacksonville, Fla.	Atlantic Coast
24	Anthony Shegog	LB	86	C.J. Carroll	-	WR	5' 8"	167	r-So.	Olney, Md.	Our Lady of Good Couns
41	Trey Skeens		87	Bodhi Long	-	WR	6' 3"	200	Fr.	Richmond, Va.	Douglas Freeman
46	Joey Slye	K	87	Colton Taylor	1	LS	6' 1"	220	r-Jr.	Salem, Va.	Salem
79	Tyrell Smith		88	Divine Deablo	-	WR	6' 3"	208	Fr.	Winston-Salem, N.C.	Mount Tabor
91	Steve Sobczak		89	Wright Bynum	-	LS	6' 4"	233	r-Fr.	Columbia, S.C.	Ben Lippen
3	Greg Stroman		89	Devin Wilson	-	WR	6' 3"	206	Jr.	McKees Rocks, Pa.	Montour
87	Colton Taylor		90	Mitchell Ludwig	2	Р	5' 11"	198	r-Jr.	Abingdon, Va.	Abingdon
96	Jimmie Taylor	DE	90	Dalton Roe	-	DT	6' 1"	263	r-Jr.	Williamsburg, Va.	Jamestown
57	Wyatt Teller		91	Steve Sobczak	-	DT	6' 1"	287	r-So.	Milford, Va.	Massaponax
39	Tyrone Thornton		92	Matt Reinhart	-	LB	6' 2"	228	r-Fr.	Shoemakersville, Pa.	Berks Catholic
58	Zack Treser		92	Robert Warfel	-	K	5' 10"	164	Sr.	Woodgrove, Va.	Paeonian Springs
98	Ricky Walker		93	Brian Johnson	-	Р	6' 1"	161	Fr.	Washington, D.C.	Gonzaga
92	Robert Warfel		94	Trevon Hill	-	DE	6' 3"	240	r-Fr.	Virginia Beach, Va.	Salem
28	Curtis Williams		95	Chaska Moon	-	LS	5' 10"	227	r-Fr.	Wake Forest, N.C.	Wake Forest
42	Marshawn Williams		96	Jimmie Taylor	-	DE	6' 2"	240	Fr.	Jacksonville, N.C.	Southwest-Onslow
8	Nigel Williams		97	Tim Settle	-	DT	6' 3"	328	r-Fr.	Manassas, Va.	Stonewall Jackson
89	Devin Wilson		98	Ricky Walker	1	DT	6' 2"	282	r-So.	Hampton, Va.	Bethel
53	Trent Young	LB	99	Vinny Mihota	1	DL	6' 5"	264	r-So.	Fredericksburg, Va.	Massaponax

IN-GAME STAFF ON THE FIELD

Justin Fuente	Head Coach
Bud Foster	Assoc. Head Coach/
Defensiv	ve Coordinator/Linebackers
Charley Wiles	Defensive Line
Vance Vice	Offensive Line
James Shibes	Special Teams/Tight Ends
Holmon Wiggins	Wide Receivers

Galen Scott......Assistant HC/Safeties IN THE PRESS BOX

Zohn Burden	Running Backs
Brad Cornelsen	Offensive Coordinator/
	Quarterbacks
Brian Mitchell	Cornerbacks

PRONUNCIATION GUIDE

JAHQUE ALLEYE	jah-KAY ALLEN
ZOHN Burden (Coach)	ZONN
Augie CONTE	
Brad CORNELSEN (Coac	h)CORNELL-son
Terrell Edmunds	tuh-RELL
Ken EKANEM	ee-CAN-um
JEROD Evans	juh-ROD
Brandon FACYSON	FAY-sun
Johnathan GALANTE	guh-LAHN-tay
DER'WOUN Greene	DARE-ee-on
Sean HUELSKAMP	HULES-camp
DuWAYNE Johnson	Dwayne
Joe KOSHUTA	CO-SHOOT-uh
KHALIL Ladler	

Travon McMILLIANmick-MILL-en
Vinny MIHOTAmuh-HOE-ta
Andrew MOTUAPUAKA
mo-TOO-uh-poo-WAH-kuh
Chase MUMMAUMOO-ma
YOSUAH NIJMAN YOSH-u-ah NYJ-man
Parker OSTERLOHOH-ster-low
Colt PETTITPEH-tit
Braxton PFAFFFAFF
Anthony SHEGOGshih-GOG James
SHIBEST (Coach)SHE-best
Steve SOBCZAKSOB-check



	PASSING												RUSHING			
SEASON	GP	GS	EFFIC.	COMP	ATT	PCT.	YDS	TD	LNG	INT	ATT	YDS	AVG	LNG	TD	
2016	8	8	166.03	141	226	62.4	2011	21	55	2	96	450	4.7	55	3	

- Maxwell Award Watch List
- Manning Award Midseason Watch List
- Manning Award Star of the Week (9/26)
- Davey Ö'Brien Award "Great 8" Week 8
 performance
 Davey O'Brien Award "Great 8" Week 9
- Davey O'Brien Award "Great 8" Week 9 performance
- Leads the ACC and ranks fourth in the Power Five with a 166.0 passer rating.
- Ranks second in the ACC with 24 total offensive TDs and third with 21 TD passes.
 Leads the Power Five with an 10.5 TD/INT ratio and
- Leads the Power Five with an 10.5 TD/INT ratio and ranks fifth with a 9.3 TD pct.
- His 21 TD passes are tied for third-most in a single season in program history.
- His 450 rushing yards are second on the team behind only RB Travon McMillian (455).
 Threw for a career-high 403 yards on 24 of 44
- Threw for a *career-high 403 yards* on 24 of 44 passing with two TD passes at Pitt (10/27).
- His 403-passing yard performance was only the second 400-yard passing game by a VT QB in the past 20 years.
- Passed for 259 yards with two passing TDS and rushed for a career-high 98 yards vs. Miami (10/20).
- Threw for 307 yards on 20 of 33 passing and led the team with 61 rushing yards at Syracuse (10/15).
 Had an one-yard rushing TD on a season-high 21
- Had an one-yard rushing TD on a season-high 21 attempts and went 7 for 17 with two passing TDs at North Carolina (10/8).

- Threw for 282 yards on 13 of 20 passing and led the team with 97 yards on the ground, including a *careerlong* 55-yard *TD run*, vs. East Carolina (9/24).
- Went 16 for 28 for 253 yards and five TD passes to go along with 48 yards on the ground vs. Boston College (9/17)
- Tied the program's single-game record with five TD passes first set by Bryan Randall at Syracuse (11/9/02)
- Completed 20 of 28 passes for 214 yards and TD pass vs. Tennessee (9/10).
 Is the only OB in Tech history to throw for at least 200
 - Is the only QB in Tech history to throw for at least 20 yards in his four starts.
- Set a school record with four touchdown passes for a Tech QB in his first start vs. Liberty (9/3) and also had a team-high 46 rushing yards.
- Won the starting job after a three-way quarterback battle in training camp.
- Is the first junior college quarterback to start for the Hokies in the modern era.
- Played the last two seasons at Trinity Valley CC after beginning his career at the Air Force Academy.
- 2015 Southwest Junior College Football
- Conference MVP.
- 2015 First Team SWJCFC.



	PASSING													RUSHING				
SEASON	GP	GS	EFFIC.	COMP	ATT	PCT.	YDS	TD	LNG	INT	ATT	YDS	AVG	LNG	TD			
2013	1	0	0.00	0	0	0.0	0	0	0	0	0	0	0.0	0	0			
2014	4	0	80.93	1	3	33.3	17	0	17	0	14	72	5.1	24	0			
2015	10	6	128.85	92	164	56.1	1155	11	61	7	88	224	2.5	22	3			
2016	6	0	62.92	7	17	41.2	44	0	12	0	15	92	6.1	26	2			
Career	21	6	121.98	100	184	54.3	1216	11	61	7	117	388	3.3	26	5			

- Replaced an injured Jerod Evans in the second half and rushed seven times for 24 yards at Pitt (10/27).
- Saw reserve duty at North Carolina (10/8).
- Rushed for 68 yards on eight attempts vs. East Carolina (9/24).
- Ran the ball twice for 37 yards and had his fourth career rushing TD vs. Boston College (9/17).
- Completed five of nine passes for 31 yards vs. Liberty (9/3).
- Started six games after QB Michael Brewer's injury vs. Ohio State (9/7/15) and went 3-3.
- Set career-highs in attempts (35), completions (20), yards (281), rush attempts (19), rush yards (85) at ECU (9/26/15).
- Went 14 for 23 for 136 yards and a touchdown and ran 11 times for 26 yards at Miami (10/17/15).
- Went 14 for 28 for 158 yards with a career-high three TD passes and ran nine times for 44 yards vs. NC State (10/9/15).
- Went 15 for 23 for 230 yards and two TDs at Purdue (9/19/15). Ran 15 times for 24 yards and a five-yard



	PASSING												RUSHING			
SEASON	GP	GS	EFFIC.	COMP	ATT	PCT.	YDS	TD	LNG	INT	ATT	YDS	AVG	LNG	TD	
2016	0	0	0	0	0	0	0	0	0	0	0	0	0	0	0	

- Rated as a 4-star recruit by ESPN Football Recruiting and the 184th player in the 2016 ESPN Top 300.
- Also ranked as the No. 9 dual-threat quarterback and the No. 4 player in the state by ESPN.
- Rivals listed him No. 22 by position and No. 12 overall in the state.
- Father, Fred Jackson, has been a football coach for more than 40 years, including 23 seasons at Michigan.
- Fred was an all-conference quarterback at Jackson State after leading the conference in passing as a senior.
- Brother, Jeremy, was a wide receiver at Michigan from 2010-13.



			RUSHII	NG				RECEIVING					
SEASON	GP	GS	ATT	YDS	AVG	LONG	TD	NO	YDS	AVG	LONG	TD	
2013	13	2	5	9	1.8	3	0	12	78	6.5	18	0	
2014	13	6	32	140	4.4	17	0	20	230	11.5	26	1	
2015	13	5	61	260	4.3	29	2	16	193	12.1	51	2	
2016	8	6	33	109	3.3	9	0	9	155	17.2	52	3	
CAREER	47	19	131	518	4.0	29	2	57	656	11.5	52	6	

- Pro Football Focus Midseason All-American
- Dante Hall Award Watch List
- Herbie Nominee: Unsung Hero
- Wuerffel Trophy Preseason Watch List
- Reese's Senior Bowl Watch List
- Caught two passes for a career-best 72 yards and tossed his first career TD pass for a 13-yard score to FB Steven Peoples vs. Miami (10/20).
- Rushed eight times for 21 yards at Syracuse (10/15).
- Caught a TD pass for the third consecutive game, a 22-yard reception, at North Carolina (10/8).
- Caught a four yard TD pass vs. Boston College (9/17).
- Caught three passes for 47 yards and a seven yard TD catch vs. Tennessee (9/10).
- Rushed for 23 yards on seven carries in the season-opener vs. Liberty (9/3)
- Had a career-high 12 carries for 52 yards and two catches for 36 yards vs. North Carolina (11/21/15).
- Had eight carries for a *career-best 57 yards* vs. NC State (10/9/15).
- Brother, Ben, was an All-American center for Hampden-Sydney.



			RUSHI	NG					RECEIVING					
SEASON	GP	GS	ATT	YDS	AVG	LONG	TD	NO	YDS	AVG	LONG	TD		
2015	13	7	200	1043	5.2	63	7	12	64	5.3	19	1		
2016	8	5	98	455	4.6	69	3	6	31	5.2	15	2		
CAREER	21	12	298	1498	5.0	69	10	18	95	5.3	19	3		

- Maxwell Award Preseason Watch List
- Athlon Sports Preseason Third Team Offense
- Had a season-high 131 rushing yards on 18 carries vs. Miami (10/20).
- Led the team with 76 rushing yards on 17 carries and a rushing TD at North Carolina (10/8).
- Caught a 13-yard TD pass, his second receving TD of the season, vs. East Carolina (9/24).
- Posted a 15-yard TD reception and a seven-yard TD run vs. Boston College (9/17).
- Rushed for 127 yards, including a career-long 69-yard TD run, on 14 carries vs. Tennessee (9/10), his fourth career 100-yard rushing game.
- Had 13 carries for 39 yards vs. Liberty (9/3).
- Had 16 carries for 81 yards and two touchdowns in the Independence Bowl vs. Tulsa (12/26/15).
- Had 29 carries for a career-high 142 yards and two touchdowns and one catch for two yards vs. Duke
- Had a career-high 33 carries for 105 yards at Boston College (10/31/15).
- Had 11 carries for 96 yards and a touchdown and two catches for 16 yards vs. NC State (10/9/15).
- Started and had 16 carries for 99 yards and three catches for 16 yards and a touchdown at Miami
- Started and had 24 carries for 135 and two touchdowns at Georgia Tech (11/12/15).



			RECEIVI	NG			
SEASON	GP	GS	NO	YDS	AVG	LONG	TD
2014	13	11	56	709	12.7	33	6
2015	13	12	75	1164	15.5	75	11
2016	8	8	46	648	14.1	47	6
Career	34	31	177	2521	14.2	75	23

- 2016 Preseason All-ACC
- Biletnikoff Award Preseason Watch List Maxwell Award Preseason Watch List

 - Herbie Nominee: Best Kept Secret
- Is tied for third in the ACC with 81.0 receiving vards n/g and tied for second with six TD catches
- His 23 career TD catches are the most among active ACC players and are the most in VT history, surpassing the previous mark of 22 held by Antonio
- Ranks third all-time in career receiving yards at Tech with 2,521 and ranks second with 177
- Had 10 catches and 143 receiving yards, both season-highs, with a TD reception and a careerlong 26-yard rush at Pitt (10/27).
- Caught eight passes for 83 yards and had a 12-yard TD catch at Syracuse (10/15).
- Caught four passes for 117 yards and a 24-yard TD catch vs. East Carolina (9/24).
- Caught four passes for 91 yards and two TD catches for eight and 30 yards vs. Boston College
- Caught 11 passes for 117 yards in the win vs. Liberty (9/3).

- Set a school record with 30 consecutive games
- with at least one reception (8/30/14-9/24/16). Had five straight games with a receiving TD (11/12/15-9/3/16), four straight 100-yard receiving games (11/21/15-9/3/16); both school records.
- Has eight career 100-yard receiving games.
- Set the school single-season record with 11 TD catches in 2015 (Andre Davis/Antonio Freeman, 9 TD catches).
- Set the school record for catches in a season with 75 (prev. Jarrett Boykin with 61 in 2011).
- First Virginia Tech player to have more than 1,000 receiving yards in a single season.
 Led the ACC in TD receptions (11), receiving yards
- and receiving yards per game in 2015. Set two *career-highs* and *program bowl*
- game records with 12 catches and 227 yards receiving in the Independence Bowl vs. Tulsa (12/26/15)
- Had a *career-best three TD catches* vs. NC State (10/9/15).



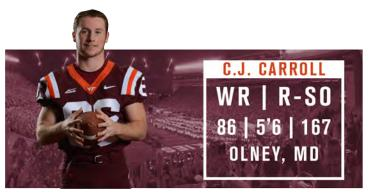
RECEIVING												
SEASON	GP	GS	NO	YDS	AVG	LONG	TD					
2016	7	0	3	25	8.3	10	0					

- Caught three passes for 25 yards vs. East Carolina (9/24).
- Made his Tech debut in the season-opening victory over Liberty (9/3).
- Did not see playing time last season after redshirting as a true freshman.
- A first-team 6A all-state selection by VirginiaPreps at wide receiver.
- A 2013 American Family Insurance First-Team All-USA Virginia Football selection.
- Led South Hampton Roads' public school players in receiving during the regular season and finished with 65 catches for 1,102 yards and 18 touchdowns .



			RECEI	VING			
SEASON	GP	GS	NO	YDS	AVG	LONG	TD
2014	13	9	40	498	12.5	36	3
2015	13	10	49	582	11.9	60	2
2016	8	8	33	514	15.6	55	2
Career	34	27	122	1594	13.1	60	7

- Ranks 11th in the program's record book with 1,594 receiving yards.
- Caught six passes for a career-high 109 yards and had a team-high 43 rushing yards at Pitt (10/27).
- Tied his career-high with seven catches for 64 yards vs. Miami (10/20).
- Had three catches for 83 yards at Syracuse (10/15).
- Had 42 all-purpose yards and recorded a tackle on special teams at North Carolina (10/8).
- Caught a 55-yard TD, blocked a punt and was credited with a half sack on a fake punt attempt vs. East
- Had two receptions for 53 yards vs. Boston College (9/17).
- Matched his career-high with seven receptions for 77 yards vs. Tennessee (9/10).
- Caught five passes for 53 yards with a 23-yard TD in the season-opener vs. Liberty (9/3).
- His 122 career receptions are tied for fifth in the school's record book.
- Ranked second on the team in receptions and receiving yards in 2015.



	RECEIVING												
SEASON	GP	GS	NO	YDS	AVG	LONG	TD						
2015	2	0	0	0	0	0	0						
2016	8	0	6	81	13.5	29	0						
Career	10	0	6	81	13.5	29	0						

- Matched his career-high with two catches and had a career-best 33 receiving yards at Syracuse (10/15)
- Had 39 yards receiving including a 27-yard reception vs. Boston College (9/17).
- Rushed for 24 yards on two attempts and collected his first career catches vs. Liberty (9/3).
- Appeared in games vs. Furman (9/12/15) and at Purdue (9/19/15).
- Redshirted and worked on the scout team as a freshman.



			RECEIV	ING			
SEASON	GP	GS	NO	YDS	AVG	LONG	TD
2014	13	10	45	526	11.7	50	7
2015	13	13	40	530	13.3	46	6
2016	8	8	31	468	15.1	36	5
Career	34	31	116	1524	13.1	50	18

- Mackey Award Midseason Watch List
- Mackey Award Preseason Watch List
- Athlon Sports Preseason Second Team Offense
- 2014 Freshman All-American (USA Today)
- Ranks ninth in program history with 116 receptions, ranks 13th with 1,524 receiving yards and is tied for third with 18-career TD catches.
- Has started in 23 consecutive games, the longest active streak on the offense.
- Had six receptions and a career-high 145 receiving yards at Pitt (10/27).
- Caught a career-high seven passes for 66 yards and had two TD grabs vs. Miami (10/20).
- Had 79 receiving yards on five catches and had a 10-yard TD reception at Syracuse (10/15).
- Caught a game-long 28 yard pass at North Carolina (10/8).
- Caught two passes for 47 yards vs. East Carolina (9/24).
- Had four receptions for 48 yards vs. Boston College (9/17).
- Had three catches and four rushes for 22 yards vs. Tennessee (9/10), becoming the program's all-time tight end leader with 91 receptions.
- Registered his third career multi-TD receiving game with scoring grabs of 18 and 20 yards vs. Liberty (9/3).
- Set a *career-high* with *three touchdown catches* vs. Duke (10/24/15)...



RECEIVING							
SEASON	GP	GS	NO	YDS	AVG	LONG	TD
2016	8	0	1	8	8.0	8	0

- Forced a fumble and had two tackles wearing Frank Beamer's No. 25 on special teams at Pitt (10/27).
- Registered his first career reception for eight yards vs. East Carolina (9/24).
- Made his collegiate debut vs. Liberty (9/3).
- Rated as a 4-star recruit by ESPN and the 172nd player in the 2016 ESPN Top 300.
- Ranked the No. 9 player in the state of North Carolina and the No. 22 wide receiver in the country by ESPN.
- Rivals listed him No. 70 by position and No. 20 overall in the state.



RECEIVING							
SEASON	GP	GS	NO	YDS	AVG	LONG	TD
2016	8	0	5	43	8.6	13	3

- Caught an 11-yard TD pass at Pitt (10/27).
- Hauled in an 11-yard reception vs. Miami (10/20).
- Caught a two-point conversion at Syracuse (10/15).
- Had a one-yard TD catch at North Carolina (10/8).
- Had one reception for 13 yards vs. East Carolina (9/24).
- Caught his first career pass, a seven-yard TD reception, vs. Boston College (9/17).
- Saw duty at TE in his first career game vs. Liberty (9/3).
- Redshirted as a true freshman.
- Ranked as the No. 11 tight end in the country and the No. 104 player in his state by ESPN Recruiting Nation.
- Ranked as the No. 53 tight end in the country by 247Sports.
- Listed as the No. 45 tight end in the country by Scout.
- Majoring in property management.



RECEIVING								
SEASON	GP	GS	NO	YDS	AVG	LONG	TD	
2015	1	0	0	0	0	0	0	
2016	4	0	0	0	0	0	0	
Career	5	0	0	0	0	0	0	

- Saw the field in Tech's victory vs. Liberty (9/3).
- Appeared in one game at East Carolina (9/26/15) and later redshirted.
- Signed with Virginia Tech in 2014, but spent a semester at Fork Union.
- Enrolled at Tech in January 2015.
- Rated the No. 7 Prep School Recruit in the country by the 247Sports Composite Rankings.
- Listed as the No. 1 prep tight end and the No. 3 prep player in Virginia by 247Sports.



	FIELD GOALS									X-PTS	DOINTO	
SEASON	GAMES	MDE-ATT	PCT	1-19	20-29	30-39	40-49	50+	LNG	BLKD	MDE-ATT	POINTS
2014	13	20-28	71.4	0-0	10-10	6-8	4-6	0-4	49	2	33-34	93
2015	13	23-30	76.7	0-0	2-2	8-9	13-16	0-3	48	0	41-42	110
2016	8	16-20	80.0	0-0	8-8	7-7	1-4	0-1	47	1	32-33	80
Career	34	59-78	75.6	0-0	20-20	21-24	18-26	0-8	49	3	106-109	283

- Lou Groza Award Preseason Watch List
- 2015 Lou Groza Award Semifinalist
- Ranks fifth on the school's all-time scoring list with 262 career points.
- Set career-highs with six made FGs and 21 points, a program single-game record, at Pitt (10/27).
- His six made FGs at Pitt tied an ACC and program single game record.
- Went 3 for 4 on FGs, including a season-long 47 yarder, and 4 for 4 on PATs vs. Miami (10/20).
- Booted a 26 yard FG at Syracuse (10/15).
- Was 2 for 2 on FGs and 4 for 4 on extra points at North Carolina (10/8).
- Ranks sixth all-time at Tech with 246 career points
- Kicked a 20-field field goal and converted seven extra points, matching his career-high for the third time, vs. East Carolina (9/24).
- Went seven for seven on extra points vs. Boston College (9/17).
- Hit a 26-yard field goal and three PATs vs. Tennessee (9/10)
- Went two for three on field goals and four for four on extra points in the season-opening win vs. Liberty (9/3).
- Went two of two on field goals and a career-best seven-of-seven on extra points in the Independence Bowl vs. Tulsa (12/16/15).




RUSHING							R	ECEIVII	VG			
SEASON	GP	GS	ATT	YDS	AVG	LONG	TD	NO	YDS	AVG	LONG	TD
2014	9	8	124	475	3.8	42	4	4	18	4.5	14	0
2016	6	0	47	199	4.2	19	2	1	2	2.0	2	0
CAREER	15	8	171	674	3.9	42	6	5	20	4.0	14	0

- Had a two-yard TD run at Pitt (10/27).
- Carried the ball six times for 28 yards vs. Miami (10/20).
- Rushed five times for 23 yards at Syracuse (10/15).
- Had 10 carries for 30 yards at North Carolina (10/8).
- Registered a six-yard TD run, his first since 2014, vs. East Carolina (9/24).
- Had 15 carries for 81 yards in his first appearance of the season vs. Boston College (9/17).
- Sat out 2015 as a redshirt.
- Rushed for a career-best 119 yards on 14 carries vs. Western Michigan (9/27/14).



	PUNTING								
SEASON	GAMES	NO.	YDS	AVG	LONG	TB	FC	I-20	50+
2016	8	38	1,507	39.7	61	2	16	18	7

- Placed three punts inside the 20 at Pitt (10/27).
- Averaged a season-best 47.6 yards per punt, booted a career-long 61 yard punt and placed four balls inside the 20 vs. Miami (10/20).
- Averaged 41.6 yards per punt and placed two punt inside the 20 yard line at Syracuse (10/15).
- Had a career-long 58-yard punt with one touchback at North Carolina (10/8).
- Placed three punts inside the 20 vs. East Carolina (9/24).
- Punted four balls inside the 20-yard line vs. Boston College (9/17).
- Booted a 43-yard punt with two fair catches vs. No. 17 Tennessee (9/10).
- Averaged 39 yards per punt including a 52-yarder in his first game as a punter vs. Liberty (9/3).
- Did not see playing time last season.
- Joined the program as an invited walk-on.



SEASON	GP	GS
2015	12	0
2016	8	8
Career	20	8

- Made his eighth straight start at left tackle at Pitt (10/27).
- Started at left tackle came vs. Tennessee (9/10).
- Registered his first-career start at left tackle vs. Liberty (9/3).
- Appeared in 12 games as a freshman.
- His parents are originally from Suriname, a country in South America.
- Was a top-flight shot put competitor at Columbia High School.



SEASON	GP	GS
2016	8	0

- Spent last season redshirting.
- A 2013 All-New Jersey second-team selection.
- A first-team all-state selection by the Star-Ledger following his senior season.
- A second-team all-state choice by MSG Varsity as a senior.
- Listed as the No. 27 prospect in New Jersey by Rivals coming out of high school.



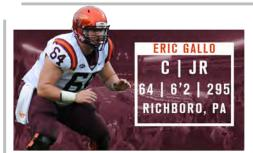
SEASON	GP	GS
2015	1	0
2016	8	2
Career	9	2

- Started at left guard vs. Tennessee (9/10).
- Registered his first career start at left guard vs. Liberty (9/3)
- Redshirted as a true freshman.
- Dressed for several games early on but sustained an injury in practice the week of the Georgia Tech game.
- Later underwent season-ending surgery on his left shoulder.
- Majoring in consumer studies.



SEASON	GP	GS
2014	13	6
2015	13	12
2016	8	6
Career	34	24

- Outland Trophy Preseason Watch List
- Athlon Sports ACC Preseason Third Team Offense
- Started at left guard vs. Boston College (9/17).
- Played in all 13 games with 12 starts at left guard as a sophomore.



SEASON	GP	GS
2014	3	0
2015	13	13
2016	7	6
Career	23	19

- Rimington Trophy Preseason Watch List
- Started and played 13 games at center in 2015.
- Majoring in finance.



SEASON	GP	GS
2014	1	0
2015	4	1
2016	3	2
Career	8	3

- Made his second consecutive start at center vs. Boston College (9/17).
- Started at center vs. Tennessee (9/10)
- Made first career start vs. NC State (10/9/15).
- Father, Eugene, was an All-American offensive lineman at Virginia Tech and an NFL player who now coaches in the NFL with the Philadelphia Eagles



SEASON	GP	GS
2013	5	0
2014	13	10
2015	13	13
2016	8	8
Career	39	31

- Has started in 21 consecutive games, tied for the secondlongest streak on the offense.
- Started and played in all 13 games at right guard in 2015.



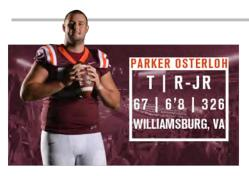
SEASON	GP	GS
2014	1	0
2015	2	0
2016	7	0
Career	10	0

- Saw the field in the win vs. Liberty (9/3)
 - Played in two games in 2015.



SEASON	GP	GS
2013	13	13
2014	9	9
2015	13	13
2016	8	8
Career	43	43

- Athlon Sports ACC Preseason Fourth Team Offense
- Has started all eight games at right tackle this season.
- His 43 career starts are the most on the team.
- Has started in 21 consecutive games on the offensive line dating back to last season, tied for the second-longest streak on the offense.
- Started and played all 13 games at left tackle in 2015.



SEASON	GP	GS
2014	5	0
2015	12	0
2016	3	0
Career	20	0

- Played in 12 games last season.
- Appeared on special teams in six games.



		T/	CKL	ES.			SACKS	PAS	S DE	FENSE	PUNT RETURNS				
SEASON	GP	GS	UA	Α	TTL	TFL-YDS	NO-YDS	INT	BU	PD	NO.	YDS	AVG	TD	LONG
2014	13	1	2	1	3	0.0-0	0.0-0	0	1	1	36	249	6.9	0	38
2015	13	6	16	8	24	0.5-1	0.0-0	2	5	7	31	241	7.8	1	67
2016	8	8	4	6	10	0.0-0	0.0-0	3	8	11	22	216	9.8	1	87
Career	34	15	22	15	37	0.5-1	0.0-0	5	14	19	89	706	7.9	2	87

- Midseason ESPN.com All-ACC
- The only FBS player with 350 KO return yards, 175 punt return yards and multiple INTs.
- Leads the ACC with 22 punt returns and ranks second with 216 punt return yards.
- His 183 punt return yards ranks sixth in the FBS while his 365 KO return yards ranks 33rd.
- Ranks fifth in the FBS with 639 combined punt/KO return yards.
- Tied for first with 11 passes defended and tied fifth with three INTs in the ACC.
- Picked up a tackle and two pass breakups at Pitt (10/27).
- Had two tackles, a pass breakup and 90 KO return yards at Syracuse (10/15).
- Attempted the first two punts of his career to go along with an INT a career-best three pass breakups at North Carolina (10/8).
- Returned a punt 87 yards for a TD, a career-long the third-longest in program history, and had a pass breakup vs. East Carolina (9/24).
- Had two tackles vs. Boston College (9/17).
- Averaged 21.2 yards per kick on returns vs. Tennessee (9/10).
- Set a *career-high* with *two interceptions* and had three passes defended vs. Liberty (9/3).
- Set a career-high with 132 punt return yards in the Independence Bowl vs. Tulsa (12/21/15).
- Returned a career-high of five punt returns with four tackles in his start at Purdue (9/19/15).



		T/	CKLES				SACKS	PA	SS DI	EFENSE
SEASON	GP	GS	UA	Α	TTL	TFL-YDS	NO-YDS	INT	BU	PD
2014	0	0	0	0	0	0	0	0	0	0
2015	1	0	0	0	0	0	0	0	0	0
2016	7	0	1	2	3	0.0-0	0.0-0	0	0	0
Career	8	0	1	2	3	0.0-0	0.0-0	0	0	0

- Had a tackle on special teams at Pitt (10/27).
- Recorded two tackles, the first of his career, vs. Boston College (9/17).
- Saw first action of the season and a fielded a punt vs. Liberty (9/3)
- Appeared in one game last season, his collegiate debut, against Furman (9/12/15).
- Majoring in building construction and real estate.



		ī	ACKLES	3			SACKS	PAS	S DEFI	NSE
SEASON	GP	GS	UA	Α	TTL	TFL-YDS	NO-YDS	INT	BU	PD
2013	12	9	20	7	27	2.0-8	0.0-0	5	8	13
2014	3	3	5	1	6	0.0-0	0.0-0	0	5	5
2015	13	10	20	11	31	1.0-1	0.0-0	0	10	10
2016	8	8	21	5	26	2.5-12	0.0-0	0	7	7
Career	36	30	66	24	90	5.5-21	0.0-0	5	30	35

- Athlon Sports ACC Preseason Fourth Team Defense
- 2013 Third Team All-ACC
- Matched his career-high of five tackles for a third time and had a TFL at Pitt (10/27).
- Had two tackles and forced a fumble vs. Miami (10/20).
- Tallied three tackles and two pass breakups at Syracuse (10/15).
- Had 0.5 TFL and forced a fumble at North Carolina (10/8).
- Tallied four tackles, a TFL and three pass breakups vs. Boston College (9/17).
- Had two tackles vs. Tennessee (9/10).
- Broke up two passes and had three tackles vs. Liberty (9/3).
- Collected two tackles, a pass breakup and pass defended vs. Ohio State (9/7/15).
- Made three tackles with a breakup and pass defended vs. Pittsburgh (10/3/15).
- Set career-highs with four pass breakups and four passes defended vs. NC State (10/9/15).



	TACKLES								SS DEFE	NSE
SEASON	GP	GS	UA	Α	TTL	TFL-YDS	NO-YDS	INT	BU	PD
2016	0	0	0	0	0	0	0	0	0	0

- Rated a three-star recruit by 247Sports, Scout and Rivals.
- Scout ranked him No. 2 by position in the state of New Jersey, while Rivals had him ranked the No. 21 overall athlete in the state and 247Sports has him No. 28.
- As a quarterback, threw for 1,569 yards and 13 touchdowns his senior season (to only six interceptions) and ran for 262 yards and four scores.
- On defense, had 16 tackles, five interceptions and four pass break-ups.



		T/	ACKLES				SACKS	PAS	SS DEF	ENSE
SEASON	GP	GS	UA	Α	TTL	TFL-YDS	NO-YDS	INT	BU	PD
2013	12	2	8	14	22	0.0-0	0.0-0	0	0	0
2014	13	11	50	23	73	8.5-21	1.5-9	1	11	12
2015	13	13	65	42	107	3.0-10	1.0-8	1	8	9
2016	8	8	31	26	57	2.0-4	0.0-0	0	2	2
Career	46	34	154	105	259	13.5-35	2.5-17	2	21	23

- Bednarik Award Preseason Watch List
- Athlon Sports ACC Preseason Third Team Defense
- Reese's Senior Bowl Watch List
- Tied for second on the squad with 57 tackles.
- Leads the team with 31 solo tackles.
- Had seven total tackles and a TFL at Pitt (10/27).
- Ranked second on the team with nine total tackles vs. Miami (10/20).
- Recorded seven total tackles at Syracuse (10/15).
- Had three total tackles and a TFL at North Carolina (10/8).
- Had a team-best 11 tackles and a pass defended vs. East Carolina (9/24).
- Forced the first fumble of his career vs. Boston College (9/17).
- Registered his eighth straight game of five tackles or more after tallying eight vs. Tennessee (9/10).
- Tied for the team-high with seven total tackles vs. Liberty (9/3).
- Registered a career-high of 13 tackles vs. Furman (9/12/15).
- Made six tackles with a career-high three passes defended at Boston College (10/31/15).



			TACKLE	S			SACKS	PAS	S DEFE	NSE
SEASON	GP	GS	UA	Α	TTL	TFL-YDS	NO-YDS	INT	BU	PD
2013	13	0	5	3	8	0.0-0	0.0-0	0	1	1
2014	9	1	1	3	4	0.0-0	0.0-0	0	0	0
2015	11	0	5	3	8	0.0-0	0.0-0	0	0	0
2016	6	0	2	1	3	0.0-0	0.0-0	0	0	0
Career	39	1	13	10	23	0.0-0	0.0-0	0	1	1

- Returned a kick off 15 yards at Syracuse (10/15).
- Recovered a fumble on special teams vs. East Carolina (9/24).
- Had two tackles vs. Tennessee (9/10).
- Had two kickoff returns for 75 total yards including a 39-yard return in the Independence Bowl vs. Tulsa (12/26/15).
- Recorded a career-high five tackles vs. Furman (9/12/15).
- Returned a kickoff for a *career-long 82 yards* with two additional returns at Purdue (9/19/15).
- Had three kickoff returns for 58 yards with a long of 24 at Miami (10/17/15).
- Had a 41-yard kickoff return at Virginia (11/28/15).



		TAC	KLES				SACKS	PAS	S DEF	ENSE
SEASON	GP	GS	UA	Α	TTL	TFL-YDS	NO-YDS	INT	BU	PD
2015	13	8	16	18	34	1.5-2	0.0-0	0	7	7
2016	8	8	26	21	47	1.5-3	0.0-0	3	3	6
Career	21	16	42	39	81	3.0-5	0.0-0	3	10	13

- ACC Defensive Back of the Week (10/24).
- Tied for fifth in the ACC with three INTs.
- Led the team with 10 tackles to go along with a TFL and PB at Pitt (10/27).
- Had an INT and matched his career-high of seven tackles vs. Miami (10/20).
- Had two tackles and his second INT of the season at Syracuse (10/15).
- Tallied four tackles, a pass breakup and recovered a fumble at East Carolina (10/8).
- Ranks third on the team with 24 tackles (11 solo).
- Posted eight tackles and 0.5 TFL vs. East Carolina (9/24).
- Had four tackles vs. Boston College (9/17).
- Matched his career-high with seven tackles and had a pass breakup vs. Tennessee (9/10).
- Tallied his first career interception and had five tackles vs. Liberty (9/3).
- Made collegiate debut vs. Ohio State (9/7/15).
- Recorded first blocked kick and solo tackle at Purdue (9/19/15).
- Recovered a fumble and posted five tackles in his first collegiate start vs. Pittsburgh (10/3/15).
- Had a career-high seven tackles with 1.0 tackle for loss vs. NC State (10/9/15).
- Had one tackle and two passes defended in the Independence Bowl vs. Tulsa (12/26/15).



		1	TACKLES	;			SACKS	PAS	SS DEF	ENSE
SEASON	GP	GS	UA	Α	TTL	TFL-YDS	NO-YDS	INT	BU	PD
2014	12	0	2	2	4	0.0-0	0.0-0	0	0	0
2015	6	0	1	0	1	0.0-0	0.0-0	0	0	0
2016	6	0	0	2	2	0.0-0	0.0-0	0	0	0
Career	24	0	3	4	7	0.0-0	0.0-0	0	0	0

- Assisted on a tackle vs. Tennessee (9/10)
- Recorded a tackle vs. NC State (10/9/15).
- Father, Myron, played football at Vrginia Tech.
- Cousin of former Hokie player Tyrel Wilson.
- Majoring in residential environments and design.



			TACKLE	S			SACKS		PASS	DEFEN	SE
SEASON	GP	GS	UA	Α	TTL	TFL-YDS	NO-YDS	INT	BU	PD	QBH
2013	11	0	1	2	3	0.0-0	0.0-0	0	0	0	0
2014	13	13	26	27	53	14.5-83	9.5-72	0	1	1	19
2015	13	13	18	21	39	9.5-38	4.5-18	0	3	3	6
2016	7	7	11	9	20	5.5-29	4.5-28	0	2	2	7
Career	44	33	56	59	115	29.5-150	18.5-118	0	6	6	32

- Nagurski Trophy Preseason Watch List
- Athlon Sports Preseason Second Team Defense
- Reese's Senior Bowl Watch List
- ACC Defensive Player of the Week (9/26).
- Leads the Hokies with 4.5 sacks.
- Did not play due to injury vs. Miami (10/20).
- Tallied a pass breakup at North Carolina (10/8).
- Had 2.0 sacks, five total tackles and two QB hurries vs. East Carolina (9/24).
- Posted three tackles, a TFL and two QB hurries vs. Boston College (9/17).
- Had 1.5 sacks and a broke up a pass vs. Tennessee (9/10).
- Turned in four tackles, a QB hurry and a sack vs. Liberty (9/3).
- Had two tackles and a sack in the Independence Bowl vs. Tulsa (12/26/15).
- Posted a career-high nine tackles with 2.5 tackles for loss, 1.5 sacks and one pass defended vs. NC State (10/9/15).
- Tallied a career-high three sacks vs. North Carolina (10/4/14).
- Career-high 3.5 tackles for loss came vs. East Carolina (9/13/14)



	TACKLES SEASON GP GS UA A TTL TFL-YDS								PASS	DEFEN	ISE
SEASON	GP	GS	UA	Α	TTL	TFL-YDS	NO-YDS	INT	BU	PD	QBH
2016	8	1	6	13	19	4.0-15	1.5-9	0	0	0	3

- Registered 1.5 sacks in his first career start vs. Miami (10/20).
- Had *career-high four total tackles* at Syracuse (10/15).
- Set a career-high with 2.0 TFL vs. East Carolina (9/24).
- Had two tackles and 0.5 TFL, the first of his career, vs. Boston College (9/17).
- Posted two tackles and a QB hurry in his Tech debut vs. Liberty (9/3).
- Spent last season redshirting.
- Listed as the No. 21 weakside defensive end in the nation and the No. 17 prospect in the state by Rivals.
- Ranked as the No. 231 prospect in the country, the No. 4 weakside defensive end in the country and the No. 12 player in his state by 247Sports.
- Was listed as the No. 46 defensive end in the country and the No. 8 defensive end in the East by Scout.
- Ranked as the No. 30 defensive end in the country, the No. 39 player in his region and the No. 13
 player in the state by ESPN Recruiting Nation.



			TACKLES	3			SACKS	I	PASS	DEFE	NSE
SEASON	GP	GS	UA	Α	TTL	TFL-YDS	NO-YDS	INT	BU	PD	QBH
2014	0	0	0	0	0	0	0	0	0	0	0
2015	12	1	4	8	12	2.5-9	1.0-5	0	0	0	0
2016	8	8	12	16	28	7.0-23	2.0-16	0	0	0	3
Career	20	9	16	24	40	9.5-32	3.0-21	0	0	0	3

- Racked up four tackles and 0.5 TFL at Pitt (10/27).
- Had a career-high 2.5 TFL and 2.0 sacks vs. Miami (10/20).
- Tallied a career-high six total tackles, 1.5 TFL and blocked a FG attempt at Syracuse (10/15).
- Posted 2.0 TFL at North Carolina (10/8).
- Had two tackles and 0.5 TFL vs. Boston College (9/17).
- Recorded four tackles and two QB hurries vs. Liberty (9/3).
- His older brother, Anthony, was a starting center for Virginia's football team



			TACKLE	S			SACKS		PASS [DEFEN	SE
SEASON	GP	GS	UA	Α	TTL	TFL-YDS	NO-YDS	INT	BU	PD	QBH
2014	13	0	3	2	5	0.0-0	0.0-0	0	0	0	0
2015	11	0	0	4	4	0.0-0	0.0-0	0	0	0	0
2016	6	0	1	0	1	1.0-3	0.0-0	0	0	0	0
Career	30	0	4	6	10	1.0-3	0.0-0	0	0	0	0

- Recorded his first career TFL vs. East Carolina (9/24).
- Appeared in 11 games as a redshirt sophomore.
- Recorded first tackle of the season vs. Furman (9/12/15).
- Tied a career high two tackles vs. NC State (10/9/15).
- Made one tackle vs. Duke (10/24/15).



			TACKLE		SACKS	PAS	SS DEI	ENSE		
SEASON	GP	GS	UA	Α	TTL	TFL-YDS	NO-YDS	INT	BU	PD
2015	13	2	20	10	30	4.0-17	0.0-0	0	1	1
2016	8	8	18	15	33	3.5-11	0.0-0	2	3	5
Career	21	10	38	25	63	7.5-28	0.0-0	2	4	6

- Tallied six tackles, a TFL and an INT at Pitt (10/27).
- Ranked second on the team with nine total tackles and has a pass breakup at Syracuse (10/15).
- Posted three total tackles vs. Miami (10/20).
- Tallied two tackles and a TFL at North Carolina (10/8).
- Had three total tackles and a QB hurry vs. East Carolina (9/24).
- Turned in four tackles and 0.5 TFL vs. Boston College (9/17)
- Had a TFL and his first career interception vs. Tennessee (9/10).
- Matched the team-lead with two pass breakups vs. Liberty (9/3).
- Had two tackles and recovered a fumble in his collegiate debut vs. Ohio State (9/7/15),
- Collected four tackles with 1.0 tackle for loss and one fumble recovery at East Carolina (9/26/15).
- Had a career-best 2.0 tackles for loss vs. NC State (10/9/15).
- Broke up and defended one pass each with two tackles at Miami (10/17/15).
- Had eight tackles and a TFL vs. Duke (10/24/15).
- Made a career-high nine tackles in the Independence Bowl vs. Tulsa (12/26/15).



	2014 6 0 1 2 3 0.0-								S DEFI	ENSE
SEASON	GP	GS	UA	Α	TTL	TFL-YDS	NO-YDS	INT	BU	PD
2014	6	0	1	2	3	0.0-0	0.0-0	0	0	0
2015	13	5	16	13	29	0.5-1	0.0-0	0	2	2
2016	8	0	3	6	9	1.5-4	0.5-1	0	1	1
Career	27	5	20	21	41	2.0-5	0.5-1	0	3	3

- Had a pass breakup at Pitt (10/27).
- Posted 0.5 sacks, 1.5 TFL and four total tackles vs. East Carolina (9/24).
- Had two tackles vs. Tennessee (9/10).
- Credited with an assisted tackle vs. Liberty (9/3).
- Started and had seven tackles in the Independence Bowl vs. Tulsa (12/26/15).
- Recovered a fumble against Ohio State (9/7/15).
- Tallied three tackles in his first collegiate start at Boston College (10/31/15).
- Collected four tackles and a pass defended after starting at Georgia Tech (11/12/15).
- Recorded a career-high eight tackles and one fumble recovery vs. North Carolina (11/21/15).
- Was in on his first-career tackle for loss at Virginia (11/28/15).



		1	TACKLI	ES			SACKS	PAS	S DEFE	NSE
SEASON	GP	GS	UA	Α	TTL	TFL-YDS	NO-YDS	INT	BU	PD
2014	12	4	27	27	54	4.0-11	2.0-8	0	0	0
2015	11	11	41	32	73	11.5-49	4.0-39	1	3	4
2016	8	8	30	33	63	3.5-12	1.0-5	1	4	5
Career	31	23	98	92	190	19.0-72	7.0-52	2	7	9

- Pro Football Focus National Team of the Week (10/11).
- Registered four tackles, 0.5 TFL and a forced fumble at Pitt (10/27).
- Leads the team and ranks 12th in the ACC with 63 total tackles (30 solo).
- Had two tackles and tied his career-high with two pass breakups vs. Miami (10/20).
- Tallied eight tackles and a pass breakup at Syracuse (10/15).
- Had a team-high 12 tackles, 1.5 TFL, 0.5 sacks and an INT at North Carolina (10/8).
- Racked up eight tackles and a half sack vs. East Carolina (9/24).
- Posted seven tackles and his fourth-career fumble recovery vs. Boston College (9/17).
- Had a career-high 15 tackles with a TFL vs. Tennessee (9/10).
- Has posted seven or more tackles in eight-consecutive games.
- Shared the team-high with seven tackles vs. Liberty (9/3).
- Had a season-high of 12 tackles, tying a career-high 2.5 tackles for loss at Georgia Tech (11/12/15).
- Career-high two sacks came at Wake Forest (11/22/14).




		TAC	KLES				SACKS	PAS	S DEFE	NSE
SEASON	GP	GS	UA	Α	TTL	TFL-YDS	NO-YDS	INT	BU	PD
2014	2	0	1	1	2	0.0-0	0.0-0	0	0	0
2015	4	2	7	6	13	3.5-11	1.0-8	1	0	1
2016	8	0	1	3	4	0.0-0	0.0-0	0	0	0
Career	14	2	9	10	19	3.5-11	1.0-8	1	0	1

- Was in on two tackles vs. Tennessee (9/10).
- Posted two tackles vs. Liberty (9/3).
- Collected two tackles vs. Furman (9/12/15).
- Made one tackle, defended one pass and recorded his first-career interception at Purdue (9/19/15).
- Set career-highs with 10 tackles and 3.5 tackles for loss at East Carolina (9/26/15).



		TAC		SACKS	PAS	S DEFE	NSE			
SEASON	GP	GS	UA	Α	TTL	TFL-YDS	NO-YDS	INT	BU	PD
2015	13	2	6	5	11	2.5-7	0.0-0	0	0	0
2016	8	8	30	27	57	12.0-47	3.5-22	0	1	1
Career	21	10	36	32	68	14.5-54	3.5-22	0	1	1

- ACC Linebacker of the Week (10/24)
- Leads the team and is tied for third in the ACC with 12.0 TFLs.
- Ranks second on the team and 16th in the conference with 57 total tackles.
- Collected three tackles and TFL at Pitt (10/27).
- Had a team-high 10 total tackles with two TFLs and one sack vs. Miami (10/20).
- Led the team and set a career-high with 16 total tackles with 1.5 TFL at Syracuse (10/15).
- Posted seven tackles, 1.5 TFL, a sack and a pass breakup at North Carolina (10/8).
- Had nine tackles and a career-high 1.5 sacks vs. East Carolina (9/24).
- Had seven tackles and matched his career-high with 2.5 TFL vs. Boston College (9/17).
- Recorded two tackles and 0.5 tackles for loss vs. Tennessee (9/10).
- Recovered a fumble, had three tackles and a TFL vs. Liberty (9/3).
- Collegiate debut came vs. Ohio State (9/7/15).
- Had five tackles and 2.5 tackles for loss in the Independence Bowl vs. Tulsa (12/26/15).
- Recorded first collegiate tackle at Purdue (9/19/15).
- Made first collegiate start at Georgia Tech (11/12/15).



		T	ACKLES				SACKS	I	PASS	DEFE	NSE
SEASON	GP	GS	UA	Α	TTL	TFL-YDS	NO-YDS	INT	BU	PD	QBH
2013	13	0	4	4	8	0.0-0	0.0-0	0	0	0	4
2014	12	2	1	6	7	1.0-1	0.5-1	0	0	0	2
2015	13	5	16	12	28	8.0-31	3.0-22	0	0	0	1
2016	7	7	17	8	25	9.5-38	4.0-21	0	0	0	4
Career	45	14	38	30	68	18.5-70	7.5-44	0	0	0	11

- ACC Defensive Lineman of the Week (10/24)
- Set career-highs with six total tackles, 4.5 TFLs and 2.5 sacks vs. Miami (10/20).
- Had five tackles, 2.0 TFL and a sack at Syracuse (10/15).
- Racked up three tackles, a half sack and a nine-vard fumble recovery at North Carolina (10/8).
- Posted a TFL vs. East Carolina (9/24).
- Had two tackles, including a TFL, vs. Boston College (9/17).
- Had three total tackles and 0.5 TFL vs. Tennessee (9/10).
- Had five total tackles vs. Liberty (9/3).



		TAI		SACKS	PAS	S DEFE	NSE			
SEASON	GP	GS	UA	Α	TTL	TFL-YDS	NO-YDS	INT	BU	PD
2015	12	8	37	18	55	0.5-1	0.0-0	4	6	10
2016	7	0	12	6	18	1.0-1	0.0-0	1	2	3
Career	19	8	49	24	73	1.5-2	0.0-0	5	8	13

- Had four tackles, including three solo stops, at Pitt (10/27).
- Tallied three total tackles, a pass defended and recovered a blocked FG vs. East Carolina (9/24).
- Had four tackles, two passes defended and his first interception of the season vs. Boston College (9/17).
- Posted two tackles in his first appearance of the season vs. Tennessee (9/10).
- Had a *career-high nine tackles* including 0.5 TFL vs. Duke (10/24/15).
- Picked off a pass and tallied a career-high three passes defended vs. Virginia (11/28/15).



		T.	ACKLES				SACKS		PASS	DEFEN	ISE
SEASON	GP	GS	UA	Α	TTL	TFL-YDS	NO-YDS	INT	BU	PD	QBH
2014	11	0	1	8	9	1.0-5	0.0-0	0	0	0	0
2015	0	0	0	0	0	0	0	0	0	0	0
2016	7	1	6	9	15	3.5-11	0.5-4	0	3	3	2
Career	18	1	7	17	24	4.5-16	0.5-4	0	3	3	2

- Had three tackles, a TFL and a pass breakup at Pitt (10/27).
- Tallied three tackles and 0.5 sacks in his first career start vs. Miami (10/20).
- Had a career-high four tackles and a pass breakup at Syracuse (10/15).
- Posted three tackles and had a personal-best 2.5 TFL vs. East Carolina (9/24).
- Had three tackles, 0.5 TFL and his first-career pass breakup vs. Boston College (9/17).
- Tallied his first tackle of the season vs. Tennessee (9/10).
- Appeared in the season-opener vs. Liberty (9/3) and registered a QB hurry.
- Redshirted last season
- Played in 11 games as a true freshman.



TACKLES							SACKS	I	PASS	DEFE	NSE
SEASON	GP	GS	UA	Α	TTL	TFL-YDS	NO-YDS	INT	BU	PD	QBH
2013	13	0	7	7	14	7.0-23	2.0-9	0	0	0	4
2014	13	10	15	19	34	9.5-46	4.5-31	0	0	0	10
2015	13	0	5	3	8	1.5-2	0.0-0	0	1	1	0
2016	6	6	6	4	10	2.0-4	0.5-1	0	1	1	1
Career	45	16	33	33	66	20.0-75	7.0-41	0	2	2	15

- Did not play due to an ankle injury vs. Miami (10/20) and Pitt (10/27).
- Had 0.5 TFL and a pass breakup at North Carolina (10/8).
- Had two tackles, including a TFL, vs. East Carolina (9/24).
- Tallied two tackles, vs. Boston College (9/17).
- Had a half sack and four total tackles vs. Tennessee (9/10).
- Collected three total tackles, including two solo stops, vs. Liberty (9/3).
- Logged one pass breakup and defended a pass vs. Furman (9/12/15).
- Recorded a season-high three tackles with 1.0 tackle for loss at Georgia Tech (11/12/15).
- Registered a career-high two sacks at Wake Forest (11/22/14).
- Last matched his career-high of five tackles vs. Virginia (11/28/15)



TACKLES					SACKS	I	PASS	DEFEN	ISE		
SEASON	GP	GS	UA	Α	TTL	TFL-YDS	NO-YDS	INT	BU	PD	QBH
2016	8	0	4	7	11	3.0-7	0.0-0	0	0	0	1

- Had two tackles and 0.5 TFL vs. Miami (10/20).
- Tallied two tackles, 0.5 TFL and a QB hurry at North Carolina (10/8).
- Had two tackles, 0.5 TFL and blocked a 26-yard FG attempt vs. East Carolina (9/24).
- Registered his first-career TFL and finished with 1.5 vs. Tennessee (9/10).
- Made his Tech debut vs. Liberty (9/3).
- Spent last season redshirting.
- Now weighs 328 pounds after dropping a significant amount of weight in the offseason.
- Ranked as the No. 19 overall player in the country, the No. 4 defensive tackle in the country, the No. 2 player in his region and the No. 2 player in the state by ESPN Recruiting Nation.
- Rated as the No. 39 overall player in the country by PrepStar.
- Listed as the No. 174 player nationally, the No. 17 defensive tackle in the country and the No. 10 prospect in Virginia by Rivals.

GAME ONE

VIRGINIA TECH 36

LANE STADIUM • BLACKSBURG, VA. • SEPT. 3, 2016 • ATT: 62,234

Virginia Tech quarterback Jerod Evans threw for 221 yards and four touchdowns to lead the Hokies to a 36-13 season-opening victory over Liberty on Saturday, handing head coach Justin Fuente his first victory.

Fuente, who spent the previous four seasons at Memphis, took over in January for Frank Beamer, who retired after 29 years as Tech's head coach.

Evans, a junior-college transfer from Texas who enrolled this past January, completed 20 of 32 passes. The Hokies trailed 13-10 in the second quarter before Evans threw touchdown passes to Isaiah Ford and Bucky Hodges on the Hokies' last two possessions of the first half.

Ford caught 11 passes for 117 yards and Hodges caught two touchdown passes. Joey Slye hit two field goals of 34 yards.

Liberty amassed just 160 yards of offense, scoring all of its points off of Tech turnovers. The Hokies lost four fumbles - their only blemishes on the day. **BIGGEST PLAYS**

- Tech trailed 13-10 in the second guarter and faced a fourth-and-1 from the Liberty 43. Fuente elected to go for it and Evans went 37 yards on a keeper to the Liberty 6. Two plays later, Evans hit Ford for the go-ahead 5-yard touchdown pass.
- Evans and Hodges connected on a third-down conversion toward the end of the first half. Tech faced third-and-10 from the Liberty 41 and Evans hit Hodges for a 20-yard gain to the Liberty 21. Four plays later, Evans found Hodges for an 18-yard TD that gave the Hokies a 24-13 lead with 24 seconds left in the first half.
- Terrell Edmunds had an interception and He and Johnathan Galante tackled a Liberty punt returner in the end zone for a safety. On the ensuing possession, Evans found Hodges for a 20-yard touchdown play.

FUENTE ON HIS FIRST GAME

- "The atmosphere here is fantastic. It's what college football is all about. People at Virginia Tech take a lot of pride in the game-day atmosphere, and they should. It was incredible
- "My thought process coming into the game was how would our kids handle this? How do they respond when things don't go well. There were some times when things were kind of ugly looking, but I liked the way our kids dug in there and plowed away. The atmosphere was fantastic and I'm please with the way the kids responded to adversity.

IMPORTANT NOTES

- Fuente became the first Tech coach to win his debut since Jerry Claiborne opened his tenure with a victory over William & Mary in 1961.
- Ford's 117 yards receiving marked the fourth straight game in which he has recorded more than 100 yards receiving - a school record.
- Ford has caught at least two passes in 27 straight games, tying a school record for consecutive games with at least one reception (Ernest Wilford, 2002-03).
- Ford's touchdown reception marked the 18th of his career, tying him for second place on Tech's career touchdown receptions list with Jarrett Boykin (2008-11), Ricky Scales (1972-74) and André Davis (1998-2001).

13 36

• Greg Stroman's two interceptions gave him four for his career.

SCORING	1	2	3	4	
Liberty	6	7	0	0	-
Virginia Tech	7	17	9	3	-

VT (10:50 - 1st) Phillips 23 pass from Evans (Slye kick)

LU (2:47 - 1st) Macon 2 run (Robert kick failed)

VT (14:15 - 2nd) Slye 34 FG

LU (12:40 - 2nd) -Jalloh 71 fumble return (Robert kick) VT (3:31 - 2nd) Ford 5 pass from Evans (Slye kick) VT (:24 - 2nd) Hodges 18 pass from Evans (Slye kick)

VT (12:50 - 3rd) Team safety

Hodges 20 pass from Evans (Slye kick) VT (10:10 - 3rd)

VT (8:46 - 4th) Slye 34 FG

TEAM STATS $\mathbf{H}\mathbf{U}$ First downs 24 11 Rushing yds. 48-206 35-90 Passing yds. 252 70 Return yds. 0 Passes 25-41-0 9-27-3 Punts-avg. 5-39.0 8-40.0 Fumbles-lost 5-4 1-1 Penalties-yds. 4-33 13-75

33:42

Time of poss. **INDIVIDUAL STATS**

Rushing - VT: Evans 5-46, McMillian 13-39, McClease 8-27, Carroll 2-24, Rogers 7-23, McKenzie 4-22, Phillips 5-14, Motley 1-5, Hodges 1-4, Murphy 1-3, Team 1 (-11); LU: Mosley 9-47, Macon 12-34, Masha 9-13, Hickson 3-9, Calvert 1-1, Team 1 (-14).

26:18

Passing - VT: Evans 20-32-0 221, Motley 5-9-0 31; LU: Masha 9-25-2 70, Calvert 0-2-1 0. Receiving - VT: Ford 11-117, Phillips 5-53, Hodges 3-42, McKenzie 2-11, Carroll 2-9, Murphy 1-12, Wilson 1-8; LU: Farrow 2-24, Parker 2-15, King 2-7, Shells 1-15, Couamin 1-6, Smith 1-3.

GAME TWO VIRGINIA TECH

17 TENNESSEE

45

BRISTOL MOTOR SPEEDWAY - BRISTOL, TENN. - SEPT. 10, 2016 - ATT: 156,990

Virginia Tech got off to a great start in its game against the No. 17 Tennessee Volunteers, but turnovers and penalties turned out to be its undoing, as the Hokies fell to the Volunteers 45-24 on Saturday night at Bristol Motor Speedway.

The long-anticipated event drew a crowd of 156,990 fans and broke college football's single-game attendance record, surpassing the 115,109 fans who witnessed Michigan and Notre Dame at Michigan Stadium in 2013.

Tennessee quarterback Josh Dobbs threw three touchdown passes and rushed for two more, as the Volunteers rallied from a 14-0 deficit to knock off the Hokies in the first regular-season meeting between the two teams since 1937.

Virginia Tech (1-1) jumped out to a 14-0 lead in the first quarter on a 7-yard touchdown pass from quarterback Jerod Evans to Sam Rogers and a 69-yard touchdown run by tailback Travon McMillian. But an Evans fumble led to a 5-yard touchdown pass from Dobbs to Jauan Jennings early in the second quarter and that started a Volunteers' string of 31 unanswered points.

Dobbs completed 10 of 19 for 91 yards, with three touchdowns and an interception. He also ran for 106 yards.

McMillian paced the Hokies with 127 yards rushing and the score. Evans completed 20 of 28 for 208 yards and a touchdown.

- Virginia Tech out-gained Tennessee (400-330), ran more plays (73-65) and had the time of possession advantage (31:44-28:16).
- Tech turned the ball over five times in the game and Tennessee scored 21 points off those turnovers. All five were fumbles. The Hokies have now lost nine fumbles
- The momentum of the game changed when a poor snap from center Kyle Chung threw off the timing of a handoff between Evans and C.J. Carroll early in the second quarter. Tennessee recovered at the Tech 5 and scored on the next play.
- The Hokies cut the Tennessee lead to 31-17 on a field goal by Joey Siye late in the third quarter, but three of their next four possessions ended in fumbles.
- The Hokies were penalized eight times for 101 yards.
- McMillian's touchdown run marked the longest run of his career. His 100-yard performance marked the fourth of his career.
- Shai McKenzie's 2-yard touchdown run in the fourth quarter marked the fourth of his career and his first since Sept. 27, 2014 against Western Michigan.

FUENTE QUOTES

"Well, obviously (the turnovers) reared its head in huge ways the first two ball games. We've got to do a better job. We've obviously got to do a better job either teaching or understanding or emphasizing ball security. We're inadequate to say the least right now. We'll look at it and come up with a plan, but what we're doing, what we've done in the past, hasn't been an issue. Obviously, we need to change or modify it in order to give ourselves a chance."

"At times, we lacked discipline out there, which is very disappointing. That falls on me.".

SCORING		1	2	3	4		F
Virginia Tech		14	0	3	7	-	24
Tennessee		0	24	7	14	-	45
VT (4:32 - 1st) -	F	Rogers 7	pass	from Eva	ns (Sly	e kicl	k)
VT (2:48 - 1st) -	N	McMillian	69 ru	n (Slye k	ick)		
UT (14:43 - 2nd) -	J	ennings	5 pass	from Do	obbs (N	1edle	y kick)
UT (9:42 - 2nd) -	N	Malone 3	8 pass	from Do	obbs (N	1edle	y kick)
UT (5:30 - 2nd) -	1	Medley 3	4 FG				
UT (:39 - 2nd) -	[Dobbs 5	run (M	ledley kid	ck)		
UT (7:04 - 3rd) -	ŀ	Kamara 23 pass from Dobbs (Medley kick)					
VT (3:41 - 3rd) -	5	Slye 34 FG					
UT (6:45 - 4th) -	[Dobbs 27 run (Medley kick)					
UT (6:32 - 4th) -	ŀ	Kelly 4 run (Medley kick)					
VT (3:28 - 4th) -	N	McKenzie	2 run	(Slye kid	ck)		
TEAM STATS		VT		UT			
First downs		21		16	i		
Rushing yds.		45-186		46-239)		
Passing yds.		208		91			
Return yds.		104		16	i		
Passes	2	0-28-0		10-19-1			
Punts-avg.		5-34.4		6-42.5	,		
Fumbles-lost		5-5		2-0)		
Penalties-yds.		8-95		6-60)		
Time of poss.		31:44		28:16	i		

Time of poss. INDIVIDUAL STATS

Rushing - VT: McMillian 13-127, Hodges 4-22, McKenzie 5-21, Rogers 4-20, Evans 16-18, Carroll 1 (-1), Team 1 (-21); UT: Dobbs 14-106, Hurd 22-99, Fils-Aime 4-19, Kamara 3-9, Byrd 1-5, Kelly 1-4, Dowdy 1 (-3).

Passing - VT: Evans 20-28-0 208; UT: Dobbs 10-19-1 91.

Receiving — VT: Phillips 7-77, Ford 5-51, Rogers 3-47, Hodges 3-13, McKenzie 1-17, McMillian 1-3; UT: Kamara 3-25, Malone 2-46, Jennings 2-7, Croom 1-9, Smith 1-3, Hurd 1-1



GAME THREE

LLEGE 0

49

LANE STADIUM • BLACKSBURG, VA. • SEPT. 17, 2016 • ATT: 60,054

Virginia Tech quarterback Jerod Evans tied a school record with five touchdowns passes and the Hokies' defense recorded the team's first shutout since 2012, as the Hokies blanked Boston College 49-0 on Saturday in Tech's ACC opener.

Tech moved to 2-1 overall on the season and 1-0 in the ACC. The win marked the second consecutive for the Hokies over BC (1-2, 0-2 ACC) and the seventh in the past nine meetings. The shutout marked the first by Tech since it beat Bowling Green 37-0 in 2012. It marked the Hokies' first shutout of an ACC foe since 2011 when they won 38-0 at Virginia. The shutout marked Tech's first ACC shutout at home since it won 17-0 over UVA in 2006.

Virginia Tech's defense put forth a dominating effort, holding the Eagles to 124 yards. The Hokies forced a three-and-out on 10 BC possessions.

Evans' five scoring tosses tied the mark held by former quarterback Bryan Randall, who threw five touchdown passes in Tech's 50-42 triple overtime loss at Syracuse in 2002. Offensively, the Hokies amassed 476 yards, including 223 on the ground. Marshawn Williams, playing in his first game since tearing his ACL in 2014, led the way with 81 yards.

Evans threw a 15-yard scoring pass to Travon McMillian on the Hokies' second possession to open the scoring and then added touchdown passes of 8 and 30 yards to Isaiah Ford. The latter came with 1:42 left in the first half and gave the Hokies a 21-0 lead, which they took into the locker room.

BIG PLAYS

- Greg Stroman's 29-yard punt return set up Ford's 30-yard touchdown reception. It
 marked Stroman's longest punt return of the season and the seventh of his career
 of 20 yards or more.
- Bucky Hodges hauled in two 17-yard receptions on the same possession in the second quarter and that led to the 8-yard touchdown pass to Ford.
- Evans' 36-yard pass to Cam Phillips on the Hokies' first possession of the second half led to the 7-yard touchdown pass from Evans to Cunningham.
- Leading 28-0 and facing a fourth-and-1 from the BC 20, Tech went for it and Evans gained 12 yards on a keeper leading to his TD pass to Sam Rogers for a 35-0 lead.
- Evans' 47-yard pass to Ford on Tech's final possession of the third quarter led to McMillian's 7-yard touchdown run and gave the Hokies a 42-0 lead.

FUENTE QUOTES

"I don't pay too much attention to (Evans') numbers. I pay more attention to the grade sheet in terms of our decisions on a play-by-play basis. He certainly made some good plays out there and missed a few. I will say this, the last three weeks, he has approached it with a great mindset. It is obviously important for him to play well. You can see that by his preparation. He is a good listener and tries to do what we ask him to do and sometimes he does it on a consistent basis."

"If we eliminate mistakes and stay healthy and do a great job of preparing and doing the things that good teams do, then we'll have that opportunity. My caution to our kids is that you have to do this every day. Do we have a chance to play well on Saturdays regardless of the opponent? Absolutely. That doesn't mean we'll win every game. But it's up to us to give ourselves that opportunity and we gave ourselves that opportunity this week, and in turn, we got some good results."

_	_	_	_		
~	r		Ю	ш	

Boston College		0	0	0	0	-	0	
Virginia Tech		14	7	21	7	-	49	
VT (9:17 - 1st)	-	McMillian 1	5 pas	s from E	vans (Slye	kick)	
VT (1:15 - 1st)	-	Ford 8 pass from Evans (Slye kick)						
VT (1:42 - 2nd)	-	Ford 30 pa	ss fror	n Evans	(Slye	kick)		
VT (11:42 - 3rd)	-	Cunningham 7 pass from Evans (Slye kick)						
VT (7:15 - 3rd)	-	Rogers 4 pass from Evans (Slye kick)						
VT (2:25 - 3rd)	_	McMillian 7	run (S	Sive kick	()			

VT (2:25 - 3rd)	-	McMillian 7 run (Slye	kick)
VT (10:33 - 4th)		Motley 26 run (Slye	kick)
TEAM STATS		VT	LU

First downs	25	6
Rushing yds.	50-223	28-44
Passing yds.	253	80
Return yds.	105	46
Passes	16-27-1	9-29-1
Punts-avg.	6-36.7	13-41.3
Fumbles-lost	0-0	1-1
Penalties-yds.	7-55	12-93
Time of poss.	35:15	24:45
DIVIDITAL STATS		

INDIVIDUAL STATS

Rushing — VT: Williams 15-81, Evans 9-48, Motley 2-37, McMillian 12-36, Rogers 3-15, Reid 3-11, Click 2-1, Team 2 (-3), McKenzie 2 (-3); BC: Jones 5-17, Towles 5-17, Rouse 2-8, Wade 2-4, Hilliman 10-2, Walker 1-0, Willis 3 (-4).

Passing — VT: Evans 16-23-1 253, Motley 0-3-0 0, Click 0-1-0 0; BC: Towles 9-28-1 80, Wade 0-1-0 0.

Receiving — VT: Ford 4-91, Hodges 4-48, Phillips 2-53, Carroll 2-39, McMillian 2-11, Cunningham 1-7, Rogers 1-4; BC: Sweeney 2-30, Garrison 2-14, Smith 2-14, Walker 1-13, Callinan 1-5. Jones 1-4.



GAME FOUR

EAST CAROLINA VIRGINIA TECH

54

LANE STADIUM • BLACKSBURG, VA. • SEPT. 24, 2016 • ATT: 63,712

Virginia Tech quarterback Jerod Evans threw three touchdown passes and ran for a score, and the Hokies made three big plays on special teams, as they scuttled the East Carolina Pirates 54-17 in a non-conference game Saturday afternoon.

The Hokies (3-1) scored on their final five possessions of the first half, including all four of their second-quarter possessions. They jumped out to a 38-0 halftime lead, overwhelming East Carolina (2-2) and snapping a two-game losing streak to the Pirates

Evans completed 13 of 20 passes for a career-high 282 yards and rushed for a career-high 97 more. He entered the game having thrown an ACC-best 10 touchdown passes and has thrown just one interception on the season. He threw touchdown passes of 24 yards to Isaiah Ford, 13 yards to Travon McMillian and 45 yards to Cam Phillips.

Three of the big special teams plays came in the first half. Greg Stroman scored the Hokies' first touchdown on an 87-yard punt return in the first quarter, and a blocked field goal led to a touchdown pass from Evans to Ford. Phillips blocked a punt by East Carolina punter Worth Gregory in the second quarter, and the Hokies took advantage, scoring on a 13-yard pass from Evans to McMillian.

ECU quarterback Philip Nelson had 362 yards passing and two touchdown tosses to Jimmy Williams. The Pirates had 443 yards of offense, but committed the three special teams mistakes, fumbled once and were sacked six times..

OF NOTI

- Stroman's punt returned tied for the third-longest punt return in the modern era (post-1950) and the second career punt return for a touchdown.
- Stroman became just one of 10 Hokies since 1987 to score three or more touchdowns on defense or special teams in his career.
- Ford caught four passes for 117 yards and a TD. The touchdown reception marked the 21st of his career, leaving him one shy of Antonio Freeman's school record.
- Tech's two blocks marked the first time the Hokies had blocked two kicks in the same game since a win over Marshall on Sept. 21, 2013.
- The Hokies scored at least 49 points in back-to-back games for the first time since 1999 when they scored 58 against Rutgers and 62 against Syracuse.

FUENTE QUOTES

"I think our guys are learning how we want them to prepare. That doesn't guarantee that we'll jump out on everyone like that. I do think we have a good mindset and have a good plan. We've got intelligent players who can make adjustments when we need to. I see our team continuing to understand what we're shooting for, so to speak and how we want to play and how we want to prepare.'

"I think he's pretty good. He's been judicious with the ball and he's going to the right place most of the time. He had a couple of balls that I wish he had given us a little better chance to catch today, but he made some plays. He made a big play with his feet in the second half. He's been pretty efficient."

root in the decementality to been pretty emolecut.								
SCORING		1	2	3	4		F	
East Carolina		0	0	14	3	-	17	
Virginia Tech		14	24	9	7	-	54	
VT (10:38 - 1st)	-	Stroman 8	7 punt	return (Slye ki	ck)		
VT (1:46 - 1st)	-	Williams 6 run (Slye kick)						
VT (10:31 - 2nd)	-							

 VT (9:06 - 2nd)
 McMillian 13 pass from Evans (Slye kick)

 VT (4:40 - 2nd)
 Slye 20 FG

 VT (1:05 - 2nd)
 Phillips 13 pass from Evans (Slye kick)

ECU (14:49 - 3rd) - Williams 75 pass from Nelson (Verity kick)

VT (4:51 - 3rd) - Team Safety VT (4:27 - 3rd) - Evans 55 run (Slye kick)

ECU (3:17 - 3rd) - Williams 70 pass from Nelson (Verity kick)

VT (12:21 - 4th) - Motley 1 run (Slye kick)

ECU (6:32 - 4th) - Verity 27 FG

TEAM STATS	VT	ECU
First downs	18	16
Rushing yds.	45-167	35-81
Passing yds.	295	362
Return yds.	156	57
Passes	15-23-0	17-34-0
Punts-avg.	6-45.3	6-38.3
Fumbles-lost	0-0	1-1
Penalties-yds.	4-28	5-43
Time of poss.	30:03	29:57

INDIVIDUAL STATS

Rushing — VT: Evans 10-97, Rogers 9-29, Motley 5-26, McKenzie 4-11, McMillian 9-10, Williams 3-8, Ford 1-1, Team 4 (-15); ECU: Scott 14-69, Summers 10-34, Anderson 2-5, Team 1 (-1), Nelson 7 (-11), Gregory 1 (-15).

Passing — VT: Evans 13-20-0 282, Motley 2-2-0 13, Ford 0-1-0 0; ECU: Nelson 17-34-0 362. Receiving — VT: Ford 4-117, Bradshaw 3-25, Hodges 2-47, Phillips 1-55, Cunningham 1-13, McMillian 1-13, Rogers 1-12, Deablo 1-8, Wilson 1-5; ECU: Jones 10-115, Williams 3-179, Johnson 2-44, Bishop 1-14, Scott 1-10.



KENAN MEMORIAL STADIUM - CHAPEL HILL, N.C. - OCT. 8, 2016 - ATT: 33,000

Playing in a downpour courtesy of Hurricane Matthew, Jerod Evans threw two touchdown passes and rushed for a score, and Virginia Tech's defense forced four turnovers, as the No. 25 Hokies rolled to a 34-3 victory over No. 17 North Carolina on Saturday in an ACC game played at Kenan Stadium.

The win marked Tech's first as a ranked team since 2014 when the Hokies beat Duke in Durham, North Carolina. Tech moved to 4-1 overall on the season, 2-0 in the ACC, and the Hokies also moved to 6-1 against the Tar Heels in games in Chapel Hill since they joined the ACC for the 2004-05 season.

North Carolina had its nine-game home winning streak snapped and fell to 4-2, 2-1 ACC. The Tar Heels failed to score a touchdown in a game for the first time since a 13-0 loss to NC State in Raleigh, North Carolina in 2011.

The four North Carolina turnovers led to 20 Virginia Tech points, and a dropped snap by North Carolina punter Tom Sheldon also led to a Tech touchdown.

North Carolina's first two turnovers led to field goals by Hokies' kicker Joey Slye. Arguably the biggest play in the game came on the Tar Heels' first possession of the second half when quarterback Mitch Trubisky fumbled, and Tech's Woody Baron recovered. That turnover led to a 22-yard touchdown pass from Evans to Sam Rogers that gave the Hokies a 20-3 lead.

Trubisky, who came into the game leading the nation in completion percentage (76.0) and ninth in passing yards per game (342.2), completed just 13 of 33 for 58 yards, with two interceptions.

Evans completed 7 of 17 for 75 yards. He also rushed for 49 yards on a careerhigh 21 carries. Tailback Travon McMillian rushed for 76 yards, as the Hokies amassed 189 of their 264 total yards on the ground.

BIG PLAYS

- Andrew Motuapuaka's second career INT led to the Hokies' final TD, which came on a 4-vard run by McMillian, his third of the season and the 10th of his career.
- Sheldon dropped a snap early in the third quarter, and Tech's Cam Phillips tackled him at the UNC 4. Tech later went for it on fourth down, and Evans scored on a 1-yard run – his second rushing touchdown of the season.
- Greg Stroman's third interception of the season came in the first quarter at the North Carolina 20 and led to a 35-yard field goal by Joey Slye for the Hokies' first score.
 The interception marked the fifth of Stroman's career.
- Slye's second FG also came about because of a North Carolina turnover. Tech's Brandon Facyson stripped Khris Francis of the ball, and the Hokies' Terrell Edmunds recovered at the North Carolina 39. That turnover led to a 28-yard field goal by Slye.
- Tech led 6-3 late in the first half before Evans found Bucky Hodges for a 28-yard gain to the North Carolina 1. That marked Hodges' first – and only – reception of the game and led to Evans' touchdown pass to Cunningham.

FUENTE QUOTE

"I'm awfully proud of our guys in all phases of the game to come in here and pull off the victory. Obviously, it wasn't perfect, but it was a great team effort. We beat a very talented, very well coached, very tough North Carolina team that we have a tremendous amount of respect for. The on thing I will say about the weather is at least you knew that it was going to be something like this leading up to it. I don't know if there is anything schematically that you can do, but at least emotionally we were prepared for whatever Mother Nature threw at us."

SCORING		1	2	3	4		F
Virginia Tech		6	7	14	7	-	34
North Carolina		0	3	0	0	-	3
VT (9:33 - 1st)	-	Slye 35 FG					

VT (9:33 - 1st) - Slye 35 FG VT (5:23 - 1st) - Slye 28 FG NC (10:59 - 2nd) - Weiler 28 FG

VT (1:50 - 2nd) - Cunningham 1 pass from Evans (Slye kick)
VT (12:43 - 3rd) - Rogers 22 pass from Evans (Slye kick)

VT (10:13 - 3rd) - Evans 1 run (Slye kick)
VT (6:13 - 4th) - McMillian 7 run (Slye kick)

TEAM STATS	VT	NC
First downs	18	8
Rushing yds.	66-189	29-73
Passing yds.	75	58
Return yds.	25	39
Passes	7-17-0	13-33-2
Punts-avg.	5-37.6	6-45.7
Fumbles-lost	7-2	3-2
Penalties-yds.	5-29	8-49
Time of poss.	39:59	20:01

INDIVIDUAL STATS

Rushing — VT: McMillian 17-76, Evans 21-49, Williams 10-30, McKenzie 5-25, Phillips 4-22, Carroll 1-10, Rogers 1-1, Ludwig 1-(-11), Team 6 (-13); NC: Logan 14-67, Francis 3-26, Brown 3-0, Trubisky 8-(-2), Sheldon 1-(18).

Passing — VT: Evans 7-17-0 75; NC: Trubisky 13-33-2 58.

Receiving — VT: Phillips 2-20, McMillian 2-4, Hodges 1-28, Rogers 1-22, Cunningham 1-1; NC: Logan 6-30, Hollins 2-8, Switzer 2-2, Howard 1-12, Proehl 1-7, Bargas 1-(-1).



17 VIRGINIA TECH 17

SYRACUSE 31

CARRIER DOME - SYRACUSE, N.Y. - OCT. 15, 2016 - ATT: 33,838

Virginia Tech quarterback Jerod Evans threw for a career-best 307 yards, but it wasn't enough as the No. 17 Hokies fell 31-17 to Syracuse in an ACC game.

With the loss, the Hokies fell to 4-2 overall, 2-1 in the ACC. Tech is now 2-7 at the Carrier Dome. Syracuse moved to 3-4 overall, 1-2 in the ACC.

"First of all, congratulations to Coach [Dino] Babers and his kids," Virginia Tech coach Justin Fuente said. "They played really, really well today. They beat us in all three phases of the game. That falls on me, and we obviously didn't play as well as we should have. That's obviously my responsibility."

The Hokies trailed for much of the game, but tied it early in the fourth quarter on a 10-yard touchdown pass from Evans to receiver Bucky Hodges. The touchdown cut the lead to 17-15, but the Hokies went for two points and converted when Evans found Chris Cunningham for the two, tying the game at 17 with 13:53 remaining.

But Syracuse scored touchdowns on back-to-back possessions to seal the win. Quarterback Eric Dungey's 1-yard run with 7:56 remaining gave the Orangemen a 24-17 lead, and less than three minutes later, Deontae Strickland's 16-yard touchdown run pushed the lead to 31-17.

The game featured more than 1,000 yards of total offense. Unfortunately for the Hokies, Syracuse racked up 561 yards, with Dungey throwing for 311 yards and running for 106. He also threw for a touchdown and ran for one.

Evans completed 20 of 33, with two touchdown passes and one interception, as the Hokies finished with 468 total yards.

BIG PLAYS

- Virginia Tech appeared to cut the game to 14-10 following a 17-yard TD run by Jerod Evans on fourth-and-1 from the Syracuse 17. The officials, though, called a holding penalty on the play, negating the TD, and Slye missed a 45-yard FGA.
- Tech's impressive drive to start the second half was highlighted by a 21-yard pass from Evans to receiver Cam Phillips that gave the Hokies a first down at the Syracuse 12. On the next play, Evans found Ford for the score.
- Evans threw a ball short of Hodges on the first play of the fourth quarter, but Hodges adjusted on it and came up with it for a 27-yard gain to the Syracuse 25. That ultimately led to Evans' 10-yard touchdown pass to Hodges.
- On Syracuse's next drive, it marched into Tech territory and faced a fourth-and-2 from the Tech 37. The Orangemen went for it, and Dungey found Ervin Phillips for a 5-yard gain that gave them the first down. Syracuse went on to score what would be the winning touchdown moments later on Dungey's 1-yard run with 7:56 left.
- Evans tied his career high for completions and set a career high for attempts.
- Ford recorded his 22nd career touchdown reception when he hauled in the 12yard score from Evans. With that reception, he tied former Tech receiver Antonio Freeman for the school record in career touchdown receptions.
- Hodges' touchdown reception marked the 16th of his career. He is now tied for sixth on the all-time list with former receiver Josh Morgan (2004-07).
- Right tackle Jonathan McLaughlin started his 41st career game.
- Defensive end Ken Ekanem started his 32nd consecutive game the longest such streak on the squad.

SCORING	1	2	3	4		F
Virginia Tech	3	0	6	8	-	17
Syracuse	7	10	0	14	-	31
SYR (13:11 - 1st) -	Philips 58	pass fr	om Dui	ngey (N	/lurpl	ny kick
	Slye 36 F				•	•

SYR (14:49 - 2nd) - Estime 84 pass from Strickland (Murphy kick)
SYR (:04 - 2nd) - Murphy 51 FG

VT (11:19 - 3rd) - Ford 12 pass from Evans (Slye kick blocked)

VT (13:53 - 4th) - Hodges 10 pass from Evans (Cunningham from Evans)

SYR (7:56 - 4th) - Dungey 1 run (Murphy kick) **SYR (5:23 - 4th)** - Strickland 16 run (Murphy kick)

TEAM STATS VT SYR First downs 21 32 Rushing yds. 39-161 45-156 Passing yds. 307 405 Return yds. 118 41 Passes 20-33-1 30-55-1 Punts-ava. 5-41.6 3-48.7 Fumbles-lost 1-1 1-0 7-53 8-55 Penalties-yds. Time of poss. 26:35 33:25

INDIVIDUAL STATS

Rushing — VT: Evans 11-61, McMillian 9-39, Williams 5-23, Rogers 8-21, Phillips 2-9, Hodges 1-6, Carroll 3-2; SYR: Dungey 24-106, Strickland 16-69, Neal 2-0, Team 2-(-9), Phillips 1-(-10).

Passing — VT: Evans 20-33-1 307; SYR: Dungey 28-53-1 311, Strickland 1-1-0 84, Philips 1-1-0 10.

Receiving — VT: Ford 8-83, Hodges 5-79, Phillips 3-83, Carroll 2-33, Peoples 1-27, Williams 1-2; SYR: Philips 11-139, Estime 8-131, Ishmael 6-81, Etta-Towa 5-54.



GAME SEVEN

RGINIA TECH

16

37

VIII TEON

LANE STADIUM - BLACKSBURG, VA. - OCT. 20, 2016 - ATT: 63,507

Paced by quarterback Jerod Evans' 259 yards passing, Travon McMillian's 131 yards rushing and a defense that recorded a season-high eight sacks, Virginia Tech rolled to a 37-16 victory over Miami in an ACC game played Thursday night.

Joey Slye added three field goals for the Hokies, who moved to 5-2 overall, 3-1 in the ACC. Tech snapped a two-game losing streak to Miami, which fell to 4-3 overall, 1-3 in league action.

Despite playing without starting defensive linemen Ken Ekanem and Nigel Williams, the Hokies' defense played one of its most productive games of the season, holding Miami to 42 yards rushing in addition to getting the eight sacks. Miami guarterback Brad Kaaya threw for 323 yards, but was sacked the eight times.

The Hokies led 16-9 at halftime thanks to three field goals from Slye and a touchdown pass from Evans to Bucky Hodges. Tech then broke things open with two touchdowns in the third quarter, scoring on a 12-yard pass from Evans to Hodges and a 13-yard touchdown strike from running back Sam Rogers to fullback Steven Peoples. The latter gave the Hokies a 30-16 lead with 4:01 left in the third.

McMillian rushed a season-high 18 times and finished with the second-most rushing yards in his career. The game marked his second 100-yard performance of the season (Tennessee) and was the biggest chunk of an evening in which Tech rushed for a season-high 251 yards.

Evans, who sealed the game with a 34-yard, fourth-quarter touchdown run, completed 21 of 33, with two touchdowns and no interceptions, and he also rushed for 98 yards. The Hokies finished with 523 yards of offense.

RIG DI AYS

- Sam Rogers' career-long 52-yard reception in the second quarter set up Hodges'
 7-yard touchdown reception. The touchdown was the only one of the half for the Hokies, and Rogers' reception broke his previous career long of 51 yards, which came last season against Ohio State.
- Tech faced third-and-7 from the Miami 38 late in the first half when Evans found Isaiah Ford for a 9-yard gain to the Miami 29. The drive stalled after that, but the play led to a 38-yard field goal by Slye to give the Hokies a 16-3 lead.
- Miami cut the Tech lead to 23-16 midway through the third quarter, but the Hokies answered with a 75-yard drive. An 11-yard pass from Evans to Hodges on thirdand-9 kept the drive going and ultimately led to a 13-yard touchdown pass from Sam Rogers to Steven Peoples that gave the Hokies a 30-16 lead.
- Miami's best chance in the fourth ended at the Tech 25. The Canes faced a thirdand-14, and Tech's Trevon Hill sacked Kaaya on the play for a 6-yard loss. Kaaya's pass on fourth down fell incomplete, giving the Hokies the ball with 5:51 to go.

FUENTE QUOTE

"We didn't have time to dwell on what happened last week, as much as we didn't like it. We had to pour all of our focus into the game because it was coming quickly. I felt good about our plan and the way we practiced heading into the game. I felt confident in our ability to attack the short week. I think our kids sensed that and accepted the plan in terms of what we were going to do offensively and defensively – and went out and executed it very well."

SCORING	- 1	2	3	4		F
Miami	3	6	7	0	-	16
Virginia Tech	3	13	14	7	_	37

VT (10:45 - 1st) - Slye 47 FG
UM (1:42 - 1st) - Badgley 29 FG
VT (8:35 - 2nd) - Slye 27 FG

VT (5:51 - 2nd) - Hodges 7 pass from Evans (Slye kick)

VT (1:28 - 2nd) - Slye 38 FG

 VT (10:01 - 3rd)
 Berrios 25 pass from Kaaya (Badgley kick)

 VT (10:01 - 3rd)
 Hodges 12 pass from Evans (Slye kick)

 UM (7:57 - 3rd)
 Herndon 35 pass from Kaaya (Badgley kick)

 VT (4:01 - 3rd)
 Peoples 13 pass from Rogers (Slye kick)

VT (2:45 - 4th) - Evans 34 run (Slye kick)

TEAM STATS	VT	UM
First downs	28	15
Rushing yds.	44-251	29-42
Passing yds.	272	323
Return yds.	5	0
Passes	22-34-0	23-38-1
Punts-avg.	5-47.6	8-42.1
Fumbles-lost	0-0	1-0
Penalties-yds.	2-25	6-62
Time of poss.	30:32	29:28

INDIVIDUAL STATS

Rushing — VT: McMillian 18-131, Evans 13-98, Williams 6-28, Carroll 1-9, Rogers 1-0, Phillips 1-(-1), Team 3-(-11), Ford 1-(-11); UM: Yearby 9-59, Walton 11-38, Kaaya 9-(55). Passing — VT: Evans 21-33-0 259, Rogers 1-1-0 13; UM: Kaaya 23-38-1 323. Receiving — VT: Hodges 7-66. Phillips 7-64, Ford 4-46, Rogers 2-72, Peoples 1-13, Cunningham 1-11; UM: Coley 5-49, Herndon 4-53, Richards 3-78, Njoku 3-69, Walton 3-11, Berrios 2-25, Lewis 2-25, Harris 1-13.

25 VIRGINIA TECH 39

Put

PITTSBURGH

36

HEINZ FIELD - PITTSBURGH, PA. - OCT. 27, 2016 - ATT: 40,254

Virginia Tech kicker Joey Slye tied a school and ACC record with six field goals and Jerod Evans threw for 406 yards and two touchdowns, lifting the Hokies to a 39-36 victory over Pittsburgh in an ACC game Thursday night. With the win, the Hokies moved to 6-2 overall, 4-1 in the ACC and stayed in position with North Carolina in the battle for the Coastal Division crown. The Hokies also won in Pittsburgh for the first time since 1999 and won at Heinz Field for the first time.

Pittsburgh (5-3, 2-2 ACC) tied the game at 29 on a 5-yard TD run by offensive lineman Brian O'Neill and two-point conversion pass from Nathan Peterman to James Conner with 13:25 left in the game. But the Hokies took a 32-29 lead on Slye's sixth field goal, which came with 9:39 to go, and then Evans threw a 16-yard touchdown pass to Isaiah Ford with 7:20 remaining, giving the Hokies a 39-29 lead.

The TD reception capped a string in which Tech scored on six straight drives The Panthers scored on a TD pass from Peterman to Jester Weah with 2:31 left, but the Hokies got a first down on the ensuing possession and ran out the clock.

Tech finished with 556 yards of offense. Evans completed 24 of 40, and Ford, Bucky Hodges and Cam Phillips all finished with more than 100 yards receiving – marking the first time in school history that three players have caught more than 100 yards worth of passes in a single game.

Pittsburgh's James Conner rushed for 141 yards and three touchdowns. The Panthers finished with 458 yards.

BIG PLAYS

- After taking a 3-0 lead on a 31-yard FG by Slye, Tech's second score came courtesy of a Pittsburgh turnover. On the ensuing kickoff, Pittsburgh's Quadree Henderson was stripped by Divine Deablo, and Tech's Jovon Quillen recovered. That led to a 21-yard field goal by Slye to give the Hokies a 6-0 lead.
- A costly Pittsburgh penalty helped the Hokies score toward the end of the first half. Ryan Lewis and Bucky Hodges got tangled up near the goal line and Lewis received a flag for pass interference, giving the Hokies a first down at the Pittsburgh 21. That ultimately led to an 11-yard touchdown pass from Evans to Chris Cunningham.
- Evans' best pass of the game came late in the third quarter when he completed a beautiful ball to Cam Phillips for a 35-yard gain to the Pittsburgh 2. On the next play, Marshawn Williams scored, giving the Hokies a 29-21 lead.
- Tech's final TD came on a three-play drive. It started with a 41-yard pass to Phillips and ended with Ford's 23rd career TD catch, breaking the school record.
 FUENTE QUOTE

"I'm awfully proud of our guys for the way they played," Tech coach Justin Fuente said of his team. "Obviously, it wasn't perfect, but we played a really good football team – a good football team in all three phases of the game. Every time we got a stop, or every time we gained yards, they were hard earned. Our kids did a great job battling through the ups and downs and ebbs and flows of the ball game. We found a way to get the job done, and I'm awfully proud of kids. It was a great team effort."

SCORING 1 2 3 4 F Virginia Tech 6 10 13 10 39 Pittsburgh 0 14 7 15 36 VT (11:05 - 1st) Slye 31 FG

VT (8:05 - 1st) - Slye 21 FG VT (13:08 - 2nd) - Slye 22 FG

PITT (4:14 - 2nd) - Conner 6 run (Blewitt kick)

VT (2:00 - 2nd) - Cunningham 11 pass from Evans (Slye kick)

PITT (:14 - 2nd) - Conner 1 run (Blewitt kick)
PITT (11:27 - 3rd) - Conner 1 run (Blewitt kick)

VT (7:00 - 3rd) - Slye 26 FG **VT (2:44 - 3rd)** - Slye 37 FG

VT (:07 - 3rd) - Williams 2 run (Slye kick)

PITT (13:25 - 4th) - O'Neill 5 run (Conner from Peterman)

VT (9:39 - 4th) - Slye 22 FG

VT (7:20 - 4th) - Ford 16 pass from Evans (Slye kick)
PITT (2:31 - 4th) - Weah 7 pass from Peterman (Blewitt kick)

TEAM STATS	VT	PITT
First downs	29	17
Rushing yds.	39-150	32-180
Passing yds.	406	278
Return yds.	98	57
Passes	24-43-0	14-23-1
Punts-avg.	3-31.3	6-39.8
Fumbles-lost	1-0	3-1
Penalties-yds.	4-35	9-63
Time of poss.	33:17	26:43

INDIVIDUAL STATS

Rushing — VT: Phillips 5-43, Evans 11-33, Williams 8-29, Ford 1-26, Motley 7-24, Team 1-(-1), McMillian 6-(-3); PITT: Conner 19-141, Peterman 5-33, O'Neill 1-5, Aston 1-4, Ford 1-1, Henderson 5-(-4).

Passing — VT: Evans 24-40-0 406, Motley 0-3-0 0; PITT: Peterman 13-22-1 267; Tipton 1-1-0 11.

Receiving — VT: Ford 10-143, Hodges 6-145. Phillips 6-109, Cunningham 1-11, Rogers 1- (-2); PITT: Weah 4-46, Henderson 3-47, Ford 3-59, Orndoff 2-96, Peterman 1-11, Tipton 1-19.

THE LAST TIME

			-		
П	ГΙ			M	П
ш		_	//	-	
ш		ь.	м	111	/ 1

ILAW	
Scored 90+ points	99, vs. Emory & Henry, 1919
Scored 80-89 points	86, vs. Roanoke College, 1905
Scored 70-79 points	77, vs. Akron, 1995
Scored 60-69 points	66, vs. Appalachian State, 2011
Scored 50-59 points	54, vs. East Carolina, 2016
Scored 40-49 points	49, vs. Boston College, 2016
Back-to-back 40+ games	vs. BC (49), vs. ECU (54), 2016
Three straight 40+ games at NCSU	(41), vs. CMU (45), vs. WF (52), 2010
Four straight 40+ gamesNCSU (41),	CMU (45), WF (52), Duke (44), 2010
Rushed for 500+ yards	500, at Pittsburgh, 1993
Rushed for 400-499 yards	444, vs. Marshall, 2009
Rushed for 300-399 yards	308, vs. Western Michigan, 2014
Rushed for 200-299 yards	251, vs. Miami, 2016
Passed for 500+ yards	504, at Syracuse, 2002
Passed for 400-499 yards	406, at Pittsburgh, 2016
Passed for 300-399 yards	307 at Syracuse, 2016
Passed for 200-299 yards	272, vs. Miami, 2016
Rushed/Passed for 200+ yards	vs. Miami 2016
	251 rush, 272 pass
Had 600+ yards in total offense	605, vs. Wake Forest, 2010
Had 500-599 yards in total offens	, , ,
Scored on first offensive play	at Pittsburgh, 2016
	Joey Slye 31yd FG
Won on final offensive play	vs. Virginia, 2012
	Cody Journell 29 yd FG
Lost on final offensive play	North Carolina, 2015
	5-yd pass from Marquise Williams (OT)
Won in overtime	29-21, vs. Marshall, 2013
Lost in overtime	30-27 (OT), vs. North Carolina, 2015
Recorded a safety	vs. East Carolina, 2016
Recorded two defensive TDs	at Boston College, 2008
Zero punts in a game	vs. James Madison, 2010
Zero sacks allowed in a game	vs. East Carolina, 2016
Recorded a shutout	vs. Boston College, 2016
Held opp. to 0 yards or less rushing	-15, vs. Florida State, 2012
Blocked two kicks in a game	vs. East Carolina, 2016
Scored special teams TD	vs. East Carolina, 2016
Scored defensive & special teams TD	
Played an overtime game	vs. Duke [4 OT], 2015

INDIVIDUAL

	-
Rushed for 200+ yards	253, Darren Evans, vs. Maryland, 2008
Rushed for 150-199 yards	157, J.C. Coleman, vs. Cincinnati, 2014
Two players rushed for 100	yards NC State, 2010
1)	Darren Evans, 160 yds. & Tyrod Taylor, 121 yds.)
Three players rushed for 100	0 yards at South Carolina, 1974
Phil Rogers (12	20), Roscoe Coles (111) & George Heath (104)
Had 40+ carries	42, Cyrus Lawrence, vs. Memphis St., 1981
Had 30-39 carries	33, Travon McMillian, at Boston College, 2015
Had 20-29 carries	21, Travon McMillian, North Carolina, 2015
Had two players with 20+ c	arries Logan Thomas (23) &
	Trey Edmunds (22) vs. Marshall, 2013
Rushed for 6 TDs	Tommy Francisco, vs. VMI, 1966
Rushed for 5 TDs	Lee Suggs, at UCF, 2000
Rushed for 4 TDs	Trey Edmunds, at Miami, 2013
Rushed for 3 TDs	David Wilson, vs. Appalachian State, 2011
Rushed for 2 TDs	Travon McMillian, vs. Tulsa, 2015
Passed for 500+ yards	504, Bryan Randall, at Syracuse, 2002
Passed for 300-499 yards	406, Jerod Evans, at Pittsburgh, 2016
Passed for 200-299 yards	259, Jerod Evans, vs. Miami, 2016
Two QBs each pass for 100	+ yards vs. Appalachian State, 2011
((Logan Thomas, 149 yds. & Mark Leal, 113 yds.)

Passed for 5 TDs	Jerod Evans, vs Boston College, 2016
Passed for 4 TDs	Jerod Evans, vs. Liberty, 2016
Passed for 3 TDs	Jerod Evans, vs. East Carolina, 2016
Passed for 2 TDs	Jerod Evans, at Pittsburgh , 2016
Two QBs with 2 TD passes apid	ece Logan Thomas and Mark Leal
	vs. Appalachian State, 2011
Had 50+ pass attempts	56, Michael Brewer, vs. East Carolina, 2014
Had 40-49 pass attempts	40, Jerod Evans, at Pittsburgh, 2016
Had 30-39 pass attempts	33, Jerod Evans, Miami, 2016
Had 20-29 pass attempts	20, Jerod Evans vs. East Carolina, 2016
	1, Michael Brewer, vs. Boston College, 2014
Had 20-29 pass comps	24, Jerod Evans, at Pittsburgh, 2016
QB rush/pass for 100 yards	Logan Thomas, at Miami, 2012
Had 40 L recentions	(124 rush, 199 pass)
Had 10+ receptions	10, Isaiah Ford, at Pittsburgh, 2016 279, Ernest Wilford, at Syracuse, 2002
Had 250+ yards receiving Had 200-249 yards receiving	227, Isaiah Ford, vs. Tulsa, 2015
	117, Isaiah Ford, vs. East Carolina, 2016
Three players with 100+ rec	
	Bucky Hodges (145), Cam Phillips (109)
Had 4 TD receptions	Ernest Wilford at Syracuse, 2002
Had 3 TD receptions	Bucky Hodges, vs. Duke (4 OT), 2015
Had 2 TD receptions	Isaiah Ford, vs Boston College, 2016
Intercepted 3 passes	Kendall Fuller, vs. Duke, 2013
Intercepted 2 passes	Greg Stroman, vs Liberty, 2016
Returned a KO for TD	Demitri Knowles, at North Carolina, 2012
Returned punt for TD	Greg Stroman, vs. East Carolina, 2016
Returned an INT for TD	Andrew Motuapuaka, vs. Furman, 2015
	ndrew Motuapuaka at Boston College, 2015
Returned blocked punt for TD	Adonis Alexander, at Purdue, 2015
Returned blocked FG for TD	D.J. Parker, vs. Georgia Tech, 2005
Returned blocked PAT for 2 pts	
Blocked an extra point	Dadi Nicolas, vs. Miami, 2014
Blocked a FG	Vinny Mihota vs. Syracuse, 2016
Blocked a punt	Cam Phillips, vs. East Carolina, 2016
Scored a def. and special teams	
VS.	Arkansas St., 2002 (49-yd. INT & 69-yd. PR)
Returned two punts for TDs	DeAngelo Hall
	vs. Syracuse, 2003 (58 & 60 yds.)
Successful 2-point conversion	vs. Duke (4 OT), 2015
	Travon McMillian, rush
Made 6 FGs	Joey Slye, at Pittsburgh, 2016
Made 5 FGs	Chris Kinzer, vs. Vanderbilt, 1986
Made 4 FGs	Joey Slye, at Boston College, 2015
Made 3 FGs	Joey Slye, vs Miami, 2016
Kicked a 60+ FG	61, Wayne Latimer, vs. Florida State, 1975
Kicked a 50-59 FG	56, Cody Journell, at Boston College, 2013
Kicked a 40-49 FG	47, Joey Slye, vs. Miami, 2016
Kicked two 40+ yards FGs in o	
Kicked a 70+ punt	75, Michael Branthover, at Duke, 2011
Kicked a 60-69 punt	61. Mitchell Ludwig, vs. Miami, 2016



THE LAST TIME - OPPONENT

-		_	_	_
т	 _		100	
		//	- 11	7.1
		ш		V/III
	_		- 111	7 1

Scored 70+ points	77, Alabama 1973
Scored 60-69 points	66, Washington & Lee, 1951
	, 0 ,
Scored 50-59 points	52 ,Tulsa, 2015
Scored 40-49 points	45, Tennessee, 2016
Dock of Co. COO.	E40 Alabama 40E0
Rushed for 500+ yards	748, Alabama, 1973
Rushed for 400-499 yards	461, Alabama, 1972
Rushed for 300-399 yards	360, No. 1 Ohio State, 2015
Rushed for 200-299 yards	268, vs Tennessee, 2016
Had 50-99 yards rushing	73, North Carolina, 2016
Had FEWER than 50 yards rushing	42, Miami, 2016
Passed for 500+ yards	NEVER
Passed for 400-499 yards	450, Syracuse, 2016
Passed for 350-399 yards	362, East Carolina, 2016
Had 50-99 yards passing	58, North Carolina, 2016
Had FEWER than 50 yards passing	20, Duke, 2008
Had 800+ yards in total offense	833, Alabama, 1973
Had 700-799 yards in total offense	NEVER
Had 600-699 yards in total offense	604, Syracuse, 2002
Had 500 500 wards in total affance	E00 T-I 001E
Had 500-599 yards in total offense	563, vs. Tulsa, 2015
nad 500-599 yards in total oliense	563, vs. Tulsa, 2015
Recorded a safety	Boston College [2], 2008
·	· ·
Recorded a safety	Boston College [2], 2008
Recorded a safety Recorded a defensive TD	Boston College [2], 2008 Georgia Tech, 2015
Recorded a safety Recorded a defensive TD Shut out Tech	Boston College [2], 2008 Georgia Tech, 2015 Cincinnati, 1995
Recorded a safety Recorded a defensive TD Shut out Tech Blocked two kicks in a game	Boston College [2], 2008 Georgia Tech, 2015 Cincinnati, 1995 Duke, 2006

INDIVIDUAL

Had 11+ receptions

Had 250+ yards receiving

INDIVIDUAL	
Rushed for 200+ yards	249, Duke Johnson, Miami, 2014
Rushed for 150-199 yards	169, James Summers, East Carolina, 2015
Rushed for 100-149 yards	146, J. Connor, Pittsburgh, 2016
Two players rushed for 100 yard	s Miami, 2014
	Duke Johnson (249) & Gus Edwards (115)
Three players rushed for 100 yas	rds NEVER
Had 40+ carries	44, Paul Palmer, Temple, 1986
Had 35-39 carries	38, Derrick Knight, Boston College, 2003
Rushed for 6 TDs	Willis McGahee, Miami, 2002
Rushed for 5 TDs	NEVER
Rushed for 4 TDs	Chris Brantley, Rutgers, 1992
Rushed for 3 TDs	J. Connor, Pittsburgh, 2016
Rushed for 2 TDs	Josh Dobbs, Tennessee, 2016
Passed for 500+ yards	NEVER
Passed for 400-499 yards	427, Shane Carden, East Carolina, 2014
Passed for 300-399 yards	323, Brad Kaaya, Miami, 2016
Passed for 5 TDs	NEVER
Passed for 4 TDs	Thomas Sirk, Duke (4 OT), 2011
Passed for 3 TDs	Josh Dobbs, Tennessee, 2016
Had 50+ pass attempts	53, Eric Dungey, Syracuse, 2016
Had 40-49 pass attempts	44, Dane Evans, Tulsa, 2015
Had 30-39 pass attempts	38, Brad Kaaya, Miami, 2016
Had 30+ pass completions	30, Dominique Davis, East Carolina, 2010
Had 20-29 pass comps	23, Brad Kaaya, Miami, 2016
QB rush/pass for 100 yards	Eric Dungey, Syarcuse, 2016

311 yds passing, 109 yds rushing

11, Ervin Phillips, Syracuse, 2016

NEVER

Had 200-249 yards receiving	
Had 100+ yards receiving	179, Jimmy Williams, East Carolina, 2016
Two players w/100+ yards	receiving Syracuse, 2016
	Ervin Phillips, 139 & Brisley Estime, 131
Had 4 TD receptions	Chris Brantley, Rutgers, 1992
Had 3 TD receptions	Coby Fleener, Stanford, 2011
Had 2 TD receptions	Jimmy Williams, East Carolina, 2016
Intercepted 3 passes	Aaron Beasley, West Virginia, 1994
Intercepted 2 passes	Arti Burns, Miami, 2015
Returned a KO for TD	Christion Jones, Alabama, 2013
Returned punt for TD	William Likely, Maryland, 2013
Returned an INT for TD	David Dean, Virginia, 2014
Returned/recovered a fum	ble for TD Alpha Jalloh, Liberty, 2016
Returned blocked punt for TD	T.J. Lee, East Carolina, 2008
Returned blocked FG for TD	NEVER
Returned blocked PAT for 2 p	ts Nigel Bradham, Florida State, 2010
Blocked an extra point	Richard Ash, Western Michigan, 2014
Blocked a FG	Jaquan Johnson, Miami, 2016
Blocked a punt	Gabriel Terry, Miami, 2012
2-point conversion	Pittsburgh, 2016
	Nathan Peterman pass to James Conner

Made 6 FGs	NEVER
Made 5 FGs	Alex Henery, Nebraska, 2009
Made 4 FGs	Will Snyderwine, Duke, 2009
Made 3 FGs	Ross Martin, Duke (4 OT), 2015
Kicked a 60+ FG	NEVER
Kicked a 50-59 FG	51, Cole Murphy, Syracuse, 2016
Kicked two 50+ FGs	51 & 53, Ross Martin, Duke, 2013
Kicked a 40-49 FG	42 & 42, Ian Frye, Virginia, 2015

Kicked a 70+ punt 76, Alex Henery, Nebraska, 2009
Kicked a 60-69 punt 62, Worth Gregory, East Carolina, 2016

TURNOVERS

THE LAST TIME TECH...

Lost two fumbles	at North Carolina, 2016
Lost three fumbles	vs. Miami, 2014
Lost four fumbles	vs. Liberty, 2016
Lost five or more fumbles	5, vs. Tennesse, 2016

Threw three interceptions at Miami, Brenden Motley, 2015
Threw four interceptions vs. Duke, 2013
Threw five interceptions vs. Virginia, 1994
Threw six or more interceptions 7, vs. Florida St., 1959

THE LAST TIME AN OPPONENT...

Lost two fumbles	North Carolina, 2016
Lost three fumbles	North Carolina (OT), 2015
Lost four fumbles	Arkansas St., 2002
Lost five or more fumbles	5, Clemson, 1985
Threw three interceptions	Ohio State, 2014
Threw four interceptions	Duke, 2013
Threw five interceptions	Georgia Tech, 2007
Threw six or more interceptions	6, Rutgers, 1998

VIRGINIA TECH FOOTBALL 2016 SEASON - AS OF OCTOBER 28

RECORD	OVERALL	HOME	AWAY	NEUTRAL
ALL GAMES	6-2	4-0	2-1	0-1
CONFERENCE	4-1	2-0	2-1	0-0
NON-CONFERENCE	2-1	2-0	0-0	0-1

	DATE	OPPONENT	LOCATION	TV	SC	ORE	ATTEND
	Sep 03, 2016	Liberty	Blacksburg, Va.	ACC NETWORK	W	36-16	62,234
!	Sep 10, 2016	vs. (17/14) Tennessee	Bristol Motor Speedway	ABC	L	24-45	156,990
*	Sep 17, 2016	Boston College	Blacksburg, Va.	ESPNU	W	49-0	60,054
	Sep 24, 2016	East Carolina	Blacksburg, Va.	ACC NETWORK	W	54-17	63,712
*	Oct 08, 2016	at (17/16) North Carolina	Chapel Hill, N.C.	ABC/ESPN2	W	34-3	33,000
*	Oct 15, 2016	at Syracuse	Syracuse, N.Y.	ESPNU	L	17-31	33,838
*	Oct 20, 2016	Miami	Blacksburg, Va.	ESPN	W	37-16	63,507
*	Oct 27, 2016	at Pittsburgh	Pittsburgh, Pa.	ESPN	W	39-36	40,254
*	Nov 05, 2016	at Duke	Durham, N.C.		TBA		
*	Nov 12, 2016	Georgia Tech	Blacksburg, Va.		T	BA	
	Nov 19, 2016	at Notre Dame	Notre Dame, Ind.	NBC	3:3) PM	
*	Nov 26, 2016	Virginia	Blacksburg, Va.		TBA		
%	Dec 03, 2016	Atantic vs. Costal	Camping World Stadium		T	BA	
* - Atlantic Coast Conference Game		Rankings: (AP/Coaches)	Rankings: (AP/Coaches)				
! - Battle at Bristol (Bristol, Tenn.)							

- Atlantic Guast G	uniterence dani
! - Battle at Bristol	(Bristol, Tenn.)

% - ACC	Champ	oionship	(Orlan	do, Fla.)

RUSHING	GP	ATT	GAIN	LOSS	NET	AVG	TD	LONG	AVG/G
Travon McMillian	8	98	489	34	455	4.6	3	69	56.9
Jerod Evans	8	96	547	97	450	4.7	3	55	56.2
Marshawn Williams	6	47	202	3	199	4.2	2	19	33.2
Sam Rogers	8	33	110	1	109	3.3	0	9	13.6
Brenden Motley	6	15	92	0	92	6.1	2	26	15.3
Cam Phillips	8	17	88	1	87	5.1	0	20	10.9
Shai McKenzie	6	20	82	6	76	3.8	1	9	12.7
C.J. Carroll	8	8	48	4	44	5.5	0	16	5.5
Bucky Hodges	8	6	32	0	32	5.3	0	7	4.0
Deshawn McClease	1	8	28	1	27	3.4	0	7	27.0
Isaiah Ford	8	3	27	11	16	5.3	0	26	2.0
D.J. Reid	4	3	11	0	11	3.7	0	5	2.8
Henri Murphy	7	1	3	0	3	3.0	0	3	0.4
Jack Click	1	2	2	1	1	0.5	0	2	1.0
Mitchell Ludwig	8	1	0	11	-11	-11.0	0	0	-1.4
TEAM	8	18	0	58	-58	-3.2	0	0	-8.3
TOTAL	8	376	1761	228	1533	4.1	11	69	191.6
OPPONENTS	8	279	1192	287	905	3.2	10	41	113.1

PASSING	GP	EFFIC	ATT-CMP-INT	PCT	YDS	TD	LONG	AVG/G
Jerod Evans	8	166.03	141-226-2	62.4	2011	21	55	251.4
Brenden Motley	6	62.92	7-17-0	41.2	44	0	12	7.3
Sam Rogers	8	539.20	1-1-0	100.0	13	1	13	1.6
Isaiah Ford	8	0.00	0-1-0	0.0	0	0	0	0.0
Jack Click	1	0.00	0-1-0	0.0	0	0	0	0.0
TOTAL	8	159.07	149-246-2	60.6	2068	22	55	258.5
OPPONENTS	8	107.76	125-258-10	48.4	1667	10	84	208.4

RECEIVING	GP	NO.	YDS	AVG	TD	LONG	AVG/G
Isaiah Ford	8	46	648	14.1	6	47	81.0
Cam Phillips	8	33	514	15.6	2	55	64.2
Bucky Hodges	8	31	468	15.1	5	36	58.5
Sam Rogers	8	9	155	17.2	3	52	19.4
C.J. Carroll	8	6	81	13.5	0	29	10.1
Travon McMillian	8	6	31	5.2	2	15	3.9
Chris Cunningham	8	5	43	8.6	3	13	5.4
Shai McKenzie	6	3	28	9.3	0	17	4.7
Jaylen Bradshaw	7	3	25	8.3	0	10	3.6
Steven Peoples	8	2	40	20.0	1	27	5.0
Devin Wilson	5	2	13	6.5	0	8	2.6
Henri Murphy	7	1	12	12.0	0	12	1.7
Divine Deablo	8	1	8	8.0	0	8	1.0
Marshawn Williams	6	1	2	2.0	0	2	0.3
TOTAL	8	149	2068	13.9	22	55	258.5
OPPONENTS	8	125	1667	13.3	10	84	208.4

TEAM STATISTICS	HOKIES	OPPONENT
SCORING	290	161
Points Per Game	36.2	20.1
Points Off Turnovers	37	37
FIRST DOWNS	184	121
Rushing	70	43
Passing	99	66
Penalty	15	12
RUSHING YARDAGE	1533	905
Yards gained rushing	1761	1192
Yards lost rushing	228	287
Rushing Attempts	376	279
Average Per Rush	4.1	3.2
Average Per Game	191.6	113.1
TDs Rushing	11	10
PASSING YARDAGE	2068	1667
Comp-Att-Int	149-246-2	125-258-10
Average Per Pass	8.4	6.5
Average Per Catch	13.9	13.3
Average Per Game	258.5	208.4
TDs Passing	230.3	10
TOTAL OFFENSE		2572
Total Plays	3601 622	537
Average Per Play	5.8	4.8
Average Per Game	450.1	321.5
KICK RETURNS: #-Yards	22-444	12-224
PUNT RETURNS: #-Yards	28-243	7-30
INT RETURNS: #-Yards	10-19	2-19
KICK RETURN AVERAGE	20.2	18.7
PUNT RETURN AVERAGE	8.7	4.3
INT RETURN AVERAGE	1.9	9.5
FUMBLES-LOST	19-12	13-6
PENALTIES-Yards	41-353	67-500
Average Per Game	44.1	62.5
PUNTS-Yards	40-1587	56-2338
Average Per Punt	39.7	41.8
Net punt average	37.9	36.3
KICKOFFS-Yards	58-3769	36-2253
Average Per Kick	65.0	62.6
Net kick average	41.3	41.2
TIME OF POSSESSION/Game	32:38	27:22
3RD-DOWN Conversions	48/121	30/119
3rd-Down Pct	40%	25%
4TH-DOWN Conversions	3/7	5/16
4th-Down Pct	43%	31%
SACKS BY-Yards	20-127	14-75
MISC YARDS	24	0
TOUCHDOWNS SCORED	34	21
FIELD GOALS-ATTEMPTS	16-20	5-9
ON-SIDE KICKS	0-0	0-0
RED-ZONE SCORES	(38-43) 88%	(16-21) 76%
RED-ZONE TOUCHDOWNS	(24-43) 56%	(12-21) 57%
PAT-ATTEMPTS	(32-33) 97%	(18-20) 90%
	(32 00) 01/0	(10 20) 00/0

ATTENDANCE	HOKIES	OPPONENT
TOTAL	249507	107092
Games/Avg Per Game	4/62377	3/35697
Neutral Site Games		1/156990

SCORE BY QUARTERS	1ST	2ND	3RD	4TH	TOTAL
Virginia Tech	67	78	89	56	290
Opponents	16	64	35	46	161

NO.	YDS	AVG	TD	LONG
22	216	9.8	1	87
3	36	12.0	0	19
1	-8	-8.0	0	0
1	1	1.0	0	0
1	-2	-2.0	0	0
0	0	0.0	0	0
28	243	8.7	1	87
7	30	4.3	0	20
	22 3 1 1 1 0 28	22 216 3 36 1 -8 1 1 1 -2 0 0 28 243	22 216 9.8 3 36 12.0 1 -8 -8.0 1 1 1.0 1 -2 -2.0 0 0 0.0 28 243 8.7	22 216 9.8 1 3 36 12.0 0 1 -8 -8.0 0 1 1 1.0 0 1 -2 -2.0 0 0 0 0.0 0 28 243 8.7 1

INTERCPETIONS	NO.	YDS	AVG	TD	LONG
Greg Stroman	3	0	0.0	0	0
Terrell Edmunds	3	15	5.0	0	15
Mook Reynolds	2	4	2.0	0	3
Andrew Motuapuaka	1	0	0.0	0	0
Adonis Alexander	1	0	0.0	0	0
TOTAL	10	19	1.9	0	15
OPPONENTS	2	19	9.5	0	19

KICK RETURNS	NO.	YDS	AVG	TD	LONG
Greg Stroman	20	423	21.1	0	37
Der'Woun Greene	1	15	15.0	0	15
Tim Settle	1	6	6.0	0	4
Adonis Alexander	0	0	0.0	0	0
TOTAL	22	444	20.2	0	37
OPPONENTS	12	224	18.7	0	31

FUMBLE RETURNS	NO.	YDS	AVG	TD	LONG
Woody Baron	1	9	9.0	0	9
Andrew Motuapuaka	1	9	9.0	0	9
TOTAL	2	18	9.0	0	9
OPPONENTS	1	71	71.0	1	71

VIRGINIA TECH	OPPONENTS
52,(34),(34)	-
47,(26)	(34),47
-	-
(20)	[26],(27)
(35),(28)	(28)
(36),45	[53],(51),51
(47),(27),(38),[42]	(29)
(31),(21),(22),(26),(37),(22)	-
	52,(34),(34) 47,(26) - (20) (35),(28) (36),45 (47),(27),(38),[42]

Numbers in (parentheses) indicate field goal was made. Numbers in [brackets] indicate field goal was blocked.

PUNTING	NO.	YDS	AVG	LONG	TB	FC	120	50+	BLKD
Mitchell Ludwig	38	1507	39.7	61	2	16	18	7	0
Greg Stroman	2	80	40.0	45	0	0	1	0	0
TOTAL	40	1587	39.7	61	2	16	19	7	0
OPPONENTS	56	2338	41.8	62	3	12	7	10	1

KICKOFFS	NO.	YDS	AVG	TB	OB	RETN	NET	YDLN
Joey Slye	58	3769	65.0	46	0	224	40.2	24
TOTAL	58	3769	65.0	46	0	224	41.3	23
OPPONENTS	36	2253	62.6	13	1	444	41.2	23

				PA	TS				
SCORING	TD	FGS	KICK	RUSH	RCV	PASS	DXP	SAFETY	POINTS
Joey Slye	0	16-20	32-33	0-0	0	0-0	0	0	80
Isaiah Ford	6	0-0	0-0	0-0	0	0-0	0	0	36
Bucky Hodges	5	0-0	0-0	0-0	0	0-0	0	0	30
Travon McMillian	5	0-0	0-0	0-0	0	0-0	0	0	30
Chris Cunningham	3	0-0	0-0	0-0	1	0-0	0	0	20
Sam Rogers	3	0-0	0-0	0-0	0	0-0	0	0	18
Jerod Evans	3	0-0	0-0	0-0	0	1-1	0	0	18
Marshawn Williams	2	0-0	0-0	0-0	0	0-0	0	0	12
Cam Phillips	2	0-0	0-0	0-0	0	0-0	0	0	12
Brenden Motley	2	0-0	0-0	0-0	0	0-0	0	0	12
Greg Stroman	1	0-0	0-0	0-0	0	0-0	0	0	6
Shai McKenzie	1	0-0	0-0	0-0	0	0-0	0	0	6
Steven Peoples	1	0-0	0-0	0-0	0	0-0	0	0	6
TEAM	0	0-0	0-0	0-0	0	0-0	0	2	4
TOTAL	34	16-20	32-33	0-0	1	1-1	0	2	290
OPPONENTS	21	5-9	18-20	0-0	1	1-1	0	0	161

TOTAL OFFENSE	G	PLAYS	RUSH	PASS	TOTAL	AVG/G
Jerod Evans	8	322	450	2011	2461	307.6
Travon McMillian	8	98	455	0	455	56.9
Marshawn Williams	6	47	199	0	199	33.2
Brenden Motley	6	32	92	44	136	22.7
Sam Rogers	8	34	109	13	122	15.2
Cam Phillips	8	17	87	0	87	10.9
Shai McKenzie	6	20	76	0	76	12.7
C.J. Carroll	8	8	44	0	44	5.5
Bucky Hodges	8	6	32	0	32	4.0
Deshawn McClease	1	8	27	0	27	27.0
Isaiah Ford	8	4	16	0	16	2.0
D.J. Reid	4	3	11	0	11	2.8
Henri Murphy	7	1	3	0	3	0.4
Jack Click	1	3	1	0	1	1.0
Mitchell Ludwig	8	1	-11	0	-11	-1.4
TEAM	8	18	-58	0	-58	-8.3
TOTAL	8	622	1533	2068	3601	450.1
OPPONENTS	8	537	905	1667	2572	321.5

FIELD GOALS		FGM-FGA	PCT	01-19 2	0-29 30-39	9 40-49	50-99	LG BLK
Joey Slye		16-20	80.0	0-0	8-8 7-7	1-4	0-1	47 1
ALL PURPOSE	G	RUSH	REC	PF	KOR	IR	TOT	AVG/G
Isaiah Ford	8	16	648	(0	0	664	83.0
Greg Stroman	8	0	C	216	423	0	639	79.9
Cam Phillips	8	87	514	. 1	0	0	602	75.2
Bucky Hodges	8	32	468	(0	0	500	62.5
Travon McMillian	8	455	31	(0	0	486	60.8
Jerod Evans	8	450	C		0	0	450	56.2
Sam Rogers	8	109	155		-	0	264	33.0
Marshawn Williams	6	199	2		-	0	201	33.5
C.J. Carroll	8	44	81	36	0	0	161	20.1
Shai McKenzie	6	76	28		0	0	104	17.3
Brenden Motley	6	92	C		0	0	92	15.3
Chris Cunningham	8	0	43		0	0	43	5.4
Steven Peoples	8	0	40		0	0	40	5.0
Deshawn McClease	1	27	C		0	0	27	27.0
Jaylen Bradshaw	7	0	25	i (_	0	25	3.6
Der'Woun Greene	6	0	C		15	0	15	2.5
Terrell Edmunds	8	0	C			15	15	1.9
Henri Murphy	7	3	12	! (0	0	15	2.1
Devin Wilson	5	0	13	(0	0	13	2.6
D.J. Reid	4	11	C		0	0	11	2.8
Adonis Alexander	7	0	C	(0	0	10	1.4
Divine Deablo	8	0	8		-	0	8	1.0
Tim Settle	8	0	C		-	0	6	0.8
Mook Reynolds	8	0	(4	4	0.5
Jack Click	1	1	(-	0	1	1.0
Curtis Williams	7	0	(0	-8	-1.1
Mitchell Ludwig	8	-11	(-	0	-11	-1.4
TEAM	8	-58	(-:	2 0	0	-60	-8.6
TOTAL	8	1533	2068			19	4317	539.6
OPPONENTS	8	905	1667	30	224	19	2845	355.6

DEFENSIVE STATISTICS

DEFENSIVE STATISTICS			TACKLES	3		SACKS		PASS DEF		FUM	BLES	BLKD	
LEADERS	GP	SOLO	AST	TOTAL	TFL/YDS	NO-YARDS	INT-YDS	BRUP	QBH	RCV-YDS	FF	KICK	SAFETY
54 Andrew Motuapuaka	8	30	33	63	3.5-12	1.0-5	1-0	4	4	1-9	1		
19 Chuck Clark	8	31	26	57	2.0-4			2			1		
49 Tremaine Edmunds	8	30	27	57	12.0-47	3.5-22		1	5	1-0			
22 Terrell Edmunds	8	26	21	47	1.5-3		3-15	3		1-0			
6 Mook Reynolds	8	18	15	33	3.5-11		2-4	3	2				
99 Vinny Mihota	8	12	16	28	7.0-23	2.0-16			3			1	
60 Woody Baron	8	18	9	27	9.5-38	4.0-21			4	1-9			
31 Brandon Facyson	8	21	5	26	2.5-12			7			2		
4D Ken Ekanem	7	11	9	20	5.5-29	4.5-28		2	7				
94 Trevon Hill	8	6	13	19	4.0-15	1.5-9			3				
36 Adonis Alexander	7	12	6	18	1.0-1		1-0	2					
98 Ricky Walker	8	7	11	18	4.5-13	0.5-4		4	2				
97 Tim Settle	8	4	7	11	3.0-7				1			1	
8 Nigel Williams	6	6	4	10	2.0-4	0.5-1		1	1				
3 Greg Stroman	8	4	6	10			3-0	8					
24 Anthony Shegog	8	3	6	9	1.5-4	0.5-1		1	1				
14 Tavante Beckett	8	1	3	4									
56 Sean Huelskamp	8	1	3	4									
25 Divine Deablo	8	2	1	3							1		
91 Steve Sobczak	6		3	3	0.5-4	0.5-4							
11 Houshun Gaines	6		3	3	0.5-1	0.5-1							
23 Der'Woun Greene	6	2	1	3						1-0			
2D Curtis Williams	7	1	2	3									
26 Jovonn Quillen	6	1	1	2						1-0			
90 Mitchell Ludwig	8	1	1	2									
20 Deon Newsome	6		2	2									
96 Jimmie Taylor	2		2	2	0.5-1								
5 Cam Phillips	8		2	2	1.0-17	0.5-8						1	
32 Steven Peoples	8		2	2									
21 Reggie Floyd	8		1	1	0.5-7	0.5-7							
38 Alden Carpenter	1	1		1									
37 Johnathan Galante	7		1	1									
44 Tre Hubbard	2	1		1							1		
43 Seth Dooley	6	1		1	1.0-3								
50 Jamieon Moss	1	1		1									
TM TEAM	8												2
TOTAL	8	252	242	494	67-256	20-127	10-19	38	33	6-18	6	3	2
OPPONENTS	8	316	336	652	49.0-165	14-75	2-19	17	22	12-71	8	2	

Э1	ıсц	INIC	TΛ	CKL	EC
τL.	ιэп	11873	- 14	LANL	

PLAYER	NO.
Andrew Motuapuaka	45
Tremaine Edmunds	40
Chuck Clark	38
Terrell Edmunds	27
Vinny Mihota	23
Woody Baron	21
Ricky Walker	16
Trevon Hill	15
Mook Reynolds	14
Ken Ekanem	13
Tim Settle	10
Nigel Williams	9
Brandon Facyson	8
Adonis Alexander	7
Tavante Beckett	4
Anthony Shegog	4
Sean Huelskamp	4
Greg Stroman	3
Der'Woun Greene	3
Steve Sobczak	2
Jimmie Taylor	2
Curtis Williams	2

PLAYER	NO.
Houshun Gaines	2
Deon Newsome	2
Jamieon Moss	1
TOTALS	315

PASSING TACKLES

FAJJIIIU IACI	LLJ
PLAYER	NO.
Mook Reynolds	19
Terrell Edmunds	17
Brandon Facyson	15
Andrew Motuapuaka	15
Chuck Clark	14
Tremaine Edmunds	13
Adonis Alexander	11
Greg Stroman	7
Vinny Mihota	2
Trevon Hill	2
Tim Settle	1
Seth Dooley	1
Ricky Walker	1
Ken Ekanem	1
Woody Baron	1
TOTALS	120

SPECIAL TEAMS TACKLES

PLAYER	TOTAL	KO	PUNT
Chuck Clark	4	4	0
Anthony Shegog	4	2	2
Terrell Edmunds	3	0	3
Steven Peoples	2	2	0
Divine Deablo	2	2	0
Jovonn Quillen	2	2	0
Mitchell Ludwig	2	0	2
Alden Carpenter	1	1	0
Johnathan Galante	1	0	1
Curtis Williams	1	1	0
TOTALS	22	14	8



RED ZONE ANALYSIS

VIRGIN	IA TECH
DATE	OPPONENT

TITCHIN	IA ILCII			TIME	TIMES	TOTAL		RUSH	PASS	FG		FAI	LED TO SC	ORE INSIDE	RZ	
DATE	OPPONENT	8	CORE	IN RZ	SCORED	PTS	TDS	TDS	TDS	MADE	FG ATT	DOWNS	INT	FUMB	HALF	GAME
Sep 03	Liberty	W	36-13	6	5	27	3	0	3	2	0	0	0	1	0	0
Sep 10	vs. Tennessee	L	24-45	3	3	17	2	1	1	1	0	0	0	0	0	0
Sep 17	Boston College	W	49-0	5	5	35	5	1	4	0	0	0	0	0	0	0
Sep 24	East Carolina	W	54-17	5	4	24	3	2	1	1	0	1	0	0	0	0
Oct 08	at North Carolina	W	34-3	6	5	27	3	2	1	2	0	0	0	1	0	0
Oct 15	at Syracuse	L	17-31	5	3	17	2	0	2	1	1	0	1	0	0	0
Oct 20	Miami	W	37-16	4	4	24	3	0	3	1	0	0	0	0	0	0
Oct 27	at Pittsburgh	W	39-36	9	9	39	3	1	2	6	0	0	0	0	0	0
Nov O5	at Duke															
Nov 12	Georgia Tech															
Nov 19	at Notre Dame															
Nov 26	Virginia															
Dec 03	Atantic vs. Costal															
	Totals 38 of 43 (88.4%)				38	210	24	7	17	14	1	1	1	2	0	0

OPPONENT

OPPOI				TIME	TIMES	TOTAL		RUSH	PASS	S FG	FAILED TO SCORE INSIDE RZ					
DATE	OPPONENT	S	CORE	IN RZ	SCORED	PTS	TDS	TDS	TDS	MADE	FG ATT	DOWNS	INT	FUMB	HALF	GAME
Sep 03	Liberty	W	36-13	1	1	6	1	1	0	0	0	0	0	0	0	0
Sep 10	vs. Tennessee	L	24-45	5	5	31	4	2	2	1	0	0	0	0	0	0
Sep 17	Boston College	W	49-0	0	0	0	0	0	0	0	0	0	0	0	0	0
Sep 24	East Carolina	W	54-17	3	1	3	0	0	0	1	1	1	0	0	0	0
Oct 08	at North Carolina	W	34-3	2	1	3	0	0	0	1	0	1	0	0	0	0
Oct 15	at Syracuse	L	17-31	3	2	14	2	2	0	0	0	1	0	0	0	0
Oct 20	Miami	W	37-16	2	1	3	0	0	0	1	0	1	0	0	0	0
Oct 27	at Pittsburgh	W	39-36	5	5	36	5	4	1	0	0	0	0	0	0	0
Nov 05	at Duke															
Nov 12	Georgia Tech															
Nov 19	at Notre Dame															
Nov 26	Virginia															
Dec 03	Atantic vs. Costal															
	Totals 16 of 21 (76.2%)		21	16	96	12	9	3	4	1	4	0	0	0	0	

MONEY PLAYS

Money plays are defined as plays resulting in first down or a touchdown.

S 1ST TD NO. ATT RECEPTIONS 1ST TD NO.

25	3	26	81
16	3	17	98
7	2	9	47
5	1	6	20
4	2	5	15
5	0	5	17
3	0	3	8
2	0	2	33
1	0	1	3
1	0	1	8
1	0	1	3
70	11	76	362
18	6	23	175
	16 7 5 4 5 3 2 1 1 1 70	16 3 7 2 5 1 4 2 5 0 3 0 2 0 1 0 1 0 70 11	16 3 17 7 2 9 5 1 6 4 2 5 5 0 5 3 0 3 2 0 2 1 0 1 1 0 1 1 0 1 70 11 76

1st DOWN TOTALS	18	6	23	175
2nd DOWN TOTALS	28	2	28	115
3rd DOWN TOTALS	22	2	22	65
4th DOWN TOTALS	2	1	3	7

RECEPTIONS	1ST	TD	NO.	REC
Isaiah Ford	32	6	34	46
Bucky Hodges	22	5	24	31
Cam Phillips	21	2	21	33
Sam Rogers	6	3	8	9
Chris Cunningham	3	3	5	5
C.J. Carroll	4	0	4	6
Travon McMillian	3	2	3	6
Shai McKenzie	2	0	2	3
Steven Peoples	2	1	2	2
Jaylen Bradshaw	2	0	2	3
Henri Murphy	1	0	1	1
Devin Wilson	1	0	1	2
TOTALS	99	22	107	149

1st DOWN TOTALS	34	11	38	59
			·	
2nd DOWN TOTALS	40	8	43	57
3rd DOWN TOTALS	25	3	26	33
4th DOWN TOTALS	N	l n	n	l n

DRIVE START AVERAGES

	HO	KIES	OPPONENTS	
OBTAINED	#	AVG	#	AVG
Kickoff	36	25.9	58	23.4
Punt	56	35.0	40	22.4
Field goal	4	35.8	4	32.0
Fumble	6	68.5	12	53.8
Interception	10	50.8	2	46.5
Downs	11	38.5	4	35.5
All drives	123	35.6	120	27.2

SUPERLATIVES

IND	IVIDUAL GAN	/IE HI	GHS
n .		04	

INDIVIDUAL GARASHES	AME HIG	Jerod Evans at North Carolina (Oct 08, 2016)
Yards Rushing	131	Travon McMillian vs Miami (Oct 20, 2016)
TD Rushes	1	(
ID Rusiles		Shai McKenzie vs Tennessee (Sep 10, 2016) Travon McMillian vs Tennessee (Sep 10, 2016)
		Brenden Motley vs Boston College (Sep 17, 2016)
		Travon McMillian vs Boston College (Sep 17, 2016)
		Marshawn Williams vs East Carolina (Sep 24, 2016)
		Brenden Motley vs East Carolina (Sep 24, 2016)
		Jerod Evans vs East Carolina (Sep 24, 2016)
		Jerod Evans at North Carolina (Oct 08, 2016)
		Travon McMillian at North Carolina (Oct 08, 2016)
		Jerod Evans vs Miami (Oct 20, 2016)
	00	Marshawn Williams at Pitt (10/27/16)
Long Rush	69	Travon McMillian vs Tennessee (Sep 10, 2016)
Pass attempts	40	Jerod Evans at Pitt (10/27/16)
Pass completions	24	Jerod Evans at Pitt (10/27/16)
Yards Passing	406	Jerod Evans at Pitt (10/27/16)
TD Passes	5	Jerod Evans vs Boston College (Sep 17, 2016)
Long Pass	55	Jerod Evans vs East Carolina (Sep 24, 2016)
Receptions	11	Isaiah Ford vs Liberty (Sep 03, 2016)
Yards Receiving	145	Bucky Hodges at Pitt (10/27/16)
TD Receptions	2	Bucky Hodges vs Liberty (Sep 03, 2016)
		Isaiah Ford vs Boston College (Sep 17, 2016)
		Bucky Hodges vs Miami (Oct 20, 2016)
Long Reception	55	Cam Phillips vs East Carolina (Sep 24, 2016)
Field Goals	6	Joey Slye at Pitt (10/27/16)
Long Field Goal	47	Joey Slye vs Miami (Oct 20, 2016)
Punts	6	Mitchell Ludwig vs Boston College (Sep 17, 2016)
		Mitchell Ludwig vs East Carolina (Sep 24, 2016)
Punting Avg	47.6	Mitchell Ludwig vs Miami (Oct 20, 2016)
Long Punt	61	Mitchell Ludwig vs Miami (Oct 20, 2016)
Punts inside 20	4	Mitchell Ludwig vs Boston College (Sep 17, 2016)
		Mitchell Ludwig vs Miami (Oct 20, 2016)
Long Punt Return	87	Greg Stroman vs East Carolina (Sep 24, 2016)
Long Kickoff Return	37	Greg Stroman at Syracuse (Oct 15, 2016)
Tackles	16	Tremaine Edmunds at Syracuse (Oct 15, 2016)
Sacks	2.5	Woody Baron vs Miami (Oct 20, 2016)
Tackles For Loss	4.5	Woody Baron vs Miami (Oct 20, 2016)
Interceptions	2	Greg Stroman vs Liberty (Sep 03, 2016)

TEAM GAME HIGHS

I CAIVI GAIVIE I	IIGIIS	
Rushes	66	at North Carolina (Oct 08, 2016)
Yards Rushing	251	vs Miami (Oct 20, 2016)
Yards Per Rush	5.7	vs Miami (Oct 20, 2016)
TD Rushes	3	vs East Carolina (Sep 24, 2016)
Pass attempts	43	at Pitt (10/27/16)
Pass completions	25	vs Liberty (Sep 03, 2016)
Yards Passing	406	at Pitt (10/27/16)
Yards Per Pass	12.8	vs East Carolina (Sep 24, 2016)
TD Passes	5	vs Boston College (Sep 17, 2016)
Total Plays	89	vs Liberty (Sep 03, 2016)
Total Offense	556	at Pitt (10/27/16)
Yards Per Play	6.8	vs East Carolina (Sep 24, 2016)
Points	54	vs East Carolina (Sep 24, 2016)
Sacks By	8	vs Miami (Oct 20, 2016)
First Downs	29	at Pitt (10/27/16)
Penalties	8	vs Tennessee (Sep 10, 2016)
Penalty Yards	95	vs Tennessee (Sep 10, 2016)
Turnovers	5	vs Tennessee (Sep 10, 2016)
Interceptions By	3	vs Liberty (Sep 03, 2016)
Punts	6	vs Boston College (Sep 17, 2016)
		vs East Carolina (Sep 24, 2016)
Punting Avg	47.6	vs Miami (Oct 20, 2016)
Long Punt	61	vs Miami (Oct 20, 2016)
Punts inside 20	4	vs Boston College (Sep 17, 2016)
		vs Miami (Oct 20, 2016)
Long Punt Return	87	vs East Carolina (Sep 24, 2016)

ODDONENT INDIVIDUAL GAME HIGHS

Yards Rushing 141 Conner, J., at Pitt (10/27/16) TD Rushes 3 Conner, J., at Pitt (10/27/16) Long Rush 41 Yearby, J., vs Miami (Oct 20, 2016) Pass attempts 53 Dungey, E., at Syracuse (Oct 15, 2016) Pass completions 28 Dungey, E., at Syracuse (Oct 15, 2016) Yards Passing 362 NELSON, Philip, vs East Carolina (Sep 24, 2016) Yards Passing 362 NELSON, Philip, vs East Carolina (Sep 24, 2016) Long Pass 3 Dobbs, J., vs Tennessee (Sep 10, 2016) Receptions 11 Philips, E., at Syracuse (Oct 15, 2016) Receptions 11 Philips, E., at Syracuse (Oct 15, 2016) Yards Receiving 179 WILLIAMS, Jimmy, vs East Carolina (Sep 24, 2016) Yards Receptions 2 WILLIAMS, Jimmy, vs East Carolina (Sep 24, 2016) Long Reception 84 Estime, B., at Syracuse (Oct 15, 2016) Field Goals 1 Medley, A., vs Tennessee (Sep 10, 2016) Weiler, N, at North Carolina (Oct 08, 2016) Weiler, N, at North Carolina (Oct 08, 2016) Long Field Goal 51 Murphy, C., at Syracuse (Oct 15, 2016)	OPPONENT IN Rushes	DIVIDUAL 24	. GAME HIGHS Dungey, E., at Syracuse (Oct 15, 2016)
TD Rushes			03/ / /
Long Rush			
Pass attempts 53 Dungey, E., at Syracuse (Oct 15, 2016) Pass completions 28 Dungey, E., at Syracuse (Oct 15, 2016) Yards Passing 362 NELSON, Philip, vs East Carolina (Sep 24, 2016) Dobs, J., vs Tennessee (Sep 10, 2016) 2016 Long Pass 84 Strickland, D., at Syracuse (Oct 15, 2016) Receptions 11 Philips, E., at Syracuse (Oct 15, 2016) Yards Receiving 179 WILLIAMS, Jimmy, vs East Carolina (Sep 24, 2016) To Receptions 2 WILLIAMS, Jimmy, vs East Carolina (Sep 24, 2016) Long Reception 84 Estime, B., at Syracuse (Oct 15, 2016) Field Goals 1 Medley, A., vs Tennessee (Sep 10, 2016) Weiler, N., at North Carolina (Oct 08, 2016) Weiler, N., at North Carolina (Oct 08, 2016) Weiler, N., at North Carolina (Oct 08, 2016) Murphy, C., at Syracuse (Oct 15, 2016) Long Field Goal 51 Murphy, C., at Syracuse (Oct 15, 2016) Punts 13 Knoll,M, vs Boston College (Sep 17, 2016) Punts 13 Knoll,M, vs Boston College (Sep 17, 2016) Punts inside 20 3 Vogel,J., vs Miami (Oct 20, 2016)			
Pass completions 28			
Yards Passing 362 NELSON, Philip, vs East Carolina (Sep 24, 2016) TD Passes 3 Dobbs, J., vs Tennessee (Sep 10, 2016) Long Pass 84 Strickland, D., at Syracuse (Oct 15, 2016) Receptions 11 Philips, E., at Syracuse (Oct 15, 2016) Yards Receiving 179 WILLIAMS, Jimmy, vs East Carolina (Sep 24, 2016) TD Receptions 2 WILLIAMS, Jimmy, vs East Carolina (Sep 24, 2016) Long Reception 84 Estime, B., at Syracuse (Oct 15, 2016) Field Goals 1 Medley, A., vs Tennessee (Sep 10, 2016) Weiler, A., at North Carolina (Oct 08, 2016) Weiler, A., at North Carolina (Oct 08, 2016) Weiler, A., at North Carolina (Oct 08, 2016) Badgley, M., vs Miami (Oct 20, 2016) Long Field Goal 51 Murphy, C., at Syracuse (Oct 15, 2016) Long Field Goal 51 Murphy, C., at Syracuse (Oct 15, 2016) Long Field Goal 51 Murphy, C., at Syracuse (Oct 15, 2016) Long Field Goal 51 Murphy, C., at Syracuse (Oct 15, 2016) Long Field Goal 51 Murphy, C., at Syracuse (Oct 15, 2016) Long Field Goal 51 Murphy, C., at Syrac			
TD Passes 3			
Long Pass 84 Strickland, D., at Syracuse (Oct 15, 2016			
Receptions			
Yards Receiving 179 WILLIAMS, Jimmy, vs East Carolina (Sep 24, 2016) TD Receptions 2 WILLIAMS, Jimmy, vs East Carolina (Sep 24, 2016) Long Reception 84 Estime, B., at Syracuse (Oct 15, 2016) Field Goals 1 Medley, A., vs Tennessee (Sep 10, 2016) Weiler, N., at North Carolina (Oct 08, 2016) Weiler, N., at North Carolina (Oct 08, 2016) Murphy, C., at Syracuse (Oct 15, 2016) Badgley,M., vs Miami (Oct 22, 2016) Long Field Goal 51 Murphy, C., at Syracuse (Oct 15, 2016) Long Field Goal 51 Murphy, C., at Syracuse (Oct 15, 2016) Punts 13 Knoll,M., vs Boston College (Sep 17, 2016) Punts 13 Knoll,M., vs Boston College (Sep 17, 2016) Long Punt 62 GREGORY, Worth, vs East Carolina (Sep 24, 2016) Punts inside 20 3 Vogel,J., vs Miami (Oct 20, 2016) Long Punt Return 20 Estime, B., at Syracuse (Oct 15, 2016) Long Kickoff Return 31 Willis,M., vs Boston College (Sep 17, 2016) Sacks 1.0 Kirkland Jr., D., vs Tennessee (Sep 10, 2016) Sacks 1.0 Kirkland Jr., D., vs Tennessee (Sep 10			
TD Receptions 2 WILLIAMS, Jimmy, vs East Carolina (Sep 24, 2016) Long Reception 84 Estime, B., at Syracuse (Oct 15, 2016) Field Goals 1 Medley, A., vs Tennessee (Sep 10, 2016) VERITY, Jake, vs East Carolina (Sep 24, 2016) Weiler, N, at North Carolina (Oct 08, 2016) Murphy, C., at Syracuse (Oct 15, 2016) Badgley,M., vs Miami (Oct 20, 2016) Long Field Goal 51 Murphy, C., at Syracuse (Oct 15, 2016) Punts 13 Knoll,M, vs Boston College (Sep 17, 2016) Punting Avg 48.7 Hofrichter, S., at Syracuse (Oct 15, 2016) Long Punt 62 GREGORY, Worth, vs East Carolina (Sep 24, 2016) Punts inside 20 3 Vogel,J., vs Miami (Oct 20, 2016) Long Punt Return 20 Estime, B., at Syracuse (Oct 15, 2016) Long Kickoff Return 31 Willis,M, vs Boston College (Sep 17, 2016) Sacks 1.0 Kirkland Jr., D, vs Tennessee (Sep 10, 2016) Vereen, C., vs Tennessee (Sep 10, 2016) Vereen, C., vs Tennessee (Sep 10, 2016) Strowbridge, J, at North Carolina (Oct 08, 2016) Milson, D., at Syracuse (Oct 15, 2016) Strowbridge, J, at North Carolina (Oct 08, 2016) Strowbridge, J, at North Carolina (Oct 08, 2016) Milson, D., at Syracuse (Oct 15, 2016) Morton,K., vs Miami (Oct 20, 2016) Jackson,J., vs Miami (Oct 20, 2016) McIntosh,R., vs Miami (Oct 20, 2016) Mirginis, Q., at Pitt (10/27/16) Strokles For Loss 3.0 Price, E., at Pitt (10/27/16) Norton,J., vs Boston College (Sep 17, 2016) Norton,J., vs Boston College (Sep 17, 2016) Mirginis, Q., at Pitt (10/27/16) Mirginis, Q., at Pitt (10/27/16) Norton,J., vs Boston College (Sep 17, 2016) Mirginis, Q., at Pitt (10/27/16)			
Long Reception 84	TD Receptions	2	
VERITY, Jake, vs East Carolina (Sep 24, 2016) Weiler, N, at North Carolina (Oct 08, 2016) Murphy, C., at Syracuse (Oct 15, 2016) Badgley,M., vs Miami (Oct 20, 2016) Long Field Goal	Long Reception	84	Estime, B., at Syracuse (Oct 15, 2016)
Weiler, N, at North Carolina (Oct 08, 2016) Murphy, C., at Syracuse (Oct 15, 2016) Badgley,M., vs Miami (Oct 20, 2016) Long Field Goal 51	Field Goals	1	Medley, A., vs Tennessee (Sep 10, 2016)
Murphy, C., at Syracuse (Oct 15, 2016) Badgley,M., vs Miami (Oct 20, 2016) Long Field Goal 51			VERITY, Jake, vs East Carolina (Sep 24, 2016)
Badgley,M., vs Miami (Oct 20, 2016			Weiler, N, at North Carolina (Oct 08, 2016)
Long Field Goal 51 Murphy, C., at Syracuse (Oct 15, 2016) Punts 13 Knoll,M, vs Boston College (Sep 17, 2016) Punting Avg 48.7 Hofrichter, S., at Syracuse (Oct 15, 2016) Long Punt 62 GREGORY, Worth, vs East Carolina (Sep 24, 2016) Punts inside 20 3 Vogel,J., vs Miami (Oct 20, 2016) Long Punt Return 20 Estime, B., at Syracuse (Oct 15, 2016) Long Kickoff Return 31 Willis,M, vs Boston College (Sep 17, 2016) Tackles 15 Smith, A, at North Carolina (Oct 08, 2016) Sacks 1.0 Kirkland Jr., D, vs Tennessee (Sep 10, 2016) Vereen, C., vs Tennessee (Sep 10, 2016) Vereen, C., vs Tennessee (Sep 10, 2016) Allen,Z, vs Boston College (Sep 17, 2016) Strowbridge, J, at North Carolina (Oct 08, 2016) Jones, N, at North Carolina (Oct 08, 2016) Wilson, D., at Syracuse (Oct 15, 2016) Norton,K, vs Miami (Oct 20, 2016) Wilson, D., at Syracuse (Oct 15, 2016) McIntosh,R., vs Miami (Oct 20, 2016) Jarrett, T., at Pitt (10/27/16) Jarrett, T., at Pitt (10/27/16) Soto, S., at Pitt (10/27/16) Tackles For Loss 3.0 Price, E., at Pitt (10/27/16)			Murphy, C., at Syracuse (Oct 15, 2016)
Punts 13 Knoll,M, vs Boston College (Sep 17, 2016) Punting Avg 48.7 Hofrichter, S., at Syracuse (Oct 15, 2016) Long Punt 62 GREGORY, Worth, vs East Carolina (Sep 24, 2016) Punts inside 20 3 Vogel,J., vs Miami (Oct 20, 2016) Long Kickoff Return 20 Estime, B., at Syracuse (Oct 15, 2016) Long Kickoff Return 31 Willis,M, vs Boston College (Sep 17, 2016) Sacks 1.0 Kirkland Jr., D, vs Tennessee (Sep 10, 2016) Sacks 1.0 Vickers, K., vs Tennessee (Sep 10, 2016) Vereen, C., vs Tennessee (Sep 10, 2016) Vereen, C., vs Tennessee (Sep 10, 2016) Allen,Z, vs Boston College (Sep 17, 2016) Strowbridge, J, at North Carolina (Oct 08, 2016) Mison, D., at Syracuse (Oct 15, 2016) Wilson, D., at Syracuse (Oct 15, 2016) Morton,K., vs Miami (Oct 20, 2016) McIntosh,R., vs Miami (Oct 20, 2016) McIntosh,R., vs Miami (Oct 20, 2016) Augustion, J., vs Miami (Oct 20, 2016) McIntosh,R., vs Miami (Oct 20, 2016) Augustion, J., vs Miami (Oct 20, 2016) McIntosh,R., vs Miami (Oct 20, 2016) Augustion, J., vs Miami (Oct 20, 2016) Mirginis, Q., at Pitt (10/27/16) Wirginis, Q., at Pitt (10/27/16) <td></td> <td></td> <td>Badgley,M., vs Miami (Oct 20, 2016)</td>			Badgley,M., vs Miami (Oct 20, 2016)
Punting Avg 48.7 Hofrichter, S., at Syracuse (Oct 15, 2016) Long Punt 62 GREGORY, Worth, vs East Carolina (Sep 24, 2016) Punts inside 20 3 Vogel, J., vs Miami (Oct 20, 2016) Long Punt Return 20 Estime, B., at Syracuse (Oct 15, 2016) Long Kickoff Return 31 Willis,M, vs Boston College (Sep 17, 2016) Tackles 15 Smith, A, at North Carolina (Oct 08, 2016) Sacks 1.0 Kirkland Jr., D, vs Tennessee (Sep 10, 2016) Vereen, C., vs Tennessee (Sep 10, 2016) Vereen, C., vs Tennessee (Sep 10, 2016) Allen,Z, vs Boston College (Sep 17, 2016) Strowbridge, J, at North Carolina (Oct 08, 2016) Strowbridge, J, at North Carolina (Oct 08, 2016) Wilson, D., at Syracuse (Oct 15, 2016) Wilson, D., at Syracuse (Oct 15, 2016) Norton,K, vs Miami (Oct 20, 2016) Jackson,J., vs Miami (Oct 20, 2016) Jackson,J., vs Miami (Oct 20, 2016) McIntosh,R, vs Miami (Oct 20, 2016) Jarrett, T., at Pitt (10/27/16) Soto, S., at Pitt (10/27/16) Wirgnins, Q., at Pitt (10/27/16) Tackles For Loss 3.0 Price, E., at Pitt (10/27/16) Interceptions 1 Johnson,J, vs Boston College (Sep 17, 2016)	Long Field Goal	51	Murphy, C., at Syracuse (Oct 15, 2016)
Long Punt 62 GREGORY, Worth, vs East Carolina (Sep 24, 2016) Punts inside 20 3 Vogel,J., vs Miami (Oct 20, 2016) Long Punt Return 20 Estime, B., at Syracuse (Oct 15, 2016) Long Kickoff Return 31 Willis,M., vs Boston College (Sep 17, 2016) Tackles 15 Smith, A, at North Carolina (Oct 08, 2016) Sacks 1.0 Kirkland Jr., D, vs Tennessee (Sep 10, 2016) Vereen, C., vs Tennessee (Sep 10, 2016) Vereen, C., vs Tennessee (Sep 10, 2016) Allen,Z, vs Boston College (Sep 17, 2016) Strowbridge, J, at North Carolina (Oct 08, 2016) Strowbridge, J, at North Carolina (Oct 08, 2016) Wilson, D., at Syracuse (Oct 15, 2016) Wilson, D., at Syracuse (Oct 15, 2016) Norton,K., vs Miami (Oct 20, 2016) Jackson,J., vs Miami (Oct 20, 2016) Jarrett, T., at Pitt (10/27/16) McIntosh,R., vs Miami (Oct 20, 2016) Jarrett, T., at Pitt (10/27/16) Wirgnis, Q., at Pitt (10/27/16) Wirgnis, Q., at Pitt (10/27/16) Tackles For Loss 3.0 Price, E., at Pitt (10/27/16) Interceptions 1 Johnson,J, vs Boston College (Sep 17, 2016)	Punts	13	Knoll,M, vs Boston College (Sep 17, 2016)
Long Punt 62 GREGORY, Worth, vs East Carolina (Sep 24, 2016) Punts inside 20 3 Vogel,J., vs Miami (Oct 20, 2016) Long Punt Return 20 Estime, B., at Syracuse (Oct 15, 2016) Long Kickoff Return 31 Willis,M., vs Boston College (Sep 17, 2016) Tackles 15 Smith, A, at North Carolina (Oct 08, 2016) Sacks 1.0 Kirkland Jr., D, vs Tennessee (Sep 10, 2016) Vereen, C., vs Tennessee (Sep 10, 2016) Vereen, C., vs Tennessee (Sep 10, 2016) Allen,Z, vs Boston College (Sep 17, 2016) Strowbridge, J, at North Carolina (Oct 08, 2016) Strowbridge, J, at North Carolina (Oct 08, 2016) Wilson, D., at Syracuse (Oct 15, 2016) Wilson, D., at Syracuse (Oct 15, 2016) Norton,K., vs Miami (Oct 20, 2016) Jackson,J., vs Miami (Oct 20, 2016) Jarrett, T., at Pitt (10/27/16) McIntosh,R., vs Miami (Oct 20, 2016) Jarrett, T., at Pitt (10/27/16) Wirgnis, Q., at Pitt (10/27/16) Wirgnis, Q., at Pitt (10/27/16) Tackles For Loss 3.0 Price, E., at Pitt (10/27/16) Interceptions 1 Johnson,J, vs Boston College (Sep 17, 2016)	Punting Avg	48.7	Hofrichter, S., at Syracuse (Oct 15, 2016)
Long Punt Return 20 Estime, B., at Syracuse (Oct 15, 2016) Long Kickoff Return 31 Willis,M, vs Boston College (Sep 17, 2016) Tackles 15 Smith, A, at North Carolina (Oct 08, 2016) Sacks 1.0 Kirkland Jr., D, vs Tennessee (Sep 10, 2016) Vereen, C., vs Tennessee (Sep 10, 2016) Vereen, C., vs Tennessee (Sep 10, 2016) Allen,Z, vs Boston College (Sep 17, 2016) Strowbridge, J, at North Carolina (Oct 08, 2016) Strowbridge, J, at North Carolina (Oct 08, 2016) Wilson, D., at Syracuse (Oct 15, 2016) Wilson, D., at Syracuse (Oct 15, 2016) Norton,K., vs Miami (Oct 20, 2016) Jackson,J., vs Miami (Oct 20, 2016) Jarrett, T., at Pitt (10/27/16) Jarrett, T., at Pitt (10/27/16) Soto, S., at Pitt (10/27/16) Wirginis, Q., at Pitt (10/27/16) Wirginis, Q., at Pitt (10/27/16) Tackles For Loss 3.0 Price, E., at Pitt (10/27/16) Interceptions 1 Johnson,J, vs Boston College (Sep 17, 2016)	Long Punt	62	GREGORY, Worth, vs East Carolina (Sep 24, 2016)
Long Kickoff Return 31 Willis,M, vs Boston College (Sep 17, 2016) Tackles 15 Smith, A, at North Carolina (Oct 08, 2016) Sacks 1.0 Kirkland Jr., D, vs Tennessee (Sep 10, 2016) Vereen, C., vs Tennessee (Sep 10, 2016) Vereen, C., vs Tennessee (Sep 10, 2016) Allen,Z, vs Boston College (Sep 17, 2016) Strowbridge, J, at North Carolina (Oct 08, 2016) Jones, N, at North Carolina (Oct 08, 2016) Wilson, D., at Syracuse (Oct 15, 2016) Norton,K., vs Miami (Oct 20, 2016) Jackson,J., vs Miami (Oct 20, 2016) McIntosh,R., vs Miami (Oct 20, 2016) Jarrett, T., at Pitt (10/27/16) Soto, S., at Pitt (10/27/16) Wirginis, Q., at Pitt (10/27/16) Tackles For Loss 3.0 Price, E., at Pitt (10/27/16) Interceptions 1 Johnson,J, vs Boston College (Sep 17, 2016)	Punts inside 20	3	Vogel,J., vs Miami (Oct 20, 2016)
Tackles 15 Smith, A, at North Carolina (Oct 08, 2016) Sacks 1.0 Kirkland Jr., D, vs Tennessee (Sep 10, 2016) Vickers, K., vs Tennessee (Sep 10, 2016) Vereen, C., vs Tennessee (Sep 10, 2016) Allen,Z, vs Boston College (Sep 17, 2016) Strowbridge, J, at North Carolina (Oct 08, 2016) Jones, N, at North Carolina (Oct 08, 2016) Wilson, D., at Syracuse (Oct 15, 2016) Norton,K., vs Miami (Oct 20, 2016) Jackson,J., vs Miami (Oct 20, 2016) Jackson,J., vs Miami (Oct 20, 2016) Jarrett, T., at Pitt (10/27/16) Soto, S., at Pitt (10/27/16) Wirginis, Q., at Pitt (10/27/16) Tackles For Loss 3.0 Price, E., at Pitt (10/27/16) Interceptions 1 Johnson,J, vs Boston College (Sep 17, 2016)	Long Punt Return	20	Estime, B., at Syracuse (Oct 15, 2016)
Sacks 1.0 Kirkland Jr., D, vs Tennessee (Sep 10, 2016) Vickers, K., vs Tennessee (Sep 10, 2016) Vickers, K., vs Tennessee (Sep 10, 2016) Vereen, C., vs Tennessee (Sep 10, 2016) Allen,Z, vs Boston College (Sep 17, 2016) Allen,Z, vs Boston College (Sep 17, 2016) Strowbridge, J, at North Carolina (Oct 08, 2016) Jones, N, at North Carolina (Oct 08, 2016) Wilson, D., at Syracuse (Oct 15, 2016) Norton,K., vs Miami (Oct 20, 2016) Jackson,J., vs Miami (Oct 20, 2016) McIntosh,R., vs Miami (Oct 20, 2016) Jarrett, T., at Pitt (10/27/16) Soto, S., at Pitt (10/27/16) Wirginis, Q., at Pitt (10/27/16) Tackles For Loss 3.0 Price, E., at Pitt (10/27/16) Interceptions 1 Johnson,J, vs Boston College (Sep 17, 2016)	Long Kickoff Return	31	Willis,M, vs Boston College (Sep 17, 2016)
Vickers, K., vs Tennessee (Sep 10, 2016) Vereen, C., vs Tennessee (Sep 10, 2016) Allen,Z, vs Boston College (Sep 17, 2016) Strowbridge, J, at North Carolina (Oct 08, 2016) Jones, N, at North Carolina (Oct 08, 2016) Wilson, D., at Syracuse (Oct 15, 2016) Norton,K., vs Miami (Oct 20, 2016) Jackson,J., vs Miami (Oct 20, 2016) McIntosh,R., vs Miami (Oct 20, 2016) Jarrett, T., at Pitt (10/27/16) Soto, S., at Pitt (10/27/16) Wirginis, Q., at Pitt (10/27/16) Tackles For Loss 3.0 Price, E., at Pitt (10/27/16) Interceptions 1 Johnson,J, vs Boston College (Sep 17, 2016)	Tackles	15	Smith, A, at North Carolina (Oct 08, 2016)
Vereen, C., vs Tennessee (Sep 10, 2016) Allen,Z, vs Boston College (Sep 17, 2016) Strowbridge, J, at North Carolina (Oct 08, 2016) Jones, N, at North Carolina (Oct 08, 2016) Wilson, D., at Syracuse (Oct 15, 2016) Norton,K., vs Miami (Oct 20, 2016) Jackson,J., vs Miami (Oct 20, 2016) McIntosh,R., vs Miami (Oct 20, 2016) Jarrett, T., at Pitt (10/27/16) Soto, S., at Pitt (10/27/16) Wirginis, Q., at Pitt (10/27/16) Tackles For Loss Johnson,J, vs Boston College (Sep 17, 2016)	Sacks	1.0	Kirkland Jr., D, vs Tennessee (Sep 10, 2016)
Allen,Z, vs Boston College (Sep 17, 2016) Strowbridge, J, at North Carolina (Oct 08, 2016) Jones, N, at North Carolina (Oct 08, 2016) Wilson, D., at Syracuse (Oct 15, 2016) Wilson, D., at Syracuse (Oct 15, 2016) Norton,K., vs Miami (Oct 20, 2016) Jackson,J., vs Miami (Oct 20, 2016) McIntosh,R., vs Miami (Oct 20, 2016) Jarrett, T., at Pitt (10/27/16) Soto, S., at Pitt (10/27/16) Wirginis, Q., at Pitt (10/27/16) Tackles For Loss 3.0 Price, E., at Pitt (10/27/16) Interceptions 1 Johnson,J, vs Boston College (Sep 17, 2016)			Vickers, K., vs Tennessee (Sep 10, 2016)
Strowbridge, J, at North Carolina (Oct 08, 2016) Jones, N, at North Carolina (Oct 08, 2016) Wilson, D., at Syracuse (Oct 15, 2016) Wilson, D., at Syracuse (Oct 15, 2016) Wilson, D., at Syracuse (Oct 15, 2016) Norton,K., vs Miami (Oct 20, 2016) Jackson,J., vs Miami (Oct 20, 2016) McIntosh,R., vs Miami (Oct 20, 2016) Jarrett, T., at Pitt (10/27/16) Soto, S., at Pitt (10/27/16) Wirginis, Q., at Pitt (10/27/16) Tackles For Loss 3.0 Price, E., at Pitt (10/27/16) Interceptions 1 Johnson,J, vs Boston College (Sep 17, 2016)			Vereen, C., vs Tennessee (Sep 10, 2016)
Jones, N, at North Carolina (Oct 08, 2016) Wilson, D., at Syracuse (Oct 15, 2016) Norton,K., vs Miami (Oct 20, 2016) Jackson,J., vs Miami (Oct 20, 2016) Jackson,J., vs Miami (Oct 20, 2016) McIntosh,R., vs Miami (Oct 20, 2016) Jarrett, T., at Pitt (10/27/16) Soto, S., at Pitt (10/27/16) Wirginis, Q., at Pitt (10/27/16) Tackles For Loss 3.0 Price, E., at Pitt (10/27/16) Interceptions 1 Johnson,J, vs Boston College (Sep 17, 2016)			
Wilson, D., at Syracuse (Oct 15, 2016 Norton, K., vs Miami (Oct 20, 2016 Jackson, J., vs Miami (Oct 20, 2016 Jackson, J., vs Miami (Oct 20, 2016 McIntosh, R., vs Miami (Oct 20, 2016 Jarrett, T., at Pitt (10/27/16 Soto, S., at Pitt (10/27/16 Wirginis, Q., at Pitt (10/27/16 Tackles For Loss 3.0 Price, E., at Pitt (10/27/16 Interceptions 1 Johnson, J., vs Boston College (Sep 17, 2016			
Norton, K., vs Miami (Oct 20, 2016) Jackson, J., vs Miami (Oct 20, 2016) Jackson, J., vs Miami (Oct 20, 2016) McIntosh, R., vs Miami (Oct 20, 2016) Jarrett, T., at Pitt (10/27/16) Soto, S., at Pitt (10/27/16) Wirginis, Q., at Pitt (10/27/16) Tackles For Loss 3.0 Price, E., at Pitt (10/27/16) Interceptions 1 Johnson, J., vs Boston College (Sep 17, 2016)			
Jackson,J., vs Miami (Oct 20, 2016) McIntosh,R., vs Miami (Oct 20, 2016) McIntosh,R., vs Miami (Oct 20, 2016) Jarrett, T., at Pitt (10/27/16) Soto, S., at Pitt (10/27/16) Wirginis, Q., at Pitt (10/27/16) Tackles For Loss 3.0 Price, E., at Pitt (10/27/16) Interceptions 1 Johnson,J, vs Boston College (Sep 17, 2016)			
McIntosh,R., vs Miami (Oct 20, 2016 Jarrett, T., at Pitt (10/27/16 Soto, S., at Pitt (10/27/16 Wirginis, Q., at Pitt (10/27/16 Tackles For Loss 3.0 Price, E., at Pitt (10/27/16 Interceptions 1 Johnson,J, vs Boston College (Sep 17, 2016			
Jarrett, T., at Pitt (10/27/16) Soto, S., at Pitt (10/27/16) Wirginis, Q., at Pitt (10/27/16) Tackles For Loss 3.0 Price, E., at Pitt (10/27/16) Interceptions 1 Johnson, J, vs Boston College (Sep 17, 2016)			
Soto, S., at Pitt (10/27/16) Wirginis, Q., at Pitt (10/27/16) Tackles For Loss 3.0 Price, E., at Pitt (10/27/16) Interceptions 1 Johnson, J, vs Boston College (Sep 17, 2016)			
Wirginis, Q., at Pitt (10/27/16 Tackles For Loss 3.0 Price, E., at Pitt (10/27/16 Interceptions 1 Johnson, J, vs Boston College (Sep 17, 2016)			
Tackles For Loss 3.0 Price, E., at Pitt (10/27/16) Interceptions 1 Johnson, J, vs Boston College (Sep 17, 2016)			, , , , ,
Interceptions 1 Johnson, J, vs Boston College (Sep 17, 2016)			
Williams, R., at Syracuse (Oct 15, 2016)	Interceptions	1	
			Williams, R., at Syracuse (Oct 15, 2016)

OPPONENT TEAM GAME HIGHS

<u>OPPONENT TEA</u>	M GA	ME HIGHS
Rushes	46	vs Tennessee (Sep 10, 2016)
Yards Rushing	239	vs Tennessee (Sep 10, 2016)
Yards Per Rush	5.6	at Pitt (10/27/16)
TD Rushes	4	at Pitt (10/27/16)
Pass attempts	55	at Syracuse (Oct 15, 2016)
Pass completions	30	at Syracuse (Oct 15, 2016)
Yards Passing	405	at Syracuse (Oct 15, 2016)
Yards Per Pass	12.1	at Pitt (10/27/16)
TD Passes	3	vs Tennessee (Sep 10, 2016)
Total Plays	100	at Syracuse (Oct 15, 2016)
Total Offense	561	at Syracuse (Oct 15, 2016)
Yards Per Play	8.3	at Pitt (10/27/16)
Points	45	vs Tennessee (Sep 10, 2016)
Sacks By	3	vs Tennessee (Sep 10, 2016)
		vs Miami (Oct 20, 2016)
		at Pitt (10/27/16)
First Downs	32	at Syracuse (Oct 15, 2016)
Penalties	13	vs Liberty (Sep 03, 2016)
Penalty Yards	93	vs Boston College (Sep 17, 2016)
Turnovers	4	vs Liberty (Sep 03, 2016)
		at North Carolina (Oct 08, 2016)
Interceptions By	1	vs Boston College (Sep 17, 2016)
		at Syracuse (Oct 15, 2016)
Punts	13	vs Boston College (Sep 17, 2016)
Punting Avg	48.7	at Syracuse (Oct 15, 2016)
Long Punt	62	vs East Carolina (Sep 24, 2016)
Punts inside 20	3	vs Miami (Oct 20, 2016)
Long Punt Return	20	at Syracuse (Oct 15, 2016)

LONG DI AVE DY THE NUMBERS

Boston College

North Carolina

Boston College

Boston College

East Carolina

North Carolina

East Carolina

North Carolina

East Carolina

Boston College

Tennessee

Syracuse

Syracuse

Miami

Miami

Syracuse

Liberty

Miami

Miami

Pitt

Pitt

Pitt

Liberty

Liberty

Passing

Passing Touchdown

Punt Return

Kick Return

Interception Return

Cumble Detur

Syracuse

Tennessee

Liberty

Syracuse

Syracuse

Pitt

Pitt

Liberty

Liberty

Liberty

Miami

Pitt

Pitt

LUNG PLAIS DI IF	IE NUMBE	ĸΟ
LONG PLAYS BY YARDS	NO.	TD
100+	0	0
90-99	0	0
80-89	1	1
70-79	0	0
60-69	1	1
50-59	4	2
40-49	3	0
30-39	14	2
20-29	37	5

LONG PLAYS BY TYPE	NO.	TD
Rushing	11	4
Passing	35	6
Punt returns	3	1
Kick returns	11	0
Interceptions	0	0
Fumble returns	0	0
Other	0	0
ΤΠΤΔΙ	60	11

LONGEST PLAYS OF THE YEAR

Rushing			
69	Travon McMillian vs Tennessee	Sept. 10	

Rushing Touchdown			
69	Travon McMillian vs Tennessee	Sept. 10	

55	Cam Phillips from Jerod Evans	
	vs East Carolina	Sept. 24

55	Cam Phillips from Jerod Evans	
	vs East Carolina	Sept. 24

87	Greg Stroman vs East Carolina	Sept. 24

37	Greg Stroman vs Syracuse	Oct. 15

15	Terrell Edmunds vs Liberty	Sept. 3

ruiiii	rumpie keturii		
9	Andrew Motuapuaka vs Boston College	Sept. 17	
9	Woody Baron vs North Carolina	Oct. 8	

FIEID GOAI KETURN		
20	Adonis Alexander vs East Carolina	Sept. 24

Punt		
61	Mitchell Ludwig vs Miami	Oct. 20

Field	Goal	
17	Jany Slya ve Miami	Oot 20

OPPONENT	YARDS	TYPE	PLAYER(S)
ast Carolina	29	PR	Greg Stroman
	29	Pass	C.J. Carroll from Jerod Evans
Tennessee	28	Pass	Bucky Hodges from Jerod Evans
	28	KR	Greg Stroman
ast Carolina	28	KR	Greg Stroman
ast Carolina	27	Pass	Steven Peoples from Jerod Evans
Miami	27	Pass	C.J. Carroll from Jerod Evans
Syracuse	27	Pass	Bucky Hodges from Jerod Evans
	27	Pass	Isaiah Ford from Jerod Evans
ston College	*26	Rush	Brenden Motley
ast Carolina	26	Rush	Isaiah Ford
Pitt	26	Pass	Isaiah Ford from Jerod Evans
	26	KR	Greg Stroman
ast Carolina	26	KR	Greg Stroman+Greg Stroman
Syracuse	25	Pass	Isaiah Ford from Jerod Evans
Liberty	24	Pass	Isaiah Ford from Jerod Evans
Pitt	*24	Pass	Isaiah Ford from Jerod Evans
ston College	*23	Pass	Cam Phillips from Jerod Evans
ast Carolina	23	Pass	Bucky Hodges from Jerod Evans
Pitt	22	Pass	Isaiah Ford from Jerod Evans
Miami	*22	Pass	Sam Rogers from Jerod Evans
Miami	22	Rush	Travon McMillian
Tennessee	22	KR	Greg Stroman
Liberty	21	KR	Greg Stroman
Pitt	21	Pass	Cam Phillips from Jerod Evans
Tennessee	21	KR	Greg Stroman
ston College	21	KR	Greg Stroman

Pass Sam Rogers from Jerod Evans

Pass Bucky Hodges from Jerod Evans

Pass Bucky Hodges from Jerod Evans

20 Pass Cam Phillips from Jerod Evans

20 Pass Bucky Hodges from Jerod Evans

20 Pass Isaiah Ford from Jerod Evans

20 Rush Travon McMillian

20 Rush Jerod Evans

20 PR Greg Stroman

Rush | Cam Phillips

20

20

East C

Fast (

East C

Boston

East C

East C

Boston

East C

Boston

*20	Pass	Bucky Hodges	from Jerod Evans
* Touchdo	own Sco	red On Play	

20-YARD PLUS PLAYS BY PLAYER

20-YARD+ PLAYS YARDS TYPE PLAYER(S)

*87 | PR | Greg Stroman

*69 Rush Travon McMillian

Rush Jerod Evans

37 KR Greg Stroman

*34 Rush Jerod Evans

Rush Travon McMillian

KR Greg Stroman KR Greg Stroman

34

34

Rush Jerod Evans

*55 Pass Cam Phillips from Jerod Evans

52 Pass Sam Rogers from Jerod Evans

52 | Pass | Cam Phillips from Jerod Evans

47 Pass Isaiah Ford from Jerod Evans

45 Pass Isaiah Ford from Jerod Evans

41 Pass Cam Phillips from Jerod Evans

39 Pass Isaiah Ford from Jerod Evans

Pass | Bucky Hodges from Jerod Evans

Pass Bucky Hodges from Jerod Evans

Pass Bucky Hodges from Jerod Evans

30 Pass Sam Rogers from Jerod Evans

*30 Pass Isaiah Ford from Jerod Evans

Pass | Cam Phillips from Jerod Evans

36 Pass Cam Phillips from Jerod Evans

PLAYER	NO.		RUSH	PASS	KR	PR	IR	FR
Greg Stroman	14	1	0	0	11	3	0	0
Isaiah Ford	12	2	1	11	0	0	0	0
Cam Phillips	9	2	1	8	0	0	0	0
Bucky Hodges	9	1	0	9	0	0	0	0
Jerod Evans	4	2	4	0	0	0	0	0
Sam Rogers	4	1	0	4	0	0	0	0
Travon McMillian	4	1	4	0	0	0	0	0
C.J. Carroll	2	0	0	2	0	0	0	0
Brenden Motley	1	1	1	0	0	0	0	0
Steven Peoples	1	0	0	1	0	0	0	0
TOTAL	60	11	11	35	11	3	0	0

TATS | BOX SCORES | SPECIALTY STATS | PLAYER PAGES | WIRGINIA TECH | TEAM NOTES | COACH FUENTE

2016 VIRGINIA TECH SCORING DRIVES

Qtr.	Орр.	Scoring Play	Plays-YdsTOP
1	Liberty	Phillips, C 23 Pass From Evans, J (Slye, Joey)	2-24-0:33
2	Liberty	FG Slye, Joey 34	10-54-3:27
2	Liberty	Ford, I 5 Pass From Evans, J (Slye, Joey)	9-63-2:50
2	Liberty	Hodges, B 18 Pass From Evans, J (Slye, Joey)	8-70-2:16
3	Liberty	Team Safety	-
3	Liberty	Hodges, B 20 Pass From Evans, J (Slye, Joey)	7-50-2:40
4	Liberty	FG Slye, Joey 34	17-80-6:36
1	Tennessee	Rogers, S 7 Pass From Evans, J (Slye, Joey)	8-62-3:11
1	Tennessee	McMillian, T 69 Rush (Slye, Joey)	2-77-0:47
3	Tennessee	FG Slye, Joey 26	7-42-3:16
4	Tennessee	McKenzie, S 2 Rush (Slye, Joey)	10-79-3:00
1	Boston College	McMillian, T 15 Pass From Evans, J (Slye, Joey)	8-58-2:37
1	Boston College	Ford, I 8 Pass From Evans, J (Slye, Joey)	7-55-3:21
2	Boston College	Ford, I 30 Pass From Evans, J (Slye, Joey)	1-30-0:07
3	Boston College	Cunningham, C 7 Pass From Evans, J (Slye, Joey)	
3	Boston College	Rogers, S 4 Pass From Evans, J (Slye, Joey)	7-42-2:57
3	Boston College	McMillian, T 7 Rush (Slye, Joey)	6-80-2:34
4	Boston College	Motley, B 26 Rush (Slye, Joey)	10-82-4:17
1	East Carolina	Stroman, G 87 Punt Return (Slye, Joey)	-
1	East Carolina	Williams, M 6 Rush (Slye, Joey)	6-66-2:13
2	East Carolina	Ford, I 24 Pass From Evans, J (Slye, Joey)	6-57-2:06
2	East Carolina	McMillian, T 13 Pass From Evans, J (Slye, Joey)	3-24-1:07
2	East Carolina	FG Slye, Joey 20	5-52-2:21
2	East Carolina	Phillips, C 55 Pass From Evans, J (Slye, Joey)	5-70-1:38
3	East Carolina	Team Safety	-
3	East Carolina	Evans, J 55 Rush (Slye, Joey)	1-50-0:17
4	East Carolina	Motley, B 1 Rush (Slye, Joey)	3-15-0:54
1	North Carolina	FG Slye, Joey 35	4-3-0:49
1	North Carolina	FG Slye, Joey 28	9-28-3:47
2	North Carolina	Cunningham, C 1 Pass From Evans, J (Slye, Joey)	
3	North Carolina	Rogers, S 22 Pass From Evans, J (Slye, Joey)	1-22-0:06
3	North Carolina	Evans, J 1 Rush (Slye, Joey)	4-4-1:48
4	North Carolina	McMillian, T 4 Rush (Slye, Joey)	4-29-2:01
1	Syracuse	FG Slye, Joey 36	9-49-3:40
3	Syracuse	Ford, I 12 Pass From Evans, J (kick blocked)	9-83-3:41
4	Syracuse	Hodges, B 10 Pass From Evans, J (Cunningham, C pass)	8-66-2:43
1	Miami	FG Slye, Joey 47	8-35-2:40
2	Miami	FG Slye, Joey 27	6-35-2:15
2	Miami	Hodges, B 7 Pass From Evans, J (Slye, Joey)	3-83-0:51
2	Miami	FG Slye, Joey 38	10-51-2:44
3	Miami	Hodges, B 12 Pass From Evans, J (Slye, Joey)	4-70-1:34
3	Miami	Peoples, S 13 Pass From Rogers, S (Slye, Joey)	9-75-3:56
4	Miami	Evans, J 34 Rush (Slye, Joey)	6-75-3:06
·	Pittsburgh	FG Slye, Joey 31	10-76-4:01
1	Pittsburgh	FG Slye, Joey 21	7-15-2:54
2	Pittsburgh	FG Slye, Joey 22	9-46-4:05
2	Pittsburgh	Cunningham, C 11 Pass From Evans, J (Slye, Joey	
3	Pittsburgh	FG Slye, Joey 26	12-70-4:27
3	Pittsburgh	FG Slye, Joey 37	7-50-2:03
3	Pittsburgh	Williams, M 2 Rush (Slye, Joey)	5-68-1:37
4	Pittsburgh	FG Slye, Joey 22	10-70-3:46
4	Pittsburgh	Ford, I 16 Pass From Evans, J (Slye, Joey)	3-57-0:31
•	Totals	,	324-2636-120:35
	Average Scoring D	rive	6.6 plays-53.8 yds.
	5 5		

VIRGINIA TECH SCORING

52 Total Scores (11 Run, 22 Pass, 16 FG, 1 S.T., 2 Safety, 0 Defense)

13 First Quarter Scores (2 Run, 4 Pass, 6 FG, 1 S.T., 0 Safety, 0 Defense)

14 Second Quarter Scores (O Run, 9 Pass, 5 FG, O S.T., O Safety, O Defense)

16 Third Quarter Scores (4 Run, 7 Pass, 3 FG, 2 S.T., 2 Safety, 0 Defense)

9 Fourth Quarter Scores (5 Run, 2 Pass, 2 FG, 0 S.T., 0 Safety, 0 Defense)

O Overtime Scores (O Run, O Pass, O FG, O S.T., O Safety, O Defense)

Most plays in a scoring drive: Longest scoring drive:

Longest TOP scoring drive: Average TOP on offensive scoring drives:

17 plays - vs. Liberty (17-80-6:36 FG) 83 yards - vs. Miami (3-83-0:51 TD) & 83 yards - vs. Syracuse (9-83-3:41 TD) 6:36 - vs. Liberty (17-80-6:36 FG) **OPPONENT SCORING**

Most plays in a scoring drive: 17 plays - vs. Syracuse (17-75-5:57 TD) 90 yards - vs. Tennessee (4-90-1:39 TD) Longest scoring drive: 5:57 - vs. Syracuse (17-75-5:57 TD) Longest TOP scoring drive: Average TOP on offensive scoring drives: 2:01



TEAM GAME-BY-GAME

VIRGIN	IA IECH																					
		L	RUSHI				REVEN				SSING				KICK R		_			RETURN		TOT
DATE	OPPONENT	NO.	YDS	TD	LG	NO.	YDS	TD	LG	CMP-ATT-INT	YDS	TD	LG	NO	YDS	TD	LG	NO	YDS	TD	LG	OFF
Sep 03	Liberty	48	206	0	37	25	252	4	25	25-41-0	252	4	25	2	61	0	33	5	16	0	19	458
Sep 10	vs. Tennessee	45	186	2	69	20	214	1	30	20-28-0	214	1	30	5	106	0	34	1	-2	0	0	400
	Boston College	50	223	2	26	16	253	5	47	16-27-1	253	5	47	1	21	0	21	9	84	0	29	476
Sep 24	East Carolina	45	167	3	55	15	295	3	55	15-23-0	295	3	55	3	61	0	26	3	95	1	87	462
Oct 08	at North Carolina	66	189	2	15	7	75	2	28	7-17-0	75	2	28	1	26	0	26	1	-1	0	0	264
Oct 15	at Syracuse	39	161	0	16	20	307	2	52	20-33-1	307	2	52	5	105	0	37	2	13	0	14	468
Oct 20	Miami	44	251	1	34	22	272	3	52	22-34-0	272	3	52	0	0	0	0	3	5	0	6	523
Oct 27	at Pittsburgh	39	150	1	26	24	406	2	41	24-43-0	406	2	41	5	64	0	18	4	33	0	20	556
Nov 05	at Duke																					
Nov 12	Georgia Tech																					
Nov 19	at Notre Dame																					
Nov 26	Virginia																					
Dec 03	Atantic vs. Costal																					
	Totals	376	1533	11	69	149	2068	22	55	149-246-2	2068	22	55	22	444	0	37	28	243	1	87	3601
	Opponent	279	905	10	41	125	1667	10	84	125-258-10	1667	10	84	12	224	0	31	7	30	0	20	2572

GAMES: 8 AVG/RUSH: 4.1 AVG/CATCH: 13.9 PASS EFFIC: 159.07 KR AVG: 20.2 PR AVG: 8.7

ALL PURPOSE AVG/GAME: 539.6 TOTAL OFFENSE AVG/GM: 450.1

			ì	ACKLES		SACKS	FUN	MBLE	PA	SS DEFEN	SE	BLKD	PA	T ATTEMF	TS		
DATE	OPPONENT	SOLO	AST	TOTAL	TFL-YDS	NO-YDS	FF	FR-YDS	INT-YDS	QBH	BRK	KICK	KICK	RUN	RCV	SAF	PTS
Sep 03	Liberty	28	26	54	2.0-7	1.0-6	0	1-0	3-15	5	5	0	4-4	0	0	1	36
Sep 10	vs. Tennessee	33	36	69	7.0-29	2.0-10	0	0-0	1-3	0	3	0	3-3	0	0	0	24
Sep 17	Boston College	17	40	57	8.0-18	0.0-0	1	1-9	1-0	8	6	0	7-7	0	0	0	49
Sep 24	East Carolina	28	48	76	16.0-63	6.0-40	0	1-0	0-0	6	4	2	7-7	0	0	1	54
Oct 08	at North Carolina	30	20	50	10.0-38	2.0-12	1	2-9	2-0	2	7	0	4-4	0	0	0	34
Oct 15	at Syracuse	47	28	75	5.0-15	1.0-2	0	0-0	1-0	7	6	1	1-0	0	1	0	17
Oct 20	Miami	35	24	59	12.0-69	8.0-57	1	0-0	1-0	3	2	0	4-4	0	0	0	37
Oct 27	at Pittsburgh	34	20	54	7.0-17	0.0-0	3	1-0	1-1	2	5	0	3-3	0	0	0	39
Nov 05	at Duke																
Nov 12	Georgia Tech																
Nov 19	at Notre Dame																
Nov 26	Virginia																
Dec 03	Atantic vs. Costal																
	Totals	252	242	494	67.0-256	20.0-127	6	6-18	10-19	33	38	3	33-32	0	1	2	290
	Opponent	316	336	652	49.0-165	14.0-75	8	12-71	2-19	22	17	2	20-18	0	1	0	161

						PUNTING					FIEL	D GOALS				KICKOFFS		
DATE	OPPONENT	NO	YDS	AVG	LG	BLKD	TB	FC	50+	120	ATT-MADE	LG	BLKD	NO	YDS	AVG	TB	OB
Sep 03	Liberty	5	195	39.0	52	0	0	2	1	1	3-2	34	0	7	455	65.0	7	0
Sep 10	vs. Tennessee	5	172	34.4	43	0	0	2	0	1	2-1	26	0	5	325	65.0	5	0
Sep 17	Boston College	6	220	36.7	45	0	0	4	0	4	0-0	0	0	8	534	66.8	6	0
Sep 24	East Carolina	6	272	45.3	57	0	0	2	1	3	1-1	20	0	9	585	65.0	6	0
Oct 08	at North Carolina	5	188	37.6	58	0	1	0	1	1	2-2	35	0	7	455	65.0	5	0
Oct 15	at Syracuse	5	208	41.6	51	0	0	3	2	2	2-1	36	0	4	260	65.0	3	0
Oct 20	Miami	5	238	47.6	61	0	1	1	2	4	4-3	47	1	8	520	65.0	8	0
Oct 27	at Pittsburgh	3	94	31.3	37	0	0	2	0	3	6-6	37	0	10	635	63.5	6	0
Nov 05	at Duke																	
Nov 12	Georgia Tech																	
Nov 19	at Notre Dame																	
Nov 26	Virginia																	
Dec 03	Atantic vs. Costal																	
	Totals	40	1587	39.7	61	0	2	16	7	19	20-16	47	1	58	3769	65.0	46	0
	Opponent	56	2338	41.8	62	1	3	12	10	7	9-5	51	2	36	2253	62.6	13	1

TEAM GAME-BY-GAME OPPONENTS

PUNT RETURN REVEIVING PASSING KICK RETURN OPPONENT DATE YDS | TD | LG | NO. | YDS | TD | LG | CMP-ATT-INT | YDS | TD | LG | NO | YDS | TD | LG YDS TD LG OFF Sep 03 Liberty 1 12 9 70 0 15 70 0 15 0 0 9-27-3 Sep 10 vs. Tennessee 3 40 10 91 3 38 10-19-1 3 38 0 U Sep 17 Boston College 9-29-1 Sep 24 East Carolina 0 25 17-34-0 -4 Oct 08 at North Carolina 0 23 13 0 12 13-33-2 0 12 2 Oct 15 at Syracuse 2 84 30-55-1 2 84 2 48 Oct 20 Miami 41 23 23-38-1 Oct 27 at Pittsburgh 40 14 278 1 71 14-23-1 1 71 Nov 05 at Duke Nov 12 Georgia Tech Nov 19 at Notre Dame Nov 26 Virginia Dec 03 Atantic vs. Costal 10 84 12 224 Opponent totals 41 | 125 | 1667 | 10 | 84 | 125-258-10 Virginia Tech 1533 11 69 149 2068 22 55 149-246-2 2068 22 55 22 444 0

GAMES: 8 AVG/RUSH: 3.2 AVG/CATCH: 13.3 PASS EFFIC: 107.76 KR AVG: 18.7 PR AVG: 4.3

ALL PURPOSE AVG/GAME: 355.6 TOTAL OFFENSE AVG/GM: 321.5

				ACKLES		SACKS	FUN	/IBLE	P.A	SS DEFEN	SE	BLKD	PA	T ATTEMP	TS		
DATE	OPPONENT	SOLO	AST	TOTAL	TFL-YDS	NO-YDS	FF	FR-YDS	INT-YDS	QBH	BRK	KICK	KICK	RUN	RCV	SAF	PTS
Sep 03	Liberty	48	44	92	3.0-15	1.0-11	3	4-71	0-0	10	3	0	2-1	0	0	0	13
Sep 10	vs. Tennessee	50	30	80	8.0-25	3.0-15	2	5-0	0-0	2	2	0	6-6	0	0	0	45
Sep 17	Boston College	33	62	95	5.0-21	1.0-10	0	0-0	1-19	2	1	0	0-0	0	0	0	0
Sep 24	East Carolina	24	56	80	6.0-13	0.0-0	0	0-0	0-0	0	0	0	2-2	0	0	0	17
Oct 08	at North Carolina	31	62	93	6.0-34	2.0-19	1	2-0	0-0	2	5	0	0-0	0	0	0	3
Oct 15	at Syracuse	52	10	62	5.0-11	1.0-2	1	1-0	1-0	1	1	1	4-4	0	0	0	31
Oct 20	Miami	34	42	76	8.0-26	3.0-8	0	0-0	0-0	3	2	1	2-1	0	0	0	16
Oct 27	at Pittsburgh	45	28	73	8.0-20	3.0-10	1	0-0	0-0	2	3	0	4-4	0	1	0	36
Nov 05	at Duke																
Nov 12	Georgia Tech																
Nov 19	at Notre Dame																
Nov 26	Virginia																
Dec 03	Atantic vs. Costal																
	Opponent totals	316	336	652	49.0-165	14.0-75	8	12-71	2-19	22	17	2	20-18	0	1	0	161
	Virginia Tech	252	242	494	67.0-256	20.0-127	6	6-18	10-19	33	38	3	33-32	0	1	2	290

						PUNTING					FIEL	D GOALS			ŀ	CICKOFFS		
DATE	OPPONENT	NO	YDS	AVG	LG	BLKD	TB	FC	50+	120	ATT-MADE	LG	BLKD	NO	YDS	AVG	TB	OB
Sep 03	Liberty	8	320	40.0	52	0	0	1	1	1	0-0	0	0	4	263	65.8	1	1
Sep 10	vs. Tennessee	6	255	42.5	53	0	1	3	1	2	2-1	34	0	8	516	64.5	3	0
Sep 17	Boston College	13	537	41.3	51	0	1	1	1	0	0-0	0	0	1	63	63.0	0	0
Sep 24	East Carolina	6	230	38.3	62	1	0	1	2	1	2-1	27	1	5	311	62.2	2	0
Oct 08	at North Carolina	6	274	45.7	53	0	1	1	2	0	1-1	28	0	2	126	63.0	1	0
Oct 15	at Syracuse	3	146	48.7	56	0	0	1	1	0	3-1	51	1	6	372	62.0	1	0
Oct 20	Miami	8	337	42.1	55	0	0	3	2	3	1-1	29	0	4	260	65.0	4	0
Oct 27	at Pittsburgh	6	239	39.8	46	0	0	1	0	0	0-0	0	0	6	342	57.0	1	0
Nov 05	at Duke																	
Nov 12	Georgia Tech																	
Nov 19	at Notre Dame																	
Nov 26	Virginia																	
Dec 03	Atantic vs. Costal																	
	Opponent totals	56	2338	41.8	62	1	3	12	10	7	9-5	51	2	36	2253	62.6	13	1
	Virginia Tech	40	1587	39.7	61	0	2	16	7	19	20-16	47	1	58	3769	65.0	46	0

<u>OFFENSE</u>	GAME-B	Y-GAME												
RUSHING	NO-YDS/TD	LIBERTY	TENN.	BC	ECU	UNC	SYRACUSE	MIAMI	PITT	DUKE	GT	ND	VA	ACC CHAMP
McMillian, T RB	98-455/3	13-39/0	14-127/1	12-36/1	9-10/0	17-76/1	9-39/0	18-131/0	63/0					
Evans, J QB	96-450/3	5-46/0	16-18/0	9-48/0	10-97/1	21-49/1	11-61/0	13-98/1	11-33/0					
Williams, M RB	47-199/2	DNP	DNP	15-81/0	3-8/1	10-30/0	5-23/0	6-28/0	8-29/1					
Rogers, S RB	33-109/0	7-23/0	4-20/0	3-15/0	9-29/0	1-1/0	8-21/0	1-0/0	-					
Motley, B QB	15-92/2	1-5/0	DNP	2-37/1	5-26/1	-	DNP	-	7-24/0					
Phillips, C WR	17-87/0	5-14/0	-	-	-	4-22/0	2-9/0	11/0	5-43/0					
McKenzie, S RB	20-76/1	4-22/0	5-21/1	23/0	4-11/0	5-25/0	-	DNP	DNP					
Carroll, C.J. WR	8-44/0	2-24/0	11/0	-	-	1-10/0	3-2/0	1-9/0	-					
Hodges, B TE	6-32/0	1-4/0	4-22/0	-	-	-	1-6/0	-	-					
McClease, D RB	8-27/0	8-27/0	DNP	DNP	DNP	DNP	DNP	DNP	DNP					
Ford, I WR	3-16/0	-	-	-	1-1/0	-	-	111/0	1-26/0					
Reid, D.J. RB	3-11/0	-	-	3-11/0	DNP	DNP	-	DNP	DNP					
Murphy, H WR	1-3/0	1-3/0	DNP	-	-	-	-	-	-					
Click, J QB	2-1/0	DNP	DNP	2-1/0	DNP	DNP	DNP	DNP	DNP					
Ludwig, M	111/0	-	-	-	-	111/0	-	-	-					
TEAM	1858/0	11/0	121/0	23/0	415/0	613/0	-	33/0	12/0					

RECEIVING	NO-YDS/TD	LIBERTY	TENN.	BC	ECU	UNC	SYRACUSE	MIAMI	PITT	DUKE	GT	ND	VA	ACC CHAMP
Ford, I WR	46-648/6	11-117/1	5-51/0	4-91/2	4-117/1	-	8-83/1	4-46/0	10-143/1					
Phillips, C WR	33-514/2	5-53/1	7-77/0	2-53/0	1-55/1	2-20/0	3-83/0	7-64/0	6-109/0					
Hodges, B TE	31-468/5	3-42/2	3-13/0	4-48/0	2-47/0	1-28/0	5-79/1	7-66/2	6-145/0					
Rogers, S RB	9-155/3	•	3-47/1	1-4/1	1-12/0	1-22/1	-	2-72/0	12/0					
Carroll, C.J. WR	6-81/0	2-9/0	-	2-39/0	-	-	2-33/0	-	-					
Cunningham, C TE	5-43/3	-	-	1-7/1	1-13/0	1-1/1	-	1-11/0	1-11/1					
Peoples, S FB	2-40/1	-	-	-	-	-	1-27/0	1-13/1	-					
McMillian, T RB	6-31/2	-	1-3/0	2-11/1	1-13/1	2-4/0	-	-	-					
McKenzie, S RB	3-28/0	2-11/0	1-17/0	-	-	-	-	DNP	DNP					
Bradshaw, J WR	3-25/0	•	-	-	3-25/0	-	-	-	DNP					
Wilson, D WR	2-13/0	1-8/0	-	-	1-5/0	DNP	-	DNP	DNP					
Murphy, H WR	1-12/0	1-12/0	DNP	-	-	-	-	-	-					
Deablo, D WR	1-8/0	-	-	-	1-8/0	-	-	-	-					
Williams, M RB	1-2/0	DNP	DNP	-	-	-	1-2/0	-	-					

PASSING										
#4 EVANS, J	ATT	COMP	INT	PCT	YARDS	TD	LONG	SACK	YDS	EFFIC
Liberty	32	20	0	62.5	221	4	25	1	11	161.8
Tennessee	28	20	0	71.4	208	1	30	3	15	145.6
Boston College	23	16	1	69.6	253	5	47	1	10	225.0
East Carolina	20	13	0	65.0	282	3	55	0	0	232.9
North Carolina	17	7	0	41.2	75	2	28	2	19	117.1
Syracuse	33	20	1	60.6	307	2	52	1	2	152.7
Miami	33	21	0	63.6	259	2	52	3	8	149.6
Pitt	40	24	0	60.0	406	2	41	3	10	161.8
TOTALS	226	1/11	2	62 /	2011	91	55	1/	75	166.0

#9 MOTLEY, B	ATT	COMP	INT	PCT	YARDS	TD	LONG	SACK	YDS	EFFIC
Liberty	9	5	0	55.6	31	0	12	0	0	84.5
Boston College	3	0	0	0.0	0	0	0	0	0	0.0
East Carolina	2	2	0	100.0	13	0	8	0	0	154.6
Pitt	3	0	0	0.0	0	0	0	0	0	0.0
TOTALS	17	7	0	41.2	44	0	12	0	0	62.9

#45 ROGERS, S	ATT	COMP	INT	PCT	YARDS	TD	LONG	SACK	YDS	EFFIC
Miami	1	1	0	100.0	13	1	13	0	0	539.2
TOTALS	1	1	0	100.0	13	1	13	0	0	539.2

#1 FORD, I	ATT	COMP	INT	PCT	YARDS	TD	LONG	SACK	YDS	EFFIC
East Carolina	1	0	0	0.0	0	0	0	0	0	0.0
TOTALS	1	0	0	0.0	0	0	0	0	0	0.0

Boston College 1	0	0	0.0	0	0	0	0	0	0.0
TOTALS 1	0	0	0.0	0	0	0	0	0	0.0

DEFENSE	GAME-														
TACKLES	UA-A	TOT	LIBERTY	TENN.	BC	ECU	UNC	SYRACUSE	MIAMI	PITT	DUKE	GT	ND	VA	ACC CHAMP
Motuapuaka, A LB	30-33	63	2-5	9-6	2-5	2-6	7-5	4-4	2-0	2-2					
Edmunds, Tr LB	30-27	57	3-0	0-2	1-6	2-7	5-2	10-6	7-3	2-1					
Clark, C DB	31-26	57	4-3	6-3	1-3	3-8	3-0	3-4	6-3	5-2					
Edmunds, Te	26-21	47	3-2	3-4	1-3	4-4	2-2	2-0	5-2	6-4					
Reynolds, M	18-15	33	1-2	1-2	2-2	0-3	2-0	6-3	2-1	4-2					
Mihota, V DL	12-16	28	1-3	1-0	0-2	1-0	2-3	4-2	1-4	2-2					
Baron, W DT	18-9	27	1-4	1-2	2-0	1-0	2-1	5-0	5-1	1-1					
Facyson, B CB	21-5	26	3-0	1-1	3-1	3-1	2-1	3-0	2-0	4-1					
Ekanem, K DE	11-9	20	3-1	3-2	1-2	1-4	-	2-0	DNP	1-0					
Hill, T DE	6-13	19	0-2	1-1	0-2	2-1	1-0	1-3	1-4	-					
Walker, R DT	7-11	18	- DUD	0-1	0-3	2-1	1-0	2-2	1-2	1-2					
Alexander, A CB	12-6	18	DNP	1-1	2-2	2-1	0-1	3-0	1-0	3-1					
Settle, T DT	4-7	11	-	2-1	0-1	0-2	1-1	0-1	1-1	-					
Stroman, G DB	4-6	10	2-0	-	0-2	0-1	0-1	0-2	1-0	1-0					
Williams, N DT	6-4	10	2-1	2-2	-	2-0	0-1	-	DNP	DNP					
Shegog, A LB	3-6	9	1-0	0-2	-	1-3	-	1-0	0-1	-					
Beckett, T CB	1-3	4	-	0-1	1-2	-	-	-	-	-					
Huelskamp, S LB	1-3	4	1-1	0-2	-	-	-	-	-	-					
Deablo, D	2-1	3	-	-	-	-	1-0	-	-	1-1					
Greene, D	2-1	3	-	2-0	0-1	-	-	-	DNP	DNP					
Gaines, H DE	0-3	3	DNP	DNP	-	0-1	0-1	-	0-1	-					
Williams, C CB	1-2	3	-	-	1-1	-	-	-	DNP	0-1					
Sobczak, S DT	0-3	3	-	DNP	-	0-1	-	0-1	0-1	DNP					
Phillips, C	0-2	2	-	-	-	0-1	0-1	-	-	-					
Quillen, J DB	1-1	2	-	DNP	0-1	DNP	1-0	-	-	-					
Peoples, S	0-2	2	-	-	-	0-2	-	-	-	-					
Ludwig, M	1-1	2	-	0-1	-	-	-	1-0	-	-					
Newsome, D	0-2	2	_	0-1	0-1	_	DNP	DNP	_	_					
Taylor, J DE	0-2	2	0-1	0-1	DNP	DNP	DNP	DNP	DNP	DNP					
Dooley, S DE	1-0	1	-	DNP	-	1-0	-	-	-	DNP					
Floyd, R DB	0-1	1	-	-	-	0-1	-	_		-					
Carpenter, A	1-0	1	DNP	DNP	DNP	1-0	DNP	DNP	DNP	DNP					
	0-1	1	0-1	UNP -	UNP -	1-0	DINE	DNP	DINF	DINF					
Galante, J CB		1				- DND	- DND		- DND	- DND					
Moss, J LB	1-0		1-0	DNP	DNP	DNP	DNP	DNP	DNP	DNP					
Hubbard, T LB	1-0	1	DNP	DNP	DNP	DNP	DNP	DNP	-	1-0					

SACKS	UA-A	TOT	LIBERTY	TENN.	BC	ECU	UNC	SYRACUSE	MIAMI	PITT	DUKE	GT	ND	VA	ACC CHAMP
Ekanem, K DE	3-3	4.5	1.0-6	1.5-9	-	2.0-13	-	-	DNP	-					
Baron, W DT	3-2	4.0	-	-	-	-	0.5-3	1.0-2	2.5-16	-					
Edmunds, Tr LB	3-1	3.5	-	-	-	1.5-8	1.0-6	-	1.0-8	-					
Mihota, V DL	1-2	2.0	-	-	-	-	-	-	2.0-16	-					
Hill, T DE	1-1	1.5	-	-	-	-	-	-	1.5-9	-					
Motuapuaka, A LB	0-2	1.0	-	-	-	0.5-2	0.5-3	-	-	-					
Williams, N DT	0-1	0.5	-	0.5-1	-	-	-	-	DNP	DNP					
Shegog, A LB	0-1	0.5	-	-	-	0.5-1	-	-	-	-					
Gaines, H DE	0-1	0.5	DNP	DNP	-	0.5-1	-	-	-	-					
Floyd, R DB	0-1	0.5	-	-	-	0.5-7	-	-	-	-					
Walker, R DT	0-1	0.5	-	-	-	-	-	-	0.5-4	-					
Phillips, C	0-1	0.5	-	-	-	0.5-8	-	-	-	-					
Sobczak, S DT	0-1	0.5	-	DNP	-	-	-	-	0.5-4	DNP					

DEFENSE G	<u>AME-B</u>	<u>Y-GAME</u>	<u> </u>												
TACKLES FOR LOSS	UA-A	TOT	LIBERTY	TENN.	BC	ECU	UNC	SYRACUSE	MIAMI	PITT	DUKE	GT	ND	VA	ACC CHAMP
Edmunds, Tr LB	8-8	12.0	1.0-1	0.5-2	2.5-5	2.0-9	1.5-6	1.5-11	2.0-10	1.0-3					
Baron, W DT	8-3	9.5	-	0.5-3	1.0-3	1.0-2	0.5-3	2.0-3	4.5-24	-					
Mihota, V DL	3-8	7.0	-	-	0.5-1	-	2.0-3	1.5-1	2.5-17	0.5-1					
Ekanem, K DE	3-5	5.5	1.0-6	1.5-9	1.0-1	2.0-13	-	-	DNP	-					
Walker, R DT	2-5	4.5	-	-	0.5-2	2.5-5	-	-	0.5-4	1.0-2					
Hill, T DE	3-2	4.0	-	-	0.5-2	2.0-4	-	-	1.5-9	-					
Reynolds, M	3-1	3.5	-	1.0-4	0.5-2	-	1.0-1	-	-	1.0-4					
Motuapuaka, A LB	2-3	3.5	-	1.0-5	-	0.5-2	1.5-4	-	-	0.5-1					
Settle, T DT	1-4	3.0	-	1.5-4	-	0.5-1	0.5-1	-	0.5-1	-					
Facyson, B CB	2-1	2.5	-	-	1.0-2	-	0.5-9	-	-	1.0-1					
Williams, N DT	1-2	2.0	-	0.5-1	-	1.0-3	0.5-0	-	DNP	DNP					
Clark, C DB	2-0	2.0	-	-	-	-	1.0-1	-	-	1.0-3					
Edmunds, Te	0-3	1.5	-	-	-	0.5-1	-	-	-	1.0-2					
Shegog, A LB	1-1	1.5	-	-	-	1.5-4	-	-	-	-					
Phillips, C	0-2	1.0	-	-	-	0.5-8	0.5-9	-	-	-					
Dooley, S DE	1-0	1.0	-	DNP	-	1.0-3	-	-	-	DNP					
Alexander, A CB	0-2	1.0	DNP	-	0.5-0	-	0.5-1	-	-	-					
Gaines, H DE	0-1	0.5	DNP	DNP	-	0.5-1	-	-	-	-					
Floyd, R DB	0-1	0.5	-	-	-	0.5-7	-	-	-	-					
Sobczak, S DT	0-1	0.5	-	DNP	-	-	-	-	0.5-4	DNP					
Taylor, J DE	0-1	0.5	-	0.5-1	DNP	DNP	DNP	DNP	DNP	DNP					

RETURNS (AME-B	Y-GAME												
PUNT RETURNS	NO-YDS	LIBERTY	TENN.	BC	ECU	UNC	SYRACUSE	MIAMI	PITT	DUKE	GT	ND	VA	ACC CHAMP
Stroman, G	22-216	3-22	-	7-50	2-94	11	2-13	3-5	4-33					
Carroll, C.J.	3-36	1-2	-	2-34	-	-	-	-	-					
Phillips, C	1-1	-	-	-	1-1	-	-	-	-					
TEAM	12	-	12	-	-	-	-	-	-					
Williams, C	18	18	-	-	-	-	-	DNP	-					

KICK RETURNS	NO-YDS	LIBERTY	TENN.	BC	ECU	UNC	SYRACUSE	MIAMI	PITT	DUKE	GT	ND	VA	ACC CHAMP
Stroman, G	20-423	2-61	5-106	1-21	3-61	1-26	4-90	-	4-58					
Greene, D	1-15	-	-	-	-	-	1-15	DNP	DNP					
Settle, T	1-6	-	-	-	-	-	-	-	1-6					

INT. RETURNS	NO-YDS	LIBERTY	TENN.	BC	ECU	UNC	SYRACUSE	MIAMI	PITT	DUKE	GT	ND	VA	ACC CHAMP
Stroman, G	3-0	2-0	-	-	-	1-0	-	-	-					
Edmunds, Te	3-15	1-15	-	-	-	-	1-0	1-0	-					
Reynolds, M	2-4	-	1-3	-	-	-	-	-	1-1					
Alexander, A	1-0	DNP	-	1-0	-	-	-	-	-					
Motuapuaka, A	1-0	-	-	-	-	1-0	-	-	-					

FUMBLE RETURNS	NO-YDS	LIBERTY	TENN.	BC	ECU	UNC	SYRACUSE	MIAMI	PITT	DUKE	GT	ND	VA	ACC CHAMP
Motuapuaka, A	1-9	-	-	1-9	-	-	-	-	-					
Baron, W	1-9	-	-	-	-	1-9	-	-	-					

NO.	MES PLAYED	GP/GS	LIBERTY	TENN.	BC	ECU	UNC	SYRACUSE	MIAMI	PITT	DUKE	GT	ND	VA	ACC CHAMP
	Alexander, A	7/-		XXX	DOKE	uı	ND	VA	AGG GIIAIIII						
	Banks, E	2/-				XXX	XXX								
60	Baron, W	8/8	START												
14	Beckett, T	8/-	XXX												
15	Bradshaw, J	7/-	XXX												
82	Burke, X	6/-	XXX	XXX	XXX	XXX	XXX	XXX							
8H 38	Bynum, W Carpenter, A	8/- 1/-	XXX												
86	Carroll, C.J.	8/-	XXX												
61	Chung, K	3/2		START	START	XXX				,,,,,					
	Clark, C	8/8	START												
10	Click, J	1/-			XXX										
72	Conte, A	8/8	START												
85	Cunningham, C	8/-	XXX												
88	Deablo, D	8/-	XXX												
	Dooley, S Durkin, C	6/- 3/-	XXX		XXX	XXX	XXX	XXX	XXX						
22	Edmunds, Te	8/8	START												
49	Edmunds, Tr	8/8	START												
4D	Ekanem, K	7/7	START	START	START	START	START	START		START					
4	Evans, J	8/8	START												
	Facyson, B	8/8	START												
21	.,.,	8/-	XXX												
1 11	Ford, I	8/8 6/-	START	START	START XXX	START	START XXX	START	START XXX	START					
37	Gaines, H Galante, J	7/-	XXX	XXX	XXX	XXX	XXX		XXX	XXX					
64	Gallo, E	7/6	START		XXX	START	START	START	START	START					
23	Greene, D	6/-	XXX	XXX	XXX	XXX	XXX	XXX							
94	Hill, T	8/1	XXX	XXX	XXX	XXX	XXX	XXX	START	XXX					
7	Hodges, B	8/8	START												
44	Hubbard, T	2/-							XXX	XXX					
56	Huelskamp, S	8/-	XXX												
83	Kumah, E	7/-	XXX		XXX	XXX	XXX	XXX	XXX	XXX					
90 33	Ludwig, M McClease, D	8/- 1/-	XXX												
28	McKenzie, S	6/-	XXX	XXX	XXX	XXX	XXX	XXX							
	McLaughlin, J	8/8	START												
34	McMillian, T	8/5	XXX	START	START	START	XXX	XXX	START	START					
99	Mihota, V	8/8	START												
66	Mitchell, B	2/-			XXX	XXX									
95	Moon, C	1/-				XXX									
50	Moss, J	1/-	XXX												
9	Motley, B	6/- 8/8	XXX Start	START	XXX START	XXX START	XXX START	START	XXX START	XXX START					
54 12	Motuapuaka, A Murphy, H	7/-	XXX	-	XXX	XXX	XXX	XXX	XXX	XXX					
	Newsome, D	6/-	XXX	XXX	XXX	XXX	, , , , ,	AAA	XXX	XXX					
69	Nijman, Y	8/8	START												
	Osterloh, P	3/-					XXX	XXX		XXX					
	Payne, S	2/-	XXX		XXX										
	Peoples, S	8/5	START	XXX	XXX	START	START	START	START	XXX					
	Pettit, C	8/2	START	START	XXX	XXX	XXX	XXX	XXX	XXX					
	Pfaff, B	7/-	XXX	XXX START	XXX	XXX START	XXX START	XXX START	XXX START	START					
	Phillips, C Plantin, D	8/8 1/-	START		START XXX										
	Quillen, J	6/-	XXX		XXX		XXX	XXX	XXX	XXX					
	Reid, D.J.	4/-	XXX	XXX	XXX			XXX							
6	Reynolds, M	8/8	START												
45	Rogers, S	8/6	START	START	START	XXX	START	START	XXX	START					
97	Settle, T	8/-	XXX												
	Shegog, A	8/-	XXX												
46	Slye, Joey	8/-	XXX												
	Smith, T	8/-	XXX												
	Sobczak, S Stroman, G	6/- 8/8	START	START	XXX START	START	START	START	XXX START	START					
	Taylor, C	7/-	XXX	XXX	XXX	XXX	XXX		XXX	XXX					
	Taylor, J	2/-	XXX	XXX											
	Teller, W	8/6	XXX	XXX	START	START	START	START	START	START					
	Walker, R	8/2	XXX	XXX	XXX	XXX	XXX	XXX	START	START					
2D	Williams, C	7/-	XXX	XXX	XXX	XXX	XXX	XXX		XXX					
	Williams, M	6/-			XXX	XXX	XXX	XXX	XXX	XXX					
	Williams, N	6/6	START	START	START	START	START	START							
UII	Wilson, D	5/-	XXX	XXX	XXX	XXX		XXX							



BY-QUARTER STATISTIC

4TH-DOWN CONVERSIONS

3RD-D0	OWN CONVERSION	S													
DATE	OPPONENT		SCORE	OVE	RALL	1ST	QTR	2ND	QTR	3RD	QTR	4TH	QTR	OT	QTR
Sep 03	Liberty	W	36-13	10-20	50.0%	1-3	33.3%	3-7	42.9%	2-4	50.0%	4-6	66.7%		
Sep 10	vs. Tennessee	L	24-45	6-13	46.2%	4-5	80.0%	0-3	0.0%	0-3	0.0%	2-2	100.0%		
Sep 17	Boston College	W	49-0	7-14	50.0%	2-4	50.0%	0-3	0.0%	1-2	50.0%	4-5	80.0%		
Sep 24	East Carolina	W	54-17	5-14	35.7%	1-4	25.0%	1-2	50.0%	2-5	40.0%	1-3	33.3%		
Oct 08	at North Carolina	W	34-3	8-20	40.0%	1-6	16.7%	3-5	60.0%	1-4	25.0%	3-5	60.0%		
Oct 15	at Syracuse	L	17-31	4-13	30.8%	1-5	20.0%	2-5	40.0%	1-2	50.0%	0-1	0.0%		
Oct 20	Miami	W	37-16	4-13	30.8%	0-3	0.0%	1-4	25.0%	1-2	50.0%	2-4	50.0%		
Oct 27	at Pittsburgh	W	39-36	4-14	28.6%	2-5	40.0%	0-2	0.0%	0-2	0.0%	2-5	40.0%		
Nov 05	at Duke														
Nov 12	Georgia Tech														
Nov 19	at Notre Dame														
Nov 26	Virginia														
Dec 03	Atantic vs. Costal														
	Virginia Tech			48-121	39.7%	12-35	34.3%	10-31	32.3%	8-24	33.3%	18-31	58.1%	0-0	0.0%
	Opponents			30-119	25.2%	4-30	13.3%	9-33	27.3%	10-34	29.4%	7-22	31.8%	0-0	0.0%

DATE	DATE OPPONENT		SCORE	OVE	RALL	1ST	QΤ
Sep 03	Liberty	W	36-13	1-1	100.0%	0-0	
Sep 10	vs. Tennessee	L	24-45	0-0	0.0%	0-0	
Sep 17	Boston College	W	49-0	1-1	100.0%	0-0	
Con 24	East Carolina	14/	E/I 17	0.0	0.004	0.0	

0.0% 1-1 100.0% 0-0 0.0% 0-0 0.0% 0.0% 0-0 0.0% 0-0 0.0% 0-0 0.0% 0.0% 0-0 0.0% 100.0% 0-0 0.0% 0.0% 0-0 0.0% 0.0% 0-1 0.0% 0-1 Oct 08 at North Carolina W 34-3 1-2 50.0% 0-0 0.0% 0-0 0.0% 1-2 50.0% 0-0 0.0% Oct 15 at Syracuse 17-31 0-1 0.0% 0-0 0.0% 0-1 0.0% 0-0 0.0% 0-0 0.0% Oct 20 Miami W 37-16 0-0 0-0 0-0 0-0 0.0% 0.0% 0.0% 0-0 0.0% 0.0% Oct 27 at Pittsburgh 39-36 W 0-0 0.0% 0-0 0.0% 0-0 0.0% 0-0 0.0% 0-0 0.0% Nov 05 | at Duke Nov 12 Georgia Tech Nov 19 at Notre Dame Nov 26 Virginia Dec 03 Atantic vs. Costal 0-0 0.0% Virginia Tech 3-7 42.9% 0.0% 1-2 50.0% 2-4 50.0% 0-1 0.0% 0-0 Opponents 5-16 31.2% 33.3% 33.3% 33.3% 1-4 25.0% 0-0 0.0% 1-3 1-3 2-6

2ND QTR

TIRAL	\sim	POSSESSIOI	
		アンスストススルン	N

DATE	OPPONENT		SCORE	OVERALL	1ST QTR	2ND QTR	3RD QTR	4TH QTR
Sep 03	Liberty	W	36-13	33:42	5:50	9:10	7:19	11:23
Sep 10	vs. Tennessee	L	24-45	31:44	10:53	7:32	6:01	7:18
Sep 17	Boston College	W	49-0	35:15	8:27	7:46	7:58	11:04
Sep 24	East Carolina	W	54-17	30:03	6:36	7:12	9:02	7:13
Oct 08	at North Carolina	W	34-3	39:59	9:05	9:47	7:41	13:26
Oct 15	at Syracuse	L	17-31	26:35	8:36	7:10	7:30	3:19
Oct 20	Miami	W	37-16	30:32	6:26	7:21	8:15	8:30
Oct 27	at Pittsburgh	W	39-36	33:17	10:20	6:22	8:07	8:28
Nov 05	Nov 05 at Duke							
Nov 12	Georgia Tech							
Nov 19	at Notre Dame							
Nov 26	Virginia							
Dec 03	Atantic vs. Costal							
	Virginia Tech			261:07	66:13	62:20	61:53	70:41
				32:38	8:16	7:47	7:44	8:50
0		. Total		218:53	53:47	57:40	58:07	49:19
	Opponents	Avg.		27:21	6:43	7:12	7:15	6:09

4TH QTR

OT QTR

NCAA Statistics

Virginia Tech - 2016-17 Football Ranking Summary thru games 10/29/2016

Statistic	National Rank	Conference Rank	Value	National Leader	Value	Conference Leader	Value
3rd Down Conversion Pct (128 ranked)	65	10	0.397	Texas Tech	0.578	North Carolina	0.477
3rd Down Conversion Pct Defense (128 ranked)	4	1	0.252	Michigan	0.155	Virginia Tech	0.252
4th Down Conversion Pct (128 ranked)	94	11	0.429	Western Mich.	0.923	Pittsburgh Louisville	0.750 0.750
4th Down Conversion Pct Defense (127 ranked)	14	3	0.313	Duke	0.000	Duke	0.000
Blocked Kicks (43 ranked)	8	2	3	Oklahoma St. Miami (FL)	5 5	Miami (FL)	5
Blocked Kicks Allowed (124 ranked)	86	9	2	53 teams tied	0	Georgia Tech Virginia Wake Forest	0 0 0
Blocked Punts (12 ranked)	12	2	1	Temple Miami (FL)	3	Miami (FL)	3
Blocked Punts Allowed (127 ranked)	1	1	0	88 teams tied	0	11 teams tied	0
Completion Percentage (128 ranked)	42	8	0.606	Washington St.	0.725	North Carolina	0.712
Defensive TDs (18 ranked)				Alabama	9	Pittsburgh Miami (FL)	3
Fewest Penalties (128 ranked)	27	4	41	Navy	16	Georgia Tech	30
Fewest Penalties Per Game (128 ranked)	30	4	5.13	Navy	2.29	Georgia Tech	3.75
Fewest Penalty Yards (128 ranked)	20	4	359	Navy	126	Georgia Tech	271
Fewest Penalty Yards Per Game (128 ranked)	21	4	44.88	Navy	18.00	Georgia Tech	33.88
First Downs Defense (128 ranked)	8	2	121	Florida	96	Boston College	115
First Downs Offense (128 ranked)	41	5	184	Texas Tech	253	Louisville	228
Fumbles Lost (125 ranked)	125	12	12	Nevada Iowa	1 1	Miami (FL)	2
Fumbles Recovered (125 ranked)	47	7	6	Washington	12	Duke North Carolina St.	9
Kickoff Return Defense (128 ranked)	33	5	18.67	Memphis	15.00	Clemson	16.13
Kickoff Returns (128 ranked)	82	11	20.18	Troy	28.88	Pittsburgh	28.77
Net Punting (128 ranked)	57	6	37.93	Utah	45.05	Virginia	41.41
Passes Had Intercepted (128 ranked)	2	1	2	Western Mich.	1	North Carolina Virginia Tech	2 2
Passes Intercepted (127 ranked)	21	4	10	Nebraska Appalachian St. Utah	15 15 15	Clemson	12
Passing Offense (128 ranked)	39	7	259.3	Texas Tech	500.6	Syracuse	357.1
Passing Yards Allowed (128 ranked)	41	6	208.4	Michigan	120.1	Clemson	181.1
Passing Yards per Completion (128 ranked)	22	3	13.92	Air Force	26.59	Georgia Tech	18.50
Punt Return Defense (128 ranked)	22	2	4.29	Auburn	-1.50	North Carolina	0.17
Punt Returns (128 ranked)	55	11	8.68	Texas A&M	27.11	Syracuse	19.55
Red Zone Defense (128 ranked)	27	5	0.762	Michigan	0.583	Wake Forest	0.654
Red Zone Offense (128 ranked)	40	4	0.884	Kansas St.	0.974	Florida St. Pittsburgh	0.944
Rushing Defense (128 ranked)	18	5	113.1	Alabama	70.1	Boston College	93.6
Rushing Offense (128 ranked)	50		191.6	New Mexico	357.0	Louisville	268.0
Sacks Allowed (128 ranked)	38		1.75	Troy	0.14	Pittsburgh	0.63
Scoring Defense (128 ranked)	23	-	20.1	Michigan	11.6	Clemson	17.6
Scoring Offense (128 ranked)	27	-	36.3	Louisville	50.0	Louisville	50.0
Tackles for Loss Allowed (128 ranked)	77		6.13	Missouri	2.13	Clemson	4.63
Team Passing Efficiency (128 ranked)	12	-	159.27	Washington	196.69	Louisville	161.36
Team Passing Efficiency Defense (128 ranked)	12	-	107.76	Florida	82.92	Clemson	95.03
Team Sacks (128 ranked)	42				_	Clemson	_
, ,	_	3	2.50 8.4	Alabama Texas A&M	4.00	Miami (FL)	9.4
Team Tackles for Loss (128 ranked)					9.6	· '	-
Time of Possession (128 ranked)	_	4	32:38	Army West Point	35:53		34:3
Total Defense (128 ranked)		4	321.5	Michigan	231.3	Boston College	298.5
Total Offense (128 ranked)	40		450.9	Louisville	603.3	Louisville	603.3
Turnover Margin (128 ranked)	_	4	0.25	Washington	1.63	Florida St.	0.88
Turnovers Gained (128 ranked)	_	5	16	Utah	23	4 teams tied	17
Turnovers Lost (128 ranked)		10	14	Western Mich.	3	Pittsburgh Miami (FL)	8
Winning Percentage (128 ranked)	19	3	0.750	5 teams tied	1.000	Clemson	1.000

Statistic	Player	National Rank	Conference Rank	Value	National Leader	Value	Conference Leader	Value
All Purpose (200 ranked)	Isaiah Ford	185	16	83.00	Donnel Pumphrey, San Diego St.	202.50	Dalvin Cook, Florida St.	180.00
Blocked Kicks (3 ranked)					Trey Hendrickson, Fla. Atlantic Vincent Taylor, Oklahoma St.	3	RJ McIntosh, Miami (FL)	2
Combined Kick Returns (199 ranked)	Greg Stroman	5	2	639	Charles Nelson, Oregon	817	Quadree Henderson, Pittsburgh	744
Completion Percentage (117 ranked)	Jerod Evans	41	6	0.624	Luke Falk, Washington St.	0.726	Mitch Trubisky, North Carolina	0.712
Completions Per Game (100 ranked)	Jerod Evans	55	10	17.63	Luke Falk, Washington St.	35.75	Eric Dungey, Syracuse	28.00
Field Goal Percentage (110 ranked)	Joey Slye	33	4	0.800	Younghoe Koo, Ga. Southern Tyler Durbin, Ohio St.	1.000	Blanton Creque, Louisville	0.900
Field Goals Per Game (130 ranked)	Joey Slye	4	1	2.00	Austin Rehkow, Idaho	2.25	Joey Slye, Virginia Tech	2.00
Forced Fumbles (61 ranked)	Brandon Facyson	61	10	0.25	Jimmie Gilbert, Colorado	0.63	Harold Landry, Boston College	0.63
Fumbles Recovered (85 ranked)	Woody Baron	85	14	1	Harold Landry, Boston College Keishawn Bierria, Washington	0.63 5	13 players tied	2
	Terrell Edmunds Tremaine Edmunds	85 85	14 14	1				
	Der'Woun Greene	85	14	1				
	Andrew Motuapuaka Jovonn Quillen	85 85	14 14	1				
Interceptions Per Game (99 ranked)	Terrell Edmunds	35	5	0.4	Tarvarus McFadden, Florida St.	0.8	Tarvarus McFadden, Florida St.	0.8
	Greg Stroman Mook Reynolds	35 99	5 8	0.4				
Kickoff Return TDs (3 ranked)					Quadree Henderson, Pittsburgh Tony Pollard, Memphis	2	Quadree Henderson, Pittsburgh	2
Kickoff Returns (114 ranked)	Greg Stroman	75	12	21.2	Kylen Towner, Western Ky.	34.3	Quadree Henderson, Pittsburgh	31.6
Passes Defended (37 ranked)	Greg Stroman	13	1	1.4	Rashard Fant, Indiana	1.9	Greg Stroman, Virginia Tech	1.4
David First Co.	L15			465 :	B. L. M. C. L. S. L.	40= :	Breon Borders, Duke	1.4
Passing Efficiency (117 ranked) Passing TDs (137 ranked)	Jerod Evans Jerod Evans	12	3	166.3	Baker Mayfield, Oklahoma Logan Woodside, Toledo	195.8	Jerod Evans, Virginia Tech Lamar Jackson, Louisville	166.3
rassing rbs (137 fairked)	Jerod Evans	12	3	-1	Logan Woodside, Toledo	31	Deshaun Watson, Clemson	22
Passing Yards (130 ranked)	Jerod Evans	31	7	2,017	Patrick Mahomes, Texas Tech	3,519	Eric Dungey, Syracuse	2,631
Passing Yards Per Game (130 ranked)	Jerod Evans	34	7	252.1	Patrick Mahomes, Texas Tech	439.9	Eric Dungey, Syracuse	328.9
Passing Yards per Completion (117 ranked)	Jerod Evans	11	2	14.30	Lamar Jackson, Louisville	15.96	Lamar Jackson, Louisville	15.96
Points Responsible For (199 ranked)	Jerod Evans Joey Slye	11 74	10	146 80	Lamar Jackson, Louisville	230	Lamar Jackson, Louis ville	230
Points Responsible For Per Game (200 ranked)	Jerod Evans Joey Slye	11 75	10	18.3 10.0	Lamar Jackson, Louisville	28.8	Lamar Jackson, Louisville	28.8
Punt Return TDs (6 ranked)	Greg Stroman	6	1	1	5 players tied	2	5 players tied	1
Punt Returns (74 ranked)	Greg Stroman	28	7	9.8	Eddie Jackson, Alabama	23.0	Brisly Estime, Syracuse	19.8
Punting (112 ranked)	Mitchell Ludwig	92	11	39.7	Mitch Wishnowsky, Utah	48.8	Nicholas Conte, Virginia	45.4
Receiving TDs (151 ranked)	Isaiah Ford Bucky Hodges Chris Cunningham Sam Rogers	28 55 151 151	2 6 21 21	6 5 3	5 players tied	11	Amba Etta-Tawo, Syracuse	7
Receiving Yards (200 ranked)	Isaiah Ford Cam Phillips Bucky Hodges	36 92 116	3 10 14	648 514 468	Trent Taylor, Louisiana Tech	1,274	Amba Etta-Tawo, Syracuse	1,074
Receiving Yards Per Game (200 ranked)	Isaiah Ford Cam Phillips Bucky Hodges	34 92 121	3 10 14	81.0 64.3 58.5	Trent Taylor, Louisiana Tech	141.6	Amba Etta-Tawo, Syracuse	134.3
Receptions Per Game (196 ranked)	Isaiah Ford Cam Phillips Bucky Hodges	33 124 139	4 18 21	5.8 4.1 3.9	Zay Jones, East Carolina	14.3	Amba Etta-Tawo, Syracuse Ryan Switzer, North Carolina	8.3 8.3
Rush Yards Per Carry (185 ranked)	Jerod Evans Travon McMillian	120 123	13 14	4.69 4.64	Teriyon Gipson, New Mexico	10.71	Brandon Radcliff, Louisville	7.12
Rushing TDs (190 ranked)	Jerod Evans Travon McMillian	190 190	24 24	3	Lamar Jackson, Louisville	16	Lamar Jackson, Louisville	16
Rushing Yards (200 ranked)	Travon McMillian	136	13	455	Donnel Pumphrey, San Diego St.	1,469	Dalvin Cook, Florida St.	1,069
Rushing Yards Per Game (200 ranked)	Jerod Evans Travon McMillian	140	16	450 56.9	Donnel Pumphrey, San Diego St.	183.6	Dalvin Cook, Florida St.	133.6
Sacks (102 ranked)	Jerod Evans Ken Ekanem	145 62	7	56.3 0.64	Arden Key, LSU	1.14	Harold Landry, Boston College	1.13
		10	2	10.0		13.5	Ejuan Price, Pittsburgh	1.13
Scoring (199 ranked) Solo Tackles (54 ranked)	Joey Slye	10	2	10.0	Jeremy McNichols, Boise St. Nate Holley, Kent St.	8.9	Lamar Jackson, Louisville Quin Blanding, Virginia	6.3
Tackles For Loss (38 ranked)	Tremaine Edmunds	11	3	1.5	Ejuan Price, Pittsburgh	2.0	Ejuan Price, Pittsburgh	2.0
Total Interceptions (76 ranked)	Terrell Edmunds Greg Stroman	24 24	5	3	Takkarist McKinley, UCLA Tarvarus McFadden, Florida St.	6	Tarvarus McFadden, Florida St.	6
	Mook Reynolds	76	8	2				<u> </u>
Total Offense (200 ranked)	Jerod Evans	18	5	308.4	Patrick Mahomes, Texas Tech	471.3	Lamar Jackson, Louisville	439.8
Total Points Scored (142 ranked) Total Tackles (143 ranked)	Joey Slye Andrew Motuapuaka	80	12	7.9	Jeremy McNichols, Boise St. Rodney Butler, New Mexico St.	108	Lamar Jackson, Louisville Micah Kiser, Virginia	96
	Chuck Clark Tremaine Edmunds	143 143	16 16	7.1 7.1				
	Isaiah Ford	116	12	6	Jeremy McNichols, Boise St.	18	Lamar Jackson, Louisville	16
Total Touchdowns (116 ranked)								
Total Touchdowns (116 ranked) Yards per Pass Attempt (117 ranked)	Jerod Evans	11	2	8.92	Baker Mayfield, Oklahoma	10.90	Lamar Jackson, Louisville	9.31

AT DUKE WEEK - MEDIA SCHEDULE

Monday	Tuesday	Wednesday	Thursday	Saturday	Sunday
Media Luncheon 11:30-1 p.m.	Media Interviews Approximately 6 p.m.	ACC Teleconference 11:50 a.m.	No availability	GAME DAY at Duke - 3:30 p.m.	No availability
Coach Fuente along with selected players	Coach Foster, QB Jerod Evans and others after practice	Coach Fuente	Friday No availability	Postgame Coaches Fuente, Foster & select players	

VIRGINIA TECH MEDIA INFORMATION

MONDAY - MEDIA LUNCHEON

Mondays, media members are invited to the Veatch Family Lounge, which is located on the second floor of the Jamerson Athletic Center, to take part in a joint press conference with Coach Justin Fuente and selected players in the football player's lounge. A light lunch is served at 11:30 a.m. with interviews beginning at 12 p.m., with Coach Fuente starting at the podium. The players and coaches who come to Monday's media luncheon will not be available post-practice on Tuesday.

A video feed of the press conference is available for free, both live and archived, on hokiesportscom. Media may watch this feed outside of the Veatch Family Lounge, but can not ask questions.

Media may ONLY park in the softball/track lot without a visitor's pass. Tickets will be the responsibility of the offender.

TUESDAY - MEDIA INTERVIEWS

Tuesdays, selected individuals will be available post practice. These interviews will take place outside the Veatch Family Lounge at approximately 6 p.m.

Media members are asked to wait in the basketball work area located in Cassell Coliseum until a member of the Strategic Communications staff brings the media members to the lounge area.

Media coming for campus for post-practice interviews do not need a visitor's parking pass (after 5 p.m.). If members plan to come on campus during normal business hours (8 a.m. to 5 p.m.), they must stop at the Visitor's Center and get a parking pass Tickets will be the responsibility of the offender.

WEDNESDAY - ACC TELECONFERENCE

The ACC football coaches will be featured on a weekly teleconference, beginning Wednesday, Aug. 31 and continuing each Wednesday until Nov. 22. Each coach will be available for 10 minutes, with Coach Justin Fuente scheduled to start at 11:50 a.m.

Members of the media can secure the number by contacting the ACC office at (336) 851-6062.

ACC VIDEO CLIP SERVICE

ACC Advanced Media will utilize the ACC Video Clip Service (AVCS) to provide football highlights and press conference excerpts to broadcast media across the conference footprint. This service will provide video content to media outlets in a more timely fashion, in an easy to access and download format, at no cost. To register for the AVCS contact Scott McBurney, Assistant Commissioner/ACC Advanced Media, at smcburney@theacc.org or call 336.369.4646.

WWW.HOKIESPORTS.COM

The official web site of Virginia Tech athletics is home to all the football knowledge you need. Schedules, results, rosters, bios, stats, general releases and game notes can be found here and are always up to date. The Gameday section (only available for home games) has live stats, radio and television coverage information and other pertinent information.

HOKIESPORTS.COM/MEDIA

This media-only, password-protected web site is designed to make the media's job easier. Here you will find high-resolution, color head shots of every Tech football player and coach available to download, along with logos and other information.

HOKIESPORTS.COM/MEDIA/CREDENTIALS

Tech's online site to request single-game press box or photo credentials. No email requests please! **WWW.THEACC.COM**

Updated standings, results, schedules, stats and notes are on the site each week during the season.

WWW.COLLEGEPRESSBOX.COM

collegepressbox.com is the official media web site for ACC football. Access and download weekly game notes, quotes, stats, media guides and more for the conference and each of its 12 member schools. Login information will be distributed to accredited media or you can apply for a password by sending an e-mail to password@collegepressbox.com.

JUST VIRGINIA TECH, PLEASE

While the full name of the school is Virginia Polytechnic Institute and State University, the school is commonly referred to as "Virginia Tech."

Founded in 1872, as Virginia Agricultural and Mechanical College, the university changed its named to Virginia Polytechnic Institute in 1896.

Fans of the athletic department, as well as media covering the Hokies, shortened the name to VPI, but it eventually became Virginia Tech.

The "State University" was added in 1970 to bring the official title to what it is today.

Those covering Hokie athletics are asked to refer to the university as simply "Virginia Tech."

Virginia Tech University, VPI and SU, VPI&SU, VT or VA Tech are not recognized names

and should not be used.

WHO TO CONTACT

STRATEGIC COMMUNICATIONS OFFICE

21 Beamer Way Room 460, Jamerson Athletic Center

Blacksburg, Va. 24061

Office: (540) 231-6726 • Fax: (540) 231-6984

Virginia Tech Football Contacts

Requests for Coaches, Players
Associate AD, Strategic Communications
Pete Moris

540.231.9965 | morisvt@vt.edu

Requests for Credentials

Associate Dir., Strategic Communications Marc Mullen

540.231.1894 | marcm@vt.edu

Assistant Dir., Strategic Communications Peter Long

540.231.3387 | lpeter@vt.edu

Requests for Photographs
Director, Photography and Design
Dave Knachel
540.231.1838 | dknachel@vt.edu

Requests for Virginia Tech Radio
Assistant Director of Broadcast Services
Andrew Allegretta
540.961.7604 ext. 5
| andrew.allegretta@img.com

VIRGINIA TECH FOOTBALL IN SOCIAL MEDIA



FACEBOOK

facebook.com/hokiesports



TWITTER

@VT_Football



INSTAGRAM

vthokiefootball



SNAPCHAT

HokieSports