AMERICA'S LONGEST ACTIVE BOWL STREAK - 23 STRAIGHT | 11 CONFERENCE TITLES - 4 ACC TITLES | HOME OF THE #LPD - 761.0 SACKS & 352 INTS LEAD FBS SINCE 1996 | 100% GRADUATION RATE OF SENIORS SINCE 2012



HOKIES THRIVE ON THURSDAYS

- Virginia Tech hosts Miami in a primetime ACC showdown at Lane Stadium.
- Since the inception of ESPN's Thursday night package in 1991, only Georgia Tech (32) owns more appearances than Virginia Tech (30).
- The Hokies are 21-9 (.700) on Thursday night, including an 11-5 mark at Lane Stadium.
- Georgia Tech is the only team that has even played as many Thursday night games as VT has won.
- VT suffered its first ACC loss under Justin Fuente in a 31-17 setback at Syracuse (10/15).
- Miami is coming off a 20-13 loss vs. UNC (10/15) after a 20-19 defeat vs. FSU (10/8).
- Tech owns a 139-30 scoring edge in three games at Lane Stadium under Fuente.

NOTABLE THURS. NIGHT WINS AT LANE

Date	Opponent	Score	Of Note
9/23/99	Clemson	31-11	2 TDs on defense
10/12/00	West Virginia		3 Andre Davis TDs
9/8/03	Texas A&M	35-19	Hurricane Isabel
10/26/06	Clemson	24-7	VT beats AP #10
11/6/08	Maryland	23-13	Evans 253 rush yds

ACC COASTAL SHOWDOWN

- VT owns a 12-8 edge in its last 20 games vs. Miami, but Miami has won three of the last four contests.
- VT's last home win vs. Miami was a 38-35 victory (10/8/11).
- The Hokies join UNC (3-1) and Pitt (2-1) as teams with at least two wins and only one loss in the ACC Coastal race. Miami is 1-2 in ACC play.

FORD TIES FREEMAN FOR TD MARK

- WR Isaiah Ford registered his 22nd career TD catch at Syracuse (10/15), tying the mark established by Antonio Freeman.
- Ford accomplished the feat in 32 games. Freeman played 42 career games with Tech and would go on to haul in 61 TD passes in the NFL ranks.
- Ford is the ACC's second-leading active receiver with 2,332 career yards.

STROMAN IS USA'S MOST VERSATILE MAN

- CB Greg Stroman is the only FBS player with 350 KO return yards, 150 punt return yards and multiple INTs Stroman's three INTs are tied for second in the ACC. He also punted twice at UNC (10/8).
- Stroman's 178 punt return yards rank sixth in the FBS and his 365 KO return yards are 24th in FBS.
- He ranks fourth in the ACC in punt return avg. (11.9) and fifth in KO return avg. (22.8).
- Stroman owns two career punt return TDs, including an 87-yard score vs. East Carolina (9/24).

2016 QB COMPARISON - EVANS VS. KAAYA

 Player
 Comp-Att. Yds
 TD/INT
 Rate
 Rush Yds/TDs

 Evans, VT
 96-153
 1,346
 17/2
 170.7
 319/2

 Kaaya, MIA
 98-158
 1,373
 10/4
 150.8
 -44/2

- QB Jerod Evans is coming off a career-best 307-yard performance. He leads the ACC and ranks fourth in the Power Five with a 170.7 rating, while his 17 TD passes trail only Clemson's Deshaun Watson (20) in the ACC.
- Evans ranks second in the Power Five with an 8.5 TD/INT ratio and an 11.1 TD pct., trailing only Washington's Jake Browning (11.5 TD/INT ratio, 16.0 TD pct.).
- The JUCO transfer ranks sixth in the ACC in total offense (277.5 ypg). His 319 rushing yards are second on the Hokies behind only RB Travon McMillian (327).

A DEFENSIVE DUAL - #LPD VS. THE U

- The Hokies are in the Top 10 of five major Power Five defensive categories and in the Top 15 in seven areas.
- Since VT joined the ACC in 2004, Tech is 88-4 (.957) at Lane Stadium when holding opponents to 17 points or fewer.
- Miami is 1-14 on the road since 2004 when scoring 17 points or fewer.
- Tech is 54-4 (.931) when forcing two or more INTs since 2004, including a 26-3 (.897) mark at Lane Stadium.
- Over that same timeframe, Tech is 35-6 (.854) at home when registering 3.0 or more sacks.
- Miami has held all of its foes to 21 points or fewer in 2016 and is tied for fourth in the Power Five in scoring def. (14.0 ppg).

ACC & POWER 5 DEFENSIVE RANKINGS

Category	VT	ACC/I	P5 MIA	ACC/P5
3rd Dwn %	25.5	1st/2n	d 35.6	9th/29th
1st Downs	89	2nd/4t	th 110	4th/14th
Def Pass Eff.	93.7	2nd/6t	th 112.7	7 3rd/18th
Total Def.	291.5	2nd/6t	th 313.5	5 5th/11th
Comp. All.	88	2nd/T	5th 108	5th/17th
Scoring Def	18.2	4th/13	8th 14.0	1st/T4th
Pass. Def	177.7	4th/12	th 181.7	7 5th/15th

HOKIES AMONG THE ACC'S ELITE

- Since VT joined the ACC in 2004, only FSU (119) owns more overall victories than VT (117) and Clemson (116).
- Over that 12-year span, Virginia Tech (4) and Florida State (4) are tied for the most ACC titles.
- VT owns an ACC-best 71-28 (.717) mark in conference games since joining the league in 2004.
- Thursday's game will be Tech's 100th ACC contest and the 300th contest hosted by VT in Lane Stadium.

BEST RECORDS - ACC PLAY, 2004-PRESENT TEAM ACC ROAD HOME

TEAM	ACC	ROAD	HOME
Virginia Tech	71-28	37-13	34-15
Clemson	70-30	30-20	40-10
Florida State	68-31	31-19	37-12

MORE ON HOKIES' QB JEROD EVANS Power five leaders - TD/Int ratio

Ratio	Player	Team	TDs	INTs
11.5	Jake Browning	Washington	23	2
8.5	Jerod Evans	Virginia Tech	17	2
7.5	Mitch Trubisky	UNC	15	2
6.5	Mason Rudolph	Okla. State	13	2
6.5	Sam Darnold	USC	13	2
*Minimum 1	0 TDs			

POWER FIVE LEADERS - PASS EFFICIENCY

Rating	Player	Team	YPG
204.9	Jake Browning	Washington	236.3
180.4	Baker Mayfield	Oklahoma	300.5
172.8	Patrick Mahomes	Texas Tech	429.8
170.7	Jerod Evans	Virginia Tech	224.3
169.3	Sefo Liufau	Colorado	208.8

POWER FIVE LEADERS - TD PERCENTAGE

TD %	Player	Team	TDs	Atts
16.0	Jake Browning	Washington	23	144
11.1	Jerod Evans	Virginia Tech	17	153
10.5	J.T. Barrett	Ohio State	16	152
9.0	Baker Mayfield	Oklahoma	16	177
9.0	Seth Russell	Baylor	16	177

HOKIES EMBODY FUENTE'S #HARDSMARTTOUGH MANTRA

- No ACC team has allowed fewer Red Zone scores than VT (10). Only Miami (6) has permitted fewer RZ TDs than VT (7).
- Virginia Tech is the only ACC team that ranks in the league's top three in both offensive pass efficiency (No. 1 160.9) and defensive pass efficiency (No. 2 93.7).
- Virginia Tech, Clemson and Miami are the only three schools in the ACC's top five in both scoring offense and defense.
- VT and Pitt are the only two ACC squads to rank in the top five in both rushing offense and rushing defense. Tech owns a +74.8 ypg rushing differential (188.7 ypg on offense/113.8 ypg on defense).
- LB Andrew Motuapuaka leads VT with 57 total tackles (26 solo). His 9.5 tackles per game are tied for third in the ACC.
- DE Ken Ekanem leads the Hokies with 4.5 sacks and six QB hurries. Those 4.5 sacks are tied for seventh in the ACC.
- LB Tremaine Edmunds has a team-high 9.0 TFLs and is second on the squad with 44 tackles (21 solo). His brother ROV Terrell Edmunds is fourth on VT with 30 tackles (15 solo) and second with two INTs.
- Only Clemson (11) and FSU (9) have forced more INTs than VT (8) and Wake (8) in the ACC.
- Only Louisville (3) and Miami (3) have allowed fewer rushing TDs than VT (6) and NC State (6) in the ACC.
- Virginia Tech (32:53) ranks fourth in the ACC in time of possession.

MOST ACC CHAMPIONSHIPS SINCE 2004

VIRGINIA TECH

FLORIDA STATE

CLEMSON







VIRGINIA TECH FOOTBALL CONFERENCE CHAMPIONSHIPS

Year	Record	Conference	Coach
1909	6-1	South Atlantic	Branch Bocock
1916	7-2	South Atlantic	Jack Ingersoll
1918	7-0	South Atlantic	Charles Bernier
1963	8-2	Southern	Jerry Claiborne
1995	10-2	Big East	Frank Beamer
1996	10-2	Big East	Frank Beamer
1999	11-1	Big East	Frank Beamer
2004	10-3	ACC	Frank Beamer
2007	11-3	ACC	Frank Beamer
2008	10-4	ACC	Frank Beamer
2010	11-3	ACC	Frank Beamer











#23STRAIGHT

As recognized by the NCAA

ALL-TIME LONGEST **BOWL STREAKS**

	School	Seasons	Started	Ended
1.	Nebraska	35	1969	2003
2.	Michigan	33	1975	2007
3.	Alabama	25	1959	1983
4.	Florida State	24	1982	2005*
5.	Virginia Tech	23	1993	present
6.	Florida	22	1991	2012

*Streak snapped due to bowl appearance vacated by NCAA





BROADCAST INFORMATION

Television	ESPN
play-by-play	Dave Flemming
analyst	Jesse Palmer
sidelines	Laura Rutledge
National Radio - S	SiriusXM Channels
Sirius	Channel 84
XM	Channel 84
Internet (Tech)	Channel 84
Local Radio Virg	ginia Tech IMG Sports
play-by-play	Jon Laaser
analyst	Mike Burnop
sideline	Andrew Allegretta
local station	105.3 FM
Digital	. Hokies Xtra & TuneIn
(VTfeed; free	on downloaded apps)

ACC STANDINGS

through Oct. 16

COASTAL	Conf.	Overall
North Carolina	3-1	5-2
Pittsburgh	2-1	5-2
Virginia Tech	2-1	4-2
Virginia	1-1	2-4
Miami	1-2	4-2
Georgia Tech	1-3	4-3
Duke	0-3	3-4

ATLANTIC	Conf.	Overall
Clemson	4-0	7-0
Louisville	3-1	5-1
Wake Forest	2-2	5-2
Florida State	2-2	5-2
NC State	1-1	4-2
Syracuse	1-2	3-4
Boston College	0-3	3-3

ACC SCHEDULE

Week 8

Thursday, Oct. 20

Miami (4-2, 1-2) at Virginia Tech (4-2, 2-1)

Saturday, Oct. 22

NC State (4-2, 1-1) at Louisville (5-1, 3-1) Syracuse (3-4, 1-2) at Boston College (3-3, 0-3) North Carolina (5-2, 3-1) at Virginia (2-4, 1-1)

Non-conference Opponents

Liberty (3-3) vs. Monmouth (4-3)
Tennessee (5-2) - BYE WEEK
East Carolina (2-4) vs. Cincinnati (3-3)
Notre Dame (2-5) - BYE WEEK)

TODAY'S COACHING MATCHUP

Virginia Tech	School	Miami
Justin Fuente	Coach	Mark Richt
Murray State (1999)	Alma Mater	Miami (1982)
4-2 (First Season)	Record at School	4-2 (first Season)
30-25 (Fifth Season)	Overall Record	149-53 (16th Season)
0-0	Record vs. Opponent	1-0
	Record vs. Coach	

TECH VS. MIAMI

See page 11 for last meeting recap

Games Played - in the series: 33 Series Started: 1953

Overall Record: 13-20 Home: 7-6 Away: 6-12

Last 10 meetings: 6-4 (below) Neutral: 0-2 ACC: 7-5

Date Ranked VT/Opp Location

Date	Rankeu VI/Opp	Location	Score
Sat., Oct 17, 2015	-/-	Miami Gardens, Fla.	L, 20-30
Thu., Oct 23, 2014	-/-	Blacksburg, Va.	L, 6-30
Sat., Nov 9, 2013	-/14	Miami Gardens, Fla.	W, 42-24
Thu., Nov 1, 2012		Miami Gardens, Fla.	L, 12-30
Sat., Oct 8, 2011	21 / -	Blacksburg, Va.	W, 38-35
Sat., Nov 20, 2010	14 / 24	Miami Gardens, Fla.	W, 31-17
Sat., Sep 26, 2009	11/9	Blacksburg, Va.	W, 31-7
Thu., Nov 13, 2008	-/-	Miami Gardens, Fla.	L, 14-16
Sat., Nov 17, 2007	10 / -	Blacksburg, Va.	W, 44-14
Sat., Nov 4, 2006	23 / -	Miami, Fla.	W, 17-10
		<u>Tech</u>	Opponent
Total Points (Averag	ge)	632 (19)	700 (21)

 Total Points (Average)
 632 (19)
 700 (21)

 Most Points Scored
 45 (2002)
 56 (2002)

 Fewest Points Scored
 0 (1953)
 7 (2009)

 Shutouts By
 0
 1

 Largest Margin of Victory
 33 (1999)
 26 (1953)

 Smallest Margin of Victory
 2 (1997)
 2 (2008)

Tech's Top performances - last 10 matchups

Completions: 25, Logan Thomas (2013)

Rush Atts: 24, Ryan Williams (2008)

Receptions: 7 (2x), last, Joshua Stanford (2013)

Rec. Yards: 366, Logan Thomas (2013)

Rush Yards: 150, Ryan Williams (2008)

Rec. Yards: 120, Jarrett Boykin (2011)

Tackles: 14, Detrick Bonner (2014)

INTs: 2, Brandon Flowers (2006)

Sacks: 2, Luther Maddy (2013)

BrUps: 4, Antone Exum (2012)

TODAY IN TECH FOOTBALL HISTORY

Games Played - on this date, Oct. 1: 19

Shutouts By

Largest Margin of Victory

Smallest Margin of Victory

Overall Record: 12-7		Home: 7-0	Away: 4-4
Last 10 times: 6-4		Neutral: 1-3	ACC: 1-1
Date	Tech Rank	Opponent	Score
Saturday, 2012	-	at #14 Clemson	L, 17-38
Thursday, 2005	3	at Maryland	W, 28-9
Saturday, 1990	-	at Temple	L, 28-31
Saturday, 1984	-	William & Mary	W, 38-14
Saturday, 1979	-	Richmond	W, 34-0
Saturday, 1973	-	Virginia	W, 27-15
Saturday, 1962	-	at Army	L, 12-20
Saturday, 1956	18	at Richmond	W, 46-14
Saturday, 1951	-	vs. Duke	L, 6-55
Saturday, 1945	-	Maryland	W, 21-13
		<u>Tech</u>	Opponent
Total Points (Average)	360 (19)	288 (15)
Most Points Scored		46 (1956)	55 (1951)
Fewest Points Scored	l	0 (1916)	0 (1979)

3 (1979)

34 (1979)

2 (1928)

1 (1916)

49 (1951)

3 (1990)

JUSTIN FUENTE ** @CoachFuente

HEAD COACH



THE FUENTE FILE

Coaching Exp.:	16th season, 1st at Tech
Head Coach:	5th season, 1st at Tech
Record at Mempl	nis: 26-23
Record at Tech:	4-2
Overall Record:	30-25
	Tulsa, Oklahoma
High School:	Union (1995)
	Murray State (1999)
Playing Exp:	Oklahoma (1995-96)
	Murray State (1997-98)
Family:	Wife - Jenny
Daughters - Ce	ecilia, Caroline, Charlotte

COACHING HISTORY

Year	School	Position
2016	Virginia Tech	Head Coach
2012-15	Memphis	Head Coach
2009-11	TCU	Co-Offensive
		Coordinator/QB:
2007-08	TCU	Running Backs
2004-06	Illinois State	Offensive
		Coordinator/QBs
2001-03	Illinois State	Quarterbacks

BOWL GAMES/PLAYOFF COACHED (8 GAMES)

UUAUII	LD (U UAN	ILUJ
2015	Birmingham*	Memphis
2014	Miami Beach	Memphis
2011	Poinsettia	TCU
2010	Rose	TCU
2009	Fiesta	TCU
2008	Poinsettia	TCU
2007	Texas	TCU
2006	FCS Playoffs	Illinois St.

*Joined VT prior to bowl game

PLAYING HIGHLIGHTS

- Was recruited to the University of Oklahoma by Howard Schnellenberger and played two seasons for the Sooners.
- Saw duty in 20 games at OU and led the Sooners to a 30-27 upset in win overtime against No. 25 Texas in the Red River Shootout (10/12/96) in the inaugural Big 12 contest between the two longtime rivals. Also set an OU freshman record with 11 TD passes that season.
- Transferred to Murray State, the same school that Frank Beamer coached prior accepting the Virginia Tech job in 1987.
- Set 11 schools records during his two-year career at Murray State, completing 458 of 794 passes (57.7%) for 6,372 yards with 50 touchdowns and 20 interceptions, good for a 140.8 rating. Also scored two rushing TDs and had a 15-yard reception.
- Posted a career-high 553 yards at Southern Illinois (9/11/99) and threw for 470 yards and five TDs in his final game against Kentucky Wesleyan (11/20/99), leading the Racers to a 53-0 victory.
- Named the 1999 Ohio Valley Conference Offensive Player of the Year and was a finalist for the Walter Payton Award.
- Played professionally for the Arena Football League's Oklahoma Wranglers before embarking on his coaching career.

PROMINENT QB PUPILS

Paxton Lynch (Memphis)
D1-2016 (26th overall) – Denver
Completed 555 of 856 (64.8%) of his
passes for 6,807 yards with 50 TDs and 13
INTs in 2014-15.

Andy Dalton (TCU) D2-2011 (35th overall) - Cincinnati

Two-time Pro Bowler completed 63.8 percent (408 of 639) of his passes for 5,613 yards with 50 TDs and 14 INTs at TCU (2009-10). In 77 career NFL regular season starts, entering 2016, has thrown for 18,008 yards with 124 TDs and 73 INTs, leading the Bengals to five straight playoff berths.

Casey Pachall (TCU)

Completed 66.5 percent of his throws (228 of 343) with 25 TDs and seven INTs in 2011.



THE MEMPHIS TURNARNUND

- Compiled a 19-6 record in his final two seasons at Memphis, guiding the Tigers to back-to-back bowl berths after inheriting a program that went 5-31 in three years before his arrival.
- Unanimous selection as 2014 American Athletic Conference Coach of the Year when he led Memphis to its first conference title since 1971.
- Guided Memphis to a 15-game winning streak that included a 37-24 win over No. 13 Ole Miss (10/17/15).
- The Tigers concluded a 10-3 season in 2014 with a 55-48 double-OT triumph over BYU in the Miami Beach Bowl, the first 10-win season for the Tigers since 1938.

- Memphis posted a 9-3 regular season mark in 2015, capped by a 63-0 win vs. SMU in Fuente's finale as the Tigers' head coach.
- Fuente's final game as Memphis head coach was a 63-0 win vs. SMU (11/28/15). QB Paxton Lynch tied an FBS record with seven touchdown passes in the first half of that game. Lynch threw for a school-record 28 TD passes on the 2015 season.
- Memphis outscored its opponents by an average margin of 20.7 points per game during a run of 15 consecutive wins from 2014-15, scoring 652 points (43.5 ppg), while allowing only 341 (22.7 ppg).
- Memphis scored 471 points in 2014,

- shattering the old school record of 430 points set in 2004, while allowing a mere 19.5 points per game, a figure that ranked 11th among FBS squads.
- The Tigers went +11 (31 takeaways/20 giveaways) in the turnover column in 2014, finishing the campaign ranked in both the AP Top 25 and in the USA Today/Amway Coaches Polls, a first in school history.
- Fuente's squad led Conference USA in total defense in league games in 2012, giving up just 331.6 ypg.
- The Tigers also excelled on special teams under Fuente as Tom Hornsey won the 2013 Ray Guy Award as the nation's top collegiate punter.

YOUNGEST POWER FIVE COACHES

- Tech head coach Justin Fuente is the currently the youngest coach in the ACC by four years over NC State's Dave Doeren and the youngest by 10 years in the Coastal (UVa's Bronco Mendenhall).
- Below is where he stacks up among Power 5 coaches.

	Coach	School	Age
1.	Matt Campbell	Iowa State	36
2.	Kliff Kingsbury	Texas Tech	37
3.	D.J. Durkin	Maryland	38
4.	Barry Odom	Missouri	39
5.	Justin Fuente	Virginia Tech	40

FACING NEW FOES

- Fuente faced 32 head coaches, 27 schools and coached in 13 different states during his four season at Memphis.
- This season, he adds nine new coaches, while facing three old ones. Entering the year, he was 1-0 against Syracuse's Dino Babers (Bowling Green) and Virginia's Bronco Mendenhall (BYU). Duke's David Cutcliffe had beaten Fuente in two prior meetings. He is now 1-1 versus Babers after the loss at Syracuse (10/15).
- Fuente adds 10 new schools to the list of programs faced, but will face Duke (0-2) for a third time and East Carolina for the second time. He is now 1-1 against ECU after this year's win (9/24).
- Fuente adds three new states to those where he's coached a game adding New York (Syracuse) and Indiana (Notre Dame) this year. The season opener against Liberty marked Fuente's first game coached in the state of Virginia.

FUENTE VS. SCHOOLS

	Virginia Tech		Mer	Memphis		Overall	
Opponent	W-L	PCT	W-L	PCT	W-L	PCT	
Arkansas State			1-1	.500	1-1	.500	
Austin Peay			1-0	1.000	1-0	1.000	
Boston College	1-0	1.000			1-0	1.000	
Bowling Green			1-0	1.000	1-0	1.000	
BYU			1-0	1.000	1-0	1.000	
Cincinnati			2-1	.667	2-1	.667	
Connecticut			1-1	.500	1-1	.500	
Duke			0-2	.000	0-2	.000	
East Carolina	1-0	1.000	0-1	.000	1-1	.500	
Georgia Tech							
Houston			0-3	.000	0-3	.000	
Kansas			1-0	1.000	1-0	1.000	
Liberty	1-0	1.000			1-0	1.000	
Louisville			0-1	.000	0-1	.000	
Marshall			0-1	.000	0-1	.000	
Miami (Fla.)							
Middle Tennessee	·		1-2	.333	1-2	.333	
Missouri State			1-0	1.000	1-0	1.000	
Navy			0-1	.000	0-1	.000	
North Carolina	1-0	1.000			1-0	1.000	
Notre Dame							
Ole Miss			1-1	.500	1-1	.500	
Pitt							
Rice			1-0	1.000	1-0	1.000	
SMU			2-2	.500	2-2	.500	
Southern Miss			1-0	1.000	1-0	1.000	
Syracuse	0-1	.000			0-1	.000	
Temple			1-2	.333	1-2	.333	
Tennessee	0-1	.000			0-1	.000	
Tennessee Martin			1-1	.500	1-1	.500	
Tulane			3-0	1.000	3-0	1.000	
Tulsa			2-0	1.000	2-0	1.000	
UAB			1-0	1.000	1-0	1.000	
UCF			0-2	.000	0-2	.000	
USF			3-0	1.000	3-0	1.000	
UCLA			0-1	.000	0-1	.000	
Virginia Virginia				.000		.000	
Totals	4-2	.667	26-23	.531	30-25	.545	

FUENTE VS. HEAD COACHES

			Pct.
	-		1.000
			.500
	-	0	1.000
Tulsa*	-	0	1.000
Kansas*	1	0	1.000
Austin Peay*	1	0	1.000
Duke*	0	2	.000
Connecticut*	1	0	1.000
North Carolina	1	0	1.000
Ole Miss*	1	1	.500
Liberty	1	0	1.000
	1	0	1.000
Houston*	0	1	.000
Marshall*	0	1	.000
Tulane*	3	0	1.000
Southern Miss*		0	1.000
		0	
	0	1	.000
SMU*	1	2	.333
Notre Dame	0	0	
	0	2	.000
	0	1	.000
UAB*	1	0	1.000
East Carolina*	0	1	.000
	1	0	1.000
	1	0	1.000
	1	0	1.000
	0	1	.000
SMU*	1	0	1.000
Pitt	0	0	
Navy*	0	1	.000
UCÉ*	0	2	.000
Louisville*	0	1	.000
Miami	0	0	
Temple*	1	2	.333
	1	1	.500
	1	0	1.000
Middle Tenn.*	1	2	.333
	3	0	1.000
Cincinnati*	2	1	.667
Connecticut*	0	1	.000
	26	23	.531
2016-pres)	4	2	.667
2010 p.00.)		_	.007
	School (s) Boston College Syracuse/Bowling Green* Rice* Tulsa* Kansas* Austin Peay* Duke* Connecticut* North Carolina Ole Miss* Liberty Arkansas State* Houston* Marshall* Tulane* Southern Miss* Georgia Tech Tennessee SMU* Notre Dame Houston* Arkansas State* UAB* East Carolina* Virginia/BYU* Tulsa* East Carolina UCLA* SMU* Pitt Navy* UCF* Louisville* Miami Temple* Tenn. Martin* Missouri State* Middle Tenn.* USF* Cincinnati*	School (s) W Boston College 1 Syracuse/Bowling Green* 1 Rice* 1 Tulsa* 1 Kansas* 1 Austin Peay* 0 Connecticut* 1 North Carolina 1 Ole Miss* 1 Liberty 1 Arkansas State* 1 Houston* 0 Marshall* 0 Tulane* 3 Southern Miss* 1 Georgia Tech 0 Tennessee 0 SMU* 1 Notre Dame 0 Houston* 0 Arkansas State* 0 UAB* 1 East Carolina* 0 Virginia/BYU* 1 Tulsa* 1 East Carolina 1 UCLA* 0 SMU* 1 Navy* 0 UCF* 0	School (s) W L Boston College 1 0 Syracuse/Bowling Green* 1 1 Rice* 1 0 Tulsa* 1 0 Kansas* 1 0 Austin Peay* 1 0 Duke* 0 2 Connecticut* 1 0 North Carolina 1 0 Ole Miss* 1 1 Liberty 1 0 Arkansas State* 1 0 Houston* 0 1 Marshall* 0 1 Tulane* 3 0 Southern Miss* 1 0 Georgia Tech 0 0 Tennessee 0 1 SMU* 1 2 Arkansas State* 0 1 UAB* 1 0 East Carolina* 1 0 UCLA* 0 1

FUENTE IN THE STATE OF

I DEMILE IN THE STATE OF						
	Virginia Tech		Men	Memphis		erall
Opponent	W-L	PCT	W-L	PCT	W-L	PCT
Alabama			1-0	1.000	1-0	1.000
Arkansas			0-1	.000	0-1	.000
California			0-1	.000	0-1	.000
Connecticut			0-1	.000	0-1	.000
Florida			3-0	1.000	3-0	1.000
Indiana						
Kansas			1-0	1.000	1-0	1.000
Kentucky			0-1	.000	0-1	.000
Louisiana			1-0	1.000	1-0	1.000
Mississippi			0-1	.000	0-1	.000
New York	0-1	.000			0-1	.000
North Carolina	1-0	1.000	0-2	.000	1-2	.333
Ohio			2-0	1.000	2-0	1.000
Oklahoma			1-0	1.000	1-0	1.000
Pennsylvania			1-1	.500	1-1	.500
Tennessee	0-1	.500	15-11	.577	15-12	.556
Texas			1-3	.250	1-3	.250
Virginia	3-0	1.000			3-0	1.000
West Virginia			0-1	.000	0-1	.000
Totals	4-2	.667	26-23	.531	30-25	.545

CAREER/ACTIVE STARTS CHART

	<u>2016</u>	Streak	Career
Chung, K.	2	-	3
Conte, A.	6	19	29
Evans, J.	6	6	6
Ford, I.	6	10	29
Gallo, E.	4	3	17
Hodges, B.	6	21	29
McLaughlin, J.	6	19	41
McMillian, T.	3	-	10
Motley, B.	-	-	6
Nijman, Y.	6	6	6
Peoples, S.	4	3	4
Pettit, C.	2	-	2
Phillips, C.	6	6	25
Rogers, S.	5	2	18
Teller, W.	4	4	22
Williams, M.	-	-	8

STARTED EVERY GAME IN 2016

Seven Hokies: Conte, Evans, Ford, Hodges, McLaughlin, Nijman, and Phillips.

LONGEST ACTIVE STREAKS

Hodges	21
Conte	19
McLaughlin	19

TIGHT END CHARTS

Top four tights ends in school history

	Rec.	<u>TDs</u>	<u>Yards</u>
Bucky Hodges (2013-)	103	16	1,313
Mike Burnop (1970-72)	90	5	1,141
Steve Johnson (1984-87)	84	8	1,058
Ken Barefoot (1965-67)	68	8	752

ACC Career TD Receptions list

Name, School	Years	TDs
1. Heath Miller, UVA	2002-04	20
2. Nick O'Leary, FSU	2011-14	17
3. Bucky Hodges, VT	2013-	16
4. Jordan Leggett, CU	2013-	14
5. Three tied at		12

THE OFFENSE

Hokies' offensive production, 450+ yards in four of first six games

- In six games this season, Tech has turned in at least 450 yards of total offense in four of them 458 vs. Liberty (9/3), 476 vs. Boston College (9/17), 462 vs. East Carolina (9/24) and 468 at Syracuse (10/15) and has 2,522 total yards of offense.
- The last season in which the Hokies compiled at least 450 yards of total offense in four of the first six games was 2000 a team that went 10-1. They had 549 vs. Akron (9/2), 527 vs. Rutgers (9/16), 481 at Boston College (9/30) and 504 vs. West Virginia (10/7).
- The 2003 squad is the last team to top 2,500 total yards through the first six games with 2,635, while the team that set the school record for total offense for a season was the 2011 program and had 2,461 through six games.

Tech used running game in rain for victory at UNC

- The Hokies rushed for 189 yards in the 34-3 win at UNC (10/8) and increased their record to 49-7 since joining the ACC when rushing for 150 or more net yards.
- They used 66 rushing attempts in that victory, which is the third-most rushing attempts by the team in the past 30 years. The most was 72 at Pittsburgh (9/11/93) followed by 71 at Cincinnati (10/15/88) which were both victories.
- Ironically, over the past 10 seasons, the most rushing attempts was 57, done twice, in wins at North Carolina (10/4/14) and against Virginia (11/24/12).
- Since 1987, the Hokies have had more than 60 rushing attempts just 15 times and are 14-1 in those games.

Hokies won three straight games by more than 30 points

- In a three-game stretch, the Hokies won each by more than 30 points 49 vs. Boston College (9/17), 37 vs. East Carolina (9/24) and 31 at North Carolina (10/8).
- It had been more than a decade since the Hokies last did that, which was back in 2005. Tech won by 45 at both Duke (9/10/05) and Ohio (9/17/05) by identical 45-0 scores and followed that with a 51-7 win vs. Georgia Tech (9/24/05).

Evans opens season as starting QB, etches name in school record book

- Junior-college transfer QB Jerod Evans started against Liberty (9/3) and became Tech's first known JUCO transfer to start for the Hokies at the position in the modern era.
- Evans led the Hokies to a 36-13 win over Liberty marking the 13th straight Tech starting quarterback to win his debut, with the last 20 combining for a 15-5 mark the last 30 years.
- With his four TD tosses in his Hokie debut, Evans became the first Tech QB to account for at least four scores (rush or pass).

Evans follows up with another school record vs. Boston College

- Evans threw for five TDs against the Eagles (9/17), tying the Tech school record for most TD passes in a single game first set by Bryan Randall at Syracuse (11/9/02).
- He pushed his season total to 10 TD passes, which set the school record for most TD passes in the first three starts previously held by Grant Noel, who had eight to start the 2001 season. It was also the most TDs to start a career without an INT, also previously held by Noel at eight, as Evans threw his first pick of the year in the third guarter of that game.
- Before his first INT, his 80 pass attempts was the second-longest streak to start a career behind Grant Noel (2001), who went 90 straight attempts (in starts) without a pick.

Hodges moving up the charts for tight ends

- TE Bucky Hodges has 103 career receptions, 1,313 receiving yards and 15 TDs (all are school records for TEs see chart on left). He passed Tech Hall of Famer and color analyst for Tech's radio broadcast Mike Burnop for the top spot in receptions and yards.
- For career numbers in the conference, Hodges currently sits in the number three slot for touchdowns (*chart left*), is tied for ninth in receptions and just 10 yards shy of the top 10 in receiving yards.

2016 Starters Game By Game											
Opponent	QB	RB	RB	WR	WR	TE	LT	LG	С	RG	RT
Liberty	Evans	Rogers	Peoples	Ford	Phillips	Hodges	Nijman	Pettit	Gallo	Conte	McLaughlin
Tennessee	Evans	Rogers	McMillian	Ford	Phillips	Hodges	Nijman	Pettit	Chung	Conte	McLaughlin
B. College	Evans	Rogers	McMillian	Ford	Phillips	Hodges	Nijman	Teller	Chung	Conte	McLaughlin
E. Carolina	Evans	Peoples	McMillian	Ford	Phillips	Hodges	Nijman	Teller	Gallo	Conte	McLaughlin
N. Carolina	Evans	Rogers	Peoples	Ford	Phillips	Hodges	Nijman	Teller	Gallo	Conte	McLaughlin
Syracuse	Evans	Rogers	Peoples	Ford	Phillips	Hodges	Nijman	Teller	Gallo	Conte	McLaughlin
Miami											
Pitt											
Duke											
G. Tech											
Notre Dame											
Virginia											

Tech Career TD Receptions list					
Na	me	Years	TDs		
1.	Isaiah Ford	2014-	22		
	Antonio Freeman	1991-94	22		
3.	Jarrett Boykin	2008-11	18		
	Ricky Scales	1972-74	18		
	Andre Davis	1998-01	18		
6.	Bucky Hodges	2014-	15		
	Josh Morgan	2004-07	16		
8.	Sidney Snell	1978-80	15		

Tech Career Receiving yards list Name Years 1. Jarrett Boykin 2008-11 2.88

<u>Na</u>	me	Years	Yards
1.	Jarrett Boykin	2008-11	2,884
2.	Danny Coale	2008-11	2,658
3.	Isaiah Ford	2014-	2,332
4.	Ricky Scales	1972-74	2,272
5.	Antonio Freeman	1991-94	2,200
11	. Myron Richardson	1986-89	1,541
12	. Bryan Still	1992-95	1,458
13	Cam Phillips	2014-	1,421
14	. Mike Giacolone	1979-82	1,384
15	. David Clowney	2003-06	1,373
16	. Dyrell Roberts	2008-12	1,363
17	. Justin Harper	2004-07	1,338
18	Bucky Hodges	2014-	1,313
19	. Sidney Snell	1978-80	1,274

Tech Career Receptions list

	reen career receptions not						
Na	me	Years	Rec.				
1	Jarrett Boykin	2008-11	184				
2.	Danny Coale	2008-11	165				
3.	Isaiah Ford	2014-	163				
4.	Ernest Wilford	2000-03	126				
5.	Josh Morgan	2004-07	122				
6.	Antonio Freeman	1991-94	120				
7.	Eddie Royal	2004-07	119				
8.	Ricky Scales	1972-74	113				
9.	Cam Phillips	2014-	109				
10.	Marcus Davis	2009-12	105				
11.	Bucky Hodges	2014-	103				
	Andre Davis	1998-01	103				
	Mike Giacolone	1979-82	103				
14.	Myron Richardson	1986-89	100				

Ford sets season records, school records, knocking on career's door

- WR Isaiah Ford did a lot at Tech through his first two seasons. Just a sample, Ford became the fastest player at Tech to reach 10 career TD receptions (19 games), fastest player to 1,000 career receiving yards (17 games) and fastest player to 100 career receptions (22 games).
- After setting single-season records last year in receptions (75), yards (1,164) and TDs (11), Ford is quickly climbing the charts on those three career charts (see left).
- Ford had caught at least TWO passes in every game of his career (30), which was a school record previously held by Danny Coale (22, from 10/16/10 to 1/3/12). The record for catching at least one pass was held by Ernest Wilford (8/25/02 to 12/26/03) at 27 straight games, before Ford broke that record as well.
- However, his streak ended when he was held without a catch at UNC (10/8), the first time in his career.
- Ford also holds school records for consecutive games with a receiving touchdown (5) and consecutive 100-yard receiving games.

Phillips, Hodges gives Hokies three career 1,000-yard receivers

- WR Cam Phillips and TE Bucky Hodges are also climbing in Tech's history books.
- Before last year, no Hokie had ever caught more than 70 career passes before his junior season and only three had ever gone over 1,000 career receiving yards. However, Ford, Phillips and Hodges all eclipsed those milestones during the 2015 season.
- The 2016 season marked the first time in school history that three players entered the year with more than 1,000 career receiving yards. During the 2007 season a total of four Hokies ended the year with 1,000-plus yards, the only other time Tech had three-plus 1,000-yard receivers on the same field.

Seven Hokies register their first career reception this season

- Coming into the season, not one other WR on Tech's roster other than Phillips and Ford had a reception to his name, or even played in a game.
- WRs C.J. Carroll, Henri Murphy and Devin Wilson each notched their first collegiate catches in the game against Liberty, with Carroll getting two. RB Shai McKenzie also had his first two career pass catches in the opener for 11 yards.
- Since the opener, WRs Jaylen Bradshaw and Divine Deablo, RB Steven Peoples and TE Chris Cunningham have each notched their first career receptions as well.

Offensive line brought back quartet with experience

- Not since the Hokies returned 93 starts on the offensive line for the start of the 2011 season has Tech seen so much experience coming back up front.
- Led by RT Jonathan McLaughlin, who had 35 career starts entering the season, the Hokies returned 90 career starts, just one of 19 teams in the NCAA with that many. Only North Carolina (131) had more career starts on the OL than the Hokies among ACC teams.
- McLaughlin has started in every game he has played, while offensive lineman Augie Conte returned with 23 career starts. Offensive linemen Wyatt Teller (18), Eric Gallo (13) and Kyle Chung (1) also all owned starting experience for Tech.
- In 2011, Blake DeChristopher (37), Jaymes Brooks (28), Greg Nosal (14) and Andrew Lanier (14), along with Andrew Miller, helped the Hokies to register 186.9 yards rushing per game, 226.1 yards passing per game and allowed just 17 sacks during an 11-3 season.
- Last week, the Foundation for Teamwork announced its midseason Joe Moore Award Honor Roll, which identifies notable performances by offensive line units in games played through October 8 and the Hokies' line was one of 17 recognized.

TOP 20 CONSECUTIVE SCORING TEAMS

Virginia Tech has scored in **275** straight games dating back to the 1995 season.

That is now the 10th-longest streak ever in the history of the NCAA by an FBS school & the sixth-longest active streak.

Sch	nool	Years	Games
1.	Michigan	1984-14	365
2.	BYU	1975-03	361
3.	Florida	1988-	354
4.	TCU	1992-	299
5.	Air Force	1992-	291
6.	Texas	1980-04	282
7.	Washington State	1984-08	280
8.	Tennessee	1994-	279
9.	Ohio State^	1993-	277
10.	Virginia Tech	1995-	275
11.	Washington	1981-04	271
12.	Georgia	1995-	269
13.	Oregon	1985-07	267
14.	Nebraska	1996-	264
15.	Boise State	1997-	244
	Georgia Tech	1997-	244
17.	Colorado	1988-08	242
18.	Texas Tech	1997-	239
19.	Kansas State	1996-15	234
20.	Oklahoma	1998-	233
	UCLA	1971-92	233
	Nebraska	1974-91	233

Bold = active streak ^ = 13 games vacated by NCAA

TEAM RESULTS FOR QBS SINCE 1987

Over the past 30 seasons, the Hokies have seen 20 men start a game at quarterback. Below are their results, ranked by wins.

below are their results, ranked by wins.						
Name	Years	Record	Pct.			
Taylor, Tyrod	2007-10	34-8	.810			
Randall, Bryan	2002-04	26-12	.684			
Thomas, Logan	2011-13	26-14	.650			
Vick, Michael	1999-00	21-1	.955			
Druckenmiller, Jim	1995-96	20-4	.833			
DeShazo, Maurice	1992-94	19-14-1	.586			
Glennon, Sean	2006-08	18-8	.692			
Furrer, Will	1988-91	16-18-1	.486			
Clark, Al	1997-98	12-7	.632			
Vick, Marcus	2005	11-2	.846			
Noel, Grant	2001-02	10-4	.714			
Brewer, Michael	2014-15	11-9	.550			
Evans, Jerod	2016-	4-2	.667			
Sorensen, Nick	1997-98	3-1	.750			
Motley, Brende	n 2015-	3-3	.500			
Young, Cam	1988-89	3-3	.500			
Meyer, Dave	1998-00	2-1	.667			
Chapman, Erik	1987	2-9	.182			
Wooten, Rodd	1989, 91	1-2	.333			
Koel, Treg	1992	0-1	.000			
Totals	242	-123-2	-663			

CAREER/ACTIVE STARTS CHART

	2016	Streak	Career
Alexander, A.	-	-	8
Baron, W.	6	6	14
Clark, C.	6	29	32
Edmunds, Te.	6	6	14
Edmunds, Tr.	6	7	8
Ekanem, K.	6	32	32
Facyson, B.	6	6	28
Greene, D.	-	-	1
Huelskamp, S.	-	-	2
Mihota, V.	6	6	7
Motuapuaka, A.	6	15	21
Reynolds, M.	6	6	8
Shegog, A.	-	-	5
Stroman, G	6	7	12
Williams, N.	6	6	16

STARTED EVERY GAME IN 2016

Eleven Hokies: Baron, Clark, Te. Edmunds, Tr. Edmunds, Ekanem, Facyson, Mihota, Motuapuaka, Reynolds, Stroman, Williams.

LONGEST ACTIVE STREAKS

Ekanem	32
Clark	29
Motuapuaka	15

DEFENSIVE SCORES

1987 - PRESENT

88 Total TDs scored by the defense 58 pass interceptions last Andrew Motuapuaka (18 yds) vs. Furman (9/12/15)

28 fumble returns last Chuck Clark (20 yds) at Purdue (9/19/15)

2 fumble recoveries
last Carl Bradley (in End Zone)
at Rutgers (8/30/97)

11 Total safeties registered by the defense last vs. East Carolina (9/24/16)

THE DEFENSE

Defense stingy in first two ACC games

- Before the Syracuse game (10/15), the Hokies' defense had turned in four straight halves in ACC play where its opponents had not reached 100 yards of total offense. Against Boston College (9/17), they held the Eagles to 92 yards in the first half and 32 in the second. At UNC (10/8), the Tar Heels had 80 yards in the first half and 51 in the second.
- Tech also picked off two passes and recovered two fumbles in its win at UNC (10/8), and had one of each in the win vs. Boston College (9/17).
- The Hokies had allowed just three points in its first two ACC games and had not allowed a first-half touchdown in ACC play in three straight games.

Sacks piled up against East Carolina

- Through the first three games of the 2016 season, the Tech defense, behind 2.5 sacks by DE Ken Ekanem, had 3.0 sacks for 16 yards.
- They doubled that output against ECU (9/24), as seven Hokies combined on six sacks for 40 yards. Ekanem led the way with 2.0, Tremaine Edmunds picked up 1.5 and Andrew Motuapuaka, Anthony Shegog, Cam Phillips, Reggie Floyd and Houshun Gaines all had 0.5.
 - It was the most sacks by the team since getting seven at Wake Forest (11/22/14).

Hokies pitch shutout against Boston College

- For the first time since the Hokies' game against Bowling Green (9/22/12), Bud Foster's defense shut out an opponent, when Tech registered the 49-0 victory against Boston College (9/17) in the team's ACC opener at Lane Stadium.
- The shutout, the 31st for Tech in the Foster era, also marked the first blanking of an ACC opponent since the team's 38-0 win at Virginia (11/26/11) and the first home shutout win over an ACC team since a 17-0 win over Virginia (11/25/06).
- The defense helped Tech register a 49-point win, which was the largest by the Hokies in an ACC game since a 45-point win at Duke (45-0, 9/10/05) and a 44-point win at home vs. Georgia Tech (51-7, 9/24/05). It tied the largest ever win in an ACC game at 49 points in the Hokies' 55-6 win over Maryland (11/18/04).

Defense features plenty of experience on the first team

- Led by DE Ken Ekanem (entering season with 26 consecutive starts) and S Chuck Clark (23 straight starts), the defense had a combined 15 Hokies returning that had 142 combined starts under their belts and included 126 for the players listed at first string.
- The Hokies had a total of five players with at least 10-plus starts on the field to start the Liberty game, which included cornerback Brandon Facyson (now 23), linebacker Andrew Motuapuaka (16) and tackle Nigel Williams (11).
 - Tech has started the same 11 men through the first six games.

Stroman back to defense full time, picks off two in opener

- During the 2014 Military Bowl, DB Greg Stroman worked for the first time on the offensive side of the ball, rushing twice for four yards and catching one pass for six.
- Last season, he was used occasionally on offense and actually started one game NC State (10/9/15) as a wide receiver. He rushed seven times last year for 12 yards.
- For the 2016 campaign, Stroman is now solely a DB, making a start in the season opener and doubled his output for career INTs as he entered the game with two picks.
- He became the first Hokie since Brandon Facyson at East Carolina (9/14/13) to pick off two passes in the game with his effort in the season opener.
- Stroman added INT No. 3 of the season, fifth of his career at UNC (10/8) while he also ending UNC's Mitch Trubisky's streak of 243 straight pass attempts without a pick and UNC's interception streak for the season, which reached 185 pass attempts

2016 Starters Game By Game											
Opponent	RDE	NT	DT	LDE	WHIP	MLB	LOLB	RCB	FR	ROV	LCB
Liberty	Ekanem	Baron	Williams	Mihota	Reynolds	Motuapuaka	Tr. Edmunds	Stroman	Clark	Te. Edmunds	Facyson
Tennessee	Ekanem	Baron	Williams	Mihota	Reynolds	Motuapuaka	Tr. Edmunds	Stroman	Clark	Te. Edmunds	Facyson
B. College	Ekanem	Baron	Williams	Mihota	Reynolds	Motuapuaka	Tr. Edmunds	Stroman	Clark	Te. Edmunds	Facyson
E. Carolina	Ekanem	Baron	Williams	Mihota	Reynolds	Motuapuaka	Tr. Edmunds	Stroman	Clark	Te. Edmunds	Facyson
N. Carolina	Ekanem	Baron	Williams	Mihota	Reynolds	Motuapuaka	Tr. Edmunds	Stroman	Clark	Te. Edmunds	Facyson
Syracuse	Ekanem	Baron	Williams	Mihota	Reynolds	Motuapuaka	Tr. Edmunds	Stroman	Clark	Te. Edmunds	Facyson
Miami											
Pitt											
Duke											
G. Tech											
Notre Dame											
Virginia											

Clark reaches century mark for tackles in a season

- For the first time since the Hokies joined the ACC, a DB reached the century mark for total tackles. In 2015, S Chuck Clark recorded 107, highlighted by his 16 straight games with at least five and his four games a year ago with at least 10 (five for his career).
- He became the first DB to reach 100 since Michael Crawford led the team with 131 during the 2003 season, when the team was in the Big East.
- Since then only four men Vince Hall (3x, 2005-07), Jack Tyler (2x, 2012-13), Xavier Adibi (2007) and Cody Grimm (2009) had reached 100 and all were linebackers.
- In the first two games this season, Clark had seven and nine tackles, extending his streak of at least five tackles in a game to 18 straight games. Against Boston College (9/17), he only had four tackles, ending this streak, but responded with a team-high 11 against East Carolina (9/24), his sixth double-digit effort of his career.

Alexander makes his mark in first year with #DBU

- In just his second game last year, DB Adonis Alexander intercepted his first career pass against Furman (9/12) and in his first start a week later, snagged his second.
- Alexander also sealed the win over NC State by ending Wolfpack quarterback Jacoby Brissett's streak of 241 straight passes without an interception with a pick in the fourth quarter. And at Virginia, he notched INT No. 4 with a third-quarter interception.
- He didn't set the record for interceptions by a freshman, and wasn't second either. That's because Kendall Fuller (6) and current teammate Brandon Facyson (5) hold those two spots when they were freshmen in 2013.
- He got INT No. 1 for 2016, and five for his career, with a second quarter pick against Boston College (9/18).

Six true freshmen make debuts in opener, four on defense

- In the season opener against Liberty, the defense saw four true freshmen make an appearance on the field, while the offense had two.
- DE Jimmie Taylor recorded a tackle, while LB Tavante Beckett and DBs Reggie Floyd and Jovonn Quillen also all saw action.

Motuapuaka and Stroman are in rare company

 LB Andrew Motuapuaka and CB Greg Stroman have each scored three TDs in their Tech careers either on defense or special teams. Below is where they rank since 1987.

DeAngelo Hall
 Macho Harris
 FR/1 FR/1 INT)
 (4 INT/1 KOR)

3. André Davis 4 (4 PR)

4. Andrew Motuapuaka 3 (1 INT/2 FR)
Greg Stroman 3 (1 FR/2 PR)
Xavier Adibi 3 (2 INT/1 FR)
Ike Charlton 3 (2 INT/1 FR)
Ricky Hall 3 (1 PR/1 BPR/1 RBP)

Jason Lallis 3 (2 FR/1 INT) Eddie Royal 3 (3 PR)







The famed Virginia Tech Lunch Pail has come to symbolize the blue-collar approach of the Hokies' defense under longtime defensive coordinate Bud Foster.



In 1995, Foster served as co-defensive coordinator with Rod Sharpless, whose mother-in-law found the original Lunch Pail in Mercerville, New Jersey. The pail once belonged to a coal miner and after a record-setting defensive season, the Lunch Pail became an iconic part of Hokies' lore.



The Pail travels wherever the Hokies go and its care is only entrusted to a defensive leader.



Before the start of every season, a signed mission statement from the defense is placed in The Pail. Then every week, unit goals, team goals and keys to success are placed in The Pail, plus the turf from any road victories.



Since 2007, The Pail has also contained the names of the 32 fallen Hokies taken in the April 16 tragedy.



Corey Moore – whose jersey No. 56 is retired by Tech – is the only player who has ever earned lifetime possession of an incarnation of The Pail from Foster.

LONGEST TENURED FBS ASSISTANTS

ACTIVE and CONTINUOUS

Only nine assistant coaches in the country have been at their schools since 1996, and Virginia Tech has two of them.

- 1. 1983 Gary Campbell Oregon RB
- 2. 1987 *Bud Foster Virginia Tech Assoc. HC, DC
- 3. 1993 Jerry Brown Northwestern Asst. HC, DB

1993 Don Pellum - Oregon LB

 1994 Odell Haggins - Florida State Assoc. HC, DT

1994 Mo Latimore - Kansas State DL

7. 1996 Charley Wiles - Virginia Tech DL

1996 Andy Hill - Missouri Assoc. HC. WR

1996 Dale Pehrson - Navy DC, DL

* - Tech's Foster, who became the Hokies' defensive coordinator in 1995, is also the nation's longest-tenured DC. Ohio State's Luke Fickell is the second-longest, taking over the Buckeyes' DC duties in 2005.

courtesy of CoachingSearch.com's Chris Vannini

TECH AMONG FBS LEADERS

1996 - PRESENT

Rank	Category	No.
1st	Sacks	761.0
1st	Sack Yards	-5,247
1st	Interceptions	352
1st	INT Pct.	4.5
1st	INT Return TDs	44
1st	Third-Down Pct.	31.5
1st	Completion Pct.	50.3
2nd	Passer Rating	105.7
2nd	TD/INT Ratio	0.76
2nd	Total Defense	302.8 ypg
2nd	Pass Defense	187.5 ypg
3rd	Takeaways	565
6th	Rush Defense	115.2 ypg

THE LUNCH PAIL D

BY THE NUMBERS UNDER FOSTER

- 92-1 when holding foes to 10 points or fewer
- 67 defensive TDs
- 48 different Hokies have scored defensive TDs
- 40 players selected in NFL Draft
- 41 games with three or more INTs
- 31 shutouts
- 9 players drafted in first or second rounds
- 3 players earned Super Bowl rings LB Cornell Brown, S Pierson Prioleau, S Kam Chancellor
- 3 Pro Bowlers S Kam Chancellor, CB Brandon Flowers, CB DeAngelo Hall

CAREER/ACTIVE STARTS CHART

	2016	Streak	Career
Ludwig (P)	6	6	6
Slye, J. (PK/KO)	6	32	32
Taylor, C. (LS)	6	8	8

STARTED EVERY GAME IN 2016

Three Hokies: Ludwig, Slye, Taylor.

LONGEST ACTIVE STREAKS

Slye

32

SPECIAL TEAM SCORES

1987 - PRESENT

56 Total TDs scored by special teams 21 punt returns

last Greg Stroman (87 yds) vs. East Carolina (9/24/16)

- 20 blocked punts last Anthony Shegog (19 yds) at Purdue (9/19/15)
- 9 kickoff returns last Demitri Knowles (93 yds) at North Carolina (10/6/12)
- 4 blocked field goals last D.J. Parker (78 yds) vs. Georgia Tech (9/24/05)
- 1 fumble recovery last Tee Butler (in End Zone) vs. Syracuse (10/16/99)
- 1 fumble return last Andrew Motuapuaka (on KO) vs. Western Michigan (9/27/14)
- 11 Total safeties resulted on special teams last vs. Liberty (9/3/16)

BLOCK PARTY

- Over the past 30 seasons, Tech special teams have blocked 68 punts, 43 field goal attempts and 28 point-after attempts for a total of 139 in 367 games - approx. 1 every 2.64 games.
- In Tech's win vs. East Carolina (9/24), the Hokies blocked both a FGA and a punt, which had last happened vs. Marshall (9/21/13).
- Credited with the block on the FGA was DT Tim Settle, while WR Cam Phillips was the player who blocked the punt.
 Phillips, along with Reggie Floyd, also stopped a fake punt attempt with a sack.
- Lastly, it was only the second time in the last 30 years that Tech blocked two kicks and returned a punt for a TD, which also happened in that Marshall game.

SPECIAL TEAMS

Beamer's retired No. 25 makes a return to the field

Head coach Justin Fuente and the Hokies will pay homage to Frank Beamer and Virginia
 Property of excellence on energial teams this except.

Tech's legacy of excellence on special teams this season by selecting a special teams player of the week who will wear No. 25.

- With Coach Beamer's blessing, his retired No. 25 will be worn by a player who exemplifies the role special teams played during Virginia Tech's rise to national prominence.
- "I'm so very humbled by this thoughtful gesture by Coach Fuente," Beamer said. "I'm grateful that he reached out for my blessing to use the number 25 in this way.
- "I'm really honored that a member of the special teams will get to wear my old number every week. Of course, it's not just a recognition of me, it's about all those coaches and kids who made special teams part of our identity at Virginia Tech."

"25" Ga	"25" Game By Game			
Opponent	Honoree			
Liberty	FB Steven Peoples			
Tennessee	LB Sean Huelskamp			
B. College	DT Tim Settle			
E. Carolina	DB Greg Stroman			
N. Carolina	WR Cam Phillips			
Syracuse	K Joey Slye			
Miami				
Pitt				
Duke				
G. Tech				
Notre Dame				
Virginia				

Stroman takes punt to the house in win over ECU, joins Motuapuaka

• Greg Stroman's 87-yard punt return for a TD vs. East Carolina (9/24) was tied for the third-longest in school history and was the second longest in Lane Stadium. It was his second career punt return for a TD and his third career defensive or special teams TD. He is now one of 10 Hokies (since 1987) to have three or more defensive or special teams TDs in a Tech career (see chart last page).

Stroman 1 of 2 players nationally with 175+ punt, 350+ kickoff return yards

- Greg Stroman has 178 punt return yards and 365 kick return yards, making him just one of two players in the country with over 175 punt return yards and 350 kickoff return yards.
- Joining him on that list is Iowa's Desmond King (184 punt; 371 kick), however Stroman does have a TD return, which King does not.

Slye ties school record for field goals, moving up all-time lists

- Last season, Tech kicker Joey Slye was 23 of 30 on field goal attempts, and in his career is now 50 of 68. His 23 makes in 2015 tied the school record set by Dustin Keys in 2008. The junior is 18 shy of Shayne Graham's school record of 68, and currently ranks third.
 - On the all-time scoring list at Tech, Slye is sixth with 249 points and fifth among kickers.
- Slye led Tech with 110 points last year and was the first Hokie since Chris Hazley
 (2010, 116 points) to reach the century mark in a single season.

2010, 116 points) to reach the century mark in a single season.						
Tech Career FG L	eaders	Tech Career Scoring	ng Leaders	š		
Name	Years	FGs	Name, pos.	Years	Pts	
1. Shayne Graham	1996-99	68	1. Shayne Graham, K	1996-99	371	
2. Brandon Pace	2003-06	58				
3. Joey Slye	2014-	50	5. Ryan J. Williams, K	1991-94	254	
4. Chris Kinzer	1985-88	47	6. Joey Slye, K	2014-	249	

Slye almost automatic inside 40 yards

- In his career, Joey Slye is 33 of 36 (91.7 percent) from inside 40 yards and has made 16 straight dating back to his only miss from that distance last year a 37-yard attempt at East Carolina (9/26/15). Ironically, his only other misses from inside 40 were two blocked kicks during his freshman year. He is a perfect 15 for 15 from inside of 30.
- Of note, Slye's career long is 49 yards, and so has never made a kick over 50 (missed all eight attempts). Inside of 50 yards, Slye is 50 of 60 (83.3 percent) from inside 50.

Stroman climbing charts for punt returners

- Stroman is already fourth all-time in the school's record book for career punt returns with 82 and his 668 return yards rank him eighth.
- In Tech's history, only two men have ever returned more than 100 punts, John Ludlow (136, 1979-82) and Eddie Royal (111, 2004-07), while Royal is the only man to go over 900 yards in punt return finishing his career with 1,296 punt return yards.

Stroman takes over kickoff return duties, as well

- In his first two seasons, Greg Stroman returned just one kickoff for 18 yards, but is now the teams' full-time return man. He's returned 16 so far this season for a 22.8 average.
- Among those Hokies in the top 10 of kick returns (34 or more returns), his current season average would rank him sixth in a career.



VIRGINIA TECH

20

30

MIAMI

SUN LIFE STADIUM • MIAMI GARDENS, FLA. • OCTOBER 17, 2015 • ATTENDANCE: 50,787

MIAMI GARDENS, Fla. – Virginia Tech turned the ball over four times, and that turned out to be the difference in the game, as Miami converted those turnovers into 10 points and knocked off the Hokies 30-20 in an ACC game at Sun Life Stadium.

With the loss, the Hokies fell to 3-4 on the season, 1-2 in ACC play. Miami moved to 4-2 overall, 1-1 in the league.

Michael Brewer, who hadn't played since fracturing his clavicle in the season opener against Ohio State, came into this game toward the end of the third quarter after starter Brenden Motley had committed his third turnover. A Motley interception with 3:34 left in the third led to a 21-yard field goal by Miami kicker Michael Badgley that gave the 'Canes a 23-13 lead with 58 seconds left in the quarter.

The Hokies managed to slice into Miami's lead on a 33-yard pass from Brewer to Isaiah Ford, and Joey Slye's extra point cut the lead to 23-20 with 7:20 remaining.

But Tech's defense couldn't get a stop. Miami drove 75 yards in nine plays on the ensuing possession and scored on a 2-yard touchdown pass from quarterback Brad Kaaya to Rashawn Scott with 2:44 remaining. Badgley's extra point basically sealed the game.

The Hokies finished the game with 361 yards of offense. Motley completed 14 of 23 for 136 yards, with a touchdown and two interceptions, while Brewer completed 3 of 4 for 65 yards, with a touchdown and an interception. Tailback Travon McMillian led the Hokies' ground game with a career-best 99 yards, and he also caught a touchdown pass from Motley

Miami finished with 395 yards of offense.

GAME NOTES

- Deon Clarke, Ken Ekanem and Dadi Nicolas all have started 20 consecutive games.
- Tech extended its scoring streak to 263 straight games.

SCORING	1	2	3	4		F
Virginia Tech	10	3	0	7	-	20
Miami	10	10	3	7	-	30

MIA (12:03 - 1st) - Yearby 3 run (Badgley kick)

VT (08:45 - 1st) - Slye 30 FG

MIA (03:43 - 1st) - Badgley 24 FG

VT (00:00 - 1st) - McMillian 9 pass from Motley (Slye kick)

MIA (09:44 - 2nd) - Badgley 49 FG

VT (00:58 - 2nd) - Slye 38 FG

MIA (00:04 - 2nd) - Scott 7 pass from Kaaya (Badgley kick)

MIA (00:58 - 3rd) - Badgley 21 FG

VT (07:20 - 4th) - Ford 33 pass from Brewer

MIA (02:44-4th) - Scott 2 pass from Kaaya (Badgley kick)

TEAM STATS	VT	SYR
First downs	20	20
Rushing yds.	35-160	39-99
Passing yds.	201	296
Return yds.	88	11
Passes	17-27-3	19-30-0
Punts-avg.	2-49.5	4-40.5
Fumbles-lost	2-1	2-0
Penalties-yds.	8-69	9-81
Time of poss.	27:52	32:08

INDIVIDUAL STATS

Rushing — VT: McMillian 16-99, Motley 11-26, Edmunds 3-13, Rogers 5-22; MIA: Yearby 19-60, Walton 12-37, Coley 1-15, Tucker 1-2, Kayaa 4-(-9), TEAM 2-(-6).

Passing — VT: Motley 14-23-3 136, Brewer 3-4-1 65; MIA: Kaaya 19-30-0 296.

Receiving — VT: Ford 4-76, Phillips 4-26, Hodges 2-41, McMillian 3-16, Malleck 2-35, Kline 2-7; MIA: Coley 4-63, Scott 4-31, Waters 3-89, Yearby, 3-51, Njoku 3-50, Herndon 2-12.

FOOTBALL HISTORY

All-Time Tech Record (1892-prese	•
Overall	
Conference	235-166-21
In Blacksburg	373-111-13
Behind Lane Hall (1892)	1-0-0
Sheib Field (1894-1901)	13-1-0
Gibboney Field (1902-08)	19-2-0
Miles Field (1909-25)	60-3-3
Miles Stadium (1926-64)	67-25-4
Lane Stadium (1965-; 52nd sea	
On the road	198-217-14
Neutral sites	151-131-19
Televised games	203-100
Overtime games	6-6
When ranked	154-53-1
Opponent ranked	52-87-1
Both teams ranked	
VT ranked higher	22-11
Opponent ranked highed	
- includes forfeit by Temple during 1986 season	

	<u>Tech</u>	<u>Opponent</u>
Total points scored (Ave.)	25,155 (21)	17,534 (14)
Most Points Scored	99 (1919)	77 (1973)
Fewest Points Scored	0 (1995)	0 (2016)
Shutouts By (last)	247 (2016)	144 (1995)
Largest Margin of Victory	99 (1919)	71 (1973)
Smallest Margin of Victory	1 (2014)	1 (2004)

LARGEST COMEBACKS

1987 - PRESENT

Biggest Second-Half Comeback Victories:

15 points Virginia (1995) trailed 29-14 after 3rd won 36-29

14 points North Carolina (2008) trailed 17-3 in 3rd won 20-17

11 points Louisville (2004) trailed 24-13 in 4th won 35-24

Biggest Total Comeback Victory:

20 points Duke (2012) trailed 20-0 in 1st won 41-20

TECH IN OVERTIME (6-6)

<u>Date</u>	Opponent	<u>Tech</u>	Орр	Result	<u>In</u>
9/19/98	at Miami	27	20	W	OT
11/9/02	at Syracuse	42	50	L	3OT
11/15/03	at Temple	24	23	W	OT
1/3/12	vs. Michigan	20	23	L	OT
9/3/12	Georgia Tech	20	17	W	OT
11/17/12	at Boston College	30	23	W	OT
12/28/12	vs. Rutgers	13	10	W	OT
9/21/13	Marshall	29	21	W	3OT
11/16/13	Maryland	24	27	L	OT
11/22/14	at Wake Forest	3	6	L	2OT
10/24/15	Duke	43	45	L	4OT
11/21/15	North Carolina	27	30	L	OT

2016 HONORS LIST

S Chuck Clark

Bednarik Award Preseason Watch List ACC Preseason Third Team Defense, Athlon Sports Reese's Senior Bowl Watch List

DE Ken Ekanem

ACC Defensive Line Player of the Week, ACC (9/26)
Nagurski Trophy Preseason Watch List
ACC Preseason Second Team Defense, Athlon Sports
Reese's Senior Bowl Watch List

QB Jerod Evans

Manning Award Watch List addition, sponsored by Allstate Sugar Bowl (10/12) Manning Award Star of the Week, sponsored by Allstate Sugar Bowl (9/29) Earl Campbell Tyler Rose Award, Player of the Week Honorable Mention (9/27) Earl Campbell Tyler Rose Award, Player of the Week Honorable Mention (9/20)

CB Brandon Facyson

ACC Preseason Fourth Team Defense, Athlon Sports

WR Isaiah Ford

ACC Player of the Week at WR, Pro Football Focus (9/7)
Herbie Nominee: Best Kept Secret
All-ACC Preseason Football Team
Biletnikoff Award Preseason Watch List
Maxwell Award Preseason Watch List
Preseason All-America Second Team, Athlon Sports
ACC Preseason First Team Offense, Athlon Sports

Coach Bud Foster

Defensive Coordinator of the Week, Athlon Sports (10/9)

C Eric Gallo

Rimington Trophy Preseason Watch List

TE Bucky Hodges

Mackey Award Midseason Watch List Mackey Award Preseason Watch List ACC Preseason Second Team Offense, Athlon Sports

OL Jonathan McLaughlin

ACC Preseason Fourth Team Offense, Athlon Sports

RB Travon McMillian

Maxwell Award Preseason Watch List ACC Preseason Third Team Offense, Athlon Sports

LB Andrew Motuapuaka

Team of the Week honoree, Pro Football Focus (10/11)

Tech Offensive Line

Joe Moore Midseason Honor Roll (10/12)

FB Sam Rogers

Herbie Nominee: Unsung Hero Preseason FBS Second Team All-American, Football Gameplan Wuerffel Trophy Preseason Watch List

Reese's Senior Bowl Watch List

Dante Hall Award Watch List

Coach James Shibest

Special Teams Coordinator of the Week, CoachingSearch.com (9/25)

K Joey Slye

Groza Award Preseason Watch List

DB Greg Stroman

ACC Player of the Week at DB, Pro Football Focus (9/7)

OL Wyatt Teller

Outland Trophy Preseason Watch List ACC Preseason Third Team Offense, Athlon Sports

Italics = preseason honor

VIRGINIA-MIAMI CONNECTIONS

There are currently five players on Tech's roster who call the Sunshine State home - Isaiah Ford and Chris Cunningham (Jacksonville), Eron Carter (Palatka), Kyle Chung (Ponte Vedra Beach) and Jarrod Hewitt (Venice).

Ford played with current Hurricane Kendrick Norton at Trinity Christian, while Hewitt played with Tyler Gauthier at Venice.

Meanwhile, Miami has one player who calls Virginia home, Jared Hardie (Lansdowne). He played at Our Lady of Good Counsel with current Hokies Darius Fullwood and C.J. Carroll.

Former Tech offensive line coach Stacy Searels (2014-15) is now on the Miami staff in the same role.

HOKIES ARE STREAK STOPPERS

Significant Winning Streaks Stopped By Tech

The Hokies have ended some significant win streaks by teams over the years and added one more this season with their victory at North Carolina this year. Check out the streak stoppers below.

Streak	School	Tech wii	n When
39 regular win streak	#2 Miami	31-7	Nov. 1, 2003
29 home non-con win streak	#19 Texas A&M	13-3	Sept. 21, 2002
25 regular win streak	#8 Ohio State	35-21	Sept. 6, 2014
9 unbeaten streak	#9 Texas	28-10	Dec. 31, 1995
9 home win streak	#17 North Carolina	34-3	Oct. 8, 2016

HOKIES UNVEIL NEW EQUIPMENT TRUCK

The latest addition to the Virginia Tech football roster rolled into Blacksburg Aug. 31 morning on 18 wheels. In partnership with Lawrence Transportation, this 53-foot-long semi trailer will transport tons of equipment, gear and supplies as the Hokies travel this year.

Conder Flag Company of Roanoke performed the wrapping of the trailer that features the same updated graphics and wordmarks featured prominently in the Hokies' football facility.

Head coach Justin Fuente's signature terms Hard Smart Tough are also part of the trailer design. It took approximately 16 hours to complete the wrap process over a two-week period.

According to Tech's associate director of equipment services, Sam Nichols, the trailer features LED interior lighting, a 4,000-pound liftgate and walking boards.



Tanna Hadas Frants	0010	0
Teams Under Fuente	<u>2016</u> 3-0	<u>Career</u>
Road		
Neutral		
Grass		
Artificial Turf		
Won Coin Toss		
Lost Coin Toss	3-1	17-12
Fuente Teams' Record When		00.40
Leading after the 1st quarter		
Trailing after the 1st quarter Tied after the 1st quarter	0-1	9-14
Leading at halftime		
Trailing at halftime		
Tied at halftime	0-0	1-2
Leading after 3rd quarter		
Trailing after 3rd quarter	0-2	1-21
Tied after 3rd quarter		
Leading with less than 2:00 to play		
Trailing with less than 2:00 to play	0-2	1-22
Tied with less than 2:00 to play	0-0	2-1
Scores first		
Opponent scores first		
Scores 20+ points Opponent scores 20+ points	4-1 0-0	28-12 g_go
Holds opponent to 20 points or less		
Game is decided by 3 points or less		
Game is decided by 10 points or less	s0-0	6-10
Fuente Teams' Record When		
Less than 150 yards rushing	0-0	5-18
150+ yards rushing	4-2	25-7
200+ yards passing		
300+ yards passing		
300+ yards total offense	3-1	24-14
400+ yards total offense	3-2	20-6
500+ yards total offense70+ total plays	0-0	10-0
80+ total plays	2-2 2-0	19-14
Fuente Teams' Record When	2-0	10-4
Allowing less than 150 yards rushing	4-0	25-12
150+ yards rushing	0-2	5-13
200+ yards passing		
300+ yards passing		
300+ yards total offense		
400+ yards total offense		
500+ yards total offense		
70+ total plays		
Fuente Teams' Record When	0-1	8-0
Committing fewer turnovers	3-0	18-7
Committing more turnovers		
Turnovers are the same		
Having fewer penalty yards		
Having more penalty yards		
Leading time of possession		
Trailing time of possession		
Fuente Teams' High & Low Wate		
Largest halftime lead		
Largest halftime deficit		
Highest number of plays		
Lowest number of plays Opponent highest number of plays		
Opponent lowest number of plays		
Warmest Game Temperature		
Coldest Game Temperature	65°	38°
Fuente Teams' For		
Day Games		
Night Games (5 p.m. kickoff or later)	0-1	14-13
Games with temperature 49 or below	v0-0	3-3
Games with temperatures in 50s		
Games with temperatures in 60s	1-0	8-4
Games with temperatures in 60s Games with temperatures in 70s	1-0 3-1	8-4 9-6
Games with temperatures in 60s	1-0 3-1 0-1	8-4 9-6 5-4

TAKING OVER A WINNING PROGRAM

Virginia Tech head coach Justin Fuente became the seventh head coach in FBS history to take over a program that had at least 23 consecutive winning seasons before taking the reigns. Below is the complete list.

Years	School	Prior Coaches	New Coach
36	Nebraska	Bob Devaney/Tom Osborne	Frank Solich
33*	Florida State	Bobby Bowden	Jimbo Fisher
25	Alabama	Bear Bryant	Ray Perkins
23	Oklahoma	Jim Mackenzie/Chuck Fairbanks/Barry Switzer	Gary Gibbs
23	Michigan	Bo Schembechler/Gary Moeller/Lloyd Carr	Rich Rodriguez
23	Florida	Six coaches during the span ^	Will Muschamp
23	Virginia Tech	Frank Beamer	Justin Fuente

- ^ Galen Hall, Gary Darnell, Steve Spurrier, Ron Zook, Charlie Strong, Urban Meyer
- * Due to NCAA sanctions, the 2006 and 2007 seasons resulted in vacated wins, but were winning seasons before the penalties.

HOKIES = RATINGS

- During Week 2 of the College Football season, ABC received the top three overnights across all its networks and was led by the Hokies' game against Tennessee with the Battle at Bristol getting a 3.8 overnight rating.
- Meanwhile, ESPN's stream of the Battle at Bristol was the network's most-streamed game of the week (86,000 AMA & 403,000 unique viewers).
- The Hokies have brought ESPN a couple other ratings successes, which includes a pair of Top Opening Weekend games and the Most Watched Regular Season CFB Games on ESPN according to SportsMediaWatch.com.

E	ESPN/ABC Top 5 Opening Weekend CFB Games			
Rating*	Date Date	Game	Network	
1. 7.2	Mon, 9/5/05	Miami at Florida State	ABC	
2. 6.7	Mon, 9/6/10	Boise State vs. Virginia Tech	ESPN	
3. 6.6	Mon, 9/7/15	Ohio State at Virginia Tech	ESPN	
4. 6.1	Mon, 9/4/06	Florida State at Miami	ESPN	
5. 5.8	Sat., 9/2/06	Notre Dame at Georgia Tech	ABC	
		* - ove	might rating	

Most Watched Reg. Season Games on ESPN			
Date	Game	Viewers	
11/29/14	Auburn-Alabama	13.53M	
9/12/09	USC-Ohio State	10.59M	
9/7/15	Ohio State-Virginia Tech	10.59M	
9/6/10	Boise State-Virginia Tech	9.89M	
9/4/06	Miami-Florida State	9.12M	

TECH RECEIVES TOP RANKINGS

The Princeton Review came out with its annual college rankings last Wednesday and the publication ranked Virginia Tech at No. 1 in both "Best Quality of Life" and "Their Students Love These Colleges" among 381 colleges and universities nationwide.

The Princeton Review is a college admission services company that offers test preparation services, tutoring and admissions resources, online courses and other various other resources for students. It has been in existence for more than 30 years.

Tech also ranked No. 4 in "Best Campus Food" and No. 7 in the categories of "Happiest Students," "Lots of Race/Class Interaction," and "Town-Gown Relations are Great."

THE BEST 381 COLLEGES

Here is a listing of where Virginia Tech ranked:

Best Quality of Life	#1
Their Students Love These Colleges	#1
Best Campus Food	#4
Happiest Students	#7
Lots of Race/Class Interaction	#7
Town-Gown Relations are Great	#7
Best Alumni Network	#10

Colleges That Pay You Back w/o Aid #18

WHAT'S A HOKIE?

That's the most frequently asked question regarding Virginia Tech athletics. The answer leads back to 1896 when Virginia Agricultural and Mechanical College changed its name to Virginia Polytechnic Institute. With the change came the necessity for writing a new cheer and a contest for such a purpose was held by the student body. Senior O.M. Stull won first prize for his "Old Hokie" yell which still is used today.

Later, when asked if "Hokie" had any special meaning, Stull explained the words he used had no hidden or symbolic meaning, but had been thought up in an effort to get attention. Hokie soon became a nickname for all Tech teams and for those people loyal to Tech athletics. Following is the "Old Hokie" yell in its original form:

Hoki, Hoki, Hoki Hy! Tech! Tech! V.P.I.! Sola-Rex Sola-Rah Polytech-Vir-gin-i-a!! Rae, Ri, V.P.I.

HOKIES ON CURRENT NFL ROSTERS - 15

(as of Oct. 17, 2016)

OL	Nick Becton (IR)	Chicago
Т	Duane Brown	Houston
S	Kam Chancellor	Seattle
S	Antone Exum, Jr. (IR)	Minnesota
CB	Brandon Flowers	San Diego
CB	Kendall Fuller	Washington
WR	Corey Fuller (PUP)	Detroit
CB	Kyle Fuller (IR)	Chicago
OT	Laurence Gibson (PS)	N.Y. Giants
CB	DeAngelo Hall (IR)	Washington
LB	Dadi Nicolas	Kansas City
G	Vinston Painter	Washington
WR	Eddie Royal	Chicago
DE	Darryl Tapp	New Orleans
QB	Tyrod Taylor	Buffalo

IR - Injured Reserve PS - Practice Squad

PUP - Reserve/Physically unable to perform

NFL WEEK 6 HIGHLIGHTS

There are currently 15 Hokies on NFL rosters in 2016 and a few of them had stand-out performances during the fifth week of the NFL season. Below are those highlights.

Duane Brown - Houston Texans

 Brown made his second start of the NFL season at left tackle in the Texans' 26-23 overtime win at the Houston Texans on NBC's Sunday Night Football.

Kendall Fuller - Washington Redskins

• Fuller had three tackles, including one solo stop, in the Redskins' 27-20 victory over the Philadelphia Eagles.

Eddie Royal - Chicago Bears

• Royal caught four passes for 54 yards in Chicago's 17-16 loss to Jacksonville Jaguars.

Darryl Tapp - New Orleans Saints

• Tapp appeared in his second game of the season and recorded one tackle in New Orleans' 41-38 victory over the Carolina Panthers.

Tyrod Taylor - Buffalo Bills

• Taylor went 17 for 26 with two touchdown passes, totaling 179 yards in the air and 68 yards on the ground in Buffalo's 45-16 victory over the San Francisco 49ers.

THE REAL #DBU

No school can boast more career INTs by active NFL defensive backs than Virginia Tech. Below are the most current numbers as of games played entering Oct. 10

1. Virginia Tech	.79
2. South Carolina	63
3. Florida	62
4. Texas	60
5. Alabama	52

ACTIVE HOKIES	INTS
DeAngelo Hall	43
Brandon Flowers	20
Kam Chancellor	10
Kvle Fuller	6

TWO-TIME NFL COACH OF THE YEAR

Bruce Arians took a long and winding path before finally becoming an NFL head coach. This former Tech quarterback has a penchant for getting the best out of passers at the pro level with his notable pupils including Super Bowl champions Peyton Manning and Ben Roethlisberger, as well as the likes of Carson Palmer and Andrew Luck.

BRUCE ARIANS

Quarterback - Virginia Tech (1972-74)

Head Coach – Arizona Cardinals (2013-present)

- Associated Press NFL Coach of the Year Indianapolis Colts (2012)
- Associated Press NFL Coach of the Year Arizona Cardinals (2014)



Bruce Arians pictured (left) as a Virginia Tech quarterback, and most recently as head coach of the Arizona Cardinals, proudly sporting his Hokies' swag.



OTHER HOKIES IN NFL ROLES

Malcolm Blacken Washington Director of Player Development **Eugene Chung** Philadelphia Assistant O-Line/Tight Ends/Run Game **Keith Gray** Philadelphia Assistant Strength & Conditioning **Anthony Midget** Houston **Assistant Secondary Chris Peduzzi** Philadelphia Head Athletic Trainer Nick Rapone Arizona **Defensive Backs Nick Sorensen** Seattle Asst. Special Teams/Asst. DBs Todd Washington Baltimore Assistant Offensive Line

EUGENE CHUNG



LANE STADIUM

A TRUE HOMEFIELD ADVANTAGE



NO. 1

Best Homefield Advantage in College Football (Rivals.com)

Lane Stadium doesn't blow people away by the brute strength of a massive stadium, but with knowledgeable fans that always reach a frenzied pitch at the right time, the Hokies make the most of their numbers.

Every good stadium has at least one end designed for deafening noise levels, and the enclosed South End Zone at Lane Stadium fits the bill perfectly. Holding more than 11,000 screaming Virginia Tech fans, the section amplifies noise and renders audibles useless. That's not to mention the isolation factor. With the nearest major airport nearly 45 minutes away, opponents' fans are never out in force at Lane Stadium.

NO. 2

Best College Football Town in America (USA Today Survey)

NO. 2

Scariest Venue for Opposing Teams (ESPN the Magazine)

The two loudest places I've ever seen a game are Lane Stadium and the Orange Bowl, but the Hokies' home crowd is a lot more consistent. The whole place rocks when they crank up "Enter Sandman." I remember watching a decent BC team go there on a Thursday night and completely melt down.

NO. 2

Best Entrances in College Footbal (Sports Illustrated)

This entrance is one of the purest slices of Americana you will ever experience.

NO. 6

College Football Stadium & Tailgate Fans Should Visit Before They Die (Bleacher Report)

NO. 7

Loudest College Football Stadium (Bleacher Report)

LANE STADIUM FAST FACTS

Capacity	66,233
Seasons	52nd in 2016
Inaugural Season	1965
Construction Began	April 1964
New Press Box/West Side Com	pleted 2006
South End Zone Expansion Con	npleted 2002
Longest Tech Win Streak	16 games
(9/4/9	99 – 10/13/01)
Elevation Above Sea Level	2.057 feet

LANE STADIUM – HOME OF THE HOKIES

Rising high into the mountainous sky of the New River Valley, Virginia Tech's Lane Stadium enters its 51st year of football competition in 2015. The Tech football team has enjoyed over two decades of success, going to 23 straight bowl games and winning 10 or more games eight straight seasons from 2004-11. A big part of that success is the home-field advantage the Hokies enjoy at Lane Stadium/Worsham Field.

Sitting at roughly 2,057 feet above sea level, the stadium is the second-highest among all FBS schools in the eastern United States, trailing only Appalachian State (3,300). Completed in 1965, Lane Stadium/Worsham Field has gone through numerous changes, renovations and additions. But through it all, it has always been regarded as one of the finest places to watch – and toughest places for opponents to play – a college football game.

THE HOKIE STONE

Before each home football game, Virginia Tech football players and coaching staff enter Lane Stadium through a tunnel. On the stadium-side entrance to Worsham Field, they pass beneath a Hokie Stone, which they touch for good luck and is flanked by these words: "For those who have passed. For those to come .. Reach for Excellence."

ENTER SANDMAN

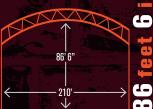
The history behind Virginia Tech's use of Metallica's "Enter Sandman" started during the 2000 season. That summer Tech added a new scoreboard to Lane Stadium and the athletics marketing team decided to use the scoreboard for an entrance video. The group considered "Welcome to the Jungle" by Guns N' Roses and "Sirius" by the Alan Parsons Project before settling on "Enter Sandman." It has been the entrance song for the Hokies ever since.

MILESTONE GAMES

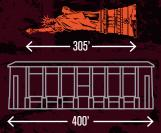
	DATE	OPPONENT	RESULT
Inaugural Game & Win	10/2/65	William & Mary	W 9-7
First Televised Game	10/29/66	Florida State	W 23-21
First Night Game	11/25/82	Virginia	W 21-14
First Win Under Beamer	10/3/87	Navy	W 31-11
First ESPN Game	11/24/90	Virginia	W 38-13
Worsham Field Dedicated	9/5/92	James Madison	W 49-10
First BIG EAST Game	9/26/92	West Virginia	L 16-7
First BIG EAST Win	10/16/93	Temple	W 55-7
100th Win	9/22/94	West Virginia	W 34-6
First Thursday Night Game	9/22/94	West Virginia	W 34-6
Program's 1,000th Game	9/4/99	James Madison	W 47-0
First College Gameday			
Appearance	10/16/99	Syracuse	W 62-0
First ACC Game & Win	9/18/04	Duke	W 41-17
200th Win	10/13/12	Duke	W 41-20
Beamer's Final Home Win	10/9/15	N.C. State	W 28-13
Beamer's Final Home Game	11/21/15	North Carolina	L 30-27 OT

Square 737 jets can fit inside feet of △Tons Square feet of the building (nose to tail) glass and of specially engineered Hokie Stone translucent steel were utilized on the facade panels, which is just over half an acre

Over 86 feet from the field to the bottom of the truss—a must for the kicking game!



The Statue of Liberty could easily fit inside the facility





7,905,108
Cubic feet of space, enough room to fill

89 OLYMPIC POOLS 60,000

Square feet of precast concrete panels with the majority of weighing over



Porticoes feature the same values as the eight pylons of Virginia Tech's War Memorial: Brotherhood, Honor, Leadership, Sacrifice, Service, Loyalty, Duty and Ut Prosim

Unofficial Depth Chart (as of 10/17/16)

FS

19 Clark 6-0 • 205 • Sr.

23 Greene 5-10 • 196 • r-Sr.

ROVER

22 Te. Edmunds 6-2 · 210 · r-So.

20 Newsome 5-11 • 193 • r-Jr.

LCB

DEFENSE

31 Facyson 6-2 197 r-Jr.

36 Alexander 6-3 • 193 • So.

RCB

Stroman 6-0 • 180 • Jr. -OR-

36 Alexander 6-3 • 193 • So.

WHIP

Reynolds 6-0 · 183 · So.

24 Shegog 6-2 • 213 • r-Jr.

MLB

54 Motuapuaka 6-0 • 233 • r-Jr.

56 Huelskamp 6-1 • 222 • r-Jr.

LOLB

49 Tr. Edmunds 6-5 • 236 • So.

14 Beckett 5-10 • 214 • Fr.

RDE

Ekanem 6-3 • 260 • r-Sr.

94 Hill 6-3 • 240 • r-Fr.

NT

60 Baron 6-2 • 280 • Sr.

98 Walker 6-2 • 282 • r-So.

Dī

N. Williams 6-2 • 297 • r-Sr.

97 Settle 6-3 • 328 • r-Fr.

LDE

99 Mihota 6-5 • 264 • r-So.

43 Dooley 6-5 • 252 • r-Jr.

WR

Ford 6-2 • 195 • Jr.

15 Bradshaw 6-1 • 202 • r-So.

69 Nijman 6-7 • 300 • So.

79 T. Smith 6-3 • 295 • r-Fr.

LG

57 Teller 6-5 • 308 • r-Jr.

58 Pettit 6-3 • 298 • r-So.

C 64 Gallo

6-2 • 295 • Jr. 61 Chung 6-3 • 290 • r-Jr.

RG 72 Conte

6-6 • 305 • r-Sr.

74 Pfaff 6-5 • 293 • r-So.

RT

71 McLaughlin 6-5 • 294 • Sr.

67 Osterloh 6-8 • 326 • r-Jr.

WR

OFFENSE

Hodges 6-7 • 245 • r-Jr.

88 Deablo 6-3 • 208 • Fr.

WR

Phillips 6-0 • 199 • Jr.

86 Carroll 5-8 • 167 • r-So.

RB

45 Rogers 5-11 • 230 • Sr.

34 McMillian 6-0 • 205 • r-So.

QB

Evans 6-3 • 238 • Jr.

9 Motley 6-4 • 230 • r-Sr.

-OR-17 Jackson 6-1 • 211 • Fr.

=

Cunningham 6-2 • 236 • r-Fr.

82 Burke 6-3 • 255 • r-Fr.

SPECIALISTS

	K	P	KR	PR	КО	Н	PS	KS
46	Slye 5-11 • 210 • Jr.						87 Taylor 6-1 • 220 • r-Jr.	
93	Johnson	46 Slve	23 Greene 5-10 • 196 • r-Sr.	86 Carroll	93 Johnson	86 Carroll	89 Bynum	89 Bynum 6-4 • 233 • r-Fr.

2016 VIRGINIA TECH FOOTBALL NUMERICAL

#	NAME PC	S i	#	NAME	VL	POS	нт	WT	YR	HOMETOWN	HS/LAST SCHOOL
36	Adonis AlexanderC		1	Isaiah Ford	2	WR	6' 2"	195	Jr.	Jacksonville, Fla.	Trinity Christian
17	Jahque AlleyneF		2	Tyree Rodgers	-	DB	6' 1"	173	Fr.	Camden, N.J.	Camden Catholic
63	Daniel Bailey O		3	Greg Stroman	2	DB	6' 0"	180	Jr.	Bristow, Va.	Stonewall Jackson
35	Erikk BanksC		4	Ken Ekanem	3	DE	6' 3"	260	r-Sr.	Centreville, Va.	Centreville
60	Woody BaronD	T 4	4	Jerod Evans	-	QB	6' 3"	238	Jr.	Dallas, Texas	Mansfield
14	Tavante BeckettLl		5	Cam Phillips	2	WR	6' 0"	199	Jr.	Laurel, Md.	DeMatha
40	Emmanuel BelmarLl	3 6	6	Mook Reynolds	1	FS	6' 0"	183	So.	Greensboro, N.C.	Northern Guilford
27	Dominic BensonW	R 7	7	Bucky Hodges	2	TE	6' 7"	245	r-Jr.	Virginia Beach, Va.	Salem
42	Elisha BoydC	В 8	8	Phil Patterson	-	WR	6' 2"	180	Fr.	Virginia Beach, Va.	Bayside
15	Jaylen BradshawW	R 8	8	Nigel Williams	3	DT	6' 2"	297	r-Sr.	Richmond, Va.	Benedictine
82	Xavier BurkeT		9	Khalil Ladler	-	СВ	5'11"	183	Fr.	Stone Mountain, Ga.	-
89	Wright BynumL		9	Brenden Motley	2	QB	6' 4"	230	r-Sr.	Christiansburg, Va.	Christiansburg
52	Austin CannonO		11	Jack Click	-	QB	6' 3"	218	r-Fr.	Glen Allen, Va.	Deep Run
36	Alden CarpenterW		11	Houshun Gaines	-	DE	6' 3"	248	r-Fr.	Rocky Mount, N.C.	Nash Central
86	C.J. CarrollW		12	Henri Murphy	-	WR	5' 10"	175	So.	Pine Bluff, Ark.	Dollarway
30	Eron CarterLl		13	Chris Durkin	-	TE	6' 4"	223	r-So.	Poland, Ohio	Ursuline
65	Matt ChristO		14	Tavante Beckett	-	LB	5' 10"	214	Fr.	Chesapeake, Va.	Indian River
61	Kyle ChungO		15	Jaylen Bradshaw	-	WR	6'1"	202	r-So.	Chesapeake, Va.	Oscar Smith
19	Chuck Clark D		16	Coleman Fox	-	RB	5'11"	193	r-Fr.	Salem, Va.	Salem
11	Jack ClickQ		17 17	Jahque Alleyne Josh Jackson	1 -	FS	6' 1" 6' 1"	177	So. Fr.	Virginia Beach, Va.	Ocean Lakes Saline
72	Augie Conte O				_	QB LB	6' 2"	211	r-So.	Ann Arbor, Mich.	=
85 39	Chris CunninghamT		18 18	Raymon Minor Chase Mummau	_	QB	6' 2"	231 183	1-30. Fr.	Ashland, Va. Mechanicsville, Va.	Benedictine Lee-Davis
88	Sean DanielW		19	Chuck Clark	3	DB	6' 0"	205	Sr.	Suffolk, Va.	King's Fork
52	Divine DeabloW		20	Deon Newsome	2	S	5'11"	193	r-Jr.	Hampton, Va.	Hampton
81	Clay DeanD Samuel DenmarkW		20 21	Reggie Floyd	-	DB	6' 0"	205	Fr.	Manassas, Va.	Stonewall Jackson
43	Seth DooleyD		22	Terrell Edmunds	1	ROV	6' 2"	210	r-So.	Danville, Va.	Dan River
13	Chris DurkinT		23	Der'Woun Greene	2	FS	5' 10"	196	r-Sr.	Portsmouth, Va.	Woodrow Wilson
22	Terrell EdmundsRC		24	Anthony Shegog	2	LB	6' 2"	213	r-Jr.	Stafford, Va.	North Stafford
49	Tremaine EdmundsLI		26	Jovonn Quillen	_	DB	6' 0"	176	Fr.	Hampton, Va.	Hampton
4	Ken Ekanem D		27	Dominic Benson	_	WR	6' 2"	183	Fr.	Woodbridge, Va.	Woodbridge
4	Jerod EvansQ		27	Shawn Payne	-	СВ	6' 3"	192	So.	Chesterfield, Va.	L.C. Bird
31	Brandon FacysonC		28	Shai McKenzie	1	RB	5' 11"	215	r-So.	Washington, Pa.	Washington
21	Reggie FloydD		28	Curtis Williams	-	CB	5' 9"	176	r-Jr.	Amelia, Va.	Amelia County
1	Isaiah FordW		29	DuWayne Johnson	-	CB	6' 1"	185	r-Fr.	Washington, D.C.	H.D. Woodson
16	Coleman FoxR	В 3	30	Eron Carter	-	LB	6' 1"	231	Fr.	Palatka, Fla.	Palatka
47	Darius Fullwood D	E 3	30	Jordan Jefferson	-	WR	5' 8"	170	Fr.	Goochland, Va.	Goochland
11	Houshun GainesD	E 3	31	Brandon Facyson	2	CB	6' 2"	197	r-Jr.	Newnan, Ga.	Northgate
37	Johnathan GalanteLl		32	Steven Peoples	1	FB	5' 9"	218	So.	Galax, Va.	Galax
64	Eric GalloO		33	Deshawn McClease	-	RB	5' 9"	180	r-Fr.	Chesapeake, Va.	Oscar Smith
23	Der'Woun GreeneF	_	34	Travon McMillian	1	RB	6' 0"	205	r-So.	Woodbridge, Va.	C.D. Hylton
48	Daniel GriffithLI		35	Erikk Banks	-	CB	5' 10"	185	r-Jr.	Coeburn, Va.	Eastside
80	Casey HarmanT		35	Michael Santamaria	-	K	5' 9"	174	r-So.	Athens, Ga.	Athens Academy
41	Kevin HenryC		36	Adonis Alexander	1	CB	6' 3"	193	So.	Charlotte, N.C.	Independence
55	Jarrod HewittD		37	Johnathan Galante	1	LB	5' 9"	208	Sr.	Blacksburg, Va.	Christiansburg
94	Trevon Hill		38 39	Alden Carpenter Sean Daniel	-	ROV WR	6' 0" 5' 9"	189 183	r-Jr. Fr.	Leesburg, Va. Chesapeake, Va.	Tuscarora Oscar Smith
7	Bucky HodgesTI		39	Tyrone Thornton	_	DB	5' 9"	193	гг. r-Fr.	Boston, Mass.	Newton South
76 75	Jarrett HoppleO		39 40	Emmanuel Belmar	_	LB	5 9 6' 2"	228	Fr.	Suwanee, Ga.	Collins Hill
44	Zachariah HoytO Tre HubbardLI		40 41	Kevin Henry	_	WR	5' 10"	165	Fr.	Greensboro, N.C.	Jireh Prep
56	Sean HuelskampLI		41	John Jennings	_	DB	5'11"	165	So.	Clifton, Va.	Centreville
12	Josh JacksonQ		41	Trey Skeens	_	FB	5'11"	216	r-Fr.	Wytheville, Va.	George Wythe
56	T.J. JacksonO		42	Elisha Boyd	_	CB	6' 2"	185	r-So.	Newport News, Va.	Heritage
30	Jordan JeffersonW		42	Marshawn Williams	1	RB	6' 0"	227	r-So.	Hampton, Va.	Phoebus
41	John JenningsD		43	Seth Dooley	2	DE	6' 5"	252	r-Jr.	Salem, Va.	Glenvar
93	Brian JohnsonF		44	Tre Hubbard	-	LB	5' 11"	233	Fr.	Virginia Beach, Va.	Ocean Lakes
29	DuWayne JohnsonC		45	Sam Rogers	3	RB	5'11"	230	Sr.	Mechanicsville, Va.	Hanover
50	Patrick KearnsO		46	Joey Slye	2	K	5'11"	210	Jr.	Stafford, Va.	North Stafford
68	Connor KishO		47	Darius Fullwood	-	DE	6'3"	252	r-Fr.	College Park, Md.	Our Lady of Good Counsel
70	Kevin KishO		48	Daniel Griffith	-	LB	6' 0"	216	Fr.	Suffolk, Va.	Nansemond-Suffolk Academy
61	Joe KoshutaLl		48	D.J. Reid	-	RB	6' 1"	235	r-So.	Chester, Va.	Thomas Dale
83	Eric KumahW		49	Tremaine Edmunds	1	LB	6' 5"	236	So.	Danville, Va.	Dan River
9	Khalil LadlerC		50	Patrick Kearns	-	OL	6' 5"	288	Fr.	Adairsville, Ga.	Darlington School
87	Bodhi LongLS		52	Austin Cannon	-	OL	6' 2"	302	Fr.	Mechanicsville, Va.	Atlee
90	Mitchell LudwigF	, {	52	Clay Dean	-	DL	6' 2"	260	Fr.	Purcellville, Va.	Woodgrove

#	NAME	POS	#	NAME	VL	POS	нт	WT	YR	HOMETOWN	HS/LAST SCHOOL
33	Deshawn McClease		53	Wayne Mutter	-	Р	5' 9"	160	Sr.	Grundy, Va.	Grundy
28	Shai McKenzie	RB	53	Trent Young	1	LB	5' 10"	214	r-So.	Richmond, Va.	Douglas Freeman
71	Jonathan McLaughlin		54	Andrew Motuapuaka	2	LB	6' 0"	233	r-Jr.	Virginia Beach, Va.	Salem
34	Travon McMillian		55	Jarrod Hewitt	-	DL	6' 1"	299	Fr.	Venice, Fla.	Venice
99	Vinny Mihota		56	Sean Huelskamp	2	LB	6' 1"	222	r-Jr.	Centreville, Va.	Chantilly
18	Raymon Minor		56	T.J. Jackson	-	OL	6' 6"	324	Fr.	Cumberland, Va.	Cumberland County
66	Billy Ray Mitchell		57	Wyatt Teller	2	OL	6' 5"	308	r-Jr.	Bealeton, Va.	Liberty
95	Chaska Moon		58	Colt Pettit	-	OL	6' 3"	298	r-So.	Deshler, Ohio	Patrick Henry
77	Demetri Moore		58	Zack Treser	-	LB	6' 5"	225	r-Fr.	Blacksburg, Va.	Blacksburg
9	Brenden Motley		60	Woody Baron	3	DT	6' 2"	280	Sr.	Nashville, Tenn.	Brentwood Academy
54	Andrew Motuapuaka.		61	Kyle Chung	-	OL	6' 3"	290	r-Jr.	Ponte Vedra Beach, Fla.	Ponte Vedra
18	Chase Mummau		61	Joe Koshuta	-	LB	6' 1"	255	r-Fr.	Vienna, Va.	Madison
12	Henri Murphy		62	D'Andre Plantin	_	OL	6' 5"	295	r-Fr.	Norcross, Ga.	Norcross
53	Wayne Mutter		63	Daniel Bailey	_	OL	6' 3"	301	r-Fr.	Abingdon, Va.	Abingdon
20	Deon Newsome		64	Eric Gallo	2	OL	6' 2"	295	Jr.	Richboro, Pa.	Council Rock South
69	Yosuah Nijman		65	Matt Christ	-	OL	6' 3"	274	r-Fr.	Sterling, Va.	Dominion
67	Parker Osterloh		66	Billy Ray Mitchell	_	OL	6' 4"	285	r-So.	Westwood, N.J.	Paramus Catholic
8	Phil Patterson		67	Parker Osterloh	1	OL	6' 8"	326	r-Jr.	Williamsburg, Va.	Warhill
27	Shawn Payne		68	Connor Kish	_	OL	6' 2"	280	r-Fr.	Oceanside, Calif.	El Camino
32	Steven Peoples		69	Yosuah Nijman	1	OL	6' 7"	300	So.	Maplewood, N.J.	Columbia
58	Colt Pettit		70	Kevin Kish	-	OL	6' 2"	286	r-Fr.	Oceanside, Calif.	El Camino
74	Braxton Pfaff		71	Jonathan McLaughlin		OL	6' 5"	294	Sr.	Mauldin, S.C.	Mauldin
5	Cam Phillips		72	Augie Conte	3	OL	6' 6"	305	r-Sr.	Richmond, Va.	Blessed Sacrament Hugueno
62	D'Andre Plantin		74	Braxton Pfaff	-	OL	6' 5"	293	r-So.	Lynchburg, Va.	Liberty Christian Acaden
26	Jovonn Quillen		75	Zachariah Hoyt	_	OL	6' 5"	285	Fr.	Salem, Va.	Salem
48	D.J. Reid		76	Jarrett Hopple	_	OL	6' 7"	293	Fr.	Suffolk, Va.	Nansemond River
92	Matt Reinhart		77	Demetri Moore	_	OL	6' 6"	303	Jr.	Fairborn, Ohio	Huffman
6	Mook Reynolds		79	Tyrell Smith	_	OL	6' 3"	295	r-Fr.	North Brunswick, N.J.	Don Bosco Prep
2	Tyree Rodgers		80	Casey Harman	_	TE	6' 3"	245	r-Fr.	Swords Creek, Va.	Honaker
90	Dalton Roe		81	Samuel Denmark	_	WR	6' 0"	183	Fr.	Hanahan, S.C.	Huger
45	Sam Rogers		82	Xavier Burke	_	TE	6' 3"	255	r-Fr.	Lawrenceville, Va.	Brunswick
35	Michael Santamaria		83	Eric Kumah	_	WR	6' 2"	210	Fr.	Woodbridge, Va.	Forest Park
97	Tim Settle		85	Chris Cunningham	_	TE	6' 2"	236	r-Fr.	Jacksonville, Fla.	Atlantic Coast
24	Anthony Shegog		86	C.J. Carroll	_	WR	5' 8"	167	r-So.	Olney, Md.	Our Lady of Good Couns
41	Trey Skeens		87	Bodhi Long	_	WR	6' 3"	200	Fr.	Richmond, Va.	Douglas Freeman
46	Joey Slye		87	Colton Taylor	1	LS	6' 1"	220	r-Jr.	Salem, Va.	Salem
79	Tyrell Smith		88	Divine Deablo	_	WR	6' 3"	208	Fr.	Winston-Salem, N.C.	Mount Tabor
91	Steve Sobczak		89	Wright Bynum	_	LS	6' 4"	233	r-Fr.	Columbia, S.C.	Ben Lippen
3	Greg Stroman		89	Devin Wilson	_	WR	6' 3"	206	Jr.	McKees Rocks, Pa.	Montour
87	Colton Taylor		90	Mitchell Ludwig	2	P	5' 11"	198	r-Jr.	Abingdon, Va.	Abingdon
96	Jimmie Taylor		90	Dalton Roe	-	DT	6' 1"	263	r-Jr.	Williamsburg, Va.	Jamestown
57	Wyatt Teller	DL	91	Steve Sobczak	_	DT	6' 1"	287	r-So.	Milford, Va.	Massaponax
	Tyrone Thornton		92	Matt Reinhart		LB	6' 2"	228	r-Fr.	Shoemakersville, Pa.	Berks Catholic
39 58	Zack Treser		92	Robert Warfel		K	5' 10"	164	Sr.	Woodgrove, Va.	Paeonian Springs
			93	Brian Johnson		Р	6'1"	161	Fr.	Washington, D.C.	
98	Ricky Walker		93	Trevon Hill	_	DE	6' 3"	240			Gonzaga Salem
92	Robert Warfel		94 95	Chaska Moon	_		5' 10"	227	r-Fr.	Virginia Beach, Va.	Wake Forest
28	Curtis Williams		95 96		_	LS DE	6' 2"	240	r-Fr. Fr.	Wake Forest, N.C.	Southwest-Onslow
42	Marshawn Williams			Jimmie Taylor	-	DE				Jacksonville, N.C.	Stonewall Jackson
8	Nigel Williams		97	Tim Settle	-		6' 3"	328	r-Fr.	Manassas, Va.	
89	Devin Wilson		98	Ricky Walker	1	DT	6' 2"	282	r-So.	Hampton, Va.	Bethel
53	Trent Young	LD	99	Vinny Mihota	1	DL	6' 5"	264	r-So.	Fredericksburg, Va.	Massaponax

IN-GAME STAFF ON THE FIELD

Justin Fuente	Head Coach
Bud Foster	Assoc. Head Coach/
Defensiv	e Coordinator/Linebackers
Charley Wiles	Defensive Line
Vance Vice	Offensive Line
James Shibes	Special Teams/Tight Ends
Holmon Wiggins	Wide Receivers
Galen Scott	Assistant HC/Safeties

IN THE PRESS BOX

Zohn Burden	Running Backs
Brad Cornelsen	Offensive Coordinator/
	Quarterbacks
Brian Mitchell	Cornerbacks

PRONUNCIATION GUIDE

ı	
	JAHQUE ALLEYEjah-KAY ALLEN
	ZOHN Burden (Coach)ZONN
	Augie CONTECON-tee
	Brad CORNELSEN (Coach)CORNELL-son
	Terrell Edmundstuh-RELL
	Ken EKANEMee-CAN-um
	JEROD Evansjuh-ROD
	Brandon FACYSONFAY-sun
	Johnathan GALANTEguh-LAHN-tay
	DER'WOUN GreeneDARE-ee-on
	Sean HUELSKAMPHULES-camp
	DuWAYNE JohnsonDwayne
	Joe KOSHUTACO-SHOOT-uh
	KHALIL Ladlerkuh-LEAL

SHAI McKenzie.	SHY
Travon McMILLIA	Nmick-MILL-en
Vinny MIHOTA	muh-HOE-ta
Andrew MOTUA	PUAKA
	mo-TOO-uh-poo-WAH-kuh
Chase MUMMAL	ИМОО-та
YOSUAH NIJMA	N YOSH-u-ah NYJ-man
Parker OSTERLO	OHOH-ster-low
Colt PETTIT	PEH-tit
Braxton PFAFF	FAFF
Anthony SHEGO	Gshih-GOG James
SHIBEST (Coac	n)SHE-best
Steve SOBCZA	SOB-check



				PAS	SSING							R	USHIN	G	
SEASON	GP	GS	EFFIC.	COMP	ATT	PCT.	YDS	TD	LNG	INT	ATT	YDS	AVG	LNG	TD
2016	6	6	170.70	96	153	62.7	1346	17	55	2	72	319	4.4	55	2

- Manning Award Midseason Watch List
- Manning Award Star of the Week (9/26)
- Leads the ACC and ranks fourth in the Power Five with a 170.7 rating.
- Ranks sixth in the ACC in total offense (277.5 ypg) and trails only Clemson's Deshaun Watson (20) with 17 TD passes
- Ranks second in the Power Five with an 8.5 TD/INT ratio and an 11.1 TD pct.
- His 319 rushing yards are second on the team behind only RB Travon McMillian (327).
- Threw for a career-best 307 yards on 20 of 33 passing and led the team with 61 rushing yards at Syracuse (10/15).
- Had an one-yard rushing TD on a **seasonhigh 21 attempts** and went 7 for 17 with two passing TDs at North Carolina (10/8).
- Threw for 282 yards on 13 of 20 passing and led the team with 97 yards on the ground, including a **career-long 55-yard TD run**, vs. East Carolina (9/24).
- Went 16 for 28 for 253 yards and five TD passes to go along with 48 yards on the

- ground vs. Boston College (9/17).
- Tied the program's single-game record with five TD passes first set by Bryan Randall at Syracuse (11/9/02).
- Completed 20 of 28 passes for 214 yards and TD pass vs. Tennessee (9/10).
- Is the only QB in Tech history to throw for at least 200 yards in his four starts.
- Set a school record with four touchdown passes for a Tech QB in his first start vs. Liberty (9/3) and also had a team-high 46 rushing yards.
- Won the starting job after a three-way quarterback battle in training camp.
- Is the first junior college quarterback to start for the Hokies in the modern era.
- Played the last two seasons at Trinity Valley CC after beginning his career at the Air Force Academy.
- 2015 Southwest Junior College Football Conference MVP.
- 2015 First Team SWJCFC.



				PASS	ING							RU	SHING	3	
SEASON	GP	GS	EFFIC.	COMP	ATT	PCT.	YDS	TD	LNG	INT	ATT	YDS	AVG	LNG	TD
2013	1	0	0.00	0	0	0.0	0	0	0	0	0	0	0.0	0	0
2014	4	0	80.93	1	3	33.3	17	0	17	0	14	72	5.1	24	0
2015	10	6	128.85	92	164	56.1	1155	11	61	7	88	224	2.5	22	3
2016	4	0	76.40	7	14	50.0	44	0	12	0	8	68	8.5	26	2
Career	19	6	124.00	100	181	55.2	1216	11	61	7	110	364	3.3	26	5

- Saw reserve duty at North Carolina (10/8).
- Rushed for 68 yards on eight attempts vs. East Carolina (9/24).
- Ran the ball twice for 37 yards and had his fourth career rushing TD vs. Boston College (9/17).
- Completed five of nine passes for 31 yards vs. Liberty (9/3).
- Started six games after QB Michael Brewer's injury vs. Ohio State (9/7/15) and went 3-3.
- Set career-highs in attempts (35), completions (20), yards (281), rush attempts (19), rush yards (85) at ECU (9/26/15).
- Went 14 for 23 for 136 yards and a touchdown and ran 11 times for 26 yards at Miami (10/17/15).
- Went 14 for 28 for 158 yards with a career-high three TD passes and ran nine times for 44 yards vs. NC State (10/9/15).
- Went 15 for 23 for 230 yards and two TDs at Purdue (9/19/15). Ran 15 times for 24 yards and a five-yard TD.



	PASSING EASON GP GS EFFIC. COMP ATT PCT. YDS TD LNG INT									RUSHING					
SEASON	GP	GS	EFFIC.	COMP	ATT	PCT.	YDS	TD	LNG	INT	ATT	YDS	AVG	LNG	TD
2016	0	0	0	0	0	0	0	0	0	0	0	0	0	0	0

- Showed glimpses of his potential during Tech's QB competition.
- Rated as a 4-star recruit by ESPN Football Recruiting and the 184th player in the 2016 ESPN Top 300.
- Also ranked as the No. 9 dual-threat quarterback and the No. 4 player in the state by ESPN.
- Rivals listed him No. 22 by position and No. 12 overall in the state.
- Father, Fred Jackson, has been a football coach for more than 40 years, including 23 seasons at Michigan.
- Fred was an all-conference quarterback at Jackson State after leading the conference in passing as a senior.
- Brother, Jeremy, was a wide receiver at Michigan from 2010-13.



			RUSHII	NG				RECEIVING					
SEASON	GP	GS	ATT	YDS	AVG	LONG	TD	NO	YDS	AVG	LONG	TD	
2013	13	2	5	9	1.8	3	0	12	78	6.5	18	0	
2014	13	6	32	140	4.4	17	0	20	230	11.5	26	1	
2015	13	7	61	260	4.3	29	2	16	193	12.1	51	2	
2016	6	5	32	109	3.4	9	0	6	85	14.2	30	3	
CAREER	45	18	130	518	4.0	29	2	54	586	10.9	51	6	

- Dante Hall Award Watch List
- Herbie Nominee: Unsuna Hero
- Wuerffel Trophy Preseason Watch List
- Reese's Senior Bowl Watch List
- Rushed eight times for 21 yards at Syracuse (10/15).
- Caught a TD pass for the third consecutive game, a 22-yard reception, at North Carolina (10/8).
- Caught a four yard TD pass vs. Boston College (9/17).
- Caught three passes for 47 yards and a seven yard TD catch vs. Tennessee (9/10).
- Rushed for 23 yards on seven carries in the season-opener vs. Liberty (9/3)
- Had a career-high 12 carries for 52 yards and two catches for 36 yards vs. North Carolina (11/21/15).
- Caught three passes for a season-high 66 yards and a touchdown and had three carries for 23 yards vs. Ohio State (9/7/15).
- Also completed a 13-yard pass to Brenden Motley against the Buckeyes.
- Had eight carries for a career-best 57 yards vs. NC State (10/9/15).
- Brother, Ben, was an All-American center for Hampden-Sydney.



			RUSHI	NG					R	ECEIVII	NG	
SEASON	GP	GS	ATT	YDS	AVG	LONG	TD	NO	YDS	AVG	LONG	TD
2015	13	7	200	1043	5.2	63	7	12	64	5.3	19	1
2016	6	3	74	327	4.4	69	3	6	31	5.2	15	2
CAREER	19	10	274	1370	5.0	69	10	18	95	5.3	19	3

- Maxwell Award Preseason Watch List
- Athlon Sports Preseason Third Team Offense
- Led the team with 76 rushing yards on 17 carries and a rushing TD at North Carolina (10/8).
- Caught a 13-yard TD pass, his second receving TD of the season, vs. East Carolina (9/24).
- Posted a 15-yard TD reception and a seven-yard TD run vs. Boston College (9/17).
- Rushed for 127 yards, including a career-long 69-yard TD run, on 14 carries vs. Tennessee (9/10), his
 fourth career 100-yard rushing game.
- Had 13 carries for 39 yards vs. Liberty (9/3).
- Had 16 carries for 81 yards and two touchdowns in the Independence Bowl vs. Tulsa (12/26/15).
- Had 29 carries for a career-high 142 yards and two touchdowns and one catch for two yards vs. Duke (10/24/15).
- Had a career-high 33 carries for 105 yards at Boston College (10/31/15).
- Had 11 carries for 96 yards and a touchdown and two catches for 16 yards vs. NC State (10/9/15).
- Started and had 16 carries for 99 yards and three catches for 16 yards and a touchdown at Miami (10/17/15).
- Started and had 24 carries for 135 and two touchdowns at Georgia Tech (11/12/15).



	RECEIVING											
SEASON	GP	GS	NO	YDS	AVG	LONG	TD					
2016	6	0	3	25	8.3	10	0					

- Caught three passes for 25 yards vs. East Carolina (9/24).
- Made his Tech debut in the season-opening victory over Liberty (9/3).
- Did not see playing time last season after redshirting as a true freshman.
- A first-team 6A all-state selection by VirginiaPreps at wide receiver.
- A 2013 American Family Insurance First-Team All-USA Virginia Football selection.
- Led South Hampton Roads' public school players in receiving during the regular season and finished with 65 catches for 1,102 yards and 18 touchdowns.



			RECEIVI	NG			
SEASON	GP	GS	NO	YDS	AVG	LONG	TD
2014	13	11	56	709	12.7	33	6
2015	13	12	75	1164	15.5	75	11
2016	6	6	32	459	14.3	47	5
Career	32	29	163	2332	14.3	75	22

- 2016 Preseason All-ACC
- Biletnikoff Award Preseason Watch List
- Maxwell Award Preseason Watch List
 - Herbie Nominee: Best Kept Secret
- Ranks fifth in the ACC in receiving yards p/g (76.5) and is tied for fourth in receiving yards (459).
- Is tied with Antonio Freeman in career TD catches at Virginia Tech with 22.
- Ranks third all-time in career receiving yards at Tech with 2,332.
- Caught eight passes for 83 yards and had a 12-yard TD catch at Syracuse (10/15).
- Caught four passes for 117 yards and a 24-yard TD catch vs. East Carolina (9/24).
- Caught four passes for 91 yards and two TD catches for eight and 30 yards vs. Boston College (9/17).
- Caught five passes for 51 yards vs. Tennessee (9/10).
- Caught 11 passes for 117 yards in the win vs. Liberty (9/3).

- Set a school record with 30 consecutive games with at least one reception (8/30/14-9/24/16).
- Had five straight games with a receiving TD (11/12/15-9/3/16), four straight 100-yard receiving games (11/21/15-9/3/16); both school records.
- Has eight career 100-yard receiving games.
- Set the school single-season record with 11 TD catches in 2015 (Andre Davis/Antonio Freeman, 9 TD catches).
- Set the school record for catches in a season with 75 (prev. Jarrett Boykin with 61 in 2011).
- First Virginia Tech player to have more than 1,000 receiving yards in a single season.
- Led the ACC in TD receptions (11), receiving yards and receiving yards per game in 2015.
- Set two career-highs and program bowl game records with 12 catches and 227 yards receiving in the Independence Bowl vs. Tulsa (12/26/15)
- Had a career-best three TD catches vs. NC State (10/9/15).



	RECEIVING												
SEASON	GP	GS	NO	YDS	AVG	LONG	TD						
2014	13	9	40	498	12.5	36	3						
2015	13	10	49	582	11.9	60	2						
2016	6	6	20	341	17.1	55	2						
Career	32	25	109	1421	13.0	60	7						

- Ranks 13th in the program record with 1,421 receiving yard
- Had three catches for 83 yards at Syracuse (10/15)
- Had 42 all-purpose yards and recorded a tackle on special teams at North Carolina (10/8).
- Caught a 55-yard TD, blocked a punt and was credited with a half sack on a fake punt attempt vs. East Carolina (9/24).
- Had two receptions for 53 yards vs. Boston College (9/17).
- Matched his career-high with seven receptions for 77 yards vs. Tennessee (9/10).
- Caught five passes for 53 yards with a 23-yard TD in the season-opener vs. Liberty (9/3).
- His 103 career receptions ranks 10th in the school's record book.
- Ranked second on the team in receptions and receiving yards in 2015.
- Posted three catches for 33 yards in the Independence Bowl vs. Tulsa (12/26/15).
- Hauled in a *season-high six catches* for 87 yards and a touchdown at Boston College (10/31/15).
- Caught six balls the very next week for a *career-high 95 yards* at Georgia Tech (11/12/15).
- Registered his first touchdown catch of the season vs. Pittsburgh (10/3/15).



	RECEIVING												
SEASON	GP	GS	NO	YDS	AVG	LONG	TD						
2015	2	0	0	0	0	0	0						
2016	6	0	6	81	13.5	29	0						
Career	8	0	6	81	13.5	29	0						

- Matched his career-high with two catches and had a career-hest 33 receiving yards at Syracuse (10/15).
- Had 39 yards receiving including a 27-yard reception vs. Boston College (9/17).
- Rushed for 24 yards on two attempts and collected his first career catches vs. Liberty (9/3).
- Appeared in games vs. Furman (9/12/15) and at Purdue (9/19/15).
- Redshirted and worked on the scout team as a freshman.



	RECEIVING												
SEASON	GP	GS	NO	YDS	AVG	LONG	TD						
2014	13	10	45	526	11.7	50	7						
2015	13	13	40	530	13.3	46	6						
2016	6	6	18	257	14.3	35	3						
Career	32	29	103	1313	12.7	50	16						

- Mackey Award Midseason Watch List
- Mackey Award Preseason Watch List
- Athlon Sports Preseason Second Team Offense
- 2014 Freshman All-American (USA Today)
- Tied for 11th in program history with 103 receptions, tied for sixth with 16 TD catches and ranks 18th with 1,313 receiving yards.
- Had 79 receiving yards on five catches and had a 10-yard TD reception at Syracuse (10/15).
- Caught a game-long 28 yard pass at North Carolina (10/8).
- Caught two passes for 47 yards vs. East Carolina (9/24).
- Had four receptions for 48 yards vs. Boston College (9/17).
- Ranks 21st in program history and first among tight ends with 1,159 receiving yards.
- Had three catches and four rushes for 22 yards vs. Tennessee (9/10), becoming the program's all-time tight end leader with 91 receptions.
- Has started in 21 consecutive games, the longest streak on the offense.
- Registered his third career multi-TD receiving game with scoring grabs of 18 and 20 yards vs. Liberty (9/3).
- Had five rushing attempts for 27 yards and a touchdown as well as four catches for 38 yards in the Independence Bowl vs. Tulsa. (12/26/15).
- Set career-highs with 101 yards receiving and three touchdown catches vs. Duke (10/24/15)...



	RECEIVING											
SEASON	GP	GS	NO	YDS	AVG	LONG	TD					
2016	5	0	1	8	8.0	8	0					

- Registered his first career reception for eight yards vs. East Carolina (9/24).
- Made his collegiate debut vs. Liberty (9/3).
- Rated as a 4-star recruit by ESPN and the 172nd player in the 2016 ESPN Top 300.
- Ranked the No. 9 player in the state of North Carolina and the No. 22 wide receiver in the country by ESPN.
- Rivals listed him No. 70 by position and No. 20 overall in the state.



RECEIVING									
SEASON	GP	GS	NO	YDS	AVG	LONG	TD		
2016	6	0	3	21	7.0	13	2		

- Caught a two-point conversion at Syracuse (10/15).
- Had a one-yard TD catch at North Carolina (10/8).
- Had one reception for 13 yards vs. East Carolina (9/24).
- Caught his first career pass, a seven-yard TD reception, vs. Boston College (9/17).
- Saw duty at TE in his first career game vs. Liberty (9/3).
- Redshirted as a true freshman.
- Ranked as the No. 11 tight end in the country and the No. 104 player in his state by ESPN Recruiting Nation.
- Ranked as the No. 53 tight end in the country by 247Sports.
- Listed as the No. 45 tight end in the country by Scout.
- Majoring in property management.



RECEIVING									
SEASON	GP	GS	NO	YDS	AVG	LONG	TD		
2015	1	0	0	0	0	0	0		
2016	4	0	0	0	0	0	0		
Career	5	0	0	0	0	0	0		

- Saw the field in Tech's victory vs. Liberty (9/3).
- Appeared in one game at East Carolina (9/26/15) and later redshirted.
- Signed with Virginia Tech in 2014, but spent a semester at Fork Union.
- Enrolled at Tech in January 2015.
- Rated the No. 7 Prep School Recruit in the country by the 247Sports Composite Rankings.
- Listed as the No. 1 prep tight end and the No. 3 prep player in Virginia by 247Sports.



	FIELD GOALS										X-PTS	DOINTO
SEASON	GAMES	MDE-ATT	PCT	1-19	20-29	30-39	40-49	50+	LNG	BLKD	MDE-ATT	POINTS
2014	13	20-28	71.4	0-0	10-10	6-8	4-6	0-4	49	2	33-34	93
2015	13	23-30	76.7	0-0	2-2	8-9	13-16	0-3	48	0	41-42	110
2016	6	7-10	70.0	0-0	3-3	4-4	0-2	0-1	36	0	25-26	46
Career	32	50-68	73.5	0-0	15-15	18-21	17-24	0-8	49	2	99-102	249

- Lou Groza Award Preseason Watch List
- 2015 Lou Groza Award Semifinalist
- Booted a season-long 26 yard FG at Syracuse (10/15).
- Was 2 for 2 on FGs and 4 for 4 on extra points at North Carolina (10/8).
- Ranks sixth all-time at Tech with 246 career points
- Kicked a 20-field field goal and converted seven extra points, matching his career-high for the third time, vs. East Carolina (9/24).
- Went seven for seven on extra points vs. Boston College (9/17).
- Hit a 26-yard field goal and three PATs vs. Tennessee (9/10)
- Went two for three on field goals and four for four on extra points in the season-opening win vs. Liberty (9/3).
- Went two of two on field goals and a career-best seven-of-seven on extra points in the Independence Bowl vs. Tulsa (12/16/15).
- Matched his career-high with four made field goals on four attempts at Boston College (10/31/15).




	RUSHING							R	ECEIVII	NG		
SEASON	GP	GS	ATT	YDS	AVG	LONG	TD	NO	YDS	AVG	LONG	TD
2014	9	8	124	475	3.8	42	4	4	18	4.5	14	0
2016	4	0	33	142	4.3	19	1	1	2	2.0	2	0
CAREER	13	8	157	617	3.9	42	5	5	20	4.0	14	0

- Rushed five times for 23 yards at Syracuse (10/15).
- Had 10 carries for 30 yards at North Carolina (10/8).
- Registered a six-yard TD run, his first since 2014, vs. East Carolina (9/24).
- Had 15 carries for 81 yards in his first appearance of the season vs. Boston College (9/17).
- Sat out 2015 as a redshirt.
- Rushed for a career-best 119 yards on 14 carries vs. Western Michigan (9/27/14).



				PUI	NTING				
SEASON	GAMES	NO.	YDS	AVG	LONG	TB	FC	I-20	50+
2016	6	30	1,175	39.2	58	1	13	11	5

- Averaged 41.6 yards per punt and placed two punt inside the 20 yard line at Syracuse (10/15).
- Had a career-long 58-yard punt with one touchback at North Carolina (10/8).
- Placed three punts inside the 20 vs. East Carolina (9/24).
- Punted four balls inside the 20-yard line vs. Boston College (9/17).
- Booted a 43-yard punt with two fair catches vs. No. 17 Tennessee (9/10).
- Averaged 39 yards per punt including a 52-yarder in his first game as a punter vs. Liberty (9/3).
- Did not see playing time last season.
- Joined the program as an invited walk-on.



SEASON	GP	GS
2015	12	0
2016	6	6
Career	18	6

- Made his sixth straight start at left tackle at North Carolina (10/15).
- Started at left tackle came vs. Tennessee (9/10).
- Registered his first-career start at left tackle vs. Liberty (9/3).
- Appeared in 12 games as a freshman.
- His parents are originally from Suriname, a country in South America.
- Was a top-flight shot put competitor at Columbia High School.



SEASON	GP	GS
2016	6	0

- Spent last season redshirting.
- A 2013 All-New Jersey second-team selection.
- A first-team all-state selection by the Star-Ledger following his senior season.
- A second-team all-state choice by MSG Varsity as a senior.
- Listed as the No. 27 prospect in New Jersey by Rivals coming out of high school.




SEASON	GP	GS
2015	1	0
2016	6	2
Career	7	2

- Started at left guard vs. Tennessee (9/10).
- Registered his first career start at left guard vs. Liberty (9/3).
- Redshirted as a true freshman.
- Dressed for several games early on but sustained an injury in practice the week of the Georgia Tech game.
- Later underwent season-ending surgery on his left shoulder.
- Majoring in consumer studies.



SEASON	GP	GS
2014	13	6
2015	13	12
2016	6	4
Career	32	22

- Outland Trophy Preseason Watch List
- Athlon Sports ACC Preseason Third Team Offense
- Started at left guard vs. Boston College (9/17).
- Played in all 13 games with 12 starts at left guard as a sophomore.



SEASON	GP	GS
2014	3	0
2015	13	13
2016	5	4
Career	21	17

- Rimington Trophy Preseason Watch List
- Started and played 13 games at center.
- Majoring in finance.



SEASON	GP	GS
2014	1	0
2015	4	1
2016	3	2
Career	8	3

- Made his second consecutive start at center vs. Boston College (9/17).
- Started at center vs. Tennessee (9/10)
- Made first career start vs. NC State (10/9/15).
- Father, Eugene, was an All-American offensive lineman at Virginia Tech and an NFL player who now coaches in the NFL with the Philadelphia Eagles



SEASON	GP	GS
2013	5	0
2014	13	10
2015	13	13
2016	6	6
Career	37	29

- Has started in 19 consecutive games, tied for the secondlongest streak on the offense.
- Started and played in all 13 games at right guard in 2015.



SEASON	GP	GS
2014	1	0
2015	2	0
2016	6	0
Career	9	0

- Saw the field in the win vs. Liberty (9/3)
 - Played in two games in 2015.



SEASON	GP	GS
2013	13	13
2014	9	9
2015	13	13
2016	6	6
Career	41	41

- Athlon Sports ACC Preseason Fourth Team Offense
- Has started all six games at right tackle this season.
- His 41 career starts are the most on the team.
- Has started in 19 consecutive games on the offensive line dating back to last season, tied for the second-longest streak on the offense.
- Started and played all 13 games at left tackle in 2015.



SEASON	GP	GS
2014	5	0
2015	12	0
2016	2	0
Career	19	0

- Played in 12 games last season.
- Appeared on special teams in six games.



		T/	CKL	ES			SACKS	PAS	S DE	FENSE	PUNT RETURNS				
SEASON	GP	GS	UA	Α	TTL	TFL-YDS	NO-YDS	INT	BU	PD	NO.	YDS	AVG	TD	LONG
2014	13	1	2	1	3	0.0-0	0.0-0	0	1	1	36	249	6.9	0	38
2015	13	6	16	8	24	0.5-1	0.0-0	2	5	7	31	241	7.8	1	67
2016	6	6	2	6	8	0.0-0	0.0-0	3	6	9	15	178	11.9	1	87
Career	32	13	20	15	35	0.5-1	0.0-0	5	12	17	82	668	8.1	2	87

- The only FBS player with 350 KO return yards, 150 punt return yards and multiple INTs.
- Ranks fourth in the ACC in punt return avg. (11.9) and fifth in KO return avg. (22.8).
- His 178 punt return yards rank sixth in the FBS and his 365 KO return yards are 24th in FBS.
- Had two tackles, a pass breakup and 90 KO return yards at Syracuse (10/15).
- Attempted the first two punts of his career to go along with an INT a career-best three pass breakups at North Carolina (10/8).
- Returned a punt 87 yards for a TD, the third-longest in program history, and had a pass breakup vs. East Carolina (9/24).
- Had two tackles vs. Boston College (9/17).
- Averaged 21.2 yards per kick on returns vs. Tennessee (9/10).
- Set a career-high with two interceptions and had three passes defended vs. Liberty (9/3).
- Set career-highs with 132 punt return yards and a career-long return of 67 yards in the Independence Bowl vs. Tulsa (12/21/15).
- Started, recorded two tackles and one punt return vs. Ohio State (9/7/15).
- Returned a career-high of five punt returns with four tackles in his start at Purdue (9/19/15).
- Set a **season-high** of **five tackles** and picked off his first pass at East Carolina (9/26/15).
- Second career interception came at Boston College (10/31/15).



		T/	ACKLES				SACKS	PASS DEFENSE		
SEASON	GP	GS	UA	Α	TTL	TFL-YDS	NO-YDS	INT	BU	PD
2014	0	0	0	0	0	0	0	0	0	0
2015	1	0	0	0	0	0	0	0	0	0
2016	6	0	1	1	2	0.0-0	0.0-0	0	0	0
Career	7	0	1	1	2	0.0-0	0.0-0	0	0	0

- Recorded two tackles, the first of his career, vs. Boston College (9/17).
- Saw first action of the season and a fielded a punt vs. Liberty (9/3)
- Appeared in one game last season, his collegiate debut, against Furman (9/12/15).
- Majoring in building construction and real estate.



		T	ACKLES	3			SACKS	PAS	PASS DEFENSE		
SEASON	GP	GS	UA	Α	TTL	TFL-YDS	NO-YDS	INT	BU	PD	
2013	12	9	20	7	27	2.0-8	0.0-0	5	8	13	
2014	3	3	5	1	6	0.0-0	0.0-0	0	5	5	
2015	13	10	20	11	31	1.0-1	0.0-0	0	10	10	
2016	6	6	15	4	19	1.5-11	0.0-0	0	7	7	
Career	34	28	60	23	83	4.5-20	0.0-0	5	30	35	

- Athlon Sports ACC Preseason Fourth Team Defense
- 2013 Third Team All-ACC
- Tallied three tackles and two pass breakups at Syracuse (10/15).
- Had 0.5 TFL and forced a fumble at North Carolina (10/8).
- Tallied four tackles, a TFL and three pass breakups vs. Boston College (9/17).
- Had two tackles vs. Tennessee (9/10).
- Broke up two passes and had three tackles vs. Liberty (9/3).
- Collected two tackles, a pass breakup and pass defended vs. Ohio State (9/7/15).
- Made three tackles with a breakup and pass defended vs. Pittsburgh (10/3/15).
- Set career-highs with four pass breakups and four passes defended vs. NC State (10/9/15).
- Set a career-high with five tackles vs. Duke (10/24/15).
- Tied his career-high of five tackles with a pass breakup and a pass defended vs. North Carolina (11/21/15).



	TACKLES								PASS DEFENSE		
SEASON	GP	GS	UA	Α	TTL	TFL-YDS	NO-YDS	INT	BU	PD	
2016	0	0	0	0	0	0	0	0	0	0	

- Rated a three-star recruit by 247Sports, Scout and Rivals.
- Scout ranked him No. 2 by position in the state of New Jersey, while Rivals had him ranked the No. 21 overall athlete in the state and 247Sports has him No. 28.
- As a quarterback, threw for 1,569 yards and 13 touchdowns his senior season (to only six interceptions) and ran for 262 yards and four scores.
- On defense, had 16 tackles, five interceptions and four pass break-ups.



		T/	SACKS	PASS DEFENSE						
SEASON	GP	GS	UA	Α	TTL	TFL-YDS	NO-YDS	INT	BU	PD
2013	12	2	8	14	22	0.0-0	0.0-0	0	0	0
2014	13	11	50	23	73	8.5-21	1.5-9	1	11	12
2015	13	13	65	42	107	3.0-10	1.0-8	1	8	9
2016	6	6	20	21	41	1.0-1	0.0-0	0	2	2
Career	44	32	143	100	243	12.5-32	2.5-17	2	21	23

- Bednarik Award Preseason Watch List
- Athlon Sports ACC Preseason Third Team Defense
- Reese's Senior Bowl Watch List
- Recorded seven total tackles at Syracuse (10/15).
- Ranks second on the squad with 34 tackles (17 solo).
- Had three total tackles and a TFL at North Carolina (10/8).
- Had a team-best 11 tackles and a pass defended vs. East Carolina (9/24).
- Forced the first fumble of his career vs. Boston College (9/17).
- Registered his eighth straight game of five tackles or more after tallying eight vs. Tennessee (9/10).
- Tied for the team-high with seven total tackles vs. Liberty (9/3).
- Made seven tackles with two pass breakups and two passes defended in the Independence Bowl vs. Tulsa (12/26/15).
- Registered a career-high of 13 tackles vs. Furman (9/12/15).
- Made six tackles with a career-high three passes defended at Boston College (10/31/15).
- Tallied 10 tackles with 0.5 tackles for loss and one pass breakup vs. North Carolina (11/21/15).



			SACKS	PAS	NSE					
SEASON	GP	GS	UA	Α	TTL	TFL-YDS	NO-YDS	INT	BU	PD
2013	13	0	5	3	8	0.0-0	0.0-0	0	1	1
2014	9	1	1	3	4	0.0-0	0.0-0	0	0	0
2015	11	0	5	3	8	0.0-0	0.0-0	0	0	0
2016	6	0	2	1	3	0.0-0	0.0-0	0	0	0
Career	39	1	13	10	23	0.0-0	0.0-0	0	1	1

- Returned a kick off 15 yards at Syracuse (10/15).
- Recovered a fumble on special teams vs. East Carolina (9/24).
- Had two tackles vs. Tennessee (9/10).
- Had two kickoff returns for 75 total yards including a 39-yard return in the Independence Bowl
 vs. Tulsa (12/26/15).
- Recorded a career-high five tackles vs. Furman (9/12/15).
- Returned a kickoff for a *career-long 82 yards* with two additional returns at Purdue (9/19/15).
- Had three kickoff returns for 58 yards with a long of 24 at Miami (10/17/15).
- Had a 41-yard kickoff return at Virginia (11/28/15).



		TAC	KLES				SACKS	PAS	SS DEF	ENSE
SEASON	GP	GS	UA	Α	TTL	TFL-YDS	NO-YDS	INT	BU	PD
2015	13	8	16	18	34	1.5-2	0.0-0	0	7	7
2016	6	6	15	15	30	0.5-1	0.0-0	2	2	4
Career	19	14	31	33	64	2.0-3	0.0-0	2	9	11

- Had two tackles and his second INT of the season at Syracuse (10/15).
- Tallied four tackles, a pass breakup and recovered a fumble at East Carolina (10/8).
- Ranks third on the team with 24 tackles (11 solo).
- Posted eight tackles and 0.5 TFL vs. East Carolina (9/24).
- Had four tackles vs. Boston College (9/17).
- Matched his career-high with seven tackles and had a pass breakup vs. Tennessee (9/10).
- Tallied his first career interception and had five tackles vs. Liberty (9/3).
- Made collegiate debut vs. Ohio State (9/7/15).
- Recorded first blocked kick and solo tackle at Purdue (9/19/15).
- Recovered a fumble and posted five tackles in his first collegiate start vs. Pittsburgh (10/3/15).
- Had a career-high seven tackles with 1.0 tackle for loss vs. NC State (10/9/15).
- Notched one tackle with three passes defended at Boston College (10/31/15).
- Posted six tackles, a half tackle for loss and two passes defended vs. North Carolina (11/21/15).
- Had one tackle and two passes defended in the Independence Bowl vs. Tulsa (12/26/15).



		1	TACKLES	;			SACKS	ENSE		
SEASON	GP	GS	UA	Α	TTL	TFL-YDS	NO-YDS	INT	BU	PD
2014	12	0	2	2	4	0.0-0	0.0-0	0	0	0
2015	6	0	1	0	1	0.0-0	0.0-0	0	0	0
2016	4	0	0	2	2	0.0-0	0.0-0	0	0	0
Career	22	0	3	4	7	0.0-0	0.0-0	0	0	0

- Assisted on a tackle vs. Tennessee (9/10)
- Recorded a tackle vs. NC State (10/9/15).
- Father, Myron, played football at Vrginia Tech.
- Cousin of former Hokie player Tyrel Wilson.
- Majoring in residential environments and design.



		1	TACKLE	S			SACKS	PASS DEFENSE			
SEASON	GP	GS	UA	Α	TTL	TFL-YDS	NO-YDS	INT	BU	PD	QBH
2013	11	0	1	2	3	0.0-0	0.0-0	0	0	0	0
2014	13	13	26	27	53	14.5-83	9.5-72	0	1	1	19
2015	13	13	18	21	39	9.5-38	4.5-18	0	3	3	6
2016	6	6	10	9	19	5.5-29	4.5-28	0	2	2	6
Career	43	32	55	59	114	29.5-150	18.5-118	0	6	6	31

- Nagurski Trophy Preseason Watch List
- Athlon Sports Preseason Second Team Defense
- Reese's Senior Bowl Watch List
- ACC Defensive Player of the Week (9/26)
- Leads the team and ranks eighth in the ACC in sacks (4.5).
- Tallied a pass breakup at North Carolina (10/8).
- Had 2.0 sacks, five total tackles and two QB hurries vs. East Carolina (9/24).
- Posted three tackles, a TFL and two QB hurries vs. Boston College (9/17).
- Had 1.5 sacks and a broke up a pass vs. Tennessee (9/10).
- Has made 28 straight starts, the longest streak on the team.
- Turned in four tackles, a QB hurry and a sack vs. Liberty (9/3).
- Had two tackles and a sack in the Independence Bowl vs. Tulsa (12/26/15).
- Posted a career-high nine tackles with 2.5 tackles for loss, 1.5 sacks and one pass defended vs. NC State (10/9/15).
- Tallied a career-high three sacks vs. North Carolina (10/4/14).
- Career-high 3.5 tackles for loss came vs. East Carolina (9/13/14)



			TACKLES	S			SACKS		PASS	DEFE	ISE
SEASON	NO-YDS	INT	BU	PD	QBH						
2016	6	0	5	9	14	2.5-6	0.0-0	0	0	0	3

- Had career-high four total tackles at Syracuse (10/15).
- Set a career-high with 2.0 TFL vs. East Carolina (9/24).
- Had two tackles and 0.5 TFL, the first of his career, vs. Boston College (9/17).
- Posted two tackles and a QB hurry in his Tech debut vs. Liberty (9/3).
- Spent last season redshirting.
- Listed as the No. 21 weakside defensive end in the nation and the No. 17 prospect in the state by Rivals.
- Ranked as the No. 231 prospect in the country, the No. 4 weakside defensive end in the country and the No. 12 player in his state by 247Sports.
- Was listed as the No. 46 defensive end in the country and the No. 8 defensive end in the East by Scout.
- Ranked as the No. 30 defensive end in the country, the No. 39 player in his region and the No. 13
 player in the state by ESPN Recruiting Nation.



			TACKLES	3			SACKS	I	PASS	DEFE	NSE
SEASON	GP	GS	UA	Α	TTL	TFL-YDS	NO-YDS	INT	BU	PD	QBH
2014	0	0	0	0	0	0	0	0	0	0	0
2015	12	1	4	8	12	2.5-9	1.0-5	0	0	0	0
2016	6	6	9	10	19	4.0-5	0.0-0	0	0	0	2
Career	18	7	13	18	31	6.5-14	1.0-5	0	0	0	2

- Tallied a career-high six total tackles, 1.5 TFL and blocked a FG attempt at Syracuse (10/15).
- Posted a *career-high 2.0 TFL* at North Carolina (10/8).
- Had two tackles and 0.5 TFL vs. Boston College (9/17).
- Recorded four tackles and two QB hurries vs. Liberty (9/3).
- Career-high three tackles and first career sack came in the Independence Bowl vs. Tulsa (12/26/15).
- Made two tackles vs. Ohio State (9/7/15) and Furman (9/12/15).
- Blocked a kick versus Pittsburgh (10/3/15).
- Had two tackles with 0.5 tackles for loss at Miami (10/17/15).
- Collected two tackles with 1.0 tackles for loss and a forced fumble vs. North Carolina (11/21/15).
- Made first collegiate start at Virginia (11/28/15).
- His older brother, Anthony, was a starting center for Virginia's football team



			TACKLE	S			SACKS		PASS [DEFEN	SE
SEASON	TFL-YDS	NO-YDS	INT	BU	PD	QBH					
2014	13	0	3	2	5	0.0-0	0.0-0	0	0	0	0
2015	11	0	0	4	4	0.0-0	0.0-0	0	0	0	0
2016	5	0	1	0	1	1.0-3	0.0-0	0	0	0	0
Career	29	0	4	6	10	1.0-3	0.0-0	0	0	0	0

- Recorded his first career TFL vs. East Carolina (9/24).
- Appeared in 11 games as a redshirt sophomore.
- Recorded first tackle of the season vs. Furman (9/12/15).
- Tied a career high two tackles vs. NC State (10/9/15).
- Made one tackle vs. Duke (10/24/15).



			TACKLE	S			SACKS	PAS	S DEF	ENSE
SEASON	GP	GS	UA	TFL-YDS	NO-YDS	INT	BU	PD		
2015	13	2	20	10	30	4.0-17	0.0-0	0	1	1
2016	6	6	12	12	24	2.5-7	0.0-0	1	3	4
Career	19	8	32	22	54	6.5-24	0.0-0	1	4	5

- Ranked second on the team with nine total tackles and has a pass breakup at Syracuse (10/15).
- Tallied two tackles and a TFL at North Carolina (10/8).
- Had three total tackles and a QB hurry vs. East Carolina (9/24).
- Turned in four tackles and 0.5 TFL vs. Boston College (9/17)
- Had a TFL and his first career interception vs. Tennessee (9/10).
- Matched the team-lead with two pass breakups vs. Liberty (9/3).
- Had two tackles and recovered a fumble in his collegiate debut vs. Ohio State (9/7/15),
- Collected four tackles with 1.0 tackle for loss and one fumble recovery at East Carolina (9/26/15).
- Had a *career-best 2.0 tackles for loss* vs. NC State (10/9/15).
- Broke up and defended one pass each with two tackles at Miami (10/17/15).
- Had eight tackles and a TFL vs. Duke (10/24/15).
- Made a career-high nine tackles in the Independence Bowl vs. Tulsa (12/26/15).



		T/		SACKS	PAS	S DEFI	ENSE			
SEASON	GP	GS	UA	Α	TTL	TFL-YDS	NO-YDS	INT	BU	PD
2014	6	0	1	2	3	0.0-0	0.0-0	0	0	0
2015	13	5	16	13	29	0.5-1	0.0-0	0	2	2
2016	6	0	3	5	8	1.5-4	0.5-1	0	0	0
Career	25	5	20	20	40	2.0-5	0.5-1	0	2	2

- Posted 0.5 sacks, 1.5 TFL and four total tackles vs. East Carolina (9/24).
- Had two tackles vs. Tennessee (9/10).
- Credited with an assisted tackle vs. Liberty (9/3).
- Started and had seven tackles in the Independence Bowl vs. Tulsa (12/26/15).
- Recovered a fumble against Ohio State (9/7/15).
- Tallied three tackles in his first collegiate start at Boston College (10/31/15).
- Collected four tackles and a pass defended after starting at Georgia Tech (11/12/15).
- Recorded a career-high eight tackles and one fumble recovery vs. North Carolina (11/21/15).
- Was in on his first-career tackle for loss at Virginia (11/28/15).



		1	TACKLI	ES			SACKS	PAS	S DEFE	NSE
SEASON	GP	GS	UA	Α	TTL	TFL-YDS	NO-YDS	INT	BU	PD
2014	12	4	27	27	54	4.0-11	2.0-8	0	0	0
2015	11	11	41	32	73	11.5-49	4.0-39	1	3	4
2016	6	6	26	31	57	3.0-11	1.0-5	1	2	3
Career	29	21	94	90	184	18.5-71	7.0-52	2	5	7

- Pro Football Focus National Team of the Week (10/11)
- Leads the team and is tied for third in the ACC with 57 total tackles.
- His 9.5 tackles per game is tied for third in the ACC.
- Tallied eight tackles and a pass breakup at Syracuse (10/15).
- Had a team-high 12 tackles, 1.5 TFL, 0.5 sacks and an INT at North Carolina (10/8).
- Racked up eight tackles and a half sack vs. East Carolina (9/24).
- Posted seven tackles and his fourth-career fumble recovery vs. Boston College (9/17).
- Had a career-high 15 tackles with a TFL vs. Tennessee (9/10).
- Has posted seven or more tackles in eight-consecutive games.
- Shared the team-high with seven tackles vs. Liberty (9/3).
- Had seven tackles, 1.5 tackles for loss, a sack and a pass defended in the Independence Bowl vs. Tulsa (12/26/15).
- Had a season-high of 12 tackles, tying a career-high 2.5 tackles for loss at Georgia Tech (11/12/15).
- Career-high two sacks came at Wake Forest (11/22/14).



		TAC	KLES				SACKS	PAS	S DEFE	NSE
SEASON	GP	GS	UA	Α	TTL	TFL-YDS	NO-YDS	INT	BU	PD
2014	2	0	1	1	2	0.0-0	0.0-0	0	0	0
2015	4	2	7	6	13	3.5-11	1.0-8	1	0	1
2016	6	0	1	3	4	0.0-0	0.0-0	0	0	0
Career	12	2	9	10	19	3.5-11	1.0-8	1	0	1

- Was in on two tackles vs. Tennessee (9/10).
- Posted two tackles vs. Liberty (9/3).
- Collected two tackles vs. Furman (9/12/15).
- Made one tackle, defended one pass and recorded his first-career interception at Purdue (9/19/15).
- Set career-highs with 10 tackles and 3.5 tackles for loss at East Carolina (9/26/15).




		TAC		SACKS	PAS	S DEFE	NSE			
SEASON	GP	GS	UA	Α	TTL	TFL-YDS	NO-YDS	INT	BU	PD
2015	13	2	6	5	11	2.5-7	0.0-0	0	0	0
2016	6	6	21	23	44	9.0-34	2.5-14	0	1	1
Career	19	8	27	28	55	11.5-41	2.5-14	0	1	1

- Leads the team and ranks 5th in the ACC with 9.0 TFLs.
- Led the team and set a *career-high with 16 total tackles* with 1.5 TFL at Syracuse (10/15).
- Posted seven tackles, 1.5 TFL, a sack and a pass breakup at North Carolina (10/8).
- Had nine tackles and a career-high 1.5 sacks vs. East Carolina (9/24).
- Had seven tackles and matched his career-high with 2.5 TFL vs. Boston College (9/17).
- Recorded two tackles and 0.5 tackles for loss vs. Tennessee (9/10).
- Recovered a fumble, had three tackles and a TFL vs. Liberty (9/3).
- Collegiate debut came vs. Ohio State (9/7/15).
- Had five tackles and 2.5 tackles for loss in the Independence Bowl vs. Tulsa (12/26/15).
- Recorded first collegiate tackle at Purdue (9/19/15).
- Made first collegiate start at Georgia Tech (11/12/15).



		TAC	CKLES		SACKS	PAS	S DEFE	NSE		
SEASON	GP	GS	UA	Α	TTL	TFL-YDS	NO-YDS	INT	BU	PD
2015	12	8	37	18	55	0.5-1	0.0-0	4	6	10
2016	5	0	8	5	13	1.0-1	0.0-0	1	2	3
Career	17	8	1.5-2	0.0-0	5	8	13			

- Tallied three total tackles, a pass defended and recovered a blocked FG vs. East Carolina (9/24).
- Had four tackles, two passes defended and his first interception of the season vs. Boston College (9/17)
- Posted two tackles in his first appearance of the season vs. Tennessee (9/10).
- Had a career-high nine tackles including 0.5 TFL vs. Duke (10/24/15).
- Picked off a pass and tallied a career-high three passes defended vs. Virginia (11/28/15).



		1	ACKLES				SACKS	I	PASS	DEFE	NSE
SEASON	GP	GS	UA	Α	TTL	TFL-YDS	NO-YDS	INT	BU	PD	QBH
2013	13	0	4	4	8	0.0-0	0.0-0	0	0	0	4
2014	12	2	1	6	7	1.0-1	0.5-1	0	0	0	2
2015	13	5	16	12	28	8.0-31	3.0-22	0	0	0	1
2016	6	6	12	7	19	5.0-14	1.5-5	0	0	0	2
Career	44	13	33	29	62	14.0-46	5.0-28	0	0	0	9

- Had five tackles, 2.0 TFL and a sack at Syracuse (10/15).
- Racked up three tackles, a half sack and a nine-yard fumble recovery at North Carolina (10/8).
- Posted a TFL vs. East Carolina (9/24).
- Had two tackles, including a TFL, vs. Boston College (9/17).
- Had three total tackles and 0.5 TFL vs. Tennessee (9/10).
- Matched his career-high with five total tackles vs. Liberty (9/3).
- Made three tackles with his first career sack at Purdue (9/19/15).
 Set a career-high with 2.5 tackles for loss vs. Furman (9/12/15).
- Recorded five tackles with 1.0 tackle for loss at Georgia Tech (11/12/15).
- Made four tackles with 1.5 tackles for loss and his third sack of the season vs. NC State (10/9/15).
- Forced a fumble with four tackles at Miami (10/17/15).
- Recovered a fumble vs. North Carolina (11/21/15).



		T.	ACKLES				SACKS		PASS	DEFEN	ISE
SEASON	GP	GS	UA	Α	TTL	TFL-YDS	NO-YDS	INT	BU	PD	QBH
2014	11	0	1	8	9	1.0-5	0.0-0	0	0	0	0
2015	0	0	0	0	0	0	0	0	0	0	0
2016	6	0	5	7	12	3.0-7	0.0-0	0	3	3	2
Career	17	0	6	15	21	4.0-12	0.0-0	0	3	3	2

- Had a career-high four tackles and a pass breakup at Syracuse (10/15).
- Posted three tackles and had a personal-best 2.5 TFL vs. East Carolina (9/24).
- Had three tackles, 0.5 TFL and his first-career pass breakup vs. Boston College (9/17).
- Tallied his first tackle of the season vs. Tennessee (9/10).
- Appeared in the season-opener vs. Liberty (9/3) and registered a QB hurry.
- Redshirted last season
- Played in 11 games as a true freshman.



		TA	CKLES				SACKS	F	PASS	DEFE	NSE
SEASON	GP	GS	UA	Α	TTL	TFL-YDS	NO-YDS	INT	BU	PD	QBH
2013	13	0	7	7	14	7.0-23	2.0-9	0	0	0	4
2014	13	10	15	19	34	9.5-46	4.5-31	0	0	0	10
2015	13	0	5	3	8	1.5-2	0.0-0	0	1	1	0
2016	6	6	6	4	10	2.0-4	0.5-1	0	1	1	1
Career	45	16	33	33	66	20.0-75	7.0-41	0	2	2	15

- Had 0.5 TFL and a pass breakup at North Carolina (10/8).
- Had two tackles, including a TFL, vs. East Carolina (9/24).
- Tallied two tackles, vs. Boston College (9/17).
- Had a half sack and four total tackles vs. Tennessee (9/10).
- Collected three total tackles, including two solo stops, vs. Liberty (9/3).
- Logged one pass breakup and defended a pass vs. Furman (9/12/15).
- Recorded a season-high three tackles with 1.0 tackle for loss at Georgia Tech (11/12/15).
- Registered a career-high two sacks at Wake Forest (11/22/14).
- Last matched his career-high of five tackles vs. Virginia (11/28/15)



TACKLES				SACKS	I	PASS	DEFEN	ISE			
SEASON	GP	GS	UA	Α	TTL	TFL-YDS	NO-YDS	INT	BU	PD	QBH
2016	6	0	3	6	9	2.5-6	0.0-0	0	0	0	1

- Tallied two tackles, 0.5 TFL and a QB hurry at North Carolina (10/8).
- Had two tackles, 0.5 TFL and blocked a 26-yard FG attempt vs. East Carolina (9/24).
- Registered his first-career TFL and finished with 1.5 vs. Tennessee (9/10).
- Made his Tech debut vs. Liberty (9/3).
- Spent last season redshirting.
- Now weighs 328 pounds after dropping a significant amount of weight in the offseason.
- Ranked as the No. 19 overall player in the country, the No. 4 defensive tackle in the country, the No. 2 player in his region and the No. 2 player in the state by ESPN Recruiting Nation.
- Rated as the No. 39 overall player in the country by PrepStar.
- Listed as the No. 174 player nationally, the No. 17 defensive tackle in the country and the No. 10 prospect in Virginia by Rivals.

GAME ONE

VIRGINIA TECH 36

LANE STADIUM • BLACKSBURG, VA. • SEPT. 3, 2016 • ATT: 62,234

Virginia Tech quarterback Jerod Evans threw for 221 yards and four touchdowns to lead the Hokies to a 36-13 season-opening victory over Liberty on Saturday, handing head coach Justin Fuente his first victory.

Fuente, who spent the previous four seasons at Memphis, took over in January for Frank Beamer, who retired after 29 years as Tech's head coach.

Evans, a junior-college transfer from Texas who enrolled this past January, completed 20 of 32 passes. The Hokies trailed 13-10 in the second quarter before Evans threw touchdown passes to Isaiah Ford and Bucky Hodges on the Hokies' last two possessions of the first half.

Ford caught 11 passes for 117 yards and Hodges caught two touchdown passes. Joey Slye hit two field goals of 34 yards.

Liberty amassed just 160 yards of offense, scoring all of its points off of Tech turnovers. The Hokies lost four fumbles - their only blemishes on the day. **BIGGEST PLAYS**

- Tech trailed 13-10 in the second guarter and faced a fourth-and-1 from the Liberty 43. Fuente elected to go for it and Evans went 37 yards on a keeper to the Liberty 6. Two plays later, Evans hit Ford for the go-ahead 5-yard touchdown pass.
- Evans and Hodges connected on a third-down conversion toward the end of the first half. Tech faced third-and-10 from the Liberty 41 and Evans hit Hodges for a 20-yard gain to the Liberty 21. Four plays later, Evans found Hodges for an 18-yard TD that gave the Hokies a 24-13 lead with 24 seconds left in the first half.
- Terrell Edmunds had an interception and He and Johnathan Galante tackled a Liberty punt returner in the end zone for a safety. On the ensuing possession, Evans found Hodges for a 20-yard touchdown play.

FUENTE ON HIS FIRST GAME

- "The atmosphere here is fantastic. It's what college football is all about. People at Virginia Tech take a lot of pride in the game-day atmosphere, and they should. It was incredible
- "My thought process coming into the game was how would our kids handle this? How do they respond when things don't go well. There were some times when things were kind of ugly looking, but I liked the way our kids dug in there and plowed away. The atmosphere was fantastic and I'm please with the way the kids responded to adversity."

IMPORTANT NOTES

- Fuente became the first Tech coach to win his debut since Jerry Claiborne opened his tenure with a victory over William & Mary in 1961.
- Ford's 117 yards receiving marked the fourth straight game in which he has recorded more than 100 yards receiving - a school record.
- Ford has caught at least two passes in 27 straight games, tying a school record for consecutive games with at least one reception (Ernest Wilford, 2002-03).
- Ford's touchdown reception marked the 18th of his career, tying him for second place on Tech's career touchdown receptions list with Jarrett Boykin (2008-11), Ricky Scales (1972-74) and André Davis (1998-2001).

13

36

• Greg Stroman's two interceptions gave him four for his career.

SCORING Liberty 6 0 0 Virginia Tech 17 9 3

VT (10:50 - 1st) Phillips 23 pass from Evans (Slye kick)

LU (2:47 - 1st) Macon 2 run (Robert kick failed)

Slye 34 FG VT (14:15 - 2nd)

LU (12:40 - 2nd) -Jalloh 71 fumble return (Robert kick) VT (3:31 - 2nd) Ford 5 pass from Evans (Slye kick) VT (:24 - 2nd) Hodges 18 pass from Evans (Slye kick)

VT (12:50 - 3rd) Team safety

Hodges 20 pass from Evans (Slye kick) VT (10:10 - 3rd)

VT (8:46 - 4th) Slye 34 FG

TEAM STATS $\mathbf{H}\mathbf{U}$ First downs 24 11 Rushing yds. 48-206 35-90 Passing yds. 252 70 Return yds. 0 Passes 25-41-0 9-27-3 Punts-avg. 5-39.0 8-40.0 Fumbles-lost 5-4 1-1 Penalties-yds. 4-33 13-75 Time of poss. 33:42 26:18

INDIVIDUAL STATS

Rushing - VT: Evans 5-46, McMillian 13-39, McClease 8-27, Carroll 2-24, Rogers 7-23, McKenzie 4-22, Phillips 5-14, Motley 1-5, Hodges 1-4, Murphy 1-3, Team 1 (-11); LU: Mosley 9-47, Macon 12-34, Masha 9-13, Hickson 3-9, Calvert 1-1, Team 1 (-14).

Passing - VT: Evans 20-32-0 221, Motley 5-9-0 31; LU: Masha 9-25-2 70, Calvert 0-2-1 0. Receiving - VT: Ford 11-117, Phillips 5-53, Hodges 3-42, McKenzie 2-11, Carroll 2-9, Murphy 1-12, Wilson 1-8; LU: Farrow 2-24, Parker 2-15, King 2-7, Shells 1-15, Couamin 1-6, Smith 1-3.

GAME TWO VIRGINIA TECH

17 TENNESSEE

45

BRISTOL MOTOR SPEEDWAY - BRISTOL, TENN. - SEPT. 10, 2016 - ATT: 156,990

Virginia Tech got off to a great start in its game against the No. 17 Tennessee Volunteers, but turnovers and penalties turned out to be its undoing, as the Hokies fell to the Volunteers 45-24 on Saturday night at Bristol Motor Speedway.

The long-anticipated event drew a crowd of 156,990 fans and broke college football's single-game attendance record, surpassing the 115,109 fans who witnessed Michigan and Notre Dame at Michigan Stadium in 2013.

Tennessee quarterback Josh Dobbs threw three touchdown passes and rushed for two more, as the Volunteers rallied from a 14-0 deficit to knock off the Hokies in the first regular-season meeting between the two teams since 1937.

Virginia Tech (1-1) jumped out to a 14-0 lead in the first quarter on a 7-yard touchdown pass from quarterback Jerod Evans to Sam Rogers and a 69-yard touchdown run by tailback Travon McMillian. But an Evans fumble led to a 5-yard touchdown pass from Dobbs to Jauan Jennings early in the second quarter and that started a Volunteers' string of 31 unanswered points.

Dobbs completed 10 of 19 for 91 yards, with three touchdowns and an interception. He also ran for 106 yards.

McMillian paced the Hokies with 127 yards rushing and the score. Evans completed 20 of 28 for 208 yards and a touchdown.

- Virginia Tech out-gained Tennessee (400-330), ran more plays (73-65) and had the time of possession advantage (31:44-28:16).
- Tech turned the ball over five times in the game and Tennessee scored 21 points off those turnovers. All five were fumbles. The Hokies have now lost nine fumbles
- The momentum of the game changed when a poor snap from center Kyle Chung threw off the timing of a handoff between Evans and C.J. Carroll early in the second quarter. Tennessee recovered at the Tech 5 and scored on the next play.
- The Hokies cut the Tennessee lead to 31-17 on a field goal by Joey Siye late in the third quarter, but three of their next four possessions ended in fumbles.
- The Hokies were penalized eight times for 101 yards.
- McMillian's touchdown run marked the longest run of his career. His 100-yard performance marked the fourth of his career.
- Shai McKenzie's 2-yard touchdown run in the fourth quarter marked the fourth of his career and his first since Sept. 27, 2014 against Western Michigan.

FUENTE QUOTES

"Well, obviously (the turnovers) reared its head in huge ways the first two ball games. We've got to do a better job. We've obviously got to do a better job either teaching or understanding or emphasizing ball security. We're inadequate to say the least right now. We'll look at it and come up with a plan, but what we're doing, what we've done in the past, hasn't been an issue. Obviously, we need to change or modify it in order to give ourselves a chance."

"At times, we lacked discipline out there, which is very disappointing. That falls on me.".

SCORING		1	2	3	4		F
Virginia Tech		14	0	3	7	-	24
Tennessee		0	24	7	14	-	45
VT (4:32 - 1st)	-	Rogers 7	pass fro	m Evar	ns (Slye	e kicl	k)
VT (2:48 - 1st)	-	McMillian	69 run	(Slye ki	ck)		
UT (14:43 - 2nd)	-	Jennings 5	5 pass f	rom Do	bbs (N	1edle	y kick)
UT (9:42 - 2nd)	-	Malone 38	B pass f	rom Do	bbs (N	1edle	y kick)
UT (5:30 - 2nd)	-	Medley 34	1 FG				
UT (:39 - 2nd)	-	Dobbs 5 r	un (Me	dley kic	k)		
UT (7:04 - 3rd)	-	Kamara 2	3 pass f	rom Do	obbs (N	/ledle	y kick)
VT (3:41 - 3rd)	-	Slye 34 F	G				
UT (6:45 - 4th)	-	Dobbs 27	run (M	edley ki	ck)		
UT (6:32 - 4th)	-	Kelly 4 rur	n (Medle	y kick)			
VT (3:28 - 4th)	-	McKenzie	2 run (8	Slye kic	k)		
TEAM STATS		VT		UT			
First downs		21		16			
Rushing yds.		45-186	4	6-239			
Passing yds.		208		91			
Return yds.		104		16			
Passes		20-28-0	10	0-19-1			
Punts-avg.		5-34.4		6-42.5			
Fumbles-lost		5-5		2-0			
Penalties-yds.		8-95		6-60			

Time of poss. **INDIVIDUAL STATS**

Rushing - VT: McMillian 13-127, Hodges 4-22, McKenzie 5-21, Rogers 4-20, Evans 16-18, Carroll 1 (-1), Team 1 (-21); UT: Dobbs 14-106, Hurd 22-99, Fils-Aime 4-19, Kamara 3-9, Byrd 1-5, Kelly 1-4, Dowdy 1 (-3).

28:16

Passing - VT: Evans 20-28-0 208; UT: Dobbs 10-19-1 91.

31:44

Receiving — VT: Phillips 7-77, Ford 5-51, Rogers 3-47, Hodges 3-13, McKenzie 1-17, McMillian 1-3; UT: Kamara 3-25, Malone 2-46, Jennings 2-7, Croom 1-9, Smith 1-3, Hurd 1-1



GAME THREE

49

DLLEGE O

LANE STADIUM • BLACKSBURG, VA. • SEPT. 17, 2016 • ATT: 60,054

Virginia Tech quarterback Jerod Evans tied a school record with five touchdowns passes and the Hokies' defense recorded the team's first shutout since 2012, as the Hokies blanked Boston College 49-0 on Saturday in Tech's ACC opener.

Tech moved to 2-1 overall on the season and 1-0 in the ACC. The win marked the second consecutive for the Hokies over BC (1-2, 0-2 ACC) and the seventh in the past nine meetings. The shutout marked the first by Tech since it beat Bowling Green 37-0 in 2012. It marked the Hokies' first shutout of an ACC foe since 2011 when they won 38-0 at Virginia. The shutout marked Tech's first ACC shutout at home since it won 17-0 over UVA in 2006.

Virginia Tech's defense put forth a dominating effort, holding the Eagles to 124 yards. The Hokies forced a three-and-out on 10 BC possessions.

Evans' five scoring tosses tied the mark held by former quarterback Bryan Randall, who threw five touchdown passes in Tech's 50-42 triple overtime loss at Syracuse in 2002. Offensively, the Hokies amassed 476 yards, including 223 on the ground. Marshawn Williams, playing in his first game since tearing his ACL in 2014, led the way with 81 yards.

Evans threw a 15-yard scoring pass to Travon McMillian on the Hokies' second possession to open the scoring and then added touchdown passes of 8 and 30 yards to Isaiah Ford. The latter came with 1:42 left in the first half and gave the Hokies a 21-0 lead, which they took into the locker room.

DIG DI AVE

- Greg Stroman's 29-yard punt return set up Ford's 30-yard touchdown reception. It
 marked Stroman's longest punt return of the season and the seventh of his career
 of 20 yards or more
- Bucky Hodges hauled in two 17-yard receptions on the same possession in the second quarter and that led to the 8-yard touchdown pass to Ford.
- Evans' 36-yard pass to Cam Phillips on the Hokies' first possession of the second half led to the 7-yard touchdown pass from Evans to Cunningham.
- Leading 28-0 and facing a fourth-and-1 from the BC 20, Tech went for it and Evans gained 12 yards on a keeper leading to his TD pass to Sam Rogers for a 35-0 lead.
- Evans' 47-yard pass to Ford on Tech's final possession of the third quarter led to McMillian's 7-yard touchdown run and gave the Hokies a 42-0 lead.

FUENTE QUOTES

"I don't pay too much attention to (Evans') numbers. I pay more attention to the grade sheet in terms of our decisions on a play-by-play basis. He certainly made some good plays out there and missed a few. I will say this, the last three weeks, he has approached it with a great mindset. It is obviously important for him to play well. You can see that by his preparation. He is a good listener and tries to do what we ask him to do and sometimes he does it on a consistent basis."

"If we eliminate mistakes and stay healthy and do a great job of preparing and doing the things that good teams do, then we'll have that opportunity. My caution to our kids is that you have to do this every day. Do we have a chance to play well on Saturdays regardless of the opponent? Absolutely. That doesn't mean we'll win every game. But it's up to us to give ourselves that opportunity and we gave ourselves that opportunity this week, and in turn, we got some good results."

_	_	_	_	 	_	

Jookiii			_	•			
Boston College		0	0	0	0	-	0
Virginia Tech		14	7	21	7	-	49
VT (9:17 - 1st)	-	McMillian 1	5 pas	s from E	vans (Slye	kick)
VT (1:15 - 1st)	-	Ford 8 pass from Evans (Slye kick)					
VT (1:42 - 2nd)	-	Ford 30 pass from Evans (Slye kick)					
VT (11:42 - 3rd)	-	Cunningham 7 pass from Evans (Slye kick)					
VT (7:15 - 3rd)	-	Rogers 4 p	ass fro	om Evar	s (Sly	e kicl	()
VT (2:25 - 3rd)	-	McMillian 7	' run (S	Slye kick	()		

VT (10:33 - 4th)	Motley 26	run (Slye kick)
TEAM STATS	VT	LU
First downs	25	6
Rushing yds.	50-223	28-44
Passing yds.	253	80
Return yds.	105	46
Passes	16-27-1	9-29-1
Punts-avg.	6-36.7	13-41.3
Fumbles-lost	0-0	1-1
Penalties-yds.	7-55	12-93
Time of poss.	35:15	24:45

INDIVIDUAL STATS

Rushing — VT: Williams 15-81, Evans 9-48, Motley 2-37, McMillian 12-36, Rogers 3-15, Reid 3-11, Click 2-1, Team 2 (-3), McKenzie 2 (-3); BC: Jones 5-17, Towles 5-17, Rouse 2-8, Wade 2-4, Hilliman 10-2, Walker 1-0, Willis 3 (-4).

Passing — VT: Evans 16-23-1 253, Motley 0-3-0 0, Click 0-1-0 0; BC: Towles 9-28-1 80, Wade 0-1-0 0.

Receiving — VT: Ford 4-91, Hodges 4-48, Phillips 2-53, Carroll 2-39, McMillian 2-11, Cunningham 1-7, Rogers 1-4; BC: Sweeney 2-30, Garrison 2-14, Smith 2-14, Walker 1-13, Callinan 1-5. Jones 1-4.



GAME FOUR

EAST CAROLINA VIRGINIA TECH

5/

LANE STADIUM • BLACKSBURG, VA. • SEPT. 24, 2016 • ATT: 63,712

Virginia Tech quarterback Jerod Evans threw three touchdown passes and ran for a score, and the Hokies made three big plays on special teams, as they scuttled the East Carolina Pirates 54-17 in a non-conference game Saturday afternoon.

The Hokies (3-1) scored on their final five possessions of the first half, including all four of their second-quarter possessions. They jumped out to a 38-0 halftime lead, overwhelming East Carolina (2-2) and snapping a two-game losing streak to the Pirates

Evans completed 13 of 20 passes for a career-high 282 yards and rushed for a career-high 97 more. He entered the game having thrown an ACC-best 10 touchdown passes and has thrown just one interception on the season. He threw touchdown passes of 24 yards to Isaiah Ford, 13 yards to Travon McMillian and 45 yards to Cam Phillips.

Three of the big special teams plays came in the first half. Greg Stroman scored the Hokies' first touchdown on an 87-yard punt return in the first quarter, and a blocked field goal led to a touchdown pass from Evans to Ford. Phillips blocked a punt by East Carolina punter Worth Gregory in the second quarter, and the Hokies took advantage, scoring on a 13-yard pass from Evans to McMillian.

ECU quarterback Philip Nelson had 362 yards passing and two touchdown tosses to Jimmy Williams. The Pirates had 443 yards of offense, but committed the three special teams mistakes, fumbled once and were sacked six times..

OF NOTI

- Stroman's punt returned tied for the third-longest punt return in the modern era (post-1950) and the second career punt return for a touchdown.
- Stroman became just one of 10 Hokies since 1987 to score three or more touchdowns on defense or special teams in his career.
- Ford caught four passes for 117 yards and a TD. The touchdown reception marked the 21st of his career, leaving him one shy of Antonio Freeman's school record.
- Tech's two blocks marked the first time the Hokies had blocked two kicks in the same game since a win over Marshall on Sept. 21, 2013.
- The Hokies scored at least 49 points in back-to-back games for the first time since 1999 when they scored 58 against Rutgers and 62 against Syracuse.

FUENTE QUOTES

"I think our guys are learning how we want them to prepare. That doesn't guarantee that we'll jump out on everyone like that. I do think we have a good mindset and have a good plan. We've got intelligent players who can make adjustments when we need to. I see our team continuing to understand what we're shooting for, so to speak and how we want to play and how we want to prepare.'

"I think he's pretty good. He's been judicious with the ball and he's going to the right place most of the time. He had a couple of balls that I wish he had given us a little better chance to catch today, but he made some plays. He made a big play with his feet in the second half. He's been pretty efficient."

SCORING		- 1	2	3	4		F
East Carolina		0	0	14	3	-	17
Virginia Tech		14	24	9	7	-	54
VT (10:38 - 1st)	-	Stroman 8	37 punt	return (Slye ki	ck)	
VT (1:46 - 1st)	-	Williams 6	run (S	lye kick))		
VT (10:31 - 2nd)	-	Ford 24 p	ass fror	n Evans	(Slye	kick)	
VT (9:06 - 2nd)	-	McMillian	13 pas	s from E	vans (Slye	kick)
VT (4:40 - 2nd)	-	Slye 20 F	G				
VT (1:05 - 2nd)	-	Phillips 13	pass f	rom Eva	ns (SI	ye kid	ck)
ECU (14:49 - 3rd)	-	Williams 7	5 pass	from N	elson (Verit	y kick)
VT (4:51 - 3rd)	-	Team Safe	ety				
VT (4:27 - 3rd)	-	Evans 55	run (Sly	e kick)			
ECU (3:17 - 3rd)	-	Williams 7	0 pass	from N	elson (Verit	y kick)
VT (12:21 - 4th)	-	Motley 1 r	un (Slye	e kick)			
ECU (6:32 - 4th)	-	Verity 27 F	-G				
TEAM STATS		VT		ECU			
First downs		18		16			

TEAM STATS	VT	ECU
First downs	18	16
Rushing yds.	45-167	35-81
Passing yds.	295	362
Return yds.	156	57
Passes	15-23-0	17-34-0
Punts-avg.	6-45.3	6-38.3
Fumbles-lost	0-0	1-1
Penalties-yds.	4-28	5-43
Time of poss.	30:03	29:57

INDIVIDUAL STATS

Rushing — VT: Evans 10-97, Rogers 9-29, Motley 5-26, McKenzie 4-11, McMillian 9-10, Williams 3-8, Ford 1-1, Team 4 (-15); ECU: Scott 14-69, Summers 10-34, Anderson 2-5, Team 1 (-1), Nelson 7 (-11), Gregory 1 (-15).

Passing — VT: Evans 13-20-0 282, Motley 2-2-0 13, Ford 0-1-0 0; ECU: Nelson 17-34-0 362. Receiving — VT: Ford 4-117, Bradshaw 3-25, Hodges 2-47, Phillips 1-55, Cunningham 1-13, McMillian 1-13, Rogers 1-12, Deablo 1-8, Wilson 1-5; ECU: Jones 10-115, Williams 3-179, Johnson 2-44, Bishop 1-14, Scott 1-10.



KENAN MEMORIAL STADIUM - CHAPEL HILL, N.C. - OCT. 8, 2016 - ATT: 33,000

Playing in a downpour courtesy of Hurricane Matthew, Jerod Evans threw two touchdown passes and rushed for a score, and Virginia Tech's defense forced four turnovers, as the No. 25 Hokies rolled to a 34-3 victory over No. 17 North Carolina on Saturday in an ACC game played at Kenan Stadium.

The win marked Tech's first as a ranked team since 2014 when the Hokies beat Duke in Durham, North Carolina. Tech moved to 4-1 overall on the season, 2-0 in the ACC, and the Hokies also moved to 6-1 against the Tar Heels in games in Chapel Hill since they joined the ACC for the 2004-05 season.

North Carolina had its nine-game home winning streak snapped and fell to 4-2, 2-1 ACC. The Tar Heels failed to score a touchdown in a game for the first time since a 13-0 loss to NC State in Raleigh, North Carolina in 2011.

The four North Carolina turnovers led to 20 Virginia Tech points, and a dropped snap by North Carolina punter Tom Sheldon also led to a Tech touchdown.

North Carolina's first two turnovers led to field goals by Hokies' kicker Joey Slye. Arguably the biggest play in the game came on the Tar Heels' first possession of the second half when quarterback Mitch Trubisky fumbled, and Tech's Woody Baron recovered. That turnover led to a 22-yard touchdown pass from Evans to Sam Rogers that gave the Hokies a 20-3 lead.

Trubisky, who came into the game leading the nation in completion percentage (76.0) and ninth in passing yards per game (342.2), completed just 13 of 33 for 58 yards, with two interceptions.

Evans completed 7 of 17 for 75 yards. He also rushed for 49 yards on a careerhigh 21 carries. Tailback Travon McMillian rushed for 76 yards, as the Hokies amassed 189 of their 264 total yards on the ground.

BIG PLAYS

- Andrew Motuapuaka's second career INT led to the Hokies' final TD, which came on a 4-yard run by McMillian, his third of the season and the 10th of his career.
- Sheldon dropped a snap early in the third quarter, and Tech's Cam Phillips tackled him at the UNC 4. Tech later went for it on fourth down, and Evans scored on a 1-yard run – his second rushing touchdown of the season.
- Greg Stroman's third interception of the season came in the first quarter at the North Carolina 20 and led to a 35-yard field goal by Joey Slye for the Hokies' first score.
 The interception marked the fifth of Stroman's career.
- Slye's second FG also came about because of a North Carolina turnover. Tech's Brandon Facyson stripped Khris Francis of the ball, and the Hokies' Terrell Edmunds recovered at the North Carolina 39. That turnover led to a 28-yard field goal by Slye.
- Tech led 6-3 late in the first half before Evans found Bucky Hodges for a 28-yard gain to the North Carolina 1. That marked Hodges' first – and only – reception of the game and led to Evans' touchdown pass to Cunningham.

FUENTE QUOTE

"I'm awfully proud of our guys in all phases of the game to come in here and pull off the victory. Obviously, it wasn't perfect, but it was a great team effort. We beat a very talented, very well coached, very tough North Carolina team that we have a tremendous amount of respect for. The on thing I will say about the weather is at least you knew that it was going to be something like this leading up to it. I don't know if there is anything schematically that you can do, but at least emotionally we were prepared for whatever Mother Nature threw at us."

propared for imaterer methor ratare threat at de-							
SCORING		1	2	3	4		F
Virginia Tech		6	7	14	7	-	34
North Carolina		0	3	0	0	-	3
VT (0:22 - 1ct)	_	Sho 25 EC					

VT (9:33 - 1st) - Slye 35 FG VT (5:23 - 1st) - Slye 28 FG NC (10:59 - 2nd) - Weiler 28 FG

VT (1:50 - 2nd) - Cunningham 1 pass from Evans (Slye kick)
VT (12:43 - 3rd) - Rogers 22 pass from Evans (Slye kick)

VT (10:13 - 3rd) - Rogers 22 pass from Evar VT (10:13 - 3rd) - Evans 1 run (Slye kick) VT (6:13 - 4th) - McMillian 7 run (Slye kick)

(0		
TEAM STATS	VT	NC
First downs	18	8
Rushing yds.	66-189	29-73
Passing yds.	75	58
Return yds.	25	39
Passes	7-17-0	13-33-2
Punts-avg.	5-37.6	6-45.7
Fumbles-lost	7-2	3-2
Penalties-yds.	5-29	8-49
Time of poss.	39:59	20:01

INDIVIDUAL STATS

Rushing — VT: McMillian 17-76, Evans 21-49, Williams 10-30, McKenzie 5-25, Phillips 4-22, Carroll 1-10, Rogers 1-1, Ludwig 1-(-11), Team 6 (-13); NC: Logan 14-67, Francis 3-26, Brown 3-0, Trubisky 8-(-2), Sheldon 1-(18).

Passing — VT: Evans 7-17-0 75; NC: Trubisky 13-33-2 58.

Receiving — VT: Phillips 2-20, McMillian 2-4, Hodges 1-28, Rogers 1-22, Cunningham 1-1; NC: Logan 6-30, Hollins 2-8, Switzer 2-2, Howard 1-12, Proehl 1-7, Bargas 1-(-1).



GAME SIX 17 VIRGINIA TECH 17

SYRACUSE 31

CARRIER DOME - SYRACUSE, N.Y. - OCT. 15, 2016 - ATT: 33,838

Virginia Tech quarterback Jerod Evans threw for a career-best 307 yards, but it wasn't enough as the No. 17 Hokies fell 31-17 to Syracuse in an ACC game.

With the loss, the Hokies fell to 4-2 overall, 2-1 in the ACC. Tech is now 2-7 at the Carrier Dome. Syracuse moved to 3-4 overall, 1-2 in the ACC.

"First of all, congratulations to Coach [Dino] Babers and his kids," Virginia Tech coach Justin Fuente said. "They played really, really well today. They beat us in all three phases of the game. That falls on me, and we obviously didn't play as well as we should have. That's obviously my responsibility."

The Hokies trailed for much of the game, but tied it early in the fourth quarter on a 10-yard touchdown pass from Evans to receiver Bucky Hodges. The touchdown cut the lead to 17-15, but the Hokies went for two points and converted when Evans found Chris Cunningham for the two, tying the game at 17 with 13:53 remaining.

But Syracuse scored touchdowns on back-to-back possessions to seal the win. Quarterback Eric Dungey's 1-yard run with 7:56 remaining gave the Orangemen a 24-17 lead, and less than three minutes later, Deontae Strickland's 16-yard touchdown run pushed the lead to 31-17.

The game featured more than 1,000 yards of total offense. Unfortunately for the Hokies, Syracuse racked up 561 yards, with Dungey throwing for 311 yards and running for 106. He also threw for a touchdown and ran for one.

Evans completed 20 of 33, with two touchdown passes and one interception, as the Hokies finished with 468 total yards.

BIG PLAYS

- Virginia Tech appeared to cut the game to 14-10 following a 17-yard TD run by Jerod Evans on fourth-and-1 from the Syracuse 17. The officials, though, called a holding penalty on the play, negating the TD, and Slye missed a 45-yard FGA.
- Tech's impressive drive to start the second half was highlighted by a 21-yard pass from Evans to receiver Cam Phillips that gave the Hokies a first down at the Syracuse 12. On the next play, Evans found Ford for the score.
- Evans threw a ball short of Hodges on the first play of the fourth quarter, but Hodges adjusted on it and came up with it for a 27-yard gain to the Syracuse 25. That ultimately led to Evans' 10-yard touchdown pass to Hodges.
- On Syracuse's next drive, it marched into Tech territory and faced a fourth-and-2 from the Tech 37. The Orangemen went for it, and Dungey found Ervin Phillips for a 5-yard gain that gave them the first down. Syracuse went on to score what would be the winning touchdown moments later on Dungey's 1-yard run with 7:56 left.
- Evans tied his career high for completions and set a career high for attempts.
- Ford recorded his 22nd career touchdown reception when he hauled in the 12yard score from Evans. With that reception, he tied former Tech receiver Antonio Freeman for the school record in career touchdown receptions.
- Hodges' touchdown reception marked the 16th of his career. He is now tied for sixth on the all-time list with former receiver Josh Morgan (2004-07).
- Right tackle Jonathan McLaughlin started his 41st career game.
- Defensive end Ken Ekanem started his 32nd consecutive game the longest such streak on the squad.

SCORING	1	2	3	4		F
Virginia Tech	3	0	6	8	-	17
Syracuse	7	10	0	14	-	31
SYR (13:11 - 1st) -	Philips 58	pass fro	om Dur	ngey (N	/lurpl	ny kick)
VT (6:13 - 1st) -	Slye 36 F	Ġ				

SYR (14:49 - 2nd) - Estime 84 pass from Strickland (Murphy kick)

SYR (:04 - 2nd) - Murphy 51 FG

VT (11:19 - 3rd) - Ford 12 pass from Evans (Slye kick blocked)

VT (13:53 - 4th) - Hodges 10 pass from Evans (Cunningham from Evans)

SYR (7:56 - 4th) - Dungey 1 run (Murphy kick)

SYR (5:23 - 4th) - Strickland 16 run (Murphy kick)
TEAM STATS

VT SYR

TEAM STATS	VT	SYR
First downs	21	32
Rushing yds.	39-161	45-156
Passing yds.	307	405
Return yds.	118	41
Passes	20-33-1	30-55-1
Punts-avg.	5-41.6	3-48.7
Fumbles-lost	1-1	1-0
Penalties-yds.	7-53	8-55
Time of poss.	26:35	33:25

INDIVIDUAL STATS

Rushing — VT: Evans 11-61, McMillian 9-39, Williams 5-23, Rogers 8-21, Phillips 2-9, Hodges 1-6, Carroll 3-2; SYR: Dungey 24-106, Strickland 16-69, Neal 2-0, Team 2-(-9), Philips 1-(-10).

Passing — VT: Evans 20-33-1 307; SYR: Dungey 28-53-1 311, Strickland 1-1-0 84, Philips 1-1-0 10.

Receiving — VT: Ford 8-83, Hodges 5-79, Phillips 3-83, Carroll 2-33, Peoples 1-27, Williams 1-2; SYR: Phillips 11-139, Estime 8-131, Ishmael 6-81, Etta-Towa 5-54.

THE LAST TIME

		-		
ш		•	m	
ш	 _	/\	- 11/1	
ш	ш.	н	Ш١	711

LEAM	
Scored 90+ points	99, vs. Emory & Henry, 1919
Scored 80-89 points	86, vs. Roanoke College, 1905
Scored 70-79 points	77, vs. Akron, 1995
Scored 60-69 points	66, vs. Appalachian State, 2011
Scored 50-59 points	54, vs. East Carolina, 2016
Scored 40-49 points	49, vs. Boston College, 2016
Back-to-back 40+ games	vs. BC (49), vs. ECU (54), 2016
	(41), vs. CMU (45), vs. WF (52), 2010
Four straight 40+ gamesNCSU (41),	CMU (45), WF (52), Duke (44), 2010
Rushed for 500+ yards	500, at Pittsburgh, 1993
Rushed for 400-499 yards	444, vs. Marshall, 2009
Rushed for 300-399 yards	308, vs. Western Michigan, 2014
Rushed for 200-299 yards	223, vs. Boston College, 2016
Passed for 500+ yards	504, at Syracuse, 2002
Passed for 400-499 yards	408, at Wake Forest, 1972
Passed for 300-399 yards	307 at Syracuse, 2016
Passed for 200-299 yards	295, vs. East Carolina, 2016
Rushed/Passed for 200+ yards	vs. Boston College 2016
	223 rush, 253 pass
Had 600+ yards in total offense	605, vs. Wake Forest, 2010
Had 500-599 yards in total offense	598, vs. Tulsa, 2015
Scored on first offensive play	vs. Appalachian State, 2011
	David Wilson 20-yard run
Won on final offensive play	vs. Virginia, 2012
	Cody Journell 29 yd FG
Lost on final offensive play	North Carolina, 2015
Quinshad Davis	5-yd pass from Marquise Williams (OT)
Won in overtime	29-21, vs. Marshall, 2013
Lost in overtime	30-27 (OT), vs. North Carolina, 2015
Recorded a safety	vs. East Carolina, 2016
Recorded two defensive TDs	at Boston College, 2008
Zero punts in a game	vs. James Madison, 2010
Zero sacks allowed in a game	vs. East Carolina, 2016
Recorded a shutout	vs. Boston College, 2016
Held opp. to 0 yards or less rushing	-15, vs. Florida State, 2012
Blocked two kicks in a game	vs. East Carolina, 2016
Scored special teams TD	vs. East Carolina, 2016
Scored defensive & special teams TD	
Played an overtime game	vs. Duke [4 OT], 2015

INDIVIDUAL

	-
Rushed for 200+ yards	253, Darren Evans, vs. Maryland, 2008
Rushed for 150-199 yards	157, J.C. Coleman, vs. Cincinnati, 2014
Two players rushed for 100	yards NC State, 2010
(1	Darren Evans, 160 yds. & Tyrod Taylor, 121 yds.)
Three players rushed for 100	0 yards at South Carolina, 1974
Phil Rogers (120), Roscoe Coles (111) & George Heath (104)	
Had 40+ carries	42, Cyrus Lawrence, vs. Memphis St., 1981
Had 30-39 carries	33, Travon McMillian, at Boston College, 2015
Had 20-29 carries	21, Travon McMillian, North Carolina, 2015
Had two players with 20+ c	arries Logan Thomas (23) &
	Trey Edmunds (22) vs. Marshall, 2013
Rushed for 6 TDs	Tommy Francisco, vs. VMI, 1966
Rushed for 5 TDs	Lee Suggs, at UCF, 2000
Rushed for 4 TDs	Trey Edmunds, at Miami, 2013
Rushed for 3 TDs	David Wilson, vs. Appalachian State, 2011
Rushed for 2 TDs	Travon McMillian, vs. Tulsa, 2015
Passed for 500+ yards	504, Bryan Randall, at Syracuse, 2002
Passed for 300-499 yards	344, Michael Brewer, vs. Tulsa, 2015
Passed for 200-299 yards	295, Jerod Evans, vs. East Carolina, 2016
Two QBs each pass for 100	+ yards vs. Appalachian State, 2011
•	(Logan Thomas, 149 yds. & Mark Leal, 113 yds.)

Passed for 5 TDs	Jerod Evans, vs Boston College, 2016
Passed for 4 TDs	Jerod Evans, vs. Liberty, 2016
Passed for 3 TDs	Jerod Evans, vs. East Carolina, 2016
Passed for 2 TDs	Jerod Evans, at Syracuse, 2016
Two QBs with 2 TD passes a	
11.150	vs. Appalachian State, 2011
Had 50+ pass attempts	56, Michael Brewer, vs. East Carolina, 2014
Had 40-49 pass attempts	45, Michael Brewer, vs. Duke (4 OT), 2015
Had 30-39 pass attempts	33, Jerod Evans, at Syracuse, 2016
Had 20-29 pass attempts Had 30+ pass completions	20, Jerod Evans vs. East Carolina, 2016 31, Michael Brewer, vs. Boston College, 2014
Had 20-29 pass comps	20, Jerod Evans, at Syracuse, 2016
QB rush/pass for 100 yards	Logan Thomas, at Miami, 2012
ab rushi pass for 100 yards	(124 rush, 199 pass)
Had 10+ receptions	11, Isaiah Ford, vs. Liberty, 2016
Had 250+ yards receiving	279, Ernest Wilford, at Syracuse, 2002
Had 200-249 yards receiving	
Had 100+ yards receiving	117, Isaiah Ford, vs. East Carolina, 2016
Two players with 100+ receiv	
' '	Joshua Stanford (107) & Willie Byrn (103)
Had 4 TD receptions	Ernest Wilford at Syracuse, 2002
Had 3 TD receptions	Bucky Hodges, vs. Duke (4 OT), 2015
Had 2 TD receptions	Isaiah Ford, vs Boston College, 2016
Intercepted 3 passes	Kendall Fuller, vs. Duke, 2013
Intercepted 2 passes	Greg Stroman, vs Liberty, 2016
Returned a KO for TD	Demitri Knowles, at North Carolina, 2012
Returned punt for TD	Greg Stroman, vs. East Carolina, 2016
Returned an INT for TD	Andrew Motuapuaka, vs. Furman, 2015
Returned a fumble for TD	Andrew Motuapuaka at Boston College, 2015
Returned blocked punt for TD	
Returned blocked FG for TD	D.J. Parker, vs. Georgia Tech, 2005
Returned blocked PAT for 2 p	
Blocked an extra point Blocked a FG	Dadi Nicolas, vs. Miami, 2014
Blocked a punt	?????, vs. Syracuse, 2016 Cam Phillips, vs. East Carolina, 2016
Scored a def. and special tea	
	s. Arkansas St., 2002 (49-yd. INT & 69-yd. PR)
Returned two punts for TDs	DeAngelo Hall
riciamea ino panto ioi 120	vs. Syracuse, 2003 (58 & 60 yds.)
Successful 2-point conversion	
режи	Travon McMillian, rush
Made 6 FGs	Mickey Thomas, vs. Vanderbilt, 1989
Made 5 FGs	Chris Kinzer, vs. Vanderbilt, 1986
Made 4 FGs	Joey Slye, at Boston College, 2015
Made 3 FGs	Joey Slye, at Virginia, 2015
Kicked a 60+ FG	61, Wayne Latimer, vs. Florida State, 1975
Kicked a 50-59 FG	56, Cody Journell, at Boston College, 2013
Kicked a 40-49 FG	Joey Slye, vs. Tulsa, 2015
Kicked two 40+ yards FGs in	
Kicked a 70+ punt	RE Michael Donathanna at Dula 0011
Kicked a 60-69 punt	75, Michael Branthover, at Duke, 2011 60, A.J. Hughes, vs. Boston College, 2014



THE LAST TIME - OPPONENT

TEAM

Scored 70+ points	77, Alabama 1973
Scored 60-69 points	66, Washington & Lee, 1951
Scored 50-59 points	52 ,Tulsa, 2015
Scored 40-49 points	45, Tennessee, 2016
Rushed for 500+ yards	748, Alabama, 1973
Rushed for 400-499 yards	461, Alabama, 1972
Rushed for 300-399 yards	360, No. 1 Ohio State, 2015
Rushed for 200-299 yards	268, vs Tennessee, 2016
Had 50-99 yards rushing	73, North Carolina, 2016
Had FEWER than 50 yards rushing	44, Boston College, 2016
Passed for 500+ yards	NEVER
Passed for 400-499 yards	450, Syracuse, 2016
Passed for 350-399 yards	362, East Carolina, 2016
Had 50-99 yards passing	58, North Carolina, 2016
Had FEWER than 50 yards passing	20, Duke, 2008
Had 800+ yards in total offense	833, Alabama, 1973
Had 700-799 yards in total offense	NEVER
Had 600-699 yards in total offense	604, Syracuse, 2002
Had 500-599 yards in total offense	563, vs. Tulsa, 2015
Recorded a safety	Boston College [2], 2008
Recorded a defensive TD	Georgia Tech, 2015
Shut out Tech	Cincinnati, 1995
Blocked two kicks in a game	Duke, 2006
Scored a special teams TD	Alabama, 2013
Scored defensive & special teams TD	Alabama, 2013

INDIVIDUAL

Had 11+ receptions

Had 250+ yards receiving

Rushed for 200+ yards	249, Duke Johnson, Miami, 2014
Rushed for 150-199 yards	169, James Summers, East Carolina, 2015
Rushed for 100-149 yards	106, Eric Dungey, Syracuse, 2016
Two players rushed for 100 yard	ds Miami, 2014
Duke Johnson (249) & Gus Edwards (115)	
Three players rushed for 100 ya	ards NEVER
Had 40+ carries	44, Paul Palmer, Temple, 1986
Had 35-39 carries	38, Derrick Knight, Boston College, 2003
Rushed for 6 TDs	Willis McGahee, Miami, 2002
Rushed for 5 TDs	NEVER
Rushed for 4 TDs	Chris Brantley, Rutgers, 1992
Rushed for 3 TDs	Tevin Washington, Georgia Tech, 2011
Rushed for 2 TDs	Josh Dobbs, Tennessee, 2016
Passed for 500+ yards	NEVER
Passed for 400-499 yards	427, Shane Carden, East Carolina, 2014
Passed for 300-399 yards	362, Philip Nelson, East Carolina, 2016
Passed for 5 TDs	NEVER
Passed for 4 TDs	Thomas Sirk, Duke (4 OT), 2011
Passed for 3 TDs	Josh Dobbs, Tennessee, 2016
Had 50+ pass attempts	53, Eric Dungey, Syracuse, 2016
Had 40-49 pass attempts	44, Dane Evans, Tulsa, 2015
Had 30-39 pass attempts	34, Philip Nelson, East Carolina, 2016
Had 30+ pass completions	30, Dominique Davis, East Carolina, 2010
Had 20-29 pass comps	23, Eric Dungey, Syracuse, 2016
QB rush/pass for 100 yards	Eric Dungey, Syarcuse, 2016
	311 yds passing, 109 yds rushing

11, Ervin Phillips, Syracuse, 2016

NEVER

Had 200-249 yards receiving	224, Cam Worthy, East Carolina, 2014
Had 100+ yards receiving 17	9, Jimmy Williams, East Carolina, 2016
Two players w/100+ yards red	ceiving Syracuse, 2016
E	rvin Phillips, 139 & Brisley Estime, 131
Had 4 TD receptions	Chris Brantley, Rutgers, 1992
Had 3 TD receptions	Coby Fleener, Stanford, 2011
Had 2 TD receptions	Jimmy Williams, East Carolina, 2016
Intercepted 3 passes	Aaron Beasley, West Virginia, 1994
Intercepted 2 passes	Arti Burns, Miami, 2015
Returned a KO for TD	Christion Jones, Alabama, 2013
Returned punt for TD	William Likely, Maryland, 2013
Returned an INT for TD	David Dean, Virginia, 2014
Returned/recovered a fumble	for TD Alpha Jalloh, Liberty, 2016
Returned blocked punt for TD	T.J. Lee, East Carolina, 2008
Returned blocked FG for TD	NEVER
Returned blocked PAT for 2 pts	Nigel Bradham, Florida State, 2010
Blocked an extra point	Richard Ash, Western Michigan, 2014
Blocked a FG	Connor Wujciak, Boston College, 2014
Blocked a punt	Gabriel Terry, Miami, 2012
2-point conversion	Florida State, 2012
	Nick O'Leary pass from E.J. Manuel
Made 6 FGs	NEVER
Made 5 FGs	Alex Henery, Nebraska, 2009
Made 4 FGs	Will Snyderwine, Duke, 2009
Made 3 FGs	Ross Martin, Duke (4 OT), 2015
Kicked a 60+ FG	NEVER
Kicked a 50-59 FG	51, Cole Murphy, Syracuse, 2016
Kicked two 50+ FGs	51 & 53, Ross Martin, Duke, 2013
Kicked a 40-49 FG	42 & 42, Ian Frye, Virginia, 2015
Kicked a 70+ punt	76, Alex Henery, Nebraska, 2009

Kicked a 60-69 punt

Lost two fumbles

THE LAST TIME TECH...

Lost three fumbles	vs. Miami, 2014
Lost four fumbles	vs. Liberty, 2016
Lost five or more fumbles	5, vs. Tennesse, 2016
Threw three interceptions	at Miami, Brenden Motley, 2015
Threw four interceptions	vs. Duke, 2013
Threw five interceptions	vs. Virginia, 1994
Threw six or more interceptions	7, vs. Florida St., 1959

62, Worth Gregory, East Carolina, 2016

at North Carolina, 2016

THE LAST TIME AN OPPONENT...

Lost two fumbles	North Carolina, 2016
Lost three fumbles	North Carolina (OT), 2015
Lost four fumbles	Arkansas St., 2002
Lost five or more fumbles	5, Clemson, 1985
Threw three interceptions	Ohio State, 2014
Threw four interceptions	Duke, 2013
Threw five interceptions	Georgia Tech, 2007
Threw six or more interceptions	6, Rutgers, 1998

VIRGINIA TECH FOOTBALL 2016 SEASON - AS OF OCTOBER 16

RECORD	OVERALL	HOME	AWAY	NEUTRAL
ALL GAMES	4-2	3-0	1-1	0-1
CONFERENCE	2-1	1-0	1-1	0-0
NON-CONFERENCE	2-1	2-0	0-0	0-1

	DATE	OPPONENT	LOCATION	TV	SC	ORE	ATTEND
	Sep 03, 2016	Liberty	Blacksburg, Va.	ACC NETWORK	CC NETWORK W 36-16		62,234
!	Sep 10, 2016	vs. (17/14) Tennessee	Bristol Motor Speedway	ABC	L	24-45	156,990
*	Sep 17, 2016	Boston College	Blacksburg, Va.	ESPNU	W	49-0	60,054
	Sep 24, 2016	East Carolina	Blacksburg, Va.	ACC NETWORK	W	54-17	63,712
*	Oct 08, 2016	at (17/16) North Carolina	Chapel Hill, N.C.	ABC/ESPN2	W	34-3	33,000
*	Oct 15, 2016	at Syracuse	Syracuse, N.Y.	ESPNU	L	17-31	33,838
*	Oct 20, 2016	Miami	Blacksburg, Va.	ESPN	7:0) PM	
*	Oct 27, 2016	at Pittsburgh	Pittsburgh, Pa.	ESPN	7:0) PM	
*	Nov 05, 2016	at Duke	Durham, N.C.		T	BA	
*	Nov 12, 2016	Georgia Tech	Blacksburg, Va.		T	BA	
	Nov 19, 2016	at Notre Dame	Notre Dame, Ind.	NBC	3:3	O PM	
*	Nov 26, 2016	Virginia	Blacksburg, Va.		T	BA	
%	Dec 03, 2016	Atantic vs. Costal	Camping World Stadium		T	BA	
* -	Atlantic Coast Conference	ce Game	Rankings: (AP/Coaches)				
1-	Rattle at Bristol (Bristol	Tenn \					

% - ACC Championship (Orlando, Fla.)

RUSHING	GP	ATT	GAIN	LOSS	NET	AVG	TD	LONG	AVG/G
Travon McMillian	6	74	349	22	327	4.4	3	69	54.5
Jerod Evans	6	72	398	79	319	4.4	2	55	53.2
Marshawn Williams	4	33	143	1	142	4.3	1	19	35.5
Sam Rogers	6	32	110	1	109	3.4	0	9	18.2
Shai McKenzie	6	20	82	6	76	3.8	1	9	12.7
Brenden Motley	4	8	68	0	68	8.5	2	26	17.0
Cam Phillips	6	11	45	0	45	4.1	0	9	7.5
C.J. Carroll	6	7	39	4	35	5.0	0	16	5.8
Bucky Hodges	6	6	32	0	32	5.3	0	7	5.3
Deshawn McClease	1	8	28	1	27	3.4	0	7	27.0
D.J. Reid	4	3	11	0	11	3.7	0	5	2.8
Henri Murphy	5	1	3	0	3	3.0	0	3	0.6
Jack Click	1	2	2	1	1	0.5	0	2	1.0
Isaiah Ford	6	1	1	0	1	1.0	0	1	0.2
Mitchell Ludwig	6	1	0	11	-11	-11.0	0	0	-1.8
TEAM	6	14	0	53	-53	-3.8	0	0	-8.8
TOTAL	6	293	1311	179	1132	3.9	9	69	188.7
OPPONENTS	6	218	882	199	683	3.1	6	40	113.8

7.00000								
PASSING	GP	EFFIC	ATT-CMP-INT	PCT	YDS	TD	LONG	AVG/G
Jerod Evans	6	170.70	96-153-2	62.7	1346	17	55	224.3
Brenden Motley	4	76.40	7-14-0	50.0	44	0	12	11.0
Isaiah Ford	6	0.00	0-1-0	0.0	0	0	0	0.0
Jack Click	1	0.00	0-1-0	0.0	0	0	0	0.0
TOTAL	6	160.86	103-169-2	60.9	1390	17	55	231.7
OPPONENTS	6	93.73	88-197-8	44.7	1066	7	84	177.7

RECEIVING	GP	NO.	YDS	AVG	TD	LONG	AVG/G
Isaiah Ford	6	32	459	14.3	5	47	76.5
Cam Phillips	6	20	341	17.0	2	55	56.8
Bucky Hodges	6	18	257	14.3	3	35	42.8
Sam Rogers	6	6	85	14.2	3	30	14.2
C.J. Carroll	6	6	81	13.5	0	29	13.5
Travon McMillian	6	6	31	5.2	2	15	5.2
Shai McKenzie	6	3	28	9.3	0	17	4.7
Jaylen Bradshaw	6	3	25	8.3	0	10	4.2
Chris Cunningham	6	3	21	7.0	2	13	3.5
Devin Wilson	5	2	13	6.5	0	8	2.6
Steven Peoples	6	1	27	27.0	0	27	4.5
Henri Murphy	5	1	12	12.0	0	12	2.4
Divine Deablo	6	1	8	8.0	0	8	1.3
Marshawn Williams	4	1	2	2.0	0	2	0.5
TOTAL	6	103	1390	13.5	17	55	231.7
OPPONENTS	6	88	1066	12.1	7	84	177.7

TEAM STATISTICS	HOKIES	OPPONENT
SCORING	214	109
Points Per Game	35.7	18.2
Points Off Turnovers	34	37
FIRST DOWNS	127	89
Rushing	51	35
Passing	66	44
Penalty	10	10
RUSHING YARDAGE	1132	683
Yards gained rushing	1311	882
Yards lost rushing	179	199
Rushing Attempts	293	218
Average Per Rush	3.9	3.1
Average Per Game	188.7	113.8
TDs Rushing	9	6
PASSING YARDAGE	1390	1066
Comp-Att-Int	103-169-2	88-197-8
Average Per Pass	8.2	5.4
Average Per Catch	13.5	12.1
Average Per Game	231.7	177.7
TDs Passing	17	777.
TOTAL OFFENSE	2522	1749
Total Plays	462	415
Average Per Play	5.5	4.2
Average Per Game	420.3	291.5
KICK RETURNS: #-Yards	17-380	8-167
PUNT RETURNS: #-Yards	21-205	6-30
INT RETURNS: #-Yards	8-18	2-19
KICK RETURN AVERAGE	22.4	20.9
PUNT RETURN AVERAGE	9.8	20.s 5.0
INT RETURN AVERAGE	2.2	9.5
FUMBLES-LOST	18-12	9.5
PENALTIES-Yards	35-293	52-375
Average Per Game	48.8	62.5
PUNTS-Yards	32-1255	42-1762
Average Per Punt	39.2	42.0
Net punt average	37.7	35.6
KICKOFFS-Yards	40-2614	26-1651
Average Per Kick	65.3	63.5
Net kick average	41.2	41.2
TIME OF POSSESSION/Game	32:53	27:07
3RD-DOWN Conversions	40/94	24/94
3rd-Down Pct	43%	26%
4TH-DOWN Conversions	3/7	5/14
4th-Down Pct	43%	36%
SACKS BY-Yards	12-70	8-57
MISC YARDS	35	
TOUCHDOWNS SCORED	27	14
FIELD GOALS-ATTEMPTS	7-10	4-8
ON-SIDE KICKS	0-0	0-0
RED-ZONE SCORES	(25-30) 83%	(10-14) 71%
DED ZONE TOUGHBOURG	1 (10 20) 600/	(7-14) 50%
RED-ZONE TOUCHDOWNS PAT-ATTEMPTS	(18-30) 60% (25-26) 96%	(13-14) 93%

ATTENDANCE	HOKIES	OPPONENT
TOTAL	186000	66838
Games/Avg Per Game	3/62000	2/33419
Neutral Site Games		1/156990

SCORE BY QUARTERS	1ST	2ND	3RD	4TH	TOTAL
Virginia Tech	58	55	62	39	214
Opponents	13	44	21	31	109

PUNT RETURNS	NO.	YDS	AVG	TD	LONG
Greg Stroman	15	178	11.9	1	87
C.J. Carroll	3	36	12.0	0	19
Cam Phillips	1	1	1.0	0	0
TEAM	1	-2	-2.0	0	0
Curtis Williams	1	-8	-8.0	0	0
Adonis Alexander	0	0	0.0	0	0
TOTAL	21	205	9.8	1	87
OPPONENTS	6	30	5.0	0	20

INTERCPETIONS	NO.	YDS	AVG	TD	LONG
Greg Stroman	3	0	0.0	0	0
Terrell Edmunds	2	15	7.5	0	15
Andrew Motuapuaka	1	0	0.0	0	0
Adonis Alexander	1	0	0.0	0	0
Mook Reynolds	1	3	3.0	0	3
TOTAL	8	18	2.2	0	15
OPPONENTS	2	19	9.5	0	19

KICK RETURNS	NO.	YDS	AVG	TD	LONG
Greg Stroman	16	365	22.8	0	37
Der'Woun Greene	1	15	15.0	0	15
Adonis Alexander	0	0	0.0	0	0
TOTAL	17	380	22.4	0	37
OPPONENTS	8	167	20.9	0	31

FUMBLE RETURNS	NO.	YDS	AVG	TD	LONG
Andrew Motuapuaka	1	9	9.0	0	9
Woody Baron	1	9	9.0	0	9
TOTAL	2	18	9.0	0	9
OPPONENTS	1	71	71.0	1	71

FG SEQUENCE	VIRGINIA TECH	OPPONENTS
Liberty	52,(34),(34)	-
Tennessee	47,(26)	(34),47
Boston College	-	-
East Carolina	(20)	[26],(27)
North Carolina	(35),(28)	(28)
Syracuse	(36),45	[53],(51),51
Miami		
Pittsburgh		
Duke		
Georgia Tech		
Notre Dame		
Virginia		
ACC Championship		

Numbers in (parentheses) indicate field goal was made. Numbers in [brackets] indicate field goal was blocked.

PUNTING	NO.	YDS	AVG	LONG	TB	FC	120	50+	BLKD
Mitchell Ludwig	30	1175	39.2	58	1	13	11	5	0
Greg Stroman	2	80	40.0	45	0	0	1	0	0
TOTAL	32	1255	39.2	58	1	13	12	5	0
OPPONENTS	42	1762	42.0	62	3	8	4	8	1

KICKOFFS	NO.	YDS	AVG	TB	OB	RETN	NET	YDLN
Joey Slye	40	2614	65.3	32	0	167	40.2	24
TOTAL	40	2614	65.3	32	0	167	41.2	23
OPPONENTS	26	1651	63.5	8	1	380	41.2	23

				PA	TS				
SCORING	TD	FGS	KICK	RUSH	RCV	PASS	DXP	SAFETY	POINTS
Joey Slye	0	7-10	25-26	0-0	0	0-0	0	0	46
Isaiah Ford	5	0-0	0-0	0-0	0	0-0	0	0	30
Travon McMillian	5	0-0	0-0	0-0	0	0-0	0	0	30
Bucky Hodges	3	0-0	0-0	0-0	0	0-0	0	0	18
Sam Rogers	3	0-0	0-0	0-0	0	0-0	0	0	18
Chris Cunningham	2	0-0	0-0	0-0	1	0-0	0	0	14
Jerod Evans	2	0-0	0-0	0-0	0	1-1	0	0	12
Brenden Motley	2	0-0	0-0	0-0	0	0-0	0	0	12
Cam Phillips	2	0-0	0-0	0-0	0	0-0	0	0	12
Shai McKenzie	1	0-0	0-0	0-0	0	0-0	0	0	6
Greg Stroman	1	0-0	0-0	0-0	0	0-0	0	0	6
Marshawn Williams	1	0-0	0-0	0-0	0	0-0	0	0	6
TEAM	0	0-0	0-0	0-0	0	0-0	0	2	4
TOTAL	27	7-10	25-26	0-0	1	1-1	0	2	214
OPPONENTS	14	4-8	13-14	0-0	0	0-0	0	0	109

TOTAL OFFENSE	G	PLAYS	RUSH	PASS	TOTAL	AVG/G
Jerod Evans	6	225	319	1346	1665	277.5
Travon McMillian	6	74	327	0	327	54.5
Marshawn Williams	4	33	142	0	142	35.5
Brenden Motley	4	22	68	44	112	28.0
Sam Rogers	6	32	109	0	109	18.2
Shai McKenzie	6	20	76	0	76	12.7
Cam Phillips	6	11	45	0	45	7.5
C.J. Carroll	6	7	35	0	35	5.8
Bucky Hodges	6	6	32	0	32	5.3
Deshawn McClease	1	8	27	0	27	27.0
D.J. Reid	4	3	11	0	11	2.8
Henri Murphy	5	1	3	0	3	0.6
Jack Click	1	3	1	0	1	1.0
Isaiah Ford	6	2	1	0	1	0.2
Mitchell Ludwig	6	1	-11	0	-11	-1.8
TEAM	6	14	-53	0	-53	-8.8
TOTAL	6	462	1132	1390	2522	420.3
OPPONENTS	6	415	683	1066	1749	291.5

FGM-FGA PCT 01-19 20-29 30-39 40-49 50-99 LG BLK

	Joey Slye		7-10	70.0	0-0	3-3 4-4	0-2	0-1	36 0
l	ALL PURPOSE	G	RUSH	REC	P	R KOR	IR	TOT	AVG/G
1	Greg Stroman	6	0	(17	365	0	543	90.5
	Isaiah Ford	6	1	459) 0	0	460	76.7
i	Cam Phillips	6	45	341		1 0	0	387	64.5
H	Travon McMillian	6	327	31		0 0	0	358	59.7
	Jerod Evans	6	319	(0 0	0	319	53.2
	Bucky Hodges	6	32	257		0 0		289	48.2
	Sam Rogers	6	109	85		0 0		194	32.3
	C.J. Carroll	6	35	81		-	_	152	25.3
	Marshawn Williams	4	142	2) 0		144	36.0
,	Shai McKenzie	6	76	28		0 0		104	17.3
П	Brenden Motley	4	68	(0 0		68	17.0
	Steven Peoples	6	0	27		0 0		27	4.5
	Deshawn McClease	1	27	(0 0		27	27.0
1	Jaylen Bradshaw	6	0	25		0 0	_	25	4.2
1	Chris Cunningham	6	0	21		0 0		21	3.5
1	Der'Woun Greene	6	0	(15		15	2.5
	Henri Murphy	5	3	12		0 0		15	3.0
	Terrell Edmunds	6	0	(0 0		15	2.5
	Devin Wilson	5	0	13		0 0		13	2.6
	D.J. Reid	4	11	(0 0		11	2.8
'	Adonis Alexander	5	0	(0 0		10	2.0
	Divine Deablo	6	0			0 0	_	8	1.3
	Mook Reynolds	6	0	(0 0		3	0.5
	Jack Click	1	1	(0 0	_	1	1.0
	Curtis Williams	6	0	(-	8 0		-8	-1.3
	Mitchell Ludwig	6	-11	(0 0	-	-11	-1.8
	TEAM	6	-53	(_		-55	-9.2
	TOTAL	6	1132	1390				3135	
	OPPONENTS	6	683	1060	3	167	19	1965	327.5

DEFENSI \	

	FENSIVE STATISTICS			TACKLES			SACKS		PASS DEF		FUM	BLES	BLKD	
	DERS	GP-GS	SOLO	AST	TOTAL	TFL/YDS	NO-YARDS	INT-YDS	BRUP	QBH	RCV-YDS	FF	KICK	SAFETY
	Andrew Motuapuaka	6	26	31	57	3.0-11	1.0-5	1-0	2	4	1-9			
49	Tremaine Edmunds	6	21	23	44	9.0-34	2.5-14		1	4	1-0			
19	Chuck Clark	6	20	21	41	1.0-1			2			1		
22	Terrell Edmunds	6	15	15	30	0.5-1		2-15	2		1-0			
	Mook Reynolds	6	12	12	24	2.5-7		1-3	3	2				
99	Vinny Mihota	6	9	10	19	4.0-5				2			1	
	Ken Ekanem	6	10	9	19	5.5-29	4.5-28		2	6				
	Woody Baron	6	12	7	19	5.0-14	1.5-5			2	1-9			
	Brandon Facyson	6	15	4	19	1.5-11			7			1		
	Trevon Hill	6	5	9	14	2.5-6				3				
	Adonis Alexander	5	8	5	13	1.0-1		1-0	2					
	Ricky Walker	6	5	7	12	3.0-7			3	2				
	Nigel Williams	6	6	4	10	2.0-4	0.5-1		1	1				
97	Tim Settle	6	3	6	9	2.5-6				1			1	
24	Anthony Shegog	6	3	5	8	1.5-4	0.5-1			1				
3	Greg Stroman	6	2	6	8	•		3-0	6					
	Tavante Beckett	6	1	3	4									
	Sean Huelskamp	6	1	3	4									
	Der'Woun Greene	6	2	1	3						1-0			
	Jovonn Quillen	4	1	1	2									
	Houshun Gaines	4		2	2	0.5-1	0.5-1							
	Steve Sobczak	5		2	2									
	Mitchell Ludwig	6	1	1	2									
	Steven Peoples	6		2	2									
		6	1	1	2									
	Jimmie Taylor	2		2	2	0.5-1								
	Deon Newsome	4		2	2									
	Cam Phillips	6		2	2	1.0-17	0.5-8						1	
	Jamieon Moss	1	1		1									
	Divine Deablo	6	1		11									
	Seth Dooley	5	1		1	1.0-3								
	Reggie Floyd	6		1	1	0.5-7	0.5-7							
	Alden Carpenter	1	1		1									
		5		1	1									
TM	TEAM	6												2
	TOTAL	6	183	198	381	48-170	12-70	8-18	31	28	5-18	2	3	2
	OPPONENTS	6	237	266	503	33.0-119	8-57	2-19	12	17	12-71	7	1	

RUSH	ING	TΔ	CKI	FS

PLAYER
Curtis Williams
Houshun Gaines
Jamieon Moss
TOTALS

1 **255**

PLAYER	NO.
Andrew Motuapuaka	41
Tremaine Edmunds	33
Chuck Clark	27
Terrell Edmunds	17
Vinny Mihota	17
Woody Baron	16
Trevon Hill	13
Ken Ekanem	12
Mook Reynolds	11
Ricky Walker	11
Nigel Williams	9
Tim Settle	9
Adonis Alexander	6
Brandon Facyson	5
Sean Huelskamp	4
Anthony Shegog	4
Tavante Beckett	4
Der'Woun Greene	3
Greg Stroman	3
Jimmie Taylor	2
Deon Newsome	2
Steve Sobczak	2

PASS	INIC	TΛ	CKI	EC
PASS	шчс	14	CIL	

NO.
14
13
12
11
11
8
7
5
2
1
1
1
1
1
88

SPECIAL TEAMS TACKLES

TOTAL	KO	PUNT
3	2	1
2	2	0
2	0	2
2	2	0
2	0	2
2	2	0
1	0	1
1	1	0
1	1	0
16	10	6
	3 2 2 2 2 2 2 1 1	3 2 2 2 0 2 0 2 2 2 2 0 2 2 1 1 0 1 1 1

RED ZONE ANALYSIS

VIRGINIA TECH

VIICHIN	IIA TECH			TIME	TIMES	TOTAL		RUSH	PASS	FG		FAI	LED TO SC	ORE INSIDE	RZ	
DATE	OPPONENT	S	CORE	IN RZ	SCORED	PTS	TDS	TDS	TDS	MADE	FG ATT	DOWNS	INT	FUMB	HALF	GAME
Sep 03	Liberty	W	36-13	6	5	27	3	0	3	2	0	0	0	1	0	0
Sep 10	vs. Tennessee	L	24-45	3	3	17	2	1	1	1	0	0	0	0	0	0
Sep 17	Boston College	W	49-0	5	5	35	5	1	4	0	0	0	0	0	0	0
Sep 24	East Carolina	W	54-17	5	4	24	3	2	1	1	0	1	0	0	0	0
Oct 08	at North Carolina	W	34-3	6	5	27	3	2	1	2	0	0	0	1	0	0
Oct 15	at Syracuse	L	17-31	5	3	17	2	0	2	1	1	0	1	0	0	0
Oct 20	Miami															
Oct 27	at Pittsburgh															
Nov 05	at Duke															
Nov 12	Georgia Tech															
Nov 19	at Notre Dame															
Nov 26	Virginia															
Dec 03	Atantic vs. Costal															
	Totals 25 of 30 (83.3%)			30	25	147	18	6	12	7	1	1	1	2	0	0

OPPONENT

OPPO				TIME	TIMES	TOTAL		RUSH	PASS	FG	FAILED TO SCORE INSIDE RZ			RZ		
DATE	OPPONENT	S	CORE	IN RZ	SCORED	PTS	TDS	TDS	TDS	MADE	FG ATT	DOWNS	INT	FUMB	HALF	GAME
Sep 03	Liberty	W	36-13	1	1	6	1	1	0	0	0	0	0	0	0	0
Sep 10	vs. Tennessee	L	24-45	5	5	31	4	2	2	1	0	0	0	0	0	0
Sep 17	Boston College	W	49-0	0	0	0	0	0	0	0	0	0	0	0	0	0
Sep 24	East Carolina	W	54-17	3	1	3	0	0	0	1	1	1	0	0	0	0
Oct 08	at North Carolina	W	34-3	2	1	3	0	0	0	1	0	1	0	0	0	0
Oct 15	at Syracuse	L	17-31	3	2	14	2	2	0	0	0	1	0	0	0	0
Oct 20	Miami															
Oct 27	at Pittsburgh															
Nov 05	at Duke															
Nov 12	Georgia Tech															
Nov 19	at Notre Dame															
Nov 26	Virginia															
Dec 03	Atantic vs. Costal															
	Totals 10 of 14 (71.4%)			14	10	57	7	5	2	3	1	3	0	0	0	0

MONEY PLAYS

1st DOWN TOTALS	8	5	12	134
TOTALS	51	9	56	285
Cam Phillips	1	0	1	11
D.J. Reid	1	0	1	3
Deshawn McClease	1	0	1	8
Sam Rogers	2	0	2	32
C.J. Carroll	3	0	3	7
Brenden Motley	4	2	5	8
Shai McKenzie	5	1	6	20
Marshawn Williams	5	1	6	33
Travon McMillian	10	3	11	74
Jerou Evans	19		20	03

1st DOWN TOTALS	8	5	12	134
		,		,
2nd DOWN TOTALS	22	2	22	93
3rd DOWN TOTALS	19	1	19	51
4th DOWN TOTALS	2	1	3	7

RECEPTIONS	1ST	TD	NO.	REC
Isaiah Ford	19	5	21	32
Cam Phillips	15	2	15	20
Bucky Hodges	13	3	14	18
Sam Rogers	4	3	6	6
C.J. Carroll	4	0	4	6
Travon McMillian	3	2	3	6
Chris Cunningham	1	2	3	3
Shai McKenzie	2	0	2	3
Jaylen Bradshaw	2	0	2	3
Henri Murphy	1	0	1	1
Devin Wilson	1	0	1	2
Steven Peoples	1	0	1	1
TOTALS	66	17	73	103

1st DOWN TOTALS	20	8	23	37
2nd DOWN TOTALS	26	6	29	40
3rd DOWN TOTALS	20	3	21	26
4th DOWN TOTALS	0	0	0	0

DRIVE START AVERAGES

DRIVE START AVERAGES							
	HOH	(IES	OPPOI	NENTS			
OBTAINED	#	AVG	#	AVG			
Kickoff	26	26.8	40	23.6			
Punt	42	35.5	32	25.2			
Field goal	4	35.8	3	30.7			
Fumble	5	66.0	12	53.8			
Interception	8	50.0	2	46.5			
Downs	9	37.8	4	35.5			
All drives	94	36.2	93	29.2			

SUPERLATIVES

Rushes	21	Jerod Evans at North Carolina (Oct 08, 2016
Yards Rushing	127	Travon McMillian vs Tennessee (Sep 10, 2016
TD Rushes	1	Shai McKenzie vs Tennessee (Sep 10, 2016
		Travon McMillian vs Tennessee (Sep 10, 2016
		Brenden Motley vs Boston College (Sep 17, 2016
		Travon McMillian vs Boston College (Sep 17, 2016
		Marshawn Williams vs East Carolina (Sep 24, 2016
		Brenden Motley vs East Carolina (Sep 24, 2016
		Jerod Evans vs East Carolina (Sep 24, 2016
		Jerod Evans at North Carolina (Oct 08, 2016
		Travon McMillian at North Carolina (Oct 08, 2016
Long Rush	69	Travon McMillian vs Tennessee (Sep 10, 2016
Pass attempts	33	Jerod Evans at Syracuse (Oct 15, 2016
Pass completions	20	Jerod Evans vs Liberty (Sep 03, 2016
		Jerod Evans vs Tennessee (Sep 10, 2016
		Jerod Evans at Syracuse (Oct 15, 2016
Yards Passing	307	Jerod Evans at Syracuse (Oct 15, 2016
TD Passes	5	Jerod Evans vs Boston College (Sep 17, 2016
Long Pass	55	Jerod Evans vs East Carolina (Sep 24, 2016
Receptions	11	Isaiah Ford vs Liberty (Sep 03, 2016
Yards Receiving	117	Isaiah Ford vs Liberty (Sep 03, 2016
		Isaiah Ford vs East Carolina (Sep 24, 2016
TD Receptions	2	Bucky Hodges vs Liberty (Sep 03, 2016
		Isaiah Ford vs Boston College (Sep 17, 2016
Long Reception	55	Cam Phillips vs East Carolina (Sep 24, 2016
Field Goals	2	Joey Slye vs Liberty (Sep 03, 2016
		Joey Slye at North Carolina (Oct 08, 2016
Long Field Goal	36	Joey Slye at Syracuse (Oct 15, 2016
Punts	6	Mitchell Ludwig vs Boston College (Sep 17, 2016
		Mitchell Ludwig vs East Carolina (Sep 24, 2016
Punting Avg	45.3	Mitchell Ludwig vs East Carolina (Sep 24, 2016
Long Punt	58	Mitchell Ludwig at North Carolina (Oct 08, 2016
Punts inside 20	4	Mitchell Ludwig vs Boston College (Sep 17, 2016
Long Punt Return	87	Greg Stroman vs East Carolina (Sep 24, 2016
Long Kickoff Return	37	Greg Stroman at Syracuse (Oct 15, 2016
Tackles	16	Tremaine Edmunds at Syracuse (Oct 15, 2016
Sacks	2.0	Ken Ekanem vs East Carolina (Sep 24, 2016
Tackles For Loss	2.5	Tremaine Edmunds vs Boston College (Sep 17, 2016
		Ricky Walker vs East Carolina (Sep 24, 2016
Interceptions	2	Greg Stroman vs Liberty (Sep 03, 2016

TΕΔΜ		СПС
IEAW	CZAIV	IGES .

IEAM GAME HIC	iHS	
Rushes	66	at North Carolina (Oct 08, 2016)
Yards Rushing	223	vs Boston College (Sep 17, 2016)
Yards Per Rush	4.5	vs Boston College (Sep 17, 2016)
TD Rushes	3	vs East Carolina (Sep 24, 2016)
Pass attempts	41	vs Liberty (Sep 03, 2016)
Pass completions	25	vs Liberty (Sep 03, 2016)
Yards Passing	307	at Syracuse (Oct 15, 2016)
Yards Per Pass	12.8	vs East Carolina (Sep 24, 2016)
TD Passes	5	vs Boston College (Sep 17, 2016)
Total Plays	89	vs Liberty (Sep 03, 2016)
Total Offense	476	vs Boston College (Sep 17, 2016)
Yards Per Play	6.8	vs East Carolina (Sep 24, 2016)
Points	54	vs East Carolina (Sep 24, 2016)
Sacks By	6	vs East Carolina (Sep 24, 2016)
First Downs	25	vs Boston College (Sep 17, 2016)
Penalties	8	vs Tennessee (Sep 10, 2016)
Penalty Yards	95	vs Tennessee (Sep 10, 2016)
Turnovers	5	vs Tennessee (Sep 10, 2016)
Interceptions By	3	vs Liberty (Sep 03, 2016)
Punts	6	vs Boston College (Sep 17, 2016)
		vs East Carolina (Sep 24, 2016)
Punting Avg	45.3	vs East Carolina (Sep 24, 2016)
Long Punt	58	at North Carolina (Oct 08, 2016)
Punts inside 20	4	vs Boston College (Sep 17, 2016)
Long Punt Return	87	vs Fast Carolina (Sen 24, 2016)

OPPONENT INDIVIDUAL GAME HIGHS

OPPONENT IN Rushes	DIVIDU 24	AL GAME HIGHS Dungey, E., at Syracuse (Oct 15, 2016)
Yards Rushing	106	Dobbs, J., vs Tennessee (Sep 10, 2016)
TD Rushes	2	Dungey, E., at Syracuse (Oct 15, 2016)
		Dobbs, J., vs Tennessee (Sep 10, 2016)
Long Rush	40	Dobbs, J., vs Tennessee (Sep 10, 2016)
Pass attempts	53	Dungey, E., at Syracuse (Oct 15, 2016)
Pass completions	28	Dungey, E., at Syracuse (Oct 15, 2016)
Yards Passing	362	NELSON, Philip, vs East Carolina (Sep 24, 2016)
TD Passes	3	Dobbs, J., vs Tennessee (Sep 10, 2016)
Long Pass	84	Strickland, D., at Syracuse (Oct 15, 2016)
Receptions	11	Philips, E., at Syracuse (Oct 15, 2016)
Yards Receiving	179	WILLIAMS, Jimmy, vs East Carolina (Sep 24, 2016)
TD Receptions	2	WILLIAMS, Jimmy, vs East Carolina (Sep 24, 2016)
Long Reception	84	Estime, B., at Syracuse (Oct 15, 2016)
Field Goals	1	Medley, A., vs Tennessee (Sep 10, 2016)
		VERITY, Jake, vs East Carolina (Sep 24, 2016)
		Weiler, N, at North Carolina (Oct 08, 2016)
		Murphy, C., at Syracuse (Oct 15, 2016)
Long Field Goal	51	Murphy, C., at Syracuse (Oct 15, 2016)
Punts	13	Knoll,M, vs Boston College (Sep 17, 2016)
Punting Avg	48.7	Hofrichter, S., at Syracuse (Oct 15, 2016)
Long Punt	62	GREGORY, Worth, vs East Carolina (Sep 24, 2016)
Punts inside 20	2	Daniel, T., vs Tennessee (Sep 10, 2016)
Long Punt Return	20	Estime, B., at Syracuse (Oct 15, 2016)
Long Kickoff Return	31	Willis,M, vs Boston College (Sep 17, 2016)
Tackles	15	Smith, A, at North Carolina (Oct 08, 2016)
Sacks	1.0	Kirkland Jr., D, vs Tennessee (Sep 10, 2016)
		Vickers, K., vs Tennessee (Sep 10, 2016)
		Vereen, C., vs Tennessee (Sep 10, 2016)
		Allen,Z, vs Boston College (Sep 17, 2016)
		Strowbridge, J, at North Carolina (Oct 08, 2016)
		Jones, N, at North Carolina (Oct 08, 2016)
		Wilson, D., at Syracuse (Oct 15, 2016)
Tackles For Loss	1.5	Reeves-Maybin, vs Tennessee (Sep 10, 2016)
		Miles, D, at North Carolina (Oct 08, 2016)
Interceptions	1	Johnson, J, vs Boston College (Sep 17, 2016)
		Williams, R., at Syracuse (Oct 15, 2016)

OPPONENT TEAM GAME HIGHS

Rushes	46	vs Tennessee (Sep 10, 2016)
Yards Rushing	239	vs Tennessee (Sep 10, 2016)
Yards Per Rush	5.2	vs Tennessee (Sep 10, 2016)
TD Rushes	3	vs Tennessee (Sep 10, 2016)
Pass attempts	55	at Syracuse (Oct 15, 2016)
Pass completions	30	at Syracuse (Oct 15, 2016)
Yards Passing	405	at Syracuse (Oct 15, 2016)
Yards Per Pass	10.6	vs East Carolina (Sep 24, 2016)
TD Passes	3	vs Tennessee (Sep 10, 2016)
Total Plays	100	at Syracuse (Oct 15, 2016)
Total Offense	561	at Syracuse (Oct 15, 2016)
Yards Per Play	6.4	vs East Carolina (Sep 24, 2016)
Points	45	vs Tennessee (Sep 10, 2016)
Sacks By	3	vs Tennessee (Sep 10, 2016)
First Downs	32	at Syracuse (Oct 15, 2016)
Penalties	13	vs Liberty (Sep 03, 2016)
Penalty Yards	93	vs Boston College (Sep 17, 2016)
Turnovers	4	vs Liberty (Sep 03, 2016)
		at North Carolina (Oct 08, 2016)
Interceptions By	1	vs Boston College (Sep 17, 2016)
		at Syracuse (Oct 15, 2016)
Punts	13	vs Boston College (Sep 17, 2016)
Punting Avg	48.7	at Syracuse (Oct 15, 2016)
Long Punt	62	vs East Carolina (Sep 24, 2016)
Punts inside 20	2	vs Tennessee (Sep 10, 2016)
Long Punt Return	20	at Syracuse (Oct 15, 2016)

20-YARD PLAYS

YARDS	TYPE	PLAYER(S)	OPPONENT
*87	PR	Greg Stroman	East Carolina
*69	Rush	Travon McMillian	Tennessee
*55	Pass	Cam Phillips from Jerod Evans	East Carolina
*55	Rush	Jerod Evans	East Carolina
52	Pass	Cam Phillips from Jerod Evans	Syracuse
47	Pass	Isaiah Ford from Jerod Evans	Boston College
45	Pass	Isaiah Ford from Jerod Evans	East Carolina
39	Pass	Isaiah Ford from Jerod Evans	East Carolina
37	Rush	Jerod Evans	Liberty
37	KR	Greg Stroman	Syracuse
36	Pass	Cam Phillips from Jerod Evans	Boston College
35	Pass	Bucky Hodges from Jerod Evans	East Carolina
34	KR	Greg Stroman	Tennessee
33	KR	Greg Stroman	Liberty
30	Pass	Sam Rogers from Jerod Evans	Tennessee
*30	Pass	Isaiah Ford from Jerod Evans	Boston College

29	PR	Greg Stroman	Boston College
29	Pass	C.J. Carroll from Jerod Evans	Syracuse
28	Pass	Bucky Hodges from Jerod Evans	North Carolina
28	KR	Greg Stroman	Tennessee
28	KR	Greg Stroman	Liberty
27	Pass	C.J. Carroll from Jerod Evans	Boston College
27	Pass	Bucky Hodges from Jerod Evans	Syracuse
27	Pass	Steven Peoples from Jerod Evans	Syracuse
26	KR	Greg Stroman	East Carolina
*26	Rush	Brenden Motley	Boston College
26	KR	Greg Stroman+Greg Stroman	North Carolina
25	Pass	Isaiah Ford from Jerod Evans	Liberty
*24	Pass	Isaiah Ford from Jerod Evans	East Carolina
*23	Pass	Cam Phillips from Jerod Evans	Liberty
22	KR	Greg Stroman	East Carolina
*22	Pass	Sam Rogers from Jerod Evans	North Carolina
22	Pass	Isaiah Ford from Jerod Evans	Liberty
21	Pass	Cam Phillips from Jerod Evans	Syracuse
21	KR	Greg Stroman	Boston College
21	KR	Greg Stroman	Tennessee
21	KR	Greg Stroman	Syracuse
20	Pass	Bucky Hodges from Jerod Evans	Syracuse
*20	Pass	Bucky Hodges from Jerod Evans	Liberty
20	Pass	Isaiah Ford from Jerod Evans	Liberty

^{*} Touchdown Scored On Play

LONG PLAYS BY THE NUMBERS
LONG PLAYS BY YARDS NO. 100+ 0 90-99 0 1 80-89 1 70-79 0 60-69 50-59 3 2 9 40-49 30-39 0

LONG PLAYS BY TYPE	NO.	TD
Rushing	4	3
Passing	23	6
Punt returns	2	1
Kick returns	11	0
Interceptions	0	0
Fumble returns	0	0
Other	0	0
TOTAL	40	10

24

5

Oct. 15

20-29

Field Goal

36 Joey Slye vs Syracuse

_	NGEST PLAYS OF THE YEAR	
Rush 69	ing Travon McMillian vs Tennessee	Sept. 10
Rush 69	ing Touchdown Travon McMillian vs Tennessee	Sept. 10
Pass 55	ing Cam Phillips from Jerod Evans vs East Carolina	Sept. 24
Pass 55	ing Touchdown Cam Phillips from Jerod Evans vs East Carolina	Sept. 24
Punt 87	Return Greg Stroman vs East Carolina	Sept. 24
Kick 37	Return Greg Stroman vs Syracuse	Oct. 15
Inter 15	ception Return Terrell Edmunds vs Liberty	Sept. 3
Fuml 9 9	ole Return Andrew Motuapuaka vs Boston College Woody Baron vs North Carolina	Sept. 17 Oct. 8
Field 20	Goal Return Adonis Alexander vs East Carolina	Sept. 24
Punt 58	Mitchell Ludwig vs North Carolina	Oct. 8

PLAYER	NO.	TD	RUSH	PASS	KR	PR	IR	FR
Greg Stroman	13	1	0	0	11	2	0	0
Isaiah Ford	8	2	0	8	0	0	0	0
Cam Phillips	5	2	0	5	0	0	0	0
Bucky Hodges	5	1	0	5	0	0	0	0
Sam Rogers	2	1	0	2	0	0	0	0
Jerod Evans	2	1	2	0	0	0	0	0
C.J. Carroll	2	0	0	2	0	0	0	0
Travon McMillian	1	1	1	0	0	0	0	0
Brenden Motley	1	1	1	0	0	0	0	0
Steven Peoples	1	0	0	1	0	0	0	0
TOTAL	40	10	4	23	11	2	0	0

2016 VIRGINIA TECH SCORING DRIVES

Qtr.	Орр.	Scoring Play	Plays-YdsTOP
1	Liberty	Phillips, C 23 Pass From Evans, J (Slye, Joey)	2-24-0:33
2	Liberty	FG Slye, Joey 34	10-54-3:27
2	Liberty	Ford, I 5 Pass From Evans, J (Slye, Joey)	9-63-2:50
2	Liberty	Hodges, B 18 Pass From Evans, J (Slye, Joey)	8-70-2:16
3	Liberty	Team Safety	-
3	Liberty	Hodges, B 20 Pass From Evans, J (Slye, Joey)	7-50-2:40
4	Liberty	FG Slye, Joey 34	17-80-6:36
1	Tennessee	Rogers, S 7 Pass From Evans, J (Slye, Joey)	8-62-3:11
1	Tennessee	McMillian, T 69 Rush (Slye, Joey)	2-77-0:47
3	Tennessee	FG Slye, Joey 26	7-42-3:16
4	Tennessee	McKenzie, S 2 Rush (Slye, Joey)	10-79-3:00
1	Boston College	McMillian, T 15 Pass From Evans, J (Slye, Joey)	8-58-2:37
1	Boston College	Ford, I 8 Pass From Evans, J (Slye, Joey)	7-55-3:21
2	Boston College	Ford, I 30 Pass From Evans, J (Slye, Joey)	1-30-0:07
3	Boston College	Cunningham, C 7 Pass From Evans, J (Slye, Joey)	6-77-2:16
3	Boston College	Rogers, S 4 Pass From Evans, J (Slye, Joey)	7-42-2:57
3	Boston College	McMillian, T 7 Rush (Slye, Joey)	6-80-2:34
4	Boston College	Motley, B 26 Rush (Slye, Joey)	10-82-4:17
1	East Carolina	Stroman, G 87 Punt Return (Slye, Joey)	-
1	East Carolina	Williams, M 6 Rush (Slye, Joey)	6-66-2:13
2	East Carolina	Ford, I 24 Pass From Evans, J (Slye, Joey)	6-57-2:06
2	East Carolina	McMillian, T 13 Pass From Evans, J (Slye, Joey)	3-24-1:07
2	East Carolina	FG Slye, Joey 20	5-52-2:21
2	East Carolina	Phillips, C 55 Pass From Evans, J (Slye, Joey)	5-70-1:38
3	East Carolina	Team Safety	-
3	East Carolina	Evans, J 55 Rush (Slye, Joey)	1-50-0:17
4	East Carolina	Motley, B 1 Rush (Slye, Joey)	3-15-0:54
1	North Carolina	FG Slye, Joey 35	4-3-0:49
1	North Carolina	FG Slye, Joey 28	9-28-3:47
2	North Carolina	Cunningham, C 1 Pass From Evans, J (Slye, Joey)	6-41-1:55
3	North Carolina	Rogers, S 22 Pass From Evans, J (Slye, Joey)	1-22-0:06
3	North Carolina	Evans, J 1 Rush (Slye, Joey)	4-4-1:48
4	North Carolina	McMillian, T 4 Rush (Slye, Joey)	4-29-2:01
1	Syracuse	FG Slye, Joey 36	9-49-3:40
3	Syracuse	Ford, I 12 Pass From Evans, J (kick blocked)	9-83-3:41
4	Syracuse	Hodges, B 10 Pass From Evans, J (Cunningham, C	C pass) 8-66-2:43
	Totals		208-1684-77:51
	Average Scoring D)rive	6.3 plays-51.0 yds.

VIRGINIA TECH SCORING

36 Total Scores (9 Run, 17 Pass, 7 FG, 1 S.T., 2 Safety, 0 Defense)

10 First Quarter Scores (2 Run, 4 Pass, 3 FG, 1 S.T., 0 Safety, 0 Defense)

9 Second Quarter Scores (O Run, 7 Pass, 2 FG, O S.T., O Safety, O Defense)

11 Third Quarter Scores (3 Run, 5 Pass, 1 FG, 2 S.T., 2 Safety, 0 Defense)

6 Fourth Quarter Scores (4 Run, 1 Pass, 1 FG, 0 S.T., 0 Safety, 0 Defense)

O Overtime Scores (O Run, O Pass, O FG, O S.T., O Safety, O Defense)

Most plays in a scoring drive:

17 plays - vs. Liberty (17-80-6:36 FG)
Longest scoring drive:

83 yards - vs. Syracuse (9-83-3:41 TD)
Longest TOP scoring drive:
6:36 - vs. Liberty (17-80-6:36 FG)
Average TOP on offensive scoring drives:
2:21

OPPONENTS

Most plays in a scoring drive: 17 plays - vs. Syracuse (17-75-5:57 TD)
Longest scoring drive: 75 yards - vs. Syracuse (17-75-5:57 TD)
Longest TOP scoring drive: 5:57 - vs. Syracuse (17-75-5:57 TD)
Average TOP on offensive scoring drives: 1:52

TEAM GAME-BY-GAME

VIRGINIA TECH PUNT RETURN REVEIVING PASSING KICK RETURN DATE OPPONENT YDS | TD | LG | NO. | YDS | TD | LG | CMP-ATT-INT | YDS | TD | LG | NO | YDS | TD | LG YDS TD LG OFF Sep 03 Liberty 206 0 37 25 252 4 25 25-41-0 252 4 25 2 61 0 33 5 19 458 16 0 214 400 Sep 10 vs. Tennessee 45 186 2 69 20 214 1 30 20-28-0 1 30 5 106 0 34 0 0 -2 Sep 17 Boston College 50 223 26 16 253 5 16-27-1 47 21 0 21 0 29 476 95 87 462 Sep 24 East Carolina 45 167 3 55 15 295 3 55 15-23-0 295 3 55 3 61 0 26 3 Oct 08 at North Carolina 66 189 2 | 15 | 7 | 75 2 28 7-17-0 75 2 28 1 26 0 26 1 -1 0 0 264 2 52 5 105 39 468 Oct 15 at Syracuse 161 0 16 20 307 2 52 20-33-1 307 0 37 2 13 0 14 Oct 20 Miami Oct 27 at Pittsburgh Nov 05 at Duke Nov 12 Georgia Tech Nov 19 at Notre Dame Nov 26 Virginia Dec 03 Atantic vs. Costal Totals 69 103 1390 17 55 103-169-2 1390 17 55 17 380 21 205 2522 293 1132 0 37 87 Opponent 218 683 6 40 88 1066 7 84 88-197-8 1066 7 84 8 167 0 31 30 0 20 1749 6

GAMES: 6 AVG/RUSH: 3.9 AVG/CATCH: 13.5 PASS EFFIC: 160.86 KR AVG: 22.4 PR AVG: 9.8

ALL PURPOSE AVG/GAME: 522.5 TOTAL OFFENSE AVG/GM: 420.3

		TACKLES			SACKS	FUN	MBLE	PA	SS DEFEN	SE	BLKD	PA	T ATTEMP				
DATE	OPPONENT	SOLO	AST	TOTAL	TFL-YDS	NO-YDS	FF	FR-YDS	INT-YDS	QBH	BRK	KICK	KICK	RUN	RCV	SAF	PTS
Sep 03	Liberty	28	26	54	2.0-7	1.0-6	0	1-0	3-15	5	5	0	4-4	0	0	1	36
Sep 10	vs. Tennessee	33	36	69	7.0-29	2.0-10	0	0-0	1-3	0	3	0	3-3	0	0	0	24
Sep 17	Boston College	17	40	57	8.0-18	0.0-0	1	1-9	1-0	8	6	0	7-7	0	0	0	49
Sep 24	East Carolina	28	48	76	16.0-63	6.0-40	0	1-0	0-0	6	4	2	7-7	0	0	1	54
Oct 08	at North Carolina	30	20	50	10.0-38	2.0-12	1	2-9	2-0	2	7	0	4-4	0	0	0	34
Oct 15	at Syracuse	47	28	75	5.0-15	1.0-2	0	0-0	1-0	7	6	1	1-0	0	1	0	17
Oct 20	Miami																
Oct 27	at Pittsburgh																
Nov 05	at Duke																
Nov 12	Georgia Tech																
Nov 19	at Notre Dame																
Nov 26	Virginia																
Dec 03	Atantic vs. Costal																
	Totals	183	198	381	48.0-170	12.0-70	2	5-18	8-18	28	31	3	26-25	0	1	2	214
	Opponent	237	266	503	33.0-119	8.0-57	7	12-71	2-19	17	12	1	14-13	0	0	0	109

						PUNTING				FIEL	D GOALS		KICKOFFS					
DATE	OPPONENT	NO	YDS	AVG	LG	BLKD	TB	FC	50+	120	ATT-MADE	LG	BLKD	NO	YDS	AVG	TB	OB
Sep 03	Liberty	5	195	39.0	52	0	0	2	1	1	3-2	34	0	7	455	65.0	7	0
Sep 10	vs. Tennessee	5	172	34.4	43	0	0	2	0	1	2-1	26	0	5	325	65.0	5	0
Sep 17	Boston College	6	220	36.7	45	0	0	4	0	4	0-0	0	0	8	534	66.8	6	0
Sep 24	East Carolina	6	272	45.3	57	0	0	2	1	3	1-1	20	0	9	585	65.0	6	0
Oct 08	at North Carolina	5	188	37.6	58	0	1	0	1	1	2-2	35	0	7	455	65.0	5	0
Oct 15	at Syracuse	5	208	41.6	51	0	0	3	2	2	2-1	36	0	4	260	65.0	3	0
Oct 20	Miami																	
Oct 27	at Pittsburgh																	
Nov 05	at Duke																	
Nov 12	Georgia Tech																	
Nov 19	at Notre Dame																	
Nov 26	Virginia																	
Dec 03	Atantic vs. Costal																	
	Totals	32	1255	39.2	58	0	1	13	5	12	10-7	36	0	40	2614	65.3	32	0
	Opponent	42	1762	42.0	62	1	3	8	8	4	8-4	51	2	26	1651	63.5	8	1

TEAM GAME-BY-GAME OPPONENTS

OFFOR			RUSHI	NG			RIAVAN	/ING		PAS	SSING				KICK R	FTUR	N		TOT			
DATE	OPPONENT	NO.	YDS	TD	LG	NO.	YDS	TD	LG	CMP-ATT-INT	YDS	TD	LG	NO	YDS	TD	LG	NO	YDS	TD	LG	OFF
Sep 03	Liberty	35	90	1	12	9	70	0	15	9-27-3	70	0	15	0	0	0	0	1	-2	0	0	160
Sep 10	vs. Tennessee	46	239	3	40	10	91	3	38	10-19-1	91	3	38	0	0	0	0	2	16	0	14	330
Sep 17	Boston College	28	44	0	9	9	80	0	22	9-29-1	80	0	22	2	46	0	31	0	0	0	0	124
Sep 24	East Carolina	35	81	0	25	17	362	2	75	17-34-0	362	2	75	3	61	0	25	2	-4	0	0	443
Oct 08	at North Carolina	29	73	0	23	13	58	0	12	13-33-2	58	0	12	2	39	0	21	0	0	0	0	131
Oct 15	at Syracuse	45	156	2	18	30	405	2	84	30-55-1	405	2	84	1	21	0	21	1	20	0	20	561
Oct 20	Miami																					
Oct 27	at Pittsburgh																					
Nov 05	at Duke																					
Nov 12	Georgia Tech																					
Nov 19	at Notre Dame																					
Nov 26	Virginia																					
Dec 03	Atantic vs. Costal																					
	Opponent totals	218	683	6	40	88	1066	7	84	88-197-8	1066	7	84	8	167	0	31	6	30	0	20	1749
	Virginia Tech	293	1132	9	69	103	1390	17	55	103-169-2	1390	17	55	17	380	0	37	21	205	1	87	2522

GAMES: 6 AVG/RUSH: 3.1 AVG/CATCH: 12.1 PASS EFFIC: 93.73 KR AVG: 20.9 PR AVG: 5.0

ALL PURPOSE AVG/GAME: 327.5 TOTAL OFFENSE AVG/GM: 291.5

			TACKLES				FUN	MBLE	PA	SS DEFEN	SE	BLKD	PA	T ATTEMP	TS		
DATE	OPPONENT	SOLO	AST	TOTAL	TFL-YDS	NO-YDS	FF	FR-YDS	INT-YDS	QBH	BRK	KICK	KICK	RUN	RCV	SAF	PTS
Sep 03	Liberty	48	44	92	3.0-15	1.0-11	3	4-71	0-0	10	3	0	2-1	0	0	0	13
Sep 10	vs. Tennessee	50	30	80	8.0-25	3.0-15	2	5-0	0-0	2	2	0	6-6	0	0	0	45
Sep 17	Boston College	33	62	95	5.0-21	1.0-10	0	0-0	1-19	2	1	0	0-0	0	0	0	0
Sep 24	East Carolina	24	56	80	6.0-13	0.0-0	0	0-0	0-0	0	0	0	2-2	0	0	0	17
Oct 08	at North Carolina	31	62	93	6.0-34	2.0-19	1	2-0	0-0	2	5	0	0-0	0	0	0	3
Oct 15	at Syracuse	52	10	62	5.0-11	1.0-2	1	1-0	1-0	1	1	1	4-4	0	0	0	31
Oct 20	Miami																
Oct 27	at Pittsburgh																
Nov 05	at Duke																
Nov 12	Georgia Tech																
Nov 19	at Notre Dame																
Nov 26	Virginia																
Dec 03	Atantic vs. Costal																
	Opponent totals	237	266	503	33.0-119	8.0-57	7	12-71	2-19	17	12	1	14-13	0	0	0	109
	Virginia Tech	183	198	381	48.0-170	12.0-70	2	5-18	8-18	28	31	3	26-25	0	1	2	214

						PUNTING					FIEL	D GOALS				KICKOFFS		
DATE	OPPONENT	NO	YDS	AVG	LG	BLKD	TB	FC	50+	120	ATT-MADE	LG	BLKD	NO	YDS	AVG	TB	OB
Sep 03	Liberty	8	320	40.0	52	0	0	1	1	1	0-0	0	0	4	263	65.8	1	1
Sep 10	vs. Tennessee	6	255	42.5	53	0	1	3	1	2	2-1	34	0	8	516	64.5	3	0
Sep 17	Boston College	13	537	41.3	51	0	1	1	1	0	0-0	0	0	1	63	63.0	0	0
Sep 24	East Carolina	6	230	38.3	62	1	0	1	2	1	2-1	27	1	5	311	62.2	2	0
Oct 08	at North Carolina	6	274	45.7	53	0	1	1	2	0	1-1	28	0	2	126	63.0	1	0
Oct 15	at Syracuse	3	146	48.7	56	0	0	1	1	0	3-1	51	1	6	372	62.0	1	0
Oct 20	Miami																	
Oct 27	at Pittsburgh																	
Nov 05	at Duke																	
Nov 12	Georgia Tech																	
Nov 19	at Notre Dame																	
Nov 26	Virginia																	
Dec 03	Atantic vs. Costal																	
	Opponent totals	42	1762	42.0	62	1	3	8	8	4	8-4	51	2	26	1651	63.5	8	1
	Virginia Tech	32	1255	39.2	58	0	1	13	5	12	10-7	36	0	40	2614	65.3	32	0

OFFENSE	GAME-B	Y-GAME

RUSHING	NO-YDS/TD	LIBERTY	TENN.	BC	ECU	UNC	SYRACUSE	MIAMI	PITT	DUKE	GT	ND	VA	ACC CHAMP
McMillian, T RB	74-327/3	13-39/0	14-127/1	12-36/1	9-10/0	17-76/1	9-39/0							
Evans, J QB	72-319/2	5-46/0	16-18/0	9-48/0	10-97/1	21-49/1	11-61/0							
Williams, M RB	33-142/1	DNP	DNP	15-81/0	3-8/1	10-30/0	5-23/0							
Rogers, S RB	32-109/0	7-23/0	4-20/0	3-15/0	9-29/0	1-1/0	8-21/0							
McKenzie, S RB	20-76/1	4-22/0	5-21/1	23/0	4-11/0	5-25/0	-							
Motley, B QB	8-68/2	1-5/0	DNP	2-37/1	5-26/1	-	DNP							
Phillips, C WR	11-45/0	5-14/0	-	-	-	4-22/0	2-9/0							
Carroll, C.J. WR	7-35/0	2-24/0	11/0	-	-	1-10/0	3-2/0							
Hodges, B TE	6-32/0	1-4/0	4-22/0	-	-	-	1-6/0							
McClease, D RB	8-27/0	8-27/0	DNP	DNP	DNP	DNP	DNP							
Reid, D.J. RB	3-11/0	-	-	3-11/0	DNP	DNP	-							
Murphy, H WR	1-3/0	1-3/0	DNP	-	-	-	-							
Ford, I WR	1-1/0	-	-	-	1-1/0	-	-							
Click, J QB	2-1/0	DNP	DNP	2-1/0	DNP	DNP	DNP							
Ludwig, M	111/0	-	-	-	-	111/0	-							
TEAM	1453/0	11/0	121/0	23/0	415/0	613/0	-							

RECEIVING	NO-YDS/TD	LIBERTY	TENN.	BC	ECU	UNC	SYRACUSE	MIAMI	PITT	DUKE	GT	ND	VA	ACC CHAMP
Ford, I WR	32-459/5	11-117/1	5-51/0	4-91/2	4-117/1	-	8-83/1							
Phillips, C WR	20-341/2	5-53/1	7-77/0	2-53/0	1-55/1	2-20/0	3-83/0							
Hodges, B TE	18-257/3	3-42/2	3-13/0	4-48/0	2-47/0	1-28/0	5-79/1							
Rogers, S RB	6-85/3		3-47/1	1-4/1	1-12/0	1-22/1	-							
Carroll, C.J. WR	6-81/0	2-9/0	•	2-39/0	-	-	2-33/0							
McMillian, T RB	6-31/2	-	1-3/0	2-11/1	1-13/1	2-4/0	-							
McKenzie, S RB	3-28/0	2-11/0	1-17/0	-	-	-	-							
Peoples, S FB	1-27/0	-	•	-	-	-	1-27/0							
Bradshaw, J WR	3-25/0	-	-	-	3-25/0	-	-							
Cunningham, C TE	3-21/2		-	1-7/1	1-13/0	1-1/1	-							
Wilson, D WR	2-13/0	1-8/0	-	-	1-5/0	DNP	-							
Murphy, H WR	1-12/0	1-12/0	DNP	-	-	-	-							
Deablo, D WR	1-8/0	-	-	-	1-8/0	-	-							
Williams, M RB	1-2/0	DNP	DNP	-	-	-	1-2/0							

PASSING

#4 EVANS, J	ATT	COMP	INT	PCT	YARDS	TD	LONG	SACK	YDS	EFFIC
Liberty	32	20	0	62.5	221	4	25	1	11	161.8
Tennessee	28	20	0	71.4	208	1	30	3	15	145.6
Boston College	23	16	1	69.6	253	5	47	1	10	225.0
East Carolina	20	13	0	65.0	282	3	55	0	0	232.9
North Carolina	17	7	0	41.2	75	2	28	2	19	117.1
Syracuse	33	20	1	60.6	307	2	52	1	2	152.7
TOTALS	153	96	2	62.7	1346	17	55	8	57	170.7

#9 MOTLEY, B	ATT	COMP	INT	PCT	YARDS	TD	LONG	SACK	YDS	EFFIC
Liberty	9	5	0	55.6	31	0	12	0	0	84.5
Boston College	3	0	0	0.0	0	0	0	0	0	0.0
East Carolina	2	2	0	100.0	13	0	8	0	0	154.6
TOTALS	14	7	0	50.0	44	0	12	0	0	76.4

East Carolina 1 0 0 0.0 0	#1 FORD, I	ATT	COMP	INT	PCT	YARDS	TD	LONG	SACK	YDS	EFFIC
TOTALS 1 0 0 0.0 0 0 0 0 0 0.0	East Carolina	1	0	0	0.0	0	0	0	0	0	0.0
	TOTALS	1	0	0	0.0	0	0	0	0	0	0.0

#11 CLICK, J	ATT	COMP	INT	PCT	YARDS	TD	LONG	SACK	YDS	EFFIC
Boston College	1	0	0	0.0	0	0	0	0	0	0.0
TOTALS	1	0	0	0.0	0	0	0	0	0	0.0

DEFENSE	GAME-I	BY-GAM													
TACKLES	UA-A	TOT	LIBERTY	TENN.	BC	ECU	UNC	SYRACUSE	MIAMI	PITT	DUKE	GT	ND	VA	ACC CHAMP
Motuapuaka, A LB	26-31	57	2-5	9-6	2-5	2-6	7-5	4-4							
Edmunds, Tr LB	21-23	44	3-0	0-2	1-6	2-7	5-2	10-6							
Clark, C DB	20-21	41	4-3	6-3	1-3	3-8	3-0	3-4							
Edmunds, Te	15-15	30	3-2	3-4	1-3	4-4	2-2	2-0							
Reynolds, M	12-12	24	1-2	1-2	2-2	0-3	2-0	6-3							
Baron, W DT	12-7	19	1-4	1-2	2-0	1-0	2-1	5-0							
Ekanem, K DE	10-9	19	3-1	3-2	1-2	1-4	-	2-0							
Mihota, V DL	9-10	19	1-3	1-0	0-2	1-0	2-3	4-2							
Facyson, B CB	15-4	19	3-0	1-1	3-1	3-1	2-1	3-0							
Hill, T DE	5-9	14	0-2	1-1	0-2	2-1	1-0	1-3							
Alexander, A CB	8-5	13	DNP	1-1	2-2	2-1	0-1	3-0							
Walker, R DT	5-7	12	-	0-1	0-3	2-1	1-0	2-2							
Williams, N DT	6-4	10	2-1	2-2	-	2-0	0-1	-							
Settle, T DT	3-6	9	-	2-1	0-1	0-2	1-1	0-1							
Stroman, G DB	2-6	8	2-0	-	0-2	0-1	0-1	0-2							
Shegog, A LB	3-5	8	1-0	0-2	-	1-3	-	1-0							
Beckett, T CB	1-3	4	-	0-1	1-2	-	-	-							
Huelskamp, S LB	1-3	4	1-1	0-2	-	-	-	-							
Greene, D	2-1	3	-	2-0	0-1	-	-	-							
Newsome, D	0-2	2	-	0-1	0-1	-	DNP	DNP							
Williams, C CB	1-1	2	-	-	1-1	-	-	-							
Peoples, S	0-2	2	-	-	-	0-2	-	-							
Ludwig, M	1-1	2	-	0-1	-	-	-	1-0							
Quillen, J DB	1-1	2	-	DNP	0-1	DNP	1-0	-							
Phillips, C	0-2	2	-	-	-	0-1	0-1	-							
Gaines, H DE	0-2	2	DNP	DNP	-	0-1	0-1	-							
Taylor, J DE	0-2	2	0-1	0-1	DNP	DNP	DNP	DNP							
Sobczak, S DT	0-2	2	-	DNP	-	0-1	-	0-1							
Floyd, R DB	0-1	1	-	-	_	0-1	-	-							
Deablo, D	1-0	1	-	-	_	-	1-0	_							
Galante, J CB	0-1	1	0-1	-	_	_	-	DNP							
Dooley, S DE	1-0	1	U-1	DNP	-	1-0	-	- DINI							
Carpenter, A	1-0	1	DNP	DNP	DNP	1-0	DNP	DNP							
	1-0	1		DNP	DNP	DNP	DNP	DNP							
Moss, J LB	1-0		1-0	DINP	UNP	DINP	DINA	DINP							

SACKS	UA-A	TOT	LIBERTY	TENN.	BC	ECU	UNC	SYRACUSE	MIAMI	PITT	DUKE	GT	ND	VA	ACC CHAMP
Ekanem, K DE	3-3	4.5	1.0-6	1.5-9	-	2.0-13	-	-							
Edmunds, Tr LB	2-1	2.5	-	-	-	1.5-8	1.0-6	-							
Baron, W DT	1-1	1.5	-	-	-	-	0.5-3	1.0-2							
Motuapuaka, A LB	0-2	1.0	-	-	-	0.5-2	0.5-3	-							
Gaines, H DE	0-1	0.5	DNP	DNP	-	0.5-1	-	-							
Shegog, A LB	0-1	0.5	-	-	-	0.5-1	-	-							
Williams, N DT	0-1	0.5	-	0.5-1	-	-	-	-							
Phillips, C	0-1	0.5	-	-	-	0.5-8	-	-							
Floyd, R DB	0-1	0.5	-	-	-	0.5-7	-	-	·						

DEFENSE G	AME-B	Y-GAME	•												
TACKLES FOR LOSS	UA-A	TOT	LIBERTY	TENN.	BC	ECU	UNC	SYRACUSE	MIAMI	PITT	DUKE	GT	ND	VA	ACC CHAMP
Edmunds, Tr LB	5-8	9.0	1.0-1	0.5-2	2.5-5	2.0-9	1.5-6	1.5-11							
Ekanem, K DE	3-5	5.5	1.0-6	1.5-9	1.0-1	2.0-13	-	-							
Baron, W DT	4-2	5.0	-	0.5-3	1.0-3	1.0-2	0.5-3	2.0-3							
Mihota, V DL	2-4	4.0	-	-	0.5-1	-	2.0-3	1.5-1							
Motuapuaka, A LB	2-2	3.0	-	1.0-5	-	0.5-2	1.5-4	-							
Walker, R DT	2-2	3.0	-	-	0.5-2	2.5-5	-	-							
Hill, T DE	2-1	2.5	-	-	0.5-2	2.0-4	-	-							
Settle, T DT	1-3	2.5	-	1.5-4	-	0.5-1	0.5-1	-							
Reynolds, M	2-1	2.5	-	1.0-4	0.5-2	-	1.0-1	-							
Williams, N DT	1-2	2.0	-	0.5-1	-	1.0-3	0.5-0	-							
Shegog, A LB	1-1	1.5	-	-	-	1.5-4	-	-							
Facyson, B CB	1-1	1.5	-	-	1.0-2	-	0.5-9	-							
Phillips, C	0-2	1.0	-	-	-	0.5-8	0.5-9	-							
Alexander, A CB	0-2	1.0	DNP	-	0.5-0	-	0.5-1	-							
Dooley, S DE	1-0	1.0	-	DNP	-	1.0-3	-	-							
Clark, C DB	1-0	1.0	-	-	-	-	1.0-1	-							
Edmunds, Te	0-1	0.5	-	-	-	0.5-1	-	-							
Gaines, H DE	0-1	0.5	DNP	DNP	-	0.5-1	-	-							
Floyd, R DB	0-1	0.5	-	-	-	0.5-7	-	-							
Taylor, J DE	0-1	0.5	-	0.5-1	DNP	DNP	DNP	DNP							

RETURNS G	AME-BY	-GAME												
PUNT RETURNS	NO-YDS	LIBERTY	TENN.	BC	ECU	UNC	SYRACUSE	MIAMI	PITT	DUKE	GT	ND	VA	ACC CHAMP
Stroman, G	15-178	3-22	-	7-50	2-94	11	2-13							
Carroll, C.J.	3-36	1-2	-	2-34	-	-	-							
Phillips, C	1-1	-	-	-	1-1	-	-							
TEAM	12	-	12	-	-	-	-							
Williams, C	18	18	-	-	-	-	-							

KICK RETURNS	NO-YDS	LIBERTY	TENN.	BC	ECU	UNC	SYRACUSE	MIAMI	PITT	DUKE	GT	ND	VA	ACC CHAMP
Stroman, G	16-365	2-61	5-106	1-21	3-61	1-26	4-90							
Greene, D	1-15	-	-	-	-	-	1-15							

INT. RETURNS	NO-YDS	LIBERTY	TENN.	BC	ECU	UNC	SYRACUSE	MIAMI	PITT	DUKE	GT	ND	VA	ACC CHAMP
Stroman, G	3-0	2-0	-	-	-	1-0	-							
Edmunds, Te	2-15	1-15	-	-	-	-	1-0							
Motuapuaka, A	1-0	-	-	-	-	1-0	-							
Alexander, A	1-0	DNP	-	1-0	-	-	-							
Reynolds, M	1-3	-	1-3	-	-	-	-							

FUMBLE RETURNS	NO-YDS	LIBERTY	TENN.	BC	ECU	UNC	SYRACUSE	MIAMI	PITT	DUKE	GT	ND	VA	ACC CHAMP
Motuapuaka, A	1-9	-	-	1-9	-	-	-							
Baron, W	1-9	-	-	-	-	1-9	_							

	MES PLAYE		LIDEDTY	TENN	DC.	FOU	IINC	CADACHEL	BALOBAL	DITT	DUVE	OT.	ND	WA	ACC CHAMP
NO.	NAME Alexander, A	GP/GS 5/-	LIBERTY 	TENIN. XXX	EC XXX	XXX	UN C XXX	SYRACUSE XXX	MIAMI	PITT	DUKE	GT	ND	VA	ACC CHAMP
	Banks, E	2/-				XXX	XXX								
60	Baron, W	6/6	START	START	START	START	START	START							
14	Beckett, T	6/-	XXX	XXX	XXX	XXX	XXX	XXX							
15 82	Bradshaw, J Burke, X	6/-	XXX	XXX	XXX	XXX	XXX	XXX							
8H	Bynum, W	6/-	XXX	XXX	XXX	XXX	XXX	XXX							
38	Carpenter, A	1/-				XXX									
86	Carroll, C.J.	6/-	XXX	XXX	XXX	XXX	XXX	XXX							
61	Chung, K	3/2		START	START	XXX									
19 10	Clark, C Click, J	6/6	START	START	START XXX	START	START	START							
72	Conte, A	6/6	START	START	START	START	START	START							
85	Cunningham, C	6/-	XXX	XXX	XXX	XXX	XXX	XXX							
88	Deablo, D	6/-	XXX	XXX	XXX	XXX	XXX	XXX							
43	Dooley, S	5/-	XXX		XXX	XXX	XXX	XXX							
13	Durkin, C	3/-	XXX	 OTADT	XXX	 OTADT	XXX	 CTADT							
49	Edmunds, Te Edmunds, Tr	6/6 6/6	START START	START START	START START	START START	START START	START START							
4D	Ekanem, K	6/6	START	START	START	START	START	START							
4	Evans, J	6/6	START	START	START	START	START	START							
31	Facyson, B	6/6	START	START	START	START	START	START							
21	Floyd, R	6/-	XXX	XXX	XXX	XXX	XXX	XXX							
1	Ford, I	6/6	START	START	START	START	START	START							
11 37	Gaines, H Galante, J	4/- 5/-	XXX	XXX	XXX	XXX	XXX	XXX							
64	Gallo, E	5/4	START		XXX	START	START	START							
23	Greene, D	6/-	XXX	XXX	XXX	XXX	XXX	XXX							
94	Hill, T	6/-	XXX	XXX	XXX	XXX	XXX	XXX							
7	Hodges, B	6/6	START	START	START	START	START	START							
56 83	Huelskamp, S Kumah, E	6/- 5/-	XXX	XXX	XXX	XXX	XXX	XXX							
90	Ludwig, M	6/-	XXX	XXX	XXX	XXX	XXX	XXX							
33	McClease, D	1/-	XXX												
28	McKenzie, S	6/-	XXX	XXX	XXX	XXX	XXX	XXX							
71	McLaughlin, J	6/6	START	START	START	START	START	START							
34	McMillian, T	6/3	XXX START	START	START	START	XXX START	XXX							
99	Mihota, V Mitchell, B	6/6 2/-		START	START XXX	START XXX		START							
95	Moon, C	1/-				XXX									
50	Moss, J	1/-	XXX												
9	Motley, B	4/-	XXX		XXX	XXX	XXX								
54	Motuapuaka, A	6/6	START	START	START	START	START	START							
12 20	Murphy, H Newsome, D	5/- 4/-	XXX	XXX	XXX	XXX	XXX	XXX							
_	Nijman, Y	6/6	START	START	START	START	START	START							
67		2/-					XXX	XXX							
	Payne, S	2/-	XXX		XXX										
	Peoples, S	6/4	START	XXX	XXX	START	START	START							
	Pettit, C Pfaff, B	6/2	START XXX	START XXX	XXX	XXX	XXX	XXX							
5	Phillips, C	6/6	START	START	START	START	START	START							
62	Plantin, D	1/-			XXX										
26	Quillen, J	4/-	XXX		XXX		XXX	XXX							
	Reid, D.J.	4/-	XXX	XXX	XXX			XXX							
6	Reynolds, M	6/6	START	START	START	START	START	START							
97	Rogers, S Settle, T	6/5 6/-	START XXX	START XXX	START XXX	XXX	START XXX	START XXX							
24	-	6/-	XXX	XXX	XXX	XXX	XXX	XXX							
46	Slye, Joey	6/-	XXX	XXX	XXX	XXX	XXX	XXX							
79	Smith, T	6/-	XXX	XXX	XXX	XXX	XXX	XXX							
	Sobczak, S	5/-	XXX	 OTADT	XXX	XXX	XXX	XXX							
3 87	Stroman, G Taylor, C	6/6 5/-	START	START XXX	START XXX	START XXX	START XXX	START							
96	Taylor, J	2/-	XXX	XXX											
57	Teller, W	6/4	XXX	XXX	START	START	START	START							
98	Walker, R	6/-	XXX	XXX	XXX	XXX	XXX	XXX							
	Williams, C	6/-	XXX	XXX	XXX	XXX	XXX	XXX							
	Williams, M	4/-	 CTADT	 CTADT	XXX	XXX	XXX	XXX							
8 89	Williams, N Wilson, D	6/6 5/-	START XXX	START XXX	START XXX	START XXX	START	START XXX							
נט	willouil, D	J 3/-		\/\/\	\/\/\				I			1	1	1	1

BY-QUARTER STATISTIC 3RD-DOWN CONVERSIONS

SKD-D	JWN CONVERSION	<u> </u>													
DATE	OPPONENT		SCORE	OVE	RALL	1ST	QTR	2ND	QTR	3RD	QTR	4TH	QTR	OT	QTR
Sep 03	Liberty	W	36-13	10-20	50.0%	1-3	33.3%	3-7	42.9%	2-4	50.0%	4-6	66.7%		
Sep 10	vs. Tennessee	L	24-45	6-13	46.2%	4-5	80.0%	0-3	0.0%	0-3	0.0%	2-2	100.0%		
Sep 17	Boston College	W	49-0	7-14	50.0%	2-4	50.0%	0-3	0.0%	1-2	50.0%	4-5	80.0%		
Sep 24	East Carolina	W	54-17	5-14	35.7%	1-4	25.0%	1-2	50.0%	2-5	40.0%	1-3	33.3%		
Oct 08	at North Carolina	W	34-3	8-20	40.0%	1-6	16.7%	3-5	60.0%	1-4	25.0%	3-5	60.0%		
Oct 15	at Syracuse	L	17-31	4-13	30.8%	1-5	20.0%	2-5	40.0%	1-2	50.0%	0-1	0.0%		
Oct 20	Miami														
Oct 27	at Pittsburgh														
Nov 05	at Duke														
Nov 12	Georgia Tech														
Nov 19	at Notre Dame														
Nov 26	Virginia														
Dec 03	Atantic vs. Costal				·										
	Virginia Tech			40-94	42.6%	10-27	37.0%	9-25	36.0%	7-20	35.0%	14-22	63.6%	0-0	0.0%
	Opponents			24-94	25.5%	4-25	16.0%	7-26	26.9%	6-26	23.1%	7-17	41.2%	0-0	0.0%

4TH-DC	WN CONVERSION	S													
DATE	OPPONENT		SCORE	OVE	RALL	1ST	QTR	2ND	QTR	3RD	QTR	4TH	QTR	OT	QTR
Sep 03	Liberty	W	36-13	1-1	100.0%	0-0	0.0%	1-1	100.0%	0-0	0.0%	0-0	0.0%		
Sep 10	vs. Tennessee	L	24-45	0-0	0.0%	0-0	0.0%	0-0	0.0%	0-0	0.0%	0-0	0.0%		
Sep 17	Boston College	W	49-0	1-1	100.0%	0-0	0.0%	0-0	0.0%	1-1	100.0%	0-0	0.0%		
Sep 24	East Carolina	W	54-17	0-2	0.0%	0-0	0.0%	0-0	0.0%	0-1	0.0%	0-1	0.0%		
Oct 08	at North Carolina	W	34-3	1-2	50.0%	0-0	0.0%	0-0	0.0%	1-2	50.0%	0-0	0.0%		
Oct 15	at Syracuse	L	17-31	0-1	0.0%	0-0	0.0%	0-1	0.0%	0-0	0.0%	0-0	0.0%		
Oct 20	Miami														
Oct 27	at Pittsburgh														
Nov 05	at Duke														
Nov 12	Georgia Tech														
Nov 19	at Notre Dame														
Nov 26	Virginia														
Dec 03	Atantic vs. Costal														
	Virginia Tech			3-7	42.9%	0-0	0.0%	1-2	50.0%	2-4	50.0%	0-1	0.0%	0-0	0.0%
	Opponents			5-14	35.7%	1-3	33.3%	1-3	33.3%	2-6	33.3%	1-2	50.0%	0-0	0.0%

TIME O	F POSSESSION							
	OPPONENT		SCORE	OVERALL	1ST QTR	2ND QTR	3RD QTR	4TH QTR
Sep 03	Liberty	W	36-13	33:42	5:50	9:10	7:19	11:23
Sep 10	vs. Tennessee	L	24-45	31:44	10:53	7:32	6:01	7:18
Sep 17	Boston College	W	49-0	35:15	8:27	7:46	7:58	11:04
Sep 24	East Carolina	W	54-17	30:03	6:36	7:12	9:02	7:13
Oct 08	at North Carolina	W	34-3	39:59	9:05	9:47	7:41	13:26
Oct 15	at Syracuse	L	17-31	26:35	8:36	7:10	7:30	3:19
Oct 20	Miami							
Oct 27	at Pittsburgh							
Nov 05	at Duke							
Nov 12	Georgia Tech							
Nov 19	at Notre Dame							
Nov 26	Virginia							
Dec 03	Atantic vs. Costal							
	Virginio Took	Total		197:18	49:27	48:37	45:31	53:43
	Virginia Tech	Avg.		32:53	8:14	8:06	7:35	8:57
	0	Total		162:42	40:33	41:23	44:29	36:17
	Opponents	Avg.		27:07	6:45	6:53	7:24	6:02

	National	Conference				Conference	
Statistic	Rank	Rank	Value	National Leader	Value	Leader	Value
3rd Down Conversion Pct (127 ranked)	51	8	0.426	Western Mich.	0.554	Clemson	0.486
3rd Down Conversion Pct Defense (128 ranked)	5	1	0.255	Michigan	0.122	Virginia Tech	0.255
4th Down Conversion Pct (128 ranked)	88	11	0.429	Western Mich.	0.917	Pittsburgh	0.750
4th Down Conversion Pct Defense (126 ranked)	24	3	0.357	Duke LaMonroe	0.000 0.000	Duke	0.000
Blocked Kicks (30 ranked)	4	1	3	Texas Oklahoma St. Texas St.	4 4 4	Miami (FL) Virginia Tech	3
Blocked Kicks Allowed (125 ranked)	63	4	1	62 teams tied	0	Georgia Tech Virginia Wake Forest	0 0 0
Blocked Punts (8 ranked)	8	2	1	7 teams tied	2	Miami (FL)	2
Blocked Punts Allowed (128 ranked)	1	1	0	96 teams tied	0	12 teams tied	0
Completion Percentage (128 ranked)	41	8	0.609	Washington	0.727	North Carolina	0.705
Defensive TDs (14 ranked)				Alabama	8	Pittsburgh	3
Fewest Penalties (128 ranked)	36	4	35	Navy	11	Georgia Tech	22
Fewest Penalties Per Game (128 ranked)	51	5	5.83	Navy	2.20	Georgia Tech	3.14
Fewest Penalty Yards (128 ranked)	34	4	299	Navy	96	Georgia Tech	225
Fewest Penalty Yards Per Game (128 ranked)	41	4	49.83	Navy	19.20	Georgia Tech	32.14
First Downs Defense (128 ranked)	5	2	89	Michigan	68	Boston College	78
First Downs Offense (128 ranked)	90	12	127	Houston	195	Florida St.	188
Fumbles Lost (128 ranked)	128		12	8 teams tied	1	Miami (FL)	2
Fumbles Recovered (121 ranked)	41		5	Washington	12	Duke Wake Forest Pittsburgh	7 7 7
Kickoff Return Defense (128 ranked)	63	Ω	20.88	Wisconsin	14.69	Clemson	15.44
Kickoff Returns (128 ranked)	49	7	22.35	Air Force	35.25	Pittsburgh	31.41
	63		37.66	Utah	47.10	North Carolina St.	42.06
Net Punting (128 ranked) Passes Had Intercepted (128 ranked)	2		2	Western Mich.	0	North Carolina Virginia Tech Pittsburgh	2 2 2
Passes Intercepted (127 ranked)	20	3	8	Troy	14	Clemson	11
Passing Offense (128 ranked)	67		232.7	Texas Tech	510.8	Syracuse	346.1
Passing Yards Allowed (128 ranked)	20		177.7	Michigan	113.7	Boston College	149.7
Passing Yards per Completion (128 ranked)	30		13.55	Air Force	27.65	Georgia Tech	16.92
Punt Return Defense (128 ranked)	39		5.00	Auburn	-1.50	North Carolina	0.17
Punt Returns (128 ranked)	40	9	9.76	Syracuse	21.11	Syracuse	21.11
· · · · ·	17		0.714	Ohio St.	0.625	Wake Forest	0.682
Red Zone Offense (128 ranked) Red Zone Offense (128 ranked)	68		0.714	Kansas St. Georgia St.	1.000	Florida St.	0.002
Dushing Defence (400 seeled)	17	4	110.0	-		Nauth Cavalina Ct	05.0
Rushing Defense (128 ranked)	17	4	113.8	Alabama	63.9	North Carolina St.	95.3
Rushing Offense (128 ranked)	51		188.7	Army West Point	366.8	Louisville	305.7
Sacks Allowed (128 ranked)	27		1.33	Troy	0.17	Pittsburgh	0.71
Scoring Defense (128 ranked)	15		18.2	Michigan	10.3	Miami (FL)	14.0
Scoring Offense (128 ranked)	34		35.7	Louisville	52.3	Louisville	52.3
Tackles for Loss Allowed (128 ranked)	50		5.50	Missouri	2.00	Miami (FL)	3.50
Team Passing Efficiency (128 ranked)	11		161.16	Washington	208.37	Virginia Tech	161.16
Team Passing Efficiency Defense (128 ranked)	6	2	93.73	Florida	80.82	Clemson	90.94
Team Sacks (128 ranked)	71	12	2.00	Washington Michigan	4.00 4.00	Pittsburgh Clemson	3.57 3.57
Team Tackles for Loss (128 ranked)	13	3	8.0	Miami (FL)	10.5	Miami (FL)	10.5
Time of Possession (128 ranked)	25	4	32:53	Utah	35:47	Florida St.	35:39
Total Defense (128 ranked)	7	2	291.5	Michigan	212.8	Boston College	253.0
Total Offense (128 ranked)	59	8	421.3	Louisville	627.5	Louisville	627.5
Turnover Margin (128 ranked)	73	8	-0.17	Washington	2.17	Wake Forest Florida St.	0.86 0.86
Turnovers Gained (127 ranked)	28	5	13	Memphis	18	Clemson	16
Turnovers Lost (128 ranked)	113		14	Western Mich.	'	Pittsburgh	6
Winning Percentage (128 ranked)	33	7	0.667	11 teams tied	1.000	Clemson	1.000

Statistic	Player	National Rank	Conference Rank	Volum	National Loader	Value	Conference Leader	Value
	Player			1	National Leader		1	1
All Purpose (200 ranked)	Greg Stroman	146	15	90.50	Donnel Pumphrey, San Diego St.	207.00	Dalvin Cook, Florida St.	179.43
Blocked Kicks (3 ranked)					Trey Hendrickson, Fla. Atlantic Vincent Taylor, Oklahoma St.	3	RJ McIntosh, Miami (FL)	2
Combined Kick Returns (199 ranked)	Greg Stroman	9	3	543	Charles Nelson, Oregon	736	Quadree Henderson, Pittsburgh	687
Completion Percentage (112 ranked)	Jerod Evans	32	5	0.627	Jake Browning, Washington	0.722	Mitch Trubisky, North Carolina	0.705
Completions Per Game (99 ranked)	Jerod Evans	73	10	16.00	Luke Falk, Washington St.	35.17	Eric Dungey, Syracuse	27.43
Field Goal Percentage (103 ranked)	Joey Slye	59	4	0.700	5 players tied	1.000	Mike Weaver, Wake Forest	0.818
Field Goals Per Game (126 ranked)	Joey Slye	46	3	1.17	Zane Gonzalez, Arizona St.	2.71	Ricky Aguayo, Florida St.	2.00
Forced Fumbles (70 ranked)					Jimmie Gilbert, Colorado	0.71	James Hearns, Louisville Harold Landry, Boston College	0.67 0.67
Fumbles Recovered (59 ranked)	Woody Baron	59	6	1	Keishawn Bierria, Washington	5	5 players tied	2
	Terrell Edmunds Tremaine Edmunds	59 59	6	1				
	Der'Woun Greene Andrew Motuapuaka	59 59	6	1				
Interceptions Per Game (143 ranked)		11	2	0.5	Blace Brown, Troy	0.8	Tarvarus McFadden, Florida St.	0.7
interceptions Fer Game (143 ranked)	Terrell Edmunds	57	7	0.3	Jalen Tabor, Florida	0.8	Tarvarus Micradueri, Florida St.	0.7
	Adonis Alexander	143	13	0.2				
Kickoff Return TDs (2 ranked)					Quadree Henderson, Pittsburgh		Quadree Henderson, Pittsburgh	2
Kickoff Returns (104 ranked)	Greg Stroman	47	8	22.8	Tim McVey, Air Force	39.8	Quadree Henderson, Pittsburgh	35.9
Passes Defended (41 ranked)	Terrell Edmunds Adonis Alexander 143 13 0.2 Jalen Tabor, Florida 0.8	Breon Borders, Duke	1.6					
	Brandon r doyoon							
Passing Efficiency (112 ranked)	Jerod Evans	7	1	171.0	Jake Browning, Washington	204.9	Jerod Evans, Virginia Tech	171.0
Passing TDs (123 ranked)	Jerod Evans	10	2	17	Logan Woodside, Toledo	24	Deshaun Watson, Clemson	20
Passing Yards (130 ranked)	Jerod Evans	59	9	1,352	Patrick Mahomes, Texas Tech	2,579	Eric Dungey, Syracuse	2,197
Passing Yards Per Game (130 ranked)	Jerod Evans	53	9	225.3	Patrick Mahomes, Texas Tech	429.8	Eric Dungey, Syracuse	313.9
Passing Yards per Completion (112 ranked)	Jerod Evans	14	2	14.08	Billy Bahl, Miami (OH)	16.72	Lamar Jackson, Louisville	15.84
Points Responsible For (194 ranked)				1	Lamar Jackson, Louisville	180	Lamar Jackson, Louisville	180
Points Responsible For Per Game (188 ranked)		1 -			Lamar Jackson, Louisville	30.0	Lamar Jackson, Louisville	30.0
Punt Return TDs (3 ranked)							5 players tied	1
Punt Returns (67 ranked)	Greg Stroman	18	7	11 9			Jesus Wilson, Florida St.	17.2
Punting (106 ranked)							Nicholas Conte, Virginia	45.2
Receiving TDs (182 ranked)	-						Deon Cain, Clemson	6
,	Bucky Hodges	94	13	3			Stacy Coley, Miami (FL)	6
		1 -		1			Amba Etta-Tawo, Syracuse	6
		182	25	2				
Describe Vauda (000 realized)			7		Trank Tarday I arriainna Tark	007	Amba Fila Taura Curasura	000
Receiving Yards (200 ranked)	Isaiah Ford Cam Phillips	56 143	19	459 341	Trent Taylor, Louisiana Tech	987	Amba Etta-Tawo, Syracuse	930
Receiving Yards Per Game (200 ranked)	Isaiah Ford Cam Phillips	47 129	5 15	76.5 56.8	Carlos Henderson, Louisiana Tech	147.3	Amba Etta-Tawo, Syracuse	132.9
Receptions Per Game (199 ranked)	Isaiah Ford	50	6	5.3	Zay Jones, East Carolina	14.0	Ryan Switzer, North Carolina	8.3
Rush Yards Per Carry (181 ranked)	Jerod Evans	127	13	4.43	Derrius Guice, LSU	9.10	Brandon Radcliff, Louisville	8.09
Durking TD (400 grades)	Travon McMillian	128	14	4.42		45	Lanca taska a Lanka Ma	45
Rushing TDs (139 ranked)	Travon McMillian	139	20	3	Lamar Jackson, Louisville	15	Lamar Jackson, Louisville	15
Rushing Yards (200 ranked)	Travon McMillian Jerod Evans	158 171	19 20	327 319	Donnel Pumphrey, San Diego St.	1,111	Dalvin Cook, Florida St.	900
Rushing Yards Per Game (200 ranked)	Travon McMillian Jerod Evans	144 154	17 19	54.5 53.2	Donnel Pumphrey, San Diego St.	185.2	Lamar Jackson, Louisville	138.7
Sacks (106 ranked)	Ken Ekanem	40	6	0.75	Ejuan Price, Pittsburgh	1.29	Ejuan Price, Pittsburgh	1.29
Scoring (199 ranked)	Joey Slye	76	8	7.7	Lamar Jackson, Louisville	15.0	Lamar Jackson, Louisville	15.0
Solo Tackles (57 ranked)					Nate Holley, Kent St.	8.7	Quin Blanding, Virginia	6.0
Tackles For Loss (39 ranked)	Tremaine Edmunds	15	4	1.5	Haason Reddick, Temple	2.0	Ejuan Price, Pittsburgh	1.9
Total Interceptions (50 ranked)	Greg Stroman	10	2	3	Tarvarus McFadden, Florida St.	5	Tarvarus McFadden, Florida St.	5
T. 10% (0)	Terrell Edmunds	50	7	2	Kai Nacua, BYU	5		4
Total Offense (200 ranked)	Jerod Evans	32	6	278.5	Patrick Mahomes, Texas Tech	455.2	Lamar Jackson, Louisville	439.7
Total Points Scored (147 ranked)	Joey Slye	93	11	46	Lamar Jackson, Louisville	90	Lamar Jackson, Louisville	90
Total Tackles (144 ranked)	Andrew Motuapuaka Tremaine Edmunds	25 133	3 19	9.5 7.3	Rodney Butler, New Mexico St.	14.8	Micah Kiser, Virginia	11.2
Total Touchdowns (113 ranked)	Isaiah Ford	113	16	5	Lamar Jackson, Louisville	15	Lamar Jackson, Louisville	15
<u></u>	Travon McMillian	113	16	5	 			
Yards per Pass Attempt (112 ranked)	Jerod Evans	15	2	8.84	Logan Woodside, Toledo	11.12	Lamar Jackson, Louisville	9.21
Yards per Reception (200 ranked)	Cam Phillips Isaiah Ford	61 151	8 19	17.05 14.34	Jalen Robinette, Air Force	28.42	Stephen Louis, North Carolina St.	22.44



VS. MIAMI WEEK - MEDIA SCHEDULE Tuesday Wednesday Thursday **Friday** Monday Sunday ACC Teleconference GAME DAY vs. Media Luncheon No availability No availability No availability 11:00-1 p.m. 11:50 a.m. Miami - 7 p.m. **Saturday** Coach Fuente Postgame: Coaches Coaches Fuente,

Fuente, Foster &

select players

VIRGINIA TECH MEDIA INFORMATION

Foster &

select players

MONDAY - MEDIA LUNCHEON - MODIFIED, INTERVIEWS BEGIN AT 11:30

Mondays, media members are invited to the Veatch Family Lounge, which is located on the second floor of the Jamerson Athletic Center, to take part in a joint press conference with Coach Justin Fuente and selected players in the football player's lounge. A light lunch is served at 11:30 a.m. with interviews beginning at 12 p.m., with Coach Fuente starting at the podium. The players and coaches who come to Monday's media luncheon will not be available post-practice on Tuesday.

A video feed of the press conference is available for free, both live and archived, on hokiesportscom. Media may watch this feed outside of the Veatch Family Lounge, but can not ask questions.

Media may ONLY park in the softball/track lot without a visitor's pass. Tickets will be the responsibility of the offender.

TUESDAY - MEDIA INTERVIEWS - CANCELED FOR THIS WEEK

Tuesdays, selected individuals will be available post practice. These interviews will take place outside the Veatch Family Lounge at approximately 6 p.m.

Media members are asked to wait in the basketball work area located in Cassell Coliseum until a member of the Strategic Communications staff brings the media members to the lounge area.

Media coming for campus for post-practice interviews do not need a visitor's parking pass (after 5 p.m.). If members plan to come on campus during normal business hours (8 a.m. to 5 p.m.), they must stop at the Visitor's Center and get a parking pass Tickets will be the responsibility of the offender.

WEDNESDAY - ACC TELECONFERENCE

The ACC football coaches will be featured on a weekly teleconference, beginning Wednesday, Aug. 31 and continuing each Wednesday until Nov. 22. Each coach will be available for 10 minutes, with Coach Justin Fuente scheduled to start at 11:50 a.m.

Members of the media can secure the number by contacting the ACC office at (336) 851-6062.

ACC VIDEO CLIP SERVICE

ACC Advanced Media will utilize the ACC Video Clip Service (AVCS) to provide football highlights and press conference excerpts to broadcast media across the conference footprint. This service will provide video content to media outlets in a more timely fashion, in an easy to access and download format, at no cost. To register for the AVCS contact Scott McBurney, Assistant Commissioner/ACC Advanced Media, at smcburney@theacc.org or call 336.369.4646.

WWW.HOKIESPORTS.COM

The official web site of Virginia Tech athletics is home to all the football knowledge you need. Schedules, results, rosters, bios, stats, general releases and game notes can be found here and are always up to date. The Gameday section (only available for home games) has live stats, radio and television coverage information and other pertinent information.

HOKIESPORTS.COM/MEDIA

This media-only, password-protected web site is designed to make the media's job easier. Here you will find high-resolution, color head shots of every Tech football player and coach available to download, along with logos and other information.

HOKIESPORTS.COM/MEDIA/CREDENTIALS

Tech's online site to request single-game press box or photo credentials. No email requests please! **WWW.THEACC.COM**

Updated standings, results, schedules, stats and notes are on the site each week during the season.

WWW.COLLEGEPRESSBOX.COM

collegepressbox.com is the official media web site for ACC football. Access and download weekly game notes, quotes, stats, media guides and more for the conference and each of its 12 member schools. Login information will be distributed to accredited media or you can apply for a password by sending an e-mail to password@collegepressbox.com.

JUST VIRGINIA TECH, PLEASE

While the full name of the school is Virginia Polytechnic Institute and State University, the school is commonly referred to as "Virginia Tech."

Founded in 1872, as Virginia Agricultural and Mechanical College, the university changed its named to Virginia Polytechnic Institute in 1896.

Fans of the athletic department, as well as media covering the Hokies, shortened the name to VPI, but it eventually became Virginia Tech.

The "State University" was added in 1970 to bring the official title to what it is today. Those covering Hokie athletics are asked to refer to the university as simply "Virginia Tech."

Virginia Tech University, VPI and SU, VPI&SU, VT or VA Tech are not recognized names and should not be used.

WHO TO CONTACT

STRATEGIC COMMUNICATIONS OFFICE

21 Beamer Way Room 460, Jamerson Athletic Center Blacksburg, Va. 24061

Office: (540) 231-6726 • Fax: (540) 231-6984

Virginia Tech Football Contacts

Requests for Coaches, Players
Associate AD, Strategic Communications
Pete Moris
540.231.9965 | morisvt@vt.edu

Requests for Credentials

No availability

Associate Dir., Strategic Communications Marc Mullen 540.231.1894 | marcm@vt.edu

Assistant Dir., Strategic Communications Peter Long 540.231.3387 | Ipeter@vt.edu

Requests for Photographs
Director, Photography and Design
Dave Knachel
540.231.1838 | dknachel@vt.edu

Requests for Virginia Tech Radio
Assistant Director of Broadcast Services
Andrew Allegretta
540.961.7604 ext. 5
| andrew.allegretta@img.com

VIRGINIA TECH FOOTBALL IN SOCIAL MEDIA



FACEBOOK facebook.com/hokiesports

racebook.com/nextesport



TWITTER

@VT Football

@V1_1 OOIDAI



INSTAGRAM vthokiefootball



SNAPCHAT HokieSports