

AMERICA'S LONGEST ACTIVE BOWL STREAK - 23 STRAIGHT | 11 CONFERENCE TITLES - 4 ACC TITLES | HOME OF THE #LPD - 752.0 SACKS & 349 INTS LEAD FBS SINCE 1996 | 100% GRADUATION RATE OF SENIORS SINCE 2012



#### HOMECOMING FOR HOKIES VS. ECU

The Hokies are 2-1 under Justin Fuente after a 49-0 win vs. Boston College (9/17).

 Fuente is seeking to register a third straight win at Lane Stadium to begin his Tech tenure. Lane opened in 1965 and Jerry Claiborne won his first three games in the facility.

· ECU is led by first-year head coach Scottie Montgomery. The Pirates are 2-1 after suffering a 20-15 loss at South Carolina (9/17).

VT is 13-7 all-time against ECU, but is seeking

to snap a two-game losing streak to the Pirates. ECU owns a six-game victory streak vs. ACC foes, including a 33-30 win vs. NC State (9/10). Virginia Tech was the last ACC team to defeat

ECU, getting a 15-10 win (9/14/13).

#### THE #LPD LIVES HERE

· Tech ranks second in the FBS in total defense (204.7 ypg) behind only Florida (129.7 ypg) and leads the nation in pass defense (80.3 ypg).

- Last week's 49-0 win vs. BC (9/17) was the 31st under the tenure of defensive coordinator Bud Foster. The Hokies are 24-6 (.800) in games immediately following those previous 30 shutouts.

· Tech's defense has forced 24 opponent drives to go three-and-out (or less) this season, including nine vs. BC (9/17).

• Tech is 87-4 (.956) under Foster when limiting foes to 17 points or fewer at Lane Stadium.

Dating back to 1996, the Hokies are 56-0 at home

when holding foes to 10 points or fewer.

· ECU has lost 15 consecutive games when scoring 17 points or fewer dating back to 2009.

**#LPD ACC, POWER 5, FBS RANKINGS** 

	,	,		
Category	Stat	ACC	FBS	P5
Total Def.	204.7 ypg	1st	2nd	2nd
Pass. Def	80.3 ypg	1st	1st	1st
3rd Dwn %	20.5%	2nd	7th	4th
1st Downs	33	1st	6th	3rd
Def Pass Eff.	64.2	1st	3rd	3rd

#### **NON-CON PLAY AT LANE SINCE 1996**

 Dating back to 1996 when Bud Foster took over the sole reins as Tech's defensive coordinator, Tech is 50-4 (.926) in non-con play at home with two of those losses coming against Top 25 foes.

 Over that span, Tech has held 29 of those non-con foes to 10 points or fewer, including 11 shutouts.

• In those 50 non-con home victories, the Hokies own a decisive +67 turnover differential (112 takes/71 gives).

• VT is 37-0 at Lane Stadium against non-con foes since 1996 when scoring 30 points or more.



#### **MORE #LPD DOMINATION**

• On 20 first-down snaps vs. BC (9/17), VT allowed a 25 yards (1.25 per play) and forced two turnovers with 60.0% (12 of 20) of those plays going for no yards or a loss.

• Tech ranks fourth among Power Five squads on third down defense at 20.0% (9 of 45) in 2016, trailing only Michigan (10.5), Clemson (17.8) and Florida (19.4).

• The Hokies lead the ACC and are third in the Power Five with 33 first downs allowed.

 Dating back to 1996, no FBS team has been better on third down than the Hokies, who have permitted a 31.5% (1,202 of 3,187) conversion rate.

In 50 home non-conference wins since 1996, the Hokies have allowed a 26.5% conversion rate on third down (198 of 746).

#### **BUILT FORD TOUGH**

 WR Isaiah Ford has 15 catches for 172 yards and two TDs in two previous games vs. East Carolina.

 Ford ranks third in the ACC in receptions per game (6.7) and rec. yardage per game (86.3).

· Ford (20) needs three more TD catches to surpass Antonio Freeman (22) for the top spot in VT history.

• Ford (2,132) is 753 yards shy of Jarrett Boykin (2,884)

for the top receiving yardage mark in school history.

#### MOST REC. YDS. - ACTIVE ACC PLAYERS

Yards	Player	Team	Recs.	TDs
2,132	Isaiah Ford	VT	151	20
2,016	Ryan Switzer	UNC	165	14
1,995	Artavis Scott	Clemson	182	14

#### **MORE SCORING STATS ON VT-ECU**

 VT is 4-0 all-time vs. ECU when scoring 30+ points. ECU is averaging 33.3 ppg and has gone 6-1 when

scoring 30 points or more dating back to 2015. · Since 1996, Tech has only permitted five unranked

foes to score 30 points or more at Lane Stadium - all five of those games came against current ACC teams.

#### HOKIES CRANKING UP THE OFFENSIVE FIREPOWER

2-1, 0-0 AAC EAST CAROLINA PIRATES

#### **QB JEROD EVANS COMING OFF 5-TD GAME**

• QB Jerod Evans tied a VT single-game record with five TD passes vs. BC (9/17), tying the mark originally set by QB Bryan Randall at Syracuse (11/9/02).

• Evans has thrown an ACC-best 10 TDs and just one INT in 2016. His 173.8 rating is third in the ACC. Those 10 TDs are tied for fifth among Power Five passers.

• Evans is sixth in the ACC in total offense (264.7 ypg) ranking ahead of Deshaun Watson & Brad Kaaya.

#### ECU 30-SECOND SCOUTING REPORT

- ECU has thrown seven TDs and three INTs in 2016.
- The Pirates have averaged 180.7 rushing ypg, while allowing 160.0 rushing ypg.
- ECU's has converted 48.9% (22/45) on third down, while allowing foes to convert 34.1% (14/41) of the time.
- The Pirates jumped out to a 17-0 lead vs. Western Carolina (9/3) and 12-0 lead vs. NC State (9/10), but fell behind 17-0 in a 20-15 loss at South Carolina (9/17).
- VT has outscored its opponents 35-6 in the first quarter.

#### WELCOME TO #SACKSBURG

 Dating back to 1996, no FBS squad can top the 752.0 sacks amassed by The #LPD.

- Since Tech joined the ACC in 2004, the Hokies own an FBS-best 442.0 sacks.

• Since the start of the 1996 campaign, no team has topped the 58.0 sacks produced by The #LPD in 1999.

 Only three FBS schools have amassed 700.0 or more sacks since the start of the 1996 season.

FBS SACK LEADERS, 1996-PRESENT Total Sacks top Seasons				
Sacks	Team	Sacks	Team	Year
752.0	Virginia Tech	58.0	Virginia Tech	1999
738.0	USC	58.0	Florida State	1996
720.0	Florida State	57.0	Florida State	1997

• VT is averaging 36.3 ppg to rank sixth in the ACC and are fifth on third down at 48.9% (23 of 47). Tech is also tied for third in Red Zone scoring efficiency at 92.9% (13-14) and have a 71.4 Red Zone TD percentage (10 of 14).

• RB Marshawn Williams returned to the lineup vs. BC (9/17), leading the team with 81 rushing yards to become the third different player to hold that distinction in 2016 joining QB Jerod Evans and RB Travon McMillian.

Virginia Tech (33:33) ranks third in the ACC in time of possession behind FSU (34:59) and Pitt (34:20).

#### FINAL THOUGHTS ON HOKIES, PIRATES

• LB Andrew Motuapuaka leads Tech and ranks second in the ACC with 29 tackles (13 solo). CB Brandon Facyson is tied for second in the ACC with five passes defensed and CB Greg Stroman is tied for the ACC lead with two INTs.

- After losing nine fumbles in their first two games, the Hokies didn't commit a fumble vs. Boston College (9/17).
- Virginia Tech foes have had 58.6% (34 of 58) of their points set up by Hokies' turnovers.
- Four opponent TD drives have started inside Hokies' territory, including three at the VT 10-yard line or closer.
- Following this week's game, Virginia Tech enjoys a bye before its initial ACC road game of 2016 at UNC (10/8).



## **MOST ACC CHAMPIONSHIPS SINCE 2004**



## **VIRGINIA TECH FOOTBALL CONFERENCE CHAMPIONSHIPS**

Year	Record	Conference	Coach
1909	6-1	South Atlantic	Branch Bocock
1916	7-2	South Atlantic	Jack Ingersoll
1918	7-0	South Atlantic	Charles Bernier
1963	8-2	Southern	Jerry Claiborne
1995	10-2	Big East	Frank Beamer
1996	10-2	Big East	Frank Beamer
1999	11-1	Big East	Frank Beamer
2004	10-3	ACC	Frank Beamer
2007	11-3	ACC	Frank Beamer
2008	10-4	ACC	Frank Beamer
2010	11-3	ACC	Frank Beamer



## **#23**STRAIGHT К \*\*As recognized by the NCAA\*\*

## **ALL-TIME LONGEST BOWL STREAKS**

	School	Seasons	Started	Ended
1.	Nebraska	35	1969	2003
2.	Michigan	33	1975	2007
З.	Alabama	25	1959	1983
4.	Florida State	24	1982	2005*
5.	Virginia Tech	23	1993	present
6.	Florida	22	1991	2012

A TECH FOOTBALL

\*Streak snapped due to bowl appearance vacated by NCAA









CHAMPIONSHIP GAME

**BOSTON COLLEGE - 16** 

2010 ACC CHAMPIONSHIP GAME

VIRGINIA TECH - 44 (MAL) FLORIDA STATE - 33





2015 INDEPENDENCE BOWL

## BROADCAST INFORMATION

Television play-by-play analyst sidelines	Tom Werme Dave Archer
National Radio (Tec	h)
Sirius	Channel 134
ХМ	Channel 201
Internet	Channel 961
Local Radio Virgin	ia Tech IMG Sports
play-by-play	Jon Laaser
analyst	Mike Burnop
sideline	Andrew Allegretta
In Stadium Broadca	<b>st</b> 105.3 FM
DigitalH	lokies Xtra & Tuneln
(VTfeed; free on	downloaded apps)

## ACC STANDINGS

COASTAL	Conf.	Overall
Virginia Tech	1-0	2-1
Georgia Tech	1-0	3-0
Miami	0-0	3-0
Pittsburgh	0-0	2-1
North Carolina	0-0	2-1
Virginia	0-0	0-3
Duke	0-1	1-2
ATLANTIC	Conf.	Overall
Louisville	2-0	3-0
Wake Forest	1-0	3-0
Clemson	0-0	3-0
NC State	0-0	2-1
Florida State	0-1	2-1
Curacusa	0.4	1-2
Syracuse	0-1	1-2
Boston College	0-1 0-2	1-2

## ACC SCHEDULE

#### Week 4 - Sept. 22

Clemson (3-0) at Georgia Tech (3-0, 1-0)

#### Week 4 - Sept. 24

Wake Forest (3-0) at Indiana (2-0) Florida State (2-1) at South Florida (3-0) Central Michigan (3-0) at Virginia (0-3) East Carolina (2-1) at Virginia Tech (2-1) Wagner (2-0) at Boston College (1-2) Syracuse (1-2) at Connecticut (2-1) Duke (1-2) at Notre Dame (1-2) Pitt (2-1) at North Carolina (2-1) Louisville (3-0) at Marshall (1-1)

Week 3 - Non-conference Opponents Liberty (1-2) vs. Jacksonville State (2-1) Tennessee (3-0) vs. Florida (3-0) East Carolina (2-1) at Virginia Tech (2-1) Notre Dame (1-2) vs. Duke (1-2)

## TODAY'S COACHING MATCHUP

Virginia Tech	School	East Carolina
Justin Fuente	Coach	Scottie Montgomery
Murray State (1999)	Alma Mater	Duke (2000)
2-1 (First Season)	Record at School	
28-24 (Fifth Season)	Overall Record	same
0-1	Record vs. Opponent	0-0
0-0	Record vs. Coach	0-0

## TECH VS. EAST CAROLINA

Games Played - in the series: 20		See page 11 f	or last meeting recap
Overall Record: 13-	7 Home: 6-3	Away: 6-3	Neutral: 1-1
Last 10 meetings			
Date	Ranked VT/Opp	Location	Score
Sat., Sept. 26, 2015	- / -	Greenville, N.C.	L, 35-28
Sat., Sept. 13, 2014	17 / -	Blacksburg, Va.	L, 28-21
Sat., Sept. 14, 2013	- / -	Greenville, N.C.	W, 15-10
Sat., Sept. 10, 2011	11 / -	Greenville, N.C.	W, 17-10
Sat., Sept. 18, 2010	- / -	Blacksburg, Va.	W, 49-27
Thu., Nov. 5, 2009	22 / -	Greenville, N.C.	W, 16-3
Sat., Aug. 30, 2008	17 / -	Charlotte, N.C.	L, 27-22
Sat., Sept. 1, 2007	9 / -	Blacksburg, Va.	W, 17-7
Thu., Sept. 7, 2000	10 / -	Greenville, N.C.	W, 45-28
Sat., Sept. 5, 1998	- / -	Blacksburg, Va.	W, 38-3
		<u>Tech</u>	Opponent
Total Points (Avera	ge)	526 (26)	365 (18)
Most Points Scored	t l	49 (2010)	35 (2015)
Fewest Points Sco	red	10 (1989)	2 (1956)
Shutouts By		2	-
Largest Margin of V	/ictory	35 (1998)	9 (1987)
Smallest Margin of	Victory	1 (1990)	3 (1992)
Те	ch's Top performand	es - last 10 matchu	lps
Completions: 30, M	ichael Brewer (2014)	Pass Yards: 298	, Brendan Motley (2015)
Rush Atts: 26, Ryan			9, Ryan Williams (2009)
Receptions: 8 (2x),	ast Isaiah Ford (2015)	Rec. Yards: 99, 1	Demitri Knowles (2013)

## **TODAY IN TECH FOOTBALL HISTORY**

Sacks: 2 (3x), last Deon Clarke (2014)

BrUps: 4, Kendall Fuller (2014)

Tackles: 18, Ben Taylor (2000)

INTs: 2, Brandon Facyson (2013)

Overall Record: 10-	4 <b>Home:</b> 7-1	Away: 2-2	Neutral: 1-1
Last 10 games			
Date	Tech Rank	Opponent	Score
Saturday, 2011	13	at Marshall	W, 30-10
Saturday, 2005	4	15 Georgia Tech	W, 51-7
Saturday, 1988	-	at Syracuse	L, 35-0
Saturday, 1983	-	VMI	W, 28-0
Saturday, 1977	-	at Memphis	L, 21-20
Saturday, 1966	-	George Washington	W, 49-0
Saturday, 1960	-	vs. West Virginia	W, 15-0
Saturday, 1955	-	at Penn	W, 33-0
Saturday, 1949	-	Maryland	L, 34-7
Saturday, 1938	-	vs. Duke	L, 18-0
		Tech	Opponent
Total Points (Averag	ge)	309 (22)	140 (10)
Most Points Scored	l	51 (2005)	35 (1988)
Fewest Points Scor	ed	0 (1988)	0 (1983)
Shutouts By		5 (1983)	2 (1988)
Largest Margin of V	lictory	49 (1966)	35 (1988)
Smallest Margin of		8 (1921)	1 (1977)

**#HARD SMART TO** 

# JUSTIN FUENTE Second Fuente

### THE FUENTE FILE

Coaching Exp.:	16th season, 1st at Tech
Head Coach:	5th season, 1st at Tech
<b>Record at Memph</b>	nis:
Record at Tech:	
<b>Overall Record:</b>	
Hometown:	Tulsa, Oklahoma
High School:	Union (1995)
College:	Murray State (1999)
Playing Exp:	Oklahoma (1995-96)
	Murray State (1997-98)
Family:	Wife – Jenny

Daughters - Cecilia, Caroline, Charlotte

#### **COACHING HISTORY**

Year	School	Position
2016	Virginia Tech	Head Coach
2012-15	Memphis	Head Coach
2009-11	TCU	Co-Offensive
		Coordinator/QBs
2007-08	TCU	Running Backs
2004-06	Illinois State	Offensive
		Coordinator/QBs
2001-03	Illinois State	Quarterbacks

#### BOWL GAMES/PLAYOFF COACHED (8 GAMES)

2015	Birmingham*	Memphis
2014	Miami Beach	Memphis
2011	Poinsettia	тс∪́
2010	Rose	TCU
2009	Fiesta	TCU
2008	Poinsettia	TCU
2007	Texas	TCU
2006	FCS Playoffs	Illinois St.
	*Joined	d VT prior to bowl game

**PLAYING HIGHLIGHTS** 

• Was recruited to the University of Oklahoma by Howard Schnellenberger and played two seasons for the Sooners.

• Saw duty in 20 games at OU and led the Sooners to a 30-27 upset in win overtime against No. 25 Texas in the Red River Shootout (10/12/96) in the inaugural Big 12 contest between the two longtime rivals. Also set an OU freshman record with 11 TD passes that season.

• Transferred to Murray State, the same school that Frank Beamer coached prior accepting the Virginia Tech job in 1987.

• Set 11 schools records during his two-year career at Murray State, completing 458 of 794 passes (57.7%) for 6,372 yards with 50 touchdowns and 20 interceptions, good for a 140.8 rating. Also scored two rushing TDs and had a 15-yard reception.

• Posted a career-high 553 yards at Southern Illinois (9/11/99) and threw for 470 yards and five TDs in his final game against Kentucky Wesleyan (11/20/99), leading the Racers to a 53-0 victory.

• Named the 1999 Ohio Valley Conference Offensive Player of the Year and was a finalist for the Walter Payton Award.

 Played professionally for the Arena Football League's Oklahoma Wranglers before embarking on his coaching career.

#### PROMINENT QB PUPILS Paxton Lynch (Memphis)

**D1-2016 (26th overall) – Denver** Completed 555 of 856 (64.8%) of his passes for 6,807 yards with 50 TDs and 13 INTs in 2014-15.

#### Andy Dalton (TCU) D2-2011 (35th overall) – Cincinnati

Two-time Pro Bowler completed 63.8 percent (408 of 639) of his passes for 5,613 yards with 50 TDs and 14 INTs at TCU (2009-10). In 77 career NFL regular season starts, entering 2016, has thrown for 18,008 yards with 124 TDs and 73 INTs, leading the Bengals to five straight playoff berths.

#### Casey Pachall (TCU)

Completed 66.5 percent of his throws (228 of 343) with 25 TDs and seven INTs in 2011.



## THE MEMPHIS TURNAROUN

• Compiled a 19-6 record in his final two seasons at Memphis, guiding the Tigers to back-to-back bowl berths after inheriting a program that went 5-31 in three years before his arrival.

• Unanimous selection as 2014 American Athletic Conference Coach of the Year when he led Memphis to its first conference title since 1971.

• Guided Memphis to a 15-game winning streak that included a 37-24 win over No. 13 Ole Miss (10/17/15).

• The Tigers concluded a 10-3 season in 2014 with a 55-48 double-OT triumph over BYU in the Miami Beach Bowl, the first 10win season for the Tigers since 1938. • Memphis posted a 9-3 regular season mark in 2015, capped by a 63-0 win vs. SMU in Fuente's finale as the Tigers' head coach.

• Fuente's final game as Memphis head coach was a 63-0 win vs. SMU (11/28/15). QB Paxton Lynch tied an FBS record with seven touchdown passes in the first half of that game. Lynch threw for a school-record 28 TD passes on the 2015 season.

• Memphis outscored its opponents by an average margin of 20.7 points per game during a run of 15 consecutive wins from 2014-15, scoring 652 points (43.5 ppg), while allowing only 341 (22.7 ppg).

Memphis scored 471 points in 2014,

shattering the old school record of 430 points set in 2004, while allowing a mere 19.5 points per game, a figure that ranked 11th among FBS squads.

• The Tigers went +11 (31 takeaways/20 giveaways) in the turnover column in 2014, finishing the campaign ranked in both the AP Top 25 and in the USA Today/Amway Coaches Polls, a first in school history.

• Fuente's squad led Conference USA in total defense in league games in 2012, giving up just 331.6 ypg.

• The Tigers also excelled on special teams under Fuente as Tom Hornsey won the 2013 Ray Guy Award as the nation's top collegiate punter.

#### **YOUNGEST POWER FIVE COACHES**

Tech head coach Justin Fuente is the currently the youngest coach in the ACC by four years over NC State's Dave Doeren and the youngest by 10 years in the Coastal (UVa's Bronco Mendenhall).
Below is where he stacks up among Power 5 coaches.

5	10 00	is where he stacks up	among i ower o	coaches.
		Coach	School	Age
	1.	Matt Campbell	Iowa State	36
	2.	Kliff Kingsbury	Texas Tech	37
	З.	D.J. Durkin	Maryland	38
	4.	Barry Odom	Missouri	39
	5.	Justin Fuente	Virginia Tech	40

#### FACING NEW FOES

• Fuente faced 32 head coaches, 27 schools and coached in 13 different states during his four season at Memphis.

 This season, he adds nine new coaches, while facing three old ones. He is 1-0 against Syracuse's Dino Babers (Bowling Green) and Virginia's Bronco Mendenhall (BYU). Duke's David Cutcliffe has beaten Fuente in two prior meetings.

• Fuente adds 10 new schools to the list of programs faced, but will face Duke for a third time and East Carolina for the second time. He is a combined 0-3 against the two schools.

• Fuente adds three new states to those where he's coached a game adding New York (Syracuse) and Indiana (Notre Dame) this year. The season opener against Liberty marked Fuente's first game coached in the state of Virginia.

### FUENTE VS. SCHOOLS

	Virain	ia Tech	Mer	nphis	Ov	erall
Opponent	W-L	PCT	W-L		W-L	PCT
Arkansas State			1-1	.500	1-1	.500
Austin Peay			1-0	1.000	1-0	1.000
<b>Boston College</b>	1-0	1.000			1-0	1.000
Bowling Green			1-0	1.000	1-0	1.000
BYU			1-0	1.000	1-0	1.000
Cincinnati			2-1	.667	2-1	.667
Connecticut			1-1	.500	1-1	.500
Duke			0-2	.000	0-2	.000
East Carolina			0-1	.000	0-1	.000
Georgia Tech						
Houston			0-3	.000	0-3	.000
Kansas			1-0	1.000	1-0	1.000
Liberty	1-0	1.000			1-0	1.000
Louisville			0-1	.000	0-1	.000
Marshall			0-1	.000	0-1	.000
Miami (Fla.)						
Middle Tennessee			1-2	.333	1-2	.333
Missouri State			1-0	1.000	1-0	1.000
Navy			0-1	.000	0-1	.000
North Carolina						
Notre Dame						
Ole Miss			1-1	.500	1-1	.500
Pitt						
Rice			1-0	1.000	1-0	1.000
SMU			2-2	.500	2-2	.500
Southern Miss			1-0	1.000	1-0	1.000
Syracuse						
Temple			1-2	.333	1-2	.333
Tennessee	0-1	.000			0-1	.500
Tennessee Martin			1-1	.500	1-1	.500
Tulane			3-0	1.000	3-0	1.000
Tulsa			2-0	1.000	2-0	1.000
UAB			1-0	1.000	1-0	1.000
UCF			0-2	.000	0-2	.000
USF			3-0	1.000	3-0	1.000
UCLA			0-1	.000	0-1	.000
Virginia						
Totals	2-1	.667	26-23	.531	28-24	.538

## FUENTE VS. HEAD COACHES

IULNIL	U. HLAD UUAU				
Head Coach	School (s)	W	L	Pct.	
Addazio, Steve	Boston College	1	0	1.000	
Babers, Dino	Syracuse/Bowling Green*	1	0	1.000	
Bailiff, David	Rice*	1	0	1.000	
Blankenship, Bill	Tulsa*	1	0	1.000	
Beaty, Dave	Kansas*	1	0	1.000	
Cannon, Kirby	Austin Peay*	1	0	1.000	
Cutcliffe, David	Duke*	0	2	.000	
Diaco, Bob	Connecticut*	1	0	1.000	
Fedora, Larry	North Carolina	0	0		
Freeze, Hugh	Ole Miss*	1	1	.500	
Gil, Turner	Liberty	1	0	1.000	
Harsin, Bryan	Arkansas State*	1	0	1.000	1
Herman, Tom	Houston*	0	1	.000	1
Holliday, John	Marshall*	0	1	.000	
Johnson, Curtis	Tulane*	3	0	1.000	
Johnson, Ellis	Southern Miss*	1	0	1.000	2
Johnson, Paul	Georgia Tech	0	0		
Jones, Butch	Tennessee	0	1	.000	- 5
Jones, June	SMU*	1	2	.333	
Kelly, Brian	Notre Dame	0	0		1
Levine, Tony	Houston*	0	2	.000	1
Malzahn, Gus	Arkansas State*	0	1	.000	2
McGee, Garrick	UAB*	1	0	1.000	
McNeill, Ruffin	East Carolina*	0	1	.000	
Mendenhall, Bronco	Virginia/BYU*	1	0	1.000	
Montgomery, Scottie	East Carolina	0	0		1
Montgomery, Philip	Tulsa*	1	0	1.000	
Mora, Him	UCLA*	0	1	.000	1
Morris, Chad	SMU*	1	0	1.000	5
Narduzzi, Pat	Pitt	0	0		
Niumatalolo, Ken	Navy*	0	1	.000	
O'Leary, George	UCF*	0	2	.000	
Petrino, Bobby	Louisville*	0	1	.000	
Richt, Mark	Miami	0	0		
Rhule, Matt	Temple*	1	2	.333	
Simpson, Jason	Tenn. Martin*	1	1	.500	1
Steckel, Dave	Missouri State*	1	0	1.000	
Stockstill, Rick	Middle Tenn.*	1	2	.333	5
Taggart, Willie	USF*	З	0	1.000	
Tuberville, Tommy	Cincinnati*	2	1	.667	5
Weist, T.J.	Connecticut*	0	1	.000	-
At Memphis* - Four se		26	23	.531	
At Tech - First season (		2	1	.667	
<b>Overall</b> - Five seasons	(2012-pres.)	28	24	.538	1

## FUENTE IN THE STATE OF

	Virgin	ia Tech	Men	nphis	Ov	erall	
Opponent	W-L	PCT	W-L	PCT	W-L	PCT	
Alabama			1-0	1.000	1-0	1.000	
Arkansas			0-1	.000	0-1	.000	
California			0-1	.000	0-1	.000	-
Connecticut			0-1	.000	0-1	.000	-
Florida			3-0	1.000	3-0	1.000	
Indiana							
Kansas			1-0	1.000	1-0	1.000	
Kentucky			0-1	.000	0-1	.000	
Louisiana			1-0	1.000	1-0	1.000	
Mississippi			0-1	.000	0-1	.000	
New York							1
North Carolina			0-2	.000	0-2	.000	1
Ohio			2-0	1.000	2-0	1.000	
Oklahoma			1-0	1.000	1-0	1.000	
Pennsylvania			1-1	.500	1-1	.500	
Tennessee	0-1	.500	15-11	.577	15-12	.556	
Texas			1-3	.250	1-3	.250	
Virginia	2-0	1.000			1-0	1.000	
West Virginia			0-1	.000	0-1	.000	
Totals	2-1	.667	26-23	.531	28-24	.538	

**#HARD SMART TOUGH** 

STATS \ BOX SCORES \SPECIALTY STATS \PLAYER PAGES \ VIRGINIA TECH \ TEAM NOTES \ COACH FUEN

## CAREER/ACTIVE STARTS CHART

	<u>2016</u>	Streak	<b>Career</b>
Chung, K.	2	2	3
Conte, A.	3	16	26
Evans, J.	3	3	3
Ford, I.	3	7	26
Gallo, E.	1	-	-
Hodges, B.	3	18	26
McLaughlin, J.	3	16	38
McMillian, T.	2	2	9
Motley, B.	-	-	6
Nijman, Y.	3	3	3
Peoples, S.	1	-	1
Pettit, C.	2	-	2
Phillips, C.	3	3	22
Rogers, S.	3	4	16
Teller, W.	1	1	19
Williams, M.	-	-	8

#### **STARTED EVERY GAME IN 2016**

Eight Hokies: Conte, Evans, Ford, Hodges, McLaughlin, Nijman, Phillips and Rogers.

LONGEST ACTIVE STREAKS					
Hodges	18				
Conte	16				
McLaughlin	16				

## TIGHT END CHARTS

 Top four tights ends in school history

 Rec.
 TDs
 Yards

 Bucky Hodges (2013-) 95
 15
 1,159

 Mike Burnop (1970-72) 90
 5
 1,141

 Steve Johnson (1984-87) 84
 8
 1,058

 Ken Barefoot (1965-67) 68
 8
 752

ACC C	areer TC	) receptions	list
-------	----------	--------------	------

Name, School	Years	TDs
1. Heath Miller, UVa.	2002-04	20
2. Nick O'Leary, FSU	2011-14	17
3. Bucky Hodges, VT	2013-	15
4. Ed Carrington, UVa.	1964-66	12
John McMakin, Clem.	1969-71	12
Bruce McGonnigal, UVa.	1987-90	12

VIRGINIA TECH FOOTBALL

## THE OFFENSE

Evans opens season as starting QB, etches name in school record book • Junior-college transfer Jerod Evans made the start against Liberty (9/3) at quarterback

and became Tech's first known JUCO transfer to start for the Hokies at the position in the modern era.

• Evans led the Hokies to a 36-13 win over Liberty marking the 13th straight Tech starting quarterback to win his debut, with the last 20 combining for a 15-5 mark the last 30 years.

 With his four TD tosses in his Hokie debut, Evans became the first Tech QB to account for at least four scores (rush or pass).

#### Evans follows up with another school record vs. Boston College

• Evans threw for five TDs against the Eagles (9/17) tying the Tech school record for most TD passes in a single game first set by Bryan Randall on Nov. 9, 2002 at Syracuse.

• He pushed his season total to 10, which set the school record for most TD passes in the first three starts previously held by Grant Noel, who had eight to start the 2001 season. It was also the most TDs to start a career without an INT, also previously held by Noel at eight.

• Before his first INT, which also happened in the game, his 80 pass attempts before his first INT was the second-longest streak to start a career behind Grant Noel (2001), who went 90 straight attempts (in starts) without a pick and 108 to start his career.

• See page 12 to see where Evans ranks among Tech's quarterbacks in nine categories through his first three starts and where quarterbacks stood after four starts.

#### McMillian gets his first 100-yard game of the year

• As a freshman, RB Travon McMillian rushed for 1,043 yards to become the first RB at Tech to reach the milestone since David Wilson (2011, 1,709).

• In the game vs. Tennessee, he rushed for 127 yards, his first 100-yard performance of the season and the fourth of his career and included a career-long 69-yard TD run.

#### A total of 10 Hokies credited with rushing attempts vs. Liberty

• A total of 10 Hokies combined for 48 rushing attempts and 206 yards in Tech's win over Liberty (9/3). The 10 rushers are tied for the most Hokies carrying the ball in a single game done just two other times - Sept. 2, 2000 vs. Akron and Aug. 30, 1997 at Rutgers.

#### Williams returns to the field

• RB Marshawn Williams, who did not get a carry in the season's first two games, returned to the field for the first time since at Duke (11/15/14) to lead the Hokies in rushing attempts (15) and yards (81) in the victory over Boston College (9/17).

• Tech rushed for 223 yards and had 253 passing yards, to go over 200 in both for the second time this season - Liberty (9/3). It was the 48th time in the last 30 years - and the team is 43-5 and have won 25 straight.

#### Hodges moving up the charts for tight ends

• TE Bucky Hodges has 95 career receptions, 1,159 receiving yards and 15 touchdowns (all are school records for TEs). See chart on left for the top TEs ever at the school.

• He surpassed Tech Hall of Famer Mike Burnop for the top spot in receptions and yards. The color analyst for Tech's radio broadcast finished his career with 90 rec. and 1,141 yards.

• For career numbers in the conference, Hodges currently sits in the number three slot for touchdowns (*chart left*).

• On the ACC top 10 list, Hodges is currently six receptions shy and about 150 receiving yards shy. Ironically, currently No. 10 in career receptions is Maryland's Ferrell Edmunds, the father of the Hokies' Edmunds brothers.

2016 Starters Game By Game											
Opponent	QB	RB	RB	WR	WR	TE	LT	LG	С	RT	RG
Liberty	Evans	Rogers	Peoples	Ford	Phillips	Hodges	Nijman	Pettit	Gallo	McLaughlin	Conte
Tennessee	Evans	Rodges	McMillian	Ford	Phillips	Hodges	Nijman	Pettit	Chung	McLaughlin	Conte
B. College	Evans	Rodges	McMillian	Ford	Phillips	Hodges	Nijman	Teller	Chung	McLaughlin	Conte
E. Carolina											
N. Carolina											
Syracuse											
Miami											
Pitt											
Duke											
G. Tech											
Notre Dame											
Virginia											

#### Ford sets season records, knocking on career's door

 Wide receiver Isaiah Ford has done a lot at Tech through his first two seasons. Just a sample, Ford became the fastest player at Tech to reach 10 career TD receptions (19 games), fastest player to 1,000 career receiving yards (17 games) and fastest player to 100 career receptions (22 games).

After setting single-season records last year in receptions (75), yards (1,164) and TDs (11), Ford is quickly climbing the charts on those three career charts (see below).

 Ford has caught at least TWO passes in every game of his career (29), which is a school record previously held by Danny Coale (22, from 10/16/10 to 1/3/12). Ford also just became the school record holder for consecutive games with at least one catch, passing Ernest Wilford (8/25/02 to 12/26/03), who had the record at 27 straight games.

ech	Career TD rece	ptions lis	t	Tech	Career Recepti	ons list
Nar	ne	Years	TDs	Nar	ne	Years
1.	Antonio Freeman	1991-94	22	1	Jarrett Boykin	2008-11
2.	Isaiah Ford	2014-	20	2.	Danny Coale	2008-11
З.	Jarrett Boykin	2008-11	18	3.	Isaiah Ford	2014-
	Ricky Scales	1972-74	18	4.	Ernest Wilford	2000-03
	Andre Davis	1998-01	18			
6	Josh Morgan	2004-07	16	8.	Ricky Scales	1972-74
7.	Bucky Hodges	2014-	15	9.	Marcus Davis	2009-12
	Sidney Snell	1978-80	15	10.	Cam Phillips	2014-
ech	Career receivir	ng yards li	st		Andre Davis	1998-01
Nar		Years	Yards		Mike Giacolone	1979-82
1.	Jarrett Boykin	2008-11	2,884	13.	Myron Richardson	1986-89
2.	Danny Coale	2008-11	2,658	14.	Willie Byrn	2011-14
3.	Ricky Scales	1972-74	2,272	15.	Dyrell Roberts	2008-12
4.	Antonio Freeman	1991-94	2,200	16.	Bucky Hodges	2014-
5.	Isaiah Ford	2014-	2,132	17.	David Clowney	2003-06
			, i			
16.	Justin Harper	2004-07	1,338			
	Sidney Snell	1978-80	1,274			
	Cam Phillips	2014-	1,210			
	Jimmy Quinn	1969-71	1,262			
	Bucky Hodges	2014-	1,159			

#### Phillips, Hodges gives Hokies three career 1,000-yard receivers

• WR Cam Phillips and TE Bucky Hodges are climbing in the history books, as well. Before last year, no Hokie had ever caught more than 70 career passes before his junior

season and only three had ever gone over 1,000 career receiving yards. However, Ford, Phillips and Hodges all eclipsed those milestones during the 2015 season.

The 2016 season marked the first time in school history that three players entered the year with more than 1,000 career receiving yards. However, during the 2007 season a total of four wide receivers ended the year with more than 1,000 yards, the only other time the Hokies had three or more 1,000-yard receivers on the same field.

#### Four Hokies register their first career reception in season opener

· Coming into the season, not one other WR on Tech's roster - other than Phillips and Ford had a reception to his name, or even played in a game.

• WR C.J. Carroll, Henri Murphy and Devin Wilson each notched their first collegiate catches in the game against Liberty, with Carroll getting two, for nine yards, and Murphy (12) and Wilson (8) each catching.

• RB Shai McKenzie also had his first two career pass catches in the opener for 11 yards.

#### Offensive line brings back quartet with experience

Not since the Hokies returned 93 starts on the offensive line for the start of the 2011 season has Tech seen so much experience coming back up front.

· Led by RT Jonathan McLaughlin, who had 35 career starts entering the season, the Hokies returned 90 career starts, just one of 19 teams in the NCAA with that many. Only North Carolina (131) had more career starts on the OL than the Hokies among ACC teams.

 McLaughlin has started in every game he has played, while offensive lineman Augie Conte returned with 23 career starts. Offensive linemen Wyatt Teller (18), Eric Gallo (13) and Kyle Chung (1) also all owned starting experience for Tech.

 In 2011, Blake DeChristopher (37), Jaymes Brooks (28), Greg Nosal (14) and Andrew Lanier (14), along with Andrew Miller, helped the Hokies to register 186.9 yards rushing per game, 226.1 yards passing per game and allowed just 17 sacks during an 11-3 season.

## **TOP 20 CONSECUTIVE** SCORING TEAMS

Virginia Tech has scored in 272 straight games dating back to the 1995 season. That is now the 10th-longest streak ever in

t

2000-03

1972-74

2009-12

1979-82

1986-89

2011-14

2008-12

2003-06

TDs

184

165

151

126

113

105

103

103

103

100

99

96

95

93

	he history of the NCAA by an FBS school, &						
he si	xth-longest active st	reak.					
<u>Sch</u>	lool	Years	Games				
1.	Michigan	1984-14	365				
2.	BYU	1975-03	361				
3.	Florida	1988-	351				
4.	TCU	1992-	296				
5.	Air Force	1992-	287				
6.	Texas	1980-04	282				
7.	Washington State	1984-08	280				
8.	Tennessee	1994-	275				
9.	Ohio State <sup>^</sup>	1993-	274				
10.	Virginia Tech	1995-	272				
11.	Washington	1981-04	271				
12.		1985-07	267				
13.	Georgia	1995-	265				
14.	Nebraska	1996-	261				
15.	Colorado	1988-08	242				
16.	Boise State	1997-	240				
17.	Georgia Tech	1997-	240				
18.	Kansas State	1996-15	234				
19.	Texas Tech	1997-	236				
20.	UCLA	1971-92	233				
	Nebraska	1974-91	233				
	Oklahoma	1998-	230				

Bold = active streak ^ = 13 games vacated by NCAA

## **TEAM RESULTS FOR QBS SINCE** 1987

Over the past 30 seasons, the Hokies have seen 20 men start a game at quarterback.

Below are their results, ranked by wins.					
Name	Years	Record	Pct.		
Taylor, Tyrod	2007-10	34-8	.810		
Randall, Bryan	2002-04	26-12	.684		
Thomas, Logan	2011-13	26-14	.650		
Vick, Michael	1999-00	21-1	.955		
Druckenmiller, Jim	1995-96	20-4	.833		
DeShazo, Maurice	1992-94	19-14-1	.586		
Glennon, Sean	2006-08	18-8	.692		
Furrer, Will	1988-91	16-18-1	.486		
Clark, Al	1997-98	12-7	.632		
Vick, Marcus	2005	11-2	.846		
Noel, Grant	2001-02	10-4	.714		
Brewer, Michael	2014-15	11-9	.550		
Sorensen, Nick	1997-98	3-1	.750		
Motley, Brende	n 2015-	3-3	.500		
Young, Cam	1988-89	3-3	.500		
Meyer, Dave	1998-00	2-1	.667		
Chapman, Erik	1987	2-9	.182		
Evans, Jerod	2016-	2-1	.667		
Wooten, Rodd	1989, 91	1-2	.333		
Koel, Treg	1992	0-1	.000		
Totals	240	-122-2	.662		

**#HARD SMART TOUGH** 

## CAREER/ACTIVE STARTS CHART

	<u>2016</u>	Streak	Career
Alexander, A.	-	-	8
Baron, W.	3	2	11
Clark, C.	3	26	29
Edmunds, Te.	3	3	11
Edmunds, Tr.	3	4	5
Ekanem, K.	3	29	29
Facyson, B.	3	3	25
Greene, D.	-	-	1
Huelskamp, S.	-	-	2
Mihota, V.	3	3	4
Motuapuaka, A.	3	12	18
Reynolds, M.	3	3	5
Shegog, A.	-	-	5
Stroman, G	3	4	9
Williams, N.	3	3	13

#### **STARTED EVERY GAME IN 2016**

Eleven Hokies: Baron, Clark, Te. Edmunds, Tr. Edmunds, Ekanem, Facyson, Mihota, Motuapuaka, Reynolds, Stroman, Williams.

LONGEST	ACTIVE	STREAKS
kanom		20

Ekanem	29
Clark	26
Motuapuaka	12

#### DEFENSIVE SCORES 1987 - PRESENT

88 Total TDs scored by the defense
58 pass interceptions

last Andrew Motuapuaka (18 yds)
vs. Furman (9/12/15)

28 fumble returns

last Chuck Clark (20 yds)
at Purdue (9/19/15)

2 fumble recoveries

last Carl Bradley (in End Zone)
at Rutgers (8/30/97)

10 Total safeties registered by the defense last at ECU (9/14/13)

## THE DEFENSE

#### Hokies pitch shutout against Boston College

• For the first time since the Hokies' game against Bowling Green (9/22/12), Bud Foster's defense shut out an opponent, when Tech registered the 49-0 victory against Boston College (9/17) in the team's ACC opener at Lane Stadium.

• The shutout, the 31st for Tech in the Foster era, also marked the first blanking of an ACC opponent since the team's 38-0 win at Virginia (11/26/11) and the first home shutout win over an ACC team since a 17-0 win over Virginia (11/25/06).

• The defense helped Tech register a 49-point win, which was the largest by the Hokies in an ACC game since a 45-point win at Duke (45-0, 9/10/05) and a 44-point win at home vs. Georgia Tech (51-7, 9/24/05). It tied the largest ever win in an ACC game at 49 points in the Hokies' 55-6 win over Maryland (11/18/04).

#### Defense features plenty of experience on the first team

• Led by DE Ken Ekanem (entering season with 26 consecutive starts) and S Chuck Clark (23 straight starts), the defense had a combined 15 Hokies returning that had 142 combined starts under their belts and included 126 for the players listed at first string.

• The Hokies had a total of five players with at least 10-plus starts on the field to start the Liberty game, which included cornerback Brandon Facyson (now 23), linebacker Andrew Motuapuaka (16) and tackle Nigel Williams (11).

• Tech has started the same 11 men through the first three games.

#### Brothers starting on the same side of the ball in a season opener

• Both ROVER Terrell and LB Tremaine Edmunds started on defense for the Hokies in the season opener against Liberty.

• Brothers starting on the same side of the ball seems to be a common theme for the Hokies, as the Edmunds became the third set of brothers to start on the defensive side of the ball in the team's season opener - the pair made a start last year together at Georgia Tech (11/12/15) - in the last six years.

• It was just three years ago when Kyle and Kendall Fuller opened the season on opposite sides of the defense - both starting at CB - in the season opener against Alabama (8/31/13). Brothers Antoine and Derrick Hopkins both started on the DL in the season opener against Appalachian State (9/3/11).

#### Clark reaches century mark for tackles in a season

• For the first time since the Hokies joined the ACC, a DB reached the century mark for total tackles. In 2015, CB Chuck Clark recorded 107 total tackles, which was highlighted by his 16 straight games with at least five and his four games a year ago with at least 10 (five for his career).

• He became the first DB to reach 100 since Michael Crawford led the team with 131 during the 2003 season, when the team was in the Big East.

• Since then only four men - Vince Hall (3x, 2005-07), Jack Tyler (2x, 2012-13), Xavier Adibi (2007) and Cody Grimm (2009) - had reached 100 and all were linebackers.

• Also, since 2004, only Hall registered more than 60 solo tackles in a single season (61, 2006) before Clark joined him with 65, which was seventh in the conference. During that 2003 season, four guys, led by Crawford's 73 solo tackles had at least 63.

• In the first two games this season, Clark has had seven and nine tackles, extending his streak of at least five tackles in a game to 18 straight games. Against Boston College (9/17), he only had four tackles, ending this streak.

2016 Starters Game By Game											
Opponent	RDE	NT	DT	LDE	WHIP	MLB	LOLB	RCB	FR	ROV	LCB
Liberty	Ekanem	Baron	Williams	Mihota	Reynolds	Motuapuaka	Tr. Edmunds	Stroman	Clark	Te. Edmunds	s Facyson
Tennessee	Ekanem	Baron	Williams	Mihota	Reynolds	Motuapuaka	Tr. Edmunds	Stroman	Clark	Te. Edmunds	s Facyson
B. College	Ekanem	Baron	Williams	Mihota	Reynolds	Motuapuaka	Tr. Edmunds	Stroman	Clark	Te. Edmunds	s Facyson
E. Carolina											
N. Carolina											
Syracuse											
Miami											
Pitt											
Duke											
G. Tech											
Notre Dame											
Virginia											

#### Stroman back to defense full time, picks off two in opener

• During the 2014 Military Bowl, DB Greg Stroman worked for the first time on the offensive side of the ball, rushing twice for four yards and catching one pass for six.

• Last season, he was used occasionally on offense and actually started one game - NC State (10/9/15) - as a wide receiver. He rushed seven times last year for 12 yards.

• For the 2016 campaign, Stroman is now solely a DB, making a start in the season opener and doubled his output for career INTs as he entered the game with two picks.

• He became the first Hokie since Brandon Facyson (9/14/13 at East Carolina) to pick off two passes in the game with his effort in the season opener.

#### Alexander makes his mark in first year with #DBU

• In just his second game last year, DB Adonis Alexander intercepted his first career pass against Furman (9/12) and in his first start a week later, snagged his second.

• Alexander also sealed the win over NC State by ending Wolfpack quarterback Jacoby Brissett's streak of 241 straight passes without an interception with a pick in the fourth quarter. And at Virginia, he notched INT No. 4 with a third-quarter interception.

• He didn't set the record for interceptions by a freshman, and wasn't second either. That's because Kendall Fuller (6) and current teammate Brandon Facyson (5) hold those two spots when they were freshmen in 2013.

• He got INT No. 1 for 2016, and five for his career, with a second quarter pick against Boston College (9/18).

#### Six true freshmen make debuts in opener, four on defense

• In the season opener against Liberty, the defense saw four true freshmen make an appearance on the field, while the offense had two.

• DE Jimmie Taylor recorded a tackle, while LB Tavante Beckett and DBs Reggie Floyd and Jovonn Quillen also all saw action.

• WRs Eric Kumah and Divine Deablo appeared in the game on offense.

#### Motuapuaka touchdowns put him in rare company

• With his 34-yard fumble return for a touchdown at Boston College (10/31/15), LB Andrew Motuapuaka has scored three TDs in his Tech career, joining a very select company. Only eight other Hokies have scored three or more defensive or special teams TDs.

- 1. DeAngelo Hall 7 (5 PR/1 FR/ 1 INT)
- 2. Macho Harris 5 (4 INT/1 KOR)
- 3. André Davis
- 4. Andrew Motuapuaka 3 (1 INT/2 FR) Xavier Adibi 3 (2 INT/1 FR) Ike Charlton 3 (2 INT/1 FR)
  - Ricky Hall Jason Lallis Eddie Royal

4 (4 PR) 3 (1 INT/2 FR) 3 (2 INT/1 FR) 3 (2 INT/1 FR) 3 (1 PR/1 BPR/1 RBP) 3 (2 FR/1 INT) 3 (3 PR)





The famed Virginia Tech Lunch Pail has come to symbolize the blue-collar approach of the Hokies' defense under longtime defensive coordinate Bud Foster.

In 1995, Foster served as co-defensive coordinator with Rod Sharpless, whose mother-in-law found the original Lunch Pail in Mercerville, New Jersey. The pail once belonged to a coal miner and after a record-setting defensive season, the Lunch Pail became an iconic part of Hokies' lore.



The Pail travels wherever the Hokies go and its care is only entrusted to a defensive leader.



Before the start of every season, a signed mission statement from the defense is placed in The Pail. Then every week, unit goals, team goals and keys to success are placed in The Pail, plus the turf from any road victories.



Since 2007, The Pail has also contained the names of the 32 fallen Hokies taken in the April 16 tragedy.

Corey Moore – whose jersey No. 56 is retired by Tech – is the only player who has ever earned lifetime possession of an incarnation of The Pail from Foster.

## LONGEST TENURED FBS ASSISTANTS

ACTIVE and CONTINUOUS

Only nine assistant coaches in the country have been at their schools since 1996, and Virginia Tech has two of them.

1. 1983 Gary Campbell - Oregon RBs

#### 2. 1987 \*Bud Foster - Virginia Tech Assoc. HC, DC

- 3. 1993 Jerry Brown Northwestern Asst. HC, DBs
  - 1993 Don Pellum Oregon LBs
- 5. 1994 Odell Haggins Florida State Assoc. HC, DTs
- 1994 Mo Latimore Kansas State DLs
- 7. 1996 Charley Wiles Virginia Tech DL

1996 Andy Hill - Missouri Assoc. HC, WRs 1996 Dale Pehrson - Navy DC, DLs

\* - Tech's Foster, who became the Hokies' defensive coordinator in 1995, is also the nation's longest-tenured DC. Ohio State's Luke Fickell is the second-longest, taking over the Buckeyes' DC duties in 2005.

courtesy of CoachingSearch.com's Chris Vannini

## TECH AMONG FBS LEADERS

1996 - PRESENT

Rank	Category	No.
1st	Sacks	752.0
1st	Interceptions	349
1st	INT Return TDs	44
1st	Third-Down Pct.	31.5
1st	Sack Yards	-5,193
1st	Completion Pct.	50.4
1st	INT Pct.	4.5
1st	TD/INT Ratio	0.75
1st	Passer Rating	105.6
2nd	Total Defense	301.9 ypg
2nd	Pass Defense	186.5 ypg
3rd	Takeaways	559
6th	Rush Defense	115.4 ypg

#### THE LUNCH PAIL D BY THE NUMBERS UNDER FOSTER

- 91-1 when holding foes to 10 points or fewer
- 67 defensive TDs
- 48 different Hokies have scored defensive TDs
- 40 players selected in NFL Draft
- 41 games with three or more INTs
- 31 shutouts
- 9 players drafted in first or second rounds
- 3 players earned Super Bowl rings LB Cornell Brown, S Pierson Prioleau, S Kam Chancellor
- 3 Pro Bowlers S Kam Chancellor, CB Brandon Flowers, CB DeAngelo Hall

**#HARD SMART TOUGH** 

## CAREER/ACTIVE Starts Chart

	<u>2016</u>	Streak	Career
Ludwig (P)	3	3	3
Slye, J. (PK/KO)	3	29	29
Taylor, C. (LS)	3	5	5

STARTED EVERY GAME IN 2016

Three Hokies: Ludwig, Slye, Taylor.

LONGEST ACTIVE STREAKS

Slye

29

#### SPECIAL TEAM SCORES 1987 - PRESENT

55 Total TDs scored by special teams 20 punt returns

last Greg Stroman (67 yds) vs. Tulsa (12/16/15)

20 blocked punts last Anthony Shegog (19 yds)

at Purdue (9/19/15) 9 kickoff returns last Demitri Knowles (93 yds)

at North Carolina (10/6/12) 4 blocked field goals

last D.J. Parker (78 yds) vs. Georgia Tech (9/24/05)

1 fumble recovery

last Tee Butler (in End Zone) vs. Syracuse (10/16/99)

1 fumble return

last Andrew Motuapuaka (on KO) vs. Western Michigan (9/27/14)

11 Total safeties resulted on special teams last vs. Liberty (9/3/16)

## **BLOCK PARTY**

Over the past 30 seasons, Tech special teams have blocked 67 punts, 41 field goal attempts and 28 point-after attempts for a total of 136 in 363 games - approx. 1 every 2.7 games.

## 2016 Starters Game By Game

Opponent	LS	ĸ	Р
Liberty	Taylor	Slye	Ludwig
Tennessee	Taylor	Slye	Ludwig
B. College	Taylor	Slye	Ludwig
E. Carolina			
N. Carolina			
Syracuse			
Miami			
Pitt			
Duke			
G. Tech			
Notre Dame			
Virginia			

## • SPECIAL TEAMS

Beamer's retired No. 25 makes a return to the field

 Head coach Justin Fuente and the Hokies will pay homage to Frank Beamer and Virginia
 Tech's legacy of excellence on special teams this season by selecting a special teams player of the week who will wear No. 25.

• With Coach Beamer's blessing, his retired No. 25 will be worn by a player who exemplifies the role special teams played during Virginia Tech's rise to national prominence.

• "I'm so very humbled by this thoughtful gesture by Coach Fuente," Beamer said. "I'm grateful that he reached out for my blessing to use the number 25 in this way.

• "I'm really honored that a member of the special teams will get to wear my old number every week. Of course, it's not just a recognition of me, it's about all those coaches and kids who made special teams part of our identity at Virginia Tech."

"25" Game By Game				
Opponent	Honoree			
Liberty	FB Steven Peoples			
Tennessee	LB Sean Huelskamp			
B. College	DT Tim Settle			
E. Carolina				
N. Carolina				
Syracuse				
Miami				
Pitt				
Duke				
G. Tech				
Notre Dame				
Virginia				

#### Slye ties school record for field goals, moving up all-time lists

• Last season, Tech kicker Joey Slye was 23 of 30 on field goal attempts, and in his career is now 46 of 63. His 23 makes in 2015 tied the school record set by Dustin Keys in 2008. The junior is 22 shy of Shayne Graham's school record of 68 makes, and is currently fourth.

 On the all-time scoring list at the school, Slye is eighth with 226 points and is seventh among kickers, with Cody Journell (2010-2013) next on that list with 233 points.

• Slye led Tech with 110 points last year and was the first Hokie since Chris Hazley

### (2010, 116 points) to reach the century mark in a single season.

Tech Career FG Lo	eaders Tech Career Scoring Leade			ng Leaders	5
Name	Years	FGs	Name, pos.	Years	Pts
1. Shayne Graham	1996-99	68	1. Shayne Graham, K	1996-99	371
2. Brandon Pace	2003-06	58			
<ol><li>Chris Kinzer</li></ol>	1985-88	47	6. Chris Kinzer, K	1985-88	234
4. Joey Slye	2014-	46	7. Cody Journell, K	2010-13	233
5. Cody Journell	2010-13	44	8. Joey Slye, K	2014-	226

#### Slye almost automatic inside 40 yards

• In his career, Joey Slye is 29 of 32 (90.6 percent) from inside 40 yards and has made 12 straight dating back to his only miss from that distance last year - a 37-yard attempt at East Carolina (9/26/15). Ironically, his only other misses from inside 40 were two blocked kicks during his freshman year.

• Of note, Slye's career long is 49 yards, and so has never made a kick over 50 (missed all eight attempts). Inside of 50 yards, Slye is 46 of 55 (83.6 percent) from inside 50.

#### Ludwig takes over punting duties

• Mitchell Ludwig has replaced school record holder A.J. Hughes, who was the starting punter for Tech for four seasons and set career records at the school, and finished second in the ACC, in punts (310) and yards punting (12,962). His career average was 41.8 per punt.

• The last player to punt a ball before Hughes was Hunter Windmuller, who attempted one punt that went 49 yards during the 2013 season versus Western Carolina (9/7/13).

• Before that, in 2011, the team used three punters, none of whom attempted more than 25 and the leader, in terms of average, was WRr Danny Coale at 43.5 ypp on 13 punts.

#### Stroman set to climb charts for punt returners

• Just starting his third season at Tech, Greg Stroman is already fourth all-time in the school's record book for career punt returns with 77 and his 562 return yards rank him ninth.

• If he hits his season average of 33 returns and approximately 250 yards in returns, that would give him 100 returns and almost 750 yards. In Tech's history, only two men have ever returned more than 100 punts, John Ludlow (136, 1979-82) and Eddie Royal (111, 2004-07), while Royal is the only man to go over 900 yards in punt returns.

#### Stroman takes over kick return duties as well

• In his first two seasons, Greg Stroman returned just one kickoff for 18 yards, but is now the teams' full-time return man. He's returned eight so far this season for a 23.5 average.

• Among those Hokies in the top 10 of kick returns (34 or more returns), his current season average would rank him tied for fourth in a career.



#### DOWDY-FICKLEN STADIUM • GREENVILLE, N.C. • SEPTEMBER 26, 2015 • ATTENDANCE: 50,514

**GREENVILLE, N.C.** – East Carolina quarterback James Summers rushed for 169 yards and threw for 110 yards, helping the Pirates rally from a 14-0 deficit to beat Virginia Tech 35-28 in a non-conference game at Dowdy-Ficklen Stadium on Saturday.

The loss marked the Hokies' second straight to the Pirates, who downed Tech in Blacksburg last year. Tech lost in Greenville, North Carolina, for the first time since 1992.

East Carolina scored 28 consecutive points at one stretch after the Hokies scored two touchdowns off Pirate turnovers.

Tech had two chances to score in the final five minutes. One drive ended when Bucky Hodges couldn't corral a fourth-down pass from Motley that would have given the Hokies a first down in ECU territory. The final chance came at the end of the game when Tech got the ball to its 41 and tried a "Hail Mary" that fell incomplete.

Motley led the Hokies with 366 of their 439 yards of offense. He completed 20 of 35 for 281 yards, with a touchdown and an interception. He also rushed for 85 yards and a score.

#### **GAME NOTES**

• Tech trailed for the first time all season at halftime, 21-14.

- Isiaih Ford became the fastest player to 1,000 receiving yards under Frank Beamer, passing Andre Davis.
- Motley became the first Tech quarterback under Beamer to score a rushing touchdown or throw for at least 200 yards in each of his first three starts.

SCORING	1	2	3	4		F
Virginia Tech	14	0	7	7	-	28
East Carolina	14	7	14	0	-	35

VT (11:18 - 1st) - Edmunds 1 run (Slye kick)

VT (07:13 - 1st) - Malleck 7 pass from Motley (Slye kick)

ECU (04:33 - 1st) - Kemp 3 run (Plowman kick)

ECU (00:16 - 1st) - Brown 11 pass from Kemp (Plowman kick)

ECU (10:02 - 2nd) - Summers 5 run (Plowman kick)

ECU (10:09 - 3rd) - Jones 26 pass from Summers (Plowman kick)

VT (06:47 - 3rd) - Rogers 2 run (Slye kick)

ECU (03:43 - 3rd) - Summers 41 run (Plowman kick)

**VT (08:18 - 4th)** - Motley 5 run (Slye kick)

TEAM STATS	VT	ECU
First downs	20	19
Rushing yds.	42-158	43-182
Passing yds.	281	228
Return yds.	17	79
Passes	20-35-1	14-20-1
Punts-avg.	5-39.2	5-41.2
Fumbles-lost	0-0	3-1
Penalties-yds.	11-89	7-97
Time of poss.	33:10	26:50

#### **INDIVIDUAL STATS**

**Rushing** — VT: Motley 19-85, McMillian 5-30, Coleman 7-13, Ford 1-10, Edmunds 5-9, Lawson 1-4, Rogers 4-8; ECU: Summers 21-169, Kemp 4-15, Hairston 15-3, Furlow 1-(-1), TEAM 2-(-4).

**Passing** — VT: Motley 20-35-1 281; ECU: Kemp 9-12-1 118, Summers 5-8-0 110.

**Receiving** — VT: Ford 8-95, Phillips 3-78, Hodges 5-73, Rogers 1-6, Malleck 2-21, McMillian 1-8; ECU: Brown 4-44, Grayson 3-53, Johnson 3-55, Jones 2-55, Williams 2-21.

### <u>FOOTBALL HISTORY</u>

#### All-Time Tech Record (1892-present; 123 seasons)

Overall	721*-458-46
Conference	234-165-21
In Blacksburg	
Behind Lane Hall (1892)	
Sheib Field (1894-1901)	13-1-0
Gibboney Field (1902-08)	19-2-0
Miles Field (1909-25)	60-3-3
Miles Stadium (1926-64)	67-25-4
Lane Stadium (1965-; 52nd se	eason) 212-80-6

On the road	197-216-14
Neutral sites	151-131-19
Televised games	201-99
Overtime games	
When ranked	153-52-1
Opponent ranked	51-87-1
Both teams ranked	
VT ranked higher	
- includes forfeit by Temple during 1986 season	11-14

	Tech	<u>Opponent</u>
Total points scored (Ave.)	25,050 (20)	17,483 (14)
Most Points Scored	99 (1919)	77 (1973)
Fewest Points Scored	0 (1995)	0 (2012)
Shutouts By (last)	247 (2016)	144 (1995)
Largest Margin of Victory	99 (1919)	71 (1973)
Smallest Margin of Victory	/ 1 (2014)	1 (2004)

### LARGEST COMEBACKS

1987 - PRESENT

#### **Biggest Second-Half Comeback Victories:**

55	15 points trailed 29-14 after	Virginia (1995) 3rd won 36-29
	14 points trailed 17-3 in 3rd	North Carolina (2008) won 20-17
	11 points trailed 24-13 in 4tl	Louisville (2004) h won 35-24

#### Biggest Total Comeback Victory: 20 points Duke (

 20 points
 Duke (2012)

 trailed 20-0 in 1st
 won 41-20

### TECH IN OVERTIME (6-6)

Date	<b>Opponent</b>	<u>Tech</u>	<u>Opp</u>	Result	<u>In</u>
9/19/98	at Miami	27	20	W	OT
11/9/02	at Syracuse	42	50	L	ЗОT
11/15/03	at Temple	24	23	W	OT
1/3/12	vs. Michigan	20	23	L	OT
9/3/12	Georgia Tech	20	17	W	OT
11/17/12	at Boston College	30	23	W	OT
12/28/12	vs. Rutgers	13	10	W	OT
9/21/13	Marshall	29	21	W	ЗОT
11/16/13	Maryland	24	27	L	OT
11/22/14	at Wake Forest	3	6	L	2OT
10/24/15	Duke	43	45	L	4OT
11/21/15	North Carolina	27	30	L	OT

TATS BOX SCORES SPECIALTY STATS PLAYER PAGES VIRGINIA TECH TEAM NOTES COACH FUENTE

**#HARD SMART TOUGH** 

## **TOP TECH QBS - THROUGH THIRD AND FOURTH STARTS - LAST 29 YEARS** Below is where Jerod Evans ranks for Tech quarterbacks after his first three career starts at the school and the Top 5 after a quarterback's first four starts.

Most Completions firs		•	
Player Michael December 1	Season	Comp.	
Michael Brewer Jerod Evans	2014 <b>2016</b>	76 <b>56</b>	
Brenden Motley	2015	50	
Grant Noel	2013	46	
Jim Druckenmiller	1995	40	
Most Attempts first th	ree starts		
Player	Season	Att.	
Michael Brewer	2014	122	
Jim Druckenmiller	1995	90	
Jerod Evans	2016	83	
Brenden Motley Will Furrer	2015 1998	83 78	
vviii Furrer	1990	70	
Most Yards first three	starts		
Player	Season	Yds.	
Michael Brewer	2014	748	
Brenden Motley	2015	734	
Jerod Evans	2016	682	
Sean Glennon	2006	589	
Grant Noel	2001	575	
Meet Touchdown noos	an first three at		
Most Touchdown pass Player		TDs	
Jerod Evans	2016	10	
Grant Noel	2001	8	
Michael Brewer	2014	7	
Sean Glennon	2006	6	
Marcus Vick	2005	6	
Best Completion Pct f		<b>-</b> .	
Player		<u>Pct.</u>	
Grant Noel Jerod Evans	2001 <b>2016</b>	68.7 <b>66.7</b>	
Sean Glennon	2006	66.7	
Bryan Randall	2000	66.7	
Michael Brewer	2014	62.2	
Most Rushing Attempt	-		
Player	Season	<u>Att.</u>	
Brenden Motley Nick Sorensen	2015 1998	38 34	
Cam Young	1998	34	
Bryan Randall	2002	32	
Jerod Evans	2016	30	
Most Rushing Yards fi			
Player	Season	Yds.	
Al Clark	1997	165	
Brenden Motley	2015	147	
Michael Vick Logan Thomas	1999 2011	135 114	
Jerod Evans	2011 2016	112	
	2010	112	
Most Total Yards first	three starts		
Player	Season	Yds.	
Brenden Motley	2015	881	
Jerod Evans	2016	794	
Michael Brewer	2014	764	
Logan Thomas	2011	646	
Grant Noel	2001	601	
Most Total Touchdowns first three starts			
Player	Season	TDs (P/R)	
Jerod Evans	2016	10 (10/0)	
Grant Noel	2001	9 (8/1)	
Brenden Motley	2015	8 (5/3)	
Michael Brewer	2014	7 (7/0) 7 (6/1)	

#### Most Completions first four starts

Player	Season	Comp.
Michael Brewer	2014	104
Grant Noel	2001	61
Brenden Motley	2015	60
Logan Thomas	2011	60
Jim Druckenmiller	1995	57

#### Most Attempts first four starts

Player	Season	Att.
Michael Brewer	2014	161
Jim Druckenmiller	1995	117
Will Furrer	1998	111
Logan Thomas	2011	105
Brenden Motley	2015	103

#### Most Yards first four starts

Player	Season	Yds.
Michael Brewer	2014	1,045
Jim Druckenmiller	1995	840
Brenden Motley	2015	825
Sean Glennon	2006	777
Logan Thomas	2011	761

#### Most Touchdown passes first four starts

Player	Season	TDs
Grant Noel	2001	8
Michael Brewer	2014	7
Marcus Vick	2005	7
Brenden Motley	2015	6
Sean Glennon	2006	6

#### **Best Completion Pct first four starts**

Player	Season	Pct.
Grant Noel	2001	66.3
Michael Vick	1999	65.9
Bryan Randall	2002	65.3
Michael Brewer	2014	64.6
Marcus Vick	2005	63.5

#### Most Rushing Attempts first four starts

Player	Season	Att.
Brenden Motley	2015	55
Bryan Randall	2002	47
Cam Young	1998	43
Tyrod Taylor	2007	41
Maurice DeShazo	1992	40

#### Most Rushing Yards first four starts

Player	Season	Yds.
Michael Vick	1999	203
Al Clark	1997	198
Tyrod Taylor	2007	189
Brenden Motley	2015	133
Bryan Randall	2002	127

#### Most Total Yards first four starts

Player	Season	Yds.
Michael Brewer	2014	1,090
Brenden Motley	2015	958
Logan Thomas	2011	883
Michael Vick	1999	871
Jim Druckenmiller	1995	864

#### Most Total Touchdowns first four starts

Season	<u>TDs (P/R)</u>
2015	9 (6/3)
2001	9 (8/1)
1999	9 (5/4)
2014	8 (7/1)
2005	8 (7/1)
	2015 2001 1999 2014



Marcus Vick

2005

7 (6/1)

## 2016 HONORS LIST

#### **S Chuck Clark**

Bednarik Award Preseason Watch List ACC Preseason Third Team Defense, Athlon Sports Reese's Senior Bowl Watch List

#### DE Ken Ekanem

Nagurski Trophy Preseason Watch List ACC Preseason Second Team Defense, Athlon Sports Reese's Senior Bowl Watch List

#### CB Brandon Facyson

ACC Preseason Fourth Team Defense, Athlon Sports

<u>C Eric Gallo</u> Rimington Trophy Preseason Watch List

#### WR Isaiah Ford

ACC Player of the Week at WR - Pro Football Focus (9/7) Herbie Nominee: Best Kept Secret All-ACC Preseason Football Team Biletnikoff Award Preseason Watch List Maxwell Award Preseason Watch List Preseason All-America Second Team, Athlon Sports ACC Preseason First Team Offense, Athlon Sports

Italics = preseason honor

## HOKIES UNVEIL NEW EQUIPMENT TRUCK

The latest addition to the Virginia Tech football roster rolled into Blacksburg Aug. 31 morning on 18 wheels. In partnership with Lawrence Transportation, this 53-foot-long semi trailer will transport tons of equipment, gear and supplies as the Hokies travel this season.

Conder Flag Company of Roanoke performed the wrapping of the trailer that features the same updated graphics and wordmarks featured prominently in the Hokies' football facility. Head coach Justin Fuente's signature terms Hard Smart Tough are also part of the trailer design. It took approximately 16 hours to complete the wrap process over a two-week period.

According to Tech's associate director of equipment services, Sam Nichols, the trailer features LED interior lighting, a 4,000-pound liftgate and walking boards.



#### TE Bucky Hodges

Mackey Award Preseason Watch List ACC Preseason Second Team Offense, Athlon Sports

#### **OL Jonathan McLaughlin**

ACC Preseason Fourth Team Offense, Athlon Sports

#### **RB Travon McMillian**

Maxwell Award Preseason Watch List ACC Preseason Third Team Offense, Athlon Sports

#### FB Sam Rogers

Dante Hall Award Watch List Herbie Nominee: Unsung Hero Preseason FBS Second Team All-American, Football Gameplan Wuerffel Trophy Preseason Watch List Reese's Senior Bowl Watch List

#### K Joey Slye

Groza Award Preseason Watch List

#### **DB Greg Stroman**

ACC Player of the Week at DB - Pro Football Focus (9/7)

#### OL Wyatt Teller

Outland Trophy Preseason Watch List ACC Preseason Third Team Offense, Athlon Sports

## TECH RECEIVES TOP RANKINGS FROM 2017 PRINCETON REVIEW

The Princeton Review came out with its annual college rankings last Wednesday and the publication ranked Virginia Tech at No. 1 in both "Best Quality of Life" and "Their Students Love These Colleges" among 381 colleges and universities nationwide.

The Princeton Review is a college admission services company that offers test preparation services, tutoring and admissions resources, online courses and other various other resources for students. It has been in existence for more than 30 years.

Tech also ranked No. 4 in "Best Campus Food" and No. 7 in the categories of "Happiest Students," "Lots of Race/Class Interaction," and "Town-Gown Relations are Great." Here is a listing of where Virginia Tech ranked:

#### The Best 381 Colleges

Best Quality of Life	#1
Their Students Love These Colleges	#1
Best Campus Food	#4
Happiest Students	#7
Lots of Race/Class Interaction	#7
Town-Gown Relations are Great	#7
Best Alumni Network	#10
Colleges That Pay You Back w/o Aid	#18

Teams Under Fuente		
Home		
Road		
Neutral Grass		
Artificial Turf		
Won Coin Toss		
Lost Coin Toss		
Fuente Teams' Record When		
Leading after the 1st quarter		
Trailing after the 1st quarter		
Tied after the 1st quarter	0-0	1-1
Leading at halftime Trailing at halftime		
Tied at Halftime		
Leading after 3rd quarter		
Trailing after 3rd quarter		
Tied after 3rd quarter	0-0	1-2
Leading with less than 2:00 to play	2-0	25-2
Trailing with less than 2:00 to play		
Tied with less than 2:00 to play		
Scores first Opponent scores first		
Scores 20+ points		
Opponent scores 20+ points		
Holds opponent to 20 points or less		
Game is decided by 3 points or less.		
Game is decided by 10 points or less		
Fuente Teams' Record When		
Less than 150 yards rushing	0-0	4-18
150+ yards rushing		
200+ yards passing		
300+ yards passing 300+ yards total offense		
400+ yards total offense		
500+ yards total offense		
70+ total plays		
80+ total plays		
Fuente Teams' Record When		
Allowing less than 150 yards rushing		
150+ yards rushing		
200+ yards passing		
300+ yards passing		
300+ yards total offense 400+ yards total offense		
500+ yards total offense		
70+ total plays		
80+ total plays		
Fuente Teams' Record When		
Committing fewer turnovers	1-0	. 16-7
Committing more turnovers		
Turnovers are the same		
Having fewer penalty yards	2-0	. 14-6
Having more penalty yards		
Leading time of possession		
Fuente Teams' High & Low Water		
Largest halftime lead		
Largest halftime deficit		
Highest number of plays	89	97
Lowest number of plays		
Opponent highest number of plays		
Opponent lowest number of plays		
Warmest Game Temperature		
Coldest Game Temperature	70°	38°
Fuente Teams' For	0.0	14 14
Day Games		
Night Games (5 p.m. kickoff or later).		
Games with temperature 49 or below Games with temperatures in 50s		
Games with temperatures in 508		
Games with temperatures in 60s		8-4
Games with temperatures in 60s	0-0	8-4 8-5
Games with temperatures in 70s	0-0 2-0	8-5
Games with temperatures in 60s Games with temperatures in 70s Games with temperatures in 80s Games with temperatures in 90s	0-0 2-0 0-1	8-5 5-4

## AFCA'S COACH TO CURE MD PROGRAM

This week the Virginia Tech and ECU coaching staffs will be wearing special arm patches in honor of the AFCA's Coach to Cure MD program. This is the ninth year

coaches around the country join together to raise funding and awareness of Duchenne muscular dystrophy. Fans are encouraged to donate by texting "CURE" to 90999 or visiting www.CoachtoCureMD.org.

Additional information:

 Coach to Cure MD is a partnership between the American Football Coaches Association (AFCA) and Parent Project MD.

• The program has raised more than \$1.2 million over the last eight years.

• Last year, more than 10,000 coaches at 525 colleges at all levels participated.



### TAKING OVER A WINNING PROGRAM

Virginia Tech head coach Justin Fuente became the seventh head coach in FBS history to take over a program that had at least 23 consecutive winning seasons before taking the reigns. Below is the complete list.

Years	School	Prior Coaches	New Coach
36	Nebraska	Bob Devaney/Tom Osborne	Frank Solich
33*	Florida State	Bobby Bowden	Jimbo Fisher
25	Alabama	Bear Bryant	Ray Perkins
23	Oklahoma	Jim Mackenzie/Chuck Fairbanks/Barry Switzer	Gary Gibbs
23	Michigan	Bo Schembechler/Gary Moeller/Lloyd Carr	Rich Rodriguez
23	Florida	Six coaches during the span^	Will Muschamp
23	Virginia Tech	Frank Beamer	Justin Fuente

<sup>^</sup> Galen Hall, Gary Darnell, Steve Spurrier, Ron Zook, Charlie Strong, Urban Meyer
 <sup>\*</sup> Due to NCAA sanctions, the 2006 and 2007 seasons resulted in vacated wins, but were winning seasons before the penalties.

### **HOKIES = RATINGS**

• During Week 2 of the College Football season, ABC received the top three overnights across all its networks and was led by the Hokies' game against Tennessee with the Battle at Bristol getting a 3.8 overnight rating.

• Meanwhile, ESPN's stream of the Battle at Bristol was the network's moststreamed game of the week (86,000 AMA & 403,000 unique viewers).

• The Hokies have brought ESPN a couple other ratings successes, which includes a pair of Top Opening Weekend games and the Most Watched Regular Season CFB Games on ESPN according to SportsMediaWatch.com.

ESPN/ABC Top 5 Opening Weekend CFB Games Rating* Date Game Network			
1. 7.2		Miami at Florida State	ABC
2. 6.7	Mon, 9/6/10	Boise State vs. Virginia Tech	ESPN
3. 6.6	Mon, 9/7/15	Ohio State at Virginia Tech	ESPN
4. 6.1	Mon, 9/4/06	Florida State at Miami	ESPN
5. 5.8	Sat., 9/2/06	Notre Dame at Georgia Tech	ABC
		* - over	night rating

Most Watched Reg. Season Games on ESPN			
Date	Game	Viewers	
11/29/14	Auburn-Alabama	13.53M	
9/12/09	USC-Ohio State	10.59M	
9/7/15	Ohio State-Virginia Tech	10.59M	
9/6/10	<b>Boise State-Virginia Tech</b>	9.89M	
9/4/06	Miami-Florida State	9.12M	

#### WHAT'S A HOKIE?

That's the most frequently asked question regarding Virginia Tech athletics. The answer leads back to 1896 when Virginia Agricultural and Mechanical College changed its name to Virginia Polytechnic Institute. With the change came the necessity for writing a new cheer and a contest for such a purpose was held by the student body. Senior O.M. Stull won first prize for his "Old Hokie" yell which still is used today.

Later, when asked if "Hokie" had any special meaning, Stull explained the words he used had no hidden or symbolic meaning, but had been thought up in an effort to get attention. Hokie soon became a nickname for all Tech teams and for those people loyal to Tech athletics. Following is the "Old Hokie" yell in its original form:

Hoki, Hoki, Hoki Hy! Tech! Tech! V.P.I.! Sola-Rex Sola-Rah Polytech-Vir-gin-i-a!! Rae, Ri, V.P.I.

## **HOKIES ON CURRENT NFL ROSTERS - 15**

(as of Sept. 19, 2016)

OL	Nick Becton (IR)	Chicago
Т	Duane Brown	Houston
S	Kam Chancellor	Seattle
S	Antone Exum, Jr. (IR)	Minnesota
СВ	Brandon Flowers	San Diego
СВ	Kendall Fuller	Washington
WR	Corey Fuller (PUP)	Detroit
СВ	Kyle Fuller	Chicago
СВ	DeAngelo Hall	Washington
LB	Dadi Nicolas	Kansas City
G	Vinston Painter (PS)	Washington
WR	Eddie Royal	Chicago
DE	Darryl Tapp	New Orleans
QB	Tyrod Taylor	Buffalo
QB	Logan Thomas (PS)	N.Y. Giants

IR - Injured Reserve PS - Practice Squad

PUP - Reserve/Physically unable to perform

## THE REAL #DBU

(as of Sept. 18, 2016)

Entering the 2016 NFL regular season, no school can boast more career INTs by active NFL defensive backs than Virginia Tech

1. Virginia Te	ch79
2. South Caro	lina 60
Florida	60
4. Texas	57
5. Alabama	

ACTIVE HOKIES	INTS
DeAngelo Hall	43
Brandon Flowers	20
Kam Chancellor	10
Kyle Fuller	6

## NFL WEEK 2 HIGHLIGHTS

There are currently 15 Hokies on NFL rosters and a few of them had stand out performances during the first week of the NFL season. Below are a couple of the highlights.

#### Kam Chancellor – Seattle Seahawks

 Chancellor posted five tackles, his second consecutive game with five or more tackles in as many games, in Seattle's 9-3 victory over Los Angeles.

#### Brandon Flowers – San Diego Chargers

 Flowers ranked second on the Chargers in week two with seven total tackles, including one for loss, to go along with a pass defended in San Diego's 38-14 win over Jacksonville.

#### Kyle Fuller – Chicago Bears

Plays Monday night against the Philadelphia Eagles.

#### **DeAngelo Hall – Washington Redskins**

 Hall racked up five tackles, including three solo stops, and a pass defended in Washington's 27-23 loss to the Cowboys.

#### Eddie Royal – Chicago Bears

Plays Monday night against the Philadelphia Eagles.

#### Tyrod Taylor – Buffalo Bills

 TTaylor went 18 of 30 with a career-high with 297 yards in the air and three TD passes in Buffalo's 37-31 loss to the Jets.

## TWO-TIME NFL COACH OF THE YEAR

Bruce Arians took a long and winding path before finally becoming an NFL head coach. This former Tech quarterback has a penchant for getting the best out of passers at the pro level with his notable pupils including Super Bowl champions Peyton Manning and Ben Roethlisberger, as well as the likes of Carson Palmer and Andrew Luck.

## BRUCE ARIANS

#### Quarterback - Virginia Tech (1972-74)

- Head Coach Arizona Cardinals (2013-present) Associated Press NFL Coach of the Year –
  - Indianapolis Colts (2012)
  - Associated Press NFL Coach of the Year -Arizona Cardinals (2014)



Bruce Arians pictured (left) as a Virginia Tech quarterback, and most recently as head coach of the Arizona Cardinals, proudly sporting his Hokies' swag.



## **OTHER HOKIES IN NFL ROLES**

Malcolm Blacken Washington Eugene Chung Philadelphia **Keith Gray** Philadelphia Anthony Midget Houston Chris Peduzzi Philadelphia Nick Rapone Arizona Nick Sorensen Seattle Todd Washington Baltimore

**Director of Player Development** Assistant O-Line/Tight Ends/Run Game Assistant Strength & Conditioning Assistant Secondary Head Athletic Trainer **Defensive Backs** Asst. Special Teams/Asst. DBs Assistant Offensive Line

EUGENE CHUNG

## **#HARD SMART TOUGH**

## **LANE STADIUM** A TRUE HOMEFIELD ADVANTAGE



### NO. 1

#### Best Homefield Advantage in College Football (Rivals.com)

Lane Stadium doesn't blow people away by the brute strength of a massive stadium, but with knowledgeable fans that always reach a frenzied pitch at the right time, the Hokies make the most of their numbers.

Every good stadium has at least one end designed for deafening noise levels, and the enclosed South End Zone at Lane Stadium fits the bill perfectly. Holding more than 11,000 screaming Virginia Tech fans, the section amplifies noise and renders audibles useless. That's not to mention the isolation factor. With the nearest major airport nearly 45 minutes away, opponents' fans are never out in force at Lane Stadium.

#### NO. 2 Best College Football Town in America (USA Today Survey)

#### NO. 2 Scariest Venue for Opposing Teams (ESPN the Magazine)

The two loudest places I've ever seen a game are Lane Stadium and the Orange Bowl, but the Hokies' home crowd is a lot more consistent. The whole place rocks when they crank up "Enter Sandman." I remember watching a decent BC team go there on a Thursday night and completely melt down.

## NO. 2

#### Best Entrances in College Footbal (Sports Illustrated)

This entrance is one of the purest slices of Americana you will ever experience.

#### NO. 6

College Football Stadium & Tailgate Fans Should Visit Before They Die (Bleacher Report)

NO. 7

Loudest College Football Stadium (Bleacher Report)

## LANE STADIUM FAST FACTS

Capacity	66,233
Seasons	52nd in 2016
Inaugural Season	1965
Construction Began	April 1964
New Press Box/West Side Cor	mpleted 2006
South End Zone Expansion Co	mpleted 2002
Longest Tech Win Streak	16 games
	/99 – 10/13/01)
Elevation Above Sea Level	2,057 feet

## LANE STADIUM - HOME OF THE HOKIES

Rising high into the mountainous sky of the New River Valley, Virginia Tech's Lane Stadium enters its 51st year of football competition in 2015. The Tech football team has enjoyed over two decades of success, going to 23 straight bowl games and winning 10 or more games eight straight seasons from 2004-11. A big part of that success is the home-field advantage the Hokies enjoy at Lane Stadium/Worsham Field.

Sitting at roughly 2,057 feet above sea level, the stadium is the second-highest among all FBS schools in the eastern United States, trailing only Appalachian State (3,300). Completed in 1965, Lane Stadium/Worsham Field has gone through numerous changes, renovations and additions. But through it all, it has always been regarded as one of the finest places to watch – and toughest places for opponents to play – a college football game.

## THE HOKIE STONE

Before each home football game, Virginia Tech football players and coaching staff enter Lane Stadium through a tunnel. On the stadium-side entrance to Worsham Field, they pass beneath a Hokie Stone, which they touch for good luck and is flanked by these words: "For those who have passed. For those to come ... Reach for Excellence."

### ENTER SANDMAN

The history behind Virginia Tech's use of Metallica's "Enter Sandman" started during the 2000 season. That summer Tech added a new scoreboard to Lane Stadium and the athletics marketing team decided to use the scoreboard for an entrance video. The group considered "Welcome to the Jungle" by Guns N' Roses and "Sirius" by the Alan Parsons Project before settling on "Enter Sandman." It has been the entrance song for the Hokies ever since.

## **MILESTONE GAMES**

Inaugural Game & Win	<b>DATE</b> 10/2/65	<b>OPPONENT</b> William & Mary	RESULT W 9-7
First Televised Game	10/29/66	Florida State	W 23-21
First Night Game	11/25/82	Virginia	W 21-14
First Win Under Beamer	10/3/87	Navy	W 31-11
First ESPN Game	11/24/90	Virginia	W 38-13
Worsham Field Dedicated	9/5/92	James Madison	W 49-10
First BIG EAST Game	9/26/92	West Virginia	L 16-7
First BIG EAST Win	10/16/93	Temple	W 55-7
100th Win	9/22/94	West Virginia	W 34-6
First Thursday Night Game	9/22/94	West Virginia	W 34-6
Program's 1,000th Game	9/4/99	James Madison	W 47-0
First College Gameday			
Appearance	10/16/99	Syracuse	W 62-0
First ACC Game & Win	9/18/04	Duke	W 41-17
200th Win	10/13/12	Duke	W 41-20
Beamer's Final Home Win	10/9/15	N.C. State	W 28-13
Beamer's Final Home Game	11/21/15	North Carolina	L 30-27 OT





737 jets can fit inside the building (nose to tail)

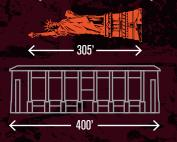
Over 86 feet from the field to the bottom of the truss – a must for the kicking game!



Square feet of glass and translucent panels, which is just over half an acre

**11,213** Square feet of Hokie Stone on the facade 1,200 Tons of specially engineered steel were utilized

The Statue of Liberty could easily fit inside the facility







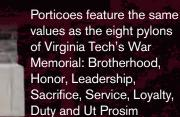






UT PROSUM

60.000



TONS

## 2016 VIRGINIA TECH FOOTBALL NUMERICAL

#	NAME		#	NAME	VL	POS	нт	wт	YR	HOMETOWN	HS/LAST SCHOOL
36	Adonis Alexander		1	Isaiah Ford	2	WR	6' 2"	195	Jr.	Jacksonville, Fla.	Trinity Christian
17	Jahque Alleyne		2	Tyree Rodgers	-	DB	6' 1"	173	Fr.	Camden, N.J.	Camden Catholic
63	Daniel Bailey		3	Greg Stroman	2	DB	6' 0"	180	Jr.	Bristow, Va.	Stonewall Jackson
35	Erikk Banks	CB	4	Ken Ekanem	3	DE	6' 3"	260	r-Sr.	Centreville, Va.	Centreville
60	Woody Baron	DT	4	Jerod Evans	-	QB	6' 3"	238	Jr.	Dallas, Texas	Mansfield
14	Tavante Beckett	LB	5	Cam Phillips	2	WR	6' 0"	199	Jr.	Laurel, Md.	DeMatha
40	Emmanuel Belmar	LB	6	Mook Reynolds	1	FS	6' 0"	183	So.	Greensboro, N.C.	Northern Guilford
27	Dominic Benson		7	Bucky Hodges	2	TE	6' 7"	245	r-Jr.	Virginia Beach, Va.	Salem
42	Elisha Boyd	CB	8	Phil Patterson	-	WR	6' 2"	180	Fr.	Virginia Beach, Va.	Bayside
15	Jaylen Bradshaw		8	Nigel Williams	З	DT	6' 2"	297	r-Sr.	Richmond, Va.	Benedictine
82	Xavier Burke		9	Khalil Ladler	-	CB	5'11"	183	Fr.	Stone Mountain, Ga.	IMG Academy
89	Wright Bynum	LS	9	Brenden Motley	2	QB	6' 4"	230	r-Sr.	Christiansburg, Va.	Christiansburg
52	Austin Cannon		11	Jack Click	-	QB	6' 3"	218	r-Fr.	Glen Allen, Va.	Deep Run
36	Alden Carpenter		11	Houshun Gaines	-	DE	6' 3"	248	r-Fr.	Rocky Mount, N.C.	Nash Central
86	C.J. Carroll		12	Henri Murphy	-	WR	5' 10"	175	So.	Pine Bluff, Ark.	Dollarway
30	Eron Carter		13	Chris Durkin	-	TE	6' 4"	223	r-So.	Poland, Ohio	Ursuline
65	Matt Christ		14	Tavante Beckett	-	LB	5' 10"	214	Fr.	Chesapeake, Va.	Indian River
61	Kyle Chung		15	Jaylen Bradshaw	-	WR	6'1"	202	r-So.	Chesapeake, Va.	Oscar Smith
19	Chuck Clark		16	Coleman Fox	-	RB	5'11"	193	r-Fr.	Salem, Va.	Salem
11	Jack Click		17	Jahque Alleyne	1	FS	6'1"	177	So.	Virginia Beach, Va.	Ocean Lakes
72	Augie Conte		17	Josh Jackson	_	QB	6'1"	211	Fr.	Ann Arbor, Mich.	Saline
85	Chris Cunningham		18	Raymon Minor	-	LB	6' 2"	231	r-So.	Ashland, Va.	Benedictine
39	Sean Daniel		18	Chase Mummau	-	QB	6' 2"	183	Fr.	Mechanicsville, Va.	Lee-Davis
88	Divine Deablo		19	Chuck Clark	3	DB	6' 0"	205	Sr.	Suffolk, Va.	King's Fork
52	Clay Dean		20	Deon Newsome	2	S	5'11"	193	r-Jr.	Hampton, Va.	Hampton
81	Samuel Denmark		21	Reggie Floyd	-	DB	6'0"	205	Fr.	Manassas, Va.	Stonewall Jackson
43	Seth Dooley		22	Terrell Edmunds	1	ROV	6' 2"	210	r-So.	Danville, Va.	Dan River
13	Chris Durkin		22	Der'Woun Greene	2	FS	5'10"	196	r-Sr.	Portsmouth, Va.	Woodrow Wilson
22	Terrell Edmunds		23	Anthony Shegog	2	LB	6'2"	213	r-Jr.	Stafford, Va.	North Stafford
22 49	Tremaine Edmunds		24	Jovonn Quillen	-	DB	6' 0"	176	Fr.	Hampton, Va.	Hampton
49 4	Ken Ekanem		20	Dominic Benson	_	WR	6' 2"	183	Fr.	Woodbridge, Va.	Woodbridge
			27	Shawn Payne	_	CB	6' 3"	192	So.	Chesterfield, Va.	L.C. Bird
4	Jerod Evans		27	Shai McKenzie	1	RB	5'11"	215	r-So.	Washington, Pa.	
31 21	Brandon Facyson		28 28	Curtis Williams	-	CB	5'9"	176	r-Jr.	Amelia, Va.	Washington Amelia County
	Reggie Floyd Isaiah Ford		20	DuWayne Johnson	_	CB	6'1"	185	r-Fr.	Washington, D.C.	H.D. Woodson
1 16	Coleman Fox		30	Eron Carter	_	LB	6'1"	231	Fr.	Palatka	Palatka, Fla.
47	Darius Fullwood		30	Jordan Jefferson	_	WR	5' 8"	170	Fr.	Goochland, Va.	Goochland
			31		2	CB	6' 2"	197	r-Jr.	Newnan, Ga.	
11	Houshun Gaines		32	Brandon Facyson	2	FB	0 2 5'9"	218	So.		Northgate Galax
37	Johnathan Galante		33	Steven Peoples Deshawn McClease	-	RB	5'9"	180	r-Fr.	Galax, Va. Chasanaska Va	Oscar Smith
64	Eric Gallo		33	Travon McMillian	1	RB	5 9 6'0"	205	r-So.	Chesapeake, Va. Woodbridgo, Vo	
23	Der'Woun Greene			Erikk Banks	1	CB			r-30. r-Jr.	Woodbridge, Va.	C.D. Hylton Eastside
48	Daniel Griffith		35 35	Michael Santamaria	-	K	5' 10" 5' 9"	185 174	r-So.	Coeburn, Va.	
80	Casey Harman				-					Athens, Ga.	Athens Academy
41	Kevin Henry		36	Adonis Alexander	1	CB	6' 3" 5' 0"	193	So.	Charlotte, N.C.	Independence
55	Jarrod Hewitt		37	Johnathan Galante	1	LB	5'9" c'0"	208	Sr.	Blacksburg, Va.	Christiansburg
94	Trevon Hill		38	Alden Carpenter	-	ROV	6'0" 5'0"	189	r-Jr. ⊏.	Leesburg, Va.	Tuscarora Oscar Smith
7	Bucky Hodges		39	Sean Daniel	-	WR	5'9"	183	Fr.	Chesapeake, Va.	
76	Jarrett Hopple		39	Tyrone Thornton	-	DB	5'9"	193	r-Fr.	Boston, Mass.	Newton South
75	Zachariah Hoyt		40	Emmanual Belmar	-	LB	6'2"	228	Fr.	Suwanee, Ga.	Collins Hill
44	Tre Hubbard		41	Kevin Henry	-	WR	5'10"	165	Fr.	Greensboro, N.C.	Jireh Prep
56	Sean Huelskamp		41	John Jennings	-	DB	5'11"	165	So.	Clifton, Va.	
12	Josh Jackson		41	Trey Skeens	-	FB	5'11"	216	r-Fr.	Wytheville, Va.	George Wythe
56	T.J. Jackson		42	Elisha Boyd	-	CB	6' 2"	185	r-So.	Newport News, Va.	Heritage
30	Jordan Jefferson		42	Marshawn Williams	1	RB	6'0"	227	r-So.	Hampton, Va.	Phoebus
41	John Jennings		43	Seth Dooley	2	DE	6'5"	252	r-Jr.	Salem, Va.	Glenvar
93	Brian Johnson		44	Tre Hubbard	-	LB	5'11"	233	Fr.	Virginia Beach, Va.	Ocean Lakes
29	DuWayne Johnson		45	Sam Rogers	3	RB	5'11"	230	Sr.	Mechanicsville, Va.	Hanover
50	Patrick Kearns		46	Joey Slye	2	K	5'11"	210	Jr.	Stafford, Va.	North Stafford
68	Connor Kish		47	Darius Fullwood	-	DE	6'3"	252	r-Fr.	College Park, Md.	Our Lady of Good Counsel
70	Kevin Kish		48	Daniel Griffith	-	LB	6'0"	216	Fr.	Suffolk, Va.	Nansemond-Suffolk Academy
61	Joe Koshuta		48	D.J. Reid	-	RB	6'1"	235	r-So.	Chester, Va.	Thomas Dale
83	Eric Kumah		49	Tremaine Edmunds	1	LB	6' 5"	236	So.	Danville, Va.	Dan River
9	Khalil Ladler		50	Patrick Kearns	-	OL	6' 5"	288	Fr.	Adairsville, Ga.	Darlington School
87	Bodhi Long		52	Austin Cannon	-	OL	6' 2"	302	Fr.	Mechanicsville, Va.	Atlee
90	Mitchell Ludwig	Р	52	Clay Dean	-	DL	6' 2"	260	Fr.	Purcellville, Va.	Woodgrove

#	NAME POS	#	NAME	VL	POS	НТ	wт	YR	HOMETOWN	HS/LAST SCHOOL
33	Deshawn McClease RB	53	Wayne Mutter	-	Р	5' 9"	160	Sr.	Grundy, Va.	Grundy
28	Shai McKenzieRB	53	Trent Young	1	LB	5' 10"	214	r-So.	Richmond, Va.	Douglas Freeman
71	Jonathan McLaughlin OL	54	Andrew Motuapuaka	2	LB	6' 0"	233	r-Jr.	Virginia Beach, Va.	Salem
34	Travon McMillian RB	55	Jarrod Hewitt	-	DL	6' 1"	299	Fr.	Venice, Fla.	Venice
99	Vinny MihotaDL	56	Sean Huelskamp	2	LB	6' 1"	222	r-Jr.	Centreville, Va.	Chantilly
18	Raymon MinorLB	56	T.J. Jackson	-	OL	6' 6"	324	Fr.	Cumberland, Va.	Cumberland County
66	Billy Ray Mitchell OL	57	Wyatt Teller	2	OL	6' 5"	308	r-Jr.	Bealeton, Va.	Liberty
95	Chaska MoonLS	58	Colt Pettit	-	OL	6' 3"	298	r-So.	Deshler, Ohio	Patrick Henry
77	Demetri Moore OL	58	Zack Treser	-	LB	6' 5"	225	r-Fr.	Blacksburg, Va.	Blacksburg
9	Brenden MotleyQB	60	Woody Baron	3	DT	6' 2"	280	Sr.	Nashville, Tenn.	Brentwood Academy
54	Andrew MotuapuakaLB	61	Kyle Chung	-	OL	6' 3"	290	r-Jr.	Ponte Vedra Beach, Fla.	Ponte Vedra
18	Chase MummauQB	61	Joe Koshuta	-	LB	6' 1"	255	r-Fr.	Vienna, Va.	Madison
12	Henri MurphyWR	62	D'Andre Plantin	-	OL	6' 5"	295	r-Fr.	Norcross, Ga.	Norcross
53	Wayne MutterP	63	Daniel Bailey	-	OL	6' 3"	301	r-Fr.	Abingdon, Va.	Abingdon
20	Deon NewsomeS	64	Eric Gallo	2	OL	6' 2"	295	Jr.	Richboro, Pa.	Council Rock South
69	Yosuah Nijman OL	65	Matt Christ	-	OL	6' 3"	274	r-Fr.	Sterling, Va.	Dominion
67	Parker Osterloh OL	66	Billy Ray Mitchell	-	OL	6' 4"	285	r-So.	Westwood, N.J.	Paramus Catholic
8	Phil PattersonWR	67	Parker Österloh	1	OL	6' 8"	326	r-Jr.	Williamsburg, Va.	Warhill
27	Shawn PayneCB	68	Connor Kish	-	OL	6' 2"	280	r-Fr.	Oceanside, Calif.	El Camino
32	Steven PeoplesFB	69	Yosuah Nijman	1	OL	6' 7"	300	So.	Maplewood, N.J.	Columbia
58	Colt PettitOL	70	Kevin Kish	-	OL	6' 2"	286	r-Fr.	Oceanside, Calif.	El Camino
74	Braxton PfaffOL	71	Jonathan McLaughlin	3	OL	6' 5"	294	Sr.	Mauldin, S.C.	Mauldin
5	Cam PhillipsWR	72	Augie Conte	3	OL	6' 6"	305	r-Sr.	Richmond, Va.	Blessed Sacrament Huguenot
62	D'Andre Plantin OL	74	Braxton Pfaff	-	OL	6' 5"	293	r-So.	Lynchburg, Va.	Liberty Christian Academy
26	Jovonn QuillenDB	75	Zachariah Hoyt	-	OL	6' 5"	285	Fr.	Salem, Va.	Salem
48	D.J. ReidRB	76	Jarrett Hopple	-	OL	6' 7"	293	Fr.	Suffolk, Va.	Nansemond River
92	Matt ReinhartLB	77	Demetri Moore	-	OL	6' 6"	303	Jr.	Fairborn, Ohio	Huffman
6	Mook ReynoldsFS	79	Tyrell Smith	-	OL	6' 3"	295	r-Fr.	North Brunswick, N.J.	Don Bosco Prep
2	Tyree Rodgers DB	80	Casey Harman	-	TE	6' 3"	245	r-Fr.	Swords Creek, Va.	Honaker
90	Dalton RoeDT	81	Samuel Denmark	-	WR	6' 0"	183	Fr.	Hanahan, S.C.	Huger
45	Sam Rogers RB	82	Xavier Burke	-	TE	6' 3"	255	r-Fr.	Lawrenceville, Va.	Brunswick
35	Michael SantamariaK	83	Eric Kumah	-	WR	6' 2"	210	Fr.	Woodbridge, Va.	Forest Park
97	Tim SettleDT	85	Chris Cunningham	-	TE	6' 2"	236	r-Fr.	Jacksonville, Fla.	Atlantic Coast
24	Anthony ShegogLB	86	C.J. Carroll	-	WR	5' 8"	167	r-So.	Olney, Md.	Our Lady of Good Counsel
41	Trey SkeensFB	87	Bodhi Long	-	WR	6' 3"	200	Fr.	Richmond, Va.	Douglas Freeman
46	Joey SlyeK	87	Colton Taylor	1	LS	6'1"	220	r-Jr.	Salem, Va.	Salem
79	Tyrell SmithOL	88	Divine Deablo	-	WR	6' 3"	208	Fr.	Winston-Salem, N.C.	Mount Tabor
91	Steve SobczakDT	89	Wright Bynum	-	LS	6' 4"	233	r-Fr.	Columbia, S.C.	Ben Lippen
3	Greg StromanDB	89	Devin Wilson	-	WR	6' 3"	206	Jr.	McKees Rocks, Pa.	Montour
87	Colton TaylorLS	90	Mitchell Ludwig	2	Р	5'11"	198	r-Jr.	Abingdon, Va.	Abingdon
96	Jimmie Taylor DE	90	Dalton Roe	-	DT	6'1"	263	r-Jr.	Williamsburg, Va.	Jamestown
57	Wyatt Teller OL	91	Steve Sobczak	-	DT	6'1"	287	r-So.	Milford, Va.	Massaponax
39	Tyrone Thornton DB	92	Matt Reinhart	-	LB	6' 2"	228	r-Fr.	Shoemakersville, Pa.	
58	Zack TreserLB	92	Robert Warfel	-	ĸ	5'10"	164	Sr.	Woodgrove, Va.	Paeonian Springs
98	Ricky WalkerDT	93	Brian Johnson	-	P	6'1"	161	Fr.	Washington, D.C.	Gonzaga
92	Robert WarfelK	94	Trevon Hill	-	DE	6'3"	240	r-Fr.	Virginia Beach, Va.	Gonzaga Salem Wake Ecrost
92 28	Curtis Williams CB	95	Chaska Moon	-	LS	5'10"	227	r-Fr.	Wake Forest, N.C.	Wake Forest
20 42	Marshawn Williams RB	96	Jimmie Taylor	_	DE	6'2"	240	Fr.	Jacksonville, N.C.	Southwest-Onslow
42 8	Nigel WilliamsDT	90	Tim Settle	_	DE	0 ∠ 6'3"	328	r-Fr.	Manassas, Va.	
	Devin WilsonWR	97	Ricky Walker	-	DT	6'2"	320 282	r-So.	Hampton, Va.	Bethel
89 53		90	Vinny Mihota	1	DL	6'2" 6'5"	262 264	r-So. r-So.	Fredericksburg, Va.	Stonewall Jackson Bethel Massaponax
53	Trent YoungLB	99	vining iviniOta		DL	0.0	204	1-30.	rieuencksburg, va.	iviassapullax

#### IN-GAME STAFF ON THE FIELD

Justin Fuente	Head Coach
Bud Foster	Assoc. Head Coach/
Defensive	Coordinator/Linebackers
Charley Wiles	Defensive Line
Vance Vice	Offensive Line
James ShibesS	pecial Teams/Tight Ends
Holmon Wiggins	Wide Receivers
Galen Scott	Assistant HC/Safeties

#### IN THE PRESS BOX

Zohn Burden	Running Backs
Brad Cornelsen	.Offensive Coordinator/
	Quarterbacks
Brian Mitchell	Cornerbacks

#### 

KHALIL Ladler..... kuh-LEAL

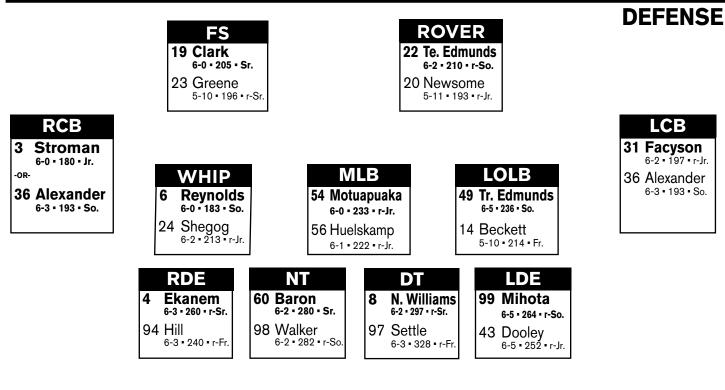
## **PRONUNCIATION GUIDE**

SHAI McKenzie	SHY
Travon McMILLIAN	mick-MILL-en
Vinny MIHOTA	muh-HOE-ta
Andrew MOTUAPUAk	άΑ
mo-T	OO-uh-poo-WAH-kuh
Chase MUMMAU	MOO-ma
YOSUAH NIJMAN	. YOSH-u-ah NYJ-man
Parker OSTERLOH	OH-ster-low
Colt PETTIT	PEH-tit
Braxton PFAFF	FAFF
Anthony SHEGOG	shih-GOG James
SHIBEST (Coach)	SHE-best
Steve SOBCZAK	SOB-check

#HARD SMART TOUGH /

STATS \ BOX SCORES \SPECIALIY STATS \PLAVER PAGES \VIRGINIA TECH \ TEAM NOTES \ COACH FUENTE

#### Unofficial Depth Chart (as of 9/19/16)



## OFFENSE

	WR	LT	LG	С	RG	RT	WR
<b>1</b> 15	<b>Ford</b> 6-2 • 195 • Jr. 5 Bradshaw 6-1 • 202 • r-So.	69 Nijman 6-7 • 300 • So. 79 T. Smith 6-3 • 295 • r-Fr.	<b>58 Pettit</b> 6-3 • 298 • r-So. -or- <b>57 Teller</b> 6-5 • 308 • r-Jr.	61 Chung	6-6 • 305 • r-Sr. 74 Pfaff	67 Osterloh	7 Hodges 6-7 • 245 • r-Jr. 88 Deablo 6-3 • 208 • Fr.



### SPECIALISTS

	Κ	Ρ	KR	PR	KO	H	PS	KS
46	<b>Siye</b> 5-11 • 210 • Jr.				46 Slye 5-11 • 210 • Jr.		87 Taylor 6-1 • 220 • r-Jr.	87 Taylor 6-1 • 212 • r-Jr.
93		46 Slye 5-11 • 210 • Jr.		86 Carroll 5-8 • 167 • r-So.	93 Johnson 6-1 • 161 • Fr.		89 Bynum 6-4 • 233 • r-Fr.	89 Bynum 6-4 • 233 • r-Fr.




	PASSING											RUSHING				
SEASON	GP	GS	EFFIC.	COMP	ATT	PCT.	YDS	TD	LNG	INT	ATT	YDS	AVG	LNG	TD	
2016	3	3	173.84	56	83	67.5	682	10	47	1	30	112	3.7	37	0	

- Leads the ACC with 10 passing TDs and ranks third with a 173.8 pass efficiency and a 67.5 completion percentage.
- Went 16 for 28 for 253 yards and five TD passes to go along with 48 yards on the ground vs. Boston College (9/17).
- Tied the program's single-game record with five TD passes first set by Bryan Randall at Syracuse (11/9/02).
- His 10 TD passes through three games is a Tech record.
- Completed 20 of 28 passes for 214 yards and TD pass vs. Tennessee (9/10).
- Has started his Tech career with three consecutive 200-yard passing performances.
- Joins Brenden Motely as the only two QBs in Tech history to throw for at least 200 yards in his first three starts.
- Set a school record with four touchdown passes for a Tech QB in his first start vs. Liberty (9/3) and also
  had a team-high 46 rushing yards.
- Won the starting job after a three-way quarterback battle in training camp.
- Is the first junior college quarterback to start for the Hokies in the modern era.
- Played the last two seasons at Trinity Valley CC after beginning his career at the Air Force Academy.
- 2015 Southwest Junior College Football Conference MVP.
- 2015 First Team SWJCFC.
- Led the SWJCFC in passing yards per game (395.5) and touchdowns (38) while landing in the top five in four other categories (completions, attempts, completion percentage, total yards).
- ESPN Football Recruiting listed Evans as the third-best player at his position.
- Scout ranked him a 4-star recruit and the No. 10 player on its JUCO Top 100 list for this year.
- Is one of nine children, includes two sisters, Rebekah and Naomi, and six brothers, Trey, Lance, Caleb, Simeon, Titus, Nathaniel.



PASSING											R	USHING	1		
SEASON	GP	GS	EFFIC.	COMP	ATT	PCT.	YDS	TD	LNG	INT	ATT	YDS	AVG	LNG	TD
2016	0	0	0	0	0	0	0	0	0	0	0	0	0	0	0

- Showed glimpses of his potential during Tech's QB competition.
- Rated as a 4-star recruit by ESPN Football Recruiting and the 184th player in the 2016 ESPN Top 300.
- Also ranked as the No. 9 dual-threat quarterback and the No. 4 player in the state by ESPN.
- Rivals listed him No. 22 by position and No. 12 overall in the state.
- Father, Fred Jackson, has been a football coach for more than 40 years, including 23 seasons at Michigan.
- Fred was an all-conference quarterback at Jackson State after leading the conference in passing as a senior.
- Brother, Jeremy, was a wide receiver at Michigan from 2010-13.



				PASS	ING							RUSHING				
SEASON	GP	GS	EFFIC.	COMP	ATT	PCT.	YDS	TD	LNG	INT	ATT	YDS	AVG	LNG	TD	
2013	1	0	0.00	0	0	0.0	0	0	0	0	0	0	0.0	0	0	
2014	4	0	80.93	1	3	33.3	17	0	17	0	14	72	5.1	24	0	
2015	10	6	128.85	92	164	56.1	1155	11	61	7	88	224	2.5	22	3	
2016	2	0	63.37	5	12	41.7	31	0	12	0	3	42	14.0	26	1	
Career	17	6	123.66	98	179	54.7	1203	11	61	7	105	338	3.2	26	4	

- Ran the ball twice for 37 yards and had his fourth career rushing TD vs. Boston College (9/17).
- Completed five of nine passes for 31 yards vs. Liberty (9/3).
- Started six games after QB Michael Brewer's injury vs. Ohio State (9/7/15) and went 3-3. Set career-highs in attempts (35), completions (20), yards (281), rush attempts (19), rush yards (85) at ECU (9/26/15).
- Went 14 for 23 for 136 yards and a touchdown and ran 11 times for 26 yards at Miami (10/17/15). Went 14 for 28 for 158 yards with a career-high three TD passes and ran nine times for 44 yards vs. NC
- State (10/9/15). What 16 for 23 provide and two The at Durdue (0/10/15). Don 15 times for 24 uprote and a first or
- Went 15 for 23 for 230 yards and two TDs at Purdue (9/19/15). Ran 15 times for 24 yards and a five-yard TD.



	RUSHING										RECEIVING					
SEASON	GP	GS	ATT	YDS	AVG	LONG	TD	NO	YDS	AVG	LONG	TD				
2013	13	2	5	9	1.8	3	0	12	78	6.5	18	0				
2014	13	6	32	140	4.4	17	0	20	230	11.5	26	1				
2015	13	7	61	260	4.3	29	2	16	193	12.1	51	2				
2016	3	3	14	58	4.1	9	0	4	51	12.8	30	2				
CAREER	41	15	112	467	4.2	29	2	52	552	10.6	51	5				

- Dante Hall Award Watch List
- Herbie Nominee: Unsung Hero
- Wuerffel Trophy Preseason Watch List
  - Reese's Senior Bowl Watch List
- Caught a TD pass for the second consecutive game, a four-yard reception, vs. Boston College (9/17).
   Caught three passes for 47 yards and a seven yard TD catch vs. Tennessee (9/10).
- Rushed for 23 yards on seven carries in the season-opener vs. Liberty (9/3)
- Had a *career-high 12 carries* for 52 yards and two catches for 36 yards vs. North Carolina (11/21/15).
- Caught three passes for a *season-high 66 yards* and a touchdown and had three carries for 23 yards vs. Ohio State (9/7/15).

**#HARD SMART TOUGH** 

- Also completed a 13-yard pass to Brenden Motley against the Buckeyes.
- Had eight carries for a *career-best 57 yards* vs. NC State (10/9/15).
- Brother, Ben, was an All-American center for Hampden-Sydney.



	RUSHING										RECEIVING				
SEASON	GP	GS	ATT	YDS	AVG	LONG	TD	NO	YDS	AVG	LONG	TD			
2015	13	7	200	1043	5.2	63	7	12	64	5.3	19	1			
2016	3	2	39	202	5.2	69	2	3	14	4.7	15	1			
CAREER	16	9	239	1245	5.2	69	9	15	78	5.2	19	2			

#### Maxwell Award Preseason Watch List

- Athlon Sports Preseason Third Team Offense
- Posted a 15-yard TD reception and a seven-yard TD run vs. Boston College (9/17).
- Rushed for 127 yards, including a career-long 69-yard TD run, on 14 carries vs. Tennessee (9/10), his fourth career 100-yard rushing game.
- Had 13 carries for 39 yards vs. Liberty (9/3).
- Had 16 carries for 81 yards and two touchdowns in the Independence Bowl vs. Tulsa (12/26/15).
- Had 29 carries for a *career-high 142 yards* and two touchdowns and one catch for two yards vs. Duke (10/24/15).
- Had a *career-high 33 carries* for 105 yards at Boston College (10/31/15).
- Had 11 carries for 96 yards and a touchdown and two catches for 16 yards vs. NC State (10/9/15).
- Started and had 16 carries for 99 yards and three catches for 16 yards and a touchdown at Miami (10/17/15)
- Started and had 24 carries for 135 and two touchdowns at Georgia Tech (11/12/15).



	RECEIVI	NG	
GS	NO	YDS	AVG
11	EC	700	107

Career	29	26	151	2132	14.1	75	20
2016	3	3	20	259	13.0	47	3
2015	13	12	75	1164	15.5	75	11
2014	13	11	56	709	12.7	33	6
SEASON	GP	GS	NO	YDS	AVG	LONG	TD

- 2016 Preseason All-ACC
- Biletnikoff Award Preseason Watch List .
- Maxwell Award Preseason Watch List .
- . Herbie Nominee: Best Kent Secret
- 2015 First Team All-ACC .
- Tied for first in the ACC with 10 TD catches and ranks third in vards and receptions.
- Caught four passes for 91 yards and two TD catches for eight and 30 yards vs. Boston College (9/17)
- Holds the school record with 29-consecutive multi-catch games.
- Caught five passes for 51 yards vs. Tennessee (9/10).
- Ranks fifth all-time in career receiving yards at Tech with 2,132.
- Caught 11 passes for 117 yards in the win vs. Liberty (9/3), setting a VT record with his fourth-straight 100-yard game.
- Has seven career 100-yard games.
- Ranks second all-time in program history

behind only Antonio Freeman (22, 1991-94) with 20 career TD catches.

- Set the school single-season record with 11 TD catches in 2015 (Andre Davis/Antonio Freeman, 9 TD catches).
- Set the school record for catches in a season with 75 (prev. Jarrett Boykin with 61 in 2011).
- First Virginia Tech player to have more than 1,000 receiving yards in a single season.
- Led the ACC in TD receptions (11), receiving yards (1164) and receiving yards per game (89.5) in 2015.
- Set two career-highs and program bowl game records with 12 catches and 227 yards receiving in the Independence Bowl vs. Tulsa (12/26/15)
- Had a career-best three TD catches vs. NC State (10/9/15).
- Set a record for catches as a true freshman at Tech with 56 (prev 30).



	RECEIVING											
SEASON GP GS NO YDS AVG LONG TD												
2016	3	0	0	0	0	0	0					

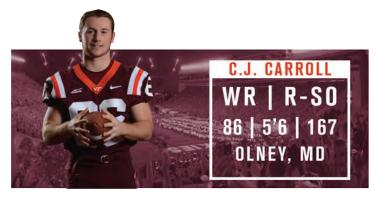
- Made his Tech debut in the season-opening victory over Liberty (9/3).
- Did not see plaving time last season after redshirting as a true freshman.
- A first-team 6A all-state selection by VirginiaPreps at wide receiver.
- A 2013 American Family Insurance First-Team All-USA Virginia Football selection.
- Led South Hampton Roads' public school players in receiving during the regular season and finished with 65 catches for 1,102 yards and 18 touchdowns .



			RECEI	VING							
SEASON	GP GS NO YDS AVG LONG										
2014	13	9	40	498	12.5	36	3				
2015	13	10	49	582	11.9	60	2				
2016	3	3	14	183	13.1	36	1				
Career 29 22 103 1263 12.3 60 6											

Had two receptions for 53 yards vs. Boston College (9/17).

- Matched his career-high with seven receptions for 77 yards vs. Tennessee (9/10).
- Caught five passes for 53 yards with a 23-yard TD in the season-opener vs. Liberty (9/3).
- His 103 career receptions ranks 10th in the school's record book.
- Ranked second on the team in receptions and receiving yards in 2015. .
- Posted three catches for 33 yards in the Independence Bowl vs. Tulsa (12/26/15). Hauled in a season-high six catches for 87 yards and a touchdown at Boston College (10/31/15).
- Caught six balls the very next week for a *career-high 95 yards* at Georgia Tech (11/12/15). .
- Had three catches for 26 yards at Purdue (9/19/15). .
- . Had three catches for 78 yards at East Carolina (9/26/15).
- . Registered his first touchdown catch of the season vs. Pittsburgh (10/3/15).



	RECEIVING												
SEASON GP GS NO YDS AVG LONG TD													
2015	2	0	0	0	0	0	0						
2016	3	0	4	48	12.0	27	0						
Career													

- Set a career-high with 39 yards receiving including a personal-best 27-yard reception vs. Boston College (9/17)
- Rushed for 24 yards on two attempts and collected his first career catches vs. Liberty (9/3).
- Appeared in games vs. Furman (9/12/15) and at Purdue (9/19/15).
- Redshirted and worked on the scout team as a freshman.



			RECEIV	ING			
SEASON	GP	GS	NO	YDS	AVG	LONG	TD
2014	13	10	45	526	11.7	50	7
2015	13	13	40	530	13.3	46	6
2016	3	3	10	103	10.3	20	2
Career	29	26	95	1159	12.2	50	15

- Mackey Award Preseason Watch List
- Athlon Soorts Preseason Second Team Offense .
- 2014 Freshman All-American (USA Today)
- Had four receptions for 48 yards vs. Boston College (9/17). .
  - Ranks 20th in program history and first among tight ends with 1,159 receiving yards.
- Had three catches and four rushes for 22 yards vs. Tennessee (9/10), becoming the program's . all-time tight end leader with 91 receptions.
- Has started in 18 consecutive games, the longest streak on the offense.
- Registered his third career multi-TD receiving game with scoring grabs of 18 and 20 yards vs. Liberty (9/3).
- Had five rushing attempts for 27 yards and a touchdown as well as four catches for 38 yards in the Independence Bowl vs. Tulsa. (12/26/15).
- Set career-highs with 101 yards receiving and three touchdown catches vs. Duke (10/24/15).
- Hauled in a career-best 46-yard reception vs. Furman (9/12/15)
- . Had three catches for 11 yards and two touchdowns at Purdue (9/19/15).
  - . Had five catches for 73 yards at East Carolina (9/26/15).
  - Had six catches for 44 yards and a touchdown vs. North Carolina (11/21/15).



	RECEIVING											
SEASON	GP	GS	NO	YDS	AVG	LONG	TD					
2016	3	0	0	0	0	0	0					

- Made his collegiate debut vs. Liberty (9/3).
- Rated as a 4-star recruit by ESPN and the 172nd player in the 2016 ESPN Top 300.
- Ranked the No. 9 player in the state of North Carolina and the No. 22 wide receiver in the country by ESPN.
- Rivals listed him No. 70 by position and No. 20 overall in the state.



RECEIVING											
SEASON	SEASON GP GS NO YDS AVG LONG TD										
2016	3	0	1	7	7.0	7	1				

- Caught his first career pass, a seven-yard TD reception, vs. Boston College (9/17).
- Saw duty at TE in his first career game vs. Liberty (9/3).
- Redshirted as a true freshman.
- Ranked as the No. 11 tight end in the country and the No. 104 player in his state by ESPN Recruiting Nation.
- Ranked as the No. 53 tight end in the country by 247Sports.
- Listed as the No. 45 tight end in the country by Scout.
- Majoring in property management.

## **#HARD SMART TOUGH**



### XAVIER BURKE FR 255 '3 AWRENCEVILLE. VA

	RECEIVING												
SEASON GP GS NO YDS AVG LONG TD													
2015	1	0	0	0	0	0	0						
2016	3	0	0	0	0	0	0						
Career	4	0	0	0	0	0	0						

- Saw the field in Tech's victory vs. Liberty (9/3).
- Appeared in one game at East Carolina (9/26/15) and later redshirted.
- Signed with Virginia Tech in 2014, but spent a semester at Fork Union.
- Enrolled at Tech in January 2015.
- Rated the No. 7 Prep School Recruit in the country by the 247Sports Composite Rankings.
- Listed as the No. 1 prep tight end and the No. 3 prep player in Virginia by 247Sports.



				FIELD GOALS												
SEASON	GAMES	MDE-ATT	PCT	1-19	20-29	30-39	40-49	50+	LNG	BLKD	MDE-ATT	POINTS				
2014	13	20-28	71.4	0-0	10-10	6-8	4-6	0-4	49	2	33-34	93				
2015	13	23-30	76.7	0-0	2-2	8-9	13-16	0-3	48	0	41-42	110				
2016	3	3-5	60.0	0-0	1-1	2-2	0-1	0-1	34	0	14-14	23				
Career	29	46-63	73.0	0-0	13-13	16-19	17-23	0-8	49	2	88-90	226				

#### Lou Groza Award Preseason Watch List

- 2015 Lou Groza Award Semifinalist . .
  - Went seven for seven on extra points, matching his career-high, vs. Boston College (9/17).
- Hit a 26-yard field goal and three PATs vs. Tennessee (9/10) .
- . Went two for three on field goals and four for four on extra points in the season-opening win vs. Liberty (9/3).
- . Ranks ninth on Tech's all-time scoring list with 219 points.
- Went two of two on field goals and a career-best seven-of-seven on extra points in the . Independence Bowl vs. Tulsa (12/16/15).
- . Hit three field goals and six PATs at Purdue (9/19/15).
- Went two of two on field goals vs. Pittsburgh (10/3/15) with a long of 48 yards. .
- . Went three of four on field goals and two of two on PATs vs. Duke (10/24/15).
- . Matched his career-high with four made field goals on four attempts at Boston College (10/31/15).
- . Went three of three on field goals including the game-winner and two of two on PATs at Virginia (11/28/15).



			RUSHI	NG				RECEIVING				
SEASON	GP	GS	ATT	YDS	AVG	LONG	TD	NO	YDS	AVG	LONG	TD
2014	9	8	124	475	3.8	42	4	4	18	4.5	14	0
2016	1	0	15	81	5.4	19	0	0	0	0.0	0	0
CAREER	10	8	139	556	4.0	42	4	4	18	4.5	14	0

**VIRGINIA TECH FOOTBALL** 

Had 15 carries for 81 yards in his first appearance of the season vs. Boston College (9/17).


- Sat out 2015 as a redshirt.
- Rushed for a career-best 119 yards on 14 carries vs. Western Michigan (9/27/14).



PUNTING										
SEASON	GAMES	NO.	YDS	AVG	LONG	TB	FC	I-20	50+	
2016	3	16	587	36.7	52	0	4	2	1	

- Punted four balls inside the 20-yard line vs. Boston College (9/17).
- Booted a 43-yard punt with two fair catches vs. No. 17 Tennessee (9/10).
- . Averaged 39 yards per punt including a 52-yarder in his first game as a punter vs. Liberty (9/3).
- . Did not see plaving time last season. .

Joined the program as an invited walk-on.



### YOSUAH NIJMAN I SOPH 69 | 6'7 | 300 MAPLEWOOD, NJ


SEASON	GP	GS
2015	12	0
2016	3	3
Career	15	3

- Made his third straight start at left tackle vs. Boston College (9/17).
- Started at left tackle came vs. Tennessee (9/10).
- Registered his first-career start at left tackle vs. Liberty . (9/3).
- Appeared in 12 games as a freshman.
- His parents are originally from Suriname, a country in South America.
- Was a top-flight shot put competitor at Columbia High School.



SEASON	GP	GS
2016	3	0

- Spent last season redshirting.
- A 2013 All-New Jersey second-team selection.
- A first-team all-state selection by the Star-Ledger following his senior season.
- A second-team all-state choice by MSG Varsity as a senior.
  - Listed as the No. 27 prospect in New Jersey by Rivals coming out of high school.




SEASON	GP	GS
2015	1	0
2016	3	2
Career	4	2

- Started at left quard vs. Tennessee (9/10). Registered his first career start at left guard vs. Liberty . (9/3).
  - Redshirted as a true freshman.
- Dressed for several games early on but sustained an injury . in practice the week of the Georgia Tech game.
- . Later underwent season-ending surgery on his left shoulder.
- Majoring in consumer studies.





- **Outland Trophy Preseason Watch List**
- Athlon Sports ACC Preseaosn Third Team Offense
- Started at left guard vs. Boston College (9/17).
- Played in all 13 games with 12 starts at left guard as a sophomore.



SEASON	GP	GS
2014	3	0
2015	13	13
2016	2	1
Career	18	14

- Rimington Trophy Preseason Watch List
- Started and played 13 games at center.
- Majoring in finance.



SEASON	GP	GS
2014	1	0
2015	4	1
2016	2	2
Career	7	3

- Made his second consecutive start at center vs. Boston College (9/17).
- Started at center vs. Tennessee (9/10)

**#HARD SMART TOUGH** 

Made first career start vs. NC State (10/9/15). Father, Eugene, was an All-American offensive lineman at . Virginia Tech and an NFL player who now coaches in the NFL with the Philadelphia Eagles





SEASON	GP	GS
2013	5	0
2014	13	10
2015	13	13
2016	3	3
Career	34	26

- Has started in 16 consecutive games, tied for the secondlongest streak on the offense.
- Started and played in all 13 games at right guard in 2015.



SEASON	GP	GS
2014	1	0
2015	2	0
2016	3	0
Career	6	0

Saw the field in the win vs. Liberty (9/3)
 Played in two games in 2015.



SEASON	GP	GS
2013	13	13
2014	9	9
2015	13	13
2016	3	3
Career	38	38

- Athlon Sports ACC Preseason Fourth Team Offense
- Has started all three games at right tackle this season.
- His 38 career starts are the most on the team.
- Has started in 15 consecutive games on the offensive line dating back to last season, tied for the second-longest streak on the offense.
- Started and played all 13 games at left tackle in 2015.



SEASON	GP	GS
2014	5	0
2015	12	0
2016	0	0
Career	17	0

.

.

Played in 12 games last season.

Appeared on special teams in six games.



TACKLES					SACKS PASS DEFENSE				PUNT RETURNS						
SEASON	GP	GS	UA	Α	TTL	TFL-YDS	NO-YDS	INT	BU	PD	NO.	YDS	AVG	TD	LONG
2014	13	1	2	1	3	0.0-0	0.0-0	0	1	1	36	249	6.9	0	38
2015	13	6	16	8	24	0.5-1	0.0-0	2	5	7	31	241	7.8	1	67
2016	3	3	2	2	4	0.0-0	0.0-0	2	1	3	10	72	7.2	0	29
Career	29	10	20	11	31	0.5-1	0.0-0	4	7	11	77	562	7.3	1	67

- Leads the ACC with 10 punts returned and is tied for first with two interceptions.
- Had two tackles vs. Boston College (9/17).
- Averaged 21.2 yards per kick on returns vs. Tennessee (9/10).
- Set career-highs with two interceptions and three passes defended vs. Liberty (9/3).
- Set career-highs with 132 punt return yards and a career-long return of 67 yards in the Independence Bowl vs. Tulsa (12/21/15).
- Started, recorded two tackles and one punt return vs. Ohio State (9/7/15).
- Returned a *career-high* of *five punt returns* with four tackles in his start at Purdue (9/19/15).
- Set a season-high of five tackles and picked off his first pass at East Carolina (9/26/15).
- Second career interception came at Boston College (10/31/15).



	TACKLES								SS DI	EFENSE
SEASON	GP	GS	UA	Α	TTL	TFL-YDS	NO-YDS	INT	BU	PD
2014	0	0	0	0	0	0	0	0	0	0
2015	1	0	0	0	0	0	0	0	0	0
2016	3	0	1	1	2	0.0-0	0.0-0	0	0	0
Career	4	0	1	1	2	0.0-0	0.0-0	0	0	0

- Recorded two tackles, the first of his career, vs. Boston College (9/17).
- Saw first action of the season and a fielded a punt vs. Liberty (9/3)
- Appeared in one game last season, his collegiate debut, against Furman (9/12/15).
- Majoring in building construction and real estate.

	BRANDON FACYSON
374	CB   R-JR
	31   6'2   197
	NEWNAN, GA
A JAN COLOR BILLE	

		I	ACKLES	3			SACKS	PAS	SS DEFENSE		
SEASON	GP	GS	UA	A	TTL	TFL-YDS	NO-YDS	INT	BU	PD	
2013	12	9	20	7	27	2.0-8	0.0-0	5	8	13	
2014	3	3	5	1	6	0.0-0	0.0-0	0	5	5	
2015	13	10	20	11	31	1.0-1	0.0-0	0	10	10	
2016	3	3	7	2	9	1.0-2	0.0-0	0	5	5	
Career	31	25	52	21	73	4.0-11	0.0-0	5	28	33	

- Athlon Sports ACC Preseason Fourth Team Defense
- 2013 Third Team All-ACC
- Tied for second in the ACC with five passes defended.
- Tallied four tackles, a TFL and three pass breakups vs. Boston College (9/17).
- Had two tackles vs. Tennessee (9/10).
- Broke up two passes and had three tackles vs. Liberty (9/3).
- Collected two tackles, a pass breakup and pass defended vs. Ohio State (9/7/15).
- Made three tackles with a breakup and pass defended vs. Pittsburgh (10/3/15).
- Set career-highs with four pass breakups and four passes defended vs. NC State (10/9/15).
- Set a career-high with five tackles vs. Duke (10/24/15).
- Tied his career-high of five tackles with a pass breakup and a pass defended vs. North Carolina (11/21/15).



									SS DEFE	NSE
SEASON	GP	GS	UA	Α	TTL	TFL-YDS	NO-YDS	INT	BU	PD
2016	0	0	0	0	0	0	0	0	0	0

- Rated a three-star recruit by 247Sports, Scout and Rivals.
- Scout ranked him No. 2 by position in the state of New Jersey, while Rivals had him ranked the No. 21 overall athlete in the state and 247Sports has him No. 28.
  - As a quarterback, threw for 1,569 yards and 13 touchdowns his senior season (to only six interceptions) and ran for 262 yards and four scores.
- On defense, had 16 tackles, five interceptions and four pass break-ups.

## #HARD SMART TOUGH / 2



		T	ACKLES	;			SACKS	PA	SS DEF	ENSE
SEASON	GP	GS	UA	A	TTL	TFL-YDS	NO-YDS	INT	BU	PD
2013	12	2	8	14	22	0.0-0	0.0-0	0	0	0
2014	13	11	50	23	73	8.5-21	1.5-9	1	11	12
2015	13	13	65	42	107	3.0-10	1.0-8	1	8	9
2016	3	3	11	9	20	0.0-0	0.0-0	0	1	1
Career	41	29	134	88	222	11.5-31	2.5-17	2	20	22

Bednarik Award Preseason Watch List

- Athlon Sports ACC Preseason Third Team Defense
- Reese's Senior Bowl Watch List
- Forced the first fumble of his career vs. Boston College (9/17).
- Registered his eighth straight game of five tackles or more after tallying eight vs. Tennessee (9/10).
- Tied for the team-high with seven total tackles vs. Liberty (9/3).
- Made seven tackles with two pass breakups and two passes defended in the Independence Bowl vs. Tulsa (12/26/15).
- Had nine tackles with a half tackle for loss vs. Ohio State (9/7/15).
- Registered a *career-high* of *13 tackles* vs. Furman (9/12/15).
- Returned a fumble 20 yards for a touchdown at Purdue (9/19/15).
- Made six tackles with a career-high three passes defended at Boston College (10/31/15).
- Tallied 10 tackles with 0.5 tackles for loss and one pass breakup vs. North Carolina (11/21/15).



			TACKLE	S			SACKS	PAS	S DEFE	NSE
SEASON	GP	GS	UA	Α	TTL	TFL-YDS	NO-YDS	INT	BU	PD
2013	13	0	5	3	8	0.0-0	0.0-0	0	1	1
2014	9	1	1	3	4	0.0-0	0.0-0	0	0	0
2015	11	0	5	3	8	0.0-0	0.0-0	0	0	0
2016	3	0	2	1	3	0.0-0	0.0-0	0	0	0
Career	36	1	13	10	23	0.0-0	0.0-0	0	1	1

Had two tackles vs. Tennessee (9/10).

.

Had two kickoff returns for 75 total yards including a 39-yard return in the Independence Bowl vs. Tulsa (12/26/15).

Recorded a career-high five tackles vs. Furman (9/12/15).

- Returned a kickoff for a career-long 82 yards with two additional returns at Purdue (9/19/15).
- Had three kickoff returns for 58 yards with a long of 24 at Miami (10/17/15).
- Had a 41-yard kickoff return at Virginia (11/28/15).



		TAC	KLES				SACKS	PAS	ENSE	
SEASON	GP	GS	UA	Α	TTL	TFL-YDS	NO-YDS	INT	BU	PD
2015	13	8	16	18	34	1.5-2	0.0-0	0	7	7
2016	3	3	7	9	16	0.0-0	0.0-0	1	1	2
Career	16	11	23	27	50	1.5-2	0.0-0	1	8	9

- Had four tackles vs. Boston College (9/17).
- Matched his career-high with seven tackles and had a pass breakup vs. Tennessee (9/10).
- Tallied his first career interception and had five tackles vs. Liberty (9/3).
- Made collegiate debut vs. Ohio State (9/7/15).
- Recorded first blocked kick and solo tackle at Purdue (9/19/15).
- Recovered a fumble and posted five tackles in his first collegiate start vs. Pittsburgh (10/3/15).
- Had a *career-high seven tackles* with 1.0 tackle for loss vs. NC State (10/9/15).
- Notched one tackle with three passes defended at Boston College (10/31/15).
- Posted six tackles, a half tackle for loss and two passes defended vs. North Carolina (11/21/15).

**VIRGINIA TECH FOOTBALL** 

Had one tackle and two passes defended in the Independence Bowl vs. Tulsa (12/26/15).



		1	ACKLES	;			SACKS	PAS	SS DEF	ENSE
SEASON	GP	GS	UA	Α	TTL	TFL-YDS	NO-YDS	INT	BU	PD
2014	12	0	2	2	4	0.0-0	0.0-0	0	0	0
2015	6	0	1	0	1	0.0-0	0.0-0	0	0	0
2016	3	0	0	2	2	0.0-0	0.0-0	0	0	0
Career	21	0	3	4	7	0.0-0	0.0-0	0	0	0

Assisted on a tackle vs. Tennessee (9/10)

Recorded a tackle vs. NC State (10/9/15).

.

- Father, Myron, played football at Vrginia Tech.
- Cousin of former Hokie player Tyrel Wilson.
- Majoring in residential environments and design.



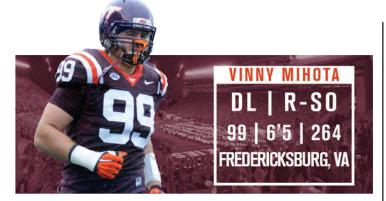
			TACKLE	S			SACKS		PASS I	DEFEN	SE
SEASON	GP	GS	UA	Α	TTL	TFL-YDS	NO-YDS	INT	BU	PD	QBH
2013	11	0	1	2	3	0.0-0	0.0-0	0	0	0	0
2014	13	13	26	27	53	14.5-83	9.5-72	0	1	1	19
2015	13	13	18	21	39	9.5-38	4.5-18	0	3	3	6
2016	3	3	7	5	12	3.5-16	2.5-15	0	1	1	1
Career	40	29	52	55	107	27.5-137	16.5-105	0	5	5	28

- Nagurski Trophy Preseason Watch List
- Athlon Sports Preseason Second Team Defense
- Reese's Senior Bowl Watch List
- Posted three tackles, a TFL and two QB hurries vs. Boston College (9/17).
- Had 1.5 sacks and a broke up a pass vs. Tennessee (9/10).
- Has made 28 straight starts, the longest streak on the team.
- Turned in four tackles, a QB hurry and a sack vs. Liberty (9/3).
- Had two tackles and a sack in the Independence Bowl vs. Tulsa (12/26/15).
- Posted a career-high nine tackles with 2.5 tackles for loss, 1.5 sacks and one pass defended vs. NC State (10/9/15).
- Posted four tackles with one pass breakup and pass defended each vs. Furman (9/12/15).
- Forced one fumble and made two tackles, including 1.5 tackles for loss at East Carolina (9/26/15).
- Notched five tackles with 1.0 sack, 2.0 tackles for loss at Georgia Tech (11/12/15).
- Forced a fumble with three tackles and 1.5 tackles for loss at Virginia (11/28/15).
- Tallied a career-high three sacks vs. North Carolina (10/4/14).
- Career-high 3.5 tackles for loss came vs. East Carolina (9/13/14)



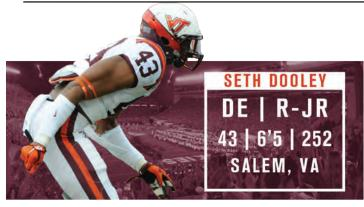
			TACKLE	S			SACKS	PASS DEFENSE			
SEASON	GP	GS	UA	Α	TTL	TFL-YDS	NO-YDS	INT	BU	PD	QBH
2016	3	0	1	5	6	0.5-2	0.0-0	0	0	0	2

- Had two tackles and 0.5 TFL, the first of his career, vs. Boston College (9/17).
- Posted two tackles and a QB hurry in his Tech debut vs. Liberty (9/3).
- Spent last season redshirting.
- Listed as the No. 21 weakside defensive end in the nation and the No. 17 prospect in the state by Rivals.
- Ranked as the No. 231 prospect in the country, the No. 4 weakside defensive end in the country and the No. 12 player in his state by 247Sports.
- Was listed as the No. 46 defensive end in the country and the No. 8 defensive end in the East by Scout.
- Ranked as the No. 30 defensive end in the country, the No. 39 player in his region and the No. 13
  player in the state by ESPN Recruiting Nation.



			TACKLES	3			SACKS	I	PASS	DEFE	NSE
SEASON	GP	GS	UA	A	TTL	TFL-YDS	NO-YDS	INT	BU	PD	QBH
2014	0	0	0	0	0	0	0	0	0	0	0
2015	12	1	4	8	12	2.5-9	1.0-5	0	0	0	0
2016	3	3	2	5	7	0.5-1	0.0-0	0	0	0	2
Career	15	4	6	13	19	3.0-10	1.0-5	0	0	0	2

- Had two tackles and 0.5 TFL vs. Boston College (9/17).
- Recorded four tackles and two QB hurries vs. Liberty (9/3).
- Career-high three tackles and first career sack came in the Independence Bowl vs. Tulsa (12/26/15).
- Made two tackles vs. Ohio State (9/7/15) and Furman (9/12/15).
- Blocked a kick versus Pittsburgh (10/3/15).
- Had two tackles with 0.5 tackles for loss at Miami (10/17/15).
- Collected two tackles with 1.0 tackles for loss and a forced fumble vs. North Carolina (11/21/15).
- Made first collegiate start at Virginia (11/28/15).
- His older brother, Anthony, was a starting center for Virginia's football team



			TACKLE	S			SACKS		PASS D	DEFEN	SE
SEASON	GP	GS	UA	Α	TTL	TFL-YDS	NO-YDS	INT	BU	PD	QBH
2014	13	0	3	2	5	0.0-0	0.0-0	0	0	0	0
2015	11	0	0	4	4	0.0-0	0.0-0	0	0	0	0
2016	2	0	0	0	0	0.0-0	0.0-0	0	0	0	0
Career	26	0	3	6	9	0.0-0	0.0-0	0	0	0	0

- Appeared in 11 games as a redshirt sophomore.
- Recorded first tackle of the season vs. Furman (9/12/15).
- Tied a career high two tackles vs. NC State (10/9/15).
  - Made one tackle vs. Duke (10/24/15).

## #HARD SMART TOUGH / 2



			TACKLE	S			SACKS	PAS	SS DEI	ENSE
SEASON	GP	GS	UA	A	TTL	TFL-YDS	NO-YDS	INT	BU	PD
2015	13	2	20	10	30	4.0-17	0.0-0	0	1	1
2016	3	3	4	6	10	1.5-6	0.0-0	1	2	3
Career	16	5	24	16	40	5.5-23	0.0-0	1	3	4

- Turned in four tackles and 0.5 TFL vs. Boston College (9/17)
- Had a TFL and his first career interception vs. Tennessee (9/10).
- Matched the team-lead with two pass breakups vs. Liberty (9/3).
- Had two tackles and recovered a fumble in his collegiate debut vs. Ohio State (9/7/15),
- Collected four tackles with 1.0 tackle for loss and one fumble recovery at East Carolina (9/26/15).
- Had a career-best 2.0 tackles for loss vs. NC State (10/9/15).
- Broke up and defended one pass each with two tackles at Miami (10/17/15).
- Had eight tackles and a TFL vs. Duke (10/24/15).
- Made a career-high nine tackles in the Independence Bowl vs. Tulsa (12/26/15).

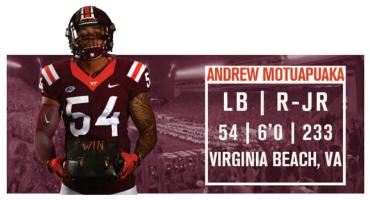


		T/	CKLES	3			SACKS PASS DEF			INSE
SEASON	GP	GS	UA	A	TTL	TFL-YDS	NO-YDS	INT	BU	PD
2014	6	0	1	2	3	0.0-0	0.0-0	0	0	0
2015	13	5	16	13	29	0.5-1	0.0-0	0	2	2
2016	3	0	1	2	3	0.0-0	0.0-0	0	0	0
Career	22	5	18	17	35	0.5-1	0.0-0	0	2	2

Had two tackles vs. Tennessee (9/10).

.

- Credited with an assisted tackle vs. Liberty (9/3).
- Started and had seven tackles in the Independence Bowl vs. Tulsa (12/26/15).
- Recovered a fumble against Ohio State (9/7/15).
- Tallied three tackles in his first collegiate start at Boston College (10/31/15).
- Collected four tackles and a pass defended after starting at Georgia Tech (11/12/15).
- Recorded a *career-high eight tackles* and one fumble recovery vs. North Carolina (11/21/15).
- Was in on his first-career tackle for loss at Virginia (11/28/15).



		1	FACKLI	S			SACKS PASS DEFE			NSE
SEASON	GP	GS	UA	Α	TTL	TFL-YDS	NO-YDS	INT	BU	PD
2014	12	4	27	27	54	4.0-11	2.0-8	0	0	0
2015	11	11	41	32	73	11.5-49	4.0-39	1	3	4
2016	3	3	13	16	29	1.0-5	0.0-0	0	1	1
Career	26	18	81	75	156	16.5-65	6.0-47	1	4	5

- Ranks second in the ACC with 29 total tackles.
- Posted seven tackles and his fourth-career fumble recovery vs. Boston College (9/17).
- Had a career-high 15 tackles with a TFL vs. Tennessee (9/10).
- Has posted seven or more tackles in eight-consecutive games.
- Shared the team-high with seven tackles vs. Liberty (9/3).
- Had seven tackles, 1.5 tackles for loss, a sack and a pass defended in the Independence Bowl vs. Tulsa (12/26/15).
- Had a season-high of 12 tackles, tying a career-high 2.5 tackles for loss at Georgia Tech (11/12/15).
- Had four tackles and an 18-yard interception returned for a touchdown vs. Furman (9/12/15).
- Tallied seven tackles with 1.0 sack, forcing two fumbles vs. Pittsburgh (10/3/15).
- Posted seven tackles, including 2.0 tackles for loss and 1.0 sack, and recovered a fumble for 34 yards at Boston College (10/31/15).
- Career-high two sacks came at Wake Forest (11/22/14).



		TAC	KLES				SACKS	PAS	S DEFE	NSE
SEASON	GP	GS	UA	Α	TTL	TFL-YDS	NO-YDS	INT	BU	PD
2014	2	0	1	1	2	0.0-0	0.0-0	0	0	0
2015	4	2	7	6	13	3.5-11	1.0-8	1	0	1
2016	3	0	1	3	4	0.0-0	0.0-0	0	0	0
Career	9	2	9	10	19	3.5-11	1.0-8	1	0	1

- Was in on two tackles vs. Tennessee (9/10).
- Posted two tackles vs. Liberty (9/3).
- Collected two tackles vs. Furman (9/12/15).
- Made one tackle, defended one pass and recorded his first-career interception at Purdue (9/19/15).
- Set career-highs with 10 tackles and 3.5 tackles for loss at East Carolina (9/26/15).



		TA	CKLES				SACKS	PAS	S DEFE	NSE
SEASON	GP	GS	UA	A	TTL	TFL-YDS	NO-YDS	INT	BU	PD
2015	13	2	6	5	11	2.5-7	0.0-0	0	0	0
2016	3	3	4	8	12	4.0-8	0.0-0	0	0	0
Career	16	5	10	13	23	6.5-15	0.0-0	0	0	0

- Set a career-high with seven tackles and matched his career-high with 2.5 TFL vs. Boston College (9/17).
- Recorded two tackles and 0.5 tackles for loss vs. Tennessee (9/10).
- Recovered a fumble, had three tackles and a TFL vs. Liberty (9/3).
- Collegiate debut came vs. Ohio State (9/7/15).
- Had five tackles and 2.5 tackles for loss in the Independence Bowl vs. Tulsa (12/26/15).
- Recorded first collegiate tackle at Purdue (9/19/15).
- Made first collegiate start at Georgia Tech (11/12/15).



		TA	CKLES				SACKS	PAS	S DEFE	NSE
SEASON	GP	GS	UA	Α	TTL	TFL-YDS	NO-YDS	INT	BU	PD
2015	12	8	37	18	55	0.5-1	0.0-0	4	6	10
2016	2	0	3	3	6	0.5-0	0.0-0	1	1	2
Career	14	8	40	21	61	1.0-1	0.0-0	5	7	12

- Had four tackles, two passes defended and his first interception of the season vs. Boston College (9/17).
- Posted two tackles in his first appearance of the season vs. Tennessee (9/10).
- Had a career-high nine tackles including 0.5 TFL vs. Duke (10/24/15).
- Picked off a pass and tallied a career-high three passes defended vs. Virginia (11/28/15).



		1	ACKLES				SACKS	I	PASS	DEFE	NSE
SEASON	GP	GS	UA	Α	TTL	TFL-YDS	NO-YDS	INT	BU	PD	QBH
2013	13	0	4	4	8	0.0-0	0.0-0	0	0	0	4
2014	12	2	1	6	7	1.0-1	0.5-1	0	0	0	2
2015	13	5	16	12	28	8.0-31	3.0-22	0	0	0	1
2016	3	3	4	6	10	1.5-6	0.0-0	0	0	0	0
Career	41	10	25	28	53	10.5-38	3.5-23	0	0	0	7

- Had two tackles, including a TFL, vs. Boston College (9/17).
- Had three total tackles and 0.5 TFL vs. Tennessee (9/10).
- Matched his career-high with five total tackles vs. Liberty (9/3).
- Made three tackles with his first career sack at Purdue (9/19/15).
- Set a career-high with 2.5 tackles for loss vs. Furman (9/12/15).
- Recorded five tackles with 1.0 tackle for loss at Georgia Tech (11/12/15).
- Made four tackles with 1.5 tackles for loss and his third sack of the season vs. NC State (10/9/15).
- Forced a fumble with four tackles at Miami (10/17/15).
- Recovered a fumble vs. North Carolina (11/21/15).



		T	TACKLES										
SEASON	GP	GS	UA	Α	TTL	TFL-YDS	NO-YDS	INT	BU	PD	QBH		
2014	11	0	1	8	9	1.0-5	0.0-0	0	0	0	0		
2015	0	0	0	0	0	0	0	0	0	0	0		
2016	3	0	0	4	4	0.5-2	0.0-0	0	1	1	1		
Career	14	0	1	12	13	1.5-7	0.0-0	0	1	1	1		

Had three tackles, 0.5 TFL and his first-career pass breakup vs. Boston College (9/17).

- Tallied his first tackle of the season vs. Tennessee (9/10).
  - Appeared in the season-opener vs. Liberty (9/3) and registered a QB hurry.
  - Redshirted last season
  - Played in 11 games as a true freshman.
  - Career-high three tackles came vs. Virginia (11/28/14).

## #HARD SMART TOUGH / 3



		T/	CKLES				SACKS	I	PASS	DEFE	NSE
SEASON	GP	GS	UA	Α	TTL	TFL-YDS	NO-YDS	INT	BU	PD	QBH
2013	13	0	7	7	14	7.0-23	2.0-9	0	0	0	4
2014	13	10	15	19	34	9.5-46	4.5-31	0	0	0	10
2015	13	0	5	3	8	1.5-2	0.0-0	0	1	1	0
2016	3	3	4	3	7	0.5-1	0.5-1	0	0	0	1
Career	42	13	31	32	63	18.5-72	7.0-41	0	1	1	15

- Tallied two tackles, vs. Boston College (9/17).
- Had a half sack and four total tackles vs. Tennessee (9/10).
- Collected three total tackles, including two solo stops, vs. Liberty (9/3).
- Logged one pass breakup and defended a pass vs. Furman (9/12/15).
- Recorded a season-high three tackles with 1.0 tackle for loss at Georgia Tech (11/12/15).
- Registered a career-high two sacks at Wake Forest (11/22/14).
- Last matched his career-high of five tackles vs. Virginia (11/28/15)



			TACKL	ES			SACKS	ł	PASS	DEFEN	ISE
SEASON	GP	GS	UA	Α	TTL	TFL-YDS	NO-YDS	INT	BU	PD	QBH
2016	3	0	2	2	4	1.5-4	0.0-0	0	0	0	0

- Registered his first-career TFL and finished with 1.5 vs. Tennessee (9/10).
- Made his Tech debut vs. Liberty (9/3).
- Spent last season redshirting.
- Now weighs 328 pounds after dropping a significant amount of weight in the offseason.
- Ranked as the No. 19 overall player in the country, the No. 4 defensive tackle in the country, the No. 2 player in his region and the No. 2 player in the state by ESPN Recruiting Nation.
   Rated as the No. 39 overall player in the country by PrepStar.
- Listed as the No. 174 player nationally, the No. 17 defensive tackle in the country and the No. 10
  prospect in Virginia by Rivals.



## 2016 GAME BY GAME



#### LANE STADIUM • BLACKSBURG, VA. • SEPT. 3, 2016 • ATT: 62,234

Virginia Tech quarterback Jerod Evans threw for 221 yards and four touchdowns to lead the Hokies to a 36-13 season-opening victory over Liberty on Saturday, handing head coach Justin Fuente his first victory.

Fuente, who spent the previous four seasons at Memphis, took over in January for Frank Beamer, who retired after 29 years as Tech's head coach.

Evans, a junior-college transfer from Texas who enrolled this past January, completed 20 of 32 passes. The Hokies trailed 13-10 in the second quarter before Evans threw touchdown passes to Isaiah Ford and Bucky Hodges on the Hokies' last two possessions of the first half.

Ford caught 11 passes for 117 yards and Hodges caught two touchdown passes. Joey Slye hit two field goals of 34 yards.

Liberty amassed just 160 yards of offense, scoring all of its points off of Tech turnovers. The Hokies lost four fumbles – their only blemishes on the day.

#### **BIGGEST PLAYS**

- Tech trailed 13-10 in the second quarter and faced a fourth-and-1 from the Liberty 43. Fuente elected to go for it and Evans went 37 yards on a keeper to the Liberty 6. Two plays later, Evans hit Ford for the go-ahead 5-yard touchdown pass.
- Evans and Hodges connected on a third-down conversion toward the end of the first half. Tech faced third-and-10 from the Liberty 41 and Evans hit Hodges for a 20-yard gain to the Liberty 21. Four plays later, Evans found Hodges for an 18-yard TD that gave the Hokies a 24-13 lead with 24 seconds left in the first half.
- Terrell Edmunds had an interception and He and Johnathan Galante tackled a Liberty punt returner in the end zone for a safety. On the ensuing possession, Evans found Hodges for a 20-yard touchdown play.

#### FUENTE ON HIS FIRST GAME

- "The atmosphere here is fantastic. It's what college football is all about. People at Virginia Tech take a lot of pride in the game-day atmosphere, and they should. It was incredible
- "My thought process coming into the game was how would our kids handle this? How do they respond when things don't go well. There were some times when things were kind of ugly looking, but I liked the way our kids dug in there and plowed away. The atmosphere was fantastic and I'm please with the way the kids responded to adversity."

#### **IMPORTANT NOTES**

- Fuente became the first Tech coach to win his debut since Jerry Claiborne opened his tenure with a victory over William & Mary in 1961.
- Ford's 117 yards receiving marked the fourth straight game in which he has recorded more than 100 yards receiving – a school record.
- Ford has caught at least two passes in 27 straight games, tying a school record for consecutive games with at least one reception (Ernest Wilford, 2002-03).
- Ford's touchdown reception marked the 18th of his career, tying him for second place on Tech's career touchdown receptions list with Jarrett Boykin (2008-11), Ricky Scales (1972-74) and André Davis (1998-2001).
- Greg Stroman's two interceptions gave him four for his career.

SCORING		1	2	3	4		F
Liberty		6	7	0	0	-	13
Virginia Tech		7	17	9	3	-	36
VT (10:50 - 1st)	-	Phillips 23	pass fr	om Eva	ns (Sl	ye kiq	ck)
LU (2:47 - 1st)	-	Macon 2 r	un (Rob	ert kick	failed	)	
VT (14:15 - 2nd)	-	Slye 34 F	G				
LU (12:40 - 2nd)	-	Jalloh 71 f	umble r	eturn (F	Robert	kick)	
VT (3:31 - 2nd)	-	Ford 5 pa	ss from	Evans (	Slye k	ick)	
VT (:24 - 2nd)	-	Hodges 1	8 pass f	rom Ev	ans (S	lye k	ick)
VT (12:50 - 3rd)	-	Team safe	ty				
VT (10:10 - 3rd)	-	Hodges 2	0 pass f	rom Ev	ans (S	lye k	ick)
VT (8:46 - 4th)	-	Slye 34 F	G				
TEAM STATS		VT		LU			
First downs		24		11			
Rushing yds.		48-206		35-90			
Passing yds.		252		70			
Return yds.		83		0			
Passes		25-41-0	ç	9-27-3			
Punts-avg.		5-39.0	8	3-40.0			
Fumbles-lost		5-4		1-1			
Penalties-yds.		4-33		13-75			
Time of poss.		33:42		26:18			
INTERNAL OTAL							

#### INDIVIDUAL STATS

Rushing —VT: Evans 5-46, McMillian 13-39, McClease 8-27, Carroll 2-24, Rogers 7-23, McKenzie 4-22, Phillips 5-14, Motley 1-5, Hodges 1-4, Murphy 1-3, Team 1 (-11); LU: Mosley 9-47, Macon 12-34, Masha 9-13, Hickson 3-9, Calvert 1-1, Team 1(-14).

Passing — VT: Evans 20-32-0 221, Motley 5-9-0 31; LU: Masha 9-25-2 70, Calvert 0-2-1 0. Receiving — VT: Ford 11-117, Phillips 5-53, Hodges 3-42, McKenzie 2-11, Carroll 2-9, Murphy 1-12, Wilson 1-8; LU: Farrow 2-24, Parker 2-15, King 2-7, Shells 1-15, Couamin 1-6, Smith 1-3.



#### BRISTOL MOTOR SPEEDWAY = BRISTOL, TENN. = SEPT. 10, 2016 = ATT: 156,990

Virginia Tech got off to a great start in its game against the No. 17 Tennessee Volunteers, but turnovers and penalties turned out to be its undoing, as the Hokies fell to the Volunteers 45-24 on Saturday night at Bristol Motor Speedway.

The long-anticipated event drew a crowd of 156,990 fans and broke college football's single-game attendance record, surpassing the 115,109 fans who witnessed Michigan and Notre Dame at Michigan Stadium in 2013.

Tennessee quarterback Josh Dobbs threw three touchdown passes and rushed for two more, as the Volunteers rallied from a 14-0 deficit to knock off the Hokies in the first regular-season meeting between the two teams since 1937.

Virginia Tech (1-1) jumped out to a 14-0 lead in the first quarter on a 7-yard touchdown pass from quarterback Jerod Evans to Sam Rogers and a 69-yard touchdown run by tailback Travon McMillian. But an Evans fumble led to a 5-yard touchdown pass from Dobbs to Jauan Jennings early in the second quarter and that started a Volunteers' string of 31 unanswered points.

Dobbs completed 10 of 19 for 91 yards, with three touchdowns and an interception. He also ran for 106 yards.

McMillian paced the Hokies with 127 yards rushing and the score. Evans completed 20 of 28 for 208 yards and a touchdown.

#### OF NOTE

- Virginia Tech out-gained Tennessee (400-330), ran more plays (73-65) and had the time of possession advantage (31:44-28:16).
- Tech turned the ball over five times in the game and Tennessee scored 21 points off those turnovers. All five were fumbles. The Hokies have now lost nine fumbles on the season.
- The momentum of the game changed when a poor snap from center Kyle Chung threw off the timing of a handoff between Evans and C.J. Carroll early in the second quarter. Tennessee recovered at the Tech 5 and scored on the next play.
- The Hokies cut the Tennessee lead to 31-17 on a field goal by Joey Slye late in the third quarter, but three of their next four possessions ended in fumbles.
- The Hokies were penalized eight times for 101 yards.
- McMillian's touchdown run marked the longest run of his career. His 100-yard performance marked the fourth of his career.
- Shai McKenzie's 2-yard touchdown run in the fourth quarter marked the fourth of his career and his first since Sept. 27, 2014 against Western Michigan.

#### FUENTE QUOTES

"Well, obviously (the turnovers) reared its head in huge ways the first two ball games. We've got to do a better job. We've obviously got to do a better job either teaching or understanding or emphasizing ball security. We're inadequate to say the least right now. We'll look at it and come up with a plan, but what we're doing, what we've done in the past, hasn't been an issue. Obviously, we need to change or modify it in order to give ourselves a chance."

"At times, we lacked discipline out there, which is very disappointing. That falls on me.".

SCORING	1	2	3	4		F
Virginia Tech	14	0	3	7	-	24
Tennessee	0	24	7	14	-	45
VT (4:32 - 1st) -	Rogers 7	pass fro	m Eva	ns (Slye	e kic	k)
VT (2:48 - 1st) -	McMillian	69 run (	Slye ki	ck)		
UT (14:43 - 2nd) -	Jennings	5 pass fi	om Do	bbs (N	ledle	ey kick)
UT (9:42 - 2nd) -	Malone 3	B pass fr	om Do	bbs (N	1edle	y kick)
UT (5:30 - 2nd) -	Medley 3	4 FG				
UT (:39 - 2nd) -	Dobbs 5	run (Mec	lley kic	k)		
UT (7:04 - 3rd) -	Kamara 2	3 pass f	rom Do	bbs (N	/ledle	ey kick)
VT (3:41 - 3rd) -	Slye 34 F	G				
UT (6:45 - 4th) -	Dobbs 27	' run (Me	edley k	ick)		
UT (6:32 - 4th) -	Kelly 4 ru	n (Medle	y kick)			
VT (3:28 - 4th) -	McKenzie	2 run (S	Slye kic	:k)		
TEAM STATS	VT		UT			
First downs	21		16			
Rushing yds.	45-186	4	6-239			
Passing yds.	208		91			
Return yds.	104		16			
Passes	20-28-0	10	)-19-1			
Punts-avg.	5-34.4	(	6-42.5			
Fumbles-lost	5-5		2-0			
Penalties-yds.	8-95		6-60			
Time of poss.	31:44		28:16			
INDIVIDUAL STATE						

#### INDIVIDUAL STATS

Rushing –-VT: McMillian 13-127, Hodges 4-22, McKenzie 5-21, Rogers 4-20, Evans 16-18, Carroll 1-(-1), Team 1 (-21); UT: Dobbs 14-106, Hurd 22-99, Fils-Aime 4-19, Kamara 3-9, Byrd 1-5, Kelly 1-4, Dowdy 1 (-3).

Passing -- VT: Evans 20-28-0 208; UT: Dobbs 10-19-1 91.

Receiving — VT: Phillips 7-77, Ford 5-51, Rogers 3-47, Hodges 3-13, McKenzie 1-17, McMillian 1-3; UT: Kamara 3-25, Malone 2-46, Jennings 2-7, Croom 1-9, Smith 1-3, Hurd 1-1

**#HARD SMART TOUGH** 

### 2016 GAME BY GAME



#### LANE STADIUM - BLACKSBURG, VA. - SEPT. 17, 2016 - ATT: 60,054

Virginia Tech quarterback Jerod Evans tied a school record with five touchdowns passes and the Hokies' defense recorded the team's first shutout since 2012, as the Hokies blanked Boston College 49-0 on Saturday in Tech's ACC opener.

Tech moved to 2-1 overall on the season and 1-0 in the ACC. The win marked the second consecutive for the Hokies over BC (1-2, 0-2 ACC) and the seventh in the past nine meetings. The shutout marked the first by Tech since it beat Bowling Green 37-0 in 2012. It marked the Hokies' first shutout of an ACC foe since 2011 when they won 38-0 at Virginia. The shutout marked Tech's first ACC shutout at home since it won 17-0 over UVA in 2006.

Virginia Tech's defense put forth a dominating effort, holding the Eagles to 124 yards. The Hokies forced a three-and-out on 10 BC possessions. Evans' five scoring tosses tied the mark held by former quarterback Bryan Randall, who threw five touchdown passes in Tech's 50-42 triple overtime loss at Syracuse in 2002. Offensively, the Hokies amassed 476 yards, including 223 on the ground.

Marshawn Williams, playing in his first game since tearing his ACL in 2014, led the way with 81 yards. Evans threw a 15-yard scoring pass to Travon McMillian on the Hokies' second

possession to open the scoring and then added touchdown passes of 8 and 30 vards to Isajah Ford. The latter came with 1:42 left in the first half and gave the Hokies a 21-0 lead, which they took into the locker room.

#### **BIG PLAYS**

- Greg Stroman's 29-yard punt return set up Ford's 30-yard touchdown reception. It marked Stroman's longest punt return of the season and the seventh of his career of 20 vards or more.
- · Bucky Hodges hauled in two 17-yard receptions on the same possession in the second quarter and that led to the 8-yard touchdown pass to Ford.
- Evans' 36-yard pass to Cam Phillips on the Hokies' first possession of the second half led to the 7-yard touchdown pass from Evans to Cunningham.
- Leading 28-0 and facing a fourth-and-1 from the BC 20, Tech went for it and Evans gained 12 yards on a keeper leading to his TD pass to Sam Rogers for a 35-0 lead.
- Evans' 47-yard pass to Ford on Tech's final possession of the third quarter led to McMillian's 7-yard touchdown run and gave the Hokies a 42-0 lead.

#### **FUENTE QUOTES**

- "I don't pay too much attention to (Evans') numbers. I pay more attention to the grade sheet in terms of our decisions on a play-by-play basis. He certainly made some good plays out there and missed a few. I will say this, the last three weeks, he has approached it with a great mindset. It is obviously important for him to play well. You can see that by his preparation. He is a good listener and tries to do what we ask him to do and sometimes he does it on a consistent basis."
- "If we eliminate mistakes and stay healthy and do a great job of preparing and doing the things that good teams do, then we'll have that opportunity. My caution to our kids is that you have to do this every day. Do we have a chance to play well on Saturdays regardless of the opponent? Absolutely. That doesn't mean we'll win every game. But it's up to us to give ourselves that opportunity and we gave ourselves that opportunity ook and in turn we got some good results

turn	, we got son	ie goo	a result	5.		
	1	2	3	4		F
	0	0	0	0	-	0
	14	7	21	7	-	49
-	McMillian 1	5 pas	s from E	vans (	Slye	kick)
-	Ford 8 pas	s from	Evans (	Slye ki	ck)	
-	Ford 30 pa	ss fror	n Evans	(Slye	kick)	
-	Cunningha	m 7 pa	ass from	Evans	(Sly	e kick)
-	Rogers 4 p	ass fro	om Evan	s (Slye	e kick	c)
-	McMillian 7	7 run (S	Slye kick	;) ·		
-	Motley 26	run (Sl	ye kick)			
	VТ		LU			
	25		6			
	50-223		28-44			
	253		80			
	105		46			
	16-27-1	1	9-29-1			
	6-36.7	1	3-41.3			
	0-0		1-1			
	7-55		12-93			
	35:15		24:45			
		1 0 14 - McMillian 1 - Ford 8 pas - Ford 30 pa - Cunningha - Rogers 4 p - McMillian 7 - McMillian 7 - Motley 26 VT 25 50-223 253 105 16-27-1 6-36.7 0-0 7-55	1         2           0         0           14         7           McMillian 15 pass         Ford 8 pass from           Ford 30 pass fror         Cunningham 7 pa           Rogers 4 pass fror         McMillian 7 run (\$           McMillian 7 run (\$         Motley 26 run (\$SI           VT         25           50-223         253           105         16-27-1           6-36.7         1           0-0         7-55	1         2         3           0         0         0           14         7         21           -         McMillian 15 pass from Evans from Evans from Evans           -         Ford 30 pass from Evans           -         Cunningham 7 pass from           -         Rogers 4 pass from Evans           -         McMillian 7 run (Slye kick)           VT         LU           25         6           50-223         28-44           253         80           105         46           16-27-1         9-29-1           6-36.7         13-41.3           0-0         1-1           7-55         12-93	0 0 0 0 0 14 7 21 7 - McMillian 15 pass from Evans (Slye ki - Ford 8 pass from Evans (Slye ki - Ford 30 pass from Evans (Slye - Cunningham 7 pass from Evans - Rogers 4 pass from Evans (Slye - McMillian 7 run (Slye kick) - Motley 26 run (Slye kick) - <b>VT LU</b> 25 6 50-223 28-44 253 80 105 46 16-27-1 9-29-1 6-36.7 13-41.3 0-0 1-1 7-55 12-93	1         2         3         4           0         0         0         0         -           14         7         21         7         -           -         McMillian 15 pass from Evans (Slye kick)         Ford 8 pass from Evans (Slye kick)         -           -         Ford 30 pass from Evans (Slye kick)         Cunningham 7 pass from Evans (Slye kick)         -           -         McMillian 7 run (Slye kick)         -         McMillian 7 run (Slye kick)           -         McMillian 7 run (Slye kick)         -         LU           25         6         50-223         28-44           253         80         105         46           16-27-1         9-29-1         6-36.7         13-41.3           0-0         1-1         7-55         12-93

#### **INDIVIDUAL STATS**

Rushing -VT: Williams 15-81, Evans 9-48, Motley 2-37, McMillian 12-36, Rogers 3-15, Reid 3-11, Click 2-1, Team 2 (-3), McKenzie 2 (-3); BC: Jones 5-17, Towles 5-17, Rouse 2-8, Wade 2-4, Hilliman 10-2, Walker 1-0, Willis 3 (-4).

Passing -- VT: Evans 16-23-1 253, Motley 0-3-0 0, Click 0-1-0 0; BC: Towles 9-28-1 80, Wade 0-1-0 0.

Receiving - VT: Ford 4-91, Hodges 4-48, Phillips 2-53, Carroll 2-39, McMillian 2-11, Cunningham 1-7, Rogers 1-4; BC: Sweeney 2-30, Garrison 2-14, Smith 2-14, Walker 1-13, Callinan 1-5 Iones 1-4



# THE LAST TIME

## TEAM

Scored 90+ points	99, vs. Emory & Henry, 1919
Scored 80-89 points	86, vs. Roanoke College, 1905
Scored 70-79 points	77, vs. Akron, 1995
Scored 60-69 points	66, vs. Appalachian State, 2011
Scored 50-59 points	55, vs. Tulsa, 2015
Scored 40-49 points	49, vs. Boston College, 2016
	vs. Furman (45), at Purdue (51), 2015
Three straight 40+ games at NCSU	(41), vs. CMU (45), vs. WF (52), 2010
Four straight 40+ gamesNCSU (41),	CMU (45), WF (52), Duke (44), 2010
Rushed for 500+ yards	500, at Pittsburgh, 1993
Rushed for 400-499 yards	444, vs. Marshall, 2009
Rushed for 300-399 yards	308, vs. Western Michigan, 2014
Rushed for 200-299 yards	223, vs. Boston College, 2016
Passed for 500+ yards	504, at Syracuse, 2002
Passed for 400-499 yards	408, at Wake Forest, 1972
Passed for 300-399 yards	344 vs. Tulsa, 2015
Passed for 200-299 yards	253, vs. Boston College, 2016
Rushed/Passed for 200+ yards	vs. Boston College 2016
	223 rush, 253 pass
Had 600+ yards in total offense	605, vs. Wake Forest, 2010
Had 500-599 yards in total offense	598, vs. Tulsa, 2015
Scored on first offensive play	vs. Appalachian State, 2011
	David Wilson 20-yard run
Won on final offensive play	vs. Virginia, 2012
	Cody Journell 29 yd FG
Lost on final offensive play	North Carolina, 2015
Quinshad Davis 8	5-yd pass from Marquise Williams (OT)
Won in overtime	29-21, vs. Marshall, 2013
Lost in overtime	30-27 (OT), vs. North Carolina, 2015
Recorded a safety	vs. Liberty, 2016
Recorded two defensive TDs	at Boston College, 2008
Zero punts in a game	vs. James Madison, 2010
Zero sacks allowed in a game	vs. Furman, 2015
Recorded a shutout	vs. Boston College, 2016
Held opp. to 0 yards or less rushing	-15, vs. Florida State, 2012
Blocked two kicks in a game	vs. Marshall, 2013
Scored special teams TD	vs. Tulsa, 2015
Scored defensive & special teams TD	at Purdue, 2015
Played an overtime game	vs. Duke [4 OT], 2015
r layed an overtime game	V3. Duke [+ 01], 2010

## INDIVIDUAL

Rushed for 200+ yards	253, Darren Evans, vs. Maryland, 2008	
Rushed for 150-199 yards		
,		
Two players rushed for 100	2 ·	
	(Darren Evans, 160 yds. & Tyrod Taylor, 121 yds.)	
Three players rushed for 10	00 yards at South Carolina, 1974	
Phil Rogers (*	120), Roscoe Coles (111) & George Heath (104)	
Had 40+ carries	42, Cyrus Lawrence, vs. Memphis St., 1981	
Had 30-39 carries	33, Travon McMillian, at Boston College, 2015	
Had 20-29 carries	21, Travon McMillian, North Carolina, 2015	
Had two players with 20+	carries Logan Thomas (23) &	
	Trey Edmunds (22) vs. Marshall, 2013	
Rushed for 6 TDs	Tommy Francisco, vs. VMI, 1966	
Rushed for 5 TDs	Lee Suggs, at UCF, 2000	
Rushed for 4 TDs	Trey Edmunds, at Miami, 2013	
Rushed for 3 TDs	David Wilson, vs. Appalachian State, 2011	
Rushed for 2 TDs	Travon McMillian, vs. Tulsa, 2015	
Passed for 500+ yards	504, Bryan Randall, at Syracuse, 2002	
Passed for 300-499 yards	344, Michael Brewer, vs. Tulsa, 2015	
Passed for 200-299 yards253, Jerod Evans, vs. Boston College, 2016		
Two QBs each pass for 10	0+ yards vs. Appalachian State, 2011	
	(Logan Thomas, 149 yds. & Mark Leal, 113 yds.)	





**#HARD SMART TOUGH** 

# **THE LAST TIME - OPPONENT**

## TEAM

Scored 70+ points Scored 60-69 points Scored 50-59 points Scored 40-49 points

Rushed for 500+ yards Rushed for 400-499 yards Rushed for 300-399 vards Rushed for 200-299 yards Had 50-99 yards rushing Had FEWER than 50 yards rushing

Passed for 500+ yards Passed for 400-499 yards Passed for 350-399 yards Had 50-99 yards passing Had FEWER than 50 yards passing

Had 800+ yards in total offense Had 700-799 yards in total offense Had 600-699 yards in total offense Had 500-599 yards in total offense

Recorded a safety Recorded a defensive TD Shut out Tech Blocked two kicks in a game Scored a special teams TD Scored defensive & special teams TD

## INDIVIDUAL

Rushed for 200+ yards Rushed for 150-199 yards Rushed for 100-149 yards Two players rushed for 100 yards Three players rushed for 100 yards Had 40+ carries Had 35-39 carries Rushed for 6 TDs

Rushed for 5 TDs Rushed for 4 TDs Rushed for 3 TDs **Rushed for 2 TDs** 

Passed for 500+ yards Passed for 400-499 yards Passed for 300-399 yards Passed for 5 TDs Passed for 4 TDs Passed for 3 TDs Had 50+ pass attempts Had 40-49 pass attempts Had 30-39 pass attempts Had 30+ pass completions Had 20-29 pass comps QB rush/pass for 100 yards

Had 11+ receptions Had 250+ yards receiving

77, Alabama 1973 66, Washington & Lee, 1951 52,Tulsa, 2015 45, Tennessee, 2016

748, Alabama, 1973 461, Alabama, 1972 360, No. 1 Ohio State, 2015 268, vs Tennessee, 2016 74, Wake Forest, 2014 44, Boston College, 2016

NEVER 427, East Carolina, 2014 374, Miami, 2015 80, Boston College, 2016 20, Duke, 2008

> 833, Alabama, 1973 **NEVER** 604, Syracuse, 2002 563, vs. Tulsa, 2015

Boston College [2], 2008 Georgia Tech, 2015 Cincinnati, 1995 Duke, 2006 Alabama, 2013 Alabama, 2013

249, Duke Johnson, Miami, 2014 169, James Summers, East Carolina, 2015 105, D'Angelo Brewer, Tulsa, 2015 Miami, 2014 Duke Johnson (249) & Gus Edwards (115) **NEVER** 44, Paul Palmer, Temple, 1986 38, Derrick Knight, Boston College, 2003 Willis McGahee, Miami, 2002 NEVER Chris Brantley, Rutgers, 1992 Tevin Washington, Georgia Tech, 2011 Josh Dobbs, Tennessee, 2016

NEVER 427, Shane Carden, East Carolina, 2014 374, Dane Evans, Tulsa, 2015 NEVER Thomas Sirk, Duke (4 OT), 2011 Josh Dobbs, Tennessee, 2016 52, Matt Ryan, Boston College, 2007 44, Dane Evans, Tulsa, 2015 38, Matt Johns, Virginia, 2015 30, Dominique Davis, East Carolina, 2010 23, Shane Carden, East Carolina, 2014 Thomas Sirk, Duke (4 OT), 2015 270 yds passing, 109 yds rushing

> 11, Josh Atkins, Tulsa, 2015 NEVER

Had 100+ yards receiving Two players, Cincinnati, 2014 Two players w/100+ yards receiving Tulsa, 2015 Josh Atkinson, 139 & Keyarris Garrett, 137 Had 4 TD receptions Chris Brantley, Rutgers, 1992 Had 3 TD receptions Coby Fleener, Stanford, 2011 Max McCaffrey, Duke (4 OT), 2015 Had 2 TD receptions Intercepted 3 passes Aaron Beasley, West Virginia, 1994 Intercepted 2 passes Arti Burns, Miami, 2015 Returned a KO for TD Christion Jones, Alabama, 2013 Returned punt for TD William Likely, Maryland, 2013 Returned an INT for TD David Dean, Virginia, 2014 Alpha Jalloh, Liberty, 2016 Returned/recovered a fumble for TD Returned blocked punt for TD T.J. Lee, East Carolina, 2008 Returned blocked FG for TD NEVER Nigel Bradham, Florida State, 2010 Returned blocked PAT for 2 pts Blocked an extra point Richard Ash, Western Michigan, 2014 Blocked a FG Connor Wujciak, Boston College, 2014 Gabriel Terry, Miami, 2012 Blocked a punt Florida State, 2012 2-point conversion Nick O'Leary pass from E.J. Manuel Made 6 FGs NEVER Made 5 FGs Alex Henery, Nebraska, 2009 Made 4 FGs Will Snyderwine, Duke, 2009 Ross Martin, Duke (4 OT), 2015

NEVER

53, Ross Martin, Duke, 2013

51 & 53, Ross Martin, Duke, 2013

42 & 42, Ian Frye, Virginia, 2015

76, Alex Henery, Nebraska, 2009

60, Alexander Kinal, Wake Forest, 2014

224, Cam Worthy, East Carolina, 2014

Made 3 FGs Kicked a 60+ FG Kicked a 50-59 FG Kicked two 50+ FGs Kicked a 40-49 FG

Had 200-249 yards receiving

Kicked a 70+ punt Kicked a 60-69 punt

### TURNOVERS THE LAST TIME TECH...

Lost two fumbles	vs. Virginia, 2014
Lost three fumbles	vs. Miami, 2014
Lost four fumbles	vs. Liberty, 2016
Lost five or more fumbles	5, vs. Tennesse, 2016
Threw three interceptions	at Miami, Brenden Motley, 2015

Threw four interceptions vs. Duke. 2013 Threw five interceptions vs. Virginia, 1994 7, vs. Florida St., 1959 Threw six or more interceptions

### THE LAST TIME AN OPPONENT ...

Lost two fumbles	Ohio State, 2015
Lost three fumbles	North Carolina (OT), 2015
Lost four fumbles	Arkansas St., 2002
Lost five or more fumbles	5, Clemson, 1985
Threw three interceptions	Ohio State, 2014
Threw four interceptions	Duke, 2013
Threw five interceptions	Georgia Tech, 2007
Threw six or more interceptions	6, Rutgers, 1998



#### VIRGINIA TECH FOOTBALL 2016 SEASON - AS OF SEPTEMBER 18

RECORD	OVERALL	HOME	AWAY	NEUTRAL
ALL GAMES	2-1	2-0	0-0	0-1
CONFERENCE	1-0	1-0	0-0	0-0
NON-CONFERENCE	1-1	1-0	0-0	0-1

	DATE	OPPONENT	LOCATION	TV	SC	ORE	ATTEND
	Sep 03, 2016	Liberty	Blacksburg, Va.	ACC NETWORK	W	36-16	62,234
!	Sep 10, 2016	vs. (17/14) Tennessee	Bristol Motor Speedway	ABC	L	24-45	156,990
*	Sep 17, 2016	Boston College	Blacksburg, Va.	ESPNU	W	49-0	60,054
	Sep 24, 2016	East Carolina	Blacksburg, Va.	ACC NETWORK	12:3	O PM	
*	Oct 08, 2016	at North Carolina	Chapel Hill, N.C.		T	BA	
*	Oct 15, 2016	at Syracuse	Syracuse, N.Y.		T	BA	
*	Oct 20, 2016	Miami	Blacksburg, Va.	ESPN	7:0	O PM	
*	Oct 27, 2016	at Pittsburgh	Pittsburgh, Pa.	ESPN	7:0	O PM	
*	Nov 05, 2016	at Duke	Durham, N.C.		T	BA	
*	Nov 12, 2016	Georgia Tech	Blacksburg, Va.		T	BA	
	Nov 19, 2016	at Notre Dame	Notre Dame, Ind.	NBC	3:3	O PM	
*	Nov 26, 2016	Virginia	Blacksburg, Va.		T	BA	
%	Dec 03, 2016	Atantic vs. Costal	TBD		T	BA	
* -	Atlantic Coast Conference	e Game	Rankings: (AP/Coaches)	· · · · · · · · · · · · · · · · · · ·			
!-	Battle at Bristol (Bristol,	Tenn.)					

% - ACC Championship (TBD)

RUSHING	GP	ATT	GAIN	LOSS	NET	AVG	TD	LONG	AVG/G
Travon McMillian	3	39	213	11	202	5.2	2	69	67.3
Jerod Evans	3	30	160	48	112	3.7	0	37	37.3
Marshawn Williams	1	15	82	1	81	5.4	0	19	81.0
Sam Rogers	3	14	58	0	58	4.1	0	9	19.3
Brenden Motley	2	3	42	0	42	14.0	1	26	21.0
Shai McKenzie	3	11	43	3	40	3.6	1	9	13.3
Deshawn McClease	1	8	28	1	27	3.4	0	7	27.0
Bucky Hodges	3	5	26	0	26	5.2	0	7	8.7
C.J. Carroll	3	3	24	1	23	7.7	0	16	7.7
Cam Phillips	3	5	14	0	14	2.8	0	5	4.7
D.J. Reid	3	3	11	0	11	3.7	0	5	3.7
Henri Murphy	2	1	3	0	3	3.0	0	3	1.5
Jack Click	1	2	2	1	1	0.5	0	2	1.0
TEAM	3	4	0	25	-25	-6.2	0	0	-8.3
TOTAL	3	143	706	91	615	4.3	4	69	205.0
OPPONENTS	3	109	445	72	373	3.4	4	40	124.3

PASSING	GP	EFFIC	ATT-CMP-INT	PCT	YDS	TD	LONG	AVG/G
Jerod Evans	3	173.84	56-83-1	67.5	682	10	47	227.3
Brenden Motley	2	63.37	5-12-0	41.7	31	0	12	15.5
Jack Click	1	0.00	0-1-0	0.0	0	0	0	0.0
TOTAL	3	158.22	61-96-1	63.5	713	10	47	237.7
OPPONENTS	3	64.19	28-75-5	37.3	241	3	38	80.3

RECEIVING	GP	NO.	YDS	AVG	TD	LONG	AVG/G
Isaiah Ford	3	20	259	12.9	3	47	86.3
Cam Phillips	3	14	183	13.1	1	36	61.0
Bucky Hodges	3	10	103	10.3	2	20	34.3
Sam Rogers	3	4	51	12.8	2	30	17.0
C.J. Carroll	3	4	48	12.0	0	27	16.0
Shai McKenzie	3	3	28	9.3	0	17	9.3
Travon McMillian	3	3	14	4.7	1	15	4.7
Henri Murphy	2	1	12	12.0	0	12	6.0
Devin Wilson	3	1	8	8.0	0	8	2.7
Chris Cunningham	3	1	7	7.0	1	7	2.3
TOTAL	3	61	713	11.7	10	47	237.7
OPPONENTS	3	28	241	8.6	3	38	80.3

TEAM STATISTICS	HOKIES	OPPONENT
SCORING	109	58
Points Per Game	36.3	19.3
Points Off Turnovers	14	34
FIRST DOWNS	70	33
Rushing	27	15
Passing	36	12
Penalty	7	6
RUSHING YARDAGE	615	373
Yards gained rushing	706	445
Yards lost rushing	91	72
Rushing Attempts	143	109
Average Per Rush	4.3	3.4
Average Per Game	205.0	124.3
TDs Rushing	4	4
PASSING YARDAGE	713	241
Comp-Att-Int	61-96-1	28-75-5
Average Per Pass	7.4	3.2
Average Per Catch	11.7	8.6
Average Per Game	237.7	80.3
TDs Passing	10	3
TOTAL OFFENSE	1328	614
Total Plays	239	184
Average Per Play	5.6	3.3
Average Per Game	442.7	204.7
KICK RETURNS: #-Yards	8-188	2-46
PUNT RETURNS: #-Yards	15-98	3-14
INT RETURNS: #-Yards	5-18	1-19
KICK RETURN AVERAGE	23.5	23.0
PUNT RETURN AVERAGE INT RETURN AVERAGE	6.5	4.7
FUMBLES-LOST	3.0	4-2
PENALTIES-Yards	19-183	31-228
Average Per Game PUNTS-Yards	61.0 16-587	76.0 27-1112
Average Per Punt	36.7	41.2
Net punt average	35.8	36.1
KICKOFFS-Yards	20-1314	13-842
Average Per Kick	65.7	64.8
Net kick average	40.9	42.6
TIME OF POSSESSION/Game	33:34	26:26
3RD-DOWN Conversions	23/47	9/45
3rd-Down Pct	49%	20%
4TH-DOWN Conversions	2/2	1/2
4th-Down Pct	100%	50%
SACKS BY-Yards	3-16	5-36
MISC YARDS	0	0.00
TOUCHDOWNS SCORED	14	8
FIELD GOALS-ATTEMPTS	3-5	1-2
ON-SIDE KICKS	0-0	0-0
RED-ZONE SCORES	(13-14) 93%	(6-6) 100%
RED-ZONE TOUCHDOWNS	(10-14) 71%	(5-6) 83%
PAT-ATTEMPTS	(14-14) 100%	(7-8) 88%
	, , ,	
ATTENDANCE	HOKIES	OPPONENT

ATTENDANCE			HOKIES		OPPONENT
TOTAL			122288		0
Games/Avg Per Game			2/61144		0/0
Neutral Site Games					1/156990
COOPE BY OUNDTERS	161	<b>2MD</b>	200	411	TOTAL

SCORE BY QUARTERS	1ST	2ND	3RD	4TH	TOTAL
Virginia Tech	35	24	33	17	109
Opponents	6	31	7	14	58

PUNT RETURNS	NO.	YDS	AVG	TD	LONG
Greg Stroman	10	72	7.2	0	29
C.J. Carroll	3	36	12.0	0	19
Curtis Williams	1	-8	-8.0	0	0
TEAM	1	-2	-2.0	0	0
TOTAL	15		6.5	0	29
OPPONENTS	3	14	4.7	0	14
OTTONENTO	5	14	4.7	0	14
INTERCPETIONS	NO.	YDS	AVG	TD	LONG
Greg Stroman	2	0	0.0	0	0
Terrell Edmunds	1	15	15.0	0	15
Adonis Alexander	1	0	0.0	0	0
Mook Reynolds	1	3	3.0	0	3
TOTAL	5	18	3.6	0	15
OPPONENTS	1	19	19.0	0	19
KICK RETURNS	NO.	YDS	AVG	TD	LONG
Greg Stroman	8	188	23.5	0	34
TOTAL	8	188	23.5	0	34
OPPONENTS	2	46	23.0	0	31
FUMBLE RETURNS	NO.	YDS	AVG	TD	LONG
Andrew Motuapuaka	1	9	9.0	0	9
TOTAL	1	9	9.0	0	9
OPPONENTS	1	71	71.0	1	71
FG SEQUENCE	VIRG	INIA TEC	н	OP	PONENTS
Liberty	5	52,(34),(34	.)		-
Tennessee		47,(28	i)		(34),47
Boston College			-		-
East Carolina					
North Carolina					
Syracuse					
Miami					
Pittsburgh					
Duke					
Georgia Tech					
Notre Dame					
Virginia					
ACC Championship					]
Numbers in (parentheses) in Numbers in [brackets] indica					

SCORING	TD	FGS	KICK	RUSH	RCV	PASS	DXP	SAFETY	POINTS
Joey Slye	0	3-5	14-14	0-0	0	0-0	0	0	23
Travon McMillian	3	0-0	0-0	0-0	0	0-0	0	0	18
Isaiah Ford	3	0-0	0-0	0-0	0	0-0	0	0	18
Bucky Hodges	2	0-0	0-0	0-0	0	0-0	0	0	12
Sam Rogers	2	0-0	0-0	0-0	0	0-0	0	0	12
Shai McKenzie	1	0-0	0-0	0-0	0	0-0	0	0	6
Chris Cunningham	1	0-0	0-0	0-0	0	0-0	0	0	6
Cam Phillips	1	0-0	0-0	0-0	Ŭ	0-0	0	0	6
Brenden Motley	1	0-0	0-0	0-0	0	0-0	0	0	6
TEAM	0	0-0	0-0	0-0	0	0-0	0	1	2
TOTAL	14	3-5	14-14	0-0	Ō	0-0	0	1	109
OPPONENTS	8	1-2	7-8	0-0	0	0-0	0	0	58
	-								
TOTAL OFFENSE		G 3	PLAYS 113	li	USH 112	PASS 682		OTAL 794	AVG/G 264.7
Jerod Evans		3	-						-
Travon McMillian			39		202	0		202	67.3
Marshawn Williams		1	15		81	0		81	81.0
Brenden Motley		2	15		42	31		73	36.5
Sam Rogers		3	14		58	0		58	19.3
Shai McKenzie		3	11		40	0		40	13.3
Deshawn McClease		1	8		27	0		27	27.0
Bucky Hodges		3	5		26	0		26	8.7
C.J. Carroll		3	3		23	0		23	7.7
Cam Phillips		3	5		14	0		14	4.7
D.J. Reid		3	3		11	0		11	3.7
Henri Murphy		2	1		3	0		3	1.5
Jack Click		1	3		-25	0		-25	1.0 -8.3
								-20	-0.3
TEAM						-			
TOTAL		3	239		615	713		1328	442.7
TOTAL Opponents		3 3	239 184		615 373	713 241		1328 614	442.7 204.7
TOTAL OPPONENTS Field goals		3 3 FGM-FGA	239 184 PCT	01-19	615 373 20-29	713 241 30-39	40-49	1328 614 50-99	442.7 204.7 Lg Blk
TOTAL OPPONENTS FIELD GOALS Joey Slye		3 3	<b>239</b> 184 PCT 60.0	0-0	615 373	713 241		1328 614 50-99	442.7 204.7
TOTAL OPPONENTS FIELD GOALS Joey Slye All Purpose	G	3 3 FGM-FGA	<b>239</b> 184 PCT 60.0	/	615 373 20-29 1-1 PR	713 241 30-39 2-2 KOR	40-49	1328 614 50-99 0-1	442.7 204.7 LG BLK 34 O AVG/G
TOTAL OPPONENTS FIELD GOALS Joey Slye	3	3 3 FGM-FGA 3-5	239 184 PCT 60.0 R	0-0 EC	615 373 20-29 1-1 PR 72	713 241 30-39 2-2	40-49 0-1	1328       614       50-99       0-1	442.7 204.7 LG BLK 34 O
TOTAL OPPONENTS FIELD GOALS Joey Slye All Purpose		3 3 FGM-FGA 3-5 RUSH	239 184 PCT 60.0	0-0 EG	615 373 20-29 1-1 PR	713 241 30-39 2-2 KOR	40-49 0-1 IR	1328 614 50-99 0-1	442.7 204.7 LG BLK 34 O AVG/G
TOTAL OPPONENTS FIELD GOALS Joey Slye ALL PURPOSE Greg Stroman	3	3 3 FGM-FGA 3-5 RUSH 0 0 0 202	239 184 60.0 R 2	0-0 <b>EC</b> 0 59 14	615 373 20-29 1-1 PR 72	713 241 30-39 2-2 KOR 188	40-49 0-1 IR 0 0 0	1328       614       50-99       0-1       0       TOT       260	442.7 204.7 LG BLK 34 0 AVG/G 86.7 86.3 72.0
TOTAL OPPONENTS HELD GOALS Joey Slye ALL PURPOSE Greg Stroman Isaiah Ford Travon McMillian Cam Phillips	3 3 3 3	3 3 FGM-FGA 3-5 RUSH 0 0 0 202 14	239 184 PCT 60.0 R 2 2	0-0 <b>30</b> 0 59 14 83	615 373 20-29 1-1 PR 72 0	713 241 30-39 2-2 KOR 188 0	40-49 0-1 IR 0 0	1328       614       50-99       0-1       260       259       216       197	442.7 204.7 LG BLK 34 0 AVG/G 86.7 86.3 72.0 65.7
TOTAL OPPONENTS FIELD GOALS Joey Slye ALL PURPOSE Greg Stroman Isaiah Ford Travon McMillian	3 3 3 3 3	3 3 FGM-FGA 3-5 RUSH 0 0 0 202 202 14 26	239 184 PCT 60.0 R 2 2 1 1	0-0 <b>E</b> 0 59 14 83 03	615 373 20-29 1-1 PR 72 0 0 0 0 0 0	713 241 30-39 2-2 KOR 188 0 0 0 0 0	40-49 0-1 IR 0 0 0 0 0 0 0	1328       614       50-99       0-1       260       259       216       197       129	442.7 204.7 LG BLK 34 0 AVG/G 86.7 86.3 72.0 65.7 43.0
TOTAL OPPONENTS HELD GOALS Joey Slye ALL PURPOSE Greg Stroman Isaiah Ford Travon McMillian Cam Phillips Bucky Hodges Jerod Evans	3 3 3 3 3 3 3	3 3 FGM-FGA 3-5 RUSH 0 0 0 202 202 14 26 112	239 184 PCT 60.0 R 2 1 1 1	0-0 <b>30</b> 0 59 14 83	615 373 20-29 1-1 PR 72 0 0 0 0 0 0 0	713 241 30-39 2-2 KOR 188 0 0 0 0 0 0	40-49 0-1 IR 0 0 0 0	1328       614       50-99       0-1       260       259       216       197       129       112	442.7 204.7 LG BLK 34 0 AVG/G 86.7 86.3 72.0 65.7 43.0 37.3
TOTAL OPPONENTS FIELD GOALS Joey Slye ALL PURPOSE Greg Stroman Isaiah Ford Travon McMillian Cam Phillips Bucky Hodges	3 3 3 3 3 3 3 3 3	3 3 FEM-FEA 3-5 RUSH 0 0 0 202 14 26 112 58	239 184 PCT 60.0 R 2 2 1 1	0-0 0 59 14 83 03 0 51	615           373           20-29           1-1           PR           72           0           0           0           0           0           0           0           0           0	713       241       30-39       2-2       KOR       188       0       0       0       0       0       0       0       0       0       0       0	40-49 0-1  IR  0  0  0  0  0  0  0  0  0  0  0  0  0	1328	442.7 204.7 204.7 34 0 4V(F/G 86.7 86.3 72.0 65.7 43.0 37.3 36.3
TOTAL OPPONENTS FIELD GOALS Joey Slye ALL PURPOSE Greg Stroman Isaiah Ford Travon McMillian Cam Phillips Bucky Hodges Jerod Evans Sam Rogers C.J. Carroll	3 3 3 3 3 3 3	3 3 FGM-FGA 3-5 RUSH 0 0 0 202 202 14 26 112	239 184 PCT 60.0 R 2 2 1 1	0-0 0 59 14 83 03 0	615 373 20-29 1-1 PR 72 0 0 0 0 0 0 0	713 241 30-39 2-2 KOR 188 0 0 0 0 0 0	40-49 0-1 18 0 0 0 0 0 0 0 0 0 0 0	1328       614       50-99       0-1       260       259       216       197       129       112	442.7 204.7 LG BLK 34 0 AVG/G 86.7 86.3 72.0 65.7 43.0 37.3
TOTAL OPPONENTS FIELD GOALS Joey Slye ALL PURPOSE Greg Stroman Isaiah Ford Travon McMillian Cam Phillips Bucky Hodges Jerod Evans Sam Rogers	3 3 3 3 3 3 3 3 3 3 1	3 3 FEM-FEA 3-5 RUSH 0 0 0 0 202 14 26 112 58 23 81	239 184 PCT 60.0 C 2 1 1 1 1 1 1 1 1 1 1 1 1 1 1 1 1 1 1	0-0 0 59 14 83 03 0 51 48 0	615 373 20-29 1-1 PR 72 0 0 0 0 0 0 0 0 0 0 0 0 0 0 0 0 0 0	713       241       30-39       2-2       KOR       188       0	40-49 0-1 R 0 0 0 0 0 0 0 0 0 0 0 0 0	1328	442.7 204.7 204.7 16 BLK 34 0 AVG/G 86.7 86.3 72.0 65.7 43.0 37.3 36.3 35.7 81.0
TOTAL OPPONENTS FIELD GOALS Joey Slye ALL PURPOSE Greg Stroman Isaiah Ford Travon McMillian Cam Phillips Bucky Hodges Jerod Evans Sam Rogers C.J. Carroll Marshawn Williams Shai McKenzie	3 3 3 3 3 3 3 3 3 3 1 1 3	3 3 FGM-FGA 3-5 RUSH 0 0 0 0 202 202 14 26 112 58 23 81 40	239 184 PCT 60.0 C	0-0 0 59 14 83 03 0 51 51 48 0 28	615 373 20-29 1-1 PR 72 0 0 0 0 0 0 0 0 0 0 0 0 0 0 0 0 0 0	713       241       30-39       2-2       KOR       188       0	40-49 0-1 R 0 0 0 0 0 0 0 0 0 0 0 0 0	1328	442.7           204.7           204.7           34           0           AVE/E           86.3           72.0           65.7           43.0           37.3           36.3           35.7           81.0           22.7
TOTAL OPPONENTS FIELD GOALS Joey Slye ALL PURPOSE Greg Stroman Isaiah Ford Travon McMillian Cam Phillips Bucky Hodges Jerod Evans Sam Rogers C.J. Carroll Marshawn Williams Shai McKenzie Brenden Motley	3           3	3 3 FGM-FGA 3-5 RUSH 0 0 0 0 0 0 0 0 0 0 0 0 0	239 184 PCT 60.0 R 22 11 1 1 1	0-0 59 59 14 83 0 51 51 48 0 28 0	615       373       20-29       1-1       PR       72       0	713       241       30-39       2-2       KOR       188       0	40-49 0-1 R 0 0 0 0 0 0 0 0 0 0 0 0 0	1328	442.7           204.7           204.7           34           0           AVE/E           86.3           72.0           65.7           43.0           37.3           36.3           35.7           81.0           22.7           21.0
TOTAL         OPPONENTS         HED GOALS         Joey Slye         ALL PURPOSE         Greg Stroman         Isaiah Ford         Travon McMillian         Cam Phillips         Bucky Hodges         Jerod Evans         Sam Rogers         C.J. Carroll         Marshawn Williams         Shai McKenzie         Brenden Motley         Deshawn McClease	3           2           1	3 3 FGM-FGA 3-5 RUSH 0 0 0 0 0 0 0 0 0 0 0 0 0	239 184 PCT 60.0	0-0 59 59 14 33 0 51 51 48 0 28 0 0 0 0 0 0 0 0 0 0 0 0 0	615 373 20-29 1-1 72 0 0 0 0 0 0 36 0 0 0 0 0 0 0 0 0 0 0 0	713         241           30-39         2-2           KOR         0           0         0           0         0           0         0           0         0           0         0           0         0           0         0           0         0           0         0           0         0           0         0           0         0           0         0           0         0	40-49 0-1 IR 0 0 0 0 0 0 0 0 0 0 0 0 0	1328	442.7 204.7 204.7 16 BLK 86.7 86.3 72.0 65.7 43.0 37.3 36.3 35.7 81.0 22.7 21.0 27.0
TOTAL OPPONENTS FIELD GOALS Joey Slye ALL PURPOSE Greg Stroman Isaiah Ford Travon McMillian Cam Phillips Bucky Hodges Jerod Evans Sam Rogers C.J. Carroll Marshawn Williams Shai McKenzie Brenden Motley	3           2           1           3	3 3 FGM-FGA 3-5 RUSH 0 0 0 0 0 0 0 0 0 0 0 0 0	239 184 PCT 60.0 R 22 1 1 1 1 1 1 1 1 1 1 1 1 1 1 1 1 1	0-0 30 59 14 83 0 0 51 51 51 51 28 0 0 0 0 0 0 0 0 0 0 0 0 0	615           373           20-29           1-1           PR           72           0	T13           241           30-39           2-2           KOR           0	40-49 0-1 R 0 0 0 0 0 0 0 0 0 0 0 0 0 0 0 0 0 0	1328	442.7 204.7 204.7 16 BLK 34 0 AVC/G 86.7 86.3 72.0 65.7 43.0 37.3 36.3 35.7 81.0 22.7 21.0 27.0 5.0
TOTAL OPPONENTS FIELD GOALS Joey Slye ALL PURPOSE Greg Stroman Isaiah Ford Travon McMillian Cam Phillips Bucky Hodges Jerod Evans Sam Rogers C.J. Carroll Marshawn Williams Shai McKenzie Brenden Motley Deshawn McClease Terrell Edmunds Henri Murphy	3           2           1           3           2           2           2	3 3 FGM-FGA 3-5 RUSH 0 0 0 0 0 0 0 0 0 0 0 0 0	239 184 PCT 60.0 C C C C C C C C C C C C C C C C C C	0-0 30 59 14 83 0 51 51 51 51 28 0 0 0 0 0 12	615       373       20-29       1-1       PR       0	713       241       30-39       2-2       KOR       0	40-49 0-1 R 0 0 0 0 0 0 0 0 0 0 0 0 0	1328	442.7 204.7 204.7 16 BLK 34 0 AVC/G 86.7 86.3 72.0 65.7 43.0 37.3 36.3 35.7 81.0 22.7 21.0 27.0 5.0 7.5
TOTAL         OPPONENTS         FIELD GOALS         Joey Slye         ALL PURPOSE         Greg Stroman         Isaiah Ford         Travon McMillian         Cam Phillips         Bucky Hodges         Jerod Evans         Sam Rogers         C.J. Carroll         Marshawn Williams         Shai McKenzie         Brenden Motley         Deshawn McClease         Terrell Edmunds         Henri Murphy         D.J. Reid	3       2       1       3       2       3       2       3	3 3 FGM-FGA 3-5 RUSH 0 0 0 0 0 0 0 0 0 0 0 0 0	239 184 PCT 60.0 C C C C C C C C C C C C C C C C C C	0-0 30 59 14 83 0 51 51 51 51 51 51 51 51 51 51	615       373       20-29       1-1       PR       0	713       241       30-39       2-2       KOR       0	40-49 0-1 R 0 0 0 0 0 0 0 0 0 0 0 0 0	1328	442.7 204.7 204.7 16 BLK 34 0 AVI6/G 86.3 72.0 65.7 43.0 37.3 36.3 35.7 81.0 22.7 21.0 27.0 27.0 27.0 27.0 27.0 27.0 37.3 36.3 35.7 81.0 22.7 21.0 27.0
TOTAL         OPPONENTS         FIELD GOALS         Joey Slye         ALL PURPOSE         Greg Stroman         Isaiah Ford         Travon McMillian         Cam Phillips         Bucky Hodges         Jerod Evans         Sam Rogers         C.J. Carroll         Marshawn Williams         Shai McKenzie         Brenden Motley         Deshawn McClease         Terrell Edmunds         Henri Murphy         D.J. Reid         Devin Wilson	3         3         3         3         3         3         3         3         3         3         3         3         3         3         3         3         3         2         1         3         2         3         2         3          3          3 <t< td=""><td>3 3 FGM-FGA 3-5 RUSH 0 0 0 0 202 14 26 112 58 23 81 40 42 27 0 3 3 111 0</td><td>239 184 PCT 60.0 C 1 C 1 C C C C C C C C C C C C C C C</td><td>0-0</td><td>615       373       20-29       1-1       PR       0</td><td>713       241       30-39       2-2       KOR       0</td><td>40-49 0-1 R 0 0 0 0 0 0 0 0 0 0 0 0 0</td><td>1328           614           50-99           0-1           260           255           216           197           129           112           109           107           81           68           42           215           15           11           8</td><td>442.7 204.7 204.7 16 BLK 34 0 AVI6/G 86.3 72.0 65.7 43.0 37.3 36.3 35.7 81.0 22.7 21.0 27.0</td></t<>	3 3 FGM-FGA 3-5 RUSH 0 0 0 0 202 14 26 112 58 23 81 40 42 27 0 3 3 111 0	239 184 PCT 60.0 C 1 C 1 C C C C C C C C C C C C C C C	0-0	615       373       20-29       1-1       PR       0	713       241       30-39       2-2       KOR       0	40-49 0-1 R 0 0 0 0 0 0 0 0 0 0 0 0 0	1328           614           50-99           0-1           260           255           216           197           129           112           109           107           81           68           42           215           15           11           8	442.7 204.7 204.7 16 BLK 34 0 AVI6/G 86.3 72.0 65.7 43.0 37.3 36.3 35.7 81.0 22.7 21.0 27.0
TOTAL OPPONENTS FIELD GOALS Joey Slye ALL PURPOSE Greg Stroman Isaiah Ford Travon McMillian Cam Phillips Bucky Hodges Jerod Evans Sam Rogers C.J. Carroll Marshawn Williams Shai McKenzie Brenden Motley Deshawn McClease Terrell Edmunds Henri Murphy D.J. Reid Devin Wilson Chris Cunningham	3         3         3         3         3         3         3         3         3         3         3         3         3         3         3         3         3         2         1         3         2         3         2         3         3         3         3         3         3         3         3	3 3 FGM-FGA 3-5 RUSH 0 0 0 0 0 0 0 0 0 0 0 0 0	239 184 PCT 60.0 C 1 1 1 1 1 1 1 1 1 1 1 1 1 1 1 1 1 1	0-0 59 14 83 0 51 51 51 51 51 51 51 51 51 51	615       373       20-29       1-1       PR       0	713       241       30-39       2-2       KOR       188       0	40-49 0-1 R 0 0 0 0 0 0 0 0 0 0 0 0 0	1328           614           50-99           0-1           260           259           216           197           129           112           109           107           81           68           42           275           15           15           11           8           7	442.7           204.7           204.7           34           0           AVIc/G           86.3           72.00           65.7           43.0           37.3           36.3           35.7           81.0           22.7           21.0           27.0           5.0           7.5           3.7           3.7
TOTAL         OPPONENTS         FIELD GOALS         Joey Slye         ALL PURPOSE         Greg Stroman         Isaiah Ford         Travon McMillian         Cam Phillips         Bucky Hodges         Jerod Evans         Sam Rogers         C.J. Carroll         Marshawn Williams         Shai McKenzie         Brenden Motley         Deshawn McClease         Terrell Edmunds         Henri Murphy         D.J. Reid         Devin Wilson         Chris Cunningham         Mook Reynolds	3         3         3         3         3         3         3         3         3         3         3         3         3         3         3         2         3         2         3         2         3         2         3         3         3         3         3         3         3         3         3	3 3 FGM-FGA 3-5 RUSH 0 0 0 202 202 14 202 14 202 202 14 202 202 202 202 202 202 202 20	239 184 PCT 60.0 C C C C C C C C C C C C C C C C C C	0-0 59 59 14 83 0 51 48 0 51 48 0 0 28 0 0 0 0 0 0 0 0 0 0 0 0 0	615       373       20-29       1-1       PR       72       0	713       241       30-39       2-2       KOR       188       0	40-49 0-1 R 0 0 0 0 0 0 0 0 0 0 0 0 0	1328           614           50-99           0-1           260           259           216           197           129           112           109           107           81           68           42           27           15           15           11           8           7           3	442.7           204.7           204.7           86.7           86.3           72.00           65.7           43.0           37.3           36.3           35.7           81.0           22.7           21.0           27.0           5.0           7.5           3.77           2.7           2.7           2.00
TOTAL         OPPONENTS         flELD GOALS         Joey Slye         ALL PURPOSE         Greg Stroman         Isaiah Ford         Travon McMillian         Cam Phillips         Bucky Hodges         Jerod Evans         Sam Rogers         C.J. Carroll         Marshawn Williams         Shai McKenzie         Brenden Motley         Deshawn McClease         Terrell Edmunds         Henri Murphy         D.J. Reid         Devin Wilson         Chris Cunningham         Mook Reynolds         Jack Click	3           3	3 3 FEM-FEA 3-5 RUSH 0 0 0 0 0 0 0 0 0 0 0 0 0	239 184 PCT 60.0 C C C C C C C C C C C C C C C C C C	0-0 0 59 14 83 0 51 48 0 0 28 0 0 0 0 0 0 0 0 0 0 0 0 0	615       373       20-29       1-1       PR       72       0	713       241       30-39       2-2       KOR       188       0	40-49 0-1 R 0 0 0 0 0 0 0 0 0 0 0 0 0	1328           614           50-99           0-1           260           259           216           107           112           109           107           81           668           42           27           15           11           8           7           3           1	442.7           204.7           204.7           34           0           AVE/G           86.3           72.00           65.7           43.0           37.3           36.3           35.7           81.0           22.7           21.0           27.0           5.0           7.5           3.77           2.7           2.3           1.0
TOTAL         OPPONENTS         flELD GOALS         Joey Slye         ALL PURPOSE         Greg Stroman         Isaiah Ford         Travon McMillian         Cam Phillips         Bucky Hodges         Jerod Evans         Sam Rogers         C.J. Carroll         Marshawn Williams         Shai McKenzie         Brenden Motley         Deshawn McClease         Terrell Edmunds         Henri Murphy         D.J. Reid         Devin Wilson         Chris Cunningham         Mook Reynolds         Jack Click         Curtis Williams	3           3           3           3           3           3           3           3           3           3           3           3           3           3           3           1           3           2           3	3 3 FGM-FGA 3-5 RUSH 0 0 0 0 0 0 0 0 0 202 202	239 184 PCT 60.0	0-0 0 59 14 83 0 51 48 0 51 48 0 0 28 0 0 0 0 0 0 0 0 0 0 0 0 0	615         373         20-29         1-1         PR         72         0 <t< td=""><td>713       241       30-39       2-2       KOR       188       0</td><td>40-49 0-1 R 0 0 0 0 0 0 0 0 0 0 0 0 0</td><td>1328        </td><td>442.7           204.7           204.7           34           0           AVE/G           86.3           72.0           65.7           43.0           37.2.0           65.7           43.0           37.3           36.3           35.7           81.0           22.7           21.0           5.0           7.5           3.7           2.7           2.7           2.7           2.3           1.0           1.0           2.7.7</td></t<>	713       241       30-39       2-2       KOR       188       0	40-49 0-1 R 0 0 0 0 0 0 0 0 0 0 0 0 0	1328	442.7           204.7           204.7           34           0           AVE/G           86.3           72.0           65.7           43.0           37.2.0           65.7           43.0           37.3           36.3           35.7           81.0           22.7           21.0           5.0           7.5           3.7           2.7           2.7           2.7           2.3           1.0           1.0           2.7.7
TOTAL         OPPONENTS         HED GOALS         Joey Slye         ALL PURPOSE         Greg Stroman         Isaiah Ford         Travon McMillian         Cam Phillips         Bucky Hodges         Jerod Evans         Sam Rogers         C.J. Carroll         Marshawn Williams         Shai McKenzie         Brenden Motley         Deshawn McClease         Terrell Edmunds         Henri Murphy         D.J. Reid         Devins Click         Curtis Williams         TEAM	3         3         3         3         3         3         3         3         3         3         3         3         3         3         3         2         1         3 <td< td=""><td>3         3           FGM-FGA         3-5           RUSH         0           0         0           202         14           266         112           58         23           23         81           400         422           277         0           3         111           0         0           111         0           0         0           0         0           0         0           0         0           -27         0</td><td>239 184 PCT 60.0</td><td>0-0 0 59 14 83 0 51 51 51 0 0 0 0 0 0 0 12 0 0 0 0 0 0 0 0 0 0 0 0 0</td><td>615       373       20-29       1-1       PR       0</td><td>713       241       30-39       2-2       KOR       0</td><td>40-49 0-1 R 0 0 0 0 0 0 0 0 0 0 0 0 0</td><td>1328        </td><td>442.7           204.7           204.7           204.7           34         0           AVG/G           86.3           72.0           65.7           43.0           37.3           36.3           35.7           21.0           27.0           5.0           7.5           3.7           2.3           1.0           2.7           2.10           5.0           7.5           3.7           2.3           1.0           2.7           2.3           3.0           2.7           3.7           3.7           3.0           2.7           3.7           3.7           3.7           3.7           3.7           3.7           3.7           3.7           3.7           3.7           3.7           3.7           3.7           3.7           3.7      <t< td=""></t<></td></td<>	3         3           FGM-FGA         3-5           RUSH         0           0         0           202         14           266         112           58         23           23         81           400         422           277         0           3         111           0         0           111         0           0         0           0         0           0         0           0         0           -27         0	239 184 PCT 60.0	0-0 0 59 14 83 0 51 51 51 0 0 0 0 0 0 0 12 0 0 0 0 0 0 0 0 0 0 0 0 0	615       373       20-29       1-1       PR       0	713       241       30-39       2-2       KOR       0	40-49 0-1 R 0 0 0 0 0 0 0 0 0 0 0 0 0	1328	442.7           204.7           204.7           204.7           34         0           AVG/G           86.3           72.0           65.7           43.0           37.3           36.3           35.7           21.0           27.0           5.0           7.5           3.7           2.3           1.0           2.7           2.10           5.0           7.5           3.7           2.3           1.0           2.7           2.3           3.0           2.7           3.7           3.7           3.0           2.7           3.7           3.7           3.7           3.7           3.7           3.7           3.7           3.7           3.7           3.7           3.7           3.7           3.7           3.7           3.7 <t< td=""></t<>
TOTAL         OPPONENTS         flELD GOALS         Joey Slye         ALL PURPOSE         Greg Stroman         Isaiah Ford         Travon McMillian         Cam Phillips         Bucky Hodges         Jerod Evans         Sam Rogers         C.J. Carroll         Marshawn Williams         Shai McKenzie         Brenden Motley         Deshawn McClease         Terrell Edmunds         Henri Murphy         D.J. Reid         Devin Wilson         Chris Cunningham         Mook Reynolds         Jack Click         Curtis Williams	3           3           3           3           3           3           3           3           3           3           3           3           3           3           3           1           3           2           3	3 3 FGM-FGA 3-5 RUSH 0 0 0 0 0 0 0 0 0 202 202	239 184 PCT 60.0 R 1 1 1 1 1 1 1 1 1 1 1 1 1	0-0 0 59 14 83 0 51 48 0 51 48 0 0 28 0 0 0 0 0 0 0 0 0 0 0 0 0	615         373         20-29         1-1         PR         72         0 <t< td=""><td>713       241       30-39       2-2       KOR       188       0</td><td>40-49 0-1 R 0 0 0 0 0 0 0 0 0 0 0 0 0</td><td>1328        </td><td>442.7 204.7 204.7 34 0 4VG/G 86.7 86.3 72.0 65.7 43.0 37.3 36.3 35.7 81.0 22.7 21.0 27.0 5.0 7.5 3.7 2.7 2.3 3.7 3.7 2.3 1.0 1.0 1.0 1.0</td></t<>	713       241       30-39       2-2       KOR       188       0	40-49 0-1 R 0 0 0 0 0 0 0 0 0 0 0 0 0	1328	442.7 204.7 204.7 34 0 4VG/G 86.7 86.3 72.0 65.7 43.0 37.3 36.3 35.7 81.0 22.7 21.0 27.0 5.0 7.5 3.7 2.7 2.3 3.7 3.7 2.3 1.0 1.0 1.0 1.0

PATS

PUNTING	NO.	YD	A A	/G LON	IG	TB	FC	120	50+	BLKD
Mitchell Ludwig	16	58	7 36	6.7	52	0	8	6	1	0
TOTAL	16	587	36	6.7	52	0	8	6	1	0
OPPONENTS	27	1112	2 41	.2	53	2	5	3	3	0
KICKOFFS	N	10.	YDS	AVG	TE	3	OB	RETN	NET	YDLN
Joev Sive		20	1314	65.7	18	3	0	46	40.2	24

Joey Slye	20	1314	65.7	18	0	46	40.2	24
TOTAL	20	1314	65.7	18	0	46	40.9	24
OPPONENTS	13	842	64.8	4	1	188	42.6	22

	TACKLES SA		SACKS		PASS DEF		FUME	BLES	BLKD				
LEADERS	GP-GS	SOLO	AST	TOTAL	TFL/YDS	NO-YARDS	INT-YDS	BRUP	QBH	RCV-YDS	FF	KICK	SAFETY
54 Andrew Motuapuaka	3	13	16	29	1.0-5		· ·	1	1	1-9			
19 Chuck Clark	3	11	9	20				1			1		
22 Terrell Edmunds	3	7	9	16			1-15	1					
4D Ken Ekanem	3	7	5	12	3.5-16	2.5-15		1	3				
49 Tremaine Edmunds	3	4	8	12	4.0-8				3	1-0			
6 Mook Reynolds	3	4	6	10	1.5-6		1-3	2					
60 Woody Baron	3	4	6	10	1.5-6		· ·						
31 Brandon Facyson	3	7	2	9	1.0-2			5					
8 Nigel Williams	3	4	3	7	0.5-1	0.5-1			1				
99 Vinny Mihota	3	2	5	7	0.5-1				2				
36 Adonis Alexander	2	3	3	6	0.5-0		1-0	1					
94 Trevon Hill	3	1	5	6	0.5-2				2				
56 Sean Huelskamp	3	1	3	4									
25 Tim Settle	3	2	2	4	1.5-4								
3 Greg Stroman	3	2	2	4			2-0	1					
98 Ricky Walker	3		4	4	0.5-2			1	1				
14 Tavante Beckett	3	1	3	4			· · ·					· .	
23 Der'Woun Greene	3	2	1	3									
24 Anthony Shegog	3	1	2	3									
2D Curtis Williams	3	1	1	2									
96 Jimmie Taylor	2		2	2	0.5-1								
20 Deon Newsome	3		2	2									
26 Jovonn Quillen	2		1	1			· ·					· .	
50 Jamieon Moss	1	1		1									
90 Mitchell Ludwig	3		1	1									
37 Johnathan Galante	3		1	1									
TM TEAM	3		· .				· .						1
TOTAL	3	78	102	180	17-54	3-16	5-18	14	13	2-9	1		1
OPPONENTS	3	130	138	268	16.0-61	5-36	1-19	6	14	9-71	5		· ·

RUSHING TAC	<u>KLES</u>
PLAYER	NO.
Andrew Motuapuaka	24
Chuck Clark	14
Terrell Edmunds	11
Tremaine Edmunds	10
Woody Baron	10
Ken Ekanem	9
Mook Reynolds	6
Trevon Hill	6
Vinny Mihota	6
Nigel Williams	6
Tim Settle	4
Ricky Walker	4
Tavante Beckett	4
Brandon Facyson	4
Sean Huelskamp	4
Der'Woun Greene	3
Adonis Alexander	3
Anthony Shegog	2
Deon Newsome	2
Jimmie Taylor	2
Greg Stroman	2
Curtis Williams	2
Jamieon Moss	1
TOTALS	139

<b>(LES</b>
NO.
5

TOTALS	30
Vinny Mihota	1
Greg Stroman	2
Tremaine Edmunds	2
Adonis Alexander	3
Chuck Clark	4
Terrell Edmunds	4
Mook Reynolds	4
Brandon Facyson	5
Anurew Motuapuaka	3

SPECIAL TEA	MS T	ACKL	.ES
PLAYER	TOTAL	KO	PUNT
Chuck Clark	1	1	0
Jovonn Quillen	1	1	0
Mitchell Ludwig	1	0	1
Johnathan Galante	1	0	1
Terrell Edmunds	1	0	1
Anthony Shegog	1	0	1
TOTALS	6	2	4

#### RED ZONE ANALYSIS VIRGINIA TECH

lintain				TIME	TIMES	TOTAL		RUSH	PASS	FG		FA	LED TO SC	ORE INSIDE	RZ	
DATE	OPPONENT	S	CORE	IN RZ	SCORED	PTS	TDS	TDS	TDS	MADE	FG ATT	DOWNS	INT	FUMB	HALF	GAME
Sep 03	Liberty	W	36-13	6	5	27	3	0	3	2	0	0	0	1	0	0
Sep 10	vs. Tennessee	L	24-45	3	3	17	2	1	1	1	0	0	0	0	0	0
Sep 17	Boston College	W	49-0	5	5	35	5	1	4	0	0	0	0	0	0	0
Sep 24	East Carolina															
Oct 08	at North Carolina															
Oct 15	at Syracuse															
Oct 20	Miami															
Oct 27	at Pittsburgh															
Nov O5	at Duke															
Nov 12	Georgia Tech															
Nov 19	at Notre Dame															
Nov 26	Virginia															
Dec O3	Atantic vs. Costal															
	Totals 13 of 14 (92.9%)			14	13	79	10	2	8	3	0	0	0	1	0	0

#### **OPPONENT**

				TIME	TIMES	TOTAL		RUSH	PASS	FG		FA	LED TO SC	ORE INSIDE	RZ	
DATE	OPPONENT	S	CORE	IN RZ	SCORED	PTS	TDS	TDS	TDS	MADE	FG ATT	DOWNS	INT	FUMB	HALF	GAME
Sep O3	Liberty	W	36-13	1	1	6	1	1	0	0	0	0	0	0	0	0
Sep 10	vs. Tennessee	L	24-45	5	5	31	4	2	2	1	0	0	0	0	0	0
Sep 17	Boston College	W	49-0	0	0	0	0	0	0	0	0	0	0	0	0	0
Sep 24	East Carolina															
Oct 08	at North Carolina															
Oct 15	at Syracuse															
Oct 20	Miami															
Oct 27	at Pittsburgh															
Nov O5	at Duke															
Nov 12	Georgia Tech															
Nov 19	at Notre Dame															
Nov 26	Virginia															
Dec O3	Atantic vs. Costal															
	Totals 6 of 6 (100.0%)			6	6	37	5	3	2	1	0	0	0	0	0	0

#### MONEY PLAYS Money plays are defined as plays resulting in firs

RUSHERS	1ST	TD	NO.	ATT
Jerod Evans	8	0	8	25
Travon McMillian	5	2	5	39
Shai McKenzie	3	1	4	11
Marshawn Williams	3	0	3	15
C.J. Carroll	2	0	2	3
Sam Rogers	2	0	2	14
Brenden Motley	2	1	2	3
Deshawn McClease	1	0	1	8
D.J. Reid	1	0	1	3
TOTALS	27	4	28	138
1st DOWN TOTALS	4	1	5	68
2nd DOWN TOTALS	10	2	10	44
<b>3rd DOWN TOTALS</b>	11	1	11	24
<u> </u>				
4th DOWN TOTALS	2	0	2	2

or a to	uchdo	wn.	
1ST	TD	NO.	REC
10	3	12	20
10	1	10	14
6	2	6	10
2	2	4	4
3	0	3	4
2	0	2	3
1	0	1	1
0	1	1	1
1	1	1	3
1	0	1	1
36	10	41	61
12	4	14	25
13	3	15	21
11	3	12	15
0	0	0	0
	ISI           10           10           6           2           3           2           1           0           1           36           12           13           11	IST         TD           10         3           10         1           6         2           2         2           3         0           2         2           3         0           2         0           1         0           0         1           1         0           36         10           12         4           13         3           11         3	$\begin{array}{c ccccccccccccccccccccccccccccccccccc$

#### DRIVE START AVERAGES

	HOP	(IES	OPPONENTS				
OBTAINED	#	AVG	#	AVG			
Kickoff	13	27.7	20	24.5			
Punt	27	33.6	16	24.9			
Field goal	1	30.0	2	32.5			
Fumble	2	59.0	9	59.4			
Interception	5	45.8	1	73.0			
Downs	1	26.0	0	0.0			
All drives	49	34.1	48	32.5			

#### SUPERLATIVES

### INDIVIDUAL GAME HIGHS

Rushes	16	Jerod Evans vs Tennessee (Sep 10, 2016)
Yards Rushing	127	Travon McMillian vs Tennessee (Sep 10, 2016)
TD Rushes	1	Shai McKenzie vs Tennessee (Sep 10, 2016)
		Travon McMillian vs Tennessee (Sep 10, 2016)
		Brenden Motley vs Boston College (Sep 17, 2016)
		Travon McMillian vs Boston College (Sep 17, 2016)
Long Rush	69	Travon McMillian vs Tennessee (Sep 10, 2016)
Pass attempts	32	Jerod Evans vs Liberty (Sep 03, 2016)
Pass completions	20	Jerod Evans vs Liberty (Sep 03, 2016)
		Jerod Evans vs Tennessee (Sep 10, 2016)
Yards Passing	253	Jerod Evans vs Boston College (Sep 17, 2016)
TD Passes	5	Jerod Evans vs Boston College (Sep 17, 2016)
Long Pass	47	Jerod Evans vs Boston College (Sep 17, 2016)
Receptions	11	Isaiah Ford vs Liberty (Sep 03, 2016)
Yards Receiving	117	Isaiah Ford vs Liberty (Sep 03, 2016)
TD Receptions	2	Bucky Hodges vs Liberty (Sep 03, 2016)
		Isaiah Ford vs Boston College (Sep 17, 2016)
Long Reception	47	Isaiah Ford vs Boston College (Sep 17, 2016)
Field Goals	2	Joey Slye vs Liberty (Sep 03, 2016)
Long Field Goal	34	Joey Slye vs Liberty (Sep 03, 2016)
Punts	6	Mitchell Ludwig vs Boston College (Sep 17, 2016)
Punting Avg	39.0	Mitchell Ludwig vs Liberty (Sep 03, 2016)
Long Punt	52	Mitchell Ludwig vs Liberty (Sep 03, 2016)
Punts inside 20	4	Mitchell Ludwig vs Boston College (Sep 17, 2016)
Long Punt Return	29	Greg Stroman vs Boston College (Sep 17, 2016)
Long Kickoff Return	34	Greg Stroman vs Tennessee (Sep 10, 2016)
Tackles	15	Andrew Motuapuaka vs Tennessee (Sep 10, 2016)
Sacks	1.5	Ken Ekanem vs Tennessee (Sep 10, 2016)
Tackles For Loss	2.5	Tremaine Edmunds vs Boston College (Sep 17, 2016)
Interceptions	2	Greg Stroman vs Liberty (Sep 03, 2016)

#### TEAM GAME HIGHS

Rushes	50	vs Boston College (Sep 17, 2016)
Yards Rushing	223	vs Boston College (Sep 17, 2016)
Yards Per Rush	4.5	vs Boston College (Sep 17, 2016)
TD Rushes	2	vs Tennessee (Sep 10, 2016)
		vs Boston College (Sep 17, 2016)
Pass attempts	41	vs Liberty (Sep 03, 2016)
Pass completions	25	vs Liberty (Sep 03, 2016)
Yards Passing	253	vs Boston College (Sep 17, 2016)
Yards Per Pass	9.4	vs Boston College (Sep 17, 2016)
TD Passes	5	vs Boston College (Sep 17, 2016)
Total Plays	89	vs Liberty (Sep 03, 2016)
Total Offense	476	vs Boston College (Sep 17, 2016)
Yards Per Play	6.2	vs Boston College (Sep 17, 2016)
Points	49	vs Boston College (Sep 17, 2016)
Sacks By	2	vs Tennessee (Sep 10, 2016)
First Downs	25	vs Boston College (Sep 17, 2016)
Penalties	8	vs Tennessee (Sep 10, 2016)
Penalty Yards	95	vs Tennessee (Sep 10, 2016)
Turnovers	5	vs Tennessee (Sep 10, 2016)
Interceptions By	3	vs Liberty (Sep 03, 2016)
Punts	6	vs Boston College (Sep 17, 2016)
Punting Avg	39.0	vs Liberty (Sep 03, 2016)
Long Punt	52	vs Liberty (Sep 03, 2016)
Punts inside 20	4	vs Boston College (Sep 17, 2016)
Long Punt Return	29	vs Boston College (Sep 17, 2016)

#### **OPPONENT INDIVIDUAL GAME HIGHS**

Rushes	22	Hurd, J., vs Tennessee (Sep 10, 2016)
Yards Rushing	106	Dobbs, J., vs Tennessee (Sep 10, 2016)
TD Rushes	2	Dobbs, J., vs Tennessee (Sep 10, 2016)
Long Rush	40	Dobbs, J., vs Tennessee (Sep 10, 2016)
Pass attempts	28	Towles,P, vs Boston College (Sep 17, 2016)
Pass completions	10	Dobbs, J., vs Tennessee (Sep 10, 2016)
Yards Passing	91	Dobbs, J., vs Tennessee (Sep 10, 2016)
TD Passes	3	Dobbs, J., vs Tennessee (Sep 10, 2016)
Long Pass	38	Dobbs, J., vs Tennessee (Sep 10, 2016)
Receptions	3	Kamara, A., vs Tennessee (Sep 10, 2016)
Yards Receiving	46	Malone, J., vs Tennessee (Sep 10, 2016)
TD Receptions	1	Kamara, A., vs Tennessee (Sep 10, 2016)
		Malone, J., vs Tennessee (Sep 10, 2016)
		Jennings, J., vs Tennessee (Sep 10, 2016)
Long Reception	38	Malone, J., vs Tennessee (Sep 10, 2016)
Field Goals	1	Medley, A., vs Tennessee (Sep 10, 2016)
Long Field Goal	34	Medley, A., vs Tennessee (Sep 10, 2016)
Punts	13	Knoll,M, vs Boston College (Sep 17, 2016)
Punting Avg	42.5	Daniel, T., vs Tennessee (Sep 10, 2016)
Long Punt	53	Daniel, T., vs Tennessee (Sep 10, 2016)
Punts inside 20	2	Daniel, T., vs Tennessee (Sep 10, 2016)
Long Punt Return	14	Sutton, C., vs Tennessee (Sep 10, 2016)
Long Kickoff Return	31	Willis,M, vs Boston College (Sep 17, 2016)
Tackles	13	Reeves-Maybin, vs Tennessee (Sep 10, 2016)
Sacks	1.0	Kirkland Jr., D, vs Tennessee (Sep 10, 2016)
		Vickers, K., vs Tennessee (Sep 10, 2016)
		Vereen, C., vs Tennessee (Sep 10, 2016)
		Allen,Z, vs Boston College (Sep 17, 2016)
Tackles For Loss	1.5	Reeves-Maybin, vs Tennessee (Sep 10, 2016)
Interceptions	1	Johnson, J, vs Boston College (Sep 17, 2016)

#### **OPPONENT TEAM GAME HIGHS**

Yards Rushing         239         vs Tennessee (Sep 10, 2011)           Yards Per Rush         5.2         vs Tennessee (Sep 10, 2011)           TD Rushes         3         vs Tennessee (Sep 10, 2011)           Pass attempts         29         vs Boston College (Sep 17, 2011)           Pass completions         10         vs Tennessee (Sep 10, 2011)           Yards Passing         91         vs Tennessee (Sep 10, 2011)           Yards Passing         91         vs Tennessee (Sep 10, 2011)           Yards Passing         91         vs Tennessee (Sep 10, 2011)           Yards Per Pass         4.8         vs Tennessee (Sep 10, 2011)           Total Pays         65         vs Tennessee (Sep 10, 2011)           Total Offense         330         vs Tennessee (Sep 10, 2011)           Yards Per Play         5.1         vs Tennessee (Sep 10, 2011)           Yards Per Play         5.1         vs Tennessee (Sep 10, 2011)           Yards Per Play         5.1         vs Tennessee (Sep 10, 2011)           Sacks By         3         vs Tennessee (Sep 10, 2011)           Sacks By         3         vs Tennessee (Sep 10, 2011)           First Downs         16         vs Tennessee (Sep 10, 2011)           Penalty Yards         93         vs Boston College (			
Yards Per Rush         5.2         vs Tennessee (Sep 10, 2011)           TD Rushes         3         vs Tennessee (Sep 10, 2011)           Pass attempts         29         vs Boston College (Sep 17, 2011)           Pass completions         10         vs Tennessee (Sep 10, 2011)           Pass completions         10         vs Tennessee (Sep 10, 2011)           Yards Passing         91         vs Tennessee (Sep 10, 2011)           Yards Per Pass         4.8         vs Tennessee (Sep 10, 2011)           TD Passes         3         vs Tennessee (Sep 10, 2011)           Total Pays         65         vs Tennessee (Sep 10, 2011)           Total Offense         330         vs Tennessee (Sep 10, 2011)           Yards Per Play         5.1         vs Tennessee (Sep 10, 2011)           Yards Per Play         5.1         vs Tennessee (Sep 10, 2011)           Points         45         vs Tennessee (Sep 10, 2011)           Sacks By         3         vs Tennessee (Sep 10, 2011)           First Downs         16         vs Tennessee (Sep 10, 2011)           Penalties         13         vs Boston College (Sep 17, 2011)           Turnovers         4         vs Boston College (Sep 17, 2011)           Interceptions By         1         vs Boston College (Sep	Rushes	46	vs Tennessee (Sep 10, 2016)
TD Rushes         3         vs Tennessee (Sep 10, 2011)           Pass attempts         29         vs Boston College (Sep 17, 2011)           Pass completions         10         vs Tennessee (Sep 10, 2011)           Yards Passing         91         vs Tennessee (Sep 10, 2011)           Yards Passing         91         vs Tennessee (Sep 10, 2011)           Yards Per Pass         4.8         vs Tennessee (Sep 10, 2011)           TD Passes         3         vs Tennessee (Sep 10, 2011)           Total Pass         65         vs Tennessee (Sep 10, 2011)           Total Offense         330         vs Tennessee (Sep 10, 2011)           Yards Per Play         5.1         vs Tennessee (Sep 10, 2011)           Points         45         vs Tennessee (Sep 10, 2011)           Points         45         vs Tennessee (Sep 10, 2011)           Sacks By         3         vs Tennessee (Sep 10, 2011)           First Downs         16         vs Tennessee (Sep 10, 2011)           Penalties         13         vs Liberty (Sep 03, 2011)           Turnovers         4         vs Liberty (Sep 17, 2011)           Interceptions By         1         vs Boston College (Sep 17, 2011)           Puntts         13         vs Boston College (Sep 17, 2011)	Yards Rushing	239	vs Tennessee (Sep 10, 2016)
Pass attempts         29         vs Boston College (Sep 17, 2011)           Pass completions         10         vs Tennessee (Sep 10, 2011)           Yards Passing         91         vs Tennessee (Sep 10, 2011)           Yards Passing         91         vs Tennessee (Sep 10, 2011)           Yards Per Pass         4.8         vs Tennessee (Sep 10, 2011)           TD Passes         3         vs Tennessee (Sep 10, 2011)           Total Plays         65         vs Tennessee (Sep 10, 2011)           Total Offense         330         vs Tennessee (Sep 10, 2011)           Yards Per Play         5.1         vs Tennessee (Sep 10, 2011)           Points         45         vs Tennessee (Sep 10, 2011)           Sacks By         3         vs Tennessee (Sep 10, 2011)           Sacks By         3         vs Tennessee (Sep 10, 2011)           Penalties         13         vs Tennessee (Sep 10, 2011)           Penalties         13         vs Liberty (Sep 03, 2011)           Penalty Yards         93         vs Boston College (Sep 17, 2011)           Turnovers         4         vs Boston College (Sep 17, 2011)           Punts         13         vs Boston College (Sep 17, 2011)           Punts         13         vs Boston College (Sep 17, 2011) <td>Yards Per Rush</td> <td>5.2</td> <td>vs Tennessee (Sep 10, 2016)</td>	Yards Per Rush	5.2	vs Tennessee (Sep 10, 2016)
Pass completions         10         vs Tennessee (Sep 10, 2011           Yards Passing         91         vs Tennessee (Sep 10, 2011           Yards Per Pass         4.8         vs Tennessee (Sep 10, 2011           TD Passes         3         vs Tennessee (Sep 10, 2011           Total Plays         65         vs Tennessee (Sep 10, 2011           Total Offense         330         vs Tennessee (Sep 10, 2011           Yards Per Play         5.1         vs Tennessee (Sep 10, 2011           Points         45         vs Tennessee (Sep 10, 2011           Yards Per Play         5.1         vs Tennessee (Sep 10, 2011           Points         45         vs Tennessee (Sep 10, 2011           Sacks By         3         vs Tennessee (Sep 10, 2011           First Downs         16         vs Tennessee (Sep 10, 2011           Penalties         13         vs Liberty (Sep 03, 2011           Penalties         13         vs Boston College (Sep 17, 2011           Turnovers         4         vs Liberty (Sep 03, 2011           Interceptions By         1         vs Boston College (Sep 17, 2011           Punting Avg         42.5         vs Tennessee (Sep 10, 2011           Long Punt         53         vs Tennessee (Sep 10, 2011 <td< td=""><td>TD Rushes</td><td>3</td><td>vs Tennessee (Sep 10, 2016)</td></td<>	TD Rushes	3	vs Tennessee (Sep 10, 2016)
Yards Passing         91         vs Tennessee (Sep 10, 2011)           Yards Per Pass         4.8         vs Tennessee (Sep 10, 2011)           TD Passes         3         vs Tennessee (Sep 10, 2011)           Total Plays         65         vs Tennessee (Sep 10, 2011)           Total Offense         330         vs Tennessee (Sep 10, 2011)           Yards Per Play         5.1         vs Tennessee (Sep 10, 2011)           Yards Per Play         5.1         vs Tennessee (Sep 10, 2011)           Points         45         vs Tennessee (Sep 10, 2011)           Sacks By         3         vs Tennessee (Sep 10, 2011)           First Downs         16         vs Tennessee (Sep 10, 2011)           Penalties         13         vs Liberty (Sep 03, 2011)           Penalty Yards         93         vs Boston College (Sep 17, 2011)           Turnovers         4         vs Boston College (Sep 17, 2011)           Punts         13         vs Tennessee (Sep 10, 2011)	Pass attempts	29	vs Boston College (Sep 17, 2016)
Yards Per Pass         4.8         vs Tennessee (Sep 10, 2011)           TD Passes         3         vs Tennessee (Sep 10, 2011)           Total Plays         65         vs Tennessee (Sep 10, 2011)           Total Offense         330         vs Tennessee (Sep 10, 2011)           Yards Per Play         5.1         vs Tennessee (Sep 10, 2011)           Yards Per Play         5.1         vs Tennessee (Sep 10, 2011)           Points         45         vs Tennessee (Sep 10, 2011)           Sacks By         3         vs Tennessee (Sep 10, 2011)           First Downs         16         vs Tennessee (Sep 10, 2011)           Penalties         13         vs Liberty (Sep 03, 2011)           Penalty Yards         93         vs Boston College (Sep 17, 2011)           Turnovers         4         vs Boston College (Sep 17, 2011)           Punts         13         vs Tennessee (Sep 10, 2011)	Pass completions	10	vs Tennessee (Sep 10, 2016)
TD Passes         3         vs Tennessee (Sep 10, 2011)           Total Plays         65         vs Tennessee (Sep 10, 2011)           Total Offense         330         vs Tennessee (Sep 10, 2011)           Yards Per Play         5.1         vs Tennessee (Sep 10, 2011)           Points         45         vs Tennessee (Sep 10, 2011)           Sacks By         3         vs Tennessee (Sep 10, 2011)           First Downs         16         vs Tennessee (Sep 10, 2011)           Penalties         13         vs Liberty (Sep 03, 2011)           Penalty Yards         93         vs Boston College (Sep 17, 2011)           Turnovers         4         vs Boston College (Sep 17, 2011)           Punts         13         vs Boston College (Sep 17, 2011)           Punts 13         vs Tennessee (Sep 10, 2011)           Long Punt         53         vs Tennessee (Sep 10, 2011)           Punts inside 20         2         vs Tennessee (Sep 10, 2011)	Yards Passing	91	vs Tennessee (Sep 10, 2016)
Total Plays         65         vs Tennessee (Sep 10, 2011           Total Offense         330         vs Tennessee (Sep 10, 2011           Yards Per Play         5.1         vs Tennessee (Sep 10, 2011           Points         45         vs Tennessee (Sep 10, 2011           Sacks By         3         vs Tennessee (Sep 10, 2011           First Downs         16         vs Tennessee (Sep 10, 2011           Penalties         13         vs Liberty (Sep 03, 2011           Penalties         93         vs Boston College (Sep 17, 2011           Turnovers         4         vs Boston College (Sep 17, 2011           Interceptions By         1         vs Boston College (Sep 17, 2011           Punts         13         vs Tennessee (Sep 10, 2011           Long Punt         53         vs Tennessee (Sep 10, 2011           Long Punt         53         vs Tennessee (Sep 10, 2011           Punts inside 20         2         vs Tennessee (Sep 10, 2011	Yards Per Pass	4.8	vs Tennessee (Sep 10, 2016)
Total Offense         330         vs Tennessee (Sep 10, 2010)           Yards Per Play         5.1         vs Tennessee (Sep 10, 2010)           Points         45         vs Tennessee (Sep 10, 2010)           Sacks By         3         vs Tennessee (Sep 10, 2010)           First Downs         16         vs Tennessee (Sep 10, 2010)           Penalties         13         vs Liberty (Sep 03, 2010)           Penalty Yards         93         vs Boston College (Sep 17, 2011)           Turnovers         4         vs Boston College (Sep 17, 2011)           Interceptions By         1         vs Boston College (Sep 17, 2011)           Punts         13         vs Tennessee (Sep 10, 2011)           Punts         13         vs Boston College (Sep 17, 2011)           Punts         13         vs Tennessee (Sep 10, 2011)           Punts         13         vs Tennessee (Sep 10, 2011)           Long Punt         53         vs Tennessee (Sep 10, 2011)           Punts inside 20         2         vs Tennessee (Sep 10, 2011)	TD Passes	3	vs Tennessee (Sep 10, 2016)
Yards Per Play         5.1         vs Tennessee (Sep 10, 2011)           Points         45         vs Tennessee (Sep 10, 2011)           Sacks By         3         vs Tennessee (Sep 10, 2011)           First Downs         16         vs Tennessee (Sep 10, 2011)           Penalties         13         vs Liberty (Sep 03, 2011)           Penalty Yards         93         vs Boston College (Sep 17, 2011)           Turnovers         4         vs Liberty (Sep 03, 2011)           Interceptions By         1         vs Boston College (Sep 17, 2011)           Punts         13         vs Boston College (Sep 17, 2011)           Punts         13         vs Tennessee (Sep 10, 2011)           Punts         13         vs Boston College (Sep 17, 2011)           Punts         13         vs Tennessee (Sep 10, 2011)           Punts         153         vs Tennessee (Sep 10, 2011)           Punts inside 20         2         vs Tennessee (Sep 10, 2011)	Total Plays	65	vs Tennessee (Sep 10, 2016)
Points         45         vs Tennessee (Sep 10, 2010           Sacks By         3         vs Tennessee (Sep 10, 2010           First Downs         16         vs Tennessee (Sep 10, 2011           Penalties         13         vs Liberty (Sep 03, 2011           Penalties         93         vs Boston College (Sep 17, 2011           Turnovers         4         vs Liberty (Sep 03, 2011           Interceptions By         1         vs Boston College (Sep 17, 2011           Punts         13         vs Tennessee (Sep 10, 2011)           Long Punt         53         vs Tennessee (Sep 10, 2011)           Punts inside 20         2         vs Tennessee (Sep 10, 2011)	Total Offense	330	vs Tennessee (Sep 10, 2016)
Sacks By         3         vs Tennessee (Sep 10, 2011           First Downs         16         vs Tennessee (Sep 10, 2011           Penalties         13         vs Liberty (Sep 03, 2011           Penalty Yards         93         vs Boston College (Sep 17, 2011           Turnovers         4         vs Liberty (Sep 03, 2011           Interceptions By         1         vs Boston College (Sep 17, 2011           Punts         13         vs Boston College (Sep 10, 2011)           Punting Avg         42.5         vs Tennessee (Sep 10, 2011)           Long Punt         53         vs Tennessee (Sep 10, 2011)           Punts inside 20         2         vs Tennessee (Sep 10, 2011)	Yards Per Play	5.1	vs Tennessee (Sep 10, 2016)
First Downs         16         vs Tennessee (Sep 10, 2011           Penalties         13         vs Liberty (Sep 03, 2011           Penalty Yards         93         vs Boston College (Sep 17, 2010           Turnovers         4         vs Liberty (Sep 03, 2011           Interceptions By         1         vs Boston College (Sep 17, 2010           Punts         13         vs Boston College (Sep 10, 2011)           Punts inside 20         2         vs Tennessee (Sep 10, 2011)	Points		vs Tennessee (Sep 10, 2016)
Penalties         13         vs Liberty (Sep 03, 2011           Penalty Yards         93         vs Boston College (Sep 17, 2010           Turnovers         4         vs Liberty (Sep 03, 2011           Interceptions By         1         vs Boston College (Sep 17, 2010           Punts         13         vs Boston College (Sep 17, 2010           Punts         13         vs Boston College (Sep 17, 2010           Punting Avg         42.5         vs Tennessee (Sep 10, 2011           Long Punt         53         vs Tennessee (Sep 10, 2011           Punts inside 20         2         vs Tennessee (Sep 10, 2011	Sacks By	3	vs Tennessee (Sep 10, 2016)
Penalty Yards         93         vs Boston College (Sep 17, 2011)           Turnovers         4         vs Liberty (Sep 03, 2011)           Interceptions By         1         vs Boston College (Sep 17, 2011)           Punts         13         vs Boston College (Sep 17, 2011)           Punts         13         vs Boston College (Sep 17, 2011)           Punting Avg         42.5         vs Tennessee (Sep 10, 2011)           Long Punt         53         vs Tennessee (Sep 10, 2011)           Punts inside 20         2         vs Tennessee (Sep 10, 2011)	First Downs	16	vs Tennessee (Sep 10, 2016)
Turnovers         4         vs Liberty (Sep 03, 2011           Interceptions By         1         vs Boston College (Sep 17, 2010           Punts         13         vs Boston College (Sep 17, 2010           Punting Avg         42.5         vs Tennessee (Sep 10, 2010           Long Punt         53         vs Tennessee (Sep 10, 2010           Punts inside 20         2         vs Tennessee (Sep 10, 2010	Penalties	13	vs Liberty (Sep 03, 2016)
Interceptions By         1         vs Boston College (Sep 17, 2010           Punts         13         vs Boston College (Sep 17, 2010           Punting Avg         42.5         vs Tennessee (Sep 10, 2010           Long Punt         53         vs Tennessee (Sep 10, 2010           Punts inside 20         2         vs Tennessee (Sep 10, 2010	Penalty Yards	93	vs Boston College (Sep 17, 2016)
Punts         13         vs Boston College (Sep 17, 2010           Punting Avg         42.5         vs Tennessee (Sep 10, 2010           Long Punt         53         vs Tennessee (Sep 10, 2010           Punts inside 20         2         vs Tennessee (Sep 10, 2010)	Turnovers	4	vs Liberty (Sep 03, 2016)
Punting Avg         42.5         vs Tennessee (Sep 10, 2010           Long Punt         53         vs Tennessee (Sep 10, 2010           Punts inside 20         2         vs Tennessee (Sep 10, 2010	Interceptions By	1	vs Boston College (Sep 17, 2016)
Long Punt         53         vs Tennessee (Sep 10, 2011           Punts inside 20         2         vs Tennessee (Sep 10, 2011	Punts	13	vs Boston College (Sep 17, 2016)
Punts inside 20 2 vs Tennessee (Sep 10, 2011	Punting Avg	42.5	vs Tennessee (Sep 10, 2016)
	Long Punt	53	vs Tennessee (Sep 10, 2016)
Long Punt Return 14 vs Tennessee (Sep 10, 201	Punts inside 20	2	vs Tennessee (Sep 10, 2016)
	Long Punt Return	14	vs Tennessee (Sep 10, 2016)

#### 20-YARD PLAYS

		PLATS	
YARDS	TYPE	PLAYER(S)	OPPONENT
*69	Rush	Travon McMillian	Tennessee
47	Pass	Isaiah Ford from Jerod Evans	Boston College
37	Rush	Jerod Evans	Liberty
36	Pass	Cam Phillips from Jerod Evans	Boston College
34	KR	Greg Stroman	Tennessee
33	KR	Greg Stroman	Liberty
*30	Pass	Isaiah Ford from Jerod Evans	Boston College
30	Pass	Sam Rogers from Jerod Evans	Tennessee
29	PR	Greg Stroman	Boston College
28	KR	Greg Stroman	Liberty
28	KR	Greg Stroman	Tennessee
27	Pass	C.J. Carroll from Jerod Evans	Boston College
*26	Rush	Brenden Motley	Boston College
25	Pass	Isaiah Ford from Jerod Evans	Liberty
*23	Pass	Cam Phillips from Jerod Evans	Liberty
22	Pass	Isaiah Ford from Jerod Evans	Liberty
21	KR	Greg Stroman	Tennessee
21	KR	Greg Stroman	Boston College
20	Pass	Isaiah Ford from Jerod Evans	Liberty
*20	Pass	Bucky Hodges from Jerod Evans	Liberty

\* Touchdown Scored On Play

#### 20-YARD PLUS PLAYS BY PLAYER

PLAYER	NO.	TD	RUSH	PASS	KR	PR	IR	FR
Greg Stroman	7	0	0	0	6	1	0	0
Isaiah Ford	5	1	0	5	0	0	0	0
Cam Phillips	2	1	0	2	0	0	0	0
Brenden Motley	1	1	1	0	0	0	0	0
Bucky Hodges	1	1	0	1	0	0	0	0
Travon McMillian	1	1	1	0	0	0	0	0
Sam Rogers	1	0	0	1	0	0	0	0
C.J. Carroll	1	0	0	1	0	0	0	0
Jerod Evans	1	0	1	0	0	0	0	0
TOTAL	20	5	3	10	6	1	0	0

#### LONG PLAYS BY THE NUMBERS TD 100+ 0 0 0 90-99 0 0 0 80-89 0 70-79 0 1 60-69 1 50-59 0 0 0 40-49 1 30-39 6 20-29 12 3

LONG PLAYS BY TYPE	NO.	TD
Rushing	3	2
Passing	10	3
Punt returns	1	0
Kick returns	6	0
Interceptions	0	0
Fumble returns	0	0
Other	0	0
TOTAL	20	5

#### LONGEST PLAYS OF THE YEAR Rushina

69	ng Travon McMillian vs Tennessee	Sept. 10
<b>Rush</b> i 69	<b>ng Touchdown</b> Travon McMillian vs Tennessee	Sept. 10
<b>Passi</b> 47	<b>ng</b> Isaiah Ford from Jerod Evans vs Boston College	Sept. 17
<b>Passi</b> 30	<b>ng Touchdown</b> Isaiah Ford from Jerod Evans vs Boston College	Sept. 17
<b>Punt</b> 29	<b>Return</b> Greg Stroman vs Boston College	Sept. 17
<b>Kick</b> I 34	<b>Return</b> Greg Stroman vs Tennessee	Sept. 10
<b>Inter</b> o 15	s <b>eption Return</b> Terrell Edmunds vs Liberty	Sept. 3
<b>Fumb</b> 9	<b>le Return</b> Andrew Motuapuaka vs Boston College	Sept. 17
<b>Punt</b> 52	Mitchell Ludwig vs Liberty	Sept. 3
Field 34 34	<b>Goal</b> Joey Slye vs Liberty Joey Slye vs Liberty	Sept. 3 Sept. 3



## **42 VIRGINIA TECH FOOTBALL**

#### 2016 VIRGINIA TECH SCORING DRIVES

Qtr.	Opp.	Scoring Play	Plays-YdsTOP
1	Liberty	Phillips, C 23 Pass From Evans, J (Slye, Joey)	2-24-0:33
2	Liberty	FG Slye, Joey 34	10-54-3:27
2	Liberty	Ford, I 5 Pass From Evans, J (Slye, Joey)	9-63-2:50
2	Liberty	Hodges, B 18 Pass From Evans, J (Slye, Joey)	8-70-2:16
3	Liberty	Team Safety	-
3	Liberty	Hodges, B 20 Pass From Evans, J (Slye, Joey)	7-50-2:40
4	Liberty	FG Slye, Joey 34	17-80-6:36
1	Tennessee	Rogers, S 7 Pass From Evans, J (Slye, Joey)	8-62-3:11
1	Tennessee	McMillian, T 69 Rush (Slye, Joey)	2-77-0:47
3	Tennessee	FG Slye, Joey 26	7-42-3:16
4	Tennessee	McKenzie, S 2 Rush (Slye, Joey)	10-79-3:00
1	Boston College	McMillian, T 15 Pass From Evans, J (Slye, Joey)	8-58-2:37
1	Boston College	Ford, I 8 Pass From Evans, J (Slye, Joey)	7-55-3:21
2	Boston College	Ford, I 30 Pass From Evans, J (Slye, Joey)	1-30-0:07
3	Boston College	Cunningham, C 7 Pass From Evans, J (Slye, Joey)	6-77-2:16
3	Boston College	Rogers, S 4 Pass From Evans, J (Slye, Joey)	7-42-2:57
3	Boston College	McMillian, T 7 Rush (Slye, Joey)	6-80-2:34
4	Boston College	Motley, B 26 Rush (Slye, Joey)	10-82-4:17
	Totals		125-1025-46:45
	Average Scoring D	rive	7.4 plays-60.3 yds.

#### **VIRGINIA TECH SCORING**

18 Total Scores (4 Run, 10 Pass, 3 FG, 0 S.T., 1 Safety, 0 Defense)
5 First Quarter Scores (1 Run, 4 Pass, 0 FG, 0 S.T., 0 Safety, 0 Defense)
4 Second Quarter Scores (0 Run, 3 Pass, 1 FG, 0 S.T., 0 Safety, 0 Defense)
6 Third Quarter Scores (1 Run, 3 Pass, 1 FG, 1 S.T., 1 Safety, 0 Defense)
3 Fourth Quarter Scores (2 Run, 0 Pass, 1 FG, 0 S.T., 0 Safety, 0 Defense)
0 Overtime Scores (0 Run, 0 Pass, 0 FG, 0 S.T., 0 Safety, 0 Defense)

Most plays in a scoring drive:	17 plays - vs. Liberty (17-80-6:36 FG)
Longest scoring drive:	82 yards - vs. Boston College (10-82-4:17 TD)
Longest TOP scoring drive:	6:36 - vs. Liberty (17-80-6:36 FG)
Average TOP on offensive scoring drives:	2:45

#### **OPPONENTS**

Most plays in a scoring drive:	9 plays - vs. Tennessee (9-58-3:21 TD)
Longest scoring drive:	58 yards - vs. Tennessee (9-58-3:21 TD)
Longest TOP scoring drive:	3:21 - vs. Tennessee (9-58-3:21 TD)
Average TOP on offensive scoring drives:	1:26

#### TEAM GAME-BY-GAME VIRGINIA TECH

VIICAIN	RUSHING			REVEIVING PASSING					KICK R	ETUR	Ν	PUNT RETURN				TOT						
DATE	OPPONENT	NO.	YDS	TD	LG	NO.	YDS	TD	LG	CMP-ATT-INT	YDS	TD	LG	NO	YDS	TD	LG	NO	YDS	TD	LG	OFF
Sep 03	Liberty	48	206	0	37	25	252	4	25	25-41-0	252	4	25	2	61	0	33	5	16	0	19	458
Sep 10	vs. Tennessee	45	186	2	69	20	214	1	30	20-28-0	214	1	30	5	106	0	34	1	-2	0	0	400
Sep 17	Boston College	50	223	2	26	16	253	5	47	16-27-1	253	5	47	1	21	0	21	9	84	0	29	476
Sep 24	East Carolina																					
Oct 08	at North Carolina																					
Oct 15	at Syracuse																					
Oct 20	Miami																					
Oct 27	at Pittsburgh																					
Nov O5	at Duke																					
Nov 12	Georgia Tech																					
Nov 19	at Notre Dame																					
Nov 26	Virginia																					
Dec O3	Atantic vs. Costal																					
	Totals	143	615	4	69	61	713	10	47	61-96-1	713	10	47	8	188	0	34	15	98	0	29	1328
	Opponent	109	373	4	40	28	241	3	38	28-75-5	241	3	38	2	46	0	31	3	14	0	14	614

GAMES: 3 AVG/RUSH: 4.3 AVG/CATCH: 11.7 PASS EFFIC: 158.22 KR AVG: 23.5 PR AVG: 6.5 ALL PURPOSE AVG/GAME: 544.0 TOTAL OFFENSE AVG/GM: 442.7

**44 VIRGINIA TECH FOOTBALL** 

				TACKLES		SACKS	FUN	ABLE	PA	SS DEFEN	SE	BLKD	PA	T ATTEMP	PTS		
DATE	OPPONENT	SOLO	AST	TOTAL	TFL-YDS	NO-YDS	FF	FR-YDS	INT-YDS	QBH	BRK	KICK	KICK	RUN	RCV	SAF	PTS
Sep 03	Liberty	28	26	54	2.0-7	1.0-6	0	1-0	3-15	5	5	0	4-4	0	0	1	36
Sep 10	vs. Tennessee	33	36	69	7.0-29	2.0-10	0	0-0	1-3	0	3	0	3-3	0	0	0	24
Sep 17	Boston College	17	40	57	8.0-18	0.0-0	1	1-9	1-0	8	6	0	7-7	0	0	0	49
Sep 24	East Carolina																
Oct 08	at North Carolina																
Oct 15	at Syracuse																
Oct 20	Miami																
Oct 27	at Pittsburgh																
Nov O5	at Duke																
Nov 12	Georgia Tech																
Nov 19	at Notre Dame																
Nov 26	Virginia																
Dec O3	Atantic vs. Costal																
	Totals	78	102	180	17.0-54	3.0-16	1	2-9	5-18	13	14	0	14-14	0	0	1	109
	Opponent	130	138	268	16.0-61	5.0-36	5	9-71	1-19	14	6	0	8-7	0	0	0	58

						PUNTING					FIEL	D GOALS				KICKOFFS		
DATE	OPPONENT	NO	YDS	AVG	LG	BLKD	TB	FC	50+	120	ATT-MADE	LG	BLKD	NO	YDS	AVG	TB	OB
Sep 03	Liberty	5	195	39.0	52	0	0	2	1	1	3-2	34	0	7	455	65.0	7	0
Sep 10	vs. Tennessee	5	172	34.4	43	0	0	2	0	1	2-1	26	0	5	325	65.0	5	0
Sep 17	Boston College	6	220	36.7	45	0	0	4	0	4	0-0	0	0	8	534	66.8	6	0
Sep 24	East Carolina																	
Oct 08	at North Carolina																	
Oct 15	at Syracuse																	
Oct 20	Miami																	
Oct 27	at Pittsburgh																	
Nov O5	at Duke																	
Nov 12	Georgia Tech																	
Nov 19	at Notre Dame																	
Nov 26	Virginia																	
Dec 03	Atantic vs. Costal																	
	Totals	16	587	36.7	52	0	0	8	1	6	5-3	34	0	20	1314	65.7	18	0
	Opponent	27	1112	41.2	53	0	2	5	3	3	2-1	34	0	13	842	64.8	4	1

#### TEAM GAME-BY-GAME OPPONENTS

			RUSHI	NG			REVEN	VING		PAS	SING				KICK R	ETUR	Ν		PUNT F	ETURN		TOT
DATE	OPPONENT	NO.	YDS	TD	LG	NO.	YDS	TD	LG	<b>CMP-ATT-INT</b>	YDS	TD	LG	NO	YDS	TD	LG	NO	YDS	TD	LG	OFF
Sep 03	Liberty	35	90	1	12	9	70	0	15	9-27-3	70	0	15	0	0	0	0	1	-2	0	0	160
Sep 10	vs. Tennessee	46	239	3	40	10	91	3	38	10-19-1	91	3	38	0	0	0	0	2	16	0	14	330
Sep 17	Boston College	28	44	0	9	9	80	0	22	9-29-1	80	0	22	2	46	0	31	0	0	0	0	124
Sep 24	East Carolina																					
Oct 08	at North Carolina																					
Oct 15	at Syracuse																					
Oct 20	Miami																					
Oct 27	at Pittsburgh																					
Nov O5	at Duke																					
Nov 12	Georgia Tech																					
Nov 19	at Notre Dame																					
Nov 26	Virginia																					
Dec O3	Atantic vs. Costal																					
	Opponent totals	109	373	4	40	28	241	3	38	28-75-5	241	3	38	2	46	0	31	3	14	0	14	614
	Virginia Tech	143	615	4	69	61	713	10	47	61-96-1	713	10	47	8	188	0	34	15	98	0	29	1328

GAMES: 3

AVG/RUSH: 3.4 AVG/CATCH: 8.6 PASS EFFIC: 64.19 KR AVG: 23.0 PR AVG: 4.7 ALL PURPOSE AVG/GAME: 231.0 TOTAL OFFENSE AVG/GM: 204.7

				ACKLES		SACKS	FUN	IBLE	PA	SS DEFEN	SE	BLKD	PA	T ATTEMP	TS		
DATE	OPPONENT	SOLO	AST	TOTAL	TFL-YDS	NO-YDS	FF	FR-YDS	INT-YDS	QBH	BRK	KICK	KICK	RUN	RCV	SAF	PTS
Sep 03	Liberty	48	44	92	3.0-15	1.0-11	3	4-71	0-0	10	3	0	2-1	0	0	0	13
Sep 10	vs. Tennessee	50	30	80	8.0-25	3.0-15	2	5-0	0-0	2	2	0	6-6	0	0	0	45
Sep 17	Boston College	33	62	95	5.0-21	1.0-10	0	0-0	1-19	2	1	0	0-0	0	0	0	0
Sep 24	East Carolina																
Oct 08	at North Carolina																
Oct 15	at Syracuse																
Oct 20	Miami																
Oct 27	at Pittsburgh																
Nov O5	at Duke																
Nov 12	Georgia Tech																
Nov 19	at Notre Dame																
Nov 26	Virginia																
Dec 03	Atantic vs. Costal																
	Opponent totals	130	138	268	16.0-61	5.0-36	5	9-71	1-19	14	6	0	8-7	0	0	0	58
	Virginia Tech	78	102	180	17.0-54	3.0-16	1	2-9	5-18	13	14	0	14-14	0	0	1	109

						PUNTING					FIEL	D GOALS				KICKOFFS		
DATE	OPPONENT	NO	YDS	AVG	LG	BLKD	TB	FC	50+	120	ATT-MADE	LG	BLKD	NO	YDS	AVG	TB	OB
Sep 03	Liberty	8	320	40.0	52	0	0	1	1	1	0-0	0	0	4	263	65.8	1	1
Sep 10	vs. Tennessee	6	255	42.5	53	0	1	3	1	2	2-1	34	0	8	516	64.5	3	0
	Boston College	13	537	41.3	51	0	1	1	1	0	0-0	0	0	1	63	63.0	0	0
Sep 24	East Carolina																	
Oct 08	at North Carolina																	
Oct 15	at Syracuse																	
Oct 20	Miami																	
Oct 27	at Pittsburgh																	
Nov O5	at Duke																	
Nov 12	Georgia Tech																	
Nov 19	at Notre Dame																	
Nov 26	Virginia																	
Dec O3	Atantic vs. Costal																	
	Opponent totals	27	1112	41.2	53	0	2	5	3	3	2-1	34	0	13	842	64.8	4	1
	Virginia Tech	16	587	36.7	52	0	0	8	1	6	5-3	34	0	20	1314	65.7	18	0

#### **OFFENSE GAME-BY-GAME**

RUSHING	NO-YDS/TD	LIBERTY	TENN.	BC	ECU	UNC	SYRACUSE	MIAMI	PITT	DUKE	GT	ND	VA	ACC CHAMP
McMillian, T RB	39-202/2	13-39/0	14-127/1	12-36/1										
Evans, J QB	30-112/0	5-46/0	16-18/0	9-48/0										
Williams, M RB	15-81/0	DNP	DNP	15-81/0										
Rogers, S RB	14-58/0	7-23/0	4-20/0	3-15/0										
Motley, B QB	3-42/1	1-5/0	DNP	2-37/1										
McKenzie, S RB	11-40/1	4-22/0	5-21/1	23/0										
McClease, D RB	8-27/0	8-27/0	DNP	DNP										
Hodges, B TE	5-26/0	1-4/0	4-22/0	-										
Carroll, C.J. WR	3-23/0	2-24/0	11/0	-										
Phillips, C WR	5-14/0	5-14/0	-	-										
Reid, D.J. RB	3-11/0	-	-	3-11/0										
Murphy, H WR	1-3/0	1-3/0	DNP	-										
Click, J QB	2-1/0	DNP	DNP	2-1/0										
TEAM	425/0	11/0	121/0	23/0										

RECEIVING	NO-YDS/TD	LIBERTY	TENN.	BC	ECU	UNC	SYRACUSE	MIAMI	PITT	DUKE	GT	ND	VA	ACC CHAMP
Ford, I WR	20-259/3	11-117/1	5-51/0	4-91/2										
Phillips, C WR	14-183/1	5-53/1	7-77/0	2-53/0										
Hodges, B TE	10-103/2	3-42/2	3-13/0	4-48/0										
Rogers, S RB	4-51/2	-	3-47/1	1-4/1										
Carroll, C.J. WR	4-48/0	2-9/0	-	2-39/0										
McKenzie, S RB	3-28/0	2-11/0	1-17/0	-										
McMillian, T RB	3-14/1	-	1-3/0	2-11/1										
Murphy, H WR	1-12/0	1-12/0	DNP	-										
Wilson, D WR	1-8/0	1-8/0	-	-										
Cunningham, C TE	1-7/1	-	-	1-7/1										

PASSING										
#4 EVANS, J	ATT	COMP	INT	PCT	YARDS	TD	LONG	SACK	YDS	EFFIC
Liberty	32	20	0	62.5	221	4	25	1	11	161.8
Tennessee	28	20	0	71.4	208	1	30	3	15	145.6
Boston College	23	16	1	69.6	253	5	47	1	10	225.0
TOTALS	83	56	1	67.5	682	10	47	5	36	173.8
			·						·	~
#9 MOTLEY, B	ATT	COMP	INT	PCT	YARDS	TD	LONG	SACK	YDS	EFFIC
Liberty	9	5	0	55.6	31	0	12	0	0	84.5
Boston College	3	0	0	0.0	0	0	0	0	0	0.0
TOTALS	12	5	0	41.7	31	0	12	0	0	63.4
		•	·	·	•			•	·	·
#11 CLICK, J	ATT	COMP	INT	PCT	YARDS	TD	LONG	SACK	YDS	EFFIC
Boston College	1	0	0	0.0	0	0	0	0	0	0.0
TOTALS	1	0	0	0.0	0	0	0	0	0	0.0



#### DEFENSE GAME-BY-GAME

Motuapuaka, A LB     13       Clark, C DB     11       Edmunds, Te     7       Ekanem, K DE     7       Edmunds, Tr LB     4       Reynolds, M     4       Baron, W DT     4       Facyson, B CB     7       Mihota, V DL     2       Williams, N DT     4       Alexander, A CB     3       Hill, T DE     1	UA-A 13-16	TOT	LIBERTY	TENN.	0.0										
Clark, C DB     1'       Edmunds, Te     7       Edmunds, Tr LB     4       Reynolds, M     4       Baron, W DT     4       Facyson, B CB     7       Mihota, V DL     2       Williams, N DT     4       Alexander, A CB     3       Hill, T DE     1					BC	ECU	UNC	SYRACUSE	MIAMI	PITT	DUKE	GT	ND	VA	ACC CHAMP
Edmunds, Te         7           Ekanem, K DE         7           Edmunds, Tr LB         4           Reynolds, M         4           Baron, W DT         4           Facyson, B CB         7           Mihota, V DL         2           Williams, N DT         4           Alexander, A CB         3           Hill, T DE         1		29	2-5	9-6	2-5										
Ekanem, K DE         7           Edmunds, Tr LB         4           Reynolds, M         4           Baron, W DT         4           Facyson, B CB         7           Mihota, V DL         2           Williams, N DT         4           Alexander, A CB         3           Hill, T DE         1	11-9	20	4-3	6-3	1-3										
Edmunds, Tr LB         4           Reynolds, M         4           Baron, W DT         4           Facyson, B CB         7           Mihota, V DL         2           Williams, N DT         4           Alexander, A CB         3           Hill, T DE         1	7-9	16	3-2	3-4	1-3										
Reynolds, M         4           Baron, W DT         4           Facyson, B CB         7           Mihota, V DL         2           Williams, N DT         4           Alexander, A CB         3           Hill, T DE         1	7-5	12	3-1	3-2	1-2										
Baron, W DT 4 Facyson, B CB 7 Mihota, V DL 22 Williams, N DT 4 Alexander, A CB 3 Hill, T DE 1	4-8	12	3-0	0-2	1-6										
Facyson, B CB7Mihota, V DL2Williams, N DT4Alexander, A CB3Hill, T DE1	4-6	10	1-2	1-2	2-2										
Mihota, V DL2Williams, N DT4Alexander, A CB3Hill, T DE1	4-6	10	1-4	1-2	2-0										ļ
Williams, N DT4Alexander, A CB3Hill, T DE1	7-2	9	3-0	1-1	3-1										<u> </u>
Alexander, A CB 3 Hill, T DE 1	2-5	7	1-3	1-0	0-2										Ĺ
Hill, T DE 1	4-3	7	2-1	2-2	-										
	3-3	6	DNP	1-1	2-2										Ĺ
Stroman, G DB 2	1-5	6	0-2	1-1	0-2										
	2-2	4	2-0	-	0-2										
	2-2	4	-	2-1	0-1										
	0-4	4	-	0-1	0-3										
Beckett, T CB 1	1-3	4	-	0-1	1-2										
Huelskamp, S LB 1	1-3	4	1-1	0-2	-										
Shegog, A LB 1	1-2	3	1-0	0-2	-										
Greene, D 2	2-1	3	-	2-0	0-1										
Taylor, J DE O	0-2	2	0-1	0-1	DNP										
	1-1	2	-	-	1-1										
	0-2	2	-	0-1	0-1										
	0-1	1	-	DNP	0-1										
	1-0	1	1-0	DNP	DNP										
	0-1	1	0-1	-	-										
,				0.1											
	0-1	1	-	0-1	-										1

SACKS	UA-A	TOT	LIBERTY	TENN.	BC	ECU	UNC	SYRACUSE	MIAMI	PITT	DUKE	GT	ND	VA	ACC CHAMP
Ekanem, K DE	2-1	2.5	1.0-6	1.5-9	-										
Williams, N DT	0-1	0.5	-	0.5-1	-										

#### **DEFENSE GAME-BY-GAME**

TACKLES FOR LOSS	UA-A	TOT	LIBERTY	TENN.	BC	ECU	UNC	SYRACUSE	MIAMI	PITT	DUKE	GT	ND	VA	ACC CHAMP
Edmunds, Tr LB	2-4	4.0	1.0-1	0.5-2	2.5-5	DNP	1.0-16	0.5-4	1.0-1	-	2.0-7	2.5-9	2.0-3	1.0-2	1.5-7
Ekanem, K DE	2-3	3.5	1.0-6	1.5-9	1.0-1	-	2.5-5	2.0-8	-	-	2.5-8	-	-	1.0-7	DNP
Baron, W DT	1-1	1.5	-	0.5-3	1.0-3										
Settle, T DT	1-1	1.5	-	1.5-4	-										
Reynolds, M	1-1	1.5	-	1.0-4	0.5-2										
Facyson, B CB	1-0	1.0	-	-	1.0-2										
Motuapuaka, A LB	1-0	1.0	-	1.0-5	-										
Hill, T DE	0-1	0.5	-	-	0.5-2										
Mihota, V DL	0-1	0.5	-	-	0.5-1										
Walker, R DT	0-1	0.5	-	-	0.5-2										
Williams, N DT	0-1	0.5	-	0.5-1	-										
Taylor, J DE	0-1	0.5	-	0.5-1	DNP										
Alexander, A CB	0-1	0.5	DNP	-	0.5-0										

#### **RETURNS GAME-BY-GAME**

		MAINE												
PUNT RETURNS	NO-YDS	LIBERTY	TENN.	BC	ECU	UNC	SYRACUSE	MIAMI	PITT	DUKE	GT	ND	VA	ACC CHAMP
Stroman, G	10-72	3-22	-	7-50										
Carroll, C.J.	3-36	1-2	-	2-34										
TEAM	12	-	12	-										
Williams, C	18	18	-	-										

KICK RETURNS	NO-YDS	LIBERTY	TENN.	BC	ECU	UNC	SYRACUSE	MIAMI	PITT	DUKE	GT	ND	VA	ACC CHAMP
Stroman, G	8-188	2-61	5-106	1-21										

INT. RETURNS	NO-YDS	LIBERTY	TENN.	BC	ECU	UNC	SYRACUSE	MIAMI	PITT	DUKE	GT	ND	VA	ACC CHAMP
Stroman, G	2-0	2-0	-	-										
Alexander, A	1-0	DNP	-	1-0										
Edmunds, Te	1-15	1-15	-	-										
Reynolds, M	1-3	-	1-3	-										

<b>FUMBLE RETURNS</b>	NO-YDS	LIBERTY	TENN.	BC	ECU	UNC	SYRACUSE	MIAMI	PITT	DUKE	GT	ND	VA	ACC CHAMP
Motuapuaka, A	1-9	-	-	1-9										



	MES PLAYE	GP/GS	LIBERTY	TENN.	BC	ECU	UNC	SYRACUSE	MIAMI	PITT	DUKE	GT	ND	VA	ACC CHAMP
36	Alexander, A	2/-		XXX	XXX										
60	Baron, W	3/3	START	START	START										
4	Beckett, T	3/-	XXX	XXX	XXX										
5	Bradshaw, J	3/-	XXX	XXX	XXX										
2	Burke, X	3/-	XXX	XXX	XXX										
H	Bynum, W	3/-	XXX	XXX	XXX										
6	Carroll, C.J.	3/-	XXX	XXX	XXX										
1	Chung, K	2/2		START	START										
9	Clark, C	3/3	START	START	START										
Q	Click, J	1/-		UTAIL	XXX										
<u>v</u> 2	Conte, A	3/3	START	START	START										
2 5		3/-	XXX	XXX	XXX										
_	Cunningham, C	3/-													
3	Deablo, D		XXX	XXX	XXX										
3	Dooley, S	2/-	XXX		XXX										
3	Durkin, C	2/-	XXX		XXX										
2	Edmunds, Te	3/3	START	START	START										
3	Edmunds, Tr	3/3	START	START	START										
D	Ekanem, K	3/3	START	START	START										
_	Evans, J	3/3	START	START	START										
	Facyson, B	3/3	START	START	START										
	Floyd, R	3/-	XXX	XXX	XXX										
	Ford, I	3/3	START	START	START										
	Gaines, H	1/-			XXX										
'	Galante, J	3/-	XXX	XXX	XXX										
	Gallo, E	2/1	START		XXX										
	Greene, D	3/-	XXX	XXX	XXX										
	Hill, T	3/-	XXX	XXX	XXX										
	Hodges, B	3/3	START	START	START										
i	Huelskamp, S	3/-	XXX	XXX	XXX			-							
	Kumah, E	2/-	XXX		XXX										
_	Ludwig, M	3/-	XXX	 XXX	XXX										
_	McClease, D	1/-	XXX					-							
}				 VVV											
}	McKenzie, S	3/-	XXX	XXX	XXX										
	McLaughlin, J	3/3	START	START	START										
ł	McMillian, T	3/2	XXX	START	START										
	Mihota, V	3/3	START	START	START										
<u>;</u>	Mitchell, B	1/-			XXX										
)	Moss, J	1/-	XXX												
	Motley, B	2/-	XXX		XXX										
ļ	Motuapuaka, A	3/3	START	START	START										
2	Murphy, H	2/-	XXX		XXX										
)	Newsome, D	3/-	XXX	XXX	XXX										
1	Nijman, Y	3/3	START	START	START										
	Payne, S	2/-	XXX		XXX										
	Peoples, S	3/1	START	XXX	XXX										
	Pettit, C	3/2	START	START	XXX										
	Pfaff, B	3/-	XXX	XXX	XXX										1
	Phillips, C	3/3	START	START	START										
	Plantin, D	1/-		1	XXX										
	Quillen, J	2/-	 XXX		XXX										
-		3/-		 XXX	XXX										
	Reid, D.J.	3/-	XXX		START										
	Reynolds, M		START	START											
	Rogers, S	3/3	START	START	START										
	Settle, T	3/-	XXX	XXX	XXX										
	Shegog, A	3/-	XXX	XXX	XXX										
	Slye, Joey	3/-	XXX	XXX	XXX										
	Smith, T	3/-	XXX	XXX	XXX										
	Sobczak, S	2/-	XXX		XXX										
_	Stroman, G	3/3	START	START	START										
	Taylor, C	3/-	XXX	XXX	XXX										
	Taylor, J	2/-	XXX	XXX											
	Teller, W	3/1	XXX	XXX	START										
	Walker, R	3/-	XXX	XXX	XXX										
	Williams, C	3/-	XXX	XXX	XXX										
	Williams, C Williams, M	1/-			XXX										
			 STADT	 974DT											
}	Williams, N	3/3	START	START	START										
	Wilson, D	3/-	XXX	XXX	XXX										

#### BY-QUARTER STATISTIC 3RD-DOWN CONVERSIONS

DATE	OPPONENT	Ĭ	SCORE	OVE	RALL	1ST	QTR	2ND	QTR	3RD	QTR	4TH	QTR	OT	QTR
Sep 03	Liberty	W	36-13	10-20	50.0%	1-3	33.3%	3-7	42.9%	2-4	50.0%	4-6	66.7%		
Sep 10	vs. Tennessee	L	24-45		46.2%		80.0%	0-3	0.0%		0.0%		100.0%		
Sep 17	Boston College	W	49-0	7-14	50.0%	2-4	50.0%	0-3	0.0%	1-2	50.0%	4-5	80.0%		
Sep 24	East Carolina														
Oct 08	at North Carolina														
Oct 15	at Syracuse														
	Miami														
	at Pittsburgh														
Nov O5	at Duke														
	Georgia Tech														
	at Notre Dame														
Nov 26	Virginia														
Dec 03	Atantic vs. Costal														
	Virginia Tech			23-47	<b>48.9</b> %	7-12	<b>58.3</b> %	3-13	<b>23.1%</b>	3-9	33.3%	10-13	76.9%	0-0	0.0%
	Opponents			9-45	20.0%	1-11	9.1%	3-12	25.0%	4-15	<b>26.7</b> %	1-7	14.3%	0-0	0.0%

#### **4TH-DOWN CONVERSIONS**

DATE	OPPONENT	Ī	SCORE	OVE	RALL	1ST	QTR	2ND	QTR	3RD	QTR	4TH	QTR	OT	QTR
Sep 03	Liberty	W	36-13	1-1	100.0%	0-0	0.0%	1-1	100.0%	0-0	0.0%	0-0	0.0%		
Sep 10	vs. Tennessee	L	24-45	0-0	0.0%	0-0	0.0%	0-0	0.0%	0-0	0.0%		0.0%		
Sep 17	Boston College	W	49-0	1-1	100.0%	0-0	0.0%	0-0	0.0%	1-1	100.0%	0-0	0.0%		
Sep 24	East Carolina														
	at North Carolina														
	at Syracuse														
	Miami														
	at Pittsburgh														
	at Duke														
Nov 12	Georgia Tech														
	at Notre Dame														
	Virginia														
Dec 03	Atantic vs. Costal														
	Virginia Tech			2-2	1 <b>00.0</b> %	0-0	0.0%	1-1	100.0%	1-1	100.0%	0-0	0.0%	0-0	0.0%
	Opponents			1-2	<b>50.0</b> %	1-2	<b>50.0</b> %	0-0	0.0%	0-0	0.0%	0-0	0.0%	0-0	0.0%

#### TIME OF POSSESSION

DATE	OPPONENT		SCORE	OVERALL	1ST QTR	2ND QTR	3RD QTR	4TH QTR	OT QTR
Sep 03	Liberty	W	36-13	33:42	5:50	9:10	7:19	11:23	
Sep 10	vs. Tennessee	L	24-45	31:44	10:53	7:32	6:01	7:18	
Sep 17	Boston College	W	49-0	35:15	8:27	7:46	7:58	11:04	
Sep 24	East Carolina								
Oct 08	at North Carolina								
Oct 15	at Syracuse								
Oct 20	Miami								
Oct 27	at Pittsburgh								
Nov O5	at Duke								
Nov 12	Georgia Tech								
Nov 19	at Notre Dame								
	Virginia								
Dec O3	Atantic vs. Costal								
	Virginia Tooh	Total		100:41	25:10	24:28	21:18	29:45	0:00
	Virginia Tech Av			33:33	8:23	8:09	7:06	9:55	0:00
	Onnonanta	Total		79:19	19:50	20:32	23:42	15:15	0:00
	Opponents	Avg.		26:26	6:36	6:50	7:54	5:05	0:00

#### Virginia Tech - 2016-17 Football Ranking Summary thru games 09/17/2016

Statistic	National Rank	Conference Rank	Value	National Leader	Value	Conference Leader	Value
3rd Down Conversion Pct (128 ranked)	25	5	0.489	Toledo	0.596	North Carolina St.	0.568
3rd Down Conversion Pct Defense (128 ranked)	7	2	0.200	Michigan	0.105	Clemson	0.178
4th Down Conversion Pct (113 ranked)	1	1	1.000	22 teams tied	1.000	Virginia Tech Pittsburgh	1.000 1.000
4th Down Conversion Pct Defense (117 ranked)	51	7	0.500	16 teams tied	0.000	Duke	0.000
Blocked Kicks (11 ranked)				Michigan Texas	3 3	Georgia Tech Miami (FL)	2 2
Blocked Kicks Allowed (123 ranked)	1	1	0	87 teams tied	0	9 teams tied	0
Blocked Punts (4 ranked)				Tulsa Texas Miami (FL)	2 2 2	Miami (FL)	2
Blocked Punts Allowed (128 ranked)	1	1	0	107 teams tied	0	13 teams tied	0
Completion Percentage (128 ranked)	33	5	0.635	East Carolina	0.791	North Carolina St.	0.755
Defensive TDs (5 ranked)				Ohio St. Alabama	4 4		
Fewest Penalties (128 ranked)	61	4	19	Purdue	4	Georgia Tech	8
Fewest Penalties Per Game (128 ranked)	56	4	6.33	Purdue	2.00	Georgia Tech	2.67
Fewest Penalty Yards (128 ranked)	84	8	189	Purdue	41	Georgia Tech	93
Fewest Penalty Yards Per Game (128 ranked)	78	8	63.00	Purdue	20.50	Georgia Tech	31.00
First Downs Defense (128 ranked)	6	1	33	Air Force	22	Virginia Tech	33
First Downs Offense (128 ranked)		6	70	Texas Tech	100	Louisville	92
Fumbles Lost (128 ranked)	128		9	20 teams tied	0	Miami (FL) Florida St.	1
Fumbles Recovered (79 ranked)	42	6	2	Washington	7	Pittsburgh	6
Kickoff Return Defense (128 ranked)	100	14	23.00	Ga. Southern	9.00	Clemson	13.25
Kickoff Returns (128 ranked)	43	7	23.50	Air Force	47.33	Pittsburgh	35.29
Net Punting (128 ranked)	86	10	35.81	Utah	48.21	North Carolina St.	46.50
Passes Had Intercepted (128 ranked)	11	2	1	10 teams tied	0	North Carolina	0
Passes Intercepted (93 ranked)	10	2	5	Ohio St. Cincinnati SMU	9 9 9	Clemson	6
Passing Offense (128 ranked)	59	9	239.7	Texas Tech	547.7	Syracuse	360.0
Passing Yards Allowed (128 ranked)		1	80.3	Virginia Tech	80.3	Virginia Tech	80.3
Passing Yards per Completion (128 ranked)		10	11.79	Air Force	29.78	Georgia Tech	20.05
Punt Return Defense (128 ranked)	52		4.67	South Ala.	-7.33	North Carolina St.	0.00
Punt Returns (128 ranked)		11	6.53	Southern California	40.25	Florida St.	28.00
Red Zone Defense (105 ranked)	105		1.000	Michigan	0.333	Georgia Tech	0.500
Red Zone Offense (127 ranked)	31	3	0.929	23 teams tied	1.000	Florida St.	1.000
Rushing Defense (128 ranked)	48	10	124.3	Houston	38.3	Miami (FL)	65.0
Rushing Offense (128 ranked)	48		205.0	Air Force	432.5	Louisville	333.3
Sacks Allowed (128 ranked)	49		1.67	5 teams tied	0.00	5 teams tied	0.67
Scoring Defense (128 ranked)	39	6	19.3	Florida	4.7	Miami (FL)	7.7
Scoring Offense (128 ranked)	45	6	36.3	Louisville	65.0	Louisville	65.0
Tackles for Loss Allowed (128 ranked)	51	6	5.33	Ohio St. Louisville	1.33 1.33	Louisville	1.33
Team Passing Efficiency (128 ranked)	28	5	158.75	Washington	213.07	Louisville	183.36
Team Passing Efficiency Defense (128 ranked)	3	1	64.19	Baylor	58.60	Virginia Tech	64.19
Team Sacks (125 ranked)	105	14	1.00	Florida	5.33	Duke	4.67
Team Tackles for Loss (128 ranked)	76	11	5.7	Miami (FL)	13.3	Miami (FL)	13.3
Time of Possession (128 ranked)	23	3	33:33	Air Force	39:51	Florida St.	34:59
Total Defense (128 ranked)	2	1	204.7	Florida	129.7	Virginia Tech	204.7
Total Offense (128 ranked)	49	7	444.7	Louisville	679.3	Louisville	679.3
Turnover Margin (127 ranked)	98	11	-1.00	Ohio St.	3.00	Florida St.	1.67
Turnovers Gained (120 ranked)	14	4	7	Ohio St.	11	Pittsburgh	8
				Cincinnati	11	Florida St. Clemson	8 8
Turnovers Lost (128 ranked)	123	13	10	Maryland Western Mich.	0	North Carolina	2
				Army West Point	0		

#HARD SMART TOUGH /

Statistic	Player	National Rank	Conference Rank		National Leader	Value	Conference Leader	Value
All Purpose (200 ranked)	Greg Stroman Isaiah Ford	164 168	18 19	86.67 86.33	Christian McCaffrey, Stanford	235.00	Quadree Henderson, Pittsburgh	192.00
Blocked Kicks (1 ranked)					4 players tied	2		
Combined Kick Returns (197 ranked)	Greg Stroman	13	4	260	Charles Nelson, Oregon	392	Sean Riley, Syracuse	314
Completion Percentage (113 ranked)	Jerod Evans	14	3	0.675	Philip Nelson, East Carolina	0.789	Ryan Finley, North Carolina St.	0.763
Completions Per Game (99 ranked)	Jerod Evans	41	8	18.67	Luke Falk, Washington St.	39.00	Eric Dungey, Syracuse	30.33
Field Goal Percentage (99 ranked)	Joey Slye	78	6	0.600	18 players tied	1.000	Ricky Aguayo, Florida St.	0.900
Field Goals Per Game (102 ranked)	Joey Slye	54	4	1.00	Louie Zervos, Ohio	4.33	Ricky Aguayo, Florida St.	3.00
Forced Fumbles (46 ranked)	Chuck Clark	46	7	0.33	4 players tied	1.00	Ejuan Price, Pittsburgh	1.00
Fumbles Recovered (16 ranked)	Tremaine Edmunds Andrew Motuapuaka	16 16	2 2	1	Micah Abernathy, Tennessee	3	Mike Caprara, Pittsburgh	2
Interceptions Per Game (66 ranked)	Greg Stroman Terrell Edmunds Mook Reynolds	8 66 66	1 5 5	0.7 0.3 0.3	7 players tied	1.0	4 players tied	0.7
Kickoff Return TDs (1 ranked)					9 players tied	1	Quadree Henderson, Pittsburgh T.J. Logan, North Carolina	1 1
Kickoff Returns (106 ranked)	Greg Stroman	43	6	23.5	Quadree Henderson, Pittsburgh	40.8	Quadree Henderson, Pittsburgh	40.8
Passes Defended (40 ranked)	Brandon Facyson	10	2	1.7	Aarion Penton, Missouri	2.7	Breon Borders, Duke	2.3
Passing Efficiency (113 ranked)	Jerod Evans	11	3	174.4	Jake Browning, Washington	206.9	Lamar Jackson, Louisville	181.8
Passing TDs (65 ranked)	Jerod Evans	8	1	10	Patrick Mahomes, Texas Tech	14	Jerod Evans, Virginia Tech	10
Passing Yards (130 ranked)	Jerod Evans	47	10	688	Patrick Mahomes, Texas Tech	1,493	Eric Dungey, Syracuse	960
Passing Yards Per Game (129 ranked)	Jerod Evans	52	10	229.3	Patrick Mahomes, Texas Tech	497.7	Eric Dungey, Syracuse	320.0
Passing Yards per Completion (113 ranked)	Jerod Evans	59	5	12.29	Logan Woodside, Toledo	18.41	Lamar Jackson, Louisville	18.26
Points Responsible For (144 ranked)	Jerod Evans	14	2	60	Lamar Jackson, Louisville Patrick Mahomes, Texas Tech	108 108	Lamar Jackson, Louisville	108
Points Responsible For Per Game (162 ranked)	Jerod Evans	15	2	20.0	Lamar Jackson, Louisville Patrick Mahomes, Texas Tech	36.0 36.0	Lamar Jackson, Louisville	36.0
Punt Return TDs (1 ranked)					26 players tied	1	Jesus Wilson, Florida St. Jaire Alexander, Louisville Braxton Berrios, Miami (FL)	1 1 1
Punt Returns (84 ranked)	Greg Stroman	48	8	7.2	Kavontae Turpin, TCU	28.8	Ray-Ray McCloud, Clemson	25.3
Punting (97 ranked)	Mitchell Ludwig	95	9	36.7	Mitch Wishnowsky, Utah	52.6	Logan Tyler, Florida St.	45.5
Receiving TDs (57 ranked)	Isaiah Ford Bucky Hodges Sam Rogers	24 57 57	1 7 7	3 2 2	5 players tied	5	6 players tied	3
Receiving Yards (200 ranked)	Isaiah Ford Cam Phillips	30 108	3 12	259 183	Chad Hansen, California	536	Amba Etta-Tawo, Syracuse	436
Receiving Yards Per Game (198 ranked)	Isaiah Ford Cam Phillips	37 112	3 12	86.3 61.0	Chad Hansen, California	178.7	Amba Etta-Tawo, Syracuse	145.3
Receptions Per Game (184 ranked)	Isaiah Ford Cam Phillips Bucky Hodges	15 81 184	3 9 24	6.7 4.7 3.3	Chad Hansen, California Zay Jones, East Carolina	13.0 13.0	Ervin Philips, Syracuse	10.0
Rush Yards Per Carry (171 ranked)	Travon McMillian Jerod Evans	66 139	8 13	5.18 3.73	Lamar Jackson, Louisville	9.47	Lamar Jackson, Louisville	9.47
Rushing TDs (43 ranked)					Lamar Jackson, Louisville	10	Lamar Jackson, Louisville	10
Rushing Yards (200 ranked)	Travon McMillian	84	10	202	Donnel Pumphrey, San Diego St.	599	Lamar Jackson, Louisville	464
Rushing Yards Per Game (200 ranked)	Travon McMillian	85	10	67.3	Donnel Pumphrey, San Diego St.	199.7	Lamar Jackson, Louisville	154.7
Sacks (67 ranked)	Ken Ekanem	44	8	0.83	Steven Taylor, Houston	1.83	Duke Ejiofor, Wake Forest Ejuan Price, Pittsburgh Demarcus Walker, Florida St.	1.50 1.50 1.50
Scoring (154 ranked)	Joey Slye Isaiah Ford Travon McMillian	134 154 154	16 17 17	7.7 6.0 6.0	Kalen Ballage, Arizona St.	20.7	Lamar Jackson, Louisville	20.0
Solo Tackles (73 ranked)					Nate Holley, Kent St.	9.0	Joe Giles-Harris, Duke Micah Kiser, Virginia Ryan Lewis, Pittsburgh	6.0 6.0 6.0
Tackles For Loss (91 ranked)	Tremaine Edmunds	57	12	1.3	Jabrill Peppers, Michigan	3.2	Ejuan Price, Pittsburgh	2.5
Total Interceptions (48 ranked)	Greg Stroman Adonis Alexander Terrell Edmunds	7 48 48	1 5 5	2 1 1	6 players tied	3	4 players tied	2
	Mook Reynolds	48	5	1				<u> </u>
Total Offense (200 ranked)	Jerod Evans	41	6	266.7	Patrick Mahomes, Texas Tech	543.7	Lamar Jackson, Louisville	459.0
Total Tackles (137 ranked)	Andrew Motuapuaka	28	2	9.7	Rodney Butler, New Mexico St.	17.0	Micah Kiser, Virginia	11.3
Yards per Pass Attempt (113 ranked)	Jerod Evans	35	5	8.29	Logan Woodside, Toledo	11.45	Lamar Jackson, Louisville	11.13



# 52 VIRGINIA TECH FOOTBALL

#### **MEDIA SCHEDULE** Monday Tuesday

Media Luncheon 11:30-1 p.m.

along with selected

**Coach Fuente** 

players

Wednesday **Media Interviews** ACC Teleconference 11:50 a.m. Approximately 6 p.m. Selected individuals

after practice

**Coach Fuente** 

Thursday No availability

Friday

No availability

## VIRGINIA TECH MEDIA INFORMATION

#### **MONDAY - MEDIA LUNCHEON**

Mondays, media members are invited to the Veatch Family Lounge, which is located on the second floor of the Jamerson Athletic Center, to take part in a joint press conference with Coach Justin Fuente and selected players in the football player's lounge. A light lunch is served at 11:30 a.m. with interviews beginning at 12 p.m., with Coach Fuente starting at the podium. The players and coaches who come to Monday's media luncheon will not be available post-practice on Tuesday.

A video feed of the press conference is available for free, both live and archived, on hokiesportscom. Media may watch this feed outside of the Veatch Family Lounge, but can not ask questions.

Media may ONLY park in the softball/track lot without a visitor's pass. Tickets will be the responsibility of the offender.

#### **TUESDAY - MEDIA INTERVIEWS**

Tuesdays, selected individuals will be available post practice. These interviews will take place outside the Veatch Family Lounge at approximately 6 p.m.

Media members are asked to wait in the basketball work area located in Cassell Coliseum until a member of the Strategic Communications staff brings the media members to the lounge area.

Media coming for campus for post-practice interviews do not need a visitor's parking pass (after 5 p.m.). If members plan to come on campus during normal business hours (8 a.m. to 5 p.m.), they must stop at the Visitor's Center and get a parking pass Tickets will be the responsibility of the offender.

#### WEDNESDAY - ACC TELECONFERENCE

The ACC football coaches will be featured on a weekly teleconference, beginning Wednesday, Aug. 31 and continuing each Wednesday until Nov. 22. Each coach will be available for 10 minutes, with Coach Justin Fuente scheduled to start at 11:50 a.m.

Members of the media can secure the number by contacting the ACC office at (336) 851-6062.

#### ACC VIDEO CLIP SERVICE

ACC Advanced Media will utilize the ACC Video Clip Service (AVCS) to provide football highlights and press conference excerpts to broadcast media across the conference footprint. This service will provide video content to media outlets in a more timely fashion, in an easy to access and download format, at no cost. To register for the AVCS contact Scott McBurney, Assistant Commissioner/ACC Advanced Media, at smcburney@theacc.org or call 336.369.4646.

#### WWW.HOKIESPORTS.COM

The official web site of Virginia Tech athletics is home to all the football knowledge you need. Schedules, results, rosters, bios, stats, general releases and game notes can be found here and are always up to date. The Gameday section (only available for home games) has live stats, radio and television coverage information and other pertinent information.

#### HOKIESPORTS.COM/MEDIA

This media-only, password-protected web site is designed to make the media's job easier. Here you will find high-resolution, color head shots of every Tech football player and coach available to download, along with logos and other information.

#### HOKIESPORTS.COM/MEDIA/CREDENTIALS

Tech's online site to request single-game press box or photo credentials. No email requests please! WWW.THEACC.COM

Updated standings, results, schedules, stats and notes are on the site each week during the season. WWW.COLLEGEPRESSBOX.COM

collegepressbox.com is the official media web site for ACC football. Access and download weekly game notes, quotes, stats, media guides and more for the conference and each of its 12 member schools. Login information will be distributed to accredited media or you can apply for a password by sending an e-mail to password@collegepressbox.com.

#### JUST VIRGINIA TECH, PLEASE

While the full name of the school is Virginia Polytechnic Institute and State University, the school is commonly referred to as "Virginia Tech."

Founded in 1872, as Virginia Agricultural and Mechanical College, the university changed its named to Virginia Polytechnic Institute in 1896.

Fans of the athletic department, as well as media covering the Hokies, shortened the name to VPI, but it eventually became Virginia Tech.

The "State University" was added in 1970 to bring the official title to what it is today.

Those covering Hokie athletics are asked to refer to the university as simply "Virginia Tech." Virginia Tech University, VPI and SU, VPI&SU, VT or VA Tech are not recognized names and should not be used.

#### Saturday

GAME DAY 12:30 p.m. ET

**Postgame Coaches** Fuente, Foster & select players

### WHO TO CONTACT

#### STRATEGIC COMMUNICATIONS OFFICE

21 Beamer Way Room 460, Jamerson Athletic Center Blacksburg, Va. 24061 Office: (540) 231-6726 • Fax: (540) 231-6984

#### **Virginia Tech Football Contacts**

Requests for Coaches, Players Associate AD, Strategic Communications Pete Moris 540.231.9965 | morisvt@vt.edu

Requests for Credentials Associate Dir., Strategic Communications Marc Mullen 540.231.1894 | marcm@vt.edu

Assistant Dir., Strategic Communications Peter Lona 540.231.3387 | lpeter@vt.edu

Requests for Photographs Director, Photography and Design Dave Knachel 540.231.1838 | dknachel@vt.edu

Requests for Virginia Tech Radio Assistant Director of Broadcast Services Andrew Allegretta 540.961.7604 ext. 5 | andrew.allegretta@img.com

## VIRGINIA TECH FOOTBALL SOCIAL MEDIA



FACEBOOK facebook.com/hokiesports





**SNAPCHAT** 

**INSTAGRAM** 

vthokiefootball



Sunday

No availability

TATS \ BOX SCORES \SPECIALTY STATS \PLAYER PAGES \VIRGINIA TECH \ TEAM NOTES \ COACH FUENTE