VIRGINIA TECH 2016 FUTHALL

AMERICA'S LONGEST ACTIVE BOWL STREAK - 23 STRAIGHT | 11 CONFERENCE TITLES - 4 ACC TITLES | HOME OF THE #LPD - 752.0 SACKS & 348 INTS LEAD POWER FIVE SINCE 1996 | 100% GRADUATION RATE OF SENIORS SINCE 2012



ACC PLAY BEGINS VS. BOSTON COLLEGE

• The Hokies are 1-1 under Justin Fuente after a 36-13 win vs. Liberty (9/3) & a 45-24 loss vs. Tennessee (9/10). The Battle at Bristol drew 156,990 fans, the largest attendance ever for a NCAA or NFL game.

• The Hokies open ACC play against 1-1 Boston College. The Eagles lost a 17-14 decision vs. Georgia Tech (9/3) in a game played in Dublin and registered a 26-7 win at UMass (9/10) to snap a nine-game losing streak.

• Tech is 8-4 in ACC openers since joining the league in 2004, including a 19-10 win at Boston College (9/25/10).

BC is seeking to snap a nine-game ACC losing streak and record its first conference win since posting a 28-7 victory vs. Syracuse (11/29/14).
Tech's last five ACC games have been decided by an average of 3.2 ppg.

THE #LPD LIVES HERE

Tech's famed Lunch Pail Defense has been under the sole direction of Bud Foster since 1996.
Tech registered a 26-10 win at BC (10/31/15). Dating back to 1996, the Hokies are 55-0 at home when holding foes to 10 points or fewer.

• The Eagles were limited to an average of 9.9 ppg in their nine losses last season.

BC was held to 17 points or fewer in all nine of its losses in 2015. Tech is 86-4 (.956) under Foster when limiting foes to 17 points or fewer at Lane Stadium.
In 12 ACC openers, The Lunch Pail D has allowed a mere 12.3 ppg.

POINTS COULD BE AT A PREMIUM

• The Eagles are 10-16 under Steve Adazzio. BC is 8-6 when it holds foes to 17 points or fewer and 2-10 when permitting more than 17 points.

• During BC's nine-game ACC losing streak, the Eagles have been outscored 164 to 87 (18.6 to 9.7 ppg) and have been held to 17 points or fewer in each of those contests.

BUILT FORD TOUGH

• WR Isaiah Ford has 42 catches for 671 yards and four TDs over his last five games. He ranks third in the ACC in receptions per game (8.0) and is seventh in receiving yardage per game (84.0).

• Dating back to the start of the 2015 season, the Hokies are 6-4 in games when Ford catches five or more passes and are 9-5 when he catches a TD.

• Ford needs five more TD catches to surpass Antonio Freeman (22) for the top spot in VT history and is 844 yards shy of Jarrett Boykin (2,884) for the top receiving yardage mark in school history.



HOKIES AMONG THE ACC'S ELITE

• Since the Hokies joined the ACC in 2004, only Florida State (117) owns more overall victories than Virginia Tech (114) and Clemson (111).

• Over that 12-year span, Virginia Tech (4) and Florida State (4) are tied for the most ACC titles, while no team can top Tech's 69 victories in ACC play.

ACC LEADERS - CONFERENCE WINS, 2004-PRESENT

Record Win %		Team	ACC Titles
69-27	.719	Virginia Tech	4
67-29	.700	Florida State	4
66-30	.686	Clemson	2

HOKIES AT HOME VS. UNRANKED FOES

• Dating back to 1996, the Hokies are 88-15 (.854) against unranked foes at Lane Stadium.

• Over that same timeframe, Tech is 62-1 (.984) at home when scoring 30 points or more against unranked opponents. That lone loss was a 33-31 setback vs. Boston College (11/1/14).

HALL OF FAME WEEKEND

• Six former Virginia Tech student-athletes will be inducted into the Virginia Tech Sports Hall of Fame this weekend.

• Three former football greats will be among those honorees: DeAngelo Hall, Kevin Jones and Ashley Lee.

 Saturday will also mark VT's annual Military Appreciation Game, saluting all our military personnel past and present, as well as Tech's rich military tradition. Fans are also encouraged to wear white for White Effect.

POWER FIVE PROMINENCE - 1996-PRESENT

Wins	School	Active Bowl Streak	
210	Ohio State	3 Straight	
192	Oklahoma	17 Straight	
190	Florida	2 Straight	
188	Virginia Tech	23 Straight (active NCAA leader)	

Only three Power Five programs can boast more victories

than Virginia Tech over the past 20 seasons.

MORE DETAILS ON THE LPD

• VT ranks fourth among Power Five squads, limiting opponents to a 17.9 third-down conversion rate (5 of 28).

• The Hokies have forced four INTs to tie for seventh in the FBS, trailing only Clemson (5) in the ACC lead. CB Greg Stroman leads the ACC with two INTs. VT also leads the ACC and is seventh in the Power Five in def. pass eff. (74.8).

• VT leads the ACC in passing defense (80.5 ypg) and is third in the FBS. VT also leads the ACC in pass eff. (74.8).

• DE Ken Ekanem owns 2.5 sacks, tying for fourth in the ACC. BC has permitted only 1.0 sack this season.

ADDITIONAL STATISTICAL DATA ON HOKIES, EAGLES

Only Florida State (36:29) tops Virginia Tech (32:43) in the ACC in time of possession.

• QB Jerod Evans is tied for second in the ACC with five TD passes, is third in pass efficiency (155.1) and sixth in total offense (249.5). VT, UNC and GT are the only three ACC squads that haven't thrown an INT this season.

- BC leads the ACC in total def. (180.0 ypg), is second in rush def. (48.0 ypg) and third in pass def. (132.0 ypg).
- Only Duke (8.5) has permitted fewer first downs per game than BC (10.0). Virginia Tech is fourth (13.5).
- RB Travon McMillian got his fourth 100-yard rushing game vs. UT (9/10). His 83.0 rushing ypg rank eighth in the ACC.

WHAT TO WATCH FOR VIRGINIA TECH

 Tech's defense has forced 15 opponent drives to go three-and-out (or less).

• VT has allowed seven offensive TDs. Four of those opponent drives have started inside Hokies' territory, including three starting at the VT 10-yard line or closer.

• Only one of those opponent scoring drives has consumed over 75 yards.

 Opponents have had 58.6% (34 of 58) of their points set up by VT turnovers.

HELLO, LEFTY & OTHER BC NUGGETS

Boston College offensive coordinator Scot Loeffler returns to Blacksburg with the Eagles after spending the past three seasons (2013-15) in the same capacity with the Hokies.
QB Patrick Towles is a graduate transfer from Kentucky, where he played in 28 games (22 starts), completing 427 of 759 passes for 5,099 yards with 24 TDs and 24 INTs.
LB Matt Milano set a career high with nine tackles vs. VT (10/31/15). After two games, he has 14 tackles, 3.5 TFLs and 2.0 sacks in 2016.

FINAL THOUGHTS & UPCOMING OPPONENTS

• The Hokies have outscored their opponents 21-6 in the first quarter this season, but have been outscored 31-17 in the second quarter.

• Boston College trailed 7-0 before rattling off 26 unanswered points vs. UMass (9/10).

• Virginia Tech plays host to East Carolina for Homecoming (9/24) before enjoying a bye week. Following ECU, the Hokies won't play again at Lane Stadium until a Thursday night game vs. Miami (10/20).

• Boston College has non-conference home dates against Wagner (9/24) and Buffalo (10/1) before resuming ACC play vs. Clemson (10/7). The Eagles don't play another road game until traveling to NC State (10/29).

MOST ACC CHAMPIONSHIPS SINCE 2004



VIRGINIA TECH FOOTBALL CONFERENCE CHAMPIONSHIPS

Year	Record	Conference	Coach
1909	6-1	South Atlantic	Branch Bocock
1916	7-2	South Atlantic	Jack Ingersoll
1918	7-0	South Atlantic	Charles Bernier
1963	8-2	Southern	Jerry Claiborne
1995	10-2	Big East	Frank Beamer
1996	10-2	Big East	Frank Beamer
1999	11-1	Big East	Frank Beamer
2004	10-3	ACC	Frank Beamer
2007	11-3	ACC	Frank Beamer
2008	10-4	ACC	Frank Beamer
2010	11-3	ACC	Frank Beamer





ALL-TIME LONGEST **BOWL STREAKS**

	School	Seasons	Started	Ended
1.	Nebraska	35	1969	2003
2.	Michigan	33	1975	2007
З.	Alabama	25	1959	1983
4.	Florida State	24	1982	2005*
5.	Virginia Tech	23	1993	present
6.	Florida	22	1991	2012

RGINIA TECH FOOTBALL

*Streak snapped due to bowl appearance vacated by NCAA









CHAMPIONSHIP GAME

1993

VIRGINIA TECH - 30 **BOSTON COLLEGE - 16**

2010 ACC CHAMPIONSHIP GAME li. VIRGINIA TECH - 44 FLORIDA STATE - 33



1011



1999

2015 INDEPENDENCE BOWL

2000

BROADCAST INFORMATION

Television	ESPNU
play-by-play	Anish Shroff
analyst	Ahmad Brooks

National Radio (Tech)

Sirius	Channel 81
ХМ	Channel 81
Internet	Channel 81
Local Radio	Virginia Tech IMG Sports
play-by-play	Jon Laaser
analyst	Mike Burnop
sideline	Andrew Allegretta
In Stadium Bro	oadcast 105.3 FM
Digital	Hokies Xtra & TuneIn
(VTfeed; f	ree on downloaded apps)

ACC STANDINGS

COASTAL	Conf.	Overall
Georgia Tech	1-0	2-0
Miami	0-0	2-0
Pittsburgh	0-0	2-0
North Carolina	0-0	1-1
Virginia Tech	0-0	1-1
Virginia	0-0	0-2
Duke	0-1	1-1
ATLANTIC	Conf.	Overall
ATLANTIC Louisville	Conf. 1-0	Overall 2-0
Louisville	1-0	2-0
Louisville Wake Forest	1-0 1-0	2-0 2-0
Louisville Wake Forest Clemson	1-0 1-0 0-0	2-0 2-0 2-0
Louisville Wake Forest Clemson Florida State	1-0 1-0 0-0 0-0	2-0 2-0 2-0 2-0
Louisville Wake Forest Clemson Florida State NC State	1-0 1-0 0-0 0-0 0-0	2-0 2-0 2-0 2-0 1-1

ACC SCHEDULE

Week 3 - Sept. 17

Florida State (2-0) at Louisville (2-0) Miami (2-0) at Appalachian State (1-1) SC State (0-2) at Clemson (2-0) Vanderbilt (1-1) at Georgia Tech (2-0) Virginia (0-2) at Connecticut (1-1) Pitt (2-0) at Oklahoma State (1-1) B. College (1-1) at Virginia Tech (1-1) J. Madison (2-0) at North Carolina (1-1) South Florida (2-0) at Syracuse (1-1) Old Dominion (1-1) at NC State (1-1) Delaware (2-0) at Wake Forest (2-0) Duke (1-1) at Northwestern (0-2)

Week 3 - Non-conference Opponents Liberty (1-1) at SMU (1-1)

Tennessee (2-0) vs. Ohio (1-1) East Carolina (2-0) at S. Carolina (1-1) Notre Dame (1-1) vs. Michigan St. (1-0)

TODAY'S COACHING MATCHUP

Virginia Tech	School	Boston College
Justin Fuente	Coach	Steve Addazio
Murray State (1999)	Alma MaterC	entral Connecticut State (1981)
1-1 (First Season)	Record at School.	
27-24 (Fifth Season)	Overall Record	
0-0	Record vs. Opponen	t2-1
0-0	Record vs. Coach.	0-0

TECH VS. BOSTON COLLEGE

Overall Record: 16-	-8 Home: 6-4	Away: 8-4	Neutral: 2-0
Last 10 meetings		, , , , , , , , , , , , , , , , , , ,	
Date	Ranked VT/Opp	Location	Score
Sat., Oct 31, 2015	- / -	Chestnut Hill, Mass.	W, 26-10
Sat., Nov 1, 2014	- / -	Blacksburg, Va.	L, 31-33
Sat., Nov 2, 2013	- / -	Chestnut Hill, Mass. *	L, 27-34
Sat., Nov 17, 2012	- / -	Chestnut Hill, Mass. *	W, 30-23 (OT)
Sat., Oct 22, 2011	16 / -	Blacksburg, Va.	W, 30-14
Sat., Sep 25, 2010	- / -	Chestnut Hill, Mass.	W, 19-0
Sat., Oct 10, 2009	5 / -	Blacksburg, Va.	W, 48-14
Sat., Dec 6, 2008	- / 18	Tampa, Fla.	W, 30-12
Sat., Oct 18, 2008	17 / -	Chestnut Hill, Mass. *	L, 23-28
Sat., Dec 1, 2007	6/12	Jacksonville, Fla.	W, 30-16
		<u>Tech</u>	Opponent
Total Points (Avera	ge)	651 (27)	444 (18)
Most Points Score	d	48 (2009)	48 (1993)
Fewest Points Sco	red	3 (2006)	0 (2010)
Shutouts By		2	-
Largest Margin of V	/ictory	38 (1996)	19 (2006)
Smallest Margin of	Victory	5 (2002)	2 (2014)
Те	ch's Top performand	es - last 10 matchups	5
Completions: 31, M	ichael Brewer (2014)	Pass Yards: 391, L	ogan Thomas (2013
Rush Atts: 33, Travo	n McMillian (2015)	Rush Yards: 159, F	Ryan Williams (2009
Receptions: 7, Isaia	h Ford (2014)	Rec. Yards: 171, Jo	
Tackles: 14, A. Motu	apuaka (2014)	Sacks: 2 (4x), last E	Bruce Taylor (2012)
INTs: 1 (12x), last Gr	-	BrUps: 3 (3x), last C	•

TODAY IN TECH FOOTBALL HISTORY

Overall Record: 6-6	Home: 4-1	Away: 2-4	Neutral: 0-1
Last 10 games Date	Tech Rank	Opponent	Score
Saturday, 2011	13	Arkansas State	W, 26-7
Saturday, 2005	4	Ohio	W, 45-0
Saturday, 1994	18	at Boston College	W, 12-7
Saturday, 1988	-	at Southern Miss	L, 35-13
Saturday, 1983	-	at Memphis	W, 17-10
Saturday, 1977	-	Texas A&M	L, 27-6
Saturday, 1966	-	at Tulane	L, 13-0
Saturday, 1960	-	at NC State	L, 29-14
Saturday, 1955	-	at Wake Forest	L, 13-0
Saturday, 1949	-	vs. Quantico	L, 33-14
		<u>Tech</u>	Opponent
Total Points (Average	e)	196 (16)	181 (15)
Most Points Scored		45 (2005)	35 (1988)
Fewest Points Score	d	0 (1966)	0 (2005)
Shutouts By		2 (2005)	2 (1966)
Largest Margin of Vi	ctory	45 (2005)	22 (1988)
Smallest Margin of V	lictory	5 (1994)	13 (1966)

JUSTIN FUENTE S@CoachFuente

THE FUENTE FILE

Coaching Exp.:	16th season, 1st at Tech
Head Coach:	5th season, 1st at Tech
Record at Memp	his:
Record at Tech:	
Hometown:	Tulsa, Oklahoma
High School:	Union (1995)
College:	Murray State (1999)
Playing Exp:	Oklahoma (1995-96)
	Murray State (1997-98)
Family:	Wife – Jenny

Daughters - Cecilia, Caroline, Charlotte

COACHING HISTORY

Year	School	Position
2016	Virginia Tech	Head Coach
2012-15	Memphis	Head Coach
2009-11	TCU	Co-Offensive
		Coordinator/QBs
2007-08	TCU	Running Backs
2004-06	Illinois State	Offensive
		Coordinator/QBs
2001-03	Illinois State	Quarterbacks

BOWL GAMES/PLAYOFF COACHED (8 GAMES)

2015	Birmingham*	Memphis
2014	Miami Beach	Memphis
2011	Poinsettia	TCU
2010	Rose	TCU
2009	Fiesta	TCU
2008	Poinsettia	TCU
2007	Texas	TCU
2006	FCS Playoffs	Illinois St.
	*Joine	d VT prior to bowl game

PLAYING HIGHLIGHTS

• Was recruited to the University of Oklahoma by Howard Schnellenberger and played two seasons for the Sooners.

 Saw duty in 20 games at OU and led the Sooners to a 30-27 upset in win overtime against No. 25 Texas in the Red River Shootout (10/12/96) in the inaugural Big 12 contest between the two longtime rivals. Also set an OU freshman record with 11 TD passes that season.

• Transferred to Murray State, the same school that Frank Beamer coached prior accepting the Virginia Tech job in 1987.

• Set 11 schools records during his two-year career at Murray State, completing 458 of 794 passes (57.7%) for 6,372 yards with 50 touchdowns and 20 interceptions, good for a 140.8 rating. Also scored two rushing TDs and had a 15-yard reception.

• Posted a career-high 553 yards at Southern Illinois (9/11/99) and threw for 470 yards and five TDs in his final game against Kentucky Wesleyan (11/20/99), leading the Racers to a 53-0 victory.

• Named the 1999 Ohio Valley Conference Offensive Player of the Year and was a finalist for the Walter Payton Award.

 Played professionally for the Arena Football League's Oklahoma Wranglers before embarking on his coaching career.

THE MEMPHIS TURNAROUND

• Compiled a 19-6 record in his final two seasons at Memphis, guiding the Tigers to back-to-back bowl berths after inheriting a program that went 5-31 in three years before his arrival.

• Unanimous selection as 2014 American Athletic Conference Coach of the Year when he led Memphis to its first conference title since 1971.

• Guided Memphis to a 15-game winning streak that included a 37-24 win over No. 13 Ole Miss (10/17/15).

• The Tigers concluded a 10-3 season in 2014 with a 55-48 double-OT triumph over BYU in the Miami Beach Bowl, the first 10win season for the Tigers since 1938. • Memphis posted a 9-3 regular season mark in 2015, capped by a 63-0 win vs. SMU in Fuente's finale as the Tigers' head coach.

• Fuente's final game as Memphis head coach was a 63-0 win vs. SMU (11/28/15). QB Paxton Lynch tied an FBS record with seven touchdown passes in the first half of that game. Lynch threw for a school-record 28 TD passes on the 2015 season.

• Memphis outscored its opponents by an average margin of 20.7 points per game during a run of 15 consecutive wins from 2014-15, scoring 652 points (43.5 ppg), while allowing only 341 (22.7 ppg).

Memphis scored 471 points in 2014,

PROMINENT QB PUPILS Paxton Lynch (Memphis) D1-2016 (26th overall) – Denver

Completed 555 of 856 (64.8%) of his passes for 6,807 yards with 50 TDs and 13 INTs in 2014-15.

Andy Dalton (TCU) D2-2011 (35th overall) – Cincinnati

Two-time Pro Bowler completed 63.8 percent (408 of 639) of his passes for 5,613 yards with 50 TDs and 14 INTs at TCU (2009-10). In 77 career NFL regular season starts, entering 2016, has thrown for 18,008 yards with 124 TDs and 73 INTs, leading the Bengals to five straight playoff berths.

Casey Pachall (TCU)

Completed 66.5 percent of his throws (228 of 343) with 25 TDs and seven INTs in 2011.



shattering the old school record of 430 points set in 2004, while allowing a mere 19.5 points per game, a figure that ranked 11th among FBS squads.

• The Tigers went +11 (31 takeaways/20 giveaways) in the turnover column in 2014, finishing the campaign ranked in both the AP Top 25 and in the USA Today/Amway Coaches Polls, a first in school history.

• Fuente's squad led Conference USA in total defense in league games in 2012, giving up just 331.6 ypg.

• The Tigers also excelled on special teams under Fuente as Tom Hornsey won the 2013 Ray Guy Award as the nation's top collegiate punter.

YOUNGEST POWER FIVE COACHES

• Tech head coach Justin Fuente is the currently the youngest coach in the ACC by four years over NC State's Dave Doeren and the youngest by 10 years in the Coastal (UVa's Bronco Mendenhall). Below is where he stacks up among Power 5 coaches.

CI	000	is where he stacks up	amony i ower 5	CUACHES
		Coach	School	Age
	1.	Matt Campbell	Iowa State	36
	2.	Kliff Kingsbury	Texas Tech	37
	3.	D.J. Durkin	Maryland	38
	4.	Barry Odom	Missouri	39
	5.	Justin Fuente	Virginia Tech	40

FACING NEW FOES

• Fuente faced 32 head coaches, 27 schools and coached in 13 different states during his four season at Memphis.

 This season, he adds nine new coaches, while facing three old ones. He is 1-0 against Syracuse's Dino Babers (Bowling Green) and Virginia's Bronco Mendenhall (BYU). Duke's David Cutcliffe has beaten Fuente in two prior meetings.

• Fuente adds 10 new schools to the list of programs faced, but will face Duke for a third time and East Carolina for the second time. He is a combined 0-3 against the two schools.

- Fuente adds three new states to those where he's coached a game adding New York (Syracuse) and Indiana (Notre Dame) this year. The season opener against Liberty marked Fuente's first game coached in the state of Virginia.

FUENTE VS. SCHOOLS

	Virginia Tech		Memphis		Ov	Overall	
Opponent	W-L	PCT	W-L	PCT	W-L	PCT	
Arkansas State			1-1	.500	1-1	.500	
Austin Peay			1-0	1.000	1-0	1.000	
Boston College							
Bowling Green			1-0	1.000	1-0	1.000	
BYU			1-0	1.000	1-0	1.000	
Cincinnati			2-1	.667	2-1	.667	
Connecticut			1-1	.500	1-1	.500	
Duke			0-2	.000	0-2	.000	
East Carolina			0-1	.000	0-1	.000	
Georgia Tech							
Houston			0-3	.000	0-3	.000	
Kansas			1-0	1.000	1-0	1.000	
Liberty	1-0	1.000			1-0	1.000	
Louisville			0-1	.000	0-1	.000	
Marshall			0-1	.000	0-1	.000	
Miami (Fla.)							
Middle Tennessee			1-2	.333	1-2	.333	
Missouri State			1-0	1.000	1-0	1.000	
Navy			0-1	.000	0-1	.000	
North Carolina							
Notre Dame							
Ole Miss			1-1	.500	1-1	.500	
Pitt							
Rice			1-0	1.000	1-0	1.000	
SMU			2-2	.500	2-2	.500	
Southern Miss			1-0	1.000	1-0	1.000	
Syracuse							
Temple			1-2	.333	1-2	.333	
Tennessee	0-1	.000			0-1	.500	
Tennessee Martin			1-1	.500	1-1	.500	
Tulane			3-0	1.000	3-0	1.000	
Tulsa			2-0	1.000	2-0	1.000	
UAB			1-0	1.000	1-0	1.000	
UCF			0-2	.000	0-2	.000	
USF			3-0	1.000	3-0	1.000	
UCLA			0-1	.000	0-1	.000	
Virginia							
Totals	1-1	5000	26-23	.531	27-24	.529	

FUENTE VS. HEAD COACHES

				D -1
Head Coach	School (s)	W	<u> </u>	Pct.
Addazio, Steve	Boston College	0	0	
Babers, Dino	Syracuse/Bowling Green*		0	1.000
Bailiff, David	Rice*	1	0	1.000
Blankenship, Bill	Tulsa*	1	0	1.000
Beaty, Dave	Kansas*	1	0	1.000
Cannon, Kirby	Austin Peay*	1	0	1.000
Cutcliffe, David	Duke*	0	2	.000
Diaco, Bob	Connecticut*	1	0	1.000
Fedora, Larry	North Carolina	0	0	
Freeze, Hugh	Ole Miss*	1	1	.500
Gil, Turner	Liberty	1	0	1.000
Harsin, Bryan	Arkansas State*	1	0	1.000
Herman, Tom	Houston*	0	1	.000
Holliday, John	Marshall*	0	1	.000
Johnson, Curtis	Tulane*	З	0	1.000
Johnson, Ellis	Southern Miss*	1	0	1.000
Johnson, Paul	Georgia Tech	0	0	
Jones, Butch	Tennessee	0	1	.000
Jones, June	SMU*	1	2	.333
Kelly, Brian	Notre Dame	0	0	
Levine, Tony	Houston*	0	2	.000
Malzahn, Gus	Arkansas State*	0	1	.000
McGee, Garrick	UAB*	1	0	1.000
McNeill, Ruffin	East Carolina*	0	1	.000
Mendenhall, Bronco	Virginia/BYU*	1	0	1.000
Montgomery, Scottie	East Carolina	0	0	
Montgomery, Philip	Tulsa*	1	0	1.000
Mora, Him	UCLA*	0	1	.000
Morris, Chad	SMU*	1	0	1.000
Narduzzi, Pat	Pitt	0	0	
Niumatalolo, Ken	Navy*	0	1	.000
O'Leary, George	UCÉ*	0	2	.000
Petrino, Bobby	Louisville*	0	1	.000
Richt, Mark	Miami	0	0	
Rhule, Matt	Temple*	1	2	.333
Simpson, Jason	Tenn. Martin*	1	1	.500
Steckel, Dave	Missouri State*	1	0	1.000
Stockstill, Rick	Middle Tenn.*	1	2	.333
Taggart, Willie	USF*	3	0	1.000
Tuberville, Tommy	Cincinnati*	2	1	.667
Weist, T.J.	Connecticut*	ō	1	.000
At Memphis* - Four se		26	23	.531
At Tech - First season (1	1	.500
Overall - Five seasons		27	24	.529

FUENTE IN THE STATE OF

	Virginia Tech		Men	nphis	Overall		
Opponent	W-L	PCT	W-L	PCT	W-L	PCT	
Alabama			1-0	1.000	1-0	1.000	
Arkansas			0-1	.000	0-1	.000	
California			0-1	.000	0-1	.000	
Connecticut			0-1	.000	0-1	.000	
Florida			3-0	1.000	3-0	1.000	
Indiana							
Kansas			1-0	1.000	1-0	1.000	
Kentucky			0-1	.000	0-1	.000	
Louisiana			1-0	1.000	1-0	1.000	
Mississippi			0-1	.000	0-1	.000	
New York							
North Carolina			0-2	.000	0-2	.000	
Ohio			2-0	1.000	2-0	1.000	
Oklahoma			1-0	1.000	1-0	1.000	
Pennsylvania			1-1	.500	1-1	.500	
Tennessee	0-1	.500	15-11	.577	15-12	.556	
Texas			1-3	.250	1-3	.250	
Virginia	1-0	1.000			1-0	1.000	
West Virginia			0-1	.000	0-1	.000	
Totals	1-1	.500	26-23	.531	27-24	.529	

STATS \ BOX SCORES \ SPECIALTY STATS \ PLAVER PAGES \ VIRGINIA TECH \ TEAM NOTES \ COACH FUENTE

CAREER/ACTIVE STARTS CHART

	<u>2016</u>	Streak	Career
Chung, K.	1	1	2
Conte, A.	2	15	25
Evans, J.	2	2	2
Ford, I.	2	6	25
Gallo, E.	1	-	-
Hodges, B.	2	17	25
McLaughlin, J.	2	15	37
McMillian, T.	1	1	8
Motley, B.	-	-	6
Nijman, Y.	2	2	2
Peoples, S.	1	-	1
Pettit, C.	2	2	2
Phillips, C.	2	2	21
Rogers, S.	2	3	15
Teller, W.	-	-	18
Williams, M.	-	-	8

STARTED EVERY GAME IN 2016

Nine Hokies: Conte, Evans, Ford, Hodges, McLaughlin, Nijman, Pettit, Phillips and Rogers.

LONGEST ACTIVE STREAKS						
Hodges	17					
Conte, McLaughlin	15					

TIGHT END CHARTS

Top four tights ends in school history Rec. TDs Yards

Bucky Hodges (2013-) 91	15	1,111
Mike Burnop (1970-72) 90	5	1,141
Steve Johnson (1984-87) 84	8	1,058
Ken Barefoot (1965-67) 68	8	752

ACC Career TD receptions list								
Name, School	Years	TDs						
1. Heath Miller, UVa.	2002-04	20						
2. Nick O'Leary, FSU	2011-14	17						
3. Bucky Hodges, VT	2013-	15						
4. Ed Carrington, UVa.	1964-66	12						
John McMakin, Clem.	1969-71	12						

12

Bruce McGonnigal, UVa. 1987-90

Evans opens season as starting QB, gets a W and school record

• Junior-college transfer Jerod Evans made the start against Liberty (9/3) at quarterback and became Tech's first known JUCO transfer to start for the Hokies at the position in the modern era.

• Evans led the Hokies to a 36-13 win over Liberty marking the 13th straight Tech starting

quarterback to win his debut, with the last 20 combining for a 15-5 mark the last 30 years.

• With his four TD tosses in his Hokie debut, Evans became the first Tech QB to account for at least four scores (rush or pass), while six others had accounted for three.

• The threw for 214 yards and one TD in a loss to Tennessee, to become just second Tech QB to go over 200 yards in his first two starts.

 His five TDs are the most for a QB in his first two starts at Tech, while his 5/0 TD/INT

Most TDs in VT Debut									
Name	Year	Ρ	R	Tot.					
Jerod Evans	2016	4	0	4					
Brenden Motley	2015	2	1	3					
Sean Glennon	2006	3	0	3					
Grant Noel	2001	3	0	3					
Michael Vick	1999	0	3	3					
Al Clark	1997	2	1	3					
Maurice DeShazo	1992	2	1	3					

ration is also the best ever over the first two games (Noel, Motley - 4/0).

McMillian eyes another 1,000-yard season

• As a freshman, RB Travon McMillian rushed for 1,043 yards to become the first RB at Tech to reach the milestone since David Wilson (2011, 1,709).

• He also became just the third Tech freshman to eclipse the mark (Ryan Williams, 2009, 1,655 and Darren Evans, 2008, 1,265) and the 11th overall in the ACC. In fact, his total was the eighth best ever for a freshman in the conference.

• Only two men in the history of Tech have hit the mark in back-to-back seasons – Roscoe Coles, 1975-76 (1,045 and 1,119) and Cyrus Lawrence, 1980-81 (1,221 and 1,403). Lee Suggs is the only other back to hit 1,000 twice, but he did it in 2000 and 2002.

• It's been almost a decade since a Hokie running back has led the team in rushing in back-to-back seasons, when Branden Ore led the team in 2006-07.

• Two games in, he's on pace after going for 127 yards in the game vs. Tennessee. It was his fourth 100-yard game of his career and included a career-long 69-yard TD run.

A total of 10 Hokies credited with rushing attempts vs. Liberty

• A total of 10 Hokies combined for 48 rushing attempts and 206 yards in Tech's win over Liberty (9/3). The 10 rushers are tied for the most Hokies carrying the ball in a single game done just two other times - Sept. 2, 2000 vs. Akron and Aug. 30, 1997 at Rutgers.

• Adding to the 252 total passing yards, Tech went over 200 rushing and passing yards for the 47th time in the last 30 years - they are 42-5 and have won 24 straight.

Hodges moving up the charts for tight ends

• TE Bucky Hodges has 91 career receptions and 15 touchdowns (a school record for TEs) and is just 31 yards shy of becoming the schools leader in receiving yards (*chart left*).

 He trails only Tech Hall of Famer Mike Burnop for the top spot in yards. The current color analyst for the school's radio broadcast finished his career with 90 rec. and 1,141 yards.

• For career numbers in the conference, Hodges currently sits in the number three slot for touchdowns (*chart left*).

• On the ACC top 10 list, Hodges is currently 10 receptions shy and about 200 receiving yards shy. Ironically, currently No. 10 in career receptions is Maryland's Ferrell Edmunds, the father of the Hokies' Edmunds brothers.

2016 Starters Game By Game											
Opponent	QB	RB	WR	WR	WR	TE	LT .	LG	С	RT	RG
Liberty	Evans	Rogers	Ford	Phillips	Peoples (HB)	Hodges	Nijman	Pettit	Gallo	McLaughlin	Conte
Tennessee	Evans	McMillian	Ford	Phillips	Rodges (FB)	Hodges	Nijman	Pettit	Chung	McLaughlin	Conte
B. College							-				
E. Carolina											
N. Carolina											
Syracuse											
Miami											
Pitt											
Duke											
G. Tech											
Notre Dame											
Virginia											

VIRGINIA TECH FOOTBALL

Ford sets season records, knocking on career's door

• Wide receiver Isaiah Ford has done a lot at Tech through his first two seasons. Just a sample, Ford became the fastest player at Tech to reach 10 career TD receptions (19 games), fastest player to 1,000 career receiving yards (17 games) and fastest player to 100 career receptions (22 games).

After setting single-season records last year in receptions (75), yards (1,164) and TDs

(11), Ford is quickly climbing the charts on those three career charts (see below).

• Ford has caught at least TWO passes in every game of his career (28), which is a school record previously held by Danny Coale (22, from 10/16/10 to 1/3/12). Ford also just became the school record holder for consecutive games with at least one catch at 28 games, passing Ernest Wilford (27, 8/25/02 to 12/26/03).

Tech Career TD receptions list Tech Career receiving yards list							
Nai	me	Years	TDs	Nar	ne	Years	Yards
1.	Antonio Freeman	1991-94	22	1.	Jarrett Boykin	2008-11	2,884
2.	Isaiah Ford	2014-	18	2.	Danny Coale	2008-11	2,658
	Jarrett Boykin	2008-11	18	З.	Ricky Scales	1972-74	2,272
	Ricky Scales	1972-74	18	4.	Antonio Freeman	1991-94	2,200
	Andre Davis	1998-01	18	5.	Ernest Wilford	2000-03	2,052
6	Josh Morgan	2004-07	16	6.	Isaiah Ford	2014-	1,990
7.	Bucky Hodges	2014-	15	7.	Andre Davis	1998-01	1,986
	Sidney Snell	1978-80	15	8.	Marcus Davis	2009-12	1,827
Tech	n Career Recepti	ons list		9.	Josh Morgan	2004-07	1,817
Nai	me	Years	TDs	10.	Eddie Royal	2004-07	1,778
1	Jarrett Boykin	2008-11	184				
2.	Danny Coale	2008-11	165	15	Dyrell Roberts	2008-12	1,363
3.	Isaiah Ford	2014-	147	16.	Justin Harper	2004-07	1,338
				17.	Sidney Snell	1978-80	1,274
10.	Andre Davis	1998-01	103	18.	Jimmy Quinn	1969-71	1,262
	Mike Giacolone	1979-82	103	19.	Cam Phillips	2014-	1,210
12.	Cam Phillips	2014-	101	20.	Josh Hyman	2004-07	1,142
				21.	Mike Burnop	1970-72	1,141
15.	Dyrell Roberts	2008-12	96	22.	Cornelius White	1993-96	1,114
16.		2003-06	93	23.	Bucky Hodges	2014-	1,111
17.		2014-	91	24.	Willie Byrn	2011-14	1,063

Phillips, Hodges gives Hokies three career 1,000-yard receivers

• WR Cam Phillips and TE Bucky Hodges are climbing in the history books, as well.

 Before last year, no Hokie had ever caught more than 70 career passes before his junior season and only three had ever gone over 1,000 career receiving yards. However, Ford, Phillips and Hodges all eclipsed those milestones during the 2015 season.

• The 2016 season marked the first time in school history that three players entered the year with more than 1,000 career receiving yards. However, during the 2007 season a total of four wide receivers ended the year with more than 1,000 yards, the only other time the Hokies had three or more 1,000-yard receivers on the same field.

Four Hokies register their first career reception in season opener

• Coming into the season, not one other WR on Tech's roster - other than Phillips and Ford had a reception to his name, or even played in a game.

• WR C.J. Carroll, Henri Murphy and Devin Wilson each notched their first collegiate catches in the game against Liberty, with Carroll getting two, for nine yards, and Murphy (12) and Wilson (8) each catching.

• RB Shai McKenzie also had his first two career pass catches in the opener for 11 yards.

Offensive line brings back quartet with experience

• Not since the Hokies returned 93 starts on the offensive line for the start of the 2011 season has Tech seen so much experience coming back up front.

• Led by RT Jonathan McLaughlin, who had 35 career starts entering the season, the Hokies returned 90 career starts, just one of 19 teams in the NCAA with that many. Only North Carolina (131) had more career starts on the OL than the Hokies among ACC teams.

• McLaughlin has started in every game he has played, while offensive lineman Augie Conte returned with 23 career starts. Offensive linemen Wyatt Teller (18), Eric Gallo (13) and Kyle Chung (1) also all owned starting experience for Tech.

• In 2011, Blake DeChristopher (37), Jaymes Brooks (28), Greg Nosal (14) and Andrew Lanier (14), along with Andrew Miller, helped the Hokies to register 186.9 yards rushing per game, 226.1 yards passing per game and allowed just 17 sacks during an 11-3 season.

TOP 20 CONSECUTIVE SCORING TEAMS

Virginia Tech has scored in **271** straight games dating back to the 1995 season. That is tied for the 10th-longest streak ever in the history of the NCAA by an FBS school, & the sixth-longest active streak.

Sch	lool	Years	Games
1.	Michigan	1984-14	365
2.	BYU	1975-03	361
3.	Florida	1988-	350
4.	TCU	1992-	295
5.	Air Force	1992-	287
6.	Texas	1980-04	282
7.	Washington State	1984-08	280
8.	Tennessee	1994-	274
9.	Ohio State [^]	1993-	273
10.	Virginia Tech	1995-	271
	Washington	1981-04	271
12.	Oregon	1985-07	267
13.	Georgia	1995-	264
14.	Nebraska	1996-	260
15.	Colorado	1988-08	242
16.	Boise State	1997-	240
17.	Georgia Tech	1997-	239
18.	Kansas State	1996-15	234
19.	Texas Tech	1997-	235
20.	UCLA	1971-92	233
	Nebraska	1974-91	233
	Oklahoma	1998-	229

Bold = active streak ^ = 13 games vacated by NCAA

TEAM RESULTS FOR QBS SINCE 1987

Over the past 30 seasons, the Hokies have seen 20 men start a game at quarterback. Below are their results, ranked by wins

Name	Years	Record	Pct.
Taylor, Tyrod	2007-10	34-8	.810
Randall, Bryan	2002-04	26-12	.684
Thomas, Logan	2011-13	26-14	.650
Vick, Michael	1999-00	21-1	.955
Druckenmiller, Jim	1995-96	20-4	.833
DeShazo, Maurice	1992-94	19-14-1	.586
Glennon, Sean	2006-08	18-8	.692
Furrer, Will	1988-91	16-18-1	.486
Clark, Al	1997-98	12-7	.632
Vick, Marcus	2005	11-2	.846
Noel, Grant	2001-02	10-4	.714
Brewer, Michael	2014-15	11-9	.550
Sorensen, Nick	1997-98	3-1	.750
Motley, Brende	n 2015-	3-3	.500
Young, Cam	1988-89	3-3	.500
Meyer, Dave	1998-00	2-1	.667
Chapman, Erik	1987	2-9	.182
Evans, Jerod	2016-	1-1	.500
Wooten, Rodd	1989, 91	1-2	.333
Koel, Treg	1992	0-1	.000
Totals	239	-122-2	.662

CAREER/ACTIVE STARTS CHART

	<u>2016</u>	Streak	Career
Alexander, A.	-	-	8
Baron, W.	2	2	10
Clark, C.	2	25	28
Edmunds, Te.	2	2	10
Edmunds, Tr.	2	3	4
Ekanem, K.	2	28	28
Facyson, B.	2	2	24
Greene, D.	-	-	1
Huelskamp, S.	-	-	2
Mihota, V.	2	2	3
Motuapuaka, A.	2	11	17
Reynolds, M.	2	2	4
Shegog, A.	-	-	5
Stroman, G	2	3	8
Williams, N.	2	2	12

STARTED EVERY GAME IN 2016

Eleven Hokies: Baron, Clark, Te. Edmunds, Tr. Edmunds, Ekanem, Facyson, Mihota, Motuapuaka, Reynolds, Stroman, Williams.

LONGEST ACTIVE STREAKS

Ekanem	28
Clark	25
Motuapuaka	11

DEFENSIVE SCORES 1987 - PRESENT

88 Total TDs scored by the defense
58 pass interceptions

last Andrew Motuapuaka (18 yds)
vs. Furman (9/12/15)

28 fumble returns

last Chuck Clark (20 yds)
at Purdue (9/19/15)

2 fumble recoveries

last Carl Bradley (in End Zone)
at Rutgers (8/30/97)

last at ECU (9/14/13)

Defense features plenty of experience on the first team

• Led by DE Ken Ekanem (entering season with 26 consecutive starts) and DB Chuck Clark (23 straight starts), the defense had a combined 15 Hokies returning that had 142 combined starts under their belts and included 126 for the players listed at first string.

• The Hokies had a total of five players with at least 10-plus starts on the field to start the Liberty game, which included cornerback Brandon Facyson (now 23), linebacker Andrew Motuapuaka (16) and tackle Nigel Williams (11).

Brothers starting on the same side of the ball in a season opener

• Both ROVER Terrell and LB Tremaine Edmunds started on defense for the Hokies in the season opener against Liberty.

• Brothers starting on the same side of the ball seems to be a common theme for the Hokies, as the Edmunds became the third set of brothers to start on the defensive side of the ball in the team's season opener - the pair made a start last year together at Georgia Tech (11/12/15) - in the last six years.

• It was just three years ago when Kyle and Kendall Fuller opened the season on opposite sides of the defense - both starting at CB - in the season opener against Alabama (8/31/13). Brothers Antoine and Derrick Hopkins both started on the DL in the season opener against Appalachian State (9/3/11).

Ekanem anchors defensive line replacing three starters

• The Hokies had to replace three departed linemen from last year's squad - Dadi Nicolas, Luther Maddy and Corey Marshall - for the opener, but due to injuries, the three along with DE Ken Ekanem only lined up together in six games.

• The injuries, to Marshall last season, gave DT Woody Baron a chance to make six starts and got significant playing time. He finished with eight tackles for loss and three sacks playing in all 13 games.

• Due to Maddy's injury in 2014, DT Nigel Williams made 10 starts and was named an honorable mention All-ACC by the ACSMA after registering 9.5 tackles for loss, 4.5 sacks and 10 quarterback hurries.

• That was the same season Ekanem was a third team All-ACC and led the team with 14.5 tackles for loss, 9.5 sacks and 19 quarterback hurries. Even defensive lineman Vinnie Mihota made one start last year and played in 12 games.

Clark reaches century mark for tackles in a season

• For the first time since the Hokies joined the ACC, a DB reached the century mark for total tackles. In 2015, CB Chuck Clark recorded 107 total tackles, which was highlighted by his 16 straight games with at least five and his four games a year ago with at least 10 (five for his career).

• He became the first DB to reach 100 since Michael Crawford led the team with 131 during the 2003 season, when the team was in the Big East.

• Since then only four men - Vince Hall (3x, 2005-07), Jack Tyler (2x, 2012-13), Xavier Adibi (2007) and Cody Grimm (2009) - had reached 100 and all were linebackers.

• Also, since 2004, only Hall registered more than 60 solo tackles in a single season (61, 2006) before Clark joined him with 65, which was seventh in the conference. During that 2003 season, four guys, led by Crawford's 73 solo tackles had at least 63.

• In the first two games this season, Clark has had seven and nine tackles, extending his streak of at least five tackles in a game to 18 straight games.

				2016 St	arters G	ame By	Game				
Opponent	RDE	NT	DT	LDE	WHIP	MLB	LOLB	RCB	FR	ROV	LCB
Liberty	Ekanem	Baron	Williams	Mihota	Reynolds	Motuapuaka	Tr. Edmunds	Stroman	Clark	Te. Edmunds	Facyson
Tennessee	Ekanem	Baron	Williams	Mihota	Reynolds	Motuapuaka	Tr. Edmunds	Stroman	Clark	Te. Edmunds	Facyson
B. College											
E. Carolina											
N. Carolina											
Syracuse											
Miami											
Pitt											
Duke											
G. Tech											
Notre Dame											
Virginia											

VIRGINIA TECH FOOTBALL

Stroman back to defense full time, picks off two in opener

 During the 2014 Military Bowl, DB Greg Stroman worked for the first time on the offensive side of the ball, rushing twice for four yards and catching one pass for six.

 Last season, he was used occasionally on offense and actually started one game - NC State (10/9/15) - as a wide receiver. He rushed seven times last year for 12 yards.

 For the 2016 campaign, Stroman is now solely a DB, made a start in the season opener and doubled his output for career interceptions as he entered the game with two picks.

 He became the first Hokie since Brandon Facyson (9/14/13 at East Carolina) to pick off two passes in the game with his effort in the season opener.

Alexander makes his mark in first year with #DBU

- Last year, CB Adonis Alexander made a name for himself pretty early in the season and continued to be a force in the secondary. In just his second game, he intercepted his first pass against Furman (9/12) and in his first start a week later, snagged his second.

 Alexander also sealed the win over NC State by ending Wolfpack quarterback Jacoby Brissett's streak of 241 straight passes without an interception with a pick in the fourth quarter. And at Virginia, he notched INT No. 4 with a third-quarter interception.

• He didn't set the record for interceptions by a freshman, and wasn't second either. That's because Kendall Fuller (6) and current teammate Brandon Facyson (5) hold those two spots when they were freshmen in 2013.

Six true freshmen make debuts in opener, four on defense

In the season opener against Liberty, the defense saw four true freshmen make an appearance on the field, while the offense had two.

DE Jimmie Taylor recorded a tackle, while LB Tayante Beckett and DBs Reggie Floyd and Jovonn Quillen also all saw action.

• WRs Eric Kumah and Divine Deablo appeared in the game on offense.

Motuapuaka touchdowns put him in rare company

 With his 34-yard fumble return for a touchdown at Boston College (10/31/15), LB Andrew Motuapuaka has scored three TDs in his Tech career, joining a very select company. Only eight other Hokies have scored three or more defensive or special teams TDs.

1. DeAngelo Hall

7 (5 PR/1 FR/ 1 INT) 2. Macho Harris

UNCH PA

5 (4 INT/1 KOR)

- 3. André Davis 4 (4 PR) 4. Andrew Motuapuaka 3 (1 INT/2 FR)
 - Xavier Adibi Ike Charlton **Ricky Hall**

Jason Lallis

Eddie Royal

3 (2 INT/1 FR) 3 (2 INT/1 FR) 3 (1 PR/1 BPR/1 RBP) 3 (2 FR/1 INT) 3 (3 PR)





The famed Virginia Tech Lunch Pail has come to symbolize the blue-collar approach of the Hokies' defense under longtime defensive coordinate Bud Foster.

In 1995, Foster served as co-defensive coordinator with Rod Sharpless, whose mother-in-law found the original Lunch Pail in Mercerville, New Jersey. The pail once belonged to a coal miner and after a record-setting defensive season, the Lunch Pail became an iconic part of Hokies' lore.



The Pail travels wherever the Hokies go and its care is only entrusted to a defensive leader.



Before the start of every season, a signed mission statement from the defense is placed in The Pail. Then every week, unit goals, team goals and keys to success are placed in The Pail, plus the turf from any road victories.



Since 2007, The Pail has also contained the names of the 32 fallen Hokies taken in the April 16 tragedy.

Corey Moore - whose jersey No. 56 is retired by Tech - is the only player who has ever earned lifetime possession of an incarnation of The Pail from Foster.

LONGEST TENURED FBS ASSISTANTS ACTIVE and CONTINUOUS

Only nine assistant coaches in the country have been at their schools since 1996, and Virginia Tech has two of them.

- 1. 1983 Gary Campbell Oregon RBs
- 2. 1987 *Bud Foster Virginia Tech Assoc. HC, DC
- 3. 1993 Jerry Brown Northwestern Asst. HC, DBs
- 1993 Don Pellum Oregon LBs 5. 1994 Odell Haggins - Florida State
- Assoc. HC, DTs
- 1994 Mo Latimore Kansas State DLs 7. 1996 Charley Wiles - Virginia Tech DL
- 1996 Andy Hill Missouri

Assoc. HC, WRs 1996 Dale Pehrson - Navy DC, DLs

* - Tech's Foster, who became the Hokies' defensive coordinator in 1995, is also the nation's longest-tenured DC. Ohio State's Luke Fickell is the second-longest, taking over the Buckeyes' DC duties in 2005.

courtesy of CoachingSearch.com's Chris Vannini

TECH AMONG FBS LEADERS

1996 – PRESENT

Rank	Category	No.
1st	Sacks	752.0
1st	Interceptions	348
1st	INT Return TDs	44
1st	Third-Down Pct.	31.5
1st	Sack Yards	-5,193
1st	Completion Pct.	50.4
1st	INT Pct.	4.5
1st	TD/INT Ratio	0.75
T-1st	Passer Rating	105.8
2nd	Total Defense	302.6 ypg
2nd	Pass Defense	186.9 ypg
T-3rd	Takeaways	557
6th	Rush Defense	115.7 урд

THE LUNCH PAIL П BY THE NUMBERS UNDER FOSTER

- 90-1 when holding foes to 10 points or fewer
- 67 defensive TDs
- 48 different Hokies have scored defensive TDs
- 40 players selected in NFL Draft
- 41 games with three or more INTs
- 30 shutouts
- 9 players drafted in first or second rounds
- 3 players earned Super Bowl rings LB Cornell Brown, S Pierson Prioleau, S Kam Chancellor
- 3 Pro Bowlers S Kam Chancellor, CB Brandon Flowers, CB DeAngelo Hall

CAREER/ACTIVE STARTS CHART

	<u>2016</u>	Streak	Career
Ludwig (P)	2	2	2
Slye, J. (PK/KO)	2	28	28
Taylor, C. (LS)	2	4	4

STARTED EVERY GAME IN 2016

Three Hokies: Ludwig, Slye, Taylor.

LONGEST ACTIVE STREAKS 28 Slye

SPECIAL TEAM SCORES 1987 - PRESENT

- 55 Total TDs scored by special teams 20 punt returns
 - last Greg Stroman (67 yds) vs. Tulsa (12/16/15)
 - 20 blocked punts
 - last Anthony Shegog (19 yds) at Purdue (9/19/15)
 - 9 kickoff returns last Demitri Knowles (93 yds) at North Carolina (10/6/12)
 - 4 blocked field goals last D.J. Parker (78 yds) vs. Georgia Tech (9/24/05)
 - 1 fumble recovery last Tee Butler (in End Zone)
 - vs. Syracuse (10/16/99) 1 fumble return
 - last Andrew Motuapuaka (on KO) vs. Western Michigan (9/27/14)
- 11 Total safeties resulted on special teams last vs. Liberty (9/3/16)

BLOCK PARTY

Over the past 30 seasons, Tech special teams have blocked 67 punts, 41 field goal attempts and 28 point-after attempts for a total of 136 in 363 games - approx. 1 every 2.7 games.

2016 Starters Game By Game **Opponent LS** Κ P Liberty Ludwig Taylor Slye Tennessee Ludwig Taylor Slye B. College E. Carolina N. Carolina Syracuse Miami Pitt Duke G. Tech Notre Dame Virginia

VIRGINIA TECH FOOTBALL

SPECIAL TEAMS

Beamer's retired No. 25 makes a return to the field

Head coach Justin Fuente and the Hokies will pay homage to Frank Beamer and Virginia

Tech's legacy of excellence on special teams this season by selecting a special teams player of the week who will wear No. 25.

· With Coach Beamer's blessing, his retired No. 25 will be worn by a player who exemplifies the role special teams played during Virginia Tech's rise to national prominence.

"I'm so very humbled by this thoughtful gesture by Coach Fuente," Beamer said. "I grateful that he reached out for my blessing to use the number 25 in this way.

• "I'm really honored that a member of the special teams will get to wear my old number every week. Of course, it's not just a recognition of me, it's about all those coaches and kids who made special teams part of our identity at Virginia Tech."

"25" G	ame By Game
Opponent	Honoree
Liberty	Steven Peoples
Tennessee	Sean Huelskamp
B. College	
E. Carolina	
N. Carolina	
Syracuse	
Miami	
Pitt	
Duke	
G. Tech	
Notre Dame	
Virginia	

Slye ties school record for field goals, moving up all-time lists

 Last season, Tech kicker Joey Slye was 23 of 30 on field goal attempts, and in his career is now 46 of 63. His 23 makes in 2015 tied the school record set by Dustin Keys in 2008. The junior is 22 shy of Shayne Graham's school record of 68 makes, and is currently fourth.

• On the all-time scoring list at the school, Slye is ninth with 213 points and is eighth among kickers, with Don Wade (1981-84) next on that list with 224 points. He led Tech with 110 points last year and was the first Hokie since Chris Hazley (2010, 116 points) to reach the century mark in a single season.

Tech Career FG Leaders

Tech Career FG L	eaders		Tech Career Scoring Leaders					
Name	Years	FGs	Name, pos.	Years	Pts			
1. Shayne Graham	1996-99	68	1. Shayne Graham, K	1996-99	371			
2. Brandon Pace	2003-06	58						
3. Chris Kinzer	1985-88	47	8. Don Wade, K	1981-84	224			
4. Joey Slye	2014-	46	9. Joey Slye, K	2014-	219			
5. Cody Journell	2010-13	44	10. Kevin Jones, RB	2001-03	210			

Slye almost automatic inside 40 yards

In his career, Joey Slye is 29 of 32 (90.6 percent) from inside 40 yards and has made 12 straight dating back to his only miss from that distance last year - a 37-yard attempt at East Carolina (9/26/15). Ironically, his only other misses from inside 40 were blocked kicks during his freshman year.

• Of note, Slye's career long is 49 yards, and so has never made a kick over 50 (missed all eight attempts). Inside of 50 yards, Slye is 46 of 55 (83.6 percent) from inside 50.

Ludwig with a big foot to fill

• Mitchell Ludwig took over the punting duties from school record holder A.J. Hughes, who was the starting punter for Tech for four years and set a school record and finished second in the ACC in number of punts (310) and yards punting (12,962).

The last player to punt a ball before Hughes was Hunter Windmuller, who attempted one punt that went 49 yards during the 2013 season versus Western Carolina (9/7/13).

 Before that, in 2011, the team used three punters, none of whom attempted more than 25 and the leader, in terms of average, was WRr Danny Coale at 43.5 ypp on 13 punts.

Stroman set to climb charts for punt returners

- Just starting his third season at Tech, Greg Stroman is already fifth all-time in the school's record book for career punt returns with 70 and his 512 return yards rank him 13th.

• If he hits his season average of 33 returns and approximately 250 yards in returns, that would give him 100 returns and almost 750 yards. In Tech's history, only two men have ever returned more than 100 punts, John Ludlow (136, 1979-82) and Eddie Royal (111, 2004-07), while Royal is the only man to go over 900 yards in punt returns.



ALUMNI STADIUM • CHESTNUT HILL, MASS. • OCTOBER 31, 2015 • ATTENDANCE: 28,108

CHESTNUT HILL, Mass. – Travon McMillian rushed for 105 yards, Joey Slye booted four field goals and the Hokies' defense scored a touchdown, helping Virginia Tech down the Boston College Eagles 26-10 in an ACC game played at Alumni Stadium. The win snapped the Hokies' two-game losing streak.

The Eagles came into the game ranked in the top 10 nationally in nine defensive categories, but the Hokies got off to a good start, and the Eagles offense, which has struggled much of the season, couldn't make up the difference.

Tech's defense held the Eagles to just 218 yards and forced four turnovers, including three fumbles, and it didn't give up a touchdown until the fourth quarter. Tech's offense finished with 275 yards of offense, led by McMillian's 105 rushing and Michael Brewer's 180 throwing.

Tech's defense accounted for the Hokies' second touchdown, as mike linebacker Andrew Motuapuaka stripped Jordan Gowins of the ball at the BC 34 and then grabbed it. He returned it 34 yards for a touchdown, and Slye's extra point gave Tech a 17-0 lead with 11:01 left in the first half.

The Eagles finally got on the board toward the end of the third. An 11-play, 59yard drive ended when Mike Knoll hit a 29-yard field goal that cut the Hokies' lead to 23-3 with 3:26 left in the third. The Eagles added a touchdown on a 3-yard run by Richard Wilson with 8:09 left in the game.

GAME NOTES

- Joey Slye tied a career-high with four made field goals going 4-for-4.
- Travon McMillian had 32 rush attempts, the most by a Tech player since Ryan Williams in 2009.
- The three recovered fumbles by the Hokies were the most since 2009 vs. NC State.

SCORING		1	2	3	4		F	
Virginia Tech		10	10	3	З	-	26	
Boston College		0	0	3	7	-	10	
VT (06:44 - 1st)	-	Phi	illips 2	7 pas	s froi	n B	rewer	(Slye kick)
VT (01:13 - 1st)	-	Sly	e 47 F	G				-
VT (11:01 - 2nd)	-	Mo	tuapu	aka 3	4 fum	ble	returr	n (Slye kick)
VT (00:00 - 2nd)	-	Sly	e 38 F	G				-
VT (07:40 - 3rd)	-	Sly	e 32 F	G				
BC (03:26 - 3rd)	-	Kn	oll 29	FG				
BC (08:09 - 4th)	-	Wi	lson 3	rush	(Kno	ll kio	ck)	
VT (01:21 - 4th)	-	Sly	e 32 F	G				
	~							

TEAM STATS	VT	BC
First downs	17	15
Rushing yds.	46-81	35-75
Passing yds.	194	143
Return yds.	64	148
Passes	16-23-1	8-21-1
Punts-avg.	7-40.6	7-38.7
Fumbles-lost	2-1	4-3
Penalties-yds.	11-98	6-48
Time of poss.	34:43	25:17

INDIVIDUAL STATS

Rushing —VT: McMillian 33-105, Motley 3-(-2), Brewer 5-(-29), Rogers 3-6, Stroman 1-3, TEAM 1-(-2); BC: Fadule 15-53, Willis 10-11, Rouse 3-9, Alston 2-6, Wilson 2-4, Wolford 1-(-1), Gowins 1-(-1), Flutie 1-(-6) **Passing** —VT: Brewer 15-21-1, 180, Ford 1-1-0 14; BC: Fadule 8-20-1 143, Flutie 0-1-0 0

Receiving VT: Phillips 6-87, Ford 3-51, Hodges 3-34, Rogers 2-8, Brewer 1-14, Malleck 1-0; BC: Callinan 2-43, Rouse 2-53, Sweeney 1-18, Dudeck 1-3, Alston 1-1, Robinson 1-25

FOOTBALL HISTORY

All-Time Tech Record (1892-present; 123 seasons)

Overall	720*-458-46
Conference	233-165-21
In Blacksburg	
Behind Lane Hall (1892)	
Sheib Field (1894-1901)	
Gibboney Field (1902-08)	19-2-0
Miles Field (1909-25)	60-3-3
Miles Stadium (1926-64)	67-25-4
Lane Stadium (1965-; 52nd se	eason) 211-80-6

On the road	197-216-14
Neutral sites	151-131-19
Televised games	200-99
Overtime games	
When ranked	153-52-1
Opponent ranked	51-87-1
Both teams ranked	
VT ranked higher	
- includes forfeit by Temple during 1986 season	11-14

	Tech	Opponent
Total points scored (Ave.)	25,001 (20)	17,483 (14)
Most Points Scored	99 (1919)	77 (1973)
Fewest Points Scored	0 (1995)	0 (2012)
Shutouts By (last)	246 (2012)	144 (1995)
Largest Margin of Victory	99 (1919)	71 (1973)
Smallest Margin of Victory	1 (2014)	1 (2004)

LARGEST COMEBACKS

1987 - PRESENT

Biggest Second-Half Comeback Victories:

15 points	Virginia (1995)
trailed 29-14 after 3rd	won 36-29

14 points	North Carolina (2008)
trailed 17-3 in 3rd	won 20-17

11 points	Louisville (2004)
trailed 24-13 in 4th	won 35-24

Biggest Total Comeback Victory:

20 points	Duke (2012)
trailed 20-0 in 1st	won 41-20

TECH IN OVERTIME (6-6)

Date	Opponent	<u>Tech</u>	<u>Opp</u>	Result	<u>In</u>
9/19/98	at Miami	27	20	W	OT
11/9/02	at Syracuse	42	50	L	зот
11/15/03	at Temple	24	23	W	OT
1/3/12	vs. Michigan	20	23	L	OT
9/3/12	Georgia Tech	20	17	W	OT
11/17/12	at Boston College	30	23	W	OT
12/28/12	vs. Rutgers	13	10	W	OT
9/21/13	Marshall	29	21	W	зот
11/16/13	Maryland	24	27	L	OT
11/22/14	at Wake Forest	3	6	L	2OT
10/24/15	Duke	43	45	L	4OT
11/21/15	North Carolina	27	30	L	ΟΤ

TECH QBS - STATS IN FIRST TWO CAREER STARTS - LAST 29 YEARS With Jerod Evans making his first career start against Liberty, it's worth noting that Virginia Tech quarterbacks in the last 29 years are a combined 15-4 in their first career starts, including winners in 13 straight games. Here's a list of the 19 Tech quarterbacks first two starts over the past 29 seasons and their numbers in those starts.

			F	Passing	g			R	lushin	g			
Quarterback	Date	Opponent	Comp-Att.					Att.	Yards	TD	Total Yards	5 Total TDs	Result
Jerod Evans, Jr.	Sept. 3, 2016	Liberty (G1)	20-32	221	4	0		5	46	0	267	4	W, 36-13
	Sept. 10, 2016	vs. Tennessee	20-28	214	1	0		16	18	0	232	1	L, 24-45
First 2 starts			40-60	435	5	0	66.7	21	64	0	499	5	1-1 (60)
Brenden Motley, r-Jr.	Sept. 12, 2015	Furman (G2)	16-24	233	2	0		4	38	1	271	3	W, 42-3
	Sept. 19, 2015	at Purdue	15-24	220	2	0		15	24	1	244	3	W, 51-24
First 2 starts			31-48	453	4	0	64.6	19	62	2	515	6	<u>2-0 (93)</u>
Michael Brewer, r-Jr.	Aug. 30, 2014	William & Mary (G1)	23-30	251	2	1		3	21	0	272	2	W, 34-9
First 0 starts	Sept. 6, 2014	at #8 Ohio State	23-36	199	2	2	co 7	10	16	0	215	2	W, 35-21
First 2 starts Logan Thomas, r-So.	Sept. 3, 2011	Appalachian State (G1)	46-66 9-19	450	<u>4</u> 2	<u>3</u>	69.7	<u>13</u> 3	37 16	0 0	487 165	<u>4</u> 2	2-0 (69) W, 66-13
Logan momas, 1-30.	Sept. 10, 2011	at East Carolina	9-19 8-20	149 91	2	1		12	67	0	158	2	W, 17-10
First 2 starts	Sept. 10, 2011	at East Garolina	17-39	240	2	1	43.6	15	83	0	323	2	2-0 (83)
Tyrod Taylor, Fr.	Sept. 15, 2007	Ohio (G3)	18-31	287	0	0	40.0	10	8	1	295	1	W, 28-7
Tyrod Taylor, Th	Sept. 22, 2007	William & Mary	6-13	72	1	Ő		5	52	ò	124	1	W, 44-3
First 2 starts	0001. 22, 2007	vvillari a mary	24-44	359	1	ŏ	54.5	15	60	ĩ	419	2	<u>2-0 (72)</u>
Sean Glennon, r-So.	Sept. 2, 2006	Northeastern (G1)	15-18	222	3	1		3	-2	0	220	3	W, 38-0
,	Sept. 9, 2006	at North Carolina	10-17	66	0	0		2	-4	0	62	0	W, 35-10
First 2 starts			25-35	288	3	1	71.4	5	-6	0	282	3	2-0 (73)
Marcus Vick, r-Jr.	Sept. 4, 2005	at NC State (G1)	10-21	108	1	0		13	31	0	139	1	W, 20-16
,	Sept. 10, 2005	at Duke	12-19	172	3	1		4	-12	0	160	3	W, 45-0
First 2 starts	· ·		22-40	280	4	1	55.0	17	19	0	299	4	2-0 (65)
Bryan Randall, So.	Sept. 12, 2002	#16 Marshall (G3)	5-12	101	0	0		7	36	0	137	0	W, 47-21
	Sept. 21, 2002	at #19 Texas A&M	10-11	119	0	0		17	14	0	133	0	W, 13-3
First 2 starts			15-23	220	0	0	65.2	24	50	0	270	0	2-0 (60)
Grant Noel, r-Jr.	Sept. 1, 2001	Connecticut (G1)	16-20	267	3	0		3	6	0	273	3	W, 52-10
	Sept. 8, 2001	Western Michigan	13-25	144	1	0		7	11	1	155	2	W, 31-0
First 2 starts			29-45	411	4	0	64.4	10	17	1	428	5	2-0 (83)
Michael Vick, r-Fr.	Sept. 4, 1999	James Madison (G1)	4-6	110	0	0		4	54	3	164	3	W, 47-0
	Sept. 23, 1999	Clemson	7-17	88	0	3		12	41	0	129	0	W, 31-11
First 2 starts			11-23	198	0	3	47.8	<u> 16 </u>	95	3	293	3	2-0 (78)
Dave Meyer, r-Fr.	Sept. 26, 1998	Pittsburgh (G4)	7-9	98	0	1		7	-7	0	91	0	W, 27-7
First & starts	Sept. 11, 1999	UAB	12-21	144	1	3		6	-4	0	140	1	W, 31-10
First 2 starts	N 4 4000		<u>19-30</u>	242	1	4	63.3	13	-11	0	231	1	<u>2-0 (58)</u>
Nick Sorensen, r-Fr.	Nov. 1, 1997	UAB (G8)	7-15	84	1	2		8	65	0	149	1	W, 37-0
Eirst 9 starts	Oct. 8, 1998	at Boston College	6-10	72	0	2	52.0	16	-15 50	0 0	57	0 1	W, 17-0 2-0 (54)
First 2 starts Al Clark, r-Jr.	Aug. 30, 1997	at Rutgers (G1)	<u>13-25</u> 7-10	156 149	<u>1</u> 2	<u>4</u> 1	52.0	24 7	<u> </u>	1	206 268	3	<u>2-0 (54)</u> W, 59-19
Al Clark, I-Jr.	Sept. 13, 1997	Syracuse	5-11	149	1	0		5	31	0	134	1	W, 39-19 W, 31-3
First 2 starts	Sept. 15, 1997	Oylacuse	12-21	252	3	1	57.1	12	150	1	402	4	2-0 (90)
Jim Druckenmiller, r-Jr.	Sept. 7, 1995	Boston College (G1)	21-42	296	1	0	57.1	2	-5	0	291	1	L, 14-20
Jim Druckerinnier, r Jr.	Sept. 16, 1995	Cincinnati	12-32	135	0	3		14	25	õ	160	0	L, 14 20 L, 0-16
First 2 starts	0001. 10, 1000	Onioinnati	33-74	431	1	3	44.6	16	20	ŏ	451	1	0-2 (14)
Treg Koel, r-Jr.	Oct. 24, 1992	#1 Miami (G7)	4-15	38	0	1	11.0	1	-9	0	31	0	L, 23-43
nog nooij i pri	000.2.1, 1002				-	-only	start		-	-		· ·	_, _ 0 . 0
Only start			4-15	38	0	1				0	31	0	<u>0-1 (23)</u>
Maurice DeShazo, r-So.	Sept. 5, 1992	James Madison (G1)	5-8	195	2	0		9	46	1	241	3	W, 49-20
	Sept. 12, 1992	at East Carolina	7-18	98	0	2		12	37	1	135	1	L, 27-30
First 2 starts	- - - - - - - - - - -		12-26	293	2	2	46.2	21	83	2	376	4	1-1 (76)
Rodd Wooten, r-So.	Nov. 18, 1989	at NC State (G11)	9-16	146	0	1		7	-16	0	130	0	W, 25-23
,	Sept. 15, 1990	at East Carolina	4-9	38	0	0		3	1	0	39	0	W, 24-23
First 2 starts			13-25	184	0	1	52.0	10	-15	0	169	0	2-0 (49)
Cam Young, r-Jr.	Nov. 5, 1988	at Louisville (G9)	15-23	137	0	1		12	-40	0	97	0	L, 3-13
-	Oct. 7, 1989	at #9 West Virginia	15-22	167	0	0		12	28	0	195	0	W, 12-10
First 2 starts			30-45	304	0	1	66.7	24	-12	0	292	0	1-1 (15)
Will Furrer, r-Fr.	Sept. 3, 1988	at #4 Clemson (G1)	17-36	116	0	2		7	-47	0	69	0	L, 7-40
	Sept. 10, 1988	East Carolina	13-18	158	0	0		2	-7	0	151	0	W, 27-16
First 2 starts			30-54	274	0	2	55.6	9	-54	0	220	0	1-1 (34)

2016 HONORS LIST

S Chuck Clark

Bednarik Award Preseason Watch List ACC Preseason Third Team Defense, Athlon Sports Reese's Senior Bowl Watch List

DE Ken Ekanem

Nagurski Trophy Preseason Watch List ACC Preseason Second Team Defense, Athlon Sports Reese's Senior Bowl Watch List

<u>CB Brandon Facyson</u> ACC Preseason Fourth Team Defense, Athlon Sports

<u>C Eric Gallo</u> Rimington Trophy Preseason Watch List

WR Isaiah Ford

ACC Player of the Week at WR - Pro Football Focus (9/7) Herbie Nominee: Best Kept Secret All-ACC Preseason Football Team Biletnikoff Award Preseason Watch List Maxwell Award Preseason Watch List Preseason All-America Second Team, Athlon Sports ACC Preseason First Team Offense, Athlon Sports

Italics = preseason honor

HOKIES UNVEIL NEW EQUIPMENT TRUCK

The latest addition to the Virginia Tech football roster rolled into Blacksburg Aug. 31 morning on 18 wheels. In partnership with Lawrence Transportation, this 53-foot-long semi trailer will transport tons of equipment, gear and supplies as the Hokies travel this season.

Conder Flag Company of Roanoke performed the wrapping of the trailer that features the same updated graphics and wordmarks featured prominently in the Hokies' football facility. Head coach Justin Fuente's signature terms Hard Smart Tough are also part of the trailer design. It took approximately 16 hours to complete the wrap process over a two-week period.

According to Tech's associate director of equipment services, Sam Nichols, the trailer features LED interior lighting, a 4,000-pound liftgate and walking boards.



TE Bucky Hodges

Mackey Award Preseason Watch List ACC Preseason Second Team Offense, Athlon Sports

OL Jonathan McLaughlin

ACC Preseason Fourth Team Offense, Athlon Sports

RB Travon McMillian

Maxwell Award Preseason Watch List ACC Preseason Third Team Offense, Athlon Sports

FB Sam Rogers

Herbie Nominee: Unsung Hero Preseason FBS Second Team All-American, Football Gameplan Wuerffel Trophy Preseason Watch List Reese's Senior Bowl Watch List

K Joey Slye

Groza Award Preseason Watch List

DB Greg Stroman

ACC Player of the Week at DB - Pro Football Focus (9/7)

OL Wyatt Teller

Outland Trophy Preseason Watch List ACC Preseason Third Team Offense, Athlon Sports

TECH RECEIVES TOP RANKINGS FROM 2017 PRINCETON REVIEW

The Princeton Review came out with its annual college rankings last Wednesday and the publication ranked Virginia Tech at No. 1 in both "Best Quality of Life" and "Their Students Love These Colleges" among 381 colleges and universities nationwide.

The Princeton Review is a college admission services company that offers test preparation services, tutoring and admissions resources, online courses and other various other resources for students. It has been in existence for more than 30 years.

Tech also ranked No. 4 in "Best Campus Food" and No. 7 in the categories of "Happiest Students," "Lots of Race/Class Interaction," and "Town-Gown Relations are Great." Here is a listing of where Virginia Tech ranked:

The Best 381 Colleges

Best Alumni Network	#10
Best Campus Food	#4
Best Quality of Life	#1
Colleges That Pay You Back w/o Aid	#18
Happiest Students	#7
Lots of Race/Class Interaction	#7
Their Students Love These Colleges	#1
Town-Gown Relations are Great	#7

Teams Under Fuente	<u>2016</u>	<u>Career</u>
Home Road		
Neutral		
Grass		
Artificial Turf		
Won Coin Toss	1-0	13-12
Lost Coin Toss	0-1	14-12
Fuente Teams' Record When		
Leading after the 1st quarter		
Trailing after the 1st quarter		
Tied after the 1st quarter Leading at halftime		
Trailing at halftime		
Tied at Halftime		
Leading after 3rd quarter		
Trailing after 3rd quarter	0-1	1-20
Tied after 3rd quarter		
Leading with less than 2:00 to play		
Trailing with less than 2:00 to play		
Tied with less than 2:00 to play		
Scores first		
Opponent scores first Scores 20+ points		
Opponent scores 20+ points		
Holds opponent to 20 points or less		
Game is decided by 3 points or less		
Game is decided by 10 points or less	s0-0	6-10
Fuente Teams' Record When		
Less than 150 yards rushing	0-0	4-18
150+ yards rushing		
200+ yards passing		
300+ yards passing		
300+ yards total offense 400+ yards total offense		
500+ yards total offense		
70+ total plays		
80+ total plays		
Fuente Teams' Record When		
Allowing less than 150 yards rushing		
150+ yards rushing		
200+ yards passing		
300+ yards passing		
300+ yards total offense 400+ yards total offense		
500+ yards total offense	0-0 0-0	0-11 4-5
70+ total plays		
80+ total plays		
Fuente Teams' Record When		
Committing fewer turnovers		
Committing more turnovers		
Turnovers are the same		
Having fewer penalty yards		
Having more penalty yards		
Leading time of possession		
Trailing time of possession Fuente Teams' High & Low Water		
Largest halftime lead		
Largest halftime deficit		
Highest number of plays		
Lowest number of plays	73	48
Opponent highest number of plays		
Opponent lowest number of plays	62	50
Warmest Game Temperature		
Coldest Game Temperature		
Day Games	1-0	13-11
Night Games (5 p.m. kickoff or later)		
Games with temperature 49 or below		
Games with temperatures in 50s		
Games with temperatures in 60s		
Games with temperatures in 70s	1-0	7-5
Games with temperatures in 80s		
Games with temperatures in 90s	0-0	1-3

TAKING OVER A WINNING PROGRAM

Virginia Tech head coach Justin Fuente became the seventh head coach in FBS history to take over a program that had at least 23 consecutive winning seasons before taking the reigns. Below is the complete list.

Years	School	Prior Coaches	New Coach
36	Nebraska	Bob Devaney/Tom Osborne	Frank Solich
33*	Florida State	Bobby Bowden	Jimbo Fisher
25	Alabama	Bear Bryant	Ray Perkins
23	Oklahoma	Jim Mackenzie/Chuck Fairbanks/Barry Switzer	Gary Gibbs
23	Michigan	Bo Schembechler/Gary Moeller/Lloyd Carr	Rich Rodriguez
23	Florida	Six coaches during the span^	Will Muschamp
23	Virginia Tech	Frank Beamer	Justin Fuente

A Galen Hall, Gary Darnell, Steve Spurrier, Ron Zook, Charlie Strong, Urban Meyer
 * Due to NCAA sanctions, the 2006 and 2007 seasons resulted in vacated wins, but were winning seasons before the penalties.

HOKIES = RATINGS

• During Week 2 of the College Football season, ABC received the top three overnights across all its networks and was led by the Hokies' game against Tennessee with the Battle at Bristol getting a 3.8 overnight rating.

Meanwhile, ESPN's stream of the Battle at Bristol was the network's most-

streamed game of the week (86,000 AMA & 403,000 unique viewers).

• The Hokies have brought ESPN a couple other ratings successes, which includes a pair of Top Opening Weekend games and the Most Watched Regular Season CFB Games on ESPN according to SportsMediaWatch.com.

ESPN/ABC Top 5 Opening Weekend CFB Games			Most Wat	ched Reg. Season Games	on ESPN	
Rating*	' Date	Game	Network	Date	Game	Viewers
1. 7.2	Mon, 9/5/05	Miami at Florida State	ABC	11/29/14	Auburn-Alabama	13.53M
2. 6.7	Mon, 9/6/10	Boise State vs. Virginia Tech	1 ESPN	9/12/09	USC-Ohio State	10.59M
3. 6.6	Mon, 9/7/15	Ohio State at Virginia Tech	ESPN	9/7/15	Ohio State-Virginia Tech	10.59M
4. 6.1	Mon, 9/4/06	Florida State at Miami	ESPN	9/6/10	Boise State-Virginia Tech	9.89M
5. 5.8	Sat., 9/2/06	Notre Dame at Georgia Tech	ABC	9/4/06	Miami-Florida State	9.12M
		* - ove	rnight rating			

JUST VIRGINIA TECH, PLEASE

While the full name of the school is Virginia Polytechnic Institute and State University, the school is commonly referred to as "Virginia Tech."

Founded in 1872, as Virginia Agricultural and Mechanical College, the university changed its named to Virginia Polytechnic Institute in 1896.

Fans of the athletic department, as well as media covering the Hokies, shortened the name to VPI, but it eventually became Virginia Tech.

The "State University" was added in 1970 to bring the official title to what it is today.

Those covering Hokie athletics are asked to refer to the university as simply "Virginia Tech."

Virginia Tech University, VPI and SU, VPI&SU, VT or VA Tech are not recognized names and should not be used.

WHAT'S A HOKIE?

That's the most frequently asked question regarding Virginia Tech athletics. The answer leads back to 1896 when Virginia Agricultural and Mechanical College changed its name to Virginia Polytechnic Institute. With the change came the necessity for writing a new cheer and a contest for such a purpose was held by the student body. Senior O.M. Stull won first prize for his "Old Hokie" yell which still is used today.

Later, when asked if "Hokie" had any special meaning, Stull explained the words he used had no hidden or symbolic meaning, but had been thought up in an effort to get attention. Hokie soon became a nickname for all Tech teams and for those people loyal to Tech athletics. Following is the "Old Hokie" yell in its original form:

Hoki, Hoki, Hoki Hy! Tech! Tech! V.P.I.! Sola-Rex Sola-Rah Polytech-Vir-gin-i-a!! Rae, Ri, V.P.I.

VIRGINIA TECH FOOTBALL

TECH\TEAM NOTES\COACH FUENTE VIRGINIA BOX SCORES SPECIALIY STATS PLAVER PAGES

HOKIES ON CURRENT NFL ROSTERS - 16 (as of Sept. 8, 2016)

OL	Nick Becton (IR)	Chicago
Т	Duane Brown	Houston
S	Kam Chancellor	Seattle
S	Antone Exum, Jr. (IR)	Minnesota
СВ	Brandon Flowers	San Diego
СВ	Kendall Fuller	Washington
WR	Corey Fuller (PUP)	Detroit
СВ	Kyle Fuller	Chicago
OL	Laurence Gibson (PS)	Chicago
СВ	DeAngelo Hall	Washington
LB	Dadi Nicolas	Kansas City
G	Vinston Painter (PS)	Washington
WR	Eddie Royal	Chicago
DE	Darryl Tapp	New Orleans
QB	Tyrod Taylor	Buffalo
QB	Logan Thomas (PS)	N.Y. Giants

IR - Injured Reserve PS - Practice Squad PUP - Reserve/Physically unable to perform





TWO-TIME NFL COACH OF THE YEAR

Bruce Arians took a long and winding path before finally becoming an NFL head coach. This former Tech quarterback has a penchant for getting the best out of passers at the pro level with his notable pupils including Super Bowl champions Peyton Manning and Ben Roethlisberger, as well as the likes of Carson Palmer and Andrew Luck.

BRUCE ARIANS Quarterback – Virginia Tech (1972-74) Head Coach – Arizona Cardinals (2013-present)

- Associated Press NFL Coach of the Year Indianapolis Colts (2012)
- Associated Press NFL Coach of the Year Arizona Cardinals (2014)



Bruce Arians pictured (left) as a Virginia Tech quarterback, and most recently as head coach of the Arizona Cardinals, proudly sporting his Hokies' swag.



OTHER HOKIES IN NFL ROLES

Malcolm BlackenWashingtonEugene ChungPhiladelphiaKeith GrayPhiladelphiaAnthony MidgetHoustonChris PeduzziPhiladelphiaNick RaponeArizonaNick SorensenSeattleTodd WashingtonBaltimore

Director of Player Development Assistant O-Line/Tight Ends/Run Game Assistant Strength & Conditioning Assistant Secondary Head Athletic Trainer Defensive Backs Asst. Special Teams/Asst. DBs Assistant Offensive Line

EUGENE CHUNG



A TRUE HOMEFIELD ADVANTAGE



NO. 1

Best Homefield Advantage in College Football (Rivals.com)

Lane Stadium doesn't blow people away by the brute strength of a massive stadium, but with knowledgeable fans that always reach a frenzied pitch at the right time, the Hokies make the most of their numbers.

Every good stadium has at least one end designed for deafening noise levels, and the enclosed South End Zone at Lane Stadium fits the bill perfectly. Holding more than 11,000 screaming Virginia Tech fans, the section amplifies noise and renders audibles useless. That's not to mention the isolation factor. With the nearest major airport nearly 45 minutes away, opponents' fans are never out in force at Lane Stadium.

NO. 2 Best College Football Town in America (USA Today Survey)

NO. 2 Scariest Venue for Opposing Teams (ESPN the Magazine)

The two loudest places I've ever seen a game are Lane Stadium and the Orange Bowl, but the Hokies' home crowd is a lot more consistent. The whole place rocks when they crank up "Enter Sandman." I remember watching a decent BC team go there on a Thursday night and completely melt down.

NO. 2 Best Entrances in College Footbal (Sports Illustrated)

This entrance is one of the purest slices of Americana you will ever experience.

NO. 6

College Football Stadium & Tailgate Fans Should Visit Before They Die (Bleacher Report)

NO. 7

Loudest College Football Stadium (Bleacher Report)

LANE STADIUM FAST FACTS

Capacity	
Seasons	52nd in 2016
Inaugural Season	
Construction Began	April 1964
New Press Box/West Side C	completed 2006
South End Zone Expansion	
Longest Tech Win Streak	16 games
	9/4/99 - 10/13/01)
Elevation Above Sea Level	2,057 feet

LANE STADIUM - HOME OF THE HOKIES

Rising high into the mountainous sky of the New River Valley, Virginia Tech's Lane Stadium enters its 51st year of football competition in 2015. The Tech football team has enjoyed over two decades of success, going to 23 straight bowl games and winning 10 or more games eight straight seasons from 2004-11. A big part of that success is the home-field advantage the Hokies enjoy at Lane Stadium/Worsham Field.

Sitting at roughly 2,057 feet above sea level, the stadium is the second-highest among all FBS schools in the eastern United States, trailing only Appalachian State (3,300). Completed in 1965, Lane Stadium/Worsham Field has gone through numerous changes, renovations and additions. But through it all, it has always been regarded as one of the finest places to watch – and toughest places for opponents to play – a college football game.

THE HOKIE STONE

Before each home football game, Virginia Tech football players and coaching staff enter Lane Stadium through a tunnel. On the stadium-side entrance to Worsham Field, they pass beneath a Hokie Stone, which they touch for good luck and is flanked by these words: "For those who have passed. For those to come ... Reach for Excellence."

ENTER SANDMAN

The history behind Virginia Tech's use of Metallica's "Enter Sandman" started during the 2000 season. That summer Tech added a new scoreboard to Lane Stadium and the athletics marketing team decided to use the scoreboard for an entrance video. The group considered "Welcome to the Jungle" by Guns N' Roses and "Sirius" by the Alan Parsons Project before settling on "Enter Sandman." It has been the entrance song for the Hokies ever since.

MILESTONE GAMES

Inaugural Game & Win	DATE 10/2/65	OPPONENT William & Mary	RESULT W 9-7
First Televised Game	10/29/66	Florida State	W 23-21
First Night Game	11/25/82	Virginia	W 21-14
First Win Under Beamer	10/3/87	Navy	W 31-11
First ESPN Game	11/24/90	Virginia	W 38-13
Worsham Field Dedicated	9/5/92	James Madison	W 49-10
First BIG EAST Game	9/26/92	West Virginia	L 16-7
First BIG EAST Win	10/16/93	Temple	W 55-7
100th Win	9/22/94	West Virginia	W 34-6
First Thursday Night Game	9/22/94	West Virginia	W 34-6
Program's 1,000th Game	9/4/99	James Madison	W 47-0
First College Gameday			
Appearance	10/16/99	Syracuse	W 62-0
First ACC Game & Win	9/18/04	Duke	W 41-17
200th Win	10/13/12	Duke	W 41-20
Beamer's Final Home Win	10/9/15	N.C. State	W 28-13
Beamer's Final Home Game	11/21/15	North Carolina	L 30-27 OT

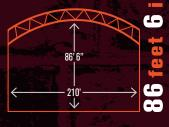


VIRGINIA TECH PRACTICE FACILITY



2 737 jets can fit inside the building (nose to tail)

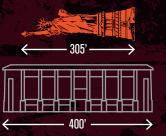
Over 86 feet from the field to the bottom of the truss – a must for the kicking game!



Square feet of glass and translucent panels, which is just over half an acre

11,213 Square feet of Hokie Stone on the facade 1,200 Tons of specially engineered steel were utilized

The Statue of Liberty could easily fit inside the facility





60,000 Square feet of precast concrete panels with the majority of weighing over


0

UT PROSIM



Porticoes feature the same values as the eight pylons of Virginia Tech's War Memorial: Brotherhood, Honor, Leadership, Sacrifice, Service, Loyalty, Duty and Ut Prosim





2016 VIRGINIA TECH FOOTBALL NUMERICAL

36 Adenia AksanderCB 1 Isahar Korders 2 WR 6*2 10*1 Jackson/Wile, Fla. Carridon Cablelo 83 Daniel Baley	#	NAME		<u>#</u>	NAME	VL	POS	нт	WT	YR	HOMETOWN	HS/LAST SCHOOL
Bits Ch 3 Greg Storman 2 DB 6 (*) 160 Jr. Bitstow, Va. Stonewall Jackson 60 Woody Baron	36			1	Isaiah Ford	2	WR	6' 2"	195	Jr.	Jacksonville, Fla.	Trinity Christian
35 Enkk Bank- Wacky Bank CB 4 Ken Ekanem 3 DE 6" 20 Post-						-	DB				'	
60 Woody Baron		Daniel Bailey	OL	3	Greg Stroman				180			Stonewall Jackson
14 Toxane Backett LB 5 Cam Philipe 2 WR 6'' 199 J. Laurej, Md. Danktha 27 Dominic Benson - 6 Mook Rynolds 2 TE 6''' 245 Fr. Virginia Beach, Va. Bysolde 15 Jaylen Bradshaw WR 6'' 100 Fr. Virginia Beach, Va. Bysolde Banedictine Banedictine 15 Jaylen Bradshaw WR 8'' 100 Fr. None Mountain, Gau Christiansburg Banedictine	35	Erikk Banks	CB	4	Ken Ekanem	3	DE				,	
40 Emmanuel BelmarLB 6 Mook Reynolds 1 FS 6'0" 183 So. Greenebor, N.S. Norther Guilford 42 Eiska Boyd CB 8 Nigel Windt Bayelade Bayelade Bayelade 82 Xavier Burke TE 9 Breadmondey CB 6'1' 183 FF. Chinonal, Va. Bayelade 82 Xavier Burke TE 9 Breadmoltey CB 6'4' 28' FF. Gina Allen, Va. Nach Central 82 Auden Carnon OL 11 Jack Cick - OB 6'3' 218' FF. Gina Allen, Va. Date Central	60	Woody Baron	DT			-						
27 Dorninic Benson	14	Tavante Beckett	LB	5	Cam Phillips	2						
42 Einha Boyd. CB 8 Nigel Williams	40	Emmanuel Belmar	LB	6	Mook Reynolds	1	FS		183	So.	Greensboro, N.C.	Northern Guilford
15 Jaylen Bräckhaw	27	Dominic Benson		7	Bucky Hodges	2	TE	6' 7"	245	r-Jr.	Virginia Beach, Va.	Salem
B2 Xaiver Burke TE 9 Khail Ladler - CB 6'11 18 Fr. Store Mount, Ga. MGA Academy 52 Austin Cannon QL 11 Jack Click - QB 6'3' 218 r-Fr. Gin Allen, Ya Deep Run 86 G.J. Carroll WMR 11 Houstun Gaines DE 6'3' 218 r-Fr. Store Mount, N.C. Nash Central 86 G.J. Carroll WMR 6'10' 175 Sole Bradshaw VR Fore Carroll Nash Central 90 Fore Carroll Dial Bradshaw RS 6'1' 171 Togs Bradshaw Sole Mount, N.C. Sole Mount, N.C. Sole Mount, N.C. Soler Mount, N.C. Molan Choine Soler Mount, N.C. Molan Choine Soler Mount, N.C. Soler Mount, N.C. <td>42</td> <td>Elisha Boyd</td> <td> CB</td> <td>8</td> <td></td> <td>-</td> <td>WR</td> <td>6' 2"</td> <td>180</td> <td>Fr.</td> <td>Virginia Beach, Va.</td> <td>Bayside</td>	42	Elisha Boyd	CB	8		-	WR	6' 2"	180	Fr.	Virginia Beach, Va.	Bayside
89 Wright Bynum, LS 9 Brandon Motey 2 CB 6'4' 200 r-Sr. Christansburg Vale Christansburg 36 Alden Carpenter, WR 11 Jack Click - DE 6'3' 218 r-Fr. Rocky Moun, N.C. Nash Central 30 Eron Carter, UB 13 Christ Durkin - TE 6'1' 214 r-Fr. Rocky Moun, N.C. Nash Central 61 Kiyć Chung, OL 15 Jaylen Bradshaw - WR 6'1' 109 r-Fs. Chesspaek, Va. Oscar Smith 11 Jack Click, OB 17 Jaklackson OB 6'1' 109 r-Fs. Asiland, Xa. Salane 85 Sean Dariel WR 18 Chask Murmau OB 6'2' 213 r-Fs. Asiland, Xa. Salane 80 Dorine Deablo. WR 18 Chask Murmau OB 6'2' 213 r-Fs. Asiland, Xa. Salane Salane Salane	15	Jaylen Bradshaw	WR	8	Nigel Williams	3	DT	6' 2"	297	r-Sr.	Richmond, Va.	
52 Ausin Cannon. OL 11 Jack Click - OB 6'3' 218 -Fr. Ginx Allen, Ya Deep Run 86 Alden Carpenter. WR 11 Housin Murphy - WR 5'10' 175 So. Prine Blitf, Ark. Dollarway 86 Matt Christ. OL 14 Tavante Beckett - E. 5'10' 221 r-So. Chesapeake, Va. Dollarway Dollarway 19 Chuck Clark. OB 16 Coleman Fox - RB 5'11' 173 Salen, Mas. Salem 19 Chuck Clark. OB 16 Coleman Fox - RB 6'1' 171 Transmon Minor - BB 6'1' 221 r-So. Anahot, Va. Salem Salend. Va. Salend. V	82			9		-	CB		183	Fr.	Stone Mountain, Ga.	IMG Academy
36 Alden Carpenter, WR 11 Houshun Gaines - DE 6'3' 248 r-Fr. Rock Mount, N.C. Nash Central 30 Eron Carter LB 13 Chris Durkin - TE 6'4' 23 r-So. Poland, Noin Uraulne 61 Kyle Chung QL 14 Tavante Beckett LB 6'1' 129 r-So. Polapoke, Va. Oscar Smith 91 Pack Click	89	Wright Bynum	LS	9	Brenden Motley	2	QB	6' 4"	230	r-Sr.	Christiansburg, Va.	Christiansburg
B6 C.J. Carcell. WR To Henrik Murphy - V/R 5'10" 175 So. Pine Burlin, Ark. Delanvay B5 Matt Christ. OL 14 Tavante Beckett - E.B 5'10" 214 Fr. Chesapeake, Va. India River B1 Christongano. DE 15 Jaylen Pardeshaw Van Sol Chesapeake, Va. Salem B1 Jakex Click. QB 17 Jakey Click. CB To Sol Virginia Beach, Va. Salem B2 Christoningham. TE 18 Raymon Miror UB Clock Sol Soline Benedicine B3 Boine Demark. WR 18 Chase Murmau CB Cloc 205 Solink. La endowing Markings	52			11	Jack Click	-	QB	6' 3"	218	r-Fr.	Glen Allen, Va.	Deep Run
30 Eron Carter. LB 51 Chris Durkin ⁴ - TE 6 ⁴ 223 r-So. Poland, Diro Utrainline ⁴ 61 Kyle Chung OL 14 Tavante Beokett - UR 6 ¹¹ 102 r-So. Chesapeake, Va. Oscar Smith 11 Jack Cick. OB 17 Jabque Aleyne 1 F-So. F-So. Vergin Beach, Va. Oscar Lakes 24 Jugic Cick. OB 17 Jabque Aleyne 1 F-So. Aleido Alava, A	36	Alden Carpenter	WR	11	Houshun Gaines	-	DE	6' 3"	248	r-Fr.	Rocky Mount, N.C.	Nash Central
65 Matt Christ	86	C.J. Carroll	WR	12	Henri Murphy	-	WR	5' 10"	175	So.	Pine Bluff, Ark.	Dollarway
61 Kyle Chung	30			13	Chris Durkin	-	TE	6' 4"	223	r-So.	Poland, Ohio	Ursuline
19 Chuck Clark. DB 16 Coleman Fox - RB 6'11' 179 Ger. Salem Salem 72 Augie Conte. -OL 17 Josh Jackson - CB 6'1' 177 Son Hapue Alleyne - CB 6'1' 178 Son Hapue Alleyne - CB 6'1' 183 Fr. Machanceville, Va. Lee-Davie 81 Son Dooley. DE 2 Terrell Edmunds ROV 2 Anthony Shegg LB 2'05 Fr. Machanceville, Va. Nont Stafford 13 Chris Durkin TTE Range Edmunds ROV 2 Anthony Shegg LB 2'136 Fr. Machanceville, Va. Nont Stafford 14 Ferenalindunds ROV	65	Matt Christ	OL		Tavante Beckett	-					Chesapeake, Va.	
11 Jack Click	61	Kyle Chung	OL	15	Jaylen Bradshaw	-	WR	6' 1"	202	r-So.	Chesapeake, Va.	Oscar Smith
12 Augie Conte. OL 17 Josh Jackson - CB 6' 1' 211 Fr. Ann Arbor, Mich. Saline 39 Sean Daniel. WR 18 Chase Mummau - CB 6' 2' 183 Fr. Machanicsville, Va. Lee-Davis 80 Dirk Deablo. WR 19 Chuck Clark 3 B 6' 0' 205 Sr. Suffolk, Va. King's Fork 81 Bamuel Dealma. WR 12 Chuck Clark 1 ROV 20 Fr. Manassas, Va. Stonowall Jackson 13 Chris Durkin TE 2 Der Won Greene 2 FS 5' 10' 16' 1''' Fr. Manassas, Va. Woodbridge 4 Jerof Edmunds LB 2 Jorninic Benson VR NR Woodbridge, Va. Woodbridge, Va. Woodbridge, Va. Woodbridge, Va. Amelia County 13 Brandon Facyson CB 5' 11'' 15' Fr. Moniston, Pa. Amel	19	Chuck Clark	DB	16	Coleman Fox	-	RB		193	r-Fr.	Salem, Va.	Salem
Bit Schwarz Chris Cunningham. TE 18 Raymon Minor LB 6 '2' 231 r-So. Ashland, Va. Benedictine 98 Sanz Daniel	11	Jack Click	QB			1		6' 1"	177			
99 Sean DanielWR 18 Chase Mummau	72	Augie Conte	OL	17	Josh Jackson	-	QB	6' 1"	211	Fr.	Ann Arbor, Mich.	Saline
88 Divine Deablo. WR 19 Chuck Clark 3 DB 6'0' 205 St. Sutfolk, Va. King's Fork. 81 Samuel Denmark. WR 21 Reggie Floyd - DB 6'0' 205 Fr. Manassas, Va. Stenewall Jackson 81 Seth Dooley. DE 22 Terrell Edmunds ROV 6'2' 210 FrS. Darwille, Va. Darwille, Va. Moodrow Wilson 82 Terrell Edmunds ROV 4 Anthony Shegog 2 LB 6'2' 109 FrS. Darwille, Va. North Stafford 4 Ferde Edmunds ROV 4 Anthony Shegog 2 LB 6'2'' 130 Fr Stafford, Va. North Stafford 4 Jerod Evans. DB 28 Shain McKenzie 1 RB 5'11'' 12's Fr Amelia County 1 Isajah Ford. WR 5'8'' 170 Fr Mealta, Va. Goochand, Qa.	85	Chris Cunningham	TE	18	Raymon Minor	-	LB	6' 2"	231	r-So.	Ashland, Va.	Benedictine
52 Clay Dean. DL 20 Deon Newsome 2 S 5 111" 193 r-L Hampton, Va. Hampton 43 Satu Dooley. DE 22 Terrell Edmunds 1 ROV 6'2" 210 r-Sr. Darwille, Va. Darwille, Va. Darwille, Va. Darwille, Va. North Statford 43 State Mandes. LB 02" Terrell Edmunds LB 6'2" 210 r-Sr. Partsmouth, Va. Moortow Wilson 40 Terrenil Edmunds LB 02" Dominic Elemon - WR 6'2" 183 Fr. Woodbridge, Va. Hampton, Va. Hampton, Va. Hampton Va. Hampton, Va. How Sontinge, Va. LC. Bittor Hampton, Va. Hampton, Va. Hampton, Va. Hampton, Va. Hampton, Va. Hampton, Va. Hampton,	39			18	Chase Mummau	-	QB	6' 2"	183	Fr.	Mechanicsville, Va.	Lee-Davis
11 Samuel Denmark	88	Divine Deablo	WR	19	Chuck Clark	3	DB	6' 0"	205	Sr.	Suffolk, Va.	King's Fork
43 Seth Dooley	52	Clay Dean	DL	20	Deon Newsome	2	S	5'11"	193	r-Jr.	Hampton, Va.	Hampton
13 Chris Durkin TE 23 Der Woun Greene 2 FS 6'10" 196 7-5r. Portsmouth, Va. North Stafford 22 Terrell Edmunds	81	Samuel Denmark	WR	21	Reggie Floyd	-	DB	6' 0"	205	Fr.	Manassas, Va.	Stonewall Jackson
22Terrell EdmundsROV24Anthony Shegog2LB6' 2"113T-fr.Stafford, Va.North Stafford49Tremaine EdmundsLB26Jovonn Quillen-DB6' 0"176Fr.Hampton, Va.Hampton4Jerod EvansQB27Shaim Kchrzie-CB6' 3"192So.Chesterfield, Va.LC. Bird21Reggie FloydDB28Shai McKenzie1RB5' 1' 185r-Fr.Amelia QualityAmelia Quality1Isaiah FordWR29DuWayne Johnson-CB6' 1"231Fr.Amelia QualityAmelia County1Isaiah FordMR29DuWayne Johnson-CB6' 1"231Fr.PalatkaPalatka, Fla.47Darius FullwoodDE30Jordan Jefferson-WR5'8"170Fr.Newnan, Ga.Northgate37Johnathan GalanteDE31Brandon Facyson2CB6' 0"205r-So.Woodbridge, Va.CD. Hylton48Dariel GriffithLB35Erick Bantsaria-CB5' 10"185r-fr.Chesspack, Va.Cas: Smith30Der Woun GreeneFS34Travon McMillian1RB6' 0"205r-So.Woodbridge, Va.CD. Hylton48Daniel GriffithLB35Erick Bantsaria-CB5' 10' 185r-fr.	43	Seth Dooley	DE	22		1	ROV	6' 2"	210	r-So.	Danville, Va.	Dan River
49 Tremaine EdmundsLB 26 Jownn Quillen	13	Chris Durkin	TE		Der'Woun Greene	2	FS	5' 10"	196	r-Sr.	Portsmouth, Va.	Woodrow Wilson
4 Ken Ekanem DE 27 Dominic Benson - V/R 6' 2" 183 Fr. Woodbridge, Va. Woodbridge 4 Jerod Evans QB 27 Shaw MPayne - CB 6' 3" 192 So. Chesterfield, Va. L.C. Bird 21 Reggie Floyd DB 28 Curits Williams - CB 5' 9" 176 Amelia, Va. Amelia County 11 Isaia Ford WR 29 DuVayne Johnson CB 6' 1" 215 r-Fr. Amelia Va. Amelia County 16 Coleman Fox RB 30 Forn Carter - LB 6' 1" 217 Newnan, Ga. Northgate 37 Johnathan Galante LB 32 Steven Peoples 1 FB 5' 9" 170 Fr. Chesopake, Va. Oscar Smith 38 Dariol Griffith LB 35 Erick Banks - CB 5' 9" 174 r-So. Athens Academy 41 Kevin Heny CB 36 Adonis Alexander 1 CB<	22	Terrell Edmunds	ROV	24	Anthony Shegog	2	LB	6' 2"	213	r-Jr.	Stafford, Va.	North Stafford
4 Jerod Evans	49	Tremaine Edmunds	LB	26		-	DB	6' 0"	176	Fr.	Hampton, Va.	Hampton
31 Brandon Facyson CB 28 Shai McKenzie 1 RB 5' 11" 215 r-Sc. Washington, Pa. Washington, Pa. 21 Reggie Floqd DB 28 Curits Williams - CB 5' 9" 176 r-Jr. Amelia, Va. Amelia County 16 Coleman Fox RB 30 Eron Carter - LB 6' 1" 135 r-Fr. Mashington, DC. HD. Woodson 17 Jordan Jefferson - WR 5'8" 170 Fr. Goochland Valka, Fla. 37 Johnathan Galante B 32 Steven Peoples 1 FB 5'9" 180 r-Fr. Newnan, Ga. Northgate 33 Dariel Griffith B 35 Erikk Banks - CB 5'9" 174 r-So. Athens Academy 41 Kevin Henry CB 36 Adonis Alexander 1 CB 5'9" 139 So. Chathent, Ga. Christiansburg	4	Ken Ekanem	DE	27	Dominic Benson	-	WR	6' 2"	183	Fr.	Woodbridge, Va.	Woodbridge
1 Reggie Floyd	4			27	Shawn Payne	-	CB	6' 3"	192	So.	Chesterfield, Va.	L.C. Bird
1 Isaiah Ford	31	Brandon Facyson	CB	28	Shai McKenzie	1	RB	5'11"	215	r-So.	Washington, Pa.	Washington
16 Coleman Fox	21	Reggie Floyd	DB	28	Curtis Williams	-	CB	5' 9"	176	r-Jr.	Amelia, Va.	Amelia County
47 Darius Fullwood DE 30 Jordan Jefferson - WR 5'8' 170 Fr. Goochland, Va. Goochland 11 Houshun Gaines DE 31 Brandon Facyson 2 CB 6'2' 197 r-Jr. Newman, Ga. Northgate 84 Eric Gallo OL 33 Deshawn McClease - RB 5'9' 180 r-Fr. Chesapeake, Va. Oscar Smith 23 Der/Woun Greene .FS 34 Travon McMillian 1 RB 6'0' 10'' 185 r-Jr. Coesum, Va. Eastside 80 Casey Harman .TE 35 Michael Santamaria - K 5'9'' 174 r-So. Athens, Ca. Athens Academy 41 Kevin Henry .CB 34 Aden Carpenter - ROV 6'0'' 189 r-Jr. Leesburg, Va. Christiansburg 44 Trevon Hill .DE 38 Alden Carpenter - ROV 6'0'' 189 r-Jr. Leesburg, Va. Tuscarora Coscar Smith 76	1	Isaiah Ford	WR	29	DuWayne Johnson	-	CB	6' 1"	185	r-Fr.	Washington, D.C.	H.D. Woodson
11 Houshun Gaines DE 31 Brandon Facyson 2 CB 6 '2" 197 r-Jr. Newnan, Ga. Northgate 37 Johnathan Galante LB 32 Steven Peoples 1 FB 5'9" 18 So. Galax, Va. Galax 30 Deshawn McClease - RB 5'9" 180 r-Fr. Chesapeake, Va. Ocara Smith 31 Brandon Kell 1 RB 6'0" 205 r-So. Woodbridge, Va. C.D. Hylton 32 Der/Woun Greene FS 34 Travon McMillian 1 RB 6'0" 10" r-Jr. Coeburn, Va. Eastside 43 Casey Harman TE 35 Michael Santamaria - K 5'9" 174 r-So. Athens, Ga. Athens Academy 41 Kevin Henry DL 37 Johnathan Galante 1 LB 5'9" 183 Fr. Chesapeake, Va. Oscar Smith 75 <	16	Coleman Fox	RB			-			231			Palatka, Fla.
37Johnathan GalanteLB32Steven Peoples1FB5'9"218So.Galax, Va.Galax64Eric GalloOL33Deshawn McClease-RB5'9"180r-Fr.Chesapeake, Va.Oscar Smith23Der/Woun GreeneLFS34Travon McMillian1RB6'0"205r-So.Wooddyde, Va.C.D. Hylton80Casey HarmanTE35Erikk Banks-CB5'10"185r-Jr.Coeburn Va.Eastside80Casey HarmanTE36Adonis Alexander1CB6'3"193So.Charlotte, N.C.Independence51Jarrod HewittDL38Alden Carpenter-RCV6'0"189r-Jr.Leesburg, Va.Tuscarora7Bucky HodgesTE39Sean Daniel-WR5'9"183Fr.Boston, Mass.Newton South75Zachariah HoytOL40Ermanual Belmar-LB6'2"193r-Fr.Boston, Mass.Newton South75Zachariah HoytOL40Ermanual Belmar-LB6'2"185r-Fr.Boston, Nass.Newton South76SacksonQE41Trey Skeens-FB5'11"165Fr.Greensboro, N.C.Jireh Prep76SacksonQE41Trey Skeens-FB5'11"216r-Fr.Wytheville, Va.G	47					-			170	Fr.	,	Goochland
64Eric GalloOL33Deshawn NcClease-RB5'9"180r-Fr.Chesapeake, Va.Oscar Smith23Der/Woun GreeneFS34Travon McMillian1RB6'0"205r-So.Woodbridge, Va.C.D. Hylton48Daniel GriffithLB35Erikk Banks-CB5'10"185r-Jr.Coeburn, Va.Eastside60Casey HarmanTE35Michael Santamaria-K5'9"193So.Charlotte, N.C.Independence55Jarod HewittDL37Johnathan Galante1LB6'3"193So.Charlotte, N.C.Independence7Bucky HodgesTE39Sean Daniel-ROV6'0"198r.Fr.Leesburg, Va.Cuscar Smith75Jarett HoppleOL39Tyrone Thornton-DB5'9"193r.Fr.Boston, Mass.Newton South75Zachariah HoytOL40Emmanual Belmar-LB6'2"228Fr.Suanee, Ga.Collins Hill76Sean HuelskampLB41Kevin Henry-WR5'10"165Fr.Greensboro, N.C.Jireh Prep76Sean HuelskampLB41John Jennings-DB5'11"165So.Clifton, Va.Centreville77JokshacksonDL41Ipon Jennings-DB5'11"	11	Houshun Gaines	DE		Brandon Facyson	2			197		Newnan, Ga.	Northgate
23Der'Woun GreeneFS34Travon McMillian1RB6' 0"205r-So.Woodbridge, Va.C.D. Hylton48Daniel GriffithLB35Erikk Banks-CB5' 10"185r-Jr.Coeburn, Va.Eastside80Casey HarmanTE35Michael Santamaia-K5' 9"174r-So.Athens, Ga.Athens Academy41Kevin HenryCB36Adonis Alexander1LB5' 9"108Sr.Blacksburg, Va.Independence55Jarrod HewittDL37Johnathan Galante1LB5' 9"108Fr.Chesapeake, Va.Christiansburg94Trevon HillDE38Alden Carpenter-ROV 6' 0"189r-Jr.Leesburg, Va.UscaroraOscar Smith76Jarrett HoppleOL39Tyrone Thornton-DB5' 9"193r-Fr.Boston, Mass.Newton South75Zachariah HoytOL40Emmanual Belmar-LB6' 2"228Fr.Suwanee, Ga.Collins Hill44Tre HubbardLB41Kevin Henry-WR5' 10"165Fr.Greensboro, N.C.Jireh Prep76Saan Auden JeffersonMB41John Jennings-DB5' 11"216r-Fr.Wytheville, Va.Hentray76JacksonOL42Karshawn Williams1RB6' 2"	37	Johnathan Galante	LB			1			218		Galax, Va.	
48Daniel GriffithLB35Erikk Banks-CB5'10"185r-Jr.Coeburn, Va.Eastside80Casey HarmanTE35Michael Santamaria-K5'9"174r-So.Athens, Ga.Athens Academy41Kevin HenryCB36Adonis Alexander1CB6'3"193So.Charlotte, N.C.Independence51Jarrod Hewitt.DL37Johnathan Galante1LB5'9"208Sr.Blacksburg, Va.Christiansburg94Trevon HillDE38Alden Carpenter-ROV6'0"189r-Jr.Leesburg, Va.Tuscarora7Bucky HodgesTE39Sean Daniel-WR5'9"183Fr.Chesapeake, Va.Oscar Smith75Zachariah Hoyt.OL40Ermanual Belmar-LB6'2"228Fr.Suwanee, Ga.Collins Hill44Tre HubbardLB41John Jennings-DB5'10"165Fr.Greensboro, N.C.Jireh Prep76Sean HuelskampLB41John Jennings-DB5'11"165So.Clifton, Va.Centreville712Josh JacksonOL42Elisha Boyd-CB6'2"185r-So.Newport News, Va.Heritage73Jordan JeffersonWR42Marshawn Williams1RB6'0"227r-So.Hampton, Va.Phoebus<					Deshawn McClease	-					•	
80Casey Harman	23					1						,
41Kevin HenryCB36Adonis Alexander1CB6'3"193So.Charlotte, N.C.Independence55Jarrod Hewitt.DL37Johnathan Galante1LB5'9"208Sr.Blacksburg, Va.Christiansburg94Trevon HillDE38Alden Carpenter-ROV6'0"189r-Jr.Leesburg, Va.Tuscarora75Jarrett HoppleOL39Tyrone Thornton-DB5'9"193r-Fr.Boston, Mass.Newton South75Zachariah Hoyt.OL40Emmanual Belmar-LB6'2"228Fr.Suwanee, Ga.Collins Hill44Tre HubbardLB41Kevin Henry-WR<5'10"						-						
55Jarrod HewittDL37Johnathan Galante1LB5' 9"208Sr.Blacksburg, Va.Christiansburg94Trevon HillDE38Alden Carpenter-ROV6' 0"189r-Jr.Leesburg, Va.Tuscarora7Bucky HodgesTE39Sean Daniel-WR5' 9"183Fr.Chesapeake, Va.Oscar Smith76Jarrett HoppleOL39Tyrone Thornton-DB5' 9"183Fr.Boston, Mass.Newton South75Zachariah HoytOL40Emmanual Belmar-LB6' 2"228Fr.Suanee, Ga.Collins Hill44Tre HubbardLB41Kevin Henry-WR5' 10"165Fr.Greensboro, N.C.Jireh Prep56Sean HuelskampLB41John Jennings-DB5' 11"165So.Clifton, Va.Centreville56T.J. JacksonOB41Trey Skeens-FB5' 11"216r-Fr.Wytheville, Va.Heritage50Jordan JeffersonWR42Marshawn Williams1RB6' 0"227r-So.Newport News, Va.Heritage39Brian JohnsonP44Tre Hubbard-LB5' 11"230Fr.Virginia Beach, Va.Ocean Lakes40John JenningsDB43Seth Dooley2K5' 11"230Sr. <td< td=""><td>80</td><td></td><td></td><td></td><td></td><td></td><td></td><td></td><td></td><td></td><td></td><td></td></td<>	80											
94Trevon HillDE38Alden Carpenter-ROV6'0"189r-Jr.Leesburg, Va.Tuscarora7Bucky Hodges.TE39Sean Daniel-WR5'9"183Fr.Chesapeake, Va.Oscar Smith75Jarrett HoppleOL39Tyrone Thornton-DB5'9"193r-Fr.Boston, Mass.Newton South75Zachariah HoytOL40Emmanual Belmar-LB6'2"228Fr.Suwanee, Ga.Collins Hill76Sean HuelskampLB41Kevin Henry-WR5'10"165Fr.Greensboro, N.C.Jirch Prep76Sean HuelskampLB41John Jennings-DB5'11"165So.Clifton, Va.Centreville76Sean JacksonQB41Trey Skeens-FB5'11"216r-Fr.Wytheville, Va.George Wythe76T.J JacksonOL42Elisha Boyd-CB6'2"185r-So.Newport News, Va.Heritage78Jordan JeffersonWR42Marshawn Williams1RB6'0"227r-So.Hampton, Va.Ocean Lakes79DuWayne JohnsonCB45Sam Rogers3FB5'11"230Sr.Mechanicsville, Va.Heritage70Patrick KearnsOL46Joey Slye2K5'11"210Jr.Stafford, Va.	41	5										
7Bucky Hodges	55											
76Jarrett HoppleOL39Tyrone Thornton-DB5' 9"193r-Fr.Boston, Mass.Newton South75Zachariah HoytOL40Emmanual Belmar-LB6' 2"228Fr.Suwanee, Ga.Collins Hill44Tre HubbardLB41Kevin Henry-WR5' 10"165Fr.Greensboro, N.C.Jireh Prep56Sean HuelskampLB41John Jennings-DB5' 11"165So.Clifton, Va.Centreville12Josh JacksonOB41Trey Skeens-FB5' 11"216r-Fr.Wytheville, Va.George Wythe56T.J. JacksonOL42Elisha Boyd-CB6' 2"185r-So.Newport News, Va.Heritage30Jordan JeffersonWR42Marshawn Williams1RB6' 0"227r-So.Hampton, Va.Phoebus41John JenningsDB43Seth Dooley2DE6' 5"252r-Jr.Salem, Va.Glenvar93Brian JohnsonP44Tre Hubbard-LB5' 11"230Sr.Mechanicsville, Va.Heritage90DuWayne JohnsonCB45Sam Rogers3FB5' 11"230Sr.Mechanicsville, Va.Hanover61Joey Slye2K5' 11"210Jr.Stafford, Va.Our Lady of Good Counse<						-						
75Zachariah HoytOL40Émmanual Belmar-LB6' 2"228Fr.Suwanee, Ga.Collins Hill44Tre HubbardLB41Kevin Henry-WR5' 10"165Fr.Greensboro, N.C.Jireh Prep56Sean HuelskampLB41John Jennings-DB5' 11"165So.Clifton, Va.Centreville12Josh JacksonQB41Trey Skeens-FB5' 11"216r-Fr.Wytheville, Va.George Wythe56T.J. JacksonQL42Elisha Boyd-CB6' 2"125r-So.Newport News, Va.Heritage30Jordan JeffersonWR42Marshavn Williams1RB6' 0"227r-So.Newport News, Va.Heritage93Brian JohnsonP44Tre Hubbard-LB5' 11"233Fr.Virginia Beach, Va.Glenvar93Brian JohnsonCB45Sam Rogers3FB5' 11"230Sr.Mechanicsville, Va.Hanover50Patrick KearnsOL46Joey Slye2K5' 11"210Jr.Stafford, Va.North Stafford68Connor KishOL44Tre Hubbard-LB6' 0"216Fr.College Park, Md.Our Lady of Good Counse70Kevin KishOL44Janiel Griffith-LB6' 1"235r-Fr. <td></td> <td></td> <td></td> <td></td> <td></td> <td>-</td> <td></td> <td></td> <td></td> <td></td> <td></td> <td></td>						-						
44Tre HubbardLB41Kevin Henry-WR5' 10"165Fr.Greensboro, N.C.Jireh Prep56Sean HuelskampLB41John Jennings-DB5' 11"165So.Clifton, Va.Centreville12Josh JacksonQB41Trey Skeens-FB5' 11"216r-Fr.Wytheville, Va.George Wythe56T.J. JacksonOL42Elisha Boyd-CB6' 2"185r-So.Newport News, Va.Heritage30Jordan JeffersonWR42Marshawn Williams1RB6' 0"227r-So.Hampton, Va.Phoebus41John JenningsDB43Seth Dooley2DE6' 5"252r-Jr.Salem, Va.Glenvar93Brian JohnsonP44Tre Hubbard-LB5' 11"233Fr.Virginia Beach, Va.Ocean Lakes29DuWayne JohnsonCB45Sam Rogers3FB5' 11"230Sr.Mechanicsville, Va.Hanover50Patrick KearnsOL46Joey Slye2K5' 11"210Jr.Stafford, Va.North Stafford61Joe KoshutaOL47Daniel Griffith-LB6' 0"216Fr.Culledy of Good Counse70Kevin KishOL48DJ. Reid-RB6' 1"235r-So.Chester, Va.Nansemond-Suff	76				5	-						
56Sean Huelskamp.LB41John Jennings-DB5' 11"165So.Clifton, Va.Centreville12Josh JacksonQB41Trey Skeens-FB5' 11"165So.Clifton, Va.George Wythe56T.J. JacksonQL42Elisha Boyd-CB6' 2"185r-Fr.Wytheville, Va.Heritage30Jordan JeffersonWR42Marshawn Williams1RB6' 0"227r-So.Hampton, Va.Phoebus41John JenningsDB43Seth Dooley2DE6' 5"252r-Jr.Salem, Va.Glenvar93Brian JohnsonP44Tre Hubbard-LB5' 11"233Fr.Virginia Beach, Va.Ocean Lakes29DuWayne JohnsonCB45Sam Rogers3FB5' 11"230Sr.Mechanicsville, Va.Hanover50Patrick KearnsOL46Joey Slye2K5' 11"210Jr.Stafford, Va.North Stafford68Connor KishOL47Darius Fullwood-DE6' 3"252r-Fr.College Park, Md.Our Lady of Good Counse70Kevin KishOL48Daniel Griffith-LB6' 0"216Fr.Suffolk, Va.Nansemond-Suffolk Academy71Joe KoshutaLB49Tremaine Edmunds1LB6' 5"236So.<						-					·	
12Josh JacksonQB41Trey Skeens-FB5' 11"216r-Fr.Wytheville, Va.George Wythe56T.J. JacksonOL42Elisha Boyd-CB6' 2"185r-So.Newport News, Va.Heritage30Jordan JeffersonWR42Marshawn Williams1RB6' 0"227r-So.Hampton, Va.Phoebus41John JenningsDB43Seth Dooley2DE6' 5"252r-Jr.Salem, Va.Glenvar93Brian JohnsonP44Tre Hubbard-LB5' 11"233Fr.Virginia Beach, Va.Ocean Lakes29DuWayne JohnsonCB45Sam Rogers3FB5' 11"210Jr.Stafford, Va.North Stafford68Connor KishOL46Joey Slye2K5' 11"210Jr.Stafford, Va.North Stafford68Connor KishOL47Darius Fullwood-DE6' 3"252r-Fr.College Park, Md.Our Lady of Good Counse70Kevin KishOL48Daniel Griffith-LB6' 0"216Fr.Suffolk, Va.Nansemond-Suffolk Academy61Joe KoshutaLB48D.J. Reid-RB6' 1"235r-So.Chester, Va.Thomas Dale83Eric KumahEric KumahS50Patrick Kearns-OL6' 5"236						-						
56T.J. JacksonOL42Elisha Boyd-CB6'2"185r-So.Newport News, Va.Heritage30Jordan JeffersonWR42Marshawn Williams1RB6'0"227r-So.Hampton, Va.Phoebus41John JenningsDB43Seth Dooley2DE6'5"252r-Jr.Salem, Va.Glenvar93Brian JohnsonP44Tre Hubbard-LB5'11"233Fr.Virginia Beach, Va.Ocean Lakes29DuWayne JohnsonCB45Sam Rogers3FB5'11"230Sr.Mechanicsville, Va.Hanover50Patrick KearnsOL46Joey Slye2K5'11"210Jr.Stafford, Va.North Stafford68Connor KishOL47Darius Fullwood-DE6'3"252r-Fr.College Park, Md.Our Lady of Good Counse70Kevin KishOL48Daniel Griffith-LB6'0"216Fr.Suffolk, Va.Nansemond-Suffolk Academy61Joe KoshutaLB48D.J. Reid-RB6'1"235r-So.Chester, Va.Thomas Dale83Eric Kumah						-						
30Jordan JeffersonWR42Marshawn Williams1RB6'0"227r-So.Hampton, Va.Phoebus41John JenningsDB43Seth Dooley2DE6'5"252r-Jr.Salem, Va.Glenvar93Brian JohnsonP44Tre Hubbard-LB5'11"233Fr.Virginia Beach, Va.Ocean Lakes29DuWayne JohnsonCB45Sam Rogers3FB5'11"230Sr.Mechanicsville, Va.Hanover50Patrick KearnsOL46Joey Slye2K5'11"210Jr.Stafford, Va.North Stafford68Connor KishOL47Darius Fullwood-DE6'3"252r-Fr.College Park, Md.Our Lady of Good Counse70Kevin KishOL48Daniel Griffith-LB6'1"235r-So.Chester, Va.Nansemond-Suffolk Academy61Joe KoshutaLB48D.J. Reid-RB6'1"235r-So.Chester, Va.Thomas Dale83Eric KumahWR49Tremaine Edmunds1LB6'5"288Fr.Adairsville, Ga.Darlington School87Bodhi LongLS50Jamieon Moss2LB6'1"229r-Jr.Elizabeth City, N.C.Northeastern90Mitchell LudwigP52Austin Cannon-OL6'2"302F						-						• •
41John JenningsDB43Seth Dooley2DE6'5"252r-Jr.Salem, Va.Glenvar93Brian JohnsonP44Tre Hubbard-LB5'11"233Fr.Virginia Beach, Va.Ocean Lakes29DuWayne JohnsonCB45Sam Rogers3FB5'11"230Sr.Mechanicsville, Va.Hanover50Patrick KearnsOL46Joey Slye2K5'11"210Jr.Stafford, Va.North Stafford68Connor KishOL47Darius Fullwood-DE6'3"252r-Fr.College Park, Md.Our Lady of Good Counse70Kevin KishOL48Daniel Griffith-LB6'1"235r-So.Chester, Va.Nansemond-Suffolk Academy61Joe KoshutaLB48D.J. Reid-RB6'1"235r-So.Chester, Va.Thomas Dale83Eric KumahWR49Tremaine Edmunds1LB6'5"236So.Danville, Va.Dan River9Khalil LadlerCB50Patrick Kearns-OL6'5"288Fr.Adairsville, Ga.Darlington School87Bodhi LongLS50Jamieon Moss2LB6'1"229r-Jr.Elizabeth City, N.C.Northeastern90Mitchell LudwigP52Austin Cannon-OL6'2"302Fr. <td></td>												
93Brian JohnsonP44Tre Hubbard-LB5' 11"233Fr.Virginia Beach, Va.Ocean Lakes29DuWayne JohnsonCB45Sam Rogers3FB5' 11"230Sr.Mechanicsville, Va.Hanover50Patrick KearnsOL45Sam Rogers3FB5' 11"210Jr.Stafford, Va.North Stafford68Connor KishOL47Darius Fullwood-DE6' 3"252r-Fr.College Park, Md.Our Lady of Good Counse70Kevin KishOL48Daniel Griffith-LB6' 0"216Fr.Suffolk, Va.Nansemond-Suffolk Academy61Joe KoshutaLB48D.J. Reid-RB6' 1"235r-So.Chester, Va.Thomas Dale83Eric KumahWR49Tremaine Edmunds1LB6' 5"236So.Danville, Va.Dan River9Khalil LadlerCB50Patrick Kearns-OL6' 5"288Fr.Adairsville, Ga.Darlington School87Bodhi LongLS50Jamieon Moss2LB6' 1"229r-Jr.Elizabeth City, N.C.Northeastern90Mitchell LudwigP52Austin Cannon-OL6' 2"302Fr.Mechanicsville, Va.Atlee												
29DuWayne JohnsonCB45Sam Rogers3FB5' 11"230Sr.Mechanicsville, Va.Hanover50Patrick KearnsOL46Joey Slye2K5' 11"210Jr.Stafford, Va.North Stafford68Connor KishOL47Darius Fullwood-DE6' 3"252r-Fr.College Park, Md.Our Lady of Good Counse70Kevin KishOL48Daniel Griffith-LB6' 0"216Fr.Suffolk, Va.Nansemond-Suffolk Academy61Joe KoshutaLB48D.J. Reid-RB6' 1"235r-So.Chester, Va.Thomas Dale83Eric KumahWR49Tremaine Edmunds1LB6' 5"236So.Danville, Va.Dan River9Khalil LadlerCB50Patrick Kearns-OL6' 5"288Fr.Adairsville, Ga.Darlington School87Bodhi Long												
50Patrick KearnsOL46Joey Slye2K5' 11"210Jr.Stafford, Va.North Stafford68Connor KishOL47Darius Fullwood-DE6' 3"252r-Fr.College Park, Md.Our Lady of Good Counse70Kevin KishOL48Daniel Griffith-LB6' 0"216Fr.Suffolk, Va.Nansemond-Suffolk Academy61Joe KoshutaLB48D.J. Reid-RB6' 1"235r-So.Chester, Va.Thomas Dale83Eric KumahWR49Tremaine Edmunds1LB6' 5"236So.Danville, Va.Dan River9Khalil LadlerCB50Patrick Kearns-OL6' 5"288Fr.Adairsville, Ga.Darlington School87Bodhi LongP50Jamieon Moss2LB6' 1"229r-Jr.Elizabeth City, N.C.Northeastern90Mitchell LudwigP52Austin Cannon-OL6' 2"302Fr.Mechanicsville, Va.Atlee												
68Connor KishOL47Darius Fullwood-DE6' 3"252r-Fr.College Park, Md.Our Lady of Good Counse70Kevin KishOL48Daniel Griffith-LB6' 0"216Fr.Suffolk, Va.Nansemond-Suffolk Academy61Joe KoshutaLB48D.J. Reid-RB6' 1"235r-So.Chester, Va.Thomas Dale83Eric KumahWR49Tremaine Edmunds1LB6' 5"236So.Danville, Va.Dan River9Khalil LadlerCB50Patrick Kearns-OL6' 5"288Fr.Adairsville, Ga.Darlington School87Bodhi LongLS50Jamieon Moss2LB6' 1"229r-Jr.Elizabeth City, N.C.Northeastern90Mitchell LudwigP52Austin Cannon-OL6' 2"302Fr.Mechanicsville, Va.Atlee												
70Kevin KishOL48Daniel Griffith-LB6' 0"216Fr.Suffolk, Va.Nansemond-Suffolk Academy61Joe KoshutaLB48D.J. Reid-RB6' 1"235r-So.Chester, Va.Thomas Dale83Eric KumahWR49Tremaine Edmunds1LB6' 5"236So.Danville, Va.Dan River9Khalil LadlerCB50Patrick Kearns-OL6' 5"288Fr.Adairsville, Ga.Darlington School87Bodhi LongLS50Jamieon Moss2LB6' 1"229r-Jr.Elizabeth City, N.C.Northeastern90Mitchell LudwigP52Austin Cannon-OL6' 2"302Fr.Mechanicsville, Va.Atlee												
61Joe KoshutaLB48D.J. Reid-RB6' 1"235r-So.Chester, Va.Thomas Dale83Eric KumahWR49Tremaine Edmunds1LB6' 5"236So.Danville, Va.Dan River9Khalil LadlerCB50Patrick Kearns-OL6' 5"288Fr.Adairsville, Ga.Darlington School87Bodhi LongP50Jamieon Moss2LB6' 1"229r-Jr.Elizabeth City, N.C.Northeastern90Mitchell LudwigP52Austin Cannon-OL6' 2"302Fr.Mechanicsville, Va.Atlee												-
83Eric KumahWR49Tremaine Edmunds1LB6' 5"236So.Danville, Va.Dan River9Khalil LadlerCB50Patrick Kearns-OL6' 5"288Fr.Adairsville, Ga.Darlington School87Bodhi LongLS50Jamieon Moss2LB6' 1"229r-Jr.Elizabeth City, N.C.Northeastern90Mitchell LudwigP52Austin Cannon-OL6' 2"302Fr.Mechanicsville, Va.Atlee												,
9Khalil LadlerCB50Patrick Kearns-OL6' 5"288Fr.Adairsville, Ga.Darlington School87Bodhi LongLS50Jamieon Moss2LB6' 1"229r-Jr.Elizabeth City, N.C.Northeastern90Mitchell LudwigP52Austin Cannon-OL6' 2"302Fr.Mechanicsville, Va.Atlee												
87Bodhi LongLS50Jamieon Moss2LB6' 1"229r-Jr.Elizabeth City, N.C.Northeastern90Mitchell LudwigP52Austin Cannon-OL6' 2"302Fr.Mechanicsville, Va.Atlee												
90 Mitchell LudwigP 52 Austin Cannon - OL 6' 2" 302 Fr. Mechanicsville, Va. Atlee							-					
33 Deshawn McClease RB 52 Clay Dean - DL 6'2" 260 Fr. Purcellville, Va. Woodgrove												
	33	Deshawn McClease.	RB	52	Clay Dean	-	DL	o' 2″	260	⊢r.	rurcenville, Va.	vvooagrove

18 VIRGINIA TECH FOOTBALL

#	NAME POS	#	NAME	VL	POS	HT	wт	YR	HOMETOWN	HS/LAST SCHOOL	
28	Shai McKenzieRB	53	Wayne Mutter	-	Р	5' 9"	160	Sr.	Grundy, Va.	Grundy	
71	Jonathan McLaughlin OL	53	Trent Young	1	LB	5' 10"	214	r-So.	Richmond, Va.	Douglas Freeman	
34	Travon McMillian RB	54	Chaska Moon	-	LS	5' 10"	227	r-Fr.	Wake Forest, N.C.	Wake Forest	
99	Vinny MihotaDL	54	Andrew Motuapuaka	2	LB	6' 0"	233	r-Jr.	Virginia Beach, Va.	Salem	
18	Raymon MinorLB	55	Jarrod Hewitt	-	DL	6' 1"	299	Fr.	Venice, Fla.	Venice	
66	Billy Ray Mitchell OL	56	Sean Huelskamp	2	LB	6' 1"	222	r-Jr.	Centreville, Va.	Chantilly	
54	Chaska MoonLS	56	T.J. Jackson	-	OL	6' 6"	324	Fr.	Cumberland, Va.	Cumberland County	
77	Demetri Moore OL	57	Wyatt Teller	2	OL	6' 5"	308	r-Jr.	Bealeton, Va.	Liberty	
50	Jamieon MossLB	58	Colt Pettit	-	OL	6' 3"	298	r-So.	Deshler, Ohio	Patrick Henry	
9	Brenden MotleyQB	58	Zack Treser	-	LB	6' 5"	225	r-Fr.	Blacksburg, Va.	Blacksburg	
54	Andrew MotuapuakaLB	60	Woody Baron	З	DT	6' 2"	280	Sr.	Nashville, Tenn.	Brentwood Academy	
18	Chase MummauQB	61	Kyle Chung	-	OL	6' 3"	290	r-Jr.	Ponte Vedra Beach, Fla.	Ponte Vedra	
12	Henri MurphyWR	61	Joe Koshuta	-	LB	6' 1"	255	r-Fr.	Vienna, Va.	Madison 🛛	L
53	Wayne MutterP	62	D'Andre Plantin	-	OL	6' 5"	295	r-Fr.	Norcross, Ga.	Norcross	FIFNIF
20	Deon NewsomeS	63	Daniel Bailey	-	OL	6' 3"	301	r-Fr.	Abingdon, Va.	Abingdon	ī
69	Yosuah Nijman OL	64	Eric Gallo	2	OL	6' 2"	295	Jr.	Richboro, Pa.	Council Rock South	Ş
67	Parker Osterloh OL	65	Matt Christ	-	OL	6' 3"	274	r-Fr.	Sterling, Va.	Dominion	
8	Phil PattersonWR	66	Billy Ray Mitchell	-	OL	6' 4"	285	r-So.	Westwood, N.J.	Paramus Catholic	Ξ
27	Shawn PayneCB	67	Parker Österloh	1	OL	6' 8"	326	r-Jr.	Williamsburg, Va.	Worbill	-
32	Steven PeoplesFB	68	Connor Kish	-	ÖL	6' 2"	280	r-Fr.	Oceanside, Calif.	El Camino	Ξ
58	Colt Pettit OL	69	Yosuah Nijman	1	ŌL	6' 7"	300	So.	Maplewood, N.J.	Columbia	2
74	Braxton PfaffOL	70	Kevin Kish	_	ŌĹ	6' 2"	286	r-Fr.	Oceanside, Calif.	El Camino	2
5	Cam PhillipsWR	71	Jonathan McLaughlin	3	ŌĹ	6' 5"	294	Sr.	Mauldin, S.C.	Mauldin	T.
62	D'Andre Plantin OL	72	Augie Conte	3	ÖL	6' 6"	305	r-Sr.	Richmond, Va.	Blessed Sacrament Huguenot	Ξ
26	Jovonn Quillen DB	74	Braxton Pfaff	-	ÖL	6' 5"	293	r-So.	Lynchburg, Va.	Liberty Christian Academy	2
48	D.J. Reid RB	75	Zachariah Hoyt	-	ÖL	6' 5"	285	Fr.	Salem, Va.	Salem	S
92	Matt ReinhartLB	76	Jarrett Hopple	-	OL	6' 7"	293	Fr.	Suffolk, Va.	Nansemond River	Ē
6	Mook ReynoldsFS	77	Demetri Moore	-	ÖL	6' 6"	303	Jr.	Fairborn, Ohio	Huffman	2
2	Tyree Rodgers DB	79	Tyrell Smith	-	OL	6' 3"	295	r-Fr.	North Brunswick, N.J.	Don Bosco Pren	/
90	Dalton RoeDT	80	Casey Harman	-	TE	6' 3"	245	r-Fr.	Swords Creek, Va.	Honaker	I
45	Sam RogersFB	81	Samuel Denmark	-	WR	6' 0"	183	Fr.	Hanahan, S.C.	Huger	H
35	Michael SantamariaK	82	Xavier Burke	-	TE	6' 3"	255	r-Fr.	Lawrenceville, Va.	Brunswick	
97	Tim SettleDT	83	Eric Kumah	-	WR	6' 2"	210	Fr.	Woodbridge, Va.	Forest Park	2
24	Anthony ShegogLB	85	Chris Cunningham	-	TE	6' 2"	236	r-Fr.	Jacksonville, Fla.	Atlantic Coast	Ş.
41	Trey SkeensFB	86	C.J. Carroll	-	WR	5'8"	167	r-So.	Olney, Md.		Ś
46	Joey SlyeK	87	Bodhi Long	-	WR	6' 3"	200	Fr.	Richmond, Va.	Douglas Freeman	
79	Tyrell SmithOL	87	Colton Taylor	1	LS	6'1"	220	r-Jr.	Salem, Va.	Calan	/
91	Steve SobczakDT	88	Divine Deablo	-	WR	6' 3"	208	Fr.	Winston-Salem, N.C.	Mount Tabor	Ĭ
3	Greg StromanDB	89	Wright Bynum	-	LS	6' 4"	233	r-Fr.	Columbia, S.C.	Ben Lippen	-
87	Colton TaylorLS	89	Devin Wilson	-	WR	6'3"	206	Jr.	McKees Rocks, Pa.	Montour	5
96		90	Mitchell Ludwig	2	P	5'11"	198	r-Jr.	Abingdon, Va.	Abingdon	2
90 57	Jimmie Taylor DE Wyatt Teller OL	90	Dalton Roe	2	DT	6'1"	263	r-Jr.	Williamsburg, Va.	Jamestown	VER
		91	Steve Sobczak		DT	6'1"	203	r-So.	Milford, Va.		
39	Tyrone Thornton DB	91	Matt Reinhart	-	LB	6' 2"	207	r-50.	Shoemakersville, Pa.	Massaponax Barka Catholia	-
58	Zack TreserLB		Robert Warfel	-	K		164	Sr.		Beachign Springs	5
98	Ricky WalkerDT	92		-		5'10" 6'1"			Woodgrove, Va.	Paeonian Springs	
92	Robert WarfelK	93	Brian Johnson	-	P	6'1" 6'2"	161	Fr.	Washington, D.C.	Gonzaga	5
28	Curtis Williams CB	94	Trevon Hill	-	DE	6' 3" 6' 0"	240	r-Fr.	Virginia Beach, Va.	Salem	2
42	Marshawn Williams RB	96	Jimmie Taylor	-	DE	6' 2" c' 0"	240	Fr.	Jacksonville, N.C.	Southwest-Onslow	3
8	Nigel WilliamsDT	97	Tim Settle	-	DT	6'3" c'0"	328	r-Fr.	Manassas, Va.	Stonewall Jackson	Ē
89	Devin WilsonWR	98	Ricky Walker	1	DT	6' 2"	282	r-So.	Hampton, Va.	Bethel	
53	Trent YoungLB	99	Vinny Mihota	1	DL	6' 5"	264	r-So.	Fredericksburg, Va.	Massaponax	2

IN-GAME STAFF ON THE FIELD

Justin Fuente	Head Coach
Bud Foster	Assoc. Head Coach/
Defensive Co	ordinator/Linebackers
Charley Wiles	Defensive Line
Vance Vice	Offensive Line
James ShibesSpe	cial Teams/Tight Ends
Holmon Wiggins	Wide Receivers
Galen Scott	Assistant HC/Safeties

IN THE PRESS BOX

Zohn Burden	Running Backs
Brad Cornelsen	Offensive Coordinator/
	Quarterbacks
Brian Mitchell	Cornerbacks

PRONUNCIATION GUIDE JAHQUE ALLEYE jah-KAY ALLEN

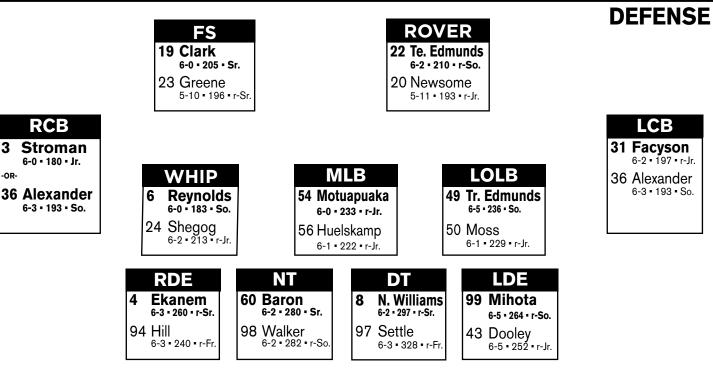
JAHQUE ALLEYEjah-KAY ALLEN ZOHN Burden (Coach)ZONN Augie CONTECON-tee	SHAI McKenzieSHY Travon McMILLIANmick-MILL-en Vinny MIHOTAmuh-HOE-ta
Brad CORNELSEN (Coach)CORNELL-son	JAMIEON MossJAY-mee-on
Terrell Edmundstuh-RELL	Andrew MOTUAPUAKA
Ken EKANEMee-CAN-um	mo-TOO-uh-poo-WAH-kuh
JEROD Evansjuh-ROD	Chase MUMMAUMOO-ma
Brandon FACYSON FAY-sun	YOSUAH NIJMAN YOSH-u-ah NYJ-man
Johnathan GALANTEguh-LAHN-tay	Parker OSTERLOH OH-ster-low
DER'WOUN GreeneDARE-ee-on	Colt PETTIT PEH-tit
Sean HUELSKAMPHULES-camp	Braxton PFAFFFAFF
DuWAYNE JohnsonDwayne	Anthony SHEGOGshih-GOG James
Joe KOSHUTACO-SHOOT-uh	SHIBEST (Coach)SHE-best
KHALIL Ladlerkuh-LEAL	Steve SOBCZAKSOB-check

#HARD SMART TOUGH

Unofficial Depth Chart (as of 9/12/16)

3

-OR-



OFFENSE



							SPE	CIALISTS
	Κ	Ρ	KR	PR	KO	Н	PS	KS
46	Siye 5-11 • 210 • Jr.			3 Stroman 6-0 • 180 • Jr.				87 Taylor 6-1 • 212 • r-Jr.
93	Johnson 6-1 • 161 • Fr.	46 Slye _{5-11 • 210 • Jr.}	23 Greene 5-10 • 196 • r-Sr.					89 Bynum _{6-4 • 233 • r-Fr.}

VIRGINIA TECH FOOTBALL



	PASSING										RUSHING						
SEASON	GP	GS	EFFIC.	COMP	ATT	PCT.	YDS	TD	LNG	INT	ATT	YDS	AVG	LNG	TD		
2016	2	2	155.07	40	60	66.7	435	5	30	0	21	64	3.0	37	0		

- Currently ranks third in the ACC with a 155.1 passing efficiency and sixth with 499 yards of total offense.
 Completed 20 of 28 passes for 214 yards and TD pass vs. Tennessee (9/10).
- Has started his Tech career with consecutive 200-yard passing performances.
- Set a school record with four touchdown passes for a Tech QB in his first start vs. Liberty (9/3).
- Threw for 221 yards and completed 62.5 percent of his passes with no interceptions.
- Led the squad with 46 rushing yards vs. Liberty (9/3)
- Won the starting job after a three-way quarterback battle in training camp.
- Is the first junior college quarterback to start for the Hokies in the modern era.
- Played the last two seasons at Trinity Valley CC after beginning his career at the Air Force Academy.
- 2015 Southwest Junior College Football Conference MVP.
- 2015 First Team SWJCFC.
- Led the SWJCFC in passing yards per game (395.5) and touchdowns (38) while landing in the top five in four other categories (completions, attempts, completion percentage, total yards).
- Rated as a 4-star recruit by 247Sports and the fourth-best player in the country, the best player at his
 position, nationally, and the best player in his state.
- ESPN Football Recruiting listed Evans as the third-best player at his position.
- Scout ranked him a 4-star recruit and the No. 10 player on its JUCO Top 100 list for this year.
- Is one of nine children, includes two sisters, Rebekah and Naomi, and six brothers, Trey, Lance, Caleb, Simeon, Titus, Nathaniel.
- Majoring in sociology.



	PASSING													RUSHING			
SEASON	GP	GS	EFFIC.	COMP	ATT	PCT.	YDS	TD	LNG	INT	ATT	YDS	AVG	LNG	TD		
2013	1	0	0.00	0	0	0.0	0	0	0	0	0	0	0.0	0	0		
2014	4	0	80.93	1	3	33.3	17	0	17	0	14	72	5.1	24	0		
2015	10	6	128.85	92	164	56.1	1155	11	61	7	88	224	2.5	22	3		
2016	1	0	84.49	5	9	55.6	31	0	12	0	1	5	5.0	5	0		
Career	16	6	125.77	98	176	55.7	1203	11	61	7	103	301	2.9	24	3		

Completed five of nine passes for 31 yards vs. Liberty (9/3).

- Started six games after QB Michael Brewer's injury vs. Ohio State (9/7/15) and went 3-3.
- Set career-highs in attempts (35), completions (20), yards (281), rush attempts (19), rush yards (85) at ECU (9/26/15).
- Went 14-for-23 for 136 yards and a touchdown and ran 11 times for 26 yards at Miami (10/17/15).
 Went 14-for-28 for 158 yards with a career-high three TD passes and ran nine times for 44 yards vs. NC State (10/9/15).
- Went 15-for-23 for 230 yards and two TDs at Purdue (9/19/15). Ran 15 times for 24 yards and a five-yard TD.



		RECEIVING										
SEASON	GP	GS	ATT	YDS	AVG	LONG	TD	NO	YDS	AVG	LONG	TD
2013	13	2	5	9	1.8	3	0	12	78	6.5	18	0
2014	13	6	32	140	4.4	17	0	20	230	11.5	26	1
2015	13	7	61	260	4.3	29	2	16	193	12.1	51	2
2016	2	2	11	43	3.9	9	0	3	47	15.7	30	1
CAREER	41	15	109	452	4.1	29	2	51	548	10.7	51	4

- Herbie Nominee: Unsung Hero
- Wuerffel Trophy Preseason Watch List
- Reese's Senior Bowl Watch List
- Caught three passes for 47 yards and a seven yard TD catch vs. Tennessee (9/10).
- Rushed for 23 yards on seven carries in the season-opener vs. Liberty (9/3)
- Had a career-high 12 carries for 52 yards and two catches for 36 yards vs. North Carolina (11/21/15).
- Caught three passes for a season-high 66 yards and a touchdown and had three carries for 23 yards vs. Ohio State (9/7/15).
- Also completed a 13-yard pass to Brenden Motley against the Buckeyes.
- Had eight carries for a *career-best 57 yards* vs. NC State (10/9/15).
- Brother, Ben, was an All-American center for Hampden-Sydney.



			RUSH	NG					R	ECEIVI	NG	
SEASON	GP	GS	ATT	YDS	AVG	LONG	TD	NO	YDS	AVG	LONG	TD
2015	13	7	200	1043	5.2	63	7	12	64	5.3	19	1
2016	2	1	27	166	6.1	69	1	1	9	9.0	9	0
CAREER	15	8	227	1209	5.3	69	8	13	73	5.6	19	1

Maxwell Award Preseason Watch List

Athlon Sports Preseason Third Team Offense

- Rushed for 127 yards, including a *career-long 69-yard TD run*, on 14 carries vs. Tennessee (9/10), his fourth career 100-yard rushing game.
- Had 13 carries for 39 yards vs. Liberty (9/3).
 - Had 16 carries for 81 yards and two touchdowns in the Independence Bowl vs. Tulsa (12/26/15).
- Had 29 carries for a *career-high 142 yards* and two touchdowns and one catch for two yards vs. Duke (10/24/15).

- Had a career-high 33 carries for 105 yards at Boston College (10/31/15).
- Had 11 carries for 96 yards and a touchdown and two catches for 16 yards vs. NC State (10/9/15).
 Started and had 16 carries for 99 yards and three catches for 16 yards and a touchdown at Miami (10/17/15).
- Started and had 24 carries for 135 and two touchdowns at Georgia Tech (11/12/15).



	RECEIVING												
SEASON	GP	GS	NO	YDS	AVG	LONG	TD						
2014	13	11	56	709	12.7	33	6						
2015	13	12	75	1164	15.5	75	11						
2016	2	2	16	168	10.5	25	1						
Career	28	25	147	2041	13.9	75	18						

- 2016 Preseason All-ACC
- Biletnikoff Award Preseason Watch List
- Maxwell Award Preseason Watch List
- Herbie Nominee: Best Kept Secret
- Athlon Sports Preseason All-America
- Second Team, ACC Preseason First Team 2015 First Team All-ACC by media, coaches and Associated Press
- Caught five passes for 51 yards vs. Tennessee (9/10), breaking the school record with his 28th-consecutive multi-catch game.
- Ranks sixth all-time in career receiving yards at Tech with 2,041.
- Caught 11 passes for 117 yards in the win vs. Liberty (9/3), setting a VT record with his fourth-straight 100-yard game.
- Has six career 100-yard games.
- Is tied for second all-time in program history behind only Antonio Freeman (22, 1991-94) with 18 career TD catches.

- Set the school single-season record with 11 TD catches in 2015 (Andre Davis/Antonio Freeman, 9 TD catches).
- Set the school record for catches in a season with 75 (prev. Jarrett Boykin with 61 in 2011).
- First Virginia Tech player to have more than 1,000 receiving yards in a single season.
- Led the ACC in TD receptions (11), receiving yards (1164) and receiving yards per game (89.5) in 2015.
- Set two *career-highs* and *program bowl* game records with 12 catches and 227 yards receiving in the Independence Bowl vs. Tulsa (12/26/15)
- Had a *career-best three TD catches* vs. NC State (10/9/15).
- Set a record for catches as a true freshman at Tech with 56 (prev 30).



RECEIVING											
SEASON	GP	GS	NO	YDS	AVG	LONG	TD				
2016	2	0	0	0	0	0	0				

- Made his Tech debut in the season-opening victory over Liberty (9/3).
- Did not see playing time last season after redshirting as a true freshman.
- A first-team 6A all-state selection by VirginiaPreps at wide receiver
- A 2013 American Family Insurance First-Team All-USA Virginia Football selection
- Led South Hampton Roads' public school players in receiving during the regular season and finished with 65 catches for 1,102 yards and 18 touchdowns

CAM PHILLIPS
WR JR
5 6'0 199 Laurel, MD
LAUREL, WID

	RECEIVING											
SEASON	GP	GS	NO	YDS	AVG	LONG	TD					
2014	13	9	40	498	12.5	36	3					
2015	13	10	49	582	11.9	60	2					
2016	2	2	12	130	10.8	23	1					
Career	28	21	101	1210	12.0	60	6					

- Matched his *career-high* with *seven receptions* for 77 yards vs. Tennessee (9/10).
- Caught five passes for 53 yards with a 23-yard TD in the season-opener vs. Liberty (9/3)
- His 94 career receptions rank 15th in the school's record book
- Ranked second on the team in receptions and receiving yards in 2015.
- Posted three catches for 33 yards in the Independence Bowl vs. Tulsa (12/26/15).
- Hauled in a season-high six catches for 87 yards and a touchdown at Boston College (10/31/15).
- Caught six balls the very next week for a career-high 95 yards at Georgia Tech (11/12/15).
- Had three catches for 26 yards at Purdue (9/19/15).
- Had three catches for 78 yards at East Carolina (9/26/15).
- Registered his first touchdown catch of the season vs. Pittsburgh (10/3/15).



	RECEIVING												
SEASON	GP	GS	NO	YDS	AVG	LONG	TD						
2015	2	0	0	0	0	0	0						
2016	2	0	2	9	4.5	11	0						
Career	4	0	2	9	4.5	11	0						

Rushed for 24 yards on two attempts and collected his first career catches vs. Liberty (9/3).

Appeared in games vs. Furman (9/12/15) and at Purdue (9/19/15).

Redshirted and worked on the scout team as a freshman.

VIRGINIA TECH FOOTBALL



1

.

.



	RECEIVING											
SEASON	GP	GS	NO	YDS	AVG	LONG	TD					
2014	13	10	45	526	11.7	50	7					
2015	13	13	40	530	13.3	46	6					
2016	2	2	6	55	9.2	20	2					
Career	28	25	91	1111	12.2	50	15					

- Mackey Award Preseason Watch List
- Athlon Sports Preseason Second Team Offense
- 2014 Freshman All-American (USA Today)
- Had three catches and four rushes for 22 yards vs. Tennessee (9/10), becoming the program's all-time tight end leader with 91 receptions.
- Has started in 17 consecutive games, the longest streak on the offense.
- Registered his third career multi-TD receiving game with scoring grabs of 18 and 20 yards vs. Liberty (9/3).
- Had five rushing attempts for 27 yards and a touchdown as well as four catches for 38 yards in the Independence Bowl vs. Tulsa. (12/26/15).
- Set career-highs with 101 yards receiving and three touchdown catches vs. Duke (10/24/15).
- Hauled in a career-best 46-yard reception vs. Furman (9/12/15)
- Had three catches for 11 yards and two touchdowns at Purdue (9/19/15).
- Had five catches for 73 yards at East Carolina (9/26/15).
- Had six catches for 44 yards and a touchdown vs. North Carolina (11/21/15).



			RE	CEIVING			
SEASON	GP	GS	NO	YDS	AVG	LONG	TD
2016	2	0	0	0	0	0	0

- Made his collegiate debut vs. Liberty (9/3).
- Rated as a 4-star recruit by ESPN and the 172nd player in the 2016 ESPN Top 300.
- Ranked the No. 9 player in the state of North Carolina and the No. 22 wide receiver in the country by ESPN.
- Rivals listed him No. 70 by position and No. 20 overall in the state.



			REC	EIVING			
SEASON	GP	GS	NO	YDS	AVG	LONG	TD
2016	2	0	0	0	0	0	0

- Saw duty at TE in his first career game vs. Liberty (9/3).
- Redshirted as a true freshman.
- Ranked as the No. 11 tight end in the country and the No. 104 player in his state by ESPN Recruiting Nation.
- Ranked as the No. 53 tight end in the country by 247Sports.
- Listed as the No. 45 tight end in the country by Scout.
- Majoring in property management.



RECEIVING SEASON GP GS NO YDS AVG LONG TD												
GP	GS	NO	YDS	AVG	LONG	TD						
1	0	0	0	0	0	0						
2	0	0	0	0	0	0						
3	0	0	0	0	0	0						
	1	1 0 2 0	GP GS NO 1 0 0 2 0 0	GP GS NO YDS 1 0 0 0 2 0 0 0	GP GS NO YDS AVG 1 0 0 0 0 2 0 0 0 0	GP GS NO YDS AVG LONG 1 0 0 0 0 0 0 2 0 0 0 0 0 0 0						

Saw the field in Tech's victory vs. Liberty (9/3).

- Appeared in one game at East Carolina (9/26/15) and later redshirted.
 - Signed with Virginia Tech in 2014, but spent a semester at Fork Union.
- Enrolled at Tech in January 2015.
- Rated the No. 7 Prep School Recruit in the country by the 247Sports Composite Rankings.
- Listed as the No. 1 prep tight end and the No. 3 prep player in Virginia by 247Sports.



				PAS	SING						RUSHING				
SEASON	GP	GS	EFFIC.	COMP	ATT	PCT.	YDS	TD	LNG	INT	ATT	YDS	AVG	LNG	TD
2016	0	0	0	0	0	0	0	0	0	0	0	0	0	0	0

- Showed glimpses of his potential during Tech's QB competition.
- Rated as a 4-star recruit by ESPN Football Recruiting and the 184th player in the 2016 ESPN Top 300.
- Also ranked as the No. 9 dual-threat quarterback and the No. 4 player in the state by ESPN.
- Rivals listed him No. 22 by position and No. 12 overall in the state.
- Father, Fred Jackson, has been a football coach for more than 40 years, including 23 seasons at Michigan.
- Fred was an all-conference quarterback at Jackson State after leading the conference in passing as a senior.

VIRGINIA TECH FOOTBALL

Brother, Jeremy, was a wide receiver at Michigan from 2010-13.



	FIELD GOALS												
SEASON	GAMES	MDE-ATT	PCT	1-19	20-29	30-39	40-49	50+	LNG	BLKD	MDE-ATT	POINTS	
2014	13	20-28	71.4	0-0	10-10	6-8	4-6	0-4	49	2	33-34	93	
2015	13	23-30	76.7	0-0	2-2	8-9	13-16	0-3	48	0	41-42	110	
2016	2	3-5	60.0	0-0	1-1	2-2	0-1	0-1	34	0	7-7	16	
Career	28	46-63	73.0	0-0	13-13	16-19	17-23	0-8	49	2	81-83	219	

Lou Groza Award Preseason Watch List

2015 Lou Groza Award Semifinalist

- Hit a 26-yard field goal and three PATs vs. Tennessee (9/10)
- Went two-for-three on field goals and four-for-four on extra points in the season-opening win vs. Liberty (9/3).
- Ranks ninth on Tech's all-time scoring list with 219 points.
- Went two-of-two on field goals and a career-best seven-of-seven on extra points in the Independence Bowl vs. Tulsa (12/16/15).
- Hit three field goals and six PATs at Purdue (9/19/15).
- Went two-of-two on field goals vs. Pittsburgh (10/3/15) with a long of 48 yards.
- Went three-of-four on field goals and two-of-two on PATs vs. Duke (10/24/15).
- Matched his career-high with four made field goals on four attempts at Boston College (10/31/15).
- Went three-of-three on field goals including the game-winner and two-of-two on PATs at Virginia (11/28/15).



PUNTING										
SEASON	GAMES	NO.	YDS	AVG	LONG	TB	FC	I-20	50+	
2016	2	10	367	36.7	52	0	4	2	1	

- Booted a 43-yard punt with two fair catches vs. No. 17 Tennessee (9/10).
- Averaged 39 yards per punt including a 52-yarder in his first game as a punter vs. Liberty (9/3).
- Did not see playing time last season.
- Joined the program as an invited walk-on.



YOSUAH NIJMAN OL | SOPH 69 | 6'7 | 300 MAPLEWOOD, NJ

SEASON	GP	GS
2015	12	0
2016	2	2
Career	14	2

- Started at left tackle came vs. Tennessee (9/10). Registered his first-career start at left tackle vs. Liberty (9/3).
- Appeared in 12 games as a freshman.
- His parents are originally from Suriname, a country in South America.
- Was a top-flight shot put competitor at Columbia High School.



SEASON	GP	GS
2016	2	0

- Spent last season redshirting.
- A 2013 All-New Jersey second-team selection.
- A first-team all-state selection by the Star-Ledger following his senior season.
- A second-team all-state choice by MSG Varsity as a senior.
 - Listed as the No. 27 prospect in New Jersey by Rivals coming out of high school.



SEASON	GP	GS
2015	1	0
2016	2	2
Career	3	2

- . Registered his first career start at left guard vs. Liberty (9/3).
- Redshirted as a true freshman. .

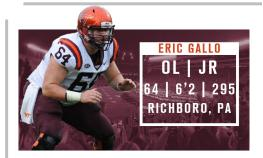
shoulder.

- Dressed for several games early on but sustained an injury . in practice the week of the Georgia Tech game. .
 - Later underwent season-ending surgery on his left Majoring in consumer studies.

WYATT TELLER OL | R-JR 57 | 6'5 | 308 **BEALETON, VA**



- **Outland Trophy Preseason Watch List**
- Athlon Sports ACC Preseaosn Third Team Offense
- Played in all 13 games with 12 starts at left guard as a sophomore.



SEASON	GP	GS
2014	3	0
2015	13	13
2016	1	1
Career	17	14

- Rimington Trophy Preseason Watch List
- Started and played 13 games at center.
- Majoring in finance.



SEASON	GP	GS
2014	1	0
2015	4	1
2016	1	1
Career	6	2

.

.

.

Started at center vs. Tennessee (9/10)

#HARD SMART TOUGH

Made first career start vs. NC State (10/9/15). Father, Eugene, was an All-American offensive lineman at Virginia Tech and an NFL player who now coaches in the NFL with the Philadelphia Eagles



SEASON	GP	GS
2013	5	0
2014	13	10
2015	13	13
2016	2	2
Career	33	25

- Has started in 15 consecutive games, tied for the secondlongest streak on the offense.
- Started and played in all 13 games at right guard in 2015.



SEASON	GP	GS
2014	1	0
2015	2	0
2016	2	0
Career	5	0

Saw the field in the win vs. Liberty (9/3)
Played in two games in 2015.

JON MCLAUGHLIN OL | SR 71 | 6'5 | 294 MAUDLIN, SC

SEASON	GP	GS
2013	13	13
2014	9	9
2015	13	13
2016	2	2
Career	37	37

- Athlon Sports ACC Preseason Fourth Team Offense
- Has started both games at right tackle this season.
- His 37 career starts are the most on the team.
- Has started in 15 consecutive games on the offensive line dating back to last season, tied for the second-longest streak on the offense.
- Started and played all 13 games at left tackle in 2015.



Career	17	0
2016	0	0
2015	12	0
2014	5	0
SEASON	GP	GS

.

Played in 12 games last season.

Appeared on special teams in six games.





TACKLES						SACKS PASS DEFENSE				PUNT RETURNS					
SEASON	GP	GS	UA	Α	TTL	TFL-YDS	NO-YDS	INT	BU	PD	NO.	YDS	AVG	TD	LONG
2014	13	1	2	1	3	0.0-0	0.0-0	0	1	1	36	249	6.9	0	38
2015	13	6	16	8	24	0.5-1	0.0-0	2	5	7	31	241	7.8	1	67
2016	2	2	2	1	3	0.0-0	0.0-0	2	1	3	3	22	7.3	0	19
Career	28	9	20	10	30	0.5-1	0.0-0	4	7	11	70	512	7.3	1	67

- Leads the ACC with two interceptions.
- Averaged 21.2 yards per kick on returns vs. Tennessee (9/10).
- Set career-highs with two interceptions and three passes defended vs. Liberty (9/3).
- Set career-highs with 132 punt return yards and a career-long return of 67 yards in the Independence Bowl vs. Tulsa (12/21/15).
- Started, recorded two tackles and one punt return vs. Ohio State (9/7/15).
- Returned a career-high of five punt returns with four tackles in his start at Purdue (9/19/15).
- Set a season-high of five tackles and picked off his first pass at East Carolina (9/26/15).
- Second career interception came at Boston College (10/31/15).



	TACKLES									EFENSE
SEASON	GP	GS	UA	Α	TTL	TFL-YDS	NO-YDS	INT	BU	PD
2014	0	0	0	0	0	0	0	0	0	0
2015	1	0	0	0	0	0	0	0	0	0
2016	1	0	0	0	0	0	0	0	0	0
Career	2	0	0	0	0	0	0	0	0	0

- Saw first action of the season and a fielded a punt vs. Liberty (9/3)
- Appeared in one game last season, his collegiate debut, against Furman (9/12/15).
- Majoring in building construction and real estate.



		I	ACKLES	3			SACKS	PAS	S DEFI	ENSE
SEASON	GP	GS	UA	Α	TTL	TFL-YDS	NO-YDS	INT	BU	PD
2013	12	9	20	7	27	2.0-8	0.0-0	5	8	13
2014	3	3	5	1	6	0.0-0	0.0-0	0	5	5
2015	13	10	20	11	31	1.0-1	0.0-0	0	10	10
2016	2	2	4	1	5	0.0-0	0.0-0	0	2	2
Career	30	24	49	20	69	3.0-9	0.0-0	5	25	30

- Athlon Sports ACC Preseason Fourth Team Defense
- 2013 Third Team All-ACC
- Had two tackles vs. Tennessee (9/10).
- Broke up two passes and had three tackles vs. Liberty (9/3).
- Collected two tackles, a pass breakup and pass defended vs. Ohio State (9/7/15).
- Made three tackles with a breakup and pass defended vs. Pittsburgh (10/3/15).
- Set career-highs with four pass breakups and four passes defended vs. NC State (10/9/15).
- Set a career-high with five tackles vs. Duke (10/24/15).
- Tied his career-high of five tackles with a pass breakup and a pass defended vs. North Carolina (11/21/15).



		TAC	KLES				SACKS	PA	SS DEFE	NSE
SEASON	GP	GS	UA	Α	TTL	TFL-YDS	NO-YDS	INT	BU	PD
2016	0	0	0	0	0	0	0	0	0	0

- Rated a three-star recruit by 247Sports, Scout and Rivals.
- Scout ranked him No. 2 by position in the state of New Jersey, while Rivals had him ranked the No. 21 overall athlete in the state and 247Sports has him No. 28.
- As a quarterback, threw for 1,569 yards and 13 touchdowns his senior season (to only six interceptions) and ran for 262 yards and four scores.
- On defense, had 16 tackles, five interceptions and four pass break-ups.



		T	ACKLES				SACKS	PA	SS DEF	ENSE
SEASON	GP	GS	UA	Α	TTL	TFL-YDS	NO-YDS	INT	BU	PD
2013	12	2	8	14	22	0.0-0	0.0-0	0	0	0
2014	13	11	50	23	73	8.5-21	1.5-9	1	11	12
2015	13	13	65	42	107	3.0-10	1.0-8	1	8	9
2016	2	2	10	5	15	0.0-0	0.0-0	0	1	1
Career	40	28	133	84	217	11 5-31	2 5-17	2	20	22

- Bednarik Award Preseason Watch List
- Athlon Sports ACC Preseason Third Team Defense
- Reese's Senior Bowl Watch List
- Registered his eighth straight game of five tackles or more after tallying eight vs. Tennessee (9/10).
- Tied for the team-high with seven total tackles vs. Liberty (9/3).
- Made seven tackles with two pass breakups and two passes defended in the Independence Bowl vs. Tulsa (12/26/15).
- Had nine tackles with a half tackle for loss vs. Ohio State (9/7/15).
- Registered a career-high of 13 tackles vs. Furman (9/12/15).
- Returned a fumble 20 yards for a touchdown at Purdue (9/19/15).
- Made six tackles with a career-high three passes defended at Boston College (10/31/15).
- Tallied 10 tackles with 0.5 tackles for loss and one pass breakup vs. North Carolina (11/21/15).



	013 13 0 5 3 8 0.0-0								SS DEFE	INSE
SEASON	GP	GS	UA	Α	TTL	TFL-YDS	NO-YDS	INT	BU	PD
2013	13	0	5	3	8	0.0-0	0.0-0	0	1	1
2014	9	1	1	3	4	0.0-0	0.0-0	0	0	0
2015	11	0	5	3	8	0.0-0	0.0-0	0	0	0
2016	2	0	2	0	2	0.0-0	0.0-0	0	0	0
Career	35	1	13	9	22	0.0-0	0.0-0	0	1	1

Had two tackles vs. Tennessee (9/10).

- Had two kickoff returns for 75 total yards including a 39-yard return in the Independence Bowl vs. Tulsa (12/26/15).
- Recorded a *career-high five tackles* vs. Furman (9/12/15).
- Returned a kickoff for a career-long 82 yards with two additional returns at Purdue (9/19/15).
- Had three kickoff returns for 58 yards with a long of 24 at Miami (10/17/15).
- Had a 41-yard kickoff return at Virginia (11/28/15).



		TAC		SACKS	PAS	S DEF	ENSE			
SEASON	GP	GS	UA	Α	TTL	TFL-YDS	NO-YDS	INT	BU	PD
2015	13	8	16	18	34	1.5-2	0.0-0	0	7	7
2016	2	2	6	6	12	0.0-0	0.0-0	1	1	2
Career	15	10	22	24	46	1.5-2	0.0-0	1	8	9

Matched his career-high with seven tackles and had a pass breakup vs. Tennessee (9/10).

- Tallied his first career interception and had five tackles vs. Liberty (9/3).
- Made collegiate debut vs. Ohio State (9/7/15).
- Recorded first blocked kick and solo tackle at Purdue (9/19/15).
- Recovered a fumble and posted five tackles in his first collegiate start vs. Pittsburgh (10/3/15).
- Had a career-high seven tackles with 1.0 tackle for loss vs. NC State (10/9/15).
- Notched one tackle with three passes defended at Boston College (10/31/15).
- Posted six tackles, a half tackle for loss and two passes defended vs. North Carolina (11/21/15).
- Had one tackle and two passes defended in the Independence Bowl vs. Tulsa (12/26/15).



		۱	ACKLES	;			SACKS	PAS	SS DEF	ENSE
SEASON	GP	GS	UA	Α	TTL	TFL-YDS	NO-YDS	INT	BU	PD
2014	12	0	2	2	4	0.0-0	0.0-0	0	0	0
2015	6	0	1	0	1	0.0-0	0.0-0	0	0	0
2016	2	0	0	1	1	0.0-0	0.0-0	0	0	0
Career	20	0	3	3	6	0.0-0	0.0-0	0	0	0

Assisted on a tackle vs. Tennessee (9/10)

- Recorded a tackle vs. NC State (10/9/15).
- Father, Myron, played football at Vrginia Tech.
- Cousin of former Hokie player Tyrel Wilson.
- Majoring in residential environments and design.





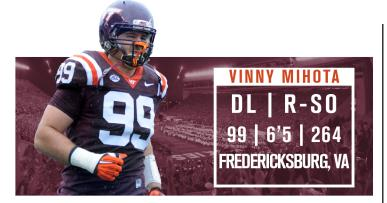
			TACKLE	S			SACKS		PASS	DEFEN	SE
SEASON	GP	GS	UA	Α	TTL	TFL-YDS	NO-YDS	INT	BU	PD	QBH
2013	11	0	1	2	3	0.0-0	0.0-0	0	0	0	0
2014	13	13	26	27	53	14.5-83	9.5-72	0	1	1	19
2015	13	13	18	21	39	9.5-38	4.5-18	0	3	3	6
2016	2	2	6	3	9	2.5-15	2.5-15	0	1	1	1
Career	39	28	51	53	104	26.5-136	16.5-105	0	5	5	26

- Nagurski Trophy Preseason Watch List
- Athlon Sports Preseason Second Team Defense
- Reese's Senior Bowl Watch List
- Tied for fourth in the ACC with 2.5 sacks.
- Had 1.5 sacks and a broke up a pass vs. Tennessee (9/10).
- Has made 28 straight starts, the longest streak on the team.
- Turned in four tackles, a QB hurry and a sack vs. Liberty (9/3).
- Had two tackles and a sack in the Independence Bowl vs. Tulsa (12/26/15).
- Posted a career-high nine tackles with 2.5 tackles for loss, 1.5 sacks and one pass defended vs. NC State (10/9/15).
- Posted four tackles with one pass breakup and pass defended each vs. Furman (9/12/15).
- Forced one fumble and made two tackles, including 1.5 tackles for loss at East Carolina (9/26/15).
- Notched five tackles with 1.0 sack, 2.0 tackles for loss at Georgia Tech (11/12/15).
- Forced a fumble with three tackles and 1.5 tackles for loss at Virginia (11/28/15).
- Tallied a career-high three sacks vs. North Carolina (10/4/14).
- Career-high 3.5 tackles for loss came vs. East Carolina (9/13/14)



							SACKS		PASS	DEFEN	ISE
SEASON	GP	GS	UA	Α	TTL	TFL-YDS	NO-YDS	INT	BU	PD	QBH
2016	2	0	1	3	4	0.0-0	0.0-0	0	0	0	1

- Posted two tackles and a QB hurry in his Tech debut vs. Liberty (9/3).
- Spent last season redshirting.
- Listed as the No. 21 weakside defensive end in the nation and the No. 17 prospect in the state by Rivals.
- Ranked as the No. 231 prospect in the country, the No. 4 weakside defensive end in the country and the No. 12 player in his state by 247Sports.
- Was listed as the No. 46 defensive end in the country and the No. 8 defensive end in the East by Scout.
- Ranked as the No. 30 defensive end in the country, the No. 39 player in his region and the No. 13
 player in the state by ESPN Recruiting Nation.



		•	TACKLES	3			SACKS	I	PASS	DEFE	NSE
SEASON	GP	GS	UA	Α	TTL	TFL-YDS	NO-YDS	INT	BU	PD	QBH
2014	0	0	0	0	0	0	0	0	0	0	0
2015	12	1	4	8	12	2.5-9	1.0-5	0	0	0	0
2016	2	2	2	3	5	0.0-0	0.0-0	0	0	0	2
Career	14	3	6	11	17	2.5-9	1.0-5	0	0	0	2

- Recorded four tackles and two QB hurries vs. Liberty (9/3).
- Career-high three tackles and first career sack came in the Independence Bowl vs. Tulsa (12/26/15).
- Made two tackles vs. Ohio State (9/7/15) and Furman (9/12/15).
- Blocked a kick versus Pittsburgh (10/3/15).
- Had two tackles with 0.5 tackles for loss at Miami (10/17/15).
- Collected two tackles with 1.0 tackles for loss and a forced fumble vs. North Carolina (11/21/15).
- Made first collegiate start at Virginia (11/28/15).
- His older brother, Anthony, was a starting center for Virginia's football team



			TACKL	S			SACKS	l	PASS D	DEFEN	SE
SEASON	GP	GS	UA	A	TTL	TFL-YDS	NO-YDS	INT	BU	PD	QBH
2014	13	0	3	2	5	0.0-0	0.0-0	0	0	0	0
2015	11	0	0	4	4	0.0-0	0.0-0	0	0	0	0
2016	1	0	0	0	0	0	0	0	0	0	0
Career	25	0	3	6	9	0.0-0	0.0-0	0	0	0	0

- Appeared in 11 games as a redshirt sophomore.
- Recorded first tackle of the season vs. Furman (9/12/15).
- Tied a career high two tackles vs. NC State (10/9/15).
 - Made one tackle vs. Duke (10/24/15).



									SS DEI	ENSE
SEASON	GP	GS	UA	A	TTL	TFL-YDS	NO-YDS	INT	BU	PD
2015	13	2	20	10	30	4.0-17	0.0-0	0	1	1
2016	2	2	2	5	7	1.0-4	0.0-0	1	2	3
Career	15	4	22	15	37	5.0-21	0.0-0	1	3	4

- Had a TFL and his first career interception vs. Tennessee (9/10).
- Matched the team-lead with two pass breakups vs. Liberty (9/3).
- Had two tackles and recovered a fumble in his collegiate debut vs. Ohio State (9/7/15),
- Collected four tackles with 1.0 tackle for loss and one fumble recovery at East Carolina (9/26/15).
- Had a career-best 2.0 tackles for loss vs. NC State (10/9/15).
- Broke up and defended one pass each with two tackles at Miami (10/17/15).
- Had eight tackles and a TFL vs. Duke (10/24/15).
- Made a career-high nine tackles in the Independence Bowl vs. Tulsa (12/26/15).



		T/	CKLES	3			SACKS	PAS	S DEFI	ENSE
SEASON	GP	GS	UA	A	TTL	TFL-YDS	NO-YDS	INT	BU	PD
2014	6	0	1	2	3	0.0-0	0.0-0	0	0	0
2015	13	5	16	13	29	0.5-1	0.0-0	0	2	2
2016	2	0	1	2	3	0.0-0	0.0-0	0	0	0
Career	21	5	18	17	35	0.5-1	0.0-0	0	2	2

Had two tackles vs. Tennessee (9/10).

- Credited with an assisted tackle vs. Liberty (9/3).
 Started and had seven tackles in the Independence.
- Started and had seven tackles in the Independence Bowl vs. Tulsa (12/26/15).
- Recovered a fumble against Ohio State (9/7/15).
- Tallied three tackles in his first collegiate start at Boston College (10/31/15).
- Collected four tackles and a pass defended after starting at Georgia Tech (11/12/15).
- Recorded a career-high eight tackles and one fumble recovery vs. North Carolina (11/21/15).
- Was in on his first-career tackle for loss at Virginia (11/28/15).



		1	SACKS	PASS DEFENSE						
SEASON	GP	GS	UA	A	TTL	TFL-YDS	NO-YDS	INT	BU	PD
2014	12	4	27	27	54	4.0-11	2.0-8	0	0	0
2015	11	11	41	32	73	11.5-49	4.0-39	1	3	4
2016	2	2	11	11	22	1.0-5	0.0-0	0	0	0
Career	25	17	79	70	149	16.5-65	6.0-47	1	3	4

- Ranks second in the ACC with 22 total tackles.
- Had a career-high 15 tackles with a TFL vs. Tennessee (9/10).
- Has posted seven or more tackles in seven-consecutive games.
- Shared the team-high with seven tackles vs. Liberty (9/3).
- Had seven tackles, 1.5 tackles for loss, a sack and a pass defended in the Independence Bowl vs. Tulsa (12/26/15).
- Had a season-high of 12 tackles, tying a career-high 2.5 tackles for loss at Georgia Tech (11/12/15).
- Had four tackles and an 18-yard interception returned for a touchdown vs. Furman (9/12/15).
- Tallied seven tackles with 1.0 sack, forcing two fumbles vs. Pittsburgh (10/3/15).
- Logged 10 tackles with 1.0 tackles for loss and two passes defended at Miami (10/17/15).
- Posted seven tackles, including 2.0 tackles for loss and 1.0 sack, and recovered a fumble for 34 yards at Boston College (10/31/15).
- Career-high two sacks came at Wake Forest (11/22/14).



		TAC	SACKS	PASS DEFENSE						
SEASON	GP	GS	UA	A	TTL	TFL-YDS	NO-YDS	INT	BU	PD
2014	2	0	1	1	2	0.0-0	0.0-0	0	0	0
2015	4	2	7	6	13	3.5-11	1.0-8	1	0	1
2016	1	0	1	1	2	0.0-0	0.0-0	0	0	0
Career	7	2	9	8	17	3.5-11	1.0-8	1	0	1

- Was in on two tackles vs. Tennessee (9/10).
- Posted two tackles vs. Liberty (9/3).
- Collected two tackles vs. Furman (9/12/15).
- Made one tackle, defended one pass and recorded his first-career interception at Purdue (9/19/15).
- Set career-highs with 10 tackles and 3.5 tackles for loss at East Carolina (9/26/15).

VIRGINIA TECH FOOTBALL



		TA	SACKS	PAS	S DEFE	NSE				
SEASON	GP	GS	UA	Α	TTL	TFL-YDS	NO-YDS	INT	BU	PD
2015	13	2	6	5	11	2.5-7	0.0-0	0	0	0
2016	2	2	3	2	5	1.5-3	0.0-0	0	0	0
Career	15	4	9	7	16	4.0-10	0.0-0	0	0	0

- Recorded two tackles and 0.5 tackles for loss vs. Tennessee (9/10).
- Recovered a fumble, had three tackles and a TFL vs. Liberty (9/3).
- Collegiate debut came vs. Ohio State (9/7/15).
- Set career-highs with five tackles and 2.5 tackles for loss in the Independence Bowl vs. Tulsa (12/26/15).
- Recorded first collegiate tackle at Purdue (9/19/15).
- Made first collegiate start at Georgia Tech (11/12/15).



			SACKS	PASS DEFENSE							
SEASON	GP	GS	UA	Α	TTL	TFL-YDS	NO-YDS	INT	BU	PD	QBH
2014	13	0	0	2	2	0.0-0	0.0-0	0	0	0	0
2015	12	0	0	1	1	0.0-0	0.0-0	0	0	0	0
2016	1	0	1	0	1	0	0	0	0	0	0
Career	26	0	1	3	4	0.0-0	0.0-0	0	0	0	0

Tallied a solo tackle vs. Liberty (9/3)

Played on special teams in 12 of Tech's 13 games in 2015.

Majoring in creative writing.



					-
C	(Y)	W	ALK	ER	
		R	- 5		
					The second
				282	
AN	IP	TO	N,	VA	ar
	XL	Å	A	NIN.	59
		-	1	8	eranda ar e
CKS		PASS	DEFEN	ISE	
YDS	INT	BU	PD	QBH	
)-0	0	0	0	0	

		T	SACKS		PASS	DEFEN	ISE				
SEASON	GP	GS	UA	Α	TTL	TFL-YDS	NO-YDS	INT	BU	PD	QBH
2014	11	0	1	8	9	1.0-5	0.0-0	0	0	0	0
2015	0	0	0	0	0	0	0	0	0	0	0
2016	2	0	0	1	1	0	0	0	0	0	1
Career	13	0	1	9	10	1.0-5	0.0-0	0	0	0	1

Tallied his first tackle of the season vs. Tennessee (9/10).

Appeared in the season-opener vs. Liberty (9/3) and registered a QB hurry.

Redshirted last season

- Played in 11 games as a true freshman.
- Career-high three tackles came vs. Virginia (11/28/14).

WOODY BARON DT | SR 60 | 6'2 | 280 Nashville, tenn

		1	SACKS	I	NSE						
SEASON	GP	GS	UA	A	TTL	TFL-YDS	NO-YDS	INT	BU	PD	QBH
2013	13	0	4	4	8	0.0-0	0.0-0	0	0	0	4
2014	12	2	1	6	7	1.0-1	0.5-1	0	0	0	2
2015	13	5	16	12	28	8.0-31	3.0-22	0	0	0	1
2016	2	2	2	6	8	0.5-3	0.0-0	0	0	0	0
Career	40	9	23	28	51	9.5-35	3.5-23	0	0	0	7

- Had three total tackles and 0.5 TFL vs. Tennessee (9/10).
- Matched his career-high with five total tackles vs. Liberty (9/3).
- Made three tackles with his first career sack at Purdue (9/19/15).
- Set a career-high with 2.5 tackles for loss vs. Furman (9/12/15).
- Recorded five tackles with 1.0 tackle for loss at Georgia Tech (11/12/15).
- Made four tackles with 1.5 tackles for loss and his third sack of the season vs. NC State (10/9/15).
- Forced a fumble with four tackles at Miami (10/17/15).
- Recovered a fumble vs. North Carolina (11/21/15).





		TA	SACKS	PASS DEFENSE							
SEASON	GP	GS	UA	Α	TTL	TFL-YDS	NO-YDS	INT	BU	PD	QBH
2013	13	0	7	7	14	7.0-23	2.0-9	0	0	0	4
2014	13	10	15	19	34	9.5-46	4.5-31	0	0	0	10
2015	13	0	5	3	8	1.5-2	0.0-0	0	1	1	0
2016	2	2	4	3	7	0.5-1	0.5-1	0	0	0	0
Career	41	12	31	32	63	18.5-72	7.0-41	0	1	1	14

- Had a half sack and four total tackles vs. Tennessee (9/10).
- Collected three total tackles, including two solo stops, vs. Liberty (9/3).
- Logged one pass breakup and defended a pass vs. Furman (9/12/15).
- Recorded a *season-high three tackles* with 1.0 tackle for loss at Georgia Tech (11/12/15).
- Registered a career-high two sacks at Wake Forest (11/22/14).
- Last matched his career-high of five tackles vs. Virginia (11/28/15)



	TACKLES								PASS	DEFEN	ISE
SEASON	GP	GS	UA	Α	TTL	TFL-YDS	NO-YDS	INT	BU	PD	QBH
2016	2	0	2	1	3	1.5-4	0.0-0	0	0	0	0

- Registered his first-career TFL and finished with 1.5 vs. Tennessee (9/10).
- Made his Tech debut vs. Liberty (9/3).
- Spent last season redshirting.
- Now weighs in at 328 pounds after dropping a significant amount of weight in the offseason.
- Ranked as the No. 19 overall player in the country, the No. 4 defensive tackle in the country, the
- No. 2 player in his region and the No. 2 player in the state by ESPN Recruiting Nation. • Rated as the No. 39 overall player in the country by PrepStar.
- Listed as the No. 174 player nationally, the No. 17 defensive tackle in the country and the No. 10
 prospect in Virginia by Rivals.



2016 GAME BY GAME



LANE STADIUM • BLACKSBURG, VA. • SEPT. 3, 2016 • ATT: 62,234

Virginia Tech quarterback Jerod Evans threw for 221 yards and four touchdowns to lead the Hokies to a 36-13 season-opening victory over Liberty on Saturday, handing head coach Justin Fuente his first victory.

Fuente, who spent the previous four seasons at Memphis, took over in January for Frank Beamer, who retired after 29 years as Tech's head coach.

Evans, a junior-college transfer from Texas who enrolled this past January, completed 20 of 32 passes. The Hokies trailed 13-10 in the second quarter before Evans threw touchdown passes to Isaiah Ford and Bucky Hodges on the Hokies' last two possessions of the first half.

Ford caught 11 passes for 117 yards and Hodges caught two touchdown passes. Joey Slye hit two field goals of 34 yards.

Liberty amassed just 160 yards of offense, scoring all of its points off of Tech turnovers. The Hokies lost four fumbles – their only blemishes on the day. BIGGEST PLAYS

- Tech trailed 13-10 in the second quarter and faced a fourth-and-1 from the Liberty 43. Fuente elected to go for it and Evans went 37 yards on a keeper to the Liberty 6. Two plays later, Evans hit Ford for the go-ahead 5-yard touchdown pass.
- Evans and Hodges connected on a third-down conversion toward the end of the first half. Tech faced third-and-10 from the Liberty 41 and Evans hit Hodges for a 20-yard gain to the Liberty 21. Four plays later, Evans found Hodges for an 18-yard TD that gave the Hokies a 24-13 lead with 24 seconds left in the first half.

 Terrell Edmunds had an interception and He and Johnathan Galante tackled a Liberty punt returner in the end zone for a safety. On the ensuing possession, Evans found Hodges for a 20-yard touchdown play.

FUENTE ON HIS FIRST GAME

"The atmosphere here is fantastic. It's what college football is all about. People at Virginia Tech take a lot of pride in the game-day atmosphere, and they should. It was incredible

"My thought process coming into the game was how would our kids handle this? How do they respond when things don't go well. There were some times when things were kind of ugly looking, but I liked the way our kids dug in there and plowed away. The atmosphere was fantastic and I'm please with the way the kids responded to adversity."

IMPORTANT NOTES

- Fuente became the first Tech coach to win his debut since Jerry Claiborne opened his tenure with a victory over William & Mary in 1961.
- Ford's 117 yards receiving marked the fourth straight game in which he has recorded more than 100 yards receiving – a school record.
- Ford has caught at least two passes in 27 straight games, tying a school record for consecutive games with at least one reception (Ernest Wilford, 2002-03).
- Ford's touchdown reception marked the 18th of his career, tying him for second place on Tech's career touchdown receptions list with Jarrett Boykin (2008-11), Ricky Scales (1972-74) and André Davis (1998-2001).

Greg Stroman's two interceptions gave him four for his career.

SCORING		1	2	3	4		F
Liberty		6	7	0	0	-	13
Virginia Tech		7	17	9	3	-	36
VT (10:50 - 1st)	-	Phillips 2	3 pass f	rom Eva	ns (Sl	ye kio	ck)
LU (2:47 - 1st)	-	Macon 2	run (Rol	oert kick	failed)	
VT (14:15 - 2nd)	-	Slye 34 I	FG				
LU (12:40 - 2nd)	-	Jalloh 71	fumble i	return (F	Robert	kick)	
VT (3:31 - 2nd)	-	Ford 5 p	ass from	Evans (Slye ki	ick)	
VT (:24 - 2nd)	-	Hodges	18 pass	from Ev	ans (S	lye ki	ick)
VT (12:50 - 3rd)	-	Team saf	ety				
VT (10:10 - 3rd)	-	Hodges	20 pass	from Ev	ans (S	lye ki	ick)
VT (8:46 - 4th)	-	Slye 34 I	-G				
TEAM STATS		VT		LU			
First downs		24		11			
Rushing yds.		48-206		35-90			
Passing yds.		252		70			
Return yds.		83		0			
Passes		25-41-0	9	9-27-3			
Punts-avg.		5-39.0		8-40.0			
Fumbles-lost		5-4		1-1			
Penalties-yds.		4-33		13-75			
Time of poss.		33:42		26:18			

Time of poss.

Rushing –-VT: Evans 5-46, McMillian 13-39, McClease 8-27, Carroll 2-24, Rogers 7-23, McKenzie 4-22, Phillips 5-14, Motley 1-5, Hodges 1-4, Murphy 1-3, Team 1 (-11); LU: Mosley 9-47, Macon 12-34, Masha 9-13, Hickson 3-9, Calvert 1-1, Team 1(-14).

Passing —VT: Evans 20-32-0 221, Motley 5-9-0 31; LU: Masha 9-25-2 70, Calvert 0-2-1 0. Receiving — VT: Ford 11-117, Phillips 5-53, Hodges 3-42, McKenzie 2-11, Carroll 2-9, Murphy 1-12, Wilson 1-8; LU: Farrow 2-24, Parker 2-15, King 2-7, Shells 1-15, Couamin 1-6, Smith 1-3.



BRISTOL MOTOR SPEEDWAY • BRISTOL, TENN. • SEPT. 10, 2016 • ATT: 156,990

Virginia Tech got off to a great start in its game against the No. 17 Tennessee Volunteers, but turnovers and penalties turned out to be its undoing, as the Hokies fell to the Volunteers 45-24 on Saturday night at Bristol Motor Speedway.

The long-anticipated event drew a crowd of 156,990 fans and broke college football's single-game attendance record, surpassing the 115,109 fans who witnessed Michigan and Notre Dame at Michigan Stadium in 2013.

Tennessee quarterback Josh Dobbs threw three touchdown passes and rushed for two more, as the Volunteers rallied from a 14-0 deficit to knock off the Hokies in the first regular-season meeting between the two teams since 1937.

Virginia Tech (1-1) jumped out to a 14-0 lead in the first quarter on a 7-yard touchdown pass from quarterback Jerod Evans to Sam Rogers and a 69-yard touchdown run by tailback Travon McMillian. But an Evans fumble led to a 5-yard touchdown pass from Dobbs to Jauan Jennings early in the second quarter and that started a Volunteers' string of 31 unanswered points.

Dobbs completed 10 of 19 for 91 yards, with three touchdowns and an interception. He also ran for 106 yards.

McMillian paced the Hokies with 127 yards rushing and the score. Evans completed 20 of 28 for 214 yards and a touchdown.

OF NOTE

- Virginia Tech out-gained Tennessee (400-330), ran more plays (73-65) and had the time of possession advantage (31:44-28:16).
- Tech turned the ball over five times in the game and Tennessee scored 21 points off those turnovers. All five were fumbles. The Hokies have now lost nine fumbles on the season.
- The momentum of the game changed when a poor snap from center Kyle Chung threw off the timing of a handoff between Evans and C.J. Carroll early in the second quarter. Tennessee recovered at the Tech 5 and scored on the next play.
- The Hokies cut the Tennessee lead to 31-17 on a field goal by Joey Slye late in the third quarter, but three of their next four possessions ended in fumbles.
- The Hokies were penalized eight times for 101 yards.
- McMillian's touchdown run marked the longest run of his career. His 100-yard performance marked the fourth of his career.
- Shai McKenzie's 2-yard touchdown run in the fourth quarter marked the fourth of his career and his first since Sept. 27, 2014 against Western Michigan.

FUENTE QUOTES

"Well, obviously (the turnovers) reared its head in huge ways the first two ball games. We've got to do a better job. We've obviously got to do a better job either teaching or understanding or emphasizing ball security. We're inadequate to say the least right now. We'll look at it and come up with a plan, but what we're doing, what we've done in the past, hasn't been an issue. Obviously, we need to change or modify it in order to give ourselves a chance."

"At times, we lacked discipline out there, which is very disappointing. That falls on me.".

		-			•		-
SCORING		1	2	3	4		E
Virginia Tech		14	0	з	7	-	24
Tennessee		0	24	7	14	-	45
VT (4:32 - 1st)	-	Rogers 7	pass fro	m Eva	ns (Sly	e kick	<)
VT (2:48 - 1st)	-	McMillian	69 run	(Slye ki	ck)		
UT (14:43 - 2nd)	-	Jennings 5	5 pass f	rom Do	bbs (N	/ledle	y kick)
UT (9:42 - 2nd)	-	Malone 38	3 pass f	rom Do	bbs (N	ledle	y kick)
UT (5:30 - 2nd)	-	Medley 34	FG				
UT (:39 - 2nd)	-	Dobbs 5 r	un (Me	dley kic	k)		
UT (7:04 - 3rd)	-	Kamara 23	3 pass f	rom Do	bbs (N	/ledle	y kick)
VT (3:41 - 3rd)	-	Slye 34 F	G				
UT (6:45 - 4th)	-	Dobbs 27	run (M	edley k	ick)		
UT (6:32 - 4th)	-	Kelly 4 rur	n (Medle	y kick)			
VT (3:28 - 4th)	-	McKenzie	2 run (\$	Slye kic	:k)		
TEAM STATS		VT		UT			
First downs		21		16			
Rushing yds.		45-186	4	6-239			
Passing yds.		214		91			
Return yds.		104		16			
Passes		20-28-0	10	0-19-1			
Punts-avg.		5-34.4		6-42.5			
Fumbles-lost		5-5		2-0			
Penalties-yds.		8-101		6-60			
Time of poss.		31:44		28:16			

INDIVIDUAL STATS

Rushing –-VT: McMillian 13-127, Hodges 4-22, McKenzie 5-21, Rogers 4-20, Evans 16-18, Carroll 1-(-1), Team 1 (-21); UT: Dobbs 14-106, Hurd 22-99, Fils-Aime 4-19, Kamara 3-9, Byrd 1-5, Kelly 1-4, Dowdy 1 (-3).

Passing -- VT: Evans 20-28-0 214; UT: Dobbs 10-19-1 91.

Receiving — VT: Phillips 7-77, Ford 5-51, Rogers 3-47, Hodges 3-13, McKenzie 1-17, McMillian 1-9; UT: Kamara 3-25, Malone 2-46, Jennings 2-7, Croom 1-9, Smith 1-3, Hurd 1-1

THE LAST TIME

TEAM

Scored 90+ points 99, vs. Emory & Henry, 1919 Scored 80-89 points 86, vs. Roanoke College, 1905 Scored 70-79 points 77, vs. Akron, 1995 Scored 60-69 points 66, vs. Appalachian State, 2011 Scored 50-59 points 55, vs. Tulsa, 2015 Scored 40-49 points 43, at Duke (4OT), 2015 Back-to-back 40+ games vs. Furman (45), at Purdue (51), 2015 Three straight 40+ games at NCSU (41), vs. CMU (45), vs. WF (52), 2010 Four straight 40+ gamesNCSU (41), CMU (45), WF (52), Duke (44), 2010 Rushed for 500+ yards 500, at Pittsburgh, 1993 Rushed for 400-499 yards 444, vs. Marshall, 2009 Rushed for 300-399 yards 308, vs. Western Michigan, 2014 Rushed for 200-299 yards 254, vs. Tulsa, 2015 Passed for 500+ yards 504, at Syracuse, 2002 408, at Wake Forest, 1972 Passed for 400-499 yards Passed for 300-399 yards 344 vs. Tulsa, 2015 214, vs. Tennessee, 2016 Passed for 200-299 yards Rushed/Passed for 200+ yards vs. Liberty 2016 222 rush, 221 pass 605, vs. Wake Forest, 2010 Had 600+ yards in total offense Had 500-599 yards in total offense 598. vs. Tulsa. 2015 Scored on first offensive play vs. Appalachian State, 2011 David Wilson 20-yard run vs. Virginia, 2012 Won on final offensive play Cody Journell 29 yd FG UNC, 2015 Lost on final offensive play Quinshad Davis 5-yd pass from Marquise Williams (OT) 29-21, vs. Marshall, 2013 Won in overtime 30-27 (OT), vs. UNC, 2015 Lost in overtime Recorded a safety vs. Liberty, 2016 Recorded two defensive TDs at Boston College, 2008 vs. James Madison, 2010 Zero punts in a game Zero sacks allowed in a game vs. Furman, 2015 vs. Bowling Green, 2012 Recorded a shutout Held opp. to 0 yards or less rushing -15, vs. Florida State, 2012 vs. Marshall, 2013 Blocked two kicks in a game vs. Tulsa, 2015 Scored special teams TD Scored defensive & special teams TD at Purdue, 2015 vs. Duke [4 OT], 2015 Played an overtime game

INDIVIDUAL

Rushed for 200+ yards	253, Darren Evans, vs. Maryland, 2008
Rushed for 150-199 yards	157, J.C. Coleman, vs. Cincinnati, 2014
Two players rushed for 100 yards	NC State, 2010
(Darre	n Evans, 160 yds. & Tyrod Taylor, 121 yds.)
Three players rushed for 100 yar	ds at South Carolina, 1974
Phil Rogers (120), I	Roscoe Coles (111) & George Heath (104)
Had 40+ carries	12, Cyrus Lawrence, vs. Memphis St., 1981
Had 30-39 carries	33, Travon McMillian, at BC, 2015
Had 20-29 carries	21, Travon McMillian, UNC, 2015
Had two players with 20+ carries	s Logan Thomas (23) &
	Trey Edmunds (22) vs. Marshall, 2013
Rushed for 6 TDs	Tommy Francisco, vs. VMI, 1966
Rushed for 5 TDs	Lee Suggs, at UCF, 2000
Rushed for 4 TDs	Trey Edmunds, at Miami, 2013
Rushed for 3 TDs	David Wilson, vs. Appalachian State, 2011
Rushed for 2 TDs	Travon McMillian, vs. Tulsa, 2015
Passed for 500+ yards	504, Bryan Randall, at Syracuse, 2002
Passed for 300-499 yards	344, Michael Brewer, vs. Tulsa, 2015
Passed for 200-299 yards	214, Jerod Evans, vs. Tennessee, 2016
Two QBs each pass for 100+ ya	rds vs. Appalachian State, 2011
(Loga	an Thomas, 149 yds. & Mark Leal, 113 yds.)

Passed for 5 TDs Bryan Randall, at Syracuse, 2002 Passed for 4 TDs Jerod Evans, vs. Liberty, 2016 Passed for 3 TDs Michael Brewer, vs. Duke (4 OT), 2015 Passed for 2 TDs Michael Brewer, at UVA, 2015 Two QBs with 2 TD passes apiece Logan Thomas and Mark Leal vs. Appalachian State, 2011 Had 50+ pass attempts 56, Michael Brewer, vs. East Carolina, 2014 Had 40-49 pass attempts 45, Michael Brewer, vs. Duke (4 OT), 2015 Had 30-39 pass attempts 32, Jerod Evans, vs. Liberty, 2016 Had 20-29 pass attempts 28, Jerod Evans vs. Tennessee, 2016 Had 30+ pass completions 31, Michael Brewer, vs. Boston College, 2014 Had 20-29 pass comps 20, Jerod Evans, vs. Tennessee, 2016 QB rush/pass for 100 yards Logan Thomas, at Miami, 2012 (124 rush, 199 pass) Had 10+ receptions 11, Isaiah Ford, vs. Liberty, 2016 Had 250+ yards receiving 279, Ernest Wilford, at Syracuse, 2002 Had 200-249 yards receiving 227, Isaiah Ford, vs. Tulsa, 2015 Had 100+ yards receiving 121, Isaiah Ford, at UVA, 2015 Two players with 100+ receiving at Miami, 2013 Joshua Stanford (107) & Willie Byrn (103) Had 4 TD receptions Ernest Wilford at Syracuse, 2002 Had 3 TD receptions Bucky Hodges, vs. Duke (4 OT), 2015 Had 2 TD receptions Bucky Hodges, vs Liberty, 2016 Intercepted 3 passes Kendall Fuller, vs. Duke, 2013 Intercepted 2 passes Greg Stroman, vs Liberty, 2016 Returned a KO for TD Demitri Knowles, at UNC, 2012 Returned punt for TD Greg Stroman, vs. Tulsa, 2015 Returned an INT for TD Andrew Motuapuaka, vs. Furman, 2015 Returned a fumble for TD Andrew Motuapuaka at BC. 2015 Returned blocked punt for TD Adonis Alexander, at Purdue, 2015 Returned blocked FG for TD D.J. Parker, vs. GT, 2005 Returned blocked PAT for 2 pts Stephan Virgil, vs. ECU, 2008 Blocked an extra point Dadi Nicolas, vs. Miami, 2014 Blocked a FG Vinny Mihota, vs. Pittsburgh, 2015 Blocked a punt Terrell Edmunds, vs. Purdue, 2015 Scored a def. and special teams TD in a game DeAngelo Hall vs. Arkansas St., 2002 (49-yd. INT & 69-yd. PR) Returned two punts for TDs **DeAngelo Hall** vs. Syracuse, 2003 (58 & 60 yds.) vs. Duke (4 OT), 2015 Successful 2-point conversion Travon McMillian, rush Mickey Thomas, vs. Vanderbilt, 1989 Made 6 FGs Made 5 FGs Chris Kinzer, vs. Vanderbilt, 1986 Made 4 FGs Joey Slye, atBC, 2015 Made 3 FGs Joey Slye, at UVA, 2015 Kicked a 60+ FG 61, Wayne Latimer, vs. Florida St., 1975 Kicked a 50-59 FG 56, Cody Journell, at Boston College, 2013 Kicked a 40-49 FG Joey Slye, vs. Tulsa, 2015 Kicked two 40+ yards FGs in one game Joey Slye, at UVA, 2015 Kicked a 70+ punt 75, Michael Branthover, at Duke, 2011 Kicked a 60-69 punt 60, A.J. Hughes, vs. Boston College, 2014





THE LAST TIME - OPPONENT

TEAM

Scored 70+ points Scored 60-69 points Scored 50-59 points Scored 40-49 points

Rushed for 500+ yards Rushed for 400-499 yards Rushed for 300-399 yards Rushed for 200-299 yards Had 50-99 yards rushing Had FEWER than 50 yards rushing

Passed for 500+ yards Passed for 400-499 yards Passed for 350-399 yards Had 50-99 yards passing Had FEWER than 50 yards passing

Had 800+ yards in total offense Had 700-799 yards in total offense Had 600-699 yards in total offense Had 500-599 yards in total offense

Recorded a safety Recorded a defensive TD Shut out Tech Blocked two kicks in a game Scored a special teams TD Scored defensive & special teams TD

Rushed for 200+ yards Rushed for 150-199 yards 169, James Summers, East Carolina, 2015 Rushed for 100-149 yards 105, D'Angelo Brewer, Tulsa, 2015 Two players rushed for 100 yards Miami, 2014 Duke Johnson (249) & Gus Edwards (115) Three players rushed for 100 yards **NEVER** Had 40+ carries 44, Paul Palmer, Temple, 1986 Had 35-39 carries 38, Derrick Knight, Boston College, 2003 Rushed for 6 TDs Willis McGahee, Miami, 2002 Rushed for 5 TDs NEVER Rushed for 4 TDs Chris Brantley, Rutgers, 1992 Rushed for 3 TDs Tevin Washington, Georgia Tech, 2011 **Rushed for 2 TDs** Josh Dobbs, Tennessee, 2016

Passed for 500+ yards Passed for 400-499 yards Passed for 300-399 yards Passed for 5 TDs Passed for 4 TDs Passed for 3 TDs Had 50+ pass attempts Had 40-49 pass attempts Had 30-39 pass attempts Had 30+ pass completions Had 20-29 pass comps QB rush/pass for 100 yards

Had 11+ receptions Had 250+ yards receiving

77, Alabama 1973 66, Washington & Lee, 1951 52,Tulsa, 2015 45, Tennessee, 2016

748, Alabama, 1973 461, Alabama, 1972 360, No. 1 Ohio State, 2015 268, vs Tennessee, 2016 74, Wake Forest, 2014 38, Virginia, 2014

NEVER 427, East Carolina, 2014 374, Miami, 2015 91, vs. Tennessee, 2016 20, Duke, 2008

> 833, Alabama, 1973 **NEVER** 604, Syracuse, 2002 563, vs. Tulsa, 2015

Boston College [2], 2008 at GT, 2015 Cincinnati, 1995 Duke, 2006 Alabama, 2013 Alabama, 2013

249, Duke Johnson, Miami, 2014

NEVER 427, Shane Carden, East Carolina, 2014 374, Dane Evans, Tulsa, 2015 **NEVER** Thomas Sirk, Duke (4 OT), 2011 Josh Dobbs, Tennessee, 2016 52, Matt Ryan, Boston College, 2007 44, Dane Evans, Tulsa, 2015 38, Matt Johns, UVA, 2015 30, Dominique Davis, ECU, 2010 23, Shane Carden, East Carolina, 2014 Thomas Sirk, Duke (4 OT), 2015 270 yds passing, 109 yds rushing 11, Josh Atkins, Tulsa, 2015

NEVER

Had 200-249 yards receiving	224, Cam Worthy, East Carolina, 2014
Had 100+ yards receiving	Two players, Cincinnati, 2014
Two players w/100+ yards receivin	ig Tulsa, 2015
Je	osh Atkinson, 139 & Keyarris Garrett, 137
Had 4 TD receptions	Chris Brantley, Rutgers, 1992
Had 3 TD receptions	Coby Fleener, Stanford, 2011
Had 2 TD receptions	Max McCaffrey, Duke (4 OT), 2015
Intercepted 3 passes	Aaron Beasley, West Virginia, 1994
Intercepted 2 passes	Arti Burns, Miami, 2015
Returned a KO for TD	Christion Jones, Alabama, 2013
Returned punt for TD	William Likely, Maryland, 2013
Returned an INT for TD	David Dean, Virginia, 2014
Returned/recovered a fumble f	or TD Alpha Jalloh, Liberty, 2016
Returned blocked punt for TD	T.J. Lee, East Carolina, 2008
Returned blocked FG for TD	NEVER
Returned blocked PAT for 2 pts	Nigel Bradham, FSU, 2010
Blocked an extra point	Richard Ash, Western Michigan, 2014
Blocked a FG	Connor Wujciak, Boston College, 2014
Blocked a punt	Gabriel Terry, Miami, 2012
2-point conversion	Florida State, 2012
	Nick O'Leary pass from E.J. Manuel

Made 6 FGs Made 5 FGs Made 4 FGs Made 3 FGs Kicked a 60+ FG Kicked a 50-59 FG Kicked two 50+ FGs Kicked a 40-49 FG

Kicked a 70+ punt Kicked a 60-69 punt

TURNOVERS THE LAST TIME TECH...

Lost two fumbles	Virginia, 2014
Lost three fumbles	Miami, 2014
Lost four fumbles	Liberty, 2016
Lost five or more fumbles	5, Tennesse, 2016
Threw three interceptions	@ Miami, Brenden Motley, 2015
Threw four interceptions	vs. Duke, 2013
Threw five interceptions	vs. Virginia, 1994
Threw six or more interceptions	7, vs. Florida St., 1959

THE LAST TIME AN OPPONENT...

Lost two fumbles	vs. Ohio State, 2015
Lost three fumbles	vs. UNC (OT), 2015
Lost four fumbles	vs. Arkansas St., 2002
Lost five or more fumbles	5, Clemson, 1985
Threw three interceptions	at Ohio State, 2014
Threw four interceptions	vs. Duke, 2013 🍼
Threw five interceptions	Georgia Tech, 2007
Threw six or more interceptions	6, Rutgers, 1998

#HARD SMART TOUGH

Alex Henery, Nebraska, 2009

53, Ross Martin, Duke, 2013

42 & 42, Ian Frye, UVA, 2015

76, Alex Henery, Nebraska, 2009

60, Alexander Kinal, Wake Forest, 2014

Ross Martin, Duke (4 OT), 2015

VIRGINIA TECH FOOTBALL 2016 SEASON - AS OF SEPTEMBER 11

RECORD	OVERALL	HOME	AWAY	NEUTRAL	Ī
ALL GAMES	1-1	1-0	0-0	0-1	S
CONFERENCE	0-0	0-0	0-0	0-0	1 🗆
NON-CONFERENCE	1-1	1-0	0-0	0-1	1 L

	DATE	OPPONENT	LOCATION	TV	SC	ORE	ATTEND
	Sep 03, 2016	Liberty	Blacksburg, Va.	ACC NETWORK	W	36-16	62,234
!	Sep 10, 2016	vs. (17/14) Tennessee	Bristol Motor Speedway	ABC	L	24-45	156,990
*	Sep 17, 2016	Boston College	Blacksburg, Va.	ESPNU	3:3) PM	
	Sep 24, 2016	East Carolina	Blacksburg, Va.		T	BA	
*	Oct 08, 2016	at North Carolina	Chapel Hill, N.C.		TBA		
*	Oct 15, 2016	at Syracuse	Syracuse, N.Y.		T	BA	
*	Oct 20, 2016	Miami	Blacksburg, Va.	ESPN	7:00 PM		
*	Oct 27, 2016	at Pittsburgh	Pittsburgh, Pa.	ESPN	7:00 PM		
*	Nov 05, 2016	at Duke	Durham, N.C.		T	BA	
*	Nov 12, 2016	Georgia Tech	Blacksburg, Va.		T	BA	
	Nov 19, 2016	at Notre Dame	Notre Dame, Ind.	NBC	3:3) PM	
*	Nov 26, 2016	Virginia	Blacksburg, Va.		T	BA	
%	Dec 03, 2016	Atantic vs. Costal	Bank of America Stadium		T	BA	
* -	Atlantic Coast Conferenc	e Game	Rankings: (AP/Coaches)				
!-	Battle at Bristol (Bristol,	Tenn.)					

% - ACC Championship (Charlotte, N.C.)

RUSHING	GP	ATT	GAIN	LOSS	NET	AVG	TD	LONG	AVG/G
Travon McMillian	2	27	172	6	166	6.1	1	69	83.0
Jerod Evans	2	21	102	38	64	3.0	0	37	32.0
Shai McKenzie	2	9	43	0	43	4.8	1	9	21.5
Sam Rogers	2	11	43	0	43	3.9	0	9	21.5
Deshawn McClease	1	8	28	1	27	3.4	0	7	27.0
Bucky Hodges	2	5	26	0	26	5.2	0	7	13.0
C.J. Carroll	2	3	24	1	23	7.7	0	16	11.5
Cam Phillips	2	5	14	0	14	2.8	0	5	7.0
Brenden Motley	1	1	5	0	5	5.0	0	5	5.0
Henri Murphy	1	1	3	0	3	3.0	0	3	3.0
TEAM	2	2	0	22	-22	-11.0	0	0	-11.0
TOTAL	2	93	460	68	392	4.2	2	69	196.0
OPPONENTS	2	81	383	54	329	4.1	4	40	164.5

PASSING	GP	EFFIC	ATT-CMP-INT	PCT	YDS	TD	LONG	AVG/G
Jerod Evans	2	155.07	40-60-0	66.7	435	5	30	217.5
Brenden Motley	1	84.49	5-9-0	55.6	31	0	12	31.0
TOTAL	2	145.86	45-69-0	65.2	466	5	30	233.0
OPPONENTS	2	74.83	19-46-4	41.3	161	3	38	80.5

RECEIVING	GP	NO.	YDS	AVG	TD	LONG	AVG/G
Isaiah Ford	2	16	168	10.5	1	25	84.0
Cam Phillips	2	12	130	10.8	1	23	65.0
Bucky Hodges	2	6	55	9.2	2	20	27.5
Sam Rogers	2	3	47	15.7	1	30	23.5
Shai McKenzie	2	3	28	9.3	0	17	14.0
C.J. Carroll	2	2	9	4.5	0	11	4.5
Henri Murphy	1	1	12	12.0	0	12	12.0
Travon McMillian	2	1	9	9.0	0	9	4.5
Devin Wilson	2	1	8	8.0	0	8	4.0
TOTAL	2	45	466	10.4	5	30	233.0
OPPONENTS	2	19	161	8.5	3	38	80.5

TEAM STATISTICS	HOKIES	OPPONENT
SCORING	60	58
Points Per Game	30.0	29.0
Points Off Turnovers	7	34
FIRST DOWNS	45	27
Rushing	15	13
Passing	26	8
Penalty	4	6
RUSHING YARDAGE	392	329
Yards gained rushing	460	383
Yards lost rushing	68	54
Rushing Attempts	93	81
Average Per Rush	4.2	4.1
Average Per Game	196.0	164.5
TDs Rushing	2	4
PASSING YARDAGE	466	161
Comp-Att-Int	45-69-0	19-46-4
Average Per Pass	6.8	3.5
Average Per Catch	10.4	8.5
Average Per Game	233.0	80.5
TDs Passing	5	3
TOTAL OFFENSE	858	490
Total Plays	162	127
Average Per Play	5.3	3.9
Average Per Game	429.0	245.0
KICK RETURNS: #-Yards	7-167	0-0
PUNT RETURNS: #-Yards	6-14	3-14
INT RETURNS: #-Yards	4-18	0-0
KICK RETURN AVERAGE	23.9	0.0
PUNT RETURN AVERAGE	2.3	4.7
INT RETURN AVERAGE	4.5	0.0
FUMBLES-LOST	10-9	3-1
PENALTIES-Yards	12-134	19-135
Average Per Game	67.0	67.5
PUNTS-Yards	10-367	14-575
Average Per Punt	36.7	41.1
Net punt average	35.3	38.6
KICKOFFS-Yards	12-780	12-779
Average Per Kick	65.0	64.9
Net kick average	40.0	42.7
TIME OF POSSESSION/Game	32:43	27:17
3RD-DOWN Conversions	16/33	5/28
3rd-Down Pct	48%	18%
4TH-DOWN Conversions	1/1	1/2
4th-Down Pct	100%	50%
SACKS BY-Yards	3-16	4-26
MISC YARDS	0	4-20
TOUCHDOWNS SCORED	7	8
FIELD GOALS-ATTEMPTS	3-5	1-2
ON-SIDE KICKS	0-0	0-0
RED-ZONE SCORES		
RED-ZONE SCORES RED-ZONE TOUCHDOWNS	(8-9) 89%	(6-6) 100%
	(5-9) 56%	(5-6) 83%
PAT-ATTEMPTS	(7-7) 100%	(7-8) 88%
ATTENNANCE	HUKIES	OPPONENT

ATTENDANCE	HOKIES	OPPONENT
TOTAL	62234	0
Games/Avg Per Game	1/62234	0/0
Neutral Site Games		1/156990

SCORE BY QUARTERS	1ST	2ND	3RD	4TH	TOTAL
Virginia Tech	21	17	12	10	60
Opponents	6	31	7	14	58

PUNT RETURNS	NO.	YDS	AVG	TD	LONG
Greg Stroman	3	22	7.3	0	19
C.J. Carroll	1	2	2.0	0	2
Curtis Williams	1	-8	-8.0	0	0
TEAM	1	-2	-2.0	0	0
TOTAL	6	14	2.3	0	19
OPPONENTS	3	14	4.7	0	14

INTERCPETIONS	NO.	YDS	AVG	TD	LONG
Greg Stroman	2	0	0.0	0	0
Terrell Edmunds	1	15	15.0	0	15
Mook Reynolds	1	3	3.0	0	3
TOTAL	4	18	4.5	0	15
OPPONENTS	0	0	0.0	0	0

KICK RETURNS	NO.	YDS	AVG	TD	LONG
Greg Stroman	7	167	23.9	0	34
TOTAL	7	167	23.9	0	34
OPPONENTS	0	0	0.0	0	0

FUMBLE RETURNS	NO.	YDS	AVG	TD	LONG
TOTAL	0	0	0.0	0	0
OPPONENTS	1	71	71.0	1	71

FG SEQUENCE	VIRGINIA TECH	OPPONENTS									
Liberty	52,(34),(34)	-									
Tennessee	47,(26)	(34),47									
Boston College											
East Carolina											
North Carolina											
Syracuse											
Miami											
Pittsburgh											
Duke											
Georgia Tech											
Notre Dame											
Virginia											
ACC Championship											
	Numbers in (parentheses) indicate field goal was made. Numbers in [brackets] indicate field goal was blocked.										

PUNTING	NO.	YDS	AVG	LONG	TB	FC	120	50+	BLKD
Mitchell Ludwig	10	367	36.7	52	0	4	2	1	0
TOTAL	10	367	36.7	52	0	4	2	1	0
OPPONENTS	14	575	41.1	53	1	4	3	2	0

KICKOFFS	NO.	YDS	AVG	TB	OB	RETN	NET	YDLN
Joey Slye	12	780	65.0	12	0	0	40.2	24
TOTAL	12	780	65.0	12	0	0	40.0	25
OPPONENTS	12	779	64.9	4	1	167	42.7	22

				PAT					
SCORING	TD	FGS	KICK	RUSH	RCV	PASS	DXP	SAFETY	POINTS
loey Slye	0	3-5	7-7	0-0	0	0-0	0	0	16
Bucky Hodges	2	0-0	0-0	0-0	0	0-0	0	0	12
Sam Rogers	1	0-0	0-0	0-0	0	0-0	0	0	6
saiah Ford	1	0-0	0-0	0-0	0	0-0	0	0	6
Cam Phillips	1	0-0	0-0	0-0	0	0-0	0	0	6
Travon McMillian	1	0-0	0-0	0-0	0	0-0	0	0	6
Shai McKenzie	1	0-0	0-0	0-0	0	0-0	0	0	6
TEAM	0	0-0	0-0	0-0	0	0-0	0	1	2
TOTAL	7	3-5	7-7	0-0	0	0-0	0	1	60
OPPONENTS	8	1-2	7-8	0-0	0	0-0	0	0	58
TOTAL OFFENSE		G	PLAYS	RU	SH	PASS		TOTAL	AVG
Jerod Evans		2	81		64	435		499	249
Travon McMillian		2	27	1	166	0		166	83
Sam Rogers		2	11		43	0		43	21
Shai McKenzie		2	9		43	0		43	21
Brenden Motley		1	10		5	31		36	36
Deshawn McClease		1	8		27	0		27	27
Bucky Hodges		2	5		26	0		26	13
C.J. Carroll		2	3		23	0		23	11
Cam Phillips		2	5		14	0		14	
Henri Murphy		1	1		3	0		3	3
TEAM		2	2		-22	0		-22	-11
TOTAL		2	162		392	466		858	429
OPPONENTS		2	127		329	161		490	245
			-=-1						
FIELD GOALS		FGM-FGA 3-5	PCT	01-19	20-29	30-39	40-49		LG BL
Joey Slye		3-0	60.0	0-0	1-1	2-2	0-1	0-1	34 0
ALL PURPOSE	G	RUSH	RE	C	PR	KOR	IR	TOT	AVG
Greg Stroman							0	189	9/
areg ou onian	2	0		0	22	167	U	109	
U U	2	0 166		9	22 0	167 0	0	175	-
Travon McMillian	2	-		9					87
Travon McMillian Isaiah Ford Cam Phillips	2	166	16	9	0	0	0	175 168 144	8
Travon McMillian Isaiah Ford Cam Phillips Sam Rogers	2 2 2 2 2	166 0 14 43	16 13 4	9 68 80 17	0 0 0 0	0 0 0 0	0 0 0	175 168 144 90	87 84 72
Travon McMillian Isaiah Ford Cam Phillips Sam Rogers	2 2 2	166 0 14	16 13 4	9 68 80	0 0 0	0 0 0	0 0 0	175 168 144	87 84 72 45
Travon McMillian Isaiah Ford Cam Phillips Sam Rogers Bucky Hodges	2 2 2 2 2	166 0 14 43	16 13 4 5	9 68 80 17	0 0 0 0	0 0 0 0	0 0 0	175 168 144 90	87 84 72 45 40
Travon McMillian Isaiah Ford Cam Phillips Sam Rogers Bucky Hodges Shai McKenzie	2 2 2 2 2 2	166 0 14 43 26	16 13 4 5 2	9 38 30 47 55	0 0 0 0	0 0 0 0 0 0 0 0 0	0 0 0 0	175 168 144 90 81	87 84 72 45 40 35
Travon McMillian Isaiah Ford Cam Phillips Sam Rogers Bucky Hodges Shai McKenzie Jerod Evans	2 2 2 2 2 2 2 2	166 0 14 43 26 43	16 13 4 5 2	9 88 80 17 55 28	0 0 0 0 0 0	0 0 0 0 0	0 0 0 0 0	175 168 144 90 81 71	87 84 72 45 40 35 32 32
Travon McMillian Isaiah Ford Cam Phillips Sam Rogers Bucky Hodges Shai McKenzie Jerod Evans C.J. Carroll	2 2 2 2 2 2 2 2 2 2 2	166 0 14 43 26 43 64	16 13 4 5 2	9 88 80 17 55 28 0	0 0 0 0 0 0 0	0 0 0 0 0 0 0	0 0 0 0 0 0 0	175 168 144 90 81 71 64	87 84 72 45 40 35 32 32
Travon McMillian Isaiah Ford Cam Phillips Sam Rogers Bucky Hodges Shai McKenzie Jerod Evans C.J. Carroll Deshawn McClease	2 2 2 2 2 2 2 2 2 2 2 2 2	166 0 14 43 26 43 64 23	16 13 4 5 2	9 88 80 17 55 18 0 9	0 0 0 0 0 0 0 2	0 0 0 0 0 0 0 0	0 0 0 0 0 0 0 0 0	175 168 144 90 81 71 64 34	87 84 72 45 40 35 32 32 17 27
Travon McMillian Isaiah Ford Cam Phillips Sam Rogers Bucky Hodges Shai McKenzie Jerod Evans C.J. Carroll Deshawn McClease Terrell Edmunds	2 2 2 2 2 2 2 2 2 2 2 2 2 1	166 0 14 43 26 43 64 23 64 23 27		9 88 90 17 55 18 0 9 0 0	0 0 0 0 0 0 0 2 0	0 0 0 0 0 0 0 0 0	0 0 0 0 0 0 0 0 0 0	175 168 144 90 81 71 64 34 27	87 84 72 45 45 32 32 17 27
Travon McMillian Isaiah Ford Cam Phillips Sam Rogers Bucky Hodges Shai McKenzie Jerod Evans C.J. Carroll Deshawn McClease Terrell Edmunds Henri Murphy	2 2 2 2 2 2 2 2 2 2 2 2 2 2 1 2 2 1 2 1	166 0 14 43 26 43 64 23 64 23 27 0		9 88 80 55 88 0 9 9 0 0	0 0 0 0 0 0 0 2 0 0 0	0 0 0 0 0 0 0 0 0 0 0 0	0 0 0 0 0 0 0 0 0 0 15	175 168 144 90 81 71 64 34 27 15	87 84 72 45 40 32 32 32 17 7 27 7 11 15
Travon McMillian Isaiah Ford Cam Phillips Sam Rogers Bucky Hodges Shai McKenzie Jerod Evans C.J. Carroll Deshawn McClease Terrell Edmunds Henri Murphy Devin Wilson	2 2 2 2 2 2 2 2 2 2 2 2 2 1 2	166 0 14 43 26 43 64 23 27 0 3 3		9 88 80 17 15 15 18 10 10 10 10 10 10 10 10 10 10	0 0 0 0 0 0 2 2 0 0 0 0	0 0 0 0 0 0 0 0 0 0 0 0 0 0	0 0 0 0 0 0 0 0 0 15 0	175 168 144 90 81 71 64 34 27 15 15	81 84 72 44 40 33 32 32 7 7 7 7 7 7 7 7 7 7 7 7 7 7 7
Travon McMillian Isaiah Ford Cam Phillips Sam Rogers Bucky Hodges Shai McKenzie Jerod Evans C.J. Carroll Deshawn McClease Terrell Edmunds Henri Murphy Devin Wilson Brenden Motley	2 2 2 2 2 2 2 2 2 2 2 2 2 2 1 1 2 2 1 1	166 0 14 43 26 43 64 23 27 0 0 33 0 0		9 88 80 17 55 28 0 9 0 0 0 2 8	0 0 0 0 0 0 2 2 0 0 0 0 0 0 0 0	0 0 0 0 0 0 0 0 0 0 0 0 0 0	0 0 0 0 0 0 0 0 15 0 0 0	175 168 144 90 81 71 64 34 27 15 15 8	81 84 72 41 32 32 11 21 21 11 11 11 11
Travon McMillian Isaiah Ford Cam Phillips Sam Rogers Bucky Hodges Shai McKenzie Jerod Evans C.J. Carroll Deshawn McClease Terrell Edmunds Henri Murphy Devin Wilson Brenden Motley Mook Reynolds	2 2 2 2 2 2 2 2 2 2 2 2 2 2 2 1 1 2 2 1 1 2 2 1 1 2 2 1 2	166 0 14 43 26 43 64 23 27 0 3 3 0 0 5 5 0 0	16 13 4 5 2 2	9 38 300 377 355 38 0 9 0 2 2 8 0 0 0	0 0 0 0 0 0 2 0 0 0 0 0 0 0 0 0	0 0 0 0 0 0 0 0 0 0 0 0 0 0 0 0 0 0	0 0 0 0 0 0 0 0 0 0 0 0 0 0 0 0 0 0 0	175 168 144 90 81 71 64 34 27 15 15 15 5 8 8 5 3	81 84 72 41 32 32 11 12 11 11 11 11
Travon McMillian Isaiah Ford Cam Phillips Sam Rogers Bucky Hodges Shai McKenzie Jerod Evans C.J. Carroll Deshawn McClease Terrell Edmunds Henri Murphy Devin Wilson Brenden Motley Mook Reynolds Curtis Williams TEAM	2 2 2 2 2 2 2 2 2 2 2 2 2 2 1 1 2 2 1 1	166 0 14 43 26 43 64 23 64 23 27 0 3 3 3 5 5 0 0 0 0 0 0 0		9 38 30 30 35 55 55 58 88 0 0 0 22 88 0 0	0 0 0 0 0 0 2 2 0 0 0 0 0 0 0 0 0 0 0	0 0 0 0 0 0 0 0 0 0 0 0 0 0 0 0 0	0 0 0 0 0 0 0 0 0 0 15 0 0 0 0 0	175 168 144 90 81 71 64 34 27 15 15 15 8 5	87 84 72 45 32 32 32 17 27 17 17 27 17 15 4 4 5 1 15 4 4 5 1 1 5 4 4 5 5 1 1 5 15 15 15 15 15 15 15 15 15 15
Travon McMillian Isaiah Ford Cam Phillips Sam Rogers Bucky Hodges Shai McKenzie Jerod Evans C.J. Carroll Deshawn McClease Terrell Edmunds Henri Murphy Devin Wilson Brenden Motley Mook Reynolds Curtis Williams	2 2 2 2 2 2 2 2 2 2 2 2 2 2 2 2 2 1 1 2 2 1 1 2 2 1 2 2 1 1 2	166 0 14 43 26 43 64 23 27 0 3 3 0 0 5 5 0 0	16 13 4 5 2 2	9 88 100 177 155 188 100 9 9 9 9 0 0 0 0 2 2 8 8 0 0 0 0 0 0 0 0 0 0 0 0 0	0 0 0 0 0 0 2 2 0 0 0 0 0 0 0 0 0 0 0 0	0 0 0 0 0 0 0 0 0 0 0 0 0 0 0 0 0 0 0	0 0 0 0 0 0 0 0 0 0 0 0 0 0 0 0 0 0 0	175 168 144 90 81 71 64 34 27 15 15 15 5 5 8 8 5 3 3 -8	87 84 72 45 32 32 17 27 17 27 17 21 21 21 21 21 21 21 21 21 21 21 21 21

#HARD SMART TOUGH / 37

DEFENSIVE STATISTICS

DEFENSIVE STATISTICS			TACKLES	5		SACKS		PASS DEF		FUM	BLES	BLKD	
LEADERS	GP-GS	SOLO	AST	TOTAL	TFL/YDS	NO-YARDS	INT-YDS	BRUP	QBH	RCV-YDS	FF	KICK	SAFETY
54 Andrew Motuapuaka	2	11	11	22	1.0-5								· .
19 Chuck Clark	2	10	6	16				1					
22 Terrell Edmunds	2	6	6	12			1-15	1					
4D Ken Ekanem	2	6	3	9	2.5-15	2.5-15		1	1				
60 Woody Baron	2	2	6	8	0.5-3								
8 Nigel Williams	2	4	3	7	0.5-1	0.5-1							
6 Mook Reynolds	2	2	4	6	1.0-4		1-3	2					
49 Tremaine Edmunds	2	3	2	5	1.5-3					1-0			
31 Brandon Facyson	2	4	1	5				2					
99 Vinny Mihota	2	2	3	5					2				
94 Trevon Hill	2	1	3	4					1				
25 Sean Huelskamp	2	1	3	4									
97 Tim Settle	2	2	1	3	1.5-4								
24 Anthony Shegog	2	1	2	3									
36 Adonis Alexander	1	1	1	2									
96 Jimmie Taylor	2		2	2	0.5-1								
23 Der'Woun Greene	2	2		2									
3 Greg Stroman	2	2		2			2-0	1					
90 Mitchell Ludwig	2		1	1									
37 Johnathan Galante	2		1	1									
14 Tavante Beckett	2		1	1									
50 Jamieon Moss	1	1		1									
98 Ricky Walker	2		1	1					1				
20 Deon Newsome	2		1	1									
TM TEAM	2												1
TOTAL	2	61	62	123	9-36	3-16	4-18	8	5	1-0			1
OPPONENTS	2	97	76	173	11.0-40	4-26	.	5	12	9-71	5		

RUSHING TACKLES

PLAYER	NO.
Andrew Motuapuaka	18
Chuck Clark	12
Terrell Edmunds	9
Woody Baron	8
Ken Ekanem	6
Nigel Williams	6
Vinny Mihota	5
Tremaine Edmunds	4
Trevon Hill	4
Sean Huelskamp	4
Mook Reynolds	3
Tim Settle	3
Der'Woun Greene	2
Anthony Shegog	2
Brandon Facyson	2
Jimmie Taylor	2
Jamieon Moss	1
Deon Newsome	1
Tavante Beckett	1
Adonis Alexander	1
Ricky Walker	1
TOTALS	95

PASSING TACKLES

PLAYER	NO.
Andrew Motuapuaka	4
Chuck Clark	4
Brandon Facyson	3
Mook Reynolds	3
Terrell Edmunds	2
Greg Stroman	2
Adonis Alexander	1
Tremaine Edmunds	1
TOTALS	20

SPECIAL TEAMS TACKLES PLAYER TOTAL KO PUNT Mitchell Ludwig 1 0 1 Anthony Shegog 0 1 1 Terrell Edmunds 1 0 1 Johnathan Galante 0 1 1 TOTALS 4 0 4



RED ZONE ANALYSIS VIRGINIA TECH

				TIME	TIMES	TOTAL		RUSH	PASS	FG	FAILED TO SCORE INSIDE RZ					
DATE	OPPONENT	S	CORE	IN RZ	SCORED	PTS	TDS	TDS	TDS	MADE	FG ATT	DOWNS	INT	FUMB	HALF	GAME
Sep 03	Liberty	W	36-13	6	5	27	3	0	3	2	0	0	0	1	0	0
Sep 10	vs. Tennessee	L	24-45	3	3	17	2	1	1	1	0	0	0	0	0	0
Sep 17	Boston College															
Sep 24	East Carolina															
Oct 08	at North Carolina															
Oct 15	at Syracuse															
Oct 20	Miami															
Oct 27	at Pittsburgh															
Nov O5	at Duke															
Nov 12	Georgia Tech															
Nov 19	at Notre Dame															
Nov 26	Virginia															
Dec O3	Atantic vs. Costal															
	Totals 8 of 9 (88.9%)			9	8	44	5	1	4	3	0	0	0	1	0	0

OPPONENT

				TIME	TIMES	TOTAL		RUSH	PASS	FG		7 4	LED TO SC	ORE INSIDE	RZ	
DATE	OPPONENT	S	CORE	IN RZ	SCORED	PTS	TDS	TDS	TDS	MADE	FG ATT	DOWNS	INT	FUMB	HALF	GAME
Sep O3	Liberty	W	36-13	1	1	6	1	1	0	0	0	0	0	0	0	0
Sep 10	vs. Tennessee	L	24-45	5	5	31	4	2	2	1	0	0	0	0	0	0
Sep 17	Boston College															
Sep 24	East Carolina															
Oct 08	at North Carolina															
Oct 15	at Syracuse															
Oct 20	Miami															
Oct 27	at Pittsburgh															
Nov O5	at Duke															
Nov 12	Georgia Tech															
Nov 19	at Notre Dame															
Nov 26	Virginia															
Dec O3	Atantic vs. Costal															
	Totals 6 of 6 (100.0%)			6	6	37	5	3	2	1	0	0	0	0	0	0

MONEY PLAYS

money pie	youro	domin		Jugon
RUSHERS	1ST	TD	NO.	ATT
Jerod Evans	4	0	4	17
Shai McKenzie	3	1	4	9
Travon McMillian	3	1	3	27
Sam Rogers	2	0	2	11
C.J. Carroll	2	0	2	3
Deshawn McClease	1	0	1	8
TOTALS	15	2	16	89
1st DOWN TOTALS	1	1	2	42
	•			
2nd DOWN TOTALS	7	1	7	32
	•			
3rd DOWN TOTALS	6	0	6	14
4th DOWN TOTALS	1	0	1	1

Money pla	ws are	define	ed as l	olavs re	esulting in first down o	or a to	uchdo	wn	
RS	1ST	TD	NO.	ATT	RECEPTIONS	1ST	TD	NO.	REC
vans	4	0	4	17	Isaiah Ford	6	1	7	11
	3	1	4	9	Cam Phillips	3	1	3	5
Kenzie	-	1		-		2	2	2	3
McMillian	3	1	3	27	Bucky Hodges	2		2	3
gers	2	0	2	11	Henri Murphy	1	0	1	1
roll	2	0	2	3	Devin Wilson	1	0	1	1
n McClease	1	0	1	8	Shai McKenzie	1	0	1	2
3	15	2	16	89	C.J. Carroll	1	0	1	2
					TOTALS	15	4	16	25
WN TOTALS	1	1	2	42					
					1st DOWN TOTALS	9	1	10	19
WN TOTALS	7	1	7	32					
					2nd DOWN TOTALS	8	1	8	13
WN TOTALS	6	0	6	14					
					3rd DOWN TOTALS	9	3	10	13
WN TOTALS	1	0	1	1					
					4th DOWN TOTALS	0	0	0	0

DRIVE START AVERAGES

	HOP	(IES	OPPO	NENTS
OBTAINED	#	AVG	#	AVG
Kickoff	12	28.1	12	25.0
Punt	14	28.0	10	29.9
Field goal	1	30.0	2	32.5
Fumble	1	76.0	9	59.4
Interception	4	53.5	0	0.0
Downs	1	26.0	0	0.0
All drives	33	32.6	33	36.3

SUPERLATIVES

INDIVIDUAL GAME HIGHS

Rushes Yards Rushing	16	Jerod Evans vs Tennessee (Sep 10, 2016) Travon McMillian vs Tennessee (Sep 10, 2016)
<u>,</u>		
TD Rushes	1	Travon McMillian vs Tennessee (Sep 10, 2016)
		Shai McKenzie vs Tennessee (Sep 10, 2016)
Long Rush	69	Travon McMillian vs Tennessee (Sep 10, 2016)
Pass attempts	32	Jerod Evans vs Liberty (Sep 03, 2016)
Pass completions	20	Jerod Evans vs Liberty (Sep 03, 2016)
		Jerod Evans vs Tennessee (Sep 10, 2016)
Yards Passing	221	Jerod Evans vs Liberty (Sep 03, 2016
TD Passes	4	Jerod Evans vs Liberty (Sep 03, 2016)
Long Pass	30	Jerod Evans vs Tennessee (Sep 10, 2016
Receptions	11	Isaiah Ford vs Liberty (Sep 03, 2016
Yards Receiving	117	Isaiah Ford vs Liberty (Sep 03, 2016
TD Receptions	2	Bucky Hodges vs Liberty (Sep 03, 2016
Long Reception	30	Sam Rogers vs Tennessee (Sep 10, 2016
Field Goals	2	Joey Slye vs Liberty (Sep 03, 2016
Long Field Goal	34	Joey Slye vs Liberty (Sep 03, 2016)
Punts	5	Mitchell Ludwig vs Liberty (Sep 03, 2016
		Mitchell Ludwig vs Tennessee (Sep 10, 2016
Punting Avg	39.0	Mitchell Ludwig vs Liberty (Sep 03, 2016
Long Punt	52	Mitchell Ludwig vs Liberty (Sep 03, 2016
Punts inside 20	1	Mitchell Ludwig vs Liberty (Sep 03, 2016
		Mitchell Ludwig vs Tennessee (Sep 10, 2016
Long Punt Return	19	Greg Stroman vs Liberty (Sep 03, 2016
Long Kickoff Return	34	Greg Stroman vs Tennessee (Sep 10, 2016
Tackles	15	Andrew Motuapuaka vs Tennessee (Sep 10, 2016
Sacks	1.5	Ken Ekanem vs Tennessee (Sep 10, 2016
Tackles For Loss	1.5	Ken Ekanem vs Tennessee (Sep 10, 2010
	1.0	Tim Settle vs Tennessee (Sep 10, 2016
Intercentions	2	Grea Stroman vs Liberty (Sen 03, 2016)
Interceptions	2	Greg Stroman vs Liberty (Sep 03, 2016
FEAM GAME H	IGHS	
FEAM GAME H Rushes	IIGHS 48	vs Liberty (Sep 03, 2016
FEAM GAME H Rushes Yards Rushing	48 206	vs Liberty (Sep 03, 2016 vs Liberty (Sep 03, 2016
TEAM GAME H Rushes Yards Rushing Yards Per Rush	48 206 4.3	vs Liberty (Sep 03, 2016 vs Liberty (Sep 03, 2016 vs Liberty (Sep 03, 2016 vs Liberty (Sep 03, 2016
FEAM GAME H Rushes Yards Rushing Yards Per Rush TD Rushes	48 206 4.3 2	vs Liberty (Sep 03, 2016 vs Liberty (Sep 03, 2016 vs Liberty (Sep 03, 2016 vs Liberty (Sep 03, 2016 vs Tennessee (Sep 10, 2016
TEAM GAME H Rushes Yards Rushing Yards Per Rush TD Rushes Pass attempts	48 206 4.3 2 41	vs Liberty (Sep 03, 2016 vs Liberty (Sep 03, 2016 vs Liberty (Sep 03, 2016 vs Liberty (Sep 03, 2016 vs Tennessee (Sep 10, 2016 vs Liberty (Sep 03, 2016
TEAM GAME H Rushes Yards Rushing Yards Per Rush TD Rushes Pass attempts Pass completions	48 206 4.3 2 41 25	vs Liberty (Sep 03, 2016 vs Liberty (Sep 03, 2016 vs Liberty (Sep 03, 2016 vs Liberty (Sep 03, 2016 vs Tennessee (Sep 10, 2016 vs Liberty (Sep 03, 2016 vs Liberty (Sep 03, 2016
TEAM GAME H Rushes Yards Rushing Yards Per Rush TD Rushes Pass attempts Pass completions Yards Passing	IIGHS 48 206 4.3 2 41 25 252	vs Liberty (Sep 03, 2016 vs Liberty (Sep 03, 2016 vs Liberty (Sep 03, 2016 vs Liberty (Sep 03, 2016 vs Tennessee (Sep 10, 2016 vs Liberty (Sep 03, 2016 vs Liberty (Sep 03, 2016 vs Liberty (Sep 03, 2016
TEAM GAME H Rushes Yards Rushing Yards Per Rush TD Rushes Pass attempts Pass completions Yards Passing Yards Per Pass	IIGHS 48 206 4.3 2 41 25 252 7.6	vs Liberty (Sep 03, 2016 vs Liberty (Sep 03, 2016 vs Liberty (Sep 03, 2016 vs Liberty (Sep 03, 2016 vs Tennessee (Sep 10, 2016 vs Liberty (Sep 03, 2016 vs Liberty (Sep 03, 2016 vs Liberty (Sep 03, 2016 vs Tennessee (Sep 10, 2016
TEAM GAME H Rushes Yards Rushing Yards Per Rush TD Rushes Pass attempts Pass completions Yards Passing Yards Per Pass TD Passes	IIGHS 48 206 4.3 2 41 25 252 7.6 4	vs Liberty (Sep 03, 2016 vs Tennessee (Sep 10, 2016 vs Liberty (Sep 03, 2016
TEAM GAME H Rushes Yards Rushing Yards Per Rush TD Rushes Pass attempts Pass completions Yards Passing Yards Per Pass TD Passes TD Passes Total Plays	IGHS 48 206 4.3 2 41 25 252 7.6 4 89	vs Liberty (Sep 03, 2016 vs Liberty (Sep 03, 2016
TEAM GAME H Rushes Yards Rushing Yards Per Rush TO Rushes Pass attempts Pass completions Yards Per Passing Yards Per Pass TD Passes Total Spees Total Plays	IIGHS 48 48 206 4.3 2 41 25 252 7.6 4 89 458 458	vs Liberty (Sep 03, 2016 vs Liberty (Sep 03, 2016 vs Liberty (Sep 03, 2016 vs Liberty (Sep 03, 2016 vs Tennessee (Sep 10, 2016 vs Liberty (Sep 03, 2016
TEAM GAME H Rushes Yards Rushing Yards Per Rush TO Rushes Pass attempts Pass completions Yards Per Passing Yards Per Pass TO Passes Total Plays Total Offense Yards Per Play	IIGHS 48 206 4.3 2 41 25 252 7.6 4 89 458 5.5	vs Liberty (Sep 03, 2016 vs Liberty (Sep 03, 2016
TEAM GAME H Rushes Yards Rushing Yards Per Rush TD Rushes Pass attempts Pass completions Yards Per Passing Yards Per Pass TD Passes Total Plays Total Offense Yards Per Play Points	IGHS 48 206 4.3 2 41 25 252 7.6 4 89 458 5.5 36	vs Liberty (Sep 03, 2016 vs Liberty (Sep 03, 2016
TEAM GAME H Rushes Yards Rushing Yards Per Rush TD Rushes Pass attempts Pass completions Yards Passing Yards Per Pass TD Passes Total Plays Total Offense Yards Per Play Points Sacks By	IGHS 48 206 4.3 2 41 25 252 7.6 4 89 455 36 2	vs Liberty (Sep 03, 2016 vs Liberty (Sep 03, 2016
TEAM GAME H Rushes Yards Rushing Yards Per Rush TD Rushes Pass attempts Pass completions Yards Passing Yards Per Pass TD Passes Total Plays Total Offense Yards Per Play Points Sacks By First Downs	IGHS 48 206 4.3 2 41 25 252 7.6 4 89 458 5.5 36 2 24	vs Liberty (Sep 03, 2016 vs Liberty (Sep 03, 2016 vs Liberty (Sep 03, 2016 vs Liberty (Sep 03, 2016 vs Tennessee (Sep 10, 2016 vs Liberty (Sep 03, 2016 vs Tennessee (Sep 10, 2016 vs Tennessee (Sep 10, 2016 vs Tennessee (Sep 10, 2016 vs Liberty (Sep 03, 2016
IEAM GAME H Rushes Yards Rushing Yards Per Rush TD Rushes Pass attempts Pass completions Yards Per Pass TD Passes Total Plays Total Offense Yards Per Play Points Sacks By First Downs Penalties	IIGHS 48 206 4.3 2 41 25 252 7.6 4 89 458 5.5 36 2 24 8	vs Liberty (Sep 03, 2016 vs Liberty (Sep 03, 2016 vs Liberty (Sep 03, 2016 vs Liberty (Sep 03, 2016 vs Tennessee (Sep 10, 2016 vs Liberty (Sep 03, 2016
TEAM GAME H Rushes Yards Rushing Yards Per Rush TD Rushes Pass attempts Pass completions Yards Passing Yards Per Pass TD Passes Total Plays Total Offense Yards Per Play Points Sacks By First Downs	IGHS 48 206 4.3 2 41 25 252 7.6 4 89 458 5.5 36 2 24	vs Liberty (Sep 03, 2016 vs Liberty (Sep 03, 2016 vs Liberty (Sep 03, 2016 vs Liberty (Sep 03, 2016 vs Tennessee (Sep 10, 2016 vs Liberty (Sep 03, 2016 vs Tennessee (Sep 10, 2016 vs Tennessee (Sep 10, 2016
TEAM GAME H Rushes Yards Rushing Yards Per Rush TD Rushes Pass attempts Pass completions Yards Per Pass TD Passes Total Plays Total Offense Yards Per Play Points Sacks By First Downs Penalties Penalty Yards Turnovers	IIGHS 48 206 4.3 2 41 25 252 7.6 4 89 458 5.5 36 2 24 8	vs Liberty (Sep 03, 2016 vs Liberty (Sep 03, 2016 vs Liberty (Sep 03, 2016 vs Liberty (Sep 03, 2016 vs Tennessee (Sep 10, 2016 vs Liberty (Sep 03, 2016 vs Tennessee (Sep 10, 2016 vs Tennessee (Sep 10, 2016
IEAM GAME H Rushes Yards Rushing Yards Per Rush TD Rushes Pass attempts Pass completions Yards Per Pass Yards Per Pass TD Passes Total Plays Total Offense Yards Per Play Points Sacks By First Downs Penalties Penalty Yards	IIGHS 48 206 4.3 2 41 25 252 7.6 4 89 458 5.5 36 2 24 8	vs Liberty (Sep 03, 2016 vs Tennessee (Sep 10, 2016 vs Tennessee (Sep 10, 2016 vs Tennessee (Sep 10, 2016
TEAM GAME H Rushes Yards Rushing Yards Per Rush TD Rushes Pass attempts Pass completions Yards Per Pass TD Passes Total Plays Total Offense Yards Per Play Points Sacks By First Downs Penalties Penalty Yards Turnovers	IGHS 48 206 4.3 2 41 25 252 7.6 4 89 458 5.5 36 2 24 8 101 5	vs Liberty (Sep 03, 2016 vs Tennessee (Sep 10, 2016
IEAM GAME H Rushes Yards Rushing Yards Per Rush TD Rushes Pass attempts Pass completions Yards Parsing Yards Per Pass TD Passes Total Plays Total Offense Yards Per Play Points Sacks By First Downs Penalties Penalty Yards Turnovers Interceptions By	IIGHS 48 206 4.3 2 41 25 252 7.6 4 89 458 5.5 36 2 24 8 101 5 3	vs Liberty (Sep 03, 2016 vs Tennessee (Sep 10, 2016 vs Liberty (Sep 03, 2016
TEAM GAME H Rushes Yards Rushing Yards Per Rush TO Rushes Pass attempts Pass completions Yards Per Pass TO Passes Total Plays Total Offense Yards Per Play Points Sacks By First Downs Penalty Yards Turnovers Interceptions By Punts	IIGHS 48 206 4.3 2 41 25 252 7.6 4 89 458 5.5 36 2 24 8 101 5 3	vs Liberty (Sep 03, 2016 vs Tennessee (Sep 10, 2016 vs Liberty (Sep 03, 2016 vs Tennessee (Sep 10, 2016 vs Liberty (Sep 03, 2016 vs Tennessee (Sep 10, 2016 vs Liberty (Sep 03, 2016
IEAM GAME H Rushes Yards Rushing Yards Per Rush TD Rushes Pass attempts Pass completions Yards Per Pass TD Passes Total Plays Total Offense Yards Per Play Points Sacks By First Downs Penalties Penalties Penalty Yards Turnovers Interceptions By Punts Punts Punts	IIGHS 48 206 4.3 2 41 25 252 7.6 4 89 458 5.5 36 2 24 8 101 5 3 5 39.0	Greg Stroman vs Liberty (Sep 03, 2016 vs Tennessee (Sep 10, 2016 vs Liberty (Sep 03, 2016 vs Tennessee (Sep 10, 2016 vs Liberty (Sep 03, 2016
TEAM GAME H Rushes Yards Rushing Yards Per Rush TD Rushes Pass attempts Pass completions Yards Per Pass TD Passes Total Plays Total Offense Yards Per Play Points Sacks By First Downs Penalties Penalties Penalty Yards Turnovers Interceptions By Punts Puntning Avg Long Punt	IGHS 48 206 4.3 2 41 25 252 7.6 4 89 458 5.5 36 2 24 8 101 5 3 5 3 5 39.0 52	vs Liberty (Sep 03, 2016 vs Tennessee (Sep 10, 2016 vs Tennessee (Sep 10, 2016 vs Liberty (Sep 03, 2016
IEAM GAME H Rushes Yards Rushing Yards Per Rush TD Rushes Pass attempts Pass completions Yards Per Pass TD Passes Total Plays Total Offense Yards Per Play Points Sacks By First Downs Penalties Penalties Penalty Yards Turnovers Interceptions By Punts Punts Punts	IIGHS 48 206 4.3 2 41 25 252 7.6 4 89 458 5.5 36 2 24 8 101 5 3 5 39.0	vs Liberty (Sep 03, 2016 vs Tennessee (Sep 10, 2016 vs Tennessee (Sep 10, 2016 vs Tennessee (Sep 10, 2016 vs Tennessee (Sep 10, 2016 vs Liberty (Sep 03, 2016

OPPONENT INDIVIDUAL GAME HIGHS

Rushes	22	Hurd, J., vs Tennessee (Sep 10, 2016)
Yards Rushing	106	Dobbs, J., vs Tennessee (Sep 10, 2016)
TD Rushes	2	Dobbs, J., vs Tennessee (Sep 10, 2016)
Long Rush	40	Dobbs, J., vs Tennessee (Sep 10, 2016)
Pass attempts	25	MASHA, S., vs Liberty (Sep 03, 2016)
Pass completions	10	Dobbs, J., vs Tennessee (Sep 10, 2016)
Yards Passing	91	Dobbs, J., vs Tennessee (Sep 10, 2016)
TD Passes	3	Dobbs, J., vs Tennessee (Sep 10, 2016)
Long Pass	38	Dobbs, J., vs Tennessee (Sep 10, 2016)
Receptions	3	Kamara, A., vs Tennessee (Sep 10, 2016)
Yards Receiving	46	Malone, J., vs Tennessee (Sep 10, 2016)
TD Receptions	1	Jennings, J., vs Tennessee (Sep 10, 2016)
		Malone, J., vs Tennessee (Sep 10, 2016)
		Kamara, A., vs Tennessee (Sep 10, 2016)
Long Reception	38	Malone, J., vs Tennessee (Sep 10, 2016)
Field Goals	1	Medley, A., vs Tennessee (Sep 10, 2016)
Long Field Goal	34	Medley, A., vs Tennessee (Sep 10, 2016)
Punts	8	TURNER, T., vs Liberty (Sep 03, 2016)
Punting Avg	42.5	Daniel, T., vs Tennessee (Sep 10, 2016)
Long Punt	53	Daniel, T., vs Tennessee (Sep 10, 2016)
Punts inside 20	2	Daniel, T., vs Tennessee (Sep 10, 2016)
Long Punt Return	14	Sutton, C., vs Tennessee (Sep 10, 2016)
Long Kickoff Return	0	
Tackles	13	Reeves-Maybin, vs Tennessee (Sep 10, 2016)
Sacks	1.0	Kirkland Jr., D, vs Tennessee (Sep 10, 2016)
		Vickers, K., vs Tennessee (Sep 10, 2016)
		Vereen, C., vs Tennessee (Sep 10, 2016)
Tackles For Loss	1.5	Reeves-Maybin, vs Tennessee (Sep 10, 2016)

OPPONENT TEAM GAME HIGHS

Rushes	46	vs Tennessee (Sep 10, 2016)
Yards Rushing	239	vs Tennessee (Sep 10, 2016)
Yards Per Rush	5.2	vs Tennessee (Sep 10, 2016)
TD Rushes	3	vs Tennessee (Sep 10, 2016)
Pass attempts	27	vs Liberty (Sep 03, 2016)
Pass completions	10	vs Tennessee (Sep 10, 2016)
Yards Passing	91	vs Tennessee (Sep 10, 2016)
Yards Per Pass	4.8	vs Tennessee (Sep 10, 2016)
TD Passes	3	vs Tennessee (Sep 10, 2016)
Total Plays	65	vs Tennessee (Sep 10, 2016)
Total Offense	330	vs Tennessee (Sep 10, 2016)
Yards Per Play	5.1	vs Tennessee (Sep 10, 2016)
Points	45	vs Tennessee (Sep 10, 2016)
Sacks By	3	vs Tennessee (Sep 10, 2016)
First Downs	16	vs Tennessee (Sep 10, 2016)
Penalties	13	vs Liberty (Sep 03, 2016)
Penalty Yards	75	vs Liberty (Sep 03, 2016)
Turnovers	4	vs Liberty (Sep 03, 2016)
Interceptions By	0	
Punts	8	vs Liberty (Sep 03, 2016)
Punting Avg	42.5	vs Tennessee (Sep 10, 2016)
Long Punt	53	vs Tennessee (Sep 10, 2016)
Punts inside 20	2	vs Tennessee (Sep 10, 2016)
Long Punt Return	14	vs Tennessee (Sep 10, 2016)

20-YARD PLAYS

YARDS	TYPE	PLAYER(S)	OPPONENT
*69	Rush	Travon McMillian	Tennessee
37	Rush	Jerod Evans	Liberty
34	KR	Greg Stroman	Tennessee
33	KR	Greg Stroman	Liberty
30	Pass	Sam Rogers from Jerod Evans	Tennessee
28	KR	Greg Stroman	Tennessee
28	KR	Greg Stroman	Liberty

28	KR	Greg Stroman	Liberty
25	i Pass	Isaiah Ford from Jerod Evans	Liberty
*23	B Pass	Cam Phillips from Jerod Evans	Liberty
22	Pass	Isaiah Ford from Jerod Evans	Liberty
21	KR	Greg Stroman	Tennessee
20	Pass	Isaiah Ford from Jerod Evans	Liberty
*20) Pass	Bucky Hodges from Jerod Evans	Liberty

* Touchdown Scored On Play

20-	YARD	PLUS	PLAY	'S BY	PLAYER

PLAYER	NO.	TD	RUSH	PASS	KR	PR	IR	FR
Greg Stroman	5	0	0	0	5	0	0	0
Isaiah Ford	3	0	0	3	0	0	0	0
Bucky Hodges	1	1	0	1	0	0	0	0
Cam Phillips	1	1	0	1	0	0	0	0
Travon McMillian	1	1	1	0	0	0	0	0
Jerod Evans	1	0	1	0	0	0	0	0
Sam Rogers	1	0	0	1	0	0	0	0
TOTAL	13	3	2	6	5	0	0	0

LONG PLAYS BY THE NUMBERS Long plays by yards No. TD 100+ 0 0 90-99 0 0 80-89 70-79 0 0 0 0 60-69 1 1 50-59 0 0 40-49 0 0 0 2 30-39 4 20-29 8

LONG PLAYS BY TYPE		
Rushing	2	1
Passing	6	2
Punt returns	0	0
Kick returns	5	0
Interceptions	0	0
Fumble returns	0	0
Other	0	0
TOTAL	13	3
· · · · · ·		
LONGEST PLAYS OF THE `	YEAR	
Rushing		
69 Travon McMillian vs Tennessee		Sept. 10
Rushing Touchdown		
69 Travon McMillian vs Tennessee		Sept. 10
. .		
Passing		
30 Sam Rogers from Jerod Evans		
vs Tennessee		Sept. 10
Passing Touchdown		
23 Cam Phillips from Jerod Evans		
		Cont 0
vs Liberty		Sept. 3
Punt Return		
19 Greg Stroman vs Liberty		Sept. 3
		օշերը օ
Kick Return		
34 Greg Stroman vs Tennessee		Sept. 10
Interception Return		
15 Terrell Edmunds vs Liberty		Sept. 3
Fumble Return		
None		
Punt		
		Cont 0
52 Mitchell Ludwig vs Liberty		Sept. 3
Field Goal		
34 Joey Slye vs Liberty		Sept. 3
34 Joey Slye vs Liberty		Sept. 3 Sept. 3
J4 JUEY SIYE VS LIDELLY		ծեիլ շ

#HARD SMART TOUGH / 4

2016 VIRGINIA TECH SCORING DRIVES

Qtr.	Opp.	Scoring Play	Plays-YdsTOP
1	Liberty	Phillips, C 23 Pass From Evans, J (Slye, Joey)	2-24-0:33
2	Liberty	FG Slye, Joey 34	10-54-3:27
2	Liberty	Ford, I 5 Pass From Evans, J (Slye, Joey)	9-63-2:50
2	Liberty	Hodges, B 18 Pass From Evans, J (Slye, Joey)	8-70-2:16
3	Liberty	Team Safety	-
3	Liberty	Hodges, B 20 Pass From Evans, J (Slye, Joey)	7-50-2:40
4	Liberty	FG Slye, Joey 34	17-80-6:36
1	Tennessee	Rogers, S 7 Pass From Evans, J (Slye, Joey)	8-62-3:11
1	Tennessee	McMillian, T 69 Rush (Slye, Joey)	2-77-0:47
3	Tennessee	FG Slye, Joey 26	7-42-3:16
4	Tennessee	McKenzie, S 2 Rush (Slye, Joey)	10-79-3:00
	Totals		80-601-28:36
	Average Scoring [Drive	8.0 plays-60.1 yds.

VIRGINIA TECH SCORING

11 Total Scores (2 Run, 5 Pass, 3 FG, 0 S.T., 1 Safety, 0 Defense)
3 First Quarter Scores (1 Run, 2 Pass, 0 FG, 0 S.T., 0 Safety, 0 Defense)
3 Second Quarter Scores (0 Run, 2 Pass, 1 FG, 0 S.T., 0 Safety, 0 Defense)
3 Third Quarter Scores (0 Run, 1 Pass, 1 FG, 1 S.T., 1 Safety, 0 Defense)
2 Fourth Quarter Scores (1 Run, 0 Pass, 1 FG, 0 S.T., 0 Safety, 0 Defense)
0 Overtime Scores (0 Run, 0 Pass, 0 FG, 0 S.T., 0 Safety, 0 Defense)

Most plays in a scoring drive:	17 plays - vs. Liberty (17-80-6:36 FG)
Longest scoring drive:	80 yards - vs. Liberty (17-80-6:36 FG)
Longest TOP scoring drive:	6:36 - vs. Liberty (17-80-6:36 FG)
Average TOP on offensive scoring drives:	2:51

OPPONENTS

 Most plays in a scoring drive:
 9 plays - vs.

 Longest scoring drive:
 58 yards - vs.

 Longest TOP scoring drive:
 3:21 - vs.

 Average TOP on offensive scoring drives:
 3:21 - vs.

9 plays - vs. Tennessee (9-58-3:21 TD) 58 yards - vs. Tennessee (9-58-3:21 TD) 3:21 - vs. Tennessee (9-58-3:21 TD) 1:26



TEAM GAME-BY-GAME VIRGINIA TECH

			RUSHI	NG			REVEN	VING		PAS	SSING				KICK R	ETUR	Ν		PUNT F	RETURN		TOT
DATE	OPPONENT	NO.	YDS	TD	LG	NO.	YDS	TD	LG	CMP-ATT-INT	YDS	TD	LG	NO	YDS	TD	LG	NO	YDS	TD	LG	OFF
Sep 03	Liberty	48	206	0	37	25	252	4	25	25-41-0	252	4	25	2	61	0	33	5	16	0	19	458
Sep 10	vs. Tennessee	45	186	2	69	20	214	1	30	20-28-0	214	1	30	5	106	0	34	1	-2	0	0	400
	Boston College																					
Sep 24	East Carolina																					
Oct 08	at North Carolina																					
Oct 15	at Syracuse																					
Oct 20	Miami																					
Oct 27	at Pittsburgh																					
Nov O5	at Duke																					
Nov 12	Georgia Tech																					
Nov 19	at Notre Dame																					
Nov 26	Virginia																					
Dec O3	Atantic vs. Costal																					
	Totals	93	392	2	69	45	466	5	30	45-69-0	466	5	30	7	167	0	34	6	14	0	19	858
	Opponent	81	329	4	40	19	161	3	38	19-46-4	161	3	38	0	0	0	0	3	14	0	14	490

GAMES: 2

AVG/RUSH: 4.2 AVG/CATCH: 10.4 PASS EFFIC: 145.86 KR AVG: 23.9 PR AVG: 2.3 ALL PURPOSE AVG/GAME: 528.5 TOTAL OFFENSE AVG/GM: 429.0

				TACKLES		SACKS	FUN	IBLE	PA	SS DEFEN	SE	BLKD	PA	T ATTEMP	TS		
DATE	OPPONENT	SOLO	AST	TOTAL	TFL-YDS	NO-YDS	FF	FR-YDS	INT-YDS	QBH	BRK	KICK	KICK	RUN	RCV	SAF	PTS
Sep 03	Liberty	28	26	54	2.0-7	1.0-6	0	1-0	3-15	5	5	0	4-4	0	0	1	36
Sep 10	vs. Tennessee	33	36	69	7.0-29	2.0-10	0	0-0	1-3	0	3	0	3-3	0	0	0	24
Sep 17	Boston College																
Sep 24	East Carolina																
Oct 08	at North Carolina																
Oct 15	at Syracuse																
Oct 20	Miami																
Oct 27	at Pittsburgh																
Nov O5	at Duke																
Nov 12	Georgia Tech																
Nov 19	at Notre Dame																
Nov 26	Virginia																
Dec O3	Atantic vs. Costal																
	Totals	61	62	123	9.0-36	3.0-16	0	1-0	4-18	5	8	0	7-7	0	0	1	60
	Opponent	97	76	173	11.0-40	4.0-26	5	9-71	0-0	12	5	0	8-7	0	0	0	58

						PUNTING					FIEL	D GOALS			K	CICKOFFS		
DATE	OPPONENT	NO	YDS	AVG	LG	BLKD	TB	FC	50+	120	ATT-MADE	LG	BLKD	NO	YDS	AVG	TB	OB
Sep 03	Liberty	5	195	39.0	52	0	0	2	1	1	3-2	34	0	7	455	65.0	7	0
Sep 10	vs. Tennessee	5	172	34.4	43	0	0	2	0	1	2-1	26	0	5	325	65.0	5	0
Sep 17	Boston College																	
Sep 24	East Carolina																	
Oct 08	at North Carolina																	
Oct 15	at Syracuse																	
Oct 20	Miami																	
Oct 27	at Pittsburgh																	
Nov O5	at Duke																	
Nov 12	Georgia Tech																	
Nov 19	at Notre Dame																	
Nov 26	Virginia																	
Dec O3	Atantic vs. Costal																	
	Totals	10	367	36.7	52	0	0	4	1	2	5-3	34	0	12	780	65.0	12	0
	Opponent	14	575	41.1	53	0	1	4	2	3	2-1	34	0	12	779	64.9	4	1

TEAM GAME-BY-GAME OPPONENTS

OFFOR		1	RUSHI	NC			REVEN	VINC		DAG	SING				KICK R	ET II D	M		DUNT	RETURN		TOT
DATE	OPPONENT	10			10	NO			10	CMP-ATT-INT		70	10								10	-
DATE	OPPONENT	NO.	YDS	ם דו		NO.	YDS	TD				ם ו	1.6	NU	AN2	Ш,	16	NO	YDS	TD	LG	OFF
Sep O3	Liberty	35	90	1	12	9	70	0	15	9-27-3	70	0	15	0	0	0	0	1	-2	0	0	160
Sep 10	vs. Tennessee	46	239	3	40	10	91	3	38	10-19-1	91	3	38	0	0	0	0	2	16	0	14	330
Sep 17	Boston College																					
Sep 24	East Carolina																					
Oct 08	at North Carolina																					
Oct 15	at Syracuse																					
Oct 20	Miami																					
Oct 27	at Pittsburgh																					
Nov O5	at Duke																					
Nov 12	Georgia Tech																					
Nov 19	at Notre Dame																					
Nov 26	Virginia																					
Dec O3	Atantic vs. Costal																					
	Opponent totals	81	329	4	40	19	161	3	38	19-46-4	161	3	38	0	0	0	0	3	14	0	14	490
	Virginia Tech	93	392	2	69	45	466	5	30	45-69-0	466	5	30	7	167	0	34	6	14	0	19	858

GAMES: 2 AVG/RUSH: 4.1 AVG/CATCH: 8.5 PASS EFFIC: 74.83 PR AVG: 4.7 ALL PURPOSE AVG/GAME: 252.0 TOTAL OFFENSE AVG/GM: 245.0

				TACKLES		SACKS	FUN	IBLE	PA	SS DEFEN	SE	BLKD	PA	T ATTEMP	TS		
DATE	OPPONENT	SOLO	AST	TOTAL	TFL-YDS	NO-YDS	FF	FR-YDS	INT-YDS	QBH	BRK	KICK	KICK	RUN	RCV	SAF	PTS
Sep 03	Liberty	48	44	92	3.0-15	1.0-11	3	4-71	0-0	10	3	0	2-1	0	0	0	13
Sep 10	vs. Tennessee	50	30	80	8.0-25	3.0-15	2	5-0	0-0	2	2	0	6-6	0	0	0	45
Sep 17	Boston College																
Sep 24	East Carolina																
Oct 08	at North Carolina																
Oct 15	at Syracuse																
Oct 20	Miami																
Oct 27	at Pittsburgh																
Nov O5	at Duke																
Nov 12	Georgia Tech																
Nov 19	at Notre Dame																
Nov 26	Virginia																
Dec O3	Atantic vs. Costal																
	Opponent totals	97	76	173	11.0-40	4.0-26	5	9-71	0-0	12	5	0	8-7	0	0	0	58
	Virginia Tech	61	62	123	9.0-36	3.0-16	0	1-0	4-18	5	8	0	7-7	0	0	1	60

						PUNTING					FIEL	D GOALS				(ICKOFFS		
DATE	OPPONENT	NO	YDS	AVG	LG	BLKD	TB	FC	50+	120	ATT-MADE	LG	BLKD	NO	YDS	AVG	TB	OB
Sep 03	Liberty	8	320	40.0	52	0	0	1	1	1	0-0	0	0	4	263	65.8	1	1
Sep 10	vs. Tennessee	6	255	42.5	53	0	1	3	1	2	2-1	34	0	8	516	64.5	3	0
Sep 17	Boston College																	
Sep 24	East Carolina																	
Oct 08	at North Carolina																	
Oct 15	at Syracuse																	
Oct 20	Miami																	
Oct 27	at Pittsburgh																	
Nov O5	at Duke																	
Nov 12	Georgia Tech																	
Nov 19	at Notre Dame																	
Nov 26	Virginia																	
Dec 03	Atantic vs. Costal																	
	Opponent totals	14	575	41.1	53	0	1	4	2	3	2-1	34	0	12	779	64.9	4	1
	Virginia Tech	10	367	36.7	52	0	0	4	1	2	5-3	34	0	12	780	65.0	12	0

4 VIRGINIA TECH FOOTBALL

OFFENSE GAME-BY-GAME

RUSHING	NO-YDS/TD	LIBERTY	TENN.	BC	ECU	UNC	SYRACUSE	MIAMI	PITT	DUKE	GT	ND	VA	ACC CHAMP
McMillian, T RB	27-166/1	13-39/0	14-127/1											
Evans, J QB	21-64/0	5-46/0	16-18/0											
Rogers, S RB	11-43/0	7-23/0	4-20/0											
McKenzie, S RB	9-43/1	4-22/0	5-21/1											
McClease, D RB	8-27/0	8-27/0	DNP											
Hodges, B TE	5-26/0	1-4/0	4-22/0											
Carroll, C.J. WR	3-23/0	2-24/0	11/0											
Phillips, C WR	5-14/0	5-14/0	-											
Motley, B QB	1-5/0	1-5/0	DNP											
Murphy, H WR	1-3/0	1-3/0	DNP											
TEAM	222/0	11/0	121/0											

RECEIVING	NO-YDS/TD	LIBERTY	TENN.	BC	ECU	UNC	SYRACUSE	MIAMI	PITT	DUKE	GT	ND	VA	ACC CHAMP
Ford, I WR	16-168/1	11-117/1	5-51/0											
Phillips, C WR	12-130/1	5-53/1	7-77/0											
Hodges, B TE	6-55/2	3-42/2	3-13/0											
Rogers, S RB	3-47/1	-	3-47/1											
McKenzie, S RB	3-28/0	2-11/0	1-17/0											
Murphy, H WR	1-12/0	1-12/0	DNP											
Carroll, C.J. WR	2-9/0	2-9/0	-											
McMillian, T RB	1-9/0	-	1-9/0											
Wilson, D WR	1-8/0	1-8/0	-											

PASSING										
#4 EVANS, J	ATT	COMP	INT	PCT	YARDS	TD	LONG	SACK	YDS	EFFIC
Liberty	32	20	0	62.5	221	4	25	1	11	161.8
Tennessee	28	20	0	71.4	214	1	30	3	15	147.4
TOTALS	60	40	0	66.7	435	5	30	4	26	155.1
#9 MOTLEY, B	ATT	COMP	INT	PCT	YARDS	TD	LONG	SACK	YDS	EFFIC
Liberty	9	5	0	55.6	31	0	12	0	0	84.5
TOTALS	9	5	0	55.6	31	0	12	0	0	84.5

DEFENSE	GAME-E	BY-GAM	E	
TAO//1 FO		TOT	LIDEDTV	

TACKLES	UA-A	TOT	LIBERTY	TENN.	BC	ECU	UNC	SYRACUSE	MIAMI	PITT	DUKE	GT	ND	VA	ACC CHAMP
			I										I	l	I

SACKS	UA-A	TOT	LIBERTY	TENN.	BC	ECU	UNC	SYRACUSE	MIAMI	PITT	DUKE	GT	ND	VA	ACC CHAMP
Ekanem, K DE	2-1	2.5	1.0-6	1.5-9											
Williams, N DT	0-1	0.5	-	0.5-1											



DEFENSE GAME-BY-GAME

TACKLES FOR LOSS	UA-A	TOT	LIBERTY	TENN.	BC	ECU	UNC	SYRACUSE	MIAMI	PITT	DUKE	GT	ND	VA	ACC CHAMP
Ekanem, K DE	2-1	2.5	1.0-6	1.5-9	DNP	DNP	1.0-16	0.5-4	1.0-1	-	2.0-7	2.5-9	2.0-3	1.0-2	1.5-7
Settle, T DT	1-1	1.5	-	1.5-4	-	-	2.5-5	2.0-8	-	-	2.5-8	-	-	1.0-7	DNP
Edmunds, Tr LB	1-1	1.5	1.0-1	0.5-2											
Reynolds, M FS	1-0	1.0	-	1.0-4											
Motuapuaka, A LB	1-0	1.0	-	1.0-5											
Taylor, J DE	0-1	0.5	-	0.5-1											
Baron, W DT	0-1	0.5	-	0.5-3											
Williams, N DT	0-1	0.5	-	0.5-1											

RETURNS GAME-BY-GAME

RETURNS C														
PUNT RETURNS	NO-YDS	LIBERTY	TENN.	BC	ECU	UNC	SYRACUSE	MIAMI	PITT	DUKE	GT	ND	VA	ACC CHAMP
Stroman, G	3-22	3-22	-											
Carroll, C.J.	1-2	1-2	-											
TEAM	12	-	12											
Williams, C	18	18	-											
KICK RETURNS	NO-YDS	LIBERTY	TENN.	BC	ECU	UNC	SYRACUSE	MIAMI	PITT	DUKE	GT	ND	VA	ACC CHAMP
Stroman, G	7-167	2-61	5-106											
INT. RETURNS	NO-YDS	LIBERTY	TENN.	BC	ECU	UNC	SYRACUSE	MIAMI	PITT	DUKE	GT	ND	VA	ACC CHAMP
Stroman, G	2-0	2-0	-											
Edmunds, Te	1-15	1-15	-											
Reynolds, M	1-3	-	1-3											
FUMBLE RETURNS	NO-YDS	LIBERTY	TENN.	BC	ECU	UNC	SYRACUSE	MIAMI	PITT	DUKE	GT	ND	VA	ACC CHAMP
							Ì							

GΔI	MES PLAYE	D													
	NAME	GP/GS	LIBERTY	TENN.	BC	ECU	UNC	SYRACUSE	MIAMI	PITT	DUKE	GT	ND	VA	ACC CHAMP
36	Alexander, A	1/-		XXX											
60	Baron, W	2/2	START	START											
	Beckett, T	2/-	XXX	XXX											
	Bradshaw, J	2/-	XXX	XXX											
	Burke, X	2/-	XXX	XXX											
	Bynum, W	2/-	XXX	XXX											
	Carroll, C.J.	2/-	XXX	XXX											
	Chung, K	1/1		START											
	Clark, C	2/2	START	START											
	Conte, A	2/2	START	START											
	Cunningham, C	2/- 2/-	XXX XXX	XXX XXX											
	Deablo, D	1/-	XXX												
	Dooley, S Durkin, C	1/-	XXX												
	Edmunds, Te	2/2	START	 START											
	Edmunds, Tr	2/2	START	START											
	Ekanem, K	2/2	START	START				-		-					
4	Evans, J	2/2	START	START											
	Facyson, B	2/2	START	START											
	Floyd, R	2/-	XXX	XXX											
1	Ford, I	2/2	START	START											
37	Galante, J	2/-	XXX	XXX											
	Gallo, E	1/1	START												
23	Greene, D	2/-	XXX	XXX											
94	Hill, T	2/-	XXX	XXX											
7	Hodges, B	2/2	START	START											
	Huelskamp, S	2/-	XXX	XXX											
	Kumah, E	1/-	XXX												
	Ludwig, M	2/-	XXX	XXX											
	McClease, D	1/-	XXX												
	McKenzie, S	2/-	XXX	XXX											
	McLaughlin, J	2/2	START	START											
	McMillian, T	2/1 2/2	XXX Start	START											
99 50	Mihota, V Moss, J	1/-	XXX	START											
	Moss, J Motley, B	1/-	XXX												
	Motley, D Motuapuaka, A	2/2	START	 START											
	Murphy, H	1/-	XXX												
	Newsome, D	2/-	XXX	XXX											
	Nijman, Y	2/2	START	START											
27	Payne, S	1/-	XXX												
	Peoples, S	2/1	START	XXX											
58	Pettit, C	2/2	START	START											
	Pfaff, B	2/-	XXX	XXX											
	Phillips, C	2/2	START	START											
	Quillen, J	1/-	XXX												
	Reid, D.J.	2/-	XXX	XXX											
6	Reynolds, M	2/2	START	START											
45	Rogers, S	2/2	START	START											
	Settle, T	2/-	XXX	XXX											
24	Shegog, A	2/-	XXX XXX	XXX XXX											
40	Slye, Joey Smith, T	2/-	XXX	XXX											
	Smith, 1 Sobczak, S	1/-	XXX												
	Subczak, S Stroman, G	2/2	START	 START											
	Taylor, C	2/2	XXX	XXX											
	Taylor, J	2/-	XXX	XXX											
	Teller, W	2/-	XXX	XXX											
	Walker, R	2/-	XXX	XXX											
	Williams, C	1/-	XXX	XXX											
8	Williams, N	2/2	START	START											
	Wilson, D	2/-	XXX	XXX											
	,													1	

BY-QUARTER STATISTIC 3RD-DOWN CONVERSIONS

DATE	OPPONENT		SCORE	OVE	RALL	1ST	QTR	2ND	QTR	3RD	QTR	4TH	QTR	OT	QTR
Sep 03	Liberty	W	36-13	10-20	50.0%	1-3	33.3%	3-7	42.9%	2-4	50.0%	4-6	66.7%		
Sep 10	vs. Tennessee	L	24-45	6-13	46.2%	4-5	80.0%	0-3	0.0%	0-3	0.0%	2-2	100.0%		
Sep 17	Boston College														
Sep 24	East Carolina														
Oct 08	at North Carolina														
Oct 15	at Syracuse														
Oct 20	Miami														
Oct 27	at Pittsburgh														
Nov O5	at Duke														
Nov 12	Georgia Tech														
Nov 19	at Notre Dame														
Nov 26	Virginia														
Dec 03	Atantic vs. Costal														
	Virginia Tech			16-33	48.5%	5-8	62.5 %	3-10	30.0%	2-7	28.6 %	6-8	75.0%	0-0	0.0%
	Opponents			5-28	17.9 %	0-8	0.0%	1-6	16.7%	3-9	33.3%	1-5	20.0 %	0-0	0.0%

4TH-DOWN CONVERSIONS

DATE	OPPONENT		SCORE	OVE	RALL		QTR		QTR		QTR		QTR	OT	QTR
Sep 03	Liberty	W	36-13	1-1	100.0%	0-0	0.0%	1-1	100.0%	0-0	0.0%	0-0	0.0%		
Sep 10	vs. Tennessee	L	24-45	0-0	0.0%	0-0	0.0%	0-0	0.0%	0-0	0.0%	0-0	0.0%		
Sep 17	Boston College														
Sep 24	East Carolina														
Oct 08	at North Carolina														
Oct 15	at Syracuse														
Oct 20	Miami														
Oct 27	at Pittsburgh														
Nov O5	at Duke														
Nov 12	Georgia Tech														
Nov 19	at Notre Dame														
Nov 26	Virginia														
Dec 03	Atantic vs. Costal														
	Virginia Tech			1-1	100.0%	0-0	0.0%	1-1	100.0%	0-0	0.0%	0-0	0.0%	0-0	0.0%
	Opponents			1-2	50.0%	1-2	50.0%	0-0	0.0%	0-0	0.0%	0-0	0.0%	0-0	0.0%

TIME OF POSSESSION

DATE OPPONENT		SCORE	OVERALL	1ST QTR	2ND QTR	3RD QTR	4TH QTR	OT QTR
Sep 03 Liberty	W	36-13	33:42	5:50	9:10	7:19	11:23	
Sep 10 vs. Tennessee	L	24-45	31:44	10:53	7:32	6:01	7:18	
Sep 17 Boston College								
Sep 24 East Carolina								
Oct 08 at North Carolina								
Oct 15 at Syracuse								
Oct 20 Miami								
Oct 27 at Pittsburgh								
Nov 05 at Duke								
Nov 12 Georgia Tech								
Nov 19 at Notre Dame								
Nov 26 Virginia								
Dec 03 Atantic vs. Costal								
Virginia Tech	Total		65:26	16:43	16:42	13:20	18:41	0:00
Virginia Tech	Avg.	32:43	8:21	8:21	6:40	9:20	0:00	
	Total		54:34	13:17	13:18	16:40	11:19	0:00
Opponents	Avg.		27:17	6:38	6:39	8:20	5:39	0:00

Virginia Tech - 2016-17 Football Ranking Summary thru games 09/10/2016

Statistic	National Rank	Conference Rank	Value	National Leader	Value	Conference Leader	Value
3rd Down Conversion Pct (128 ranked)	37	n	0.485	TCU	0.676	Florida St.	0.586
3rd Down Conversion Pct Defense (128 ranked) 3rd Down Conversion Pct Defense (128 ranked)	7		0.485	Central Mich.	0.070	Clemson	0.156
	1			24 teams tied	_		
4th Down Conversion Pct (101 ranked)			1.000	24 teams tied	1.000	Georgia Tech Miami (FL) Virginia Tech	1.000 1.000 1.000
4th Down Conversion Pct Defense (111 ranked)	58	8	0.500	34 teams tied	0.000	Duke Syracuse Virginia	0.000 0.000 0.000
Blocked Kicks (9 ranked)				8 teams tied	2	Georgia Tech Miami (FL)	2
Blocked Kicks Allowed (127 ranked)	1	1	0	100 teams tied	0	10 teams tied	0
Blocked Punts (2 ranked)				Miami (FL)	2	Miami (FL)	2
Blocked Punts Allowed (114 ranked)	1	1	0	113 teams tied	0	13 teams tied	0
Completion Percentage (128 ranked)	36		0.652	Navy	0.833	North Carolina St.	0.710
Defensive TDs (2 ranked)				Ohio St.	3		
Fewest Penalties (128 ranked)	63	4	12	6 teams tied	4	Georgia Tech	4
Fewest Penalties Per Game (128 ranked)	58		6.00	Purdue Georgia Tech Navy	2.00 2.00 2.00	Georgia Tech	2.00
Fewest Penalty Yards (128 ranked)	96	9	134	Stanford	26	Georgia Tech	38
Fewest Penalty Yards Per Game (128 ranked)	94		67.00	UConn	18.00	Georgia Tech	19.00
First Downs Defense (128 ranked)	24	4	27	Marshall	11	Duke	17
First Downs Offense (128 ranked)	50	7	45	Louisville	68	Louisville	68
Fumbles Lost (128 ranked)	128	14	9	34 teams tied	0	Florida St.	0
Fumbles Recovered (49 ranked)	49	10	1	Oklahoma St. Tennessee	5 5	Florida St. Pittsburgh	4 4
Kickoff Return Defense (128 ranked)	1	1	0.00	Virginia Tech Georgia Tech	0.00	Virginia Tech Georgia Tech	0.00
Kickoff Returns (126 ranked)	37	5	23.86	Air Force	47.33	Pittsburgh	43.20
Net Punting (128 ranked)	90	10	35.30	Utah	47.67	Florida St.	46.60
Passes Had Intercepted (126 ranked)	1	1	0	29 teams tied	0	Virginia Tech North Carolina Georgia Tech	0 0 0
Passes Intercepted (66 ranked)	7	2	4	Nebraska Ohio St. Cincinnati	7 7 7	Clemson	5
Passing Offense (128 ranked)	63	7	233.0	Texas Tech	586.5	Louisville	411.0
Passing Yards Allowed (128 ranked)	3	1	80.5	Temple	49.5	Virginia Tech	80.5
Passing Yards per Completion (128 ranked)	107	11	10.36	Air Force	29.78	Louisville	17.49
Punt Return Defense (128 ranked)	55	8	4.67	South Ala.	-19.00	North Carolina St.	0.00
Punt Returns (128 ranked)	102	12	2.33	Southern California	45.33	Florida St.	42.00
Red Zone Defense (93 ranked)	93	8	1.000	Michigan Marshall	0.000	Georgia Tech	0.400
		-		Kansas St.	0.000	Wake Forest	0.400
Red Zone Offense (128 ranked)	49		0.889	35 teams tied	_	Wake Forest Florida St.	1.000
Rushing Defense (128 ranked)		11	164.5	Miami (FL)	34.5	Miami (FL)	34.5
Rushing Offense (128 ranked)	57		196.0	Air Force	432.5	Louisville	343.0
Sacks Allowed (128 ranked)	66		2.00	6 teams tied	0.00	6 teams tied	0.50
Scoring Defense (128 ranked)	_	12	29.0	Marshall	0.0	Miami (FL)	6.5
Scoring Offense (128 ranked)	73		30.0	Louisville	66.0	Louisville	66.0
Tackles for Loss Allowed (128 ranked)	55		5.50	Ohio St.	0.50	Louisville	1.00
Team Passing Efficiency (128 ranked)	49		145.86	Navy	287.93	Louisville	189.00
Team Passing Efficiency Defense (128 ranked)		1	74.83	Temple	49.26	Virginia Tech	74.83
Team Sacks (110 ranked)		11	1.50	Stanford	7.00	Pittsburgh Miami (FL)	5.00 5.00
Team Tackles for Loss (127 ranked)	102		4.5	Miami (FL)	14.0	Miami (FL)	14.0
Time of Possession (128 ranked)	32		32:43	Air Force	39:51	Florida St.	36:29
Total Defense (128 ranked)	18		245.0	Colorado	160.5	Boston College	180.0
Total Offense (128 ranked)	60	7	429.0	Louisville	754.0	Louisville	754.0
	116	12	-2.00	Ohio St. Nebraska	3.50 3.50	Florida St.	3.00
Turnover Margin (128 ranked)					_		-
Turnover Margin (128 ranked) Turnovers Gained (101 ranked)	17	4	5	Ohio St.	9	Florida St.	7



VIRGINIA TECH FOOTBALL

Statistic	Player	National Rank	Conference Rank		National Leader	Value	Conference Leader	Value
All Purpose (197 ranked)	Greg Stroman Travon McMillian	160 188	19 22	94.50 87.50	Kavontae Turpin, TCU	236.00	T.J. Logan, North Carolina	207.00
Blocked Kicks (1 ranked)		100	22	87.30	Trey Hendrickson, Fla. Atlantic	2		
					Chris Wormley, Michigan	2		
Combined Kick Returns (197 ranked)	Greg Stroman	12	3	189	Charles Nelson, Oregon	322	Quadree Henderson, Pittsburgh	272
Completion Percentage (118 ranked)	Jerod Evans	27	4	0.667	Philip Nelson, East Carolina	0.813	Ryan Finley, North Carolina St.	0.712
Completions Per Game (95 ranked)	Jerod Evans	36	7	20.00	Luke Falk, Washington St.	48.00	Eric Dungey, Syracuse	29.50
Field Goal Percentage (91 ranked)	Joey Slye	79	7	0.600	38 players tied	1.000	Ricky Aguayo, Florida St. Greg Huegel, Clemson Mike Knoll, Boston College	1.000 1.000 1.000
Field Goals Per Game (86 ranked)	Joey Slye	25	4	1.50	Louie Zervos, Ohio	4.50	Ricky Aguayo, Florida St.	3.50
Forced Fumbles (19 ranked)					Patrick Levels, Baylor	1.50	6 players tied	1.00
Fumbles Recovered (11 ranked)	Tremaine Edmunds	11	2	1	Micah Abernathy, Tennessee	3	Mike Caprara, Pittsburgh	2
Interceptions Per Game (28 ranked)	Greg Stroman	4	1	1.0	Malik Hooker, Ohio St.	1.5	Greg Stroman, Virginia Tech	1.0
	Terrell Edmunds Mook Reynolds	28 28	2 2	0.5 0.5	Kai Nacua, BYU Mike Tyson, Cincinnati	1.5 1.5		
Kickoff Return TDs (1 ranked)					8 players tied	1	Quadree Henderson, Pittsburgh T.J. Logan, North Carolina	1 1
Kickoff Returns (103 ranked)	Greg Stroman	38	4	23.9	Quadree Henderson, Pittsburgh	53.5	Quadree Henderson, Pittsburgh	53.5
Passes Defended (33 ranked)	Greg Stroman Mook Reynolds	33 33	3 3	1.5 1.5	Arthur Maulet, Memphis Alijah Holder, Stanford	4.0 4.0	Jadar Johnson, Clemson Cordrea Tankersley, Clemson	2.0 2.0
Passing Efficiency (118 ranked)	Jerod Evans	37	3	155.1	Chase Litton, Marshall	367.2	Lamar Jackson, Louisville	188.1
Passing TDs (37 ranked)	Jerod Evans	21	2	5	Patrick Mahomes, Texas Tech Davis Webb, California	9 9	Lamar Jackson, Louisville	7
Passing Yards (130 ranked)	Jerod Evans	53	7	435	Patrick Mahomes, Texas Tech	1,023	Lamar Jackson, Louisville	697
Passing Yards Per Game (129 ranked)	Jerod Evans	56	7	217.5	Patrick Mahomes, Texas Tech	511.5	Lamar Jackson, Louisville	348.5
Passing Yards per Completion (118 ranked)	Jerod Evans	87	8	10.88	Chase Litton, Marshall	23.77	Lamar Jackson, Louisville	18.84
Points Responsible For (126 ranked)	Jerod Evans	40	4	30	Lamar Jackson, Louisville	78	Lamar Jackson, Louisville	78
Points Responsible For Per Game (138 ranked)	Jerod Evans	48	6	15.0	Lamar Jackson, Louisville	39.0	Lamar Jackson, Louisville	39.0
Punt Return TDs (1 ranked)					15 players tied	1	Jesus Wilson, Florida St. Braxton Berrios, Miami (FL)	1
Punt Returns (78 ranked)	Greg Stroman	44	7	7.3	Ray-Ray McCloud, Clemson	32.0	Ray-Ray McCloud, Clemson	32.0
Punting (79 ranked)	Mitchell Ludwig	73	8	36.7	Mitch Wishnowsky, Utah	54.4	Sterling Hofrichter, Syracuse	44.6
Receiving TDs (24 ranked)	Bucky Hodges	24	3	2	4 players tied	4	Amba Etta-Tawo, Syracuse Travis Rudolph, Florida St.	3 3
Receiving Yards (198 ranked)	Isaiah Ford Cam Phillips	47 103	6 10	168 130	Chad Hansen, California	350	Amba Etta-Tawo, Syracuse	313
Receiving Yards Per Game (198 ranked)	Isaiah Ford Cam Phillips	51 110	6 10	84.0 65.0	Chad Hansen, California	175.0	Amba Etta-Tawo, Syracuse	156.5
Receptions Per Game (188 ranked)	Isaiah Ford Cam Phillips	12 43	3 6	8.0 6.0	Chad Hansen, California	14.0	Amba Etta-Tawo, Syracuse Ervin Philips, Syracuse	10.0 10.0
Rush Yards Per Carry (176 ranked)	Travon McMillian Jerod Evans	41 157	7 17	6.15 3.05	Teriyon Gipson, New Mexico	12.15	Lamar Jackson, Louisville	9.94
Rushing TDs (13 ranked)					Kalen Ballage, Arizona St.	8	Lamar Jackson, Louisville	6
Rushing Yards (199 ranked)	Travon McMillian	59	8	166	Donnel Pumphrey, San Diego St.	379	Lamar Jackson, Louisville	318
Rushing Yards Per Game (197 ranked)	Travon McMillian	62	8	83.0	Donnel Pumphrey, San Diego St.	189.5	Lamar Jackson, Louisville	159.0
Sacks (112 ranked)	Ken Ekanem	19	4	1.25	Peter Kalambayi, Stanford	2.50	Demarcus Walker, Florida St.	2.25
Scoring (171 ranked)	Joey Slye Bucky Hodges	139 171	19 20	8.0 6.0	Kalen Ballage, Arizona St.	28.0	Lamar Jackson, Louisville	18.0
Solo Tackles (98 ranked)	Andrew Motuapuaka Chuck Clark	57 98	6 10	5.5 5.0	Kevin Davis, Colorado St.	10.0	Joe Giles-Harris, Duke	7.0
Tackles For Loss (58 ranked)					Carroll Phillips, Illinois Connor Strachan, Boston College	3.3 3.3	Connor Strachan, Boston College	3.3
Total Interceptions (25 ranked)	Greg Stroman Terrell Edmunds Mook Reynolds	4 25 25	1 2 2	2 1 1	Malik Hooker, Ohio St. Kai Nacua, BYU Mike Tyson, Cincinnati	3 3 3	Greg Stroman, Virginia Tech	2
Total Offense (199 ranked)	Jerod Evans Travon McMillian	49 188	6 21	249.5 83.0	Patrick Mahomes, Texas Tech	562.0	Lamar Jackson, Louisville	507.5
Total Tackles (118 ranked)	Andrew Motuapuaka Chuck Clark	18 118	2 14	11.0 7.5	Rodney Butler, New Mexico St.	19.5	Micah Kiser, Virginia	11.5
Yards per Pass Attempt (118 ranked)	Jerod Evans	64	6	7.25	Chase Litton, Marshall	19.31	Lamar Jackson, Louisville	11.24
Yards per Reception (199 ranked)				1	Cody Thompson, Toledo	37.00	Stephen Louis, North Carolina St.	36.50

#HARD SMART TOUGH / 51

MEDIA SCHEDULE

Monday 29	Tuesday 30	Wednesday 31	Thursday 1	Saturday 3	Sunday 4
Media Luncheon 11:30-1 p.m.	Media Interviews Approximately 6 p.m.	ACC Teleconference 11:50 a.m.	No availability	GAME DAY 3:30 p.m. ET	No availability
Coach Fuente along with selected players	Selected individuals	Coach Fuente	Friday 2 No availability	Postgame Coaches Fuente, Foster & select players	

VIRGINIA TECH MEDIA INFORMATION

MONDAY - MEDIA LUNCHEON

Mondays, media members are invited to the Veatch Family Lounge, which is located on the second floor of the Jamerson Athletic Center, to take part in a joint press conference with Coach Justin Fuente and selected players in the football player's lounge. A light lunch is served at 11:30 a.m. with interviews beginning at 12 p.m., with Coach Fuente starting at the podium. The players and coaches who come to Monday's media luncheon will not be available post-practice on Tuesday.

A video feed of the press conference is available for free, both live and archived, on hokiesportscom. Media may watch this feed outside of the Veatch Family Lounge, but can not ask questions.

Media may ONLY park in the softball/track lot without a visitor's pass. Tickets will be the responsibility of the offender.

TUESDAY - MEDIA INTERVIEWS

Tuesdays, selected individuals will be available post practice. These interviews will take place outside the Veatch Family Lounge at approximately 6 p.m.

Media members are asked to wait in the basketball work area located in Cassell Coliseum until a member of the Strategic Communications staff brings the media members to the lounge area.

Media coming for campus for post-practice interviews do not need a visitor's parking pass (after 5 p.m.). If members plan to come on campus during normal business hours (8 a.m. to 5 p.m.), they must stop at the Visitor's Center and get a parking pass Tickets will be the responsibility of the offender.

WEDNESDAY - ACC TELECONFERENCE

The ACC football coaches will be featured on a weekly teleconference, beginning Wednesday, Aug. 31 and continuing each Wednesday until Nov. 22. Each coach will be available for 10 minutes, with Coach Justin Fuente scheduled to start at 11:50 a.m.

Members of the media can secure the number by contacting the ACC office at (336) 851-6062.

ACC VIDEO CLIP SERVICE

ACC Advanced Media will utilize the ACC Video Clip Service (AVCS) to provide football highlights and press conference excerpts to broadcast media across the conference footprint. This service will provide video content to media outlets in a more timely fashion, in an easy to access and download format, at no cost. To register for the AVCS contact Scott McBurney, Assistant Commissioner/ACC Advanced Media, at smcburney@theacc.org or call 336.369.4646.

WWW.HOKIESPORTS.COM

The official web site of Virginia Tech athletics is home to all the football knowledge you need. Schedules, results, rosters, bios, stats, general releases and game notes can be found here and are always up to date. The Gameday section (only available for home games) has live stats, radio and television coverage information and other pertinent information.

HOKIESPORTS.COM/MEDIA

This media-only, password-protected web site is designed to make the media's job easier. Here you will find high-resolution, color head shots of every Tech football player and coach available to download, along with logos and other information.

HOKIESPORTS.COM/MEDIA/CREDENTIALS

Tech's online site to request single-game press box or photo credentials. No email requests please!

WWW.THEACC.COM

Updated standings, results, schedules, stats and notes are on the site each week during the season.

WWW.COLLEGEPRESSBOX.COM

collegepressbox.com is the official media web site for ACC football. Access and download weekly game notes, quotes, stats, media guides and more for the conference and each of its 12 member schools. Login information will be distributed to accredited media or you can apply for a password by sending an e-mail to password@collegepressbox.com.

VIRGINIA TECH FOOTBALL

WHO TO CONTACT

STRATEGIC COMMUNICATIONS OFFICE

21 Beamer Way Room 460, Jamerson Athletic Center Blacksburg, Va. 24061 Office: (540) 231-6726 • Fax: (540) 231-6984

Virginia Tech Football Contacts

Requests for Coaches, Players Associate AD, Strategic Communications Pete Moris 540.231.9965 | morisvt@vt.edu

Requests for Credentials Associate Dir., Strategic Communications Marc Mullen 540.231.1894 | marcm@vt.edu

Assistant Dir., Strategic Communications Peter Long 540.231.3387 | lpeter@vt.edu

Requests for Photographs Director, Photography and Design Dave Knachel 540.231.1838 | dknachel@vt.edu

Requests for Virginia Tech Radio Assistant Director of Broadcast Services Andrew Allegretta 540.961.7604 ext. 5 | andrew.allegretta@img.com

VIRGINIA TECH Football On Social Media

FACEBOOK facebook.com/hokiesports



TWITTER @VT_Football

INSTAGRAM vthokiefootball

> SNAPCHAT HokieSports

4