


I think we have been a good member for the BIG EAST, but the conference has been a great avenue for us to reach our potential."

— Frank Beamer

# The BIG EAST Means...

### **Bowl Games**

- The BIG EAST has always assured itself of prestigious bowl invitations. The league champion will attend the Tostitos Fiesta, FedEx Orange, Nokia Sugar or Rose Bowls as part of its membership in the Bowl Championship Series. The Hokies have represented the league in two of the aforementioned bowls the Nokia Sugar Bowl (twice) and the FedEx Orange Bowl.
- The BIG EAST and the Toyota Gator Bowl have a multi-year pact, which allows the Gator Bowl to select a BIG EAST bowl-eligible team after the league's representative in the Bowl Championship Series has been determined. The BIG EAST has sent a team to the Gator Bowl for six of the past seven seasons. Since joining the league, Tech has represented the BIG EAST in three Gator Bowls, including a 41-20 victory over Clemson in last season's game.
- The Insight.com Bowl is entering its third year as a partner with the BIG EAST. The Phoenix, Ariz.-based game will select a third league team.
- The conference also has an agreement with the Music City Bowl. The agreement allows the Nashville, Tenn.-based bowl to choose a fourth league squad. Tech appeared in the inaugural Music City Bowl in 1998, defeating Alabama, 38-7.
- The BIG EAST is in the final season of a two-year deal to send a team to the Jeep San Francisco Bowl, to be played at Pacific Bell Park in San Francisco. This is the bowl's first season in California after moving from Honolulu.
- Tech holds the longest active bowl string in the BIG EAST. The Hokies have been to eight straight bowls.





### Exposure

- The league established its own regional television package in 1991 before a game was played. The BIG EAST Television Network immediately was the largest regional college football network in the country.
- Beginning in 2001, the BIG EAST will begin new multi-year contracts with ABC and ESPN. Prior to the current deal, the BIG EAST enjoyed a five-year deal with CBS and ESPN.
- For the sixth straight season, ESPN Regional Television of Charlotte, N.C., will own telecasting rights for all telecasts not assigned to ABC or ESPN. ERT will produce and distribute additional games for a Game of the Week syndication, local markets and pay-per-view.
- Once again this season, BIG EAST
  Conference football will be viewed in over
  33 cities, including the major television
  markets of New York, Philadelphia, Boston,
  Washington, D.C., Tampa, Miami,
  Pittsburgh, Baltimore and Indianapolis.

## A Shot at the National Title

- The BIG EAST has been a charter member in each of the major bowl agreements, designed to help determine a national champion. It began with the Bowl Coalition in 1992 followed by The Bowl Alliance in 1995. The Bowl Championship Series began in 1998 and will continue this season.
- The Hokies have been to a bowl every year since the BIG EAST started round-robin play. A league team has played for a claim of the national championship six times, including Virginia Tech following the 1999 season.



The BIG EAST Conference

Six times in the first 10 years of BIG EAST football, a league team has gone into its bowl game playing for a claim to the national championship. The conference is aiming to maintain that level of excellence as it begins its second decade in 2001.

Last season, it was the University of Miami contending for the national crown. The Hurricanes completed an 11-1 season with a victory over Florida in the Nokia Sugar Bowl. UM finished No. 2 in the AP and USA Today/ESPN polls.

In 1991, the first season of BIG EAST football, Miami captured a national championship. Two years ago, Virginia Tech was competing in the national title game. In between, the league maintained its status as a national force, both on and off the field.

The BIG EAST Conference hit the ground running in 1991, gaining instant notice and credibility with its level of excellence on the field and its television and bowl relationships. Commissioner Michael Tranghese has spearheaded

the development of BIG EAST football since its start. The BIG EAST has been a charter member of each of the major bowl agreements with conferences, beginning with The Bowl Coalition in 1992 followed by The Bowl Alliance in '95. The Bowl Championship Series began in '98 and will continue this season.

Television prominence has been a constant in the BIG EAST. For football, the league established its own regional television package in 1991, before it had played a game. The BIG EAST Television Network immediately was the largest regional college football network in the country.

This year the BIG EAST begins new broadcast deals with ABC and ESPN that run through the 2007 season. ABC will telecast five games per year. ESPN and ESPN2 will carry at least 10 games each season. Together, the agreements will mean a BIG EAST telecast most weeks of the season.

For the sixth straight year, **ESPN** Regional Television owns broadcasting rights for all telecasts not assigned to

ABC or ESPN. ERT will produce and distribute additional games for a BIG EAST Game of the Week through syndication, local markets and payper-view.

The BIG EAST has always assured itself of prestigious bowl invitations. The league champion will attend the Tostitos Fiesta, FedEx Orange, Nokia Sugar or Rose Bowl as part of its membership in the **Bowl Championship** Series.

The BIG EAST and the Toyota Gator Bowl have a multi-year pact, which allows the Gator Bowl to select a BIG EAST bowl-eligible team after the league's representative in the **Bowl Championship** Series has been determined.

The Insight.com Bowl is in its fourth year as a partner with the BIG EAST. That Phoenix-based bowl will have the third selection.

The conference also has an agreement with the Music City Bowl. The agreement allows the bowl, which is played in Nashville, to choose a fourth league

In 2001, the BIG EAST has a deal to send a team to the San Francisco Jeep Bowl, which will be played at Pacific Bell Park.

BIG EAST teams have enjoyed plenty of success in recent years. League squads have played in 16 bowl games on or after New Year's Day. Virginia Tech is on an eight-year bowl streak, the longest active string in the conference. Miami won national titles in 1983, '87, '89 and '91. The Hurricanes played on New Year's Day every year from 1984 to '95



End Jim Davis puts the pressure on at BC.

before returning to that echelon the last two seasons. Syracuse has been to the postseason in 11 of the last 14 years. West Virginia has gone to bowl games in six of the past eight seasons and Boston College has gone "bowling" five times in the past nine years, including the last two.

Some of the same elements that were in place when The BIG EAST Conference was born in 1979 are present in BIG EAST football. The football members are a group of schools that, for the most part, were traditional rivals, but were never a formal league. They are: Boston College, University of Miami, University of Pittsburgh, Rutgers University, Temple University, Syracuse University, Virginia Tech and West Virginia University.



Tech receiver Ernest Wilford battles for yardage against Pittsburgh.



## Michael A. Tranghese

**BIG EAST Conference Commissioner** 

In the BIG EAST, Mike Tranghese has seen it all. He was the league's first employee in 1979. More importantly, however, he has made it all grow.

Now, in his 12th year as Commissioner, The BIG EAST Conference continues to expand and flourish under his direction.

Tranghese has led the BIG EAST through multiple membership expansions, a marked increase in championships, the formation of BIG EAST football and numerous television negotiations. All of this has been accomplished in the face of the ever-changing NCAA national landscape.

Tranghese also has been an active leader nationally since becoming Commissioner on June 21, 1990. In 2000-01, he concluded his five-year term on the NCAA Men's Basketball Committee by serving as chair. Tranghese also has served as chair of the NCAA Men's Basketball Subcommittee on Television. He was on the NCAA's negotiating team that secured a record \$6 billion contract from CBS for broadcast rights to the men's basketball championship.

In addition, Tranghese has served as chair of the Division I-A Commissioners and the Collegiate Commissioners Association.

Always pledging to be proactive, Tranghese laid the groundwork and put together The BIG EAST Football Conference when his

Commissioner's seat barely had a chance to get warm. In response to the beginning of significant conference realignment nationally, he coordinated an expansion, which included the University of Miami becoming a full league member in 1991-92 and being a key addition to the unique football group. The BIG EAST is a charter member of the Bowl Championship Series, the group of major conferences and bowls that helps produce a national championship game and the best possible bowl matchups.

After establishing the BIG EAST football group, Tranghese guided the league through a critical stage that many observers felt could have resulted in a permanent split among its members. In March, 1994, the conference added football members Rutgers University and West Virginia University as its 11th and 12th full-time members and maintained its structure.

Just four months later, the University of Notre Dame, clearly the nation's premier men's basketball independent, joined the BIG EAST. Rutgers, West Virginia and Notre Dame began BIG EAST competition in the 1995-96 academic year.

In 1999, football member Virginia Tech was admitted to the league as the 14th full member. It began competing in the BIG EAST in all sports in 2000-01.

The league's athletic directors unanimously appointed Tranghese in 1990 after his 11 years of service, the last nine as associate commissioner. As Commissioner, he has led the BIG EAST while adhering to the principles which have marked the conference's explosive rise to prominence promoting and cultivating intercollegiate athletic programs in an environment of integrity and the pursuit of excellence at the highest possible level.

Tranghese's career in college athletics began at American International College in his hometown of Springfield, Mass.

He was the sports information director at Providence College where he publicized the immensely successful Friar teams of the seventies under Dave Gavitt. As the media focus on Eastern college basketball

and the growth of sports events on television increased. Gavitt and Tranghese were ready to take advantage. Gavitt became the BIG EAST's first Commissioner in 1979 and served until 1990 when Tranghese took the helm.

Under Tranghese, the BIG EAST championship slate has expanded from seven men's championships in 1979 to 20 men's and women's events in 1993. The recent addition of women's lacrosse increases the number of sports to 21.

His negotiating expertise also has resulted in a longterm partnership with Madison Square Garden, host of the BIG EAST Men's Basketball Championship since 1983. The league and the Garden have agreed to be partners through 2011.

Today, Tranghese is an acknowledged leader in the area of television, including negotiation and technical production. The BIG EAST has been a long-time partner with CBS Sports and ESPN and has enjoyed multi-year agreements with both entities in basketball and football. Tranghese has negotiated a new television package for football with ABC. That contract will commence in 2001.

Additionally, Tranghese was the force behind The BIG **EAST Television Network** which, for 10 years, was a benchmark for regional network television. In 1995, the league awarded ESPN, Inc. exclusive rights to all of its basketball and football games not broadcast on a national network.

Tranghese is a 1965 graduate of St. Michael's College in Winooski, Vt. He is married to Susan Huntemann.



#### **The BIG EAST Conference**

222 Richmond Street, Suite 110 Providence, RI 02903 www.bigeast.org

(401) 453-0660 - Communications

(401) 272-9108 - Switchboard

(401) 751-8540 - Fax

#### **BIG EAST Staff**







**Donna DeMarco** 



Tom Odjakjian



John Paquette



Stan Wilcox



Tammy Donovan



**Rob Carolla** 

Commissioner	Michael Tranghese
Senior Associate Commissioner	Thomas McElroy
Associate Commissioner for Sport Administration	on Donna DeMarco
Associate Commissioner	Tom Odjakjian
Associate Commissioner for Communications .	John Paquette
Associate Commissioner	Stan Wilcox
Assistant Commissioner for Finances	Susan Eaton
Assistant Commissioner for Sport Administration	n James Siedliski
Assistant Commissioner for Compliance	Jerome Rodgers
Assistant Commissioner/Women's Basketball Office	ciating Barbara Jacobs
Director of Communications	Tammy Donovan

Director of Communications	Rob Carolla
Assistant Director of Sport Administration	Gina Bonante
Coordinator of Men's Basketball Officiating	Art Hyland
Coordinator of Football Officiating	John Soffey
Assistant to the Commissioner	Lisa Zanecchia
Administrative Assistant for Administration	Lois DeBlois
Administrative Assistant for Compliance	Wanda Factor
Administrative Assistant for Basketball & Football	Alison Gulubicki
Receptionist	Kathy Kirkpatrick
Communications Assistant	Melanie Burkett
Communications Assistant	Joshua Waldman

## **BIG EAST Team Directory**



Athletic Director: Gene DeFilippo Football Coach: Tom O'Brien

Associate AD, Media Relations: Mike Enright

E-mail Address: m.enright@bc.edu Assistant AD, Media Relations: Dick Kelley

SID Phone: (617) 552-3004 SID Fax: (617) 552-4903

School Website: www.bceagles.com



Athletic Director: Paul Dee Football Coach: Larry Coker SID Football Contact: Doug Walker E-mail Address: dwalker@miami.edu Assistant SIDs: Kiersten Coleman, Sam

Henderson, Joe Hornstein SID Phone: (305) 284-3244 SID Fax: (305) 284-2807

School Website: www.hurricanesports.com



Athletic Director: Steve Pederson Football Coach: Walt Harris

Sports Information Director: E.J. Borghetti E-mail Address: eborghetti@athletics.pitt.edu Assistant SIDs: Melissa Androutsos, Burt Lauten

SID Phone: (412) 648-8240 SID Fax: (412) 648-8248

School Website: www.pittsburghpanthers.com



Athletic Director: Robert E. Mulcahy, III Football Coach: Greg Schiano

Assistant AD, Media Relations: John Wooding E-mail Address: jwooding@rci.rutgers.edu Associate SIDs: John Beisser, Heather Brocious

SID Phone: (732) 445-4200 SID Fax: (732) 445-3063

School Website: www.scarletknights.com



Athletic Director: Jake Crouthamel Football Coach: Paul Pasqualoni

Director of Athletic Communications: Sue Edson

E-mail Address: sedson@syr.edu Associate SID: Pete Moore SID Phone: (315) 443-2608 SID Fax: (315) 443-2076

School Website: www.suathletics.com



Athletic Director: Dave O'Brien Football Coach: Bobby Wallace

Sports Information Director: Kevin Lorincz Assistant SIDs: Merv Jones, Chet Zukowski E-mail Address: lorinczk@temple.edu

SID Phone: (215) 204-1608 SID Fax: (215) 204-7499

School Website: www.owlsports.com



Athletic Director: Jim Weaver Football Coach: Frank Beamer

Sports Information Director: Dave Smith

E-mail Address: vtsid@vt.edu Assistant SID: Bryan Johnston SID Phone: (540) 231-6726 SID Fax: (540) 231-6984

School Website: www.hokiesports.com



Athletic Director: Ed Pastilong Football Coach: Rich Rodriguez Sports Information Director: Shelly Poe E-mail Address: spoe@wvu.edu Associate SID: Bryan Messerly

SID Phone: (304) 293-2821 SID Fax: (304) 293-4105

School Website: www.msnsportsnet.com

## **Conference Bowl Ties**

### **BIG EAST Champ** Wins BCS Slot



The BIG EAST champion will participate in one of the BCA bowls (Orange, Sugar, Rose or Fiesta).



#### **Rose Bowl**

**National Championship** 

John M. Dorger, CEO Pasadena Tournament of Roses Assoc. 391 South Orange Grove Boulevard Pasadena, California 91184 mdorger@rosemail.org Alternate Contact: Kevin Ash Rose Bowl Game Director 626/449-4100 FAX: 626/449-9786

Facility: Rose Bowl (90,000)

Sponsor: AT&T

#### FedEx Orange Bowl

Keith R. Tribble, Executive Director Orange Bowl Committee 601 Brickell Key Drive, Suite 206 Miami Florida 33131 ktribble@orangebowl.org dmobley@orangebowl.org http://www.orangebowl.org 305/371-4600 FAX: 305/371-8565 Pro Player Stadium (75,172) Sponsor: Federal Express

#### Nokia Sugar Bowl

Paul J. Hoolahan, Executive Director The Sugar Bowl Committee 1500 Sugar Bowl Drive New Orleans, Louisiana 70112 paulh@sugarbowl.gs.net http://www.nokiasugarbowl.com 504/525-8573 FAX: 504/525-4867 Louisiana Superdome (72.000) Sponsor: Nokia Mobile Telephones

#### **Tostitos Fiesta Bowl**

John Junker, President/CEO Arizona Sports Foundation 120 South Ash Avenue Tempe, Arizona 85281 jjunker@fiestabowl.org 480/350-0900 FAX: 480/350-0916 Facility: Sun Devil Stadium (73,185) Title Sponsor: Frito Lay

The BIG EAST also has agreements with these bowls:

#### **Insight.com Bowl**

John Junker, Executive Director Insight.com Bowl 120 South Ash Avenue Phoenix, Arizona 85281 ijunker@fiestabowl.org 480/350-0900 FAX: 480/350-0916 Facility: Bank One Ballpark (43,463) Title Sponsor: Insight Enterprises

#### San Francisco Bowl

Frederick W. Rohlfing III. Exec. Dir. Aloha Sports, Inc. 745 Fort Street, Suite 333 Honolulu, Hawaii 96813 808/545-7171 FAX: 808/947-1492 Facility: Pacific Bell Park (38,000)

**Music City** Bowl



Scott Ramsey, Executive Director 211 Commerce Street, Suite 100 Nashville, Tennessee 37201 sramsey@nashvillesports.com www.musiccitybowl.com sramsey@nashvillesports.com 615/743-3130 FAX: 615/244-3540 Facility: Adelphia Coliseum (67,000)



#### **Toyota Gator Bowl**

Richard M. Catlett, President Toyota Motor Sales/Southeast Toyota One Gator Bowl Boulevard Jacksonville, Florida 32202 rcatman@gatorbowl.com 904/798-1700 FAX: 904/632-2080 Facility: Alltel Stadium (76,945) Title Sponsor: Toyota Motor Sales of America

#### **Division I-A Football Bowl Games for 2001**

Date	Bowl Game	Matchup	Site	TV	Time*	Web Site	Venue
Dec. 18	New Orleans Bowl	Sun Belt vs. Mtn. West	New Orleans, La.	ESPN2	8 p.m.	neworleansbowl.org	Louisiana Superdome
Dec. 19	GMAC Bowl	Mid-American vs. Conf. USA	Mobile, Ala.	ESPN2	8 p.m.	gmacbowl.com	Ladd Peebles Stadium
Dec. 20	Las Vegas Bowl	Mountain West vs. At-Large	Las Vegas, Nev.	ESPN2	8 p.m.	lvbowl.com	Sam Boyd Stadium
Dec. 27	Seattle Bowl	ACC vs. Pac-10	Seattle, Wash.	ESPN2	5 p.m.	TBD	Safeco Field
Dec. 27	MainStay Independence Bowl	Big 12 vs. SEC	Shreveport, La.	ESPN	8 p.m.	independencebowl.org	Independence Bowl
Dec. 28	Music City Bowl	BIG EAST vs. SEC	Nashville, Tenn.	ESPN	5 p.m.	musiccitybowl.com	Adelphia Coliseum
Dec. 28	Culligan Holiday Bowl	Pac-10 vs. Big 12	San Diego, Calif.	ESPN	8:30 p.m.	holidaybowl.com	Qualcomm Stadium
Dec. 28	Galleryfurniture.com Bowl	Big 12 vs. Conf. USA	Houston, Texas	ESPN	12:30 p.m.	galleryfurniturebowl.com	Reliant Astrodome
Dec. 29	Motor City Bowl	Mid-American vs. Conf. USA	Detroit, Mich.	ESPN	Noon	motorcitybowl.com	USA Pontiac Silverdome
Dec. 29	Sylvania Alamo Bowl	Big 12 vs. Big Ten	San Antonio, Texas	ESPN	3:30 p.m.	alamobowl.com	Alamodome
Dec. 29	Insight.com Bowl	BIG EAST vs. Big 12	Phoenix, Ariz.	ESPN2	5:30 p.m.	tostitosfiestabowl.com	Bank One Ballpark
Dec. 30/25	San Francisco Bowl	BIG EAST vs. Pac-10	San Francisco, Calif.	ABC or ESPN	5 p.m.	TBD	Pacific Bell Park
Dec. 31	Crucial.com Humanitarian Bowl	WAC vs. At-Large	Boise, Idaho	ESPN	12:30 p.m.	humanitarianbowl.org	Bronco Stadium
Dec. 31	Wells Fargo Sun Bowl	Big Ten vs. Pac-10	El Paso, Texas	CBS	2 p.m.	sunbowl.org	Sun Bowl
Dec. 31	AXA/Equitable Liberty Bowl	Mtn.West vs. Conf. USA	Memphis, Tenn.	ESPN	4 p.m.	libertybowl.org	Liberty Bowl
Dec. 31	Chick-Fil-A Peach Bowl	ACC vs. SEC	Atlanta, Ga.	ESPN	7:30 p.m.	peachbowl.com	Georgia Dome
Dec. 31	Silicon Valley Classic	WAC vs. At-Large	San Jose, Calif.	TBD	TBD	bowlbythebay.com	Spartan Stadium
Jan. 1	Southwestern Bell Cotton Bowl	Big 12 vs. SEC	Dallas, Texas	FOX	11 a.m.	cottonbowl.org	Cotton Bowl
Jan. 1	Outback Bowl	Big Ten vs. SEC	Tampa, Fla.	ESPN	11 a.m.	outbackbowl.com	Raymond James Stad.
Jan. 1	Toyota Gator Bowl	BIG EAST vs. ACC	Jacksonville, Fla.	NBC	12:30 p.m.	gatorbowl.com	Alltel Stadium
Jan. 1	Capital One Florida Citrus Bowl	Big Ten vs.SEC	Orlando, Fla.	ABC	1 p.m.	fcsports.com	Citrus Bowl
Jan. 1	Tostitos Fiesta Bowl	BCS Selections	Tempe, Ariz.	ABC	5 p.m.	tostitosfiestabowl.com	Sun Devil Stadium
Jan. 1	Nokia Sugar Bowl	BCS Selections	New Orleans, La.	ABC	8:30 p.m.	nokiasugarbowl.org	Louisiana Superdome
Jan. 2	FedEx Orange Bowl	BCS Selections	Miami, Fla.	ABC	8 p.m.	orangebowl.org	Pro Player Stadium
Jan. 3	Rose Bowl	BCS #1 vs. BCS #2	Pasadena, Calif.	ABC	8 p.m.	tournamentofroses.com	Rose Bowl

<sup>\* -</sup> All times Eastern and subject to change Schedule as of June 2001

## **BIG EAST Honors**

### **2000 BIG EAST** Football Awards

**BIG EAST Offensive Players of the Year** LEE SUGGS, VIRGINIA TECH ANTONIO BRYANT, PITTSBURGH SANTANA MOSS, MIAMI

> **BIG EAST Defensive Player of the Year** DAN MORGAN, MIAMI

**BIG EAST Special Teams Player of the Year** SANTANA MOSS, MIAMI

> **BIG EAST Rookie of the Year** GRANT WILEY, WEST VIRGINIA

**BIG EAST Coach of the Year** BUTCH DAVIS, MIAMI

#### Final 2000 Standings

	Confe	rence	Ove	erall
School	Rec.	Pct.	Rec.	Pct.
Miami	7-0	1.000	10-1	.909
Virginia Tech	6-1	.857	10-1	.909
Pittsburgh	4-3	.571	7-4	.636
Syracuse	4-3	.571	6-5	.545
Boston College	3-4	.429	6-5	.545
West Virginia	3-4	.429	6-5	.545
Temple	1-6	.143	4-7	.364
Rutgers	0-7	.000	3-8	.273

#### 2000 All-BIG EAST TEAMS

#### **First Team Offense**

Pos.	Player	School						
WR	Santana Moss	Miami						
WR	Antonio Bryant	Pittsburgh						
OT	Dave Kadela	Virginia Tech						
OG	Joaquin Gonzalez	Miami						
С	Jeff McCurley	Pittsburgh						
OG	Paul Zukauskas	Boston College						
OT	Bryant McKinnie	Miami						
TE	Jeremy Shockey	Miami						
QB	Ken Dorsey	Miami						
RB	Lee Suggs**	Virginia Tech						
RB	William Green	Boston College						
PK	Mike Sutphin	Boston College						
KR/PR	Santana Moss	Miami						
** - unanimous selection								

#### **Second Team Offense**

Pos.	Player	School
WR	Khori Ivy	West Virginia
OT	Matt Lehr	Virginia Tech
OG	Paul LaQuerre	Boston College
С	Dan Koppen	Boston College
OG	Rich Mazza	Rutgers
OT	Michael Cook	Boston College
TE	Browning Wynn	Virginia Tech
TE	Robert Ellis	Boston College
QB	Michael Vick	Virginia Tech
RB	James Jackson	Miami
RB	Avon Cobourne	West Virginia
PK	Carter Warley	Virginia Tech
KR/PR	André Davis	Virginia Tech

#### First Team Defense

Pos.	Player	School
DL	Damione Lewis**	Miami
DL	Dwight Freeney**	Syracuse
DL	David Pugh	Virginia Tech
DL	Bryan Knight	Pittsburgh
LB	Dan Morgan**	Miami
LB	Morlon Greenwood	Syracuse
LB	Clifton Smith	Syracuse
LB	Ben Taylor	Virginia Tech
CB	Will Allen	Syracuse
CB	Mike Rumph	Miami
S	Edward Reed	Miami
S	Al Blades	Miami
Р	Freddie Capshaw	Miami
** - una	nimous selection	

#### **Second Team Defense**

Pos.	Player	School
DL	Duke Pettijohn	Syracuse
DL	Russell Newman	Temple
DL	Chad Beasley	Virginia Tech
DL	Eric Downing	Syracuse
DL	Rickie Simpkins	Syracuse
LB	Gerald Hayes	Pittsburgh
LB	LeVar Talley	Temple
LB	Wesley Robertson	Rutgers
CB	Leonard Myers	Miami
CB	Ronyell Whitaker	Virginia Tech
S	Ramon Walker	Pittsburgh
S	Cory Bird	Virginia Tech
Р	Mark Fazzolari	West Virginia

Ties in the voting created additional positions for Offensive Player of the Year, linebacker (first team), defensive line (second team) and tight end (second team).



## **All-BIG EAST Honors**

1991 — First Team: Eugene Chung, ot;

Second Team: William Boatwright, og; Tyronne Drakeford, cb; Bo Campbell, return specialist.

1992 — First Team: Tyronne Drakeford, cb; Second Team: Jim Pyne, c.

1993 — First Team: Jim Pyne, c; Tyronne Drakeford, cb; Second Team: Antonio Freeman, wr; John Burke, te;

1994 — First Team: Ken Brown, lb; Torrian Gray, s; Ryan Williams, pk; Second Team: Antonio Freeman, wr & return specialist; Cornell Brown, dl; Antonio Banks, db; William Yarborough, db.

First Team: Cornell Brown, dl; J.C. Price, dl; George DelRicco, lb; William Yarborough, db; Chris Malone, og; Second Team: Jim Druckenmiller, qb; Dwayne Thomas, rb; Jay Hagood, ol; Billy Conaty, c; Brandon Semones, lb; Torrian Gray, s.

> Defensive Player of the Year: Cornell Brown Coach of the Year: Frank Beamer

First Team: Jim Druckenmiller, qb; Billy Conaty, c; Bryan Jennings, te; Ken Oxendine, rb; Cornell Brown, dl; Shayne Graham, pk; Second Team: Jay Hagood, ol; T.J. Washington, ol;

Myron Newsome, lb; Brandon Semones, lb; Torrian Gray, s;

Antonio Banks, cb.

Co-Offensive Player of the Year: Jim Druckenmiller Coach of the Year: Frank Beamer

1997 — First Team: Gennaro DiNapoli, ol; Todd Washington, ol; Kerwin Hairston, dl; Pierson Prioleau, S; Shayne Graham, pk; Jimmy Kibble, p.

Second Team: Ken Oxendine, rb; John Engelberger, dl; Steve Tate, lb.

1998 — First Team: Shayne Graham, pk; Corey Moore, dl; Loren Johnson, cb; Pierson Prioleau, s; Jimmy Kibble, p; Second Team: Dwight Vick, ol; Derek Smith, ol; John Engelberger, dl; Nathaniel Williams, dl; Jamel Smith, lb; Keion Carpenter, s.

Defensive Player of the Year: Corey Moore.

First Team: Michael Vick, qb; Shyrone Stith, rb; Shayne Graham, pk; Ricky Hall, pr/kr; Corey Moore, dl; John Engelberger, di Anthony Midget, cb; Jimmy Kibble, p; Second Team: André Davis, wr; Keith Short, c; Matt Lehr, og; Dave Kadela, ot; Michael Hawkes, lb; Jamel Smith, lb; Ike Charlton, cb.

Offensive Player of the Year: Michael Vick Defensive Player of the Year: Corey Moore Special Teams Player of the Year: Shayne Graham

Rookie of the Year: Michael Vick Coach of the Year: Frank Beamer


First Team: Dave Kadela, ot; Lee Suggs, rb; David Pugh, dl; Ben Taylor, Ib;

> Second Team: Matt Lehr, og; Browning Wynn, te; Michael Vick, qb; Carter Warley, pk; André Davis, kr/pr; Chad Beasley, dl: Ronyell Whitaker, cb; Cory Bird, s.

Co-Offensive Player of the Year: Lee Suggs

## 2000 BIG EAST Statistics

Ronyell Whitaker (right) and André Davis (not pictured) helped the **Hokies lead Division I-A** teams in punt returns.



		100	C 4	-	NII.		-	W	-		
RUSHING	Tea	m	CI		G	Δ	\tt	Yds	Avg	TD	Yds/G
SUGGS, Lee	٧	T/	SO		11	22	22	1207	5.4	27	109.7
GREEN, William	В	C	SO		11	18	37	1164	6.2	14	105.8
COBOURNE, Avon	WV	'U	SO		9	19	97	893	4.5	6	99.2
BARLOW, Kevan	U	ΙP	SR		11	19	97	1053	5.3	8	95.7
SHARPS, Tanardo	Т	U	SO		11	20	01	1038	5.2	10	94.4
BROWN, Dee	S	U	SR		11	17	72	1031	6.0	9	93.7
JACKSON, James	U	M	SR		11	20	01	1006	5.0	11	91.5
MUNGRO, James	S	U	JR		10	11	15	797	6.9	7	79.7
WASHINGTON, Cedric	В	C	SR		10	15	52	676	4.4	5	67.6
VICK, Michael	٧	T/T	so		10	10	04	617	5.9	8	61.7
PASSING AVG/GAME	Team	CI	G	Att	Cn	np	Int	Pct.	Yds	TD	Avg/G
DORSEY, Ken	UM	SO	11	322	1	88	5	58.4	2737	25	248.8
McMAHON, Mike	RU	SR	10	340	1	69	17	49.7	2157	' 18	215.7
TURMAN, John	UP	SR	11	233	1:	28	7	54.9	2135	18	194.1
HASSELBECK, Tim	BC	SR	10	229	1:	24	9	54.1	1810		181.0
LEWIS, Brad	WVU	JR	10	223	1	08	7	48.4	1501		150.1
SCOTT, Devin	TÜ	JR	11	216	1	36	7	63.0	1456		132.4
NUNES, Troy	SU	SO	11	154		94	14	61.0	1366		124.2
VICK, Michael	VT	SO	10	161		87	6	54.0	1234		123.4
TOTAL OFFENSE	Tea	m	CI		G	Rus	sh	Pass	Plays	Total	Yds/G
DORSEY, Ken		M	SO.		11		23	2737	•	2714	246.7
McMAHON, Mike	_	U	SR		10		43	2157		2400	240.0
HASSELBECK, Tim		C	SR		10		41	1810		1951	195.1
TURMAN, John		IP	SR		11		18	2135		2117	192.5
VICK, Michael		T	SO		10		17	1234		1851	185.1
LEWIS, Brad	wv		JR		10		26	1501		1475	147.5
NUNES, Troy		iU	SO		11		26	1366		1472	133.8
SCOTT, Devin		Ü	JR		11		-6	1456		1450	131.8
SUGGS, Lee		/ <b>T</b>	SO		11	120		0		1207	109.7
GREEN, William	-	C	SO		11	116		0		1164	105.7
,											
RECEIVING YDS/GAM			CI		G	Re		Yds		Avg/C	Yds/G
BRYANT, Antonio	U	ΙP	SO		10	6	86	1302	11	19.1	130.2
WAYNE, Reggie	U		SR		11		43	755	10	17.6	68.6
MOSS, Santana		M	SR		11		45	748	5	16.6	68.0
BROWN, Antonio	WV	-	JR		11		45	721	1	16.0	65.5
IVY, Khori	WV		SR		11		41	707	5	17.2	64.3
DEWALT, Dedrick		C	JR		11		38	676	8	17.8	61.5
GRIM, Latef		IP	SR		11	3	39	595	2	15.3	54.1
JOHNSON, Emmett	٧	T T	JR		11	3	34	574	3	16.9	52.2
JOHNSON, Errol	R	U	SR		11	4	46	555	5	12.1	50.5
MUCKERSON, Greg	Т	U	JR		10	4	41	487	2	11.9	48.7
ALL-PURPOSE	Team	CI	G	Rı	ısh	R	cv	PR	KR	Yds	Avg/G
BRYANT, Antonio	UP	SO	10		0	13	302	181	0	1483	148.3
MOSS, Santana	UM	SR	11	:	201	7	<b>'</b> 48	655	0	1604	145.8
SHARPS, Tanardo	TU	SO	11	10	038	1	07	0	397	1542	140.2
GREEN, William	BC	SO	11	1	164		78	0	199	1441	131.0
SUGGS, Lee	VT	so	11		207		44	18	45	1314	119.5
THOMAS, Dennis	RU	JR	11		587	2	223	0	447	1257	114.3
BARLOW, Kevan	UP	SR	11	10	053	1	34	0	0	1187	107.9
COBOURNE, Avon	WVU	SO	9		893		63	Ö	0	956	106.2
BROWN, Dee	SU	SR	11		031		90	0	0	1121	101.9
JACKSON, James	UM	SR	11		006		56	0	0	1062	96.5
Manual Co. Property L.											


		4	4		4	. —		
INTERCEPTIONS REED, Edward WALLS, Lenny PILE, Willie ROBINSON, Shawn BRYANT, Richard WHITAKER, Ronyel WHITE, Shahib GREEN, Eric	I	Team UM BC VT UP WVU VT RU		CI JR JR 30 50 JR 50 SR FR	G 11 11 11 11 10 11 9	Int 8 6 6 6 5 5 4 4	Yds 92 29 22 -6 145 <b>76</b> 80 <b>51</b>	TD 2 1 1 0 1 0 0 0
PASS EFFICIENCY DORSEY, Ken TURMAN, John HASSELBECK, Tim NUNES, Troy VICK, Michael SCOTT, Devin	Team UM UP BC SU VT TU	SO SR SR SO SO	G Att 11 322 11 233 10 229 11 154 10 161 11 216	28 128 124 94 87 136	5 7 9 14 6 7	58.4 2 54.9 2 54.1 1 61.0 1 <b>54.0 1</b>	Yds TD 737 25 135 18 810 16 366 8 234 8 456 5	Eff. 152.3 151.4 135.7 134.5 127.4 120.7
PUNT RETURNS DAVIS, André MOSS, Santana WHITAKER, Ronyel BRYANT, Antonio CAMPBELL, Malik CARTY, Sean DEWALT, Dedrick		Team VT UM VT UP SU RU BC	CI JR SR SO SO JR SO JR	<b>G 9</b> 11 <b>11</b> 10 11 11	Ret 18 36 17 16 32 15 23	Yds 396 655 245 181 338 141 206	TD 3 4 0 0 0 0	<b>Avg 22.0</b> 18.2 <b>14.4</b> 11.3 10.6 9.4 9.0
SCORING SUGGS, Lee GREEN, William SIEVERS, Todd JACKSON, James WARLEY, Carter SUTPHIN, Mike BRYANT, Antonio BROWN, Dee MOSS, Santana WAYNE, Reggie	Team VT BC UM VT BC UP SU UM UM	CI SO SO SO SR FR SR SO SR SR	G 11 11 11 11 11 11 10 11 11	TD 28 15 0 13 0 0 11 11 11 10	XPT 0 0 52 0 56 38 0 2 0 0	FG 0 0 11 0 7 12 0 0 0 0 0	Pts 168 90 85 78 77 74 66 68 66 60	Pts/G 15.3 8.2 7.7 7.1 7.0 6.7 6.6 6.2 6.0 5.5
SCORING (TDs) SUGGS, Lee GREEN, William JACKSON, James BRYANT, Antonio BROWN, Dee MOSS, Santana SHARPS, Tanardo WAYNE, Reggie REGO, Cooper DEWALT, Dedrick	Team VT BC UM UP SU UM TU UM WVU BC	CI SO SO SR SO SR SR SO SR SR SO SR SR	G TD 28 11 15 11 13 10 11 11 11 11 11 10 11 10 10 9 11 9	Rush 27 14 11 0 9 2 10 0 9 0	Pass 1 1 2 11 2 5 0 10 8	Ret P 0 0 0 0 0 4 0 0 1	PAT Pts 0 168 0 90 0 78 0 66 1 68 0 66 0 60 0 60 0 54 0 54	Pts/G 15.3 8.2 7.1 6.6 6.2 6.0 5.5 5.5 5.4 4.9
SCORING (KICK) SIEVERS, Todd WARLEY, Carter SUTPHIN, Mike LOTZ, Nick SHAFER, Mike POKLEMBA, Cap OHLIGER, Jon BARONE, Steve SCIORTINO, Sandro		Team UM VT BC UP SU TU WVU RU BC	CI SO FR SR JR SO SO SR JR FR	G 11 11 11 11 11 11 11 9	PATs 52-58 56-57 38-40 29-31 35-37 26-27 27-31 29-31 3-3	FGs 11-17 7-9 12-14 10-15 7-20 9-13 8-14 6-13 0-0	Pts 85 77 74 59 56 53 51 47 3	Pts/G 7.7 7.0 6.7 5.4 5.1 4.8 4.6 4.3 0.3
FIELD GOALS SUTPHIN, Mike SIEVERS, Todd LOTZ, Nick POKLEMBA, Cap OHLIGER, Jon WARLEY, Carter SHAFER, Mike BARONE, Steve		Team BC UM UP TU WVU VT SU RU	CI SR SO JR SO SR FR SO JR	G 11 11 11 11 11 11 11	FG 12 11 10 9 8 7 7	FGA 14 17 15 13 14 9 20 13	Pct. 85.7 64.7 66.7 69.2 57.1 77.8 35.0 46.2	FG/G 1.09 1.00 0.91 0.82 0.73 <b>0.64</b> 0.64 0.55
FIELD GOAL PCT SUTPHIN, Mike WARLEY, Carter POKLEMBA, Cap LOTZ, Nick SIEVERS, Todd OHLIGER, Jon BARONE, Steve SHAFER, Mike	100	Team BC VT TU UP UM WVU RU SU	CI SR FR SO JR SO SR JR SO	G 11 11 11 11 11 11 11	FG 12 7 9 10 11 8 6	FGA 14 9 13 15 17 14 13 20	43 47 42 48 40 50 35 37	Pct. 85.7 77.8 69.2 66.7 64.7 57.1 46.2 35.0

TACKLES (All positions	)									
Player	Team	CI	G	Pos	UA	Α	Total	Avg/G	Sack	
MORGAN, Dan	UM	SR	11	LB	92	46	138	12.5	4.0	
TALLEY, LeVar	TU	SR	11	LB	74	61	135	12.3	4.0	
HAYES, Gerald	UP	SO	10	LB	59	45	104	10.4	3.0	
SUMAN, Taylor	TU	JR	11	LB	58	52	110	10.0	1.0	
SMITH, Clifton	SU	SO	11	LB	61	47	108	9.8	0.0	
TAYLOR, Ben	VT	JR	11	LB	59	44	103	9.4	1.5	
HACKETT, Shawn	WVU	JR	11	DB	63	38	101	9.2	0.0	
GREENWOOD, Morlon	SU	SR	11	LB	54	44	98	8.9	0.0	
SHERROD, Rick	WVU	JR	11	DB	56	40	96	8.7	0.0	
KAYDEN, Kyle	WVU	JR	11	LB	64	30	94	8.5	3.0	
WALLACE, Jamal	TU	JR	11	SAF	65	26	91	8.3	1.0	
WILEY, Grant	WVU	FR	11	LB	55	35	90	8.2	3.0	
ROBERTSON, Wesley	RU	SR	10	LB	54	26	80	8.0	8.0	
BLADES, AI	UM	SR	11	SS	46	41	87	7.9	1.0	
JOHNSON, Ramon	BC	SR	11	DB	59	26	85	7.7	0.0	
WALKER, Keeon	SU	SO	11	SS	58	27	85	7.7	0.0	
SIMPKINS, Rick	SU	SR	9	DT	23	46	69	7.7	1.5	
PURIFOY, Amir	UP	JR	11	LB	48	33	81	7.4	2.0	
REED, Edward	UM	JR	11	SS	56	24	80	7.3	0.0	

TACKLE FOR LOSS	Team	CI	Num	Yards				
KNIGHT, Bryan	UP	JR	26	141				
ROBERTSON, Wesley	RU	SR	18	74				
FREENEY, Dwight	SU	JR	18	115				
NEWMAN, Russell	TU	JR	15	65				
MORGAN, Dan	UM	SR	15	42				
PETTIJOHN, Duke	SU	SR	14	59				
WILEY, Grant	WVU	FR	13	48				
PUGH, David	VT	JR	12	63				
BIRD, Cory	VT	SR	12	48				
SACKS	Team	CI	G	Pos	UA	Α	Yds	Total
FREENEY, Dwight	SU	JR	7	DE	12	2	95	13.0
KNIGHT, Bryan	UP	JR	11	DL	11	1	106	11.5
ROBERTSON, Wesley	RU	SR	10	LB	8	Ö	36	8.0
PETTIJOHN, Duke	SU	SR	10	DE	7	1	49	7.5
GUTHRIE, Sean	BC	JR	11	DE	6	0	35	6.0
DAVIS, James	WVU	SO	11	LB	6	Ō	47	6.0
NEWMAN, Russell	TU	JR	10	DT	5	1	39	5.5
HEGGIE, Torrance	RU	JR	9	DE	4	2	49	5.0
PUGH, David	VT	JR	11	DT	5	Ō	35	5.0
ADIBI, Nathaniel	VT	FR	11	DE	5	Ō	33	5.0

#### Final 2000 BIG EAST Team Rankings

							FIIIG	LU	OO L	
SCORING OFFENS			D XP	21	ΚP	DXP	гс	0-4	Dia	A
				2)			FG	Saf	<b>Pts</b> 469	Avg
Miami Virginia Took	11 11		53 54 <b>51 56</b>		1	0	11	1 0	469 <b>443</b>	42.6 <b>40.3</b>
Virginia Tech	11		<b>51 56</b>			0	<b>7</b> 12	0	347	
Boston College					0	0		-		31.5
West Virginia	11		10 32		0	0	11	1	307	27.9
Syracuse	11		35		2	0	7	0	294	26.7
Pittsburgh	11		34 29		1	0	10	1	267	24.3
Rutgers	11		31 29		0	0	6	0	233	21.2
Temple	11	1 2	28 27		0	0	9	1	224	20.4
000000000000000000000000000000000000000			- VD	•	<b>,</b>	DVD		0.1	D	
SCORING DEFENS			D XP	2)	(P	DXP	FG	Saf	Pts	Avg
Miami	11	_	23 20		0	0	4	0	170	15.5
Pittsburgh	11	-	26 19		1	0	11	0	210	19.1
Syracuse	11		24 19		1	0	15	1	212	19.3
Virginia Tech	11		30		0	0	1	0	249	22.6
Boston College	11		33 32		0	0	10	0	260	23.6
Temple	11		33		0	0	6	1	269	24.5
West Virginia	11		13 41		0	0	8	1	325	29.5
Rutgers	11	1 5	55 51		1	0	4	2	399	36.3
PASS OFFENSE	G	Att	Cmn	Int	ь	ct.	Yds	Aua	TD	Yds/G
	11	339	<b>Cmp</b> 185	11		1.6	2964	<b>Avg</b> 8.7	23	269.5
Pittsburgh Minmi	11	340		5		+.0 3.2	2904		23 26	
Miami	11	340 421	198			3.2 3.9		8.6	26 19	266.0
Rutgers			206	21			2518	6.0		228.9
Boston College	11	307	171	12		5.7	2353	7.7	20	213.9
West Virginia	11	324	151	10		5.6	2282	7.0	11	207.5
Temple	11	323	179	16		5.4	1976	6.1	8	179.6
Syracuse	11	247	137	19		5.5	1881	7.6	10	171.0
Virginia Tech	11	226	116	7	51	1.3	1715	7.6	9	155.9
PASS DEFENSE	G	Att	Cmp	Int	ь	ct.	Yds	Avg	TD	Yds/G
Boston College	11	289	138	16		7.8	1850	6.4	13	168.2
_	11	326	148	7		7.0 5.4	1937	5.9	9	176.1
Syracuse	11	308	169	10		1.9	2162	5.9 7.0	14	176.1
Temple	11	306					2102	7.0	14	
Rutgers Miami	11	428	181 216	8 23		9.2 9.5	2427	7.2 5.7	14	201.2 220.6
	11	354	171	23		3.3	2468	7.0	18	220.6 <b>224.4</b>
Virginia Tech	11	387		13					11	
Pittsburgh	11	367	203			2.5 6.9	2486 2563	6.4 7.0	18	226.0
West Virginia	11	307	209	19	30	5.9	2003	7.0	10	233.0
RUSHING OFFENS	F	G	Att		Yc	le	Avg	-	ГD	Yds/G
Virginia Tech	-	11	570		297		5.2		46	270.5
Syracuse		11	509		228		4.5		<del>40</del> 27	207.3
Boston College		11	461		22	-	4.8		22	201.0
Miami		11	434		214		4.9		22 24	194.8
West Virginia		11	451		154		3.4		20	140.8
Temple		11	416		143		3.5		20 18	130.5
Pittsburgh		11	425		143		3.4		10	129.6
Rutgers		11	346		116		3.4		10	105.5
Nuigers		11	340		110	, 1	3.4		10	100.0
RUSHING DEFENS	Ε	G	Rush		Yard	ls	Avg.	-	ΓD	Yds/G
Virginia Tech		11	374		109		2.9		13	99.3
Pittsburgh		11	417		109	_	2.6		11	99.7
Miami		11	392		124		3.2		11	112.8
Syracuse		11	396		149		3.8		12	135.8
Temple		11	437		150		3.4		20	136.8
West Virginia		11	418		16		3.9		19	146.5
Boston College		11	481		233		4.9		15	212.5
Rutgers		11	574		244		4.9		37	212.3
raigers		- 11	314		24-		7.3		0,	



Newcomers Eric Green (1) and Billy Hardee (25) both saw starting time in the Tech secondary in 2000.

TOTAL OFFENSE		G	Rush	Pas	is F	Plays	Yards	Avg/P	TD	Yds/G
Miami		11	2143	292	26	774	5069	6.5	50	460.8
Virginia Tech		11	2975	171	5	796	4690	5.9	55	426.4
Boston College		11	2211	235	3	768	4564	5.9	42	414.9
Pittsburgh		11	1426	296	64	764	4390	5.7	33	399.1
Syracuse		11	2280	188	31	756	4161	5.5	37	378.3
West Virginia		11	1549	228		775	3831	4.9	31	348.3
Rutgers		11	1161	251		767	3679	4.8	29	334.5
Temple		11	1436	197	'6	739	3412	4.6	26	310.2
				_						
TOTAL DEFENSE		G	Rush	Pas		Plys	Yards	Avg	TD	Yds/G
Syracuse		11	1494	193		722	3431	4.8	21	311.9
Virginia Tech		11	1092	246		728	3560	4.9	31	323.6
Pittsburgh		11	1097	248		804	3583	4.5	22	325.7
Temple		11	1505	216		745	3667	4.9	34	333.4
Miami		11	1241	242		820	3668	4.5	22	333.5
West Virginia		11	1611	256		785	4174	5.3	37	379.5
Boston College		11	2338	185		770	4188	5.4	28	380.7
Rutgers		11	2444	221	3	880	4657	5.3	51	423.4
PUNT RETURNS	G	Ret	Yds	TD	Avg	ı SA	CKS BY	G	Sacks	Yds
Miami	11	45	832	5	18.5	Pit	tsburgh	11	35	272
Virginia Tech	11	39	711	4	18.2	2 Vir	ginia Ted	ch 11	28	180
Syracuse	11	41	443	1	10.8	3 We	est Virgini	a 11	27	168
Rutgers	11	28	273	1	9.8	S Sy	racuse	11	27	214
Boston College	11	24	217	1	9.0	) Mia	ami	11	24	134
Pittsburgh	11	32	268	0	8.4	l Ru	tgers	11	23	147
Temple	11	23	184	0	8.0	) Tei	mple	11	22	145
West Virginia	11	32	233	0	7.3	В Во	ston Colle	ege 11	20	113

## **BIG EAST Records**

## Conference Records Held by Tech

#### **BIG EAST Team Records**

#### **Most Rushes**

Game 72 vs. Pittsburgh 9/11/93 (500 yards)

Season 582 1993 (2,671 yards)

**Rushing Yards** 

Game 500 vs. Pittsburgh 9/11/93 Season 2,975 2000 (570 rushes)

**Rushing Yards Per Game** 

Season 270.5 2000 (2,975 yards)

**Rushing Touchdowns** 

Game 8 (tie) vs. Syracuse 9/19/98

Season 46 2000

**Passing Yards Per Attempt** 

Season 10.93 1999 (2,177 yards on 199 attempts)

**Passing Yards Per Completion** 

Season 18.61 1999 (2,177 on 117 completions)

**Most Rushing First Downs** 

Season 162 2000

**Most Punt Returns** 

Game 10 (tie) vs. Clemson 9/12/98 (129 yards)

Season 48 1998 (572 yards)

**Most Yards Per Punt Return** 

Game 41.3 vs. East Carolina 9/7/00

Season 18.2 2000 (39 for 711)

**Most Points** 

Game 77 vs. Akron 10/14/95 Half 49 (tie) vs. Rutgers 10/9/99 Quarter 35 (tie) vs. Rutgers 10/9/99

**Most Touchdowns** 

Game 11 vs. Akron 10/14/95

**Most Field Goals Attempted** 

Game 6 vs. Miami 9/23/95

Season 32 1998

**Most Field Goals Made** 

Game 4 (tie) vs. Syracuse 10/1/94

(tie) vs. Pittsburgh 9/30/95 (tie) vs. SW Louisiana 11/2/96

(tie) vs. Virginia 11/28/98

Season 22 1998

**Most PAT Kicks Attempted** 

Game 10 (tie) vs. Akron 10/14/95

**Fewest Yards Allowed** 

Game -28 vs. Arkansas State 9/27/97

**Fewest Yards Allowed Per Rush** 

Game -0.97 vs. Arkansas State 9/27/97

**Most Interceptions** 

Game 6 (tie) vs. Rutgers 10/31/92

6 (tie) vs. Rutgers 11/21/98

**Interception Return Yards** 

Season 475 1998 (23 int.)

Sacks

Season 58 1999

#### **BIG EAST Individual Records**

#### **Yards Per Play**

Game 16.63 Michael Vick vs. Rutgers 10/9/99 (19 for 316)

Season 9.24 Michael Vick, 1999 (262 for 2,420 yards)

#### **Rushing Quarterback**

Game 210 Michael Vick vs. Boston College 9/30/00 (16 rushes)

**Touchdowns Rushing** 

Game 5 Lee Suggs vs. Central Florida 11/11/00

Season 27 Lee Suggs, 2000

#### **Completion Percentage (Min. 10 completed)**

Game 91.7 Michael Vick vs. Rutgers 10/9/99 (11 of 12, 248 yds)

Scoring

Game 30 Lee Suggs vs. Central Florida 11/11/00 Season 168 Lee Suggs, 2000 (27 RuTD, 1 ReTD)

Career 371 Shayne Graham, 1996-99 (68 FG, 167 PAT)

**Touchdowns** 

Game 5 Lee Suggs vs. Central Florida 11/11/00

Season 28 Lee Suggs, 2000 (27 rush, 1 rec.)

#### **Field Goals Attempted**

Game 6 Atle Larsen vs. Miami 9/23/95 (two made)

Season 32 Shayne Graham, 1998 (22 made)

Career 93 Shayne Graham, 1996-99 (68 made)

#### **Field Goals Made**

Game 4 (tie) Shayne Graham vs. Virginia 11/28/98 (four attempted)

(tie) Ryan Williams vs. Syracuse 10/1/94 (four attempted)

(tie) Atle Larsen vs. Pittsburgh 9/30/95 (four attempted)

(tie) Shayne Graham vs. SW Louisiana 11/2/96

(five attempted)

Season 22 Shayne Graham, 1998 (32 attempted)

r 68 Shayne Graham, 1996-99 (93 attempted)

#### Points Scored by Kicking

Game 17 (tie) Shayne Graham vs. SW Louisiana 11/2/96

Season 107 Shayne Graham, 1999 (17 FG, 56 PAT)

Career 371 Shayne Graham, 1996-99 (68 FG, 167 PAT)

#### **PAT Kicks Percentage (Min. 8 attempts)**

Game 100 (tie) Shayne Graham vs. Syracuse 10/16/99 (8 of 8)

(tie) Shayne Graham vs. Rutgers 10/9/99 (8 of 8)

(tie) Shayne Graham vs. Rutgers 8/29/97 (8 of 8)

#### PAT Kicks Percentage (Min. 25 made)

Season 100 (tie) Shayne Graham, 1998 (37 of 37)

(tie) Shayne Graham, 1996 (39 of 39)

#### **Consecutive PATs Made**

Career 97 Shayne Graham, 1997-99

#### **Gain Per Punt Return**

Season 22.0 André Davis, 2000 (18 returns for 396 yards)

#### **Longest Interception Return**

100 yds Keion Carpenter vs. Miami, 11/16/96

#### **Most Interceptions**

Game 3 (tie) Willie Pile vs. Syracuse (11 yards, 10/21/00)

(tie) Anthony Midget vs. Miami (5 yards, 11/13/99)

(tie) Ike Charlton vs. West Virginia (29 yards, 10/31/98)

(tie) Keion Carpenter vs. Pittsburgh (63 yards, 9/26/98)

(tie) Lorenzo Ferguson vs. Clemson (40 yards, 9/12/98)

#### Quarterback Sacks

Season 17.0 Corey Moore, 1999 (150 yards)

Career 36 Cornell Brown, 1993-96 (267 yards)

# Objection Common States

"Our goal is to concentrate only on that week's opponent. We really started thinking that way the year we played for the national championship. The team has bought into that philosophy and we will work hard to prepare for each and every game."

— Tight end Browning Wynn

# Composite Schedule

			-								
GAME DATE	UCONN	WESTERN MICHIGAN	RUTGERS	UCF	WEST VIRGINIA	BOSTON COLLEGE	SYRACUSE	PITTSBURGH	TEMPLE	VIRGINIA	MIAMI
August	open	Thur. 30th ILLINOIS STATE	Thur. 30th at Buffalo	open	open	open	Sun. 26th vs. Georgia Tech (Kickoff Classic)	open	Thur. 30th NAVY	Sat. 25th at Wisconsin (Eddie Robinson Classic)	open
Sept.	at Virginia Tech	open	open	at Clemson	at Boston College	WEST VIRGINIA	at Tennessee	EAST TENNESSEE STATE	open	RICHMOND	at Penn State
Sept. 8	EASTERN WASHINGTON	at Virginia Tech	at Miami	at Syracuse	OHIO	at Stanford	UCF	SOUTH FLORIDA	TOLEDO	open	RUTGERS
Sept. 15	at Temple	at Michigan	CALIFORNIA	Louisiana- Lafayette	at Maryland	open	EAST CAROLINA	UAB	UCONN	PENN STATE (Thursday, Sept. 13)	WASHINGTON
Sept. 22	BUFFALO	BALL STATE	VIRGINIA TECH	at Tulane	KENT	at Navy	AUBURN	open	at Bowling Green	at Clemson	open
Sept. 29	at Rutgers	at Eastern Michigan	UCONN	at Virginia Tech	open	ARMY	open	MIAMI (Thursday, Sept. 27)	open	DUKE	at Pittsburgh (Thursday, Sept. 27)
Oct. 6	EASTERN MICHIGAN	AKRON	SYRACUSE	UAB	VIRGINIA TECH	TEMPLE	at Rutgers	at Notre Dame	at Boston College	at Maryland	TROY STATE
Oct. 13	at South Florida	BOWLING GREEN	at Temple	LIBERTY	at Notre Dame	at Virginia Tech	at Pittsburgh	SYRACUSE	RUTGERS	at North Carolina	at Florida State
Oct. 20	open	at Northern Illinois	NAVY	Louisiana- Monroe	open	PITTSBURGH	TEMPLE	at Boston College	at Syracuse	FLORIDA STATE	open
Oct. 27	BALL STATE	at Miami	open	at Utah State	at Miami (Thursday, Oct. 25)	NOTRE DAME	SYRACUSE at Virginia Tech	at Temple	PITTSBURGH	at N.C. State	WEST VIRGINIA (Thursday, Oct. 25)
Nov. 3	at Cincinnati	at Toledo (Tuesday, Nov. 6)	at West Virginia	AKRON	RUTGERS	open	open	VIRGINIA TECH	at Miami	WAKE FOREST	TEMPLE
Nov. 10	UTAH STATE	open	PITTSBURGH	at Arkansas	at Syracuse	MIAMI	WEST VIRGINIA	at Rutgers	VIRGINIA TECH	GEORGIA TECH	at Boston College
Nov. 17	at Middle Tennessee	CENTRAL MICHIGAN	BOSTON COLLEGE	open	TEMPLE	at Rutgers	at Miami	open	at West Virginia	VIRGINIA TECH	SYRACUSE
Nov. 24	open	open	open	open	PITTSBURGH	at Syracuse	BOSTON COLLEGE	at West Virginia	open	open	open
Dec. 1	open	open	open	open	open	open	open	open	open	open	at Virginia Tech

## Connecticut



#### **Coaching Staff**



Office Phone: (860) 486-2718 Best Time To Reach Coach: Through SID

Record at School (Years): 7-15 (2 years) Career Record (Years): 7-15 (2 years)

Assistant Coaches (Position): Kent Briggs (defensive coordinator, defensive backs), Jerry Franks (offensive coordinator, quarterbacks), J.D. Hall (wide receivers), Hank Hughes (defensive line), Lyndon Johnson (recruiting coordinator, outside linebackers), Dave McMichael (tight ends, special teams), Todd Orlando (linebackers), Terry

Head Coach (Alma Mater): Randy Edsall (Syracuse, '80)

Richardson (running backs), Norries Wilson (offensive line), Don Corzine (director of football operations)



Jamal Lundy



Ryan Tracey

#### **General Information**

Location: Storrs. Conn. Enrollment: 21,901

President: Dr. Philip E. Austin

Conference: BIG EAST, football independent

Nickname: Huskies

Colors: National Flag Blue & White

Stadium (Capacity): Memorial Stadium (16,200)

Surface: Grass

Press Box Phone: (860) 486-6410

2000 Overall Record/Conference Record (Finish): 3/8

Director of Athletics: Lew Perkins **Department Phone:** (860) 486-2725



**Kyle Muncy** 

Associate Director of Athletics/ Communications: Tim Tolokan

**Assistant Dir./Athletic Communications** (football): Kyle Muncy

Office Phone: (860) 486-3531 Home Phone: (860) 267-7792


E-mail Address: kyle.muncy@uconn.edu Assistant SIDs: AnnMarie Person, Rachel

Margolis

SID Mailing Address: 2095 Hillside Road,

U-78, Storrs, CT 06269-3078 SID Fax: (860) 486-5085

School Website: www.UConnHuskies.com



The new stadium at the University of Connecticut will be completed in 2003.

#### **Outlook**

Offensive Set: Multiple **Defensive Set:** Multiple Lettermen Returning: 36 Lettermen Lost: 15 Starters Returning: 21 Starters Lost: 7

Offensive Starters Returning (Position): Tommy Collins (FB), Steve Cully (OL), Rashad Drayton (TE), C.J. Hessel (OL), Cliff Hill (WR), Taber Small (TB), Wes Timko (WR), Ryan Tracey (QB)

Defensive Starters Returning (Position): Carl Bradford (DB), Roy Hopkins (DB), Hakeem Kashama (DL), Jamal Lundy (DB), Chris Meyer (DB), Sean Mulcahy (DL), Uyi Osunde (LB), Terrance Smith (DB), Greg Smoot (DL), Kamari Stroman (LB), Razul Wallace (LB) Returning Specialists (Position): Adam Coles (P), Geoff Heyl (PK)

#### 2000 Results

Jamal Lundy

(3-8	, Independent)		S. 1	at Virgini					
25	at Eastern Michigan	32	S. 8	EASTER					
37	COLGATE	7	S. 15	at Temple					
24	at Buffalo	21	S. 22	BUFFALO					
27	NORTHEASTERN	35	S. 29	at Rutger					
22	at Louisville	41	O. 6	EASTER					
3	at Boston College	55	O. 13	at South					
38	at Akron	35	O. 27	BALL ST					
13	SOUTH FLORIDA	21	N. 3	at Cincin					
10	MIDDLE TENNESSEE	66	N. 10	UTAH ST					
21	RHODE ISLAND	26	N. 17	at Middle					
0	at Ball State	29							
	2000 Statistical Leaders								

#### 2001 Schodule

200	Schedule
S. 1	at Virginia Tech
S. 8	<b>EASTERN WASHINGTON</b>
S. 15	at Temple
S. 22	BUFFALO
S. 29	at Rutgers
O. 6	EASTERN MICHIGAN
O. 13	at South Florida
O. 27	BALL STATE
N. 3	at Cincinnati
N. 10	UTAH STATE
N. 17	at Middle Tennessee

<b>Top Returning Rusher</b> Taber Small		<b>Att.</b> 161	<b>Yd</b> : 56		<b>/g.</b> 3.5	<b>TD</b> 8	
<b>Top Returning Passer</b> Ryan Tracey	<b>Att.</b> 292	<b>Com.</b> 159	<b>Pct.</b> 54.5	<b>Yds.</b> 1984	<b>TD</b> 15	<b>INT</b> 5	
Top Returning Receiver Cliff Hill		<b>Rec.</b> 29	<b>Yds</b> 26		<b>/g.</b> 9.0	<b>TD</b> 0	
Top Returning Tackler		UT	AT	тот	TFL/	YDS	

69

10-13

33

102

# Western Michigan

#### **Coaching Staff**



**Gary Darnell** 

Head Coach (Alma Mater): Gary Darnell (Oklahoma State, '70)

Record at School (Years): 31-15 (4 years) Career Record (Years): 34-20 (5 years) Best Time To Reach Coach: Through SID

Assistant Coaches (Position): Brian Rock (offensive coordinator, receivers), Jim Knowles (defensive coordinator, defensive line, recruiting coordinator), Wally Ake (safeties), Dan Enos (quarterbacks), Keith Flynn (running backs), Guy Holliday (tight ends), Kyle Nystrom (linebackers, special teams), Dave Voth (offensive line), Joe Woods

(cornerbacks), Tim Knox (football operations coordinator)



Anthony **Allsbury** 



Josh Bush

#### **General Information**

Location: Kalamazoo, Mich. Enrollment: 28.657

President: Dr. Elson S. Flovd

Conference: Mid-American, West Division

Nickname: Broncos Colors: Brown & Gold

Stadium (Capacity): Waldo Stadium (30,200)

Surface: Prescription Athletic Turf Press Box Phone: (616) 387-3065

2000 Overall Record/Conference Record (Finish):

9-3/7-1 MAC, 4-1 West (1st in West) Director of Athletics: Kathy Beauregard

Office Phone: (616) 387-3061



Jankowski

Football SID: Daniel Jankowski Office Phone: (616) 387-4122 Home Phone: (616) 580-7925

E-mail Address:

daniel.jankowski@wmich.edu Assistant SIDs: Geoff Brown, Scott

Kuvkendall

SID Mailing Address: WMU Media Relations, Read Fieldhouse, 1903 West Michigan Ave., Kalamazoo, MI 49008

SID Fax: (616) 387-4139

School Website: wmubroncos.com

#### Outlook

Offensive Set: Multiple Defensive Set: 4-4 Lettermen Returning: 37 Lettermen Lost: 17 Starters Returning: 13 Starters Lost: 11

Offensive Starters Returning (Position): Josh Bush (WR), Jeff Hinson (LG), Adam Cones (RG), Matt Stover (RT), Mobolaji Afariogun (TE), Jeff Welsh (QB)

Defensive Starters Returning (Position): Chris Browning (LE), Bryan Pinder (LT), Anthony Allsbury (RE), Ronald Rogers (LCB), Jermaine Lewis (FS), Brandon Brown (SS), Joe Ballard (RCB)

Returning Specialists (Position): Matt Steffen (P), Rashad McDade (KOR), Josh Bush (PR)

#### 2000 Results

#### (9-3, 7-1 MAC, 4-1 MAC West) at Wisconsin 19 27 at Iowa 21 INDIANA STATE 56 0 21 TOLEDO 14 23 OHIO 10 at Marshall 30 10 52 NORTHERN ILLINOIS 22 42 at Kent State 0 42 at Ball State 3

17 at Central Michigan 21 28 **EASTERN MICHIGAN** 0 14 MARSHALL 19

#### 2001 Schedule

	<b>Jenemane</b>
A. 30	ILLINOIS STATE
S. 8	at Virginia Tech
S. 15	at Michigan
S. 22	BALL STATE
S. 29	at Eastern Michigan
O. 6	AKRON
O. 13	<b>BOWLING GREEN</b>
O. 20	at Northern Illinois
O. 27	at Miami
N. 6	at Toledo
N. 17	CENTRAL MICHIGAN

	ST. ST.	AND PERSONAL PROPERTY.		
Waldo Stadium				
71				
	1 4		0 0	1

2000 Sta	atist	ical Le	aders		
Top Returning Rusher Charles Woods		<b>Att.</b> 73	<b>Yds.</b> 298	<b>Avg.</b> 4.1	<b>TD</b> 6
Top Returning Passer Jeff Welsh	<b>Att.</b> 354	<b>Com.</b> 207	<b>Pct.</b> You 58.5 2,5		<b>INT</b> 12
Top Returning Receiver Josh Bush		<b>Rec.</b> 40	<b>Yds.</b> 463	<b>Avg.</b> 11.6	TD 4
Top Returning Tackler Ronald Rogers		<b>UT</b> 36			<b>/YDS</b> -5

#### **Coaching Staff**



**Greg Schiano** 

Head Coach (Alma Mater): Greg Schiano (Bucknell, '88) Record at School (Years): First year Career Record (Years): First year, Div. I head coach Office Phone: (732) 445-5100 ext. 14

Best Time To Reach Coach: Through SID Assistant Coaches (Position): Bill Cubit (offensive coordinator, quarterbacks), Paul Ferraro (defensive coordinator), Mike Miello (recruiting coordinator, running backs), Ben Albert (defensive line), Mario Cristobal (offensive tackles, tight ends), Mark D'Onofrio (linebackers), Darrell Hazell (wide recievers), Scott Lakatos (secondary),

Joe Susan (offensive line), Ryan Carfley (assistant defensive line), Carter Westfall (assistant offensive line), Jay Butler (strength and conditioning)



Torrance Heggie



LJ Smith

#### **General Information**

Location: New Brunswick, N.J.

Enrollment: 41,500

President: Dr. Francis L. Lawrence

Conference: BIG EAST Nickname: Scarlet Knights

Color: Scarlet

Stadium (Capacity): Rutgers Stadium (41,500)

Surface: Grass

Press Box Phone: (732) 445-0535

2000 Overall Record/Conference Record (Finish):

3-8/0-7 BIG EAST (8th)

Director of Athletics: Robert E. Mulcahy, III

Office Phone: (732) 445-8610



**John Wooding** 

Assistant AD, Media Relations: John

Office Phone: (732) 445-4200 Home Phone: (732) 548-7005

E-mail Address: jwooding@rci.rutgers.edu Assistant SIDs: John Beisser (Associate), Heather Brocious (Associate), Pat McBride (Assistant), Dan Levy (Publications)

SID Mailing Address: Louis Brown Athletic Center, 83 Rockafeller Rd., Piscataway, NJ

08854

SID Fax: (732) 445-3063

School Website: www.scarletknights.com

# Rutgers Stadium

#### **Outlook**

Offensive Set: Multiple **Defensive Set: 4-3** Lettermen Returning: 50 Lettermen Lost: 15 Starters Returning: 13

Starters Lost: 7

Offensive Starters Returning (Position): Howard Blackwood (OL), Mike Esposito (OL), Julian Ross (OL), L.J. Smith (TE), Dennis

Defensive Starters Returning (Position): Marcus Perry (DL), Greg Pyszczmuka (DL), Tarell Freeney (S), Torrance Heggie (DE), Brandon

Haw (DB), Nate Colon (DB), DeWayne Thompson (DB) Returning Specialists (Position): Mike Barr (P), Steve Barone (PK)

#### 2000 Results

(3-8,	0-7 BIG EAST)	
34	VILLANOVA	21
59	BUFFALO	0
0	at Virginia Tech	49
17	at Pittsburgh	29
6	MIAMI	64
14	TEMPLE	48
28	at Navy	21
13	at Boston College	42
24	WEST VIRGINIA (20T)	31
17	NOTRE DAME	45
21	at Syracuse	49

#### 2001 Schedule

A. 30	at Buffalo
S. 8	at Miami
S. 15	CALIFORNIA
S. 22	VIRGINIA TECH
S. 29	CONNECTICUT
O. 6	SYRACUSE
O. 13	at Temple
O. 20	NAVY
N. 3	at West Virginia
N. 10	PITTSBURGH
N 17	BOSTON COLLEGI

<b>Top Returning Rusher</b> Dennis Thomas	At	t. 1	<b>/ds.</b> 58	<b>Avg</b> 7	4.3	<b>TD</b> 3	
Top Returning Passer Chad Schwenk	<b>Att.</b> 75	<b>Com.</b> 34	<b>Pct.</b> 45.3	<b>Yds.</b> 330	<b>TD</b> 1	<b>INT</b> 4	
<b>Top Returning Receiver</b> L.J. Smith		<b>Rec.</b> 34	<b>Yds</b> 37		<b>vg.</b> 11.0	<b>TD</b> 1	
Top Returning Tackler Tarrel Freeney		<b>UT</b> 48	<b>AT</b> 34	<b>TOT</b> 82		<b>/YDS</b> -19	

## Pame UCF



#### **Coaching Staff**



Mike Kruczek


Record at School (Years): 20-13 (3 years) Career Record (Years): 20-13 (3 years) Office Phone: (407) 823-2282

Office Phone: (407) 823-2282


Best Time To Reach Coach: Mornings

Assistant Coaches (Position): Sean Beckton (receivers), Gene Chizik (secondary, defensive coordinator), Bill D'Ottavio (linebackers), Scott Fountain (tight ends, tackles, recruiting), Alan Gooch (running backs, assistant head coach), Charles Huff (defensive ends, special teams), Robert McFarland (offensive line), Jamie Barresi (quarterbacks)

Head Coach (Alma Mater): Mike Kruczek (Boston College,



Josh McKibben



Schneider

#### **General Information**

Location: Orlando, Fla. Enrollment: 35,000 President: Dr. John C. Hitt Conference: Independent Nickname: Golden Knights Colors: Black and Gold

Stadium (Capacity): Florida Citrus Bowl (70,188)

Surface: Grass

Press Box Phone: (407) 245-0342

2000 Overall Record/Conference Record (Finish):

7-4/NA

**Director of Athletics:** Steve Sloan **Office Phone:** (407) 823-5902



John Marini

Assistant AD, Media Relations: John Marini

Office Phone: (407) 823-2729 Home Phone: (407) 366-5881 E-mail Address: jmarini@ucf.edu Assistant SID: Kevin Woods

**SID Mailing Address:** Wayne Densch Sports Center, Room 109, 4000 Central Florida Blvd., Orlando, FL 32816-3555

SID Fax: (407) 823-5266 School Website: www.ucf.edu

# Florida Citrus Bowl

#### **Outlook**

Offensive Set: Pro Set
Defensive Set: 4-3
Lettermen Returning: 38
Lettermen Lost: 16
Starters Returning: 10
Starters Lost: 12

Offensive Starters Returning (Position): Willie Comerford (OL), Steve

Edwards (OL), Mario Jackson (TE), Ryan Schneider (QB) **Defensive Starters Returning (Position):** Willie Davis (SLB), Travis

Fisher (CB), Ricot Joseph (FS), Josh McKibben (DT), Elton Patterson (DE), Tito Rodriguez (MLB)

Returning Specialists (Position): Javier Beorlegui (P/K), Mike Hedge

(LS)

#### 2000 Results

(7-4, Independent)					
17	at Georgia Tech	21			
19	NORTHWESTERN STATE	7			
24	at Akron	35			
52	WILLIAM & MARY	7			
31	at Eastern Michigan	10			
20	at Northern Illinois	40			
34	EASTERN KENTUCKY	3			
55	UL-MONROE	0			
40	at Alabama	38			
20	at Louisiana Tech	16			
44	VIRGINIA TECH	21			

#### 2001 Schedule

S. 1	at Clemson
S. 8	at Syracuse
S. 15	<b>UL-LAFAYETTE</b>
S. 22	at Tulane
S. 29	at Virginia Tech
O. 6	UAB
O. 13	LIBERTY
O. 20	<b>UL-MONROE</b>
O. 27	at Utah State
N. 3	AKRON
N. 10	at Arkansas

Top Returning Rusher Corey Baker	<b>Att. Yds. Avg. TD</b> 91 417 4.6 2
<b>Top Returning Passer</b> Att. Ryan Schneider 286	Com.         Pct.         Yds.         TD         INT           177         61.9         2,334         21         11
Top Returning Receiver Jimmy Fryzel	<b>Rec. Yds. Avg. TD</b> 36 606 16.8 3
Top Returning Tackler Tito Rodriguez	<b>UT AT TOT TFL/YDS</b> 80 41 121 10-27

## West Virginia







#### **Coaching Staff**



Rich Rodriquez

Head Coach (Alma Mater): Rich Rodriguez (WVU, '86)

Record at School (Years): First year Career Record (Years): 45-36-2 (8 years)


Office Phone: (304) 293-4194

Best Time To Reach Coach: Through BIG EAST


Conference Call on Monday

Assistant Coaches (Position): Rick Trickett (assistant head coach, offensive line), Phil Elmassian (defensive coordinator, defensive backs), Steve Bird (wide receivers), Jeff Casteel (defensive line), Todd Graham (linebackers), Herb Hand (T-

backs, recruiting coordinator), Calvin Magee (running backs), Bill Stewart (special teams, quarterbacks), Tony Gibson (defensive backs), Dave Lawson (assistant strength coach), Mike Kerin (director of football operations)



Avon Cobourne



Shawn Hackett

#### **General Information**

Location: Morgantown, W.Va.

Enrollment: 22,300

President: David C. Hardesty, Jr.

Conference: BIG EAST Nickname: Mountaineers Colors: Old Gold and Blue

Stadium (Capacity): Mountaineer Field (63,500)

Surface: Astroturf 12

Press Box Phone: (304) 293-3799

2000 Overall Record/Conference Record (Finish):

7-5/3-4 BIG EAST (T5th)

Director of Athletics: Ed Pastilong Office Phone: (304) 293-5621



Shelly Poe

Sports Information Director: Shelly Poe

Office Phone: (304) 293-2821 Home Phone: (304) 599-7259 E-mail Address: spoe@wvu.edu

Assistant SIDs: Bryan Messerly (Associate),

Michael Fragale, Phil Caskey

SID Mailing Address: P.O. Box 0877, WVU Coliseum, Room 107, Monongahela Blvd.,

Morgantown, WV 26507 SID Fax: (304) 293-4105

School Website: www.msnsportsnet.com

**Mountaineer Field** 

#### Outlook

Offensive Set: Spread Defensive Set: 8-man front Lettermen Returning: 39 Lettermen Lost: 12 Starters Returning: 13 Starters Lost: 9

Offensive Starters Returning (Position): Antonio Brown (WR), Avon

Cobourne (RB), Brad Knell (OG), Brad Lewis (QB)

Defensive Starters Returning (Position): Richard Bryant (CB), Jason Davis (DE), Lance Frazier (CB), Shawn Hackett (SS), Kyle Kayden (LB), Antwan Lake (DT), Rick Sherrod (FS), David Upchurch (DT), Grant Wilev (LB)

Returning Specialists (Position): Mark Fazzolari (P)

#### 2000 Results

	11634113				
(7-5, 3-4 BIG EAST)					
34	BOSTON COLLEGE	14			
30	MARYLAND	17			
10	MIAMI	47			
29	at Temple	24			
28	IDAHO	16			
20	at Virginia Tech	48			
28	NOTRE DAME	42			
27	SYRACUSE	31			
31	at Rutgers (2OT)	24			
42	EAST CAROLINA	24			
28	at Pittsburgh	38			
49	vs. Mississippi	38			

(Music City Bowl)

#### 2001 Schedule

S. 1	at Boston College
S. 8	OHIO
S. 15	at Maryland
S. 22	KENT
O. 6	VIRGINIA TECH
O. 13	at Notre Dame
O. 25	at MIAMI
N. 3	RUTGERS
N. 10	at Syracuse
N. 17	TEMPLE
N. 24	PITTSBURGH

<b>Top Returning Rusher</b> Avon Cobourne		<b>Att.</b> 224	<b>Yds</b> 1,01		<b>/g.</b> 4.5	<b>TD</b> 6
<b>Top Returning Passer</b> Brad Lewis	<b>Att.</b> 123	<b>Com.</b> 238	<b>Pct.</b> 48.4	<b>Yds.</b> 1,819	<b>TD</b> 13	<b>INT</b> 8
<b>Top Returning Receiver</b> Antonio Brown		<b>Rec.</b> 51	<b>Yds</b> 87		<b>/g.</b> 7.2	<b>TD</b> 3
Top Returning Tackler Shawn Hackett		<b>UT</b> 72	<b>AT</b> 43	<b>TOT</b> 115		<b>YDS</b> /9

# **Boston College**



#### **Coaching Staff**



Head Coach (Alma Mater): Tom O'Brien (U.S. Naval Academy, '71)


Record at School (Years): 23-23 (4 years) Career Record (Years): 23-23 (4 years) Office Phone: (617) 552-2010

Best Time To Reach Coach: Tuesday teleconference Assistant Coaches (Position): Jerry Petercuskie (assistant head coach, recruiting coordinator, special teams), Dana Bible (offensive coordinator, quarterbacks, wide receivers), Don Horton (tight ends), Keith Willis (defensive line), David

Magazu (offensive line), Bill McGovern (linebackers), Bob Shoop (defensive backfield), Frank Spaziani (defensive coordinator), Jason Swepson (running



William Green



Lenny Walls

#### **General Information**

Location: Chestnut Hill, Mass.

Enrollment: 14.600

President: Rev. William P. Leahy, S.J.

Conference: BIG EAST Nickname: Eagles Colors: Maroon and Gold

Stadium (Capacity): Alumni Stadium (45,000)

Surface: Artificial turf

Press Box Phone: (617) 552-4747

2000 Overall Record/Conference Record (Finish):

7-5/4-3 BIG EAST (T5th)

Director of Athletics: Gene DeFilippo Office Phone: (617) 552-4680



Mike Enright

Associate AD, Media Relations: Mike Enright

Office Phone: (617) 552-3004 Home Phone: (508) 655-4887 E-mail Address: m.enright@bc.edu

Assistant AD, Media Relations: Dick Kelley SID Mailing Address: 321 Conte Forum,

Chestnut Hill, MA 02467 SID Fax: (617) 552-4903

School Website: www.bceagles.com

# Alumni Stadium

#### Outlook

Offensive Set: I-formation Defensive Set: 4-3 Lettermen Returning: 40 Lettermen Lost: 20 Starters Returning: 14 Starters Lost: 10

Offensive Starters Returning (Position): Jamal Burke (WR), Dedrick Dewalt (WR), Marc Colombo (OT), Dan Koppen (C), Ryan Utzler (FB),

Sean Ryan (TE, moved from DE)

Defensive Starters Returning (Position): Doug Goodwin (DT), Keith Leavitt (DT), Curtis Bolden (LB), Scott Bradley (LB), Marco Williams

(LB), Lenny Walls (CB), Ralph Parent (FS)

Returning Specialists (Position): Kevin McMyler (P)

#### **2000 Results**

	oo masama				
(7-5/3-4 BIG EAST)					
14	at West Virginia	34			
55	at Army	17			
48	NAVY	7			
34	VIRGINIA TECH	48			
55	CONNECTICUT	3			
20	SYRACUSE	13			
26	at Pittsburgh	42			
42	RUTGERS	13			
31	TEMPLE	3			
16	at Notre Dame	28			
52	at Miami	6			
31	vs. Arizona State	17			
	(Jeep Eagle Aloha	Bowl)			

#### 2000 Schedule

S. 1	WEST VIRGINIA
S. 8	at Stanford
S. 22	at Navy
S. 29	ARMY
O. 6	TEMPLE
O. 13	at Virginia Tech
O. 20	PITTSBURGH
O. 27	NOTRE DAME
N. 10	MIAMI
N. 17	at Rutgers
N. 24	at Syracuse

<b>Top Returning Rusher</b> William Green	<b>Att. Yds. Avg. TD</b> 187 1,164 6.2 14
<b>Top Returning Passer</b> Brian St. Pierre  Att. 77	Com.         Pct.         Yds.         TD         INT           47         61.0         543         4         3
Top Returning Receiver Dedrick Dewalt	Rec.         Yds.         Avg.         TD           38         676         17.8         8
Top Returning Tackler Ralph Parent	<b>UT AT TOT TFL/YDS</b> 39 17 56 3-9

# racuse



#### **Coaching Staff**

Head Coach (Alma Mater): Paul Pasqualoni (Penn State, '72) Record at School (Years): 81-36-1 (10 years) Career Record (Years): 115-53-1 (15 years) Office Phone: (315) 443-4791

Best Time To Reach Coach: Wednesday 12:15 teleconference; Monday 11:50 BIG EAST teleconference Assistant Coaches (Position): Jerry Azzinaro (defensive line, recruiting coordinator), Steve Bush (quarterbacks), George DeLeone (associate head coach, offensive coordinator, offensive line), Steve Dunlap (linebackers), Dennis Goldman (wide receivers), Chris Rippon (defensive

coordinator), Brian Stewart (defensive backs), David Walker (running backs), Chris White (tight ends, special teams coordinator), Reggie Terry (director of football operations), Will Hicks, Jr., (strength & conditioning)



Dwiaht Freeney



**Kyle Johnson** 

#### **General Information**

Location: Syracuse, N.Y. Enrollment: 10,000

Chancellor: Kenneth A. Shaw Conference: BIG EAST Nickname: Orangemen

Color: Orange

Stadium (Capacity): The Carrier Dome (49,550)

Surface: Astroturf

Press Box Phone: (315) 443-4241

2000 Overall Record/Conference Record (Finish): 6-5/4-3 BIG EAST

**Director of Athletics:** Jake Crouthamel

Office Phone: (315) 443-2385



Sue Edson

Director of Athletic Communications: Sue

Paul Pasqualoni

Edson (football contact) Office Phone: (315) 443-2608 Home Phone: (315) 446-5822 E-mail Address: sedson@syr.edu Assistant SIDs: Pete Moore (2nd football contact), Brian Gunning, Susie Mehringer, Kerrin Perniciaro

SID Mailing Address: Manley Field House,

Syracuse, NY 13244-5020 SID Fax: (315) 443-2076

School Website: www.suathletics.com



#### Outlook

Offensive Set: Pro-Option Defensive Set: Multiple Lettermen Returning: 35 Lettermen Lost: 15 Starters Returning: 14

Starters Lost: 8

Offensive Starters Returning (Position): PJ Alexander (LT), R.J. Anderson (QB), Joseph Burton (OG), Malik Campbell (WR), Chris Davis (FB), Graham Manley (TE), Sean O'Connor (LG), Nick Romeo (C) Defensive Starters Returning (Position): Willie Ford (CB), Dwight Freeney (DE), Quentin Harris (FS), JR Johnson (LB), Clifton Smith (LB), Keeon Walker (SS)

Returning Specialists (Position): Mike Shafer (P/K), Malik Campbell (PR)

0001 Schodula

#### OOOO Doculte

ZU	oo kesuits	2001	<b>Scheanie</b>	
(6-5, 4-3 BIG EAST)			A. 26	vs. Georgia Tech
63	BUFFALO	7		(Kickoff Classic)
10	at Cincinnati	12	S. 1	at Tennessee
17	at East Carolina	34	S. 8	UCF
42	<b>BRIGHAM YOUNG</b>	14	S. 15	EAST CAROLINA
24	PITTSBURGH (20T)	17	S. 22	AUBURN
13	at Boston College	20	O. 6	at Rutgers
14	VIRGINIA TECH	22	O. 13	at Pittsburgh
31	at West Virginia	27	O. 20	TEMPLE
31	at Temple	12	O. 27	at Virginia Tech
0	MIAMI	26	N. 10	WEST VIRGINIA
49	RUTGERS	21	N. 17	at Miami
			N. 24	<b>BOSTON COLLEGE</b>

2000 Statistical Leaders						
<b>Top Returning Rusher</b> James Mungro		<b>Att.</b> 115	<b>Yds.</b> 797	<b>Avg.</b> 6.9	<b>TD</b> 7	
<b>Top Returning Passer</b> Troy Nunes	<b>Att.</b> 154	<b>Com.</b> 94	<b>Pct. Y</b> 661.0 1,3		<b>INT</b> 14	
<b>Top Returning Receiver</b> Malik Campbell		<b>Rec.</b> 26	<b>Yds.</b> 319	<b>Avg.</b> 12.3	<b>TD</b> 1	
<b>Top Returning Tackler</b> Clifton Smith		<b>UT</b> 61			<b>/YDS</b> -14	

# Pittsburgh

# PLITSBURGH

#### **Coaching Staff**




Walt Harris

Head Coach (Alma Mater): Walt Harris (Pacific, '68) Record at School (Years): 20-26 (4 years) Career Record (Years): 31-50 (7 years) Office Phone: (412) 648-8700

Best Time To Reach Coach: Through SID Office

Assistant Coaches (Position): Bob Junko (assistant head coach, defensive tackles), J.D. Brookhart (offensive coordinator, receivers), Paul Rhoads (defensive coordinator, secondary), David Blackwell (linebackers), Curtis Bray (defensive ends), Bryan Deal (recruiting coordinator, specialists), Tom Freeman (running game coordinator, offensive line), Bob Ligashesky (tight ends, special

teams coordinator), Shawn Simms (running backs), Buddy Morris (strength & conditioning), Chris LaSala (assistant A.D., director of football operations)



Antonio Bryant



Bryan Knight

#### **General Information**

**Location:** Pittsburgh, Pa. **Enrollment:** 33.112

Chancellor: Mark A. Nordenberg

Conference: BIG EAST Nickname: Panthers Colors: Blue and Gold

Stadium (Capacity): Heinz Field (65,000)

Surface: Natural grass Press Box Phone: TBA

2000 Overall Record/Conference Record (Finish):

7-5/4-3 BIG EAST (T3rd)

**Director of Athletics:** Steve Pederson **Office Phone:** (412) 648-8230



E.J. Borghetti

Sports Information Director: E.J. Borghetti

Office Phone: (412) 648-8240 Home Phone: (412) 441-2431

E-mail Address: eborghetti@athletics.pitt.edu Assistant SIDs: Melissa Androutsos, Burt

Lauten

**SID Mailing Address:** University of Pittsburgh Athletics Department, P.O. Box 7436,

Pittsburgh, PA 15213-0436 **SID Fax:** (412) 648-8248

School Website: www.pittsburghpanthers.com



Heinz Field

#### Outlook

Offensive Set: Pro Offense Defensive Set: Multiple 4-3 Lettermen Returning: 52 Lettermen Lost: 14 Starters Returning: 18 Starters Lost: 7

Offensive Starters Returning (Position): Antonio Bryant (WR), Bryan Anderson (OG), Jon Schall (OG), Mike Bosnic (TE), Lousaka Polite

Defensive Starters Returning (Position): Bryan Knight (DE), Ryan Smith (DE), Joe Conlin (DT), Brian Beinecke (LB), Gerald Hayes (LB), Amir Purifoy (LB), Brandon Williams (LB), Mark Ponko (SS), Ramon Walker (FS), Shawn Robinson (CB), Shawntae Spencer CB)

Returning Specialists (Position): Nick Lotz (PK), Andy Lee (P), Kurt Johnson (LS)

#### 2000 Results

(7-5	, 4-3 BIG EAST)	
30	KENT	7
34	at Bowling Green	16
12	PENN STATE	0
29	RUTGERS	17
17	at Syracuse (2OT)	24
42	BOSTON COLLEGE	26
34	at Virginia Tech	37
17	NORTH CAROLINA	20
7	at Miami	35
7	at Temple	0
38	WEST VIRGINIA	28
29	vs. Iowa State	37
	(Insight.com Bowl)	

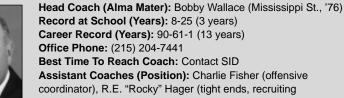
#### 2001 Schedule

S. 1	EAST TENN. STATE
S. 8	SOUTH FLORIDA
S. 15	ALABAMA-BIRMINGHAM
S. 27	MIAMI
O. 6	at Notre Dame
O. 13	SYRACUSE
O. 20	at BostonCollege
O. 27	at Temple
N. 3	VIRGINIA TECH
N. 10	at Rutgers
N. 24	at West Virginia

Top Returning Rusher Lousaka Polite	Att.         Yds.         Avg.         TD           36         109         3.0         1
<b>Top Returning Passer</b> Att. David Priestley 103	Com.         Pct.         Yds.         TD         INT           57         55.3         829         5         4
<b>Top Returning Receiver</b> Antonio Bryant	<b>Rec. Yds. Avg. TD</b> 68 1,302 19.1 11
<b>Top Returning Tackler</b> Gerald Hayes	<b>UT AT TOT TFL/YDS</b> 59 45 104 10-49



#### **Coaching Staff**



Office Phone: (215) 204-7441 Best Time To Reach Coach: Contact SID



Assistant Coaches (Position): Charlie Fisher (offensive coordinator), R.E. "Rocky" Hager (tight ends, recruiting coordinator), Rob Likens (wide receivers), Raymond Monica (assistant head coach, defensive coordinator), Spencer Prescott (outside linebackers), Nick Rapone (defensive backs), John

Reagan (defensive line), Mike Schad (offensive line), Blair Thomas (running backs), Doug Gordon (director of football operations)



Tanardo Sharps



**Taylor Suman** 

#### **General Information**

Location: Philadelphia, Pa. Enrollment: 29.000 President: Dr. David Adamany

Conference: BIG EAST Nickname: Owls Colors: Cherry and White

Stadium (Capacity): Veterans (66,592); Franklin Field (52,593)

Surface: AstroTurf

Press Box Phone: Veterans (215) 271-1015; FF (215) 898-6159

2000 Overall Record/Conference Record (Finish):

4-7/1-6 BIG EAST (7th)

Director of Athletics: Dave O'Brien Office Phone: (215) 204-7447



**Kevin Lorincz** 

Sports Information Director: Kevin Lorincz

Office Phone: (215) 204-1608 Home Phone: (856) 464-9886

E-mail Address: lorinczk@temple.edu Assistant SIDs: Merv Jones, Chet

SID Mailing Address: 1700 N. Broad St., Vivacqua Hall - 4th Floor, Philadelphia, PA

19122

SID Fax: (215) 204-7499

School Website: www.owlsports.com



**Veterans Stadium** 

#### Outlook

Offensive Set: Multiple Defensive Set: 4-3 Lettermen Returning: 61 Lettermen Lost: 4 Starters Returning: 20

Starters Lost: 2

Offensive Starters Returning (Position): Don Klein (C), Dave Yovanovits (OT), Greg Muckerson (WR), Devin Scott (QB), Jason McKie (FB), Tanardo Sharps (RB), Sean Dillard (WR), Tyrone Ditzel (TE). Joe Laudano (OG)

Defensive Starters Returning (Position): Raheem Brock (DE), Dan Klecko (DT), Taylor Suman (ILB), Chonn Lacey (OLB), Akeiff Staples (DE), Philip Shepard (CB), Jamal Wallace (FS), Lafton Thompson (SS), Russell Newman (DT), Terrance Leftwich (CB)

Returning Specialists (Position): Cap Poklemba (PK), Garvin Ringwelski (P), Kevin Czaban (LS)

#### 2000 Results

**Taylor Suman** 

	· · · · · · · · · · · · · · · · · · ·			
(4-7,	(4-7, 1-6 BIG EAST)			
17	at Navy	6		
10	at Maryland	17		
31	BOWLING GREEN	14		
49	EASTERN MICHIGAN	40		
24	WEST VIRGINIA	29		
13	at Virginia Tech	35		
48	at Rutgers	14		
17	MIAMI	45		
3	at Boston College	31		
12	SYRACUSE	31		
0	PITTSBURGH	7		

#### 2001 Schedule

A. 30	NAVY
S. 8	TOLEDO
S. 15	CONNECTICUT
S. 22	at Bowling Green
O. 6	at Boston College
O. 13	RUTGERS
O. 20	at Syracuse
O. 27	PITTSBURGH
N. 3	at Miami
N. 10	VIRGINIA TECH
N. 17	at West Virginia

#### **2000 Statistical Leaders**

Top Returning Rusher Tanardo Sharps	<b>Att.</b> 201	<b>Yds.</b> 1,038	<b>Avg.</b> 5.2	<b>TD</b> 10	
-	<b>tt. Com.</b> 16 136	<b>Pct. Yd</b> 63.0 1,45		<b>INT</b> 7	
<b>Top Returning Receiver</b> Greg Muckerson	<b>Rec.</b> 41	<b>Yds.</b> 487	<b>Avg.</b> 11.9	<b>TD</b> 2	
Top Returning Tackler	UT	AT TO	OT TFL/	YDS	

58

52

110

7-20









#### **Coaching Staff**

Head Coach (Alma Mater): Al Groh (Virginia '67)

Record at School (Years): First year

Collegiate Career Record (Years): 26-40 (6 years)

NFL Career Record: 9-7 (1 year) Office Phone: (434) 982-5900

Best Time To Reach Coach: Through Athletic Media

Relations Office

Assistant Coaches (Position): Dan Rocco (assistant head coach, linebackers, recruiting coordinator), Al Golden (defensive coordinator), Bill Musgrave (offensive coordinator, quarterbacks, tight ends), Corwin Brown (special teams), Mike

Groh (wide receivers), Mike London (defensive line), Bob Price (defensive backs),

Ron Prince (offensive line), Kevin Ross (running backs)



**Monsanto Pope** 

Evan Routzahn

#### **General Information**

Location: Charlottesville, Va. Enrollment: 18,550 President: John T. Casteen III Conference: Atlantic Coast Nickname: Cavaliers Colors: Orange and Blue

Stadium (Capacity): Carl Smith Center, home of David A. Harrison III

Field at Scott Stadium (61,500) Surface: Prescription Athletic Turf Press Box Phone: (434) 296-5910. 9262

2000 Overall Record/Conference Record (Finish):

6-6/5-3 ACC (4th)

Director of Athletics: Craig Littlepage (interim)

Office Phone: (434) 982-5100



**Michael Colley** 

Athletic Media Relations Director: Rich Murray Primary SID Football Contact: Michael Colley

Office Phone: (434) 982-5500 Home Phone: (434) 975-5477 E-mail Address: mcc7k@virginia.edu

Secondary Football Contact: Ann Wheelwright

Home Phone: (434) 244-6406 E-mail Address: aw5r@virginia.edu

SID Mailing Address: P.O. Box 400853 (Onesty Hall, Corner of Massie & Alderman Roads)

Charlottesville, VA 22904-4853

AMRD Fax: (434) 982-5525

School Website: www.virginiasports.com



Carl Smith Center, home of David A. Harrison III Field at Scott Stadium

#### Outlook

Offensive Set: Multiple Pro Style

Defensive Set: Multiple Seven-Man Front

Lettermen Returning: 40 Lettermen Lost: 16 Starters Returning: 13 Starters Lost: 11

Offensive Starters Returning (Position): Antwoine Womack (RB), Billy McMullen (WR), Jermese Jones (OL), Josh Lawson (OL), Evan

Defensive Starters Returning (Position): Monsanto Pope (DL), Darryl Sanders (DL), Ljubomir Stamenich (DL), George Stanley (DL), Jerton Evans (DB), Shernard Newby (DB)

Returning Specialists (Position): Mike Abrams (P), David Greene (PK)

#### 2000 Results

(6-6	, 5-3 ACC)	
35	BRIGHAM YOUNG (OT	38 (
34	RICHMOND	6
26	at Duke	10
10	CLEMSON	31
27	at Wake Forest	10
31	MARYLAND	23
3	at Florida State	37
17	NORTH CAROLINA	6
0	at Georgia Tech	35
24	N.C. STATE	17
21	at Virginia Tech	42
14	vs. Georgia	37
	(Jeep O'ahu Bowl)	

#### 2001 Schedule

A. 25	at Wisconsin
S. 1	RICHMOND
S. 13	PENN STATE
S. 22	at Clemson
S. 29	DUKE
O. 6	at Maryland
O. 13	at North Carolina
O. 20	FLORIDA STATE
O. 27	at N.C. State
N. 3	WAKE FOREST
N. 10	GEORGIA TECH
N. 17	VIRGINIA TECH

2000 Statistical	Leaders
------------------	---------

<b>Top Returning Rusher</b> Antwoine Womack	<b>Att. Yds. Avg. TD</b> 210 1,028 4.9 9
<b>Top Returning Passer</b> Att. Bryson Spinner 61	Com.         Pct.         Yds.         TD         INT           25         41.0         436         1         2
Top Returning Receiver Billy McMullen	<b>Rec. Yds. Avg. TD</b> 30 541 18.0 3
Top Returning Tackler Angelo Crowell	<b>UT AT TOT TFL/YDS</b> 52 35 87 1-1

Larry Coker



#### **Coaching Staff**

Head Coach (Alma Mater): Larry Coker (Northeastern State

Record at School (Years): First year Career Record (Years): First year Office Phone: (305) 284-2674

Best Time To Reach Coach: Through SID Office Assistant Coaches (Position): Rob Chudzinski (offensive coordinator, tight ends), Randy Shannon (defensive coordinator), Vernon Hargreaves (linebackers), Curtis Johnson (wide receivers), Art Kehoe (offensive line), Greg Mark (defensive line), Don Soldinger (running backs), Mark Stoops (defensive backs), Dan Werner (quarterbacks)



**Ken Dorsey** 



**Edward Reed** 

#### **General Information**

Location: Coral Gables, Fla. Enrollment: 13,715

President: Edward T. Foote II Conference: BIG EAST Nickname: Hurricanes

Colors: Orange, Green and White

Stadium (Capacity): Orange Bowl (72,319)

Surface: Grass Press Box Phone: TBA

2000 Overall Record/Conference Record (Finish): 11-1/7-0 BIG

Director of Athletics: Paul Dee Office Phone: (305) 284-2689



Doug Walker

**Assistant Athletics Director for** Communications: Mark Prav SID Football Contact: Doug Walker Office Phone: (305) 284-3244 Home Phone: (305) 598-8527 E-mail Address: dwalker@miami.edu Assistant SIDs: Kiersten Coleman, Sam

Henderson, Joe Hornstein

SID Mailing Address: P.O. Box 248167,

Coral Gables, FL 33124 SID Fax: (305) 284-2807

School Website: www.hurricanesports.com



The Orange Bowl

#### Outlook

Offensive Set: Pro-Set Defensive Set: 4-3 Multiple Lettermen Returning: 47 Lettermen Lost: 17 Starters Returning: 14 Starters Lost: 8

Offensive Starters Returning (Position): Joaquin Gonzalez (OL), Martin Bibla (OL), Bryant McKinnie (OL), Brett Romberg (OL), D.J. Williams (FB), Ken Dorsey (QB)

Defensive Starters Returning (Position): Jamaal Green (DL), William Joseph (DL), Cornelius Green (DL), Chris Campbell (LB), Howard Clark (LB), Phillip Buchanon (DB), Edward Reed (DB), Mike Rumph (DB) Returning Specialists (Position): Todd Sievers (PK), Freddie Capshaw (P), Chris Harvey (LS), Andre Johnson (KOR), Darryl Jones (KOR)

#### 2000 Results

(11-	1, 7-0 BIG EAST)	
61	McNEESE STATE	14
29	at Washington	34
47	at West Virginia	10
64	at Rutgers	6
27	FLORIDA STATE	24
45	at Temple	17
42	LOUISIANA TECH	31
41	VIRGINIA TECH	21
35	PITTSBURGH	7
26	at Syracuse	0
52	<b>BOSTON COLLEGE</b>	6
37	vs. Florida	20
	(Nokia Sugar Bowl)	

#### 2001 Schedule

at Penn State
RUTGERS
WASHINGTON
at Pittsburgh
TROY STATE
at Florida State
WEST VIRGINIA
TEMPLE
at Boston College
SYRACUSE
at Virginia Tech

<b>Top Returning Rusher</b> Clinton Portis	<b>Att. Yds. Avg.</b> 77 485 6.3	<b>TD</b> 2
<b>Top Returning Passer</b> Att. Ken Dorsey 322	Com.         Pct.         Yds.         TD           188         58.4         2,737         25	<b>INT</b> 5
<b>Top Returning Receiver</b> Jeremy Shockey	<b>Rec.</b> Yds. Avg. 21 296 14.1	<b>TD</b> 3
Top Returning Tackler Edward Reed	UT AT TOT TFL/ 56 24 80 8-	

# Series vs. '01 Opponents

#### **Connecticut**

First Meeting

#### **Western Michigan**

First Meeting

#### Rutgers


Tech leads 8-3-0					
1920	aL	6-	19		
1953	aL	13-	20		
1992	aL	49-	50		
1993	hW	49-	42		
1994	hW	41-	34		
1995	aW	45-	17		
1996	hW	30-	14		
1997	aW	59-	19		
1998	hW	47-	7		
1999	aW	58-	20		
2000	hW	49-	0		

#### UCF

Tech leads 1-0-0

#### **West Virginia**

WVU le	ads 26-1	9-1	
1912	hW	41-	0
1915	aL	0-	19
1916	nL	0-	20
1917	nL	3-	27
1952	aL	7-	27
1953	nL	7-	12
1957	aL	0-	14
1958	nL	20-	21
1959	aW nW	12-	0
1960	nW	15-	0
1961	aL	0-	28
1962	nL	0-	14
1963	aW	28-	3
1964	hL	10-	23
1965	aL	22-	31
1966	hT	13-	13
1967	aW hW	20-	7
1968	nvv	27-	12
1973 1974	aL hL	10- 21-	24 22
1974	aL	21- 7-	10
1975	a∟ hW	7- 24-	7
1977	aL	14-	20
1978	a∟ hW	16-	3
1979	aL	23-	34
1980	hW	34-	11
1981	aL	6-	27
1982	hL	6-	16
1983	aL	0-	13
1984	hL	7-	14
1985	aL	9-	24
1986	hW	13-	7
1987	aL	16-	28
1988	hL	10-	22
1989	aW	12-	10
1990	hW	26-	21
1991	aW	20-	14
1992	hL	7-	16
1993	aL	13-	14
1994	hW	34-	6
1995	aW	27-	0
4000	1 1 1 1 /	0.4	



#### Offensive tackle **Anthony Davis**

1997	aL	17-	30
1998	hW	27-	13
1999	aW	22-	20
2000	hW	48-	20

#### **Boston College**

		- 5	
Tech I	eads 6-2-0		
1993	aL	34-	48
1994	aW	12-	7
1995	hL	14-	20
1996	aW	45-	7
1997	hW	17-	7
1998	aW	17-	0
1999	hW	38-	14
2000	aW	48-	34

#### Curacuse

<b>Syracuse</b>						
Series i	Series is tied 7-7-0					
1964	aL	15-	20			
1985	hW	24-	14			
1986	aW	26-	17			
1987	hL	21-	35			
1988	aL	0-	35			
1992	aL	9-	28			
1993	hW	45-	24			
1994	aL	20-	28			
1995	hW	31-	7			
1996	aL	21-	52			
1997	hW	31-	3			
1998	aL	26-	28			
1999	hW	62-	0			
2000	aW	22-	14			

#### **Pittsburgh**

	<b></b> 5					
Tech le	Tech leads 7-1-0					
1993	aW	63-	21			
1994	hW	45-	7			
1995	aW	26-	16			
1996	hW	34-	17			
1997	aL	23-	30			
1998	hW	27-	7			
1999	aW	30-	17			
2000	hW	37-	34			

#### **Temple**

-					
Tech leads *11-3-0					
1934	aL	0-	34		
1984	aW	9-	7		
1986	*nF	13-	29		

1989	hW	23-	0		
1990	aL	28-	31		
1992	aW	26-	7		
1993	hW	55-	7		
1994	hW	41-	13		
1995	nW	38-	16		
1996	hW	38-	0		
1997	aW	23-	13		
1998	hL	24-	28		
1999	aW	62-	7		
2000	hW	35-	13		
*Temple forfeited a game					

due to an ineligible player.

#### Virginia

Tech	leads 41-3	6-5	
1895	aL	0-	38
1896	aL	0-	44
1899	aL	0-	28
1900	aL	5-	17
1901	hL	0-	16
1902	aL	0-	6
1903	nL	0-	21
1904	nL	0-	5
1905	aW	11-	0
1923	aW	6-	3
1924	hL	0-	6
1925	aL	0-	10
1926	hW	6-	0
1927	aL	0-	7
1928	hW	20-	0
1929	aW	32-	12
1930	hW	34-	13
1931	аТ	0-	0
1932	hW	13-	0
1933	аТ	6-	6
1934	hW	19-	6
1935	аТ	0-	0
1936	hW	7-	6
1937	aW	14-	7
1938	hL	6-	14
1939	aW	13-	0
1940	nW	6-	0



1963

1964

1965

1966

1970

1971

1972

1973

1974

1975

1976 1977

1978

1979

1980

1981

1982

1983

hW

aW

hL


hW

aL

hW

hW

Tailback Keith Burnell was one of Tech's most improved players during the spring.



Defensive lineman Kevin Lewis heads for the quarterback.

4						
1941	nL	0-	34	1984	nL 23	- 26
1942	nW	20-	14	1985 a	aW 28	- 10
1945	nL	13-	31	1986 h	nW 42	- 10
1946	nΤ	21-	21	1987 a	aL 13	- 14
1947	nL	7-	41	1988 h	nL 10	- 16
1948	nL	0-	28	1989 a	aL 25	- 32
1949	nL	0-	26	1990 h	nW 38	- 13
1950	nL	6-	45	1991 a	aL 0	- 38
1951	nL	0-	33	1992 h	nL 38	- 41
1952	nL	0-	42	1993 a	aW 20	- 17
1953	aW	20-	6	1994 h	nL 23	- 42
1954	nW	6-	0	1995 a	aW 36	- 29
1955	nW	17-	13	1996 h	nW 26	- 9
1956	nW	14-	7	1997 8	aL 20	- 34
1957	nL	7-	38	1998 h	nL 32	- 36
1958	nW	22-	13	1999 a	aW 31	- 7
1959	nW	40-	14	2000 h	nW 42	- 21
1960	nW	40-	6	M12		
1961	nW	20-	0	miami		
1962	nW	20-	15	Miami lead	s 13-5-0	

17- 20

22-14

24-

0-7

20-

27-15

27-28

24- 17

14- 14

18- 20 30-

21- 14

20-

17

0

24

Midii	11		
Miami I	eads 1	3-5-0	
1953	aL	0-	26
1966	nL	7-	14
1967	hL	7-	14
1968	aL	8-	13
1974	aL	7-	14
1980	nL	10-	20
1981	aL	14-	21
1982	hL	8-	14
1987	aL	13-	27
1992	hL	23-	43
1993	aL	2-	21
1994	aL	3-	24
1995	hW	13-	7
1996	aW	21-	7
1997	hW	27-	25
1998	aW	(ot)27-	20
1999	hW	43-	10

2000 aL

21- 41

hW