






# VIRGINIA TECH

FOOTBALL





Sept. 3 LIBERTY

10 vs. Tennessee (BRISTOL, TN)

**BOSTON COLLEGE** MILITARY APPRECIATION, WHITE EFFECT

**24 EAST CAROLINA** HOMECOMING, ORANGE EFFECT Oct. 8 at North Carolina

15 at Syracuse

20 MIAMI (THURSDAY) MAROON EFFECT

27 at Pittsburgh (THURSDAY)

Nov. 5 at Duke

12 GEORGIA TECH

19 at Notre Dame

**26 VIRGINIA** 

Dec. 3 ACC Championship Atlantic vs. Coastal (CHARLOTTE, NC)

# 2016 FOOTBALL MEDIA GUI



2016 Schedule
23 Straight Bowls
Commonwealth Cup Dominance5
Tech Traditions
National Attention
Hokies in the NFL
Football Is Family
Conference Titles 13
Lunch Pail D 14
Notable Alumni
Practice Facility
NIKE Uniforms
Lane Stadium Advantage
#HardSmartTough
Hokie Fuel, Nutrition
This Is Home
Merryman Athletic Center
Student-Athlete Development 26
Helmets of the Hokies
Future Schedules
COACHES & SUPPORT STAFF
Justin Fuente
Coaching Staff
Defensive Dominance
Senior Director of Football Operations 42
Football Support

Sports Medicine	4
Athletic Performance 4	15
Strength & Conditioning Coaches 4	
Football Support Staff4	
Academic Support Services	
Head Impact Research	
nead impact Research	,,
MEET THE HOKIES	
Player Profiles 5	60
2016 Recruiting Class	
Rosters	
Pronunciation Guide	
Football Honors & Awards	
2015 SEASON REVIEW	
Individual & Team Statistics	)4
2015 Defensive Leaders	
Participation Chart	
Specialty Stats	
2015 Superlatives	
Game-by-Game Box Scores	
2015 Independence Bowl	
The Last Time, Tech	
The Last Time, Opponent	8

חוטוטתו מ וחב תבנטעט סטטע
Scoring
Tech's NCAA Marks
Rushing
Passing
Receiving
Total Offense
Interceptions
Punt Returns
Kickoff Returns129
Punting & Kickers
Team Defense
Individual Records
Team Records
Season Records
Miscellaneous Records
Last Time/Longest Plays
Lettermen Since 1932
Hokie All-Americans
Tech's National Award Winners 146
Retired Numbers & Jerseys 147
Year-by-Year Scores & Results 148
Tech Coaching Records
Record vs. All Opponents
Tech and the AP Rankings 156
Lane Stadium/Stadium Records 157
Tech's Bowl Summaries

HICTORY & THE BECORD BOOK



WINNING TRADITION

rival, ACC championships,

sending players to the NFL,

fanatical fan support and an

unprecedented track record of

families sending multiple members

to play for the Hokies are all part of

Virginia Tech's winning tradition.

America's longest active bowl

national exposure, a history of

streak, domination of an in-state





### FIRST-CLASS FACILITIES

Lane Stadium/Worsham Field provides Virginia Tech with one of the most revered homefield advantages in all of college football. The Hokies arguably boast the finest indoor practice facility of any college or NFL team in the nation, and it's literally just footsteps from a fabulous locker room.



# **COACHING STAFF**

Head coach Justin Fuente leads a staff that combines some cornerstones of Tech's past success with talented new coaching arrivals to Blacksburg. They share one common mission - identify and recruit the best student-athletes to Virginia Tech and then help prepare them for success.



# **PLAYER BIOS**

The Hokies return 15 starters from last season's squad, including WR Isaiah Ford who led the ACC in receiving yards (1,164), setting a Tech single-season record in the process. Seniors FB Sam Rogers and DE Ken Ekanem are among numerous homegrown Hokies who hail from the state of Virginia.

Editors: Pete Moris, Jimmy Robertson, Marc Mullen; Graphic Design: Ben Smith, John Sours; Photography Director: Dave Knachel

Production Manager: Anne Panella; Contributors: University Relations, Evan Nicely, Anne Panella, STATS, LLC. Clark Ruhland (helmet art on page 196);

Printing: Worth Higgins & Associates of Richmond, Va.

Virginia Tech does not discriminate against employees, students, or applicants on the basis of age, color, disability, gender, national origin, political affiliation, race, religion, sexual orientation, genetic information, veteran status, or any other basis protected by law.

Anyone having questions concerning discrimination or accessibility should contact the Office of Equity and Access in Human Resources, North End Center, Suite 2300 (0138), 300 Turner Street NW, Blacksburg, VA 24061, (540) 231-9331.







١

# QUICK FACTS

ocation:	Blacksburg, Va.
Enrollment:	31,000+
President:	Dr. Tim Sands
Director of Athletics:	Whit Babcock
	Hokies
	. Chicago Maroon & Burnt Orange
	Atlantic Coast (Coastal)
	d: 719-457-46 (122 seasons)
	Lane Stadium/Worsham Field
	Natural (Patriot Bermuda)
	lustin Fuente – 1st season at Tech
	7-6 (Independence Bowl Champs)
	Multiple
	4-2-5
	HokieSports.com
	@VT_Football
	ing
	Defense (20) Specialists (3)
	Defense (10) Specialists (1)
	Defense (6)Specialists (1)
Offense (3)	Defense (4) Specialists (1)

# POWER 5 WIN LEADERS

1996-PRESENT

196 Ohio State191 Oklahoma188 Florida187 VIRGINIA TECH

# TICKETS

HOKIETICKETS.COM 540.231.6731



HOKIES IN THE NFL

**BEAMER LEGACY** 

 Hokies in the NFL
 10, 168

 First-Round Draft Picks
 142

Beamer Accomplishments182Beamer Coaching Forest183Beamer Way & Locker Room184

HokieVision191IMG College Sports Marketing192Football Radio Affiliates192Virginia Tech IMG Sports Network193What's a Hokie?193Athletics Communications194

Battle at Bristol . . . . . . . . . . . . . 200

UNIVERSITY & MEDIA INFORMATION

# IUJ SEASON REVIEW

The 2015 season included a raucous home game against the defending national champions, a waterlogged ACC win, a crazy four-OT thriller, a fond farewell for Frank Beamer, a 12th straight win over Virginia and a highscoring Independence Bowl win that came down to the very end.



# 119 RECORDS/HISTORY

Virginia Tech's history and football records are inextricably linked. A litany of NFL greats like Carroll Dale, Bruce Smith, Michael Vick and DeAngelo Hall firmly etched their names in Tech history during their memorable careers with the Hokies.



# **BEAMER LEGACY**

Few figures in college football history are as beloved by their alma maters as Frank Beamer is by Virginia Tech. Even fewer individuals may have impacted their institutions more than Beamer did in his 29 seasons as the head coach of the Hokies.



# 185 UNIVERSITY/MEDIA

Virginia Tech continues to thrive under the leadership of President Tim Sands, while Director of Athletics Whit Babcock enters his third year in Blacksburg. Plus, complete information on how you can follow the Hokies through all of our official platforms and social media accounts.



Photo Credits: Photographs in the 2016 Football Media Guide were taken by Dave Knachel, photography director for the Athletics Department, with the assistance of Lauren Rakes, Brooke Leonard, Keith Ulmer, Clare Cline and Malik Keaton. Other photographic contributors include Grant Pearrell, Brittany Tatum, Michael Shroyer, Whitney Davis, Laura Wolff, Ivan Morozov, Tyler Henderson, Woody Veasey, Gene Dalton, Damian Salas, Scott Cunningham, Pro Football Hall of Fame, NFL Communications, Jennifer Bolling of Picsee Studio, Fallon Kreye Photography, Metzger Studios and the photographers of Virginia Tech Visual Communications.



# **23** STRAIGHT BOWLS

Virginia Tech's 23-game bowl streak is America's longest active string of bowl berths recognized by the NCAA and is the fifth-longest in college football history. Georgia owns the next-closest active streak at 19 straight seasons.



Virginia Tech 45, Indiana 20



Tennessee 45, Virginia Tech 23



Nebraska 41, Virginia Tech 21



North Carolina 42, Virginia Tech 38, Virginia Tech 3



Alabama 7



Florida State 46, Virginia Tech 29



Virginia Tech 41, Clemson 20



Florida State 30, Virginia Tech 17

2002 DIAMOND

Virginia Tech 20, Air Force 13



California 52, Virginia Tech 49



1996

Auburn 16, Virginia Tech 13



Virginia Tech 35, Louisville 24



Georgia 31, Virginia Tech 24



Kansas 24, Virginia Tech 21



Virginia Tech 20, Cincinnati 7



Virginia Tech 37, Tennessee 14

2011 DISCOVER

Stanford 40, Virginia Tech 12



Michigan 23, Virginia Tech 20



Virginia Ťech 13, Rutgers 10 (OT)



UCLA 42. Virginia Tech 12



Virginia Tech 33, Cincinnati 17



Virginia Tech 55, Tulsa 52

# #23STRAIGHT

\*\*As recognized by the NCAA\*



# **ALL-TIME LONGEST BOWL STREAKS**

	School	Seasons	Started	Ended
1.	Nebraska	35	1969	2003
2.	Michigan	33	1975	2007
3.	Alabama	25	1959	1983
4.	Florida State	24	1982	2005*
5.	Virginia Tech	23	1993	present
6.	Florida	22	1991	2012

\*Wins vacated by NCAA







# COMMONWEALTH CUP DOMINANCE

## Putting Virginia Tech's Commonwealth Cup Dominance in Perspective Among In-State FBS Rivalries

Over the past 17 seasons, Virginia Tech has dominated its in-state FBS rival like no other major program. While not an exhaustive list, here is a look at how the Hokies' 16-1 record vs. UVA stacks up over the past 17 years.

RECORD	TEAM	RIVAL	RIVARLY/TROPHY	<b>CURRENT</b>	WIN STREAK
1. 16-1 (.941)	Virginia Tech	Virginia	Commonwealth Cup	12 Games	Virginia Tech
2. 13-4 (.764)	Oklahoma	Oklahoma St.	Bedlam	1 Game	Oklahoma
13-4 (.764)	USC	UCLA	Victory Bell	1 Game	USC
4. 12-5 (.706)	Oregon	Oregon State	Civil War	8 Games	Oregon
12-5 (.706)	Washington	Washington St.	Apple Cup	3 Games	Washington
6. 10-7 (.588)	Stanford	California	Big Game	6 Games	Stanford
10-7 (.588)	Clemson	South Carolina	Palmetto Bowl	2 Games	Clemson
9. 10-8 (.556)	Florida State	Miami (includes bowl game	e)	6 Games	Florida State
10. 9-8 (.529)	Auburn	Alabama	Iron Bowl	2 Games	Alabama
9-8 (.529)	Michigan St.	Michigan	Paul Bunyan	3 Games	Michigan St.
9-8 (.529)	Florida	Florida State	Sunshine Showdown	3 Games	Florida State
9-8 (.529)	Ole Miss	Miss. State	Egg Bowl	2 Games	Ole Miss
40 OTD	LIGHT	WING			

# 12 STRAIGHT WINS

Date	Score	Site	Date	Score	Site
11/27/04	24-10	Blacksburg	11/27/10	37-7	Blacksburg
11/19/05	52-14	Charlottesville	11/26/11	38-0	Charlottesville
11/25/06	17-0	Blacksburg	11/24/12	17-14	Blacksburg
11/24/07	33-21	Charlottesville	11/30/13	16-6	Charlottesville
11/29/08	17-14	Blacksburg	11/28/14	24-20	Blacksburg
11/28/09	42-13	Charlottesville	11/28/15	23-20	Charlottesville







# **HOKIE STONE**

Before each home football game, Tech's players and coaching staff enter Lane Stadium through the tunnel to Worsham Field. As they pass beneath a Hokie Stone they touch for good luck, they see these words: "For those who have passed. For those to come ... Reach for Excellence."



## HOKIE VILLAGE

Located on the turf soccer practice field, across Beamer Way from Lane Stadium, Hokie Village opens up 3.5 hours before kickoff, is free for all, and begins Tech's gameday experience.





### **HOKIE WALK**

Established in 2001, when the football team arrives on campus about 2.5 hours before kickoff, the Hokies take the short walk up Beamer Way sandwiched on either side by the Tech faithful.



# **VIRGINIANS**

Known as "The Spirit of Tech" and established in 1974, the Marching Virginians draw from the general student body and perform at halftime of every home football game.



# THE HIGHTY **TIGHTIES**

A Regimental Band, the Highty Tighties are Tech's longest-serving musical organization and the oldest college band in the Commonwealth and is a company in the third battalion of the Virginia **Tech Corps** of Cadets.

In 1963, three Virginia Tech students and Corps of Cadets members built a cannon and it made its debut against VMI in the two schools' annual Thanksgiving Day game. The students named the cannon "Skipper" after President John F. Kennedy was assassinated on November 22, 1963. Ever since, Skipper fires outside of Lane Stadium at the opening of Hokie Village, after the national anthem and whenever the Hokies score.



## HOKIE POKEY

The spirit teams and the Marching Virginians' tuba section lead the Lane Stadium crowd in Blacksburg's rendition of the Hokie Pokey.





# NATIONAL ATTENTION

"NESTLED IN THE APPALACHIAN MOUNTAINS IN SOUTHWESTERN VIRGINIA. BLACKSBURG IS A BEAUTIFUL COLLEGE TOWN SETTING. TAILGATE PARTIES DOT VIRTUALLY EVERY OPEN SPACE AROUND LANE STADIUM AND THERE'S A REAL SENSE OF HOSPITALITY TOWARD VISITORS - AT LEAST UNTIL THE GAME STARTS. THE HOKIES ROARING ONTO THE FIELD TO THE STRAINS OF METALLICA'S 'ENTER SANDMAN' MAKES KICKOFF SEEM ALMOST ANTICLIMACTIC. IT IS ONE OF THE BEST SCENES IN COLLEGE FOOTBALL." RECE DAVIS - ESPN'S COLLEGE GAMEDAY



# ESPN'S THURSDAY NIGHT FOOTBALL

Since the inception of ESPN's Thursday Night Football package in 1991, the Hokies are 21-9 (.700) in such games. The only other team that has even played in as many Thursday night games as Virginia Tech has won is Georgia Tech, and the Hokies are a perfect 6-0 in Thursday contests against the Yellow Jackets.

### **Most Appearances**

- Virginia Tech
- 2. 27 Georgia Tech
- 3. 20 Texas A&M

### **Most Home Games**

- Georgia Tech
- Virginia Tech 2. 16
- 3. 13 BYU, N.C. State
  - & Miss. State



# ATHLON'S TOP 5 CFB TWITTER ACCOUNTS, 2015

1. Clemson @ClemsonFB

2. Baylor @BUFootball

3. Virginia Tech @VT\_Football 4. Ohio State @OhioStAthletics

5. Michigan State @MSU Football



**Washington Post** 

# Hokies fans want one more "College GameDay' for Frank Beamer





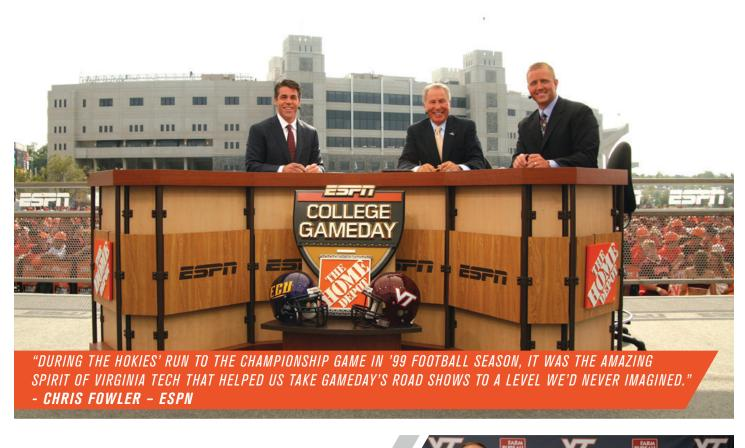

















# HOKIES IN THE NFL

# NO. 1 OVERALL PICKS

Dating back to 1970, no current ACC team owns more No. 1 overall picks in the NFL Draft than Virginia Tech.



# BRUCE SMITH

### **#1 Overall Pick** 1985 NFL Draft

- Pro Football Hall of Fame -Class of 2009
- NFL's all-time sack leader -200.0 career
- #78 retired by both Virginia Tech & Buffalo Bills
- Four Super Bowls, 11 Pro Bowls and 9-time All-Pro selection
- Two-time AP NFL Defensive Player of the Year



# MICHAEL VICK

### #1 Overall Pick - 2001 NFL Draft

- Four-time Pro Bowl selection
- 143 regular NFL games (115 starts)
- Most career rushing yards by a QB in NFL history (6,109)
- #7 jersey retired by Virginia Tech

# NO. 1 NFL DRAFT PICKS **SINCE 1970**

**VIRGINIA TECH** 

MIAMI







S

Kam

Chancellor

Seattle





QB

**Tyrod** 

**Taylor** 

Buffalo

Virginia Tech attracted 44,700 fans to its 2016 Spring Game, including numerous former greats like Tyrod Taylor, Kam Chancellor, André Davis and many more.

CB

**Brandon** 

**Flowers** 

San Diego

# FLORIDA STATE

N.C. STATE



# TYROD'S TIME

QB Tyrod Taylor enjoyed a breakout season for the Buffalo Bills in 2015, becoming the latest Tech alum to earn a Pro Bowl berth. Over the course of the year, he caught up with several Hokies who

previously represented Tech in the Pro Bowl.



Т

**Duane** 

**Brown** 

Houston



СВ

**DeAngelo** 

Hall

Washington






# HOKIES ON CURRENT NFL ROSTERS

(as of June 14, 2016)

Т	Nick Becton	Chicago
WR	Jarrett Boykin	Buffalo
Τ	Duane Brown	Houston
S	Kam Chancellor	Seattle
S	Antone Exum, Jr.	Minnesota
СВ	Brandon Flowers	San Diego
CB	Kendall Fuller	Washington
WR	Corey Fuller	Detroit
CB	Kyle Fuller	Chicago
T	Laurence Gibson	Atlanta
CB	DeAngelo Hall	Washington
S	Kyshoen Jarrett	Washington
TE	Ryan Malleck	N.Y. Giants
LB	Dadi Nicolas	Kansas City
G	Vinston Painter	Miami
WR	Eddie Royal	Chicago
QB	Tyrod Taylor	Buffalo
	Tyrou Taylor	Dullaio
QB	Logan Thomas	N.Y. Giants





# TWO-TIME NFL COACH OF THE YEAR

Bruce Arians took a long and winding path before finally becoming an NFL head coach. This former Tech quarterback has a penchant for getting the best out of passers at the pro level with his notable pupils including Super Bowl champions Peyton Manning and Ben Roethlisberger, as well as the likes of Carson Palmer and Andrew Luck.

# **BRUCE ARIANS**

Quarterback - Virginia Tech (1972-74) Head Coach - Arizona Cardinals (2013-present)

- Associated Press NFL Coach of the Year Indianapolis Colts (2012)
- Associated Press NFL Coach of the Year Arizona Cardinals (2014)



Bruce Arians pictured (left) as a Virginia Tech quarterback, and most recently as head coach of the Arizona Cardinals, proudly sporting his Hokies' swag.



# OTHER HOKIES IN NFL ROLES

Malcolm Blacken Washington Director of Player Development Assistant O-Line/Tight Ends/Run Game **Eugene Chung** Philadelphia **Keith Gray** Philadelphia Assistant Strength & Conditioning **Anthony Midget** Houston **Assistant Secondary** Chris Peduzzi Philadelphia Head Athletic Trainer **Nick Rapone** Arizona **Defensive Backs Nick Sorensen** Seattle Asst. Special Teams/Asst. DBs Assistant Offensive Line Todd Washington Baltimore

EUGENE CHUNG

# 2016 FOOTBALL MEDIA GUIDE



# FOOTBALL IS FAMILY

The Virginia Tech football program prides itself on the family atmosphere it instills. That atmosphere hasn't gone unnoticed as many sets of sons and brothers of former Hokies have followed in the footsteps of their fathers and older brothers and decided to play in Blacksburg. Since 1987, Tech has seen 25 sets of brothers (27 total) and seven fathers and their sons compete for the Hokies. Below is a comprehensive list of those families who have sent multiple relatives to Tech, with current Hokies in bold.

Nathaniel Adibi (lettered 2000-03) Brother: Xavier Adibi (lettered 2004-07)

Ken Barefoot (lettered 1965-67) Sons: Ken Barefoot, Jr. (lettered 1987-88) Jason Barefoot (on 1988-90 teams)

Jim Baron (lettered 1994-95) Nephew: Woody Baron (senior, lettered 2013-15)

Frank Beamer (lettered 1966-68) (head coach 1986-present) Son: Shane Beamer (lettered 1996-99) (associate head coach 2011-15)

Tom Beasley (lettered 1973-76) Son: Chad Beasley (lettered 1998-01)

Mike Borden (lettered 1979-80) Brother: Karl Borden (lettered 1987-88, 90)

Nekos Brown (lettered 2006-09) Brother: Wiley Brown (lettered 2010-11)

Mike Burnop (lettered 1970-72) Son: Greg Burnop (played in 2002)

Bo Campbell (lettered 1989-92) Son: Tariq Edwards (lettered 2010-11, 13)

Eugene Chung (lettered 1988-91) Son: Kyle Chung (r-junior)

Tom Cooper (lettered 1974-76) Son: Chad Cooper (lettered 2001-04)

Ron Davidson (lettered 1966-68) Son: Ron Davidson, Jr. (on the 1987-90 teams)

Ken Edwards (lettered 1967-69) Son: Tommy Edwards (lettered 1993-94) Trey Edmunds (lettered 2013-15) Brothers: Terrell Edmunds

(r-sophomore, lettered 2015) Tremaine Edmunds (sophomore, lettered 2015)

George Evans (lettered 1979-82) Son: Zac Evans (played in 2009)

Rich Fox (lettered 1986-89) Son: Coleman Fox (r-freshman)

Vincent Fuller (lettered 2001-04) Brothers: Kyle Fuller (lettered 2010-13) Corey Fuller (lettered 2012) Kendall Fuller (lettered 2013-15)

Dr. Mike Gentry (former Assistant AD) Son: Bo Gentry (lettered 2011)

George George, Jr. (played in the '70s) Son: George George III (lettered 2011-12)

Kirk Gray (on 1990-92 teams) Brother: Keith Gray (lettered in 1994)

Chad Grimm (lettered 2006) Brother: Cody Grimm (lettered 2006-09)

Billy Hardee, Jr. (lettered 1973-75) Son: Billy Hardee III (lettered 2000-02)

Scott Hawkins (lettered 1969 & 1971) Son: Cullen Hawkins (lettered 1996-97, 1999-00)

Danny Hill (lettered 1976-79) Brother: Scott Hill (lettered 1986-89)

Antoine Hopkins (lettered 2009-12) Brother: Derrick Hopkins (lettered 2010-13)

Bill Houseright (lettered 1973-77) Sons: Bill Houseright, Jr. (lettered 1995) Jake Houseright (lettered 1998-01) Jonas Houseright (lettered 2006-08)

Brother: Kevin Kish (r-freshman)

Kenny Lewis, Sr. (lettered 1977-79) Son: Kenny Lewis, Jr. (lettered 2006-08)

Bobby Martin (lettered 1986-89) Son: B.J. Martin (on 2013 team)

Orion Martin (lettered 2005-08) Brother: Cam Martin (lettered 2006-09)

Joe Moss (lettered 1958-59 & 1961) Sons: Andrew Moss (lettered in 1990) Billy Moss (lettered in 1992)

Myron Newsome (lettered 1995-96) Son: Deon Newsome (r-junior, lettered 2014-15)

D.J. Parker (lettered 2004-07) Brother: Matt Wright (on 2006 team)

Willie Pile (lettered 2000-02) Brother: Ben Barber (on 2009 team)

Dennis Semones (lettered in 1966) Son: Brandon Semones (lettered 1993-96)

Ryan Shuman (lettered 2006-08) Brother: Mark Shuman (lettered 2013)

Bruce Smith (1981-84) Son: Alston Smith (lettered 2013, 2015)

Lenny Smith (lettered 1968-70) Son: Ryan Smith (lettered 1997-98)

Terry Smith (lettered in 1990) Brother: Eric Smith (lettered in 1992)

Connor Kish (r-freshman)

Billy Leeson (lettered 1982-84) Son: Nick Leeson (lettered 2003. 2005-06)

Kevin Lewis (lettered 2000-04) Brother: Jonathan Lewis (lettered 2002-05)

> Billy Swarm (lettered 1991-92) Brother: Joe Swarm (lettered 1992-93)

Anthony Thibodeau (lettered in 2000) Brother: John Thibodeau (on 2003-04 teams)

> Devin Vandyke (played 2012-14) Brother: Ronny Vandyke (lettered 2012, 2014-15)

Brother: Donald Wayne Snell (lettered 1984-86)

Nephew: Brenden Motley (lettered 2014-15)

Michael Vick (lettered 1999-00) Brother: Marcus Vick (lettered 2003, 05)

Sidney Snell (lettered 1977-80)

Son: Zach Snell (played 2012-14)

Ed Wang (lettered 2006-09) Brother: David Wang (lettered 2011-14)

Blake Warren (lettered 2002-05) Brothers: Brett Warren (lettered 2004-05, 2007-08) Beau Warren (lettered 2007-10)

T.J. Washington (lettered 1994-96) Brother: Todd Washington (lettered 1995-97)

Rich Williams (lettered 1987-88) Brother: Ryan Williams (lettered 1991-94)

Denny Windmuller (1978-79) Nephew: Hunter Windmuller (on 2012-13 teams)

Cam Young (lettered 1988-89) Son: Trent Young (r-sophomore, lettered 2015)







The Fullers (left) became the first quartet of brothers in NFL history to all be drafted after playing at the same school. Their story entitled "Fuller House" was featured in Sports Illustrated in 2016. In 2015, the Edmunds brothers (Terrell, Tremaine and Trey) became just the third known trio of brothers since 1970 to all take the field at the same time for a major college football team, joining the Selmon brothers (Oklahoma) and the McCray brothers (Central Florida).











# **CONFERENCE TITLES**

# MOST ACC CHAMPIONSHIPS SINCE 2004

VIRGINIA TECH

4

FLORIDA STATE

. Fit

**CLEMSON** 












Year	Record	Conference	Coach
1909	6-1	South Atlantic	Branch Bocock
1916	7-2	South Atlantic	Jack Ingersoll
1918	7-0	South Atlantic	Charles Bernier
1963	8-2	Southern	Jerry Claiborne
1995	10-2	Big East	Frank Beamer
1996	10-2	Big East	Frank Beamer
1999	11-1	Big East	Frank Beamer
2004	10-3	ACC	Frank Beamer
2007	11-3	ACC	Frank Beamer
2008	10-4	ACC	Frank Beamer
2010	11-3	ACC	Frank Beamer













HISTORY

(S) (C) (A) (D)

BEAMER

MEDIA

# 2016 FOOTBALL MEDIA GUIDE

# **LUNCH PAIL D**



The famed Virginia Tech Lunch Pail has come to symbolize the bluecollar approach of the Hokies' defense under longtime defensive coordinate Bud Foster.



In 1995, Foster served as co-defensive coordinator with Rod Sharpless, whose mother-in-law found the original Lunch Pail in Mercerville, New Jersey. The pail once belonged to a coal miner and after a record-setting defensive season, the Lunch Pail became an iconic part of Hokies' lore.



The Pail travels wherever the Hokies go and its care is only entrusted to a defensive leader.




Before the start of every season, a signed mission statement from the defense is placed in The Pail. Then every week, unit goals, team goals and keys to success are placed in The Pail, plus the turf from any road victories.



Since 2007, The Pail has also contained the names of the 32 fallen Hokies taken in the April 16 tragedy.



Corey Moore – whose jersey No. 56 is retired by Tech – is the only player who has ever earned lifetime possession of an incarnation of The Pail from Foster.



# SHUTOUTS DURING THE BUD FOSTER ERA (30)

Date	Score	Opponent	Date	Score	Opponent	Date	Score	Opponent
9/23/89	23-0	Temple	9/4/99	47-0	James Madison	10/16/04	62-0	Florida A&M
11/4/89	18-0	Vanderbilt	10/16/99	62-0	Syracuse	9/10/05	45-0	at Duke
10/7/95	14-0	at Navy	9/16/00	49-0	Rutgers	9/17/05	45-0	Ohio
10/28/95	27-0	at West Virginia	9/8/01	31-0	Western Michigan	9/2/06	38-0	Northeastern
10/12/96	38-0	Temple	9/22/01	50-0	at Rutgers	9/16/06	36-0	Duke
9/27/97	50-0	Arkansas State	10/6/01	35-0	at West Virginia	11/11/06	23-0	Kent State
11/1/97	37-0	UAB	11/10/01	35-0	at Temple	11/25/06	17-0	Virginia
9/12/98	37-0	at Clemson	9/28/02	30-0 a	at Western Michigan	9/25/10	19-0	at Boston College
10/8/98	17-0	at Boston College	9/6/03	43-0	James Madison	11/26/11	38-0	at Virginia
10/24/98	41-0	at UAB	9/11/04	63-0	Western Michigan	9/22/12	37-0	Bowling Green









In 2015,
The Pail
made its debut
on ESPN's
SportsCenter
set with Chris
McKendry,
Coach Beamer
and Jay
Crawford.





# NOTABLE ALUMS OF VI

/



Herb Thomas

Christopher Kraft presented a moon rock to Virginia Tech in 2006.



Charlie Yates (left) and Irving Peddrew

# HERBERT J. THOMAS, JR.

#### (Class of 1944)

Thomas, a former football player, received the Medal of Honor for action on Bougainville Island in the South Pacific during World War II. During a battle, Thomas threw a grenade, but the jungle vines dropped it back among his men. Thomas jumped on the grenade, giving his life to save the lives of his men.

### CHRISTOPHER KRAFT

### (Class of 1944)

Kraft, a former baseball player, is a retired NASA engineer who established the agency's "Mission Control" operation. He served as the agency's first flight director and oversaw the first human spaceflight, orbital flight and spacewalk. The Mission Control Center at the Lyndon B. Johnson Space Center in Houston is named after Kraft, who graduated from Tech with a degree in aeronautical engineering.

# ROBERT RICHARDSON

#### (Class of 1958 and 1960)

Richardson brought international notoriety to Virginia Tech when he shared the 1996 Nobel Prize in Physics with two others for their 1972 discovery of the property of superfluidity in helium-3 atoms. He received both his undergraduate and master's degrees in physics from Virginia Tech and spent nearly his entire career as a professor and physics researcher at Cornell.

### IRVING PEDDREW

### (Class of 2016)

Peddrew was the first African-American student to attend Virginia Tech and the first to attend any historically all-white four-year public institution in the 11 former states of the Confederacy when he enrolled in 1953. Peddrew studied at Tech for three years before moving to California to join the workforce. In 2016, the university presented him with an honorary Bachelor of Science degree in electrical engineering.

### CHARLIE YATES

### (Class of 1958)

Yates was the first African-American graduate of Virginia Tech, receiving his degree in mechanical engineering 1958. He later became a college professor and twice returned to Virginia Tech to work. The final time was in 1987 when he served as an associate professor in the aerospace and engineering department. He remained at Tech until his retirement in 2000. In 2010, he passed away after a long bout with leukemia.

### HOMER HICKAM

### (Class of 1964)

As a Corps of Cadets member, Hickam designed Skipper, the iconic cannon Virginia Tech fires during football games when it scores and also at other functions. After graduating with a degree in industrial engineering, Hickam served in the military during the Vietnam War, and after he returned, he worked for NASA. But he is best known as an author, with his memoir "Rocket Boys," becoming a New York Times best seller. The 1999 movie entitled "October Sky" was based off Hickam's book.

### DAVE CALHOUN

### (Class of 1979)

Calhoun is the senior managing director and head of private equity portfolio operations of Blackstone. He also has worked as a vice chairman of The General Electric Company. He graduated with a degree in accounting and serves on the Pamplin College of Business Advisory Council.

### **ROB WITTMAN**

### (Class of 1981)

Wittman earned his degree in biological sciences and worked for 26 years in state government as a field director for the division of shellfish sanitation in the Virginia health department and as an environmental health specialist for local health departments in the commonwealth. He transitioned to politics, and today, the former Corps of Cadets member is a U.S. Congressman, representing Virginia's 1st Congressional District.

### LETITIA "TISH" LONG

### (Class of 1982)

Long began her career in the U.S. Navy before she even graduated with her degree in electrical engineering, serving as an intern developing capabilities for the submarine force. She eventually moved into intelligence arena, and in 2010, became the director of the National Geospatial-Intelligence Agency. She became the first woman to lead a major U.S. intelligence agency. In 2014, she retired after 36 years of federal service.

## **HODA KOTB**

### (Class of 1986)

Kotb works as a co-anchor for the fourth hour of the TODAY show with Kathie Lee Gifford and she also serves as a correspondent for Dateline NBC, an investigative show. In addition, she has written three books and once served as Virginia Tech's commencement speaker (2008). She graduated from the university with a degree in broadcast journalism.

### STEVE MOLLENKOPF

### (Class of 1992)

Mollenkopf began his career with Qualcomm more than 20 years ago as an engineer and eventually led the chipset business, overseeing the launch of the 4G technology. In 2010, he moved into the role of chief operating officer and he now serves as the CEO of the company. He graduated from the university with a degree in electrical engineering.

### ROGER CRAIG

### (Class of 1999)

Craig graduated with degrees in biological sciences and biochemistry and has published eight papers in the field of bioinformatics. But he is best known for holding the record for highest single-day winnings on the quiz show Jeopardy, which he set on Sept. 14, 2010. In 2011, he returned to win the Jeopardy! Tournament of Champions.









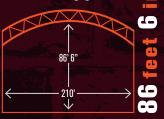
# VIRGINIA TECH PRACTICE FACILITY



737 jets can fit inside the building (nose to tail)



Over 86 feet from the field to the bottom of the truss — a must for the kicking game!



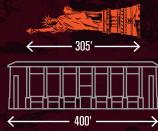
Square feet of glass and translucent panels, which is just over half an acre



Square feet of Hokie Stone on the facade

Tons
of specially engineered steel were utilized

The Statue of Liberty could easily fit inside the facility







7,905,108
Cubic feet of space, enough room to fill

89
OLYMPIC
POOLS

60,000

Square feet of precast concrete panels with the majority of weighing over



Porticoes feature the same values as the eight pylons of Virginia Tech's War Memorial: Brotherhood, Honor, Leadership, Sacrifice, Service, Loyalty, Duty and Ut Prosim





# LANE STADIUM

# TRUE HOMEFIELD ADVANTAGE

# NO. 1

# **Best Homefield Advantage in College** Football (Rivals.com)

Lane Stadium doesn't blow people away by the brute strength of a massive stadium, but with knowledgeable fans that always reach a frenzied pitch at the right time, the Hokies make the most of their numbers.

Every good stadium has at least one end designed for deafening noise levels, and the enclosed South End Zone at Lane Stadium fits the bill perfectly. Holding more than 11,000 screaming Virginia Tech fans, the section amplifies noise and renders audibles useless. That's not to mention the isolation factor. With the nearest major airport nearly 45 minutes away, opponents' fans are never out in force at Lane Stadium.

# NO. 2

**Best College Football Town in America** (USA Today Survey)

# NO. 2

# **Scariest Venue for Opposing Teams** (ESPN the Magazine)

The two loudest places I've ever seen a game are Lane Stadium and the Orange Bowl, but the Hokies' home crowd is a lot more consistent. The whole place rocks when they crank up "Enter Sandman." I remember watching a decent BC team go there on a Thursday night and completely melt down.



# NO. 6

**College Football Stadium & Tailgate Fans Should Visit Before They Die** (Bleacher Report)

# NO. 7

**Loudest College Football Stadium** (Bleacher Report)










# LANE STADIUM FAST FACTS

Capacity
<b>Seasons</b> 52nd in 2016
Inaugural Season 1965
Construction Began April 1964
New Press Box/
West Side Completed 2006
South End Zone
Expansion Completed 2002
All-Time Tech Games
<b>Tech's Record</b> 210-80-6 (.720)
Longest Tech Win Streak 16 games
(9/4/99 – 10/13/01)
Elevation Above Sea Level 2,057 feet

# MILESTONE GAMES

Inaugural Game & Win	<b>DATE</b> 10/2/65	<b>OPPONENT</b> William & Mary	RESULT W 9-7
First Televised Game	10/29/66	Florida State	W 23-21
First Night Game	11/25/82	Virginia	W 21-14
First Win Under Beamer	10/3/87	Navy	W 31-11
First ESPN Game	11/24/90	Virginia	W 38-13
Worsham Field Dedicated	9/5/92	James Madison	W 49-10
First BIG EAST Game	9/26/92	West Virginia	L 16-7
First BIG EAST Win	10/16/93	Temple	W 55-7
100th Win	9/22/94	West Virginia	W 34-6
First Thursday Night Game	9/22/94	West Virginia	W 34-6
Program's 1,000th Game	9/4/99	James Madison	W 47-0
First College Gameday			
Appearance	10/16/99	Syracuse	W 62-0
First ACC Game & Win	9/18/04	Duke	W 41-17
200th Win	10/13/12	Duke	W 41-20
Beamer's Final Home Win	10/9/15	N.C. State	W 28-13
Beamer's Final Home Game	11/21/15	North Carolina	L 30-27 OT

# 2016 FOOTBALL MEDIA GU



# Strength and conditioning program epitomizes what head coach Justin Fuente wants his program to embody — #HardSmartTough

The words can be found right above the entrance to the Virginia Tech football team's weight room.

They are displayed big and boldly - Hard, Smart, Tough.

Those three pillars represent the foundation of new head coach Justin Fuente's football program and the construction of that foundation starts in the weight room, where Ben Hilgart, the associate athletics director for strength and conditioning, oversees that construction. Hilgart took over for Dr. Mike Gentry, one of the most respected names in the profession and a man widely credited for helping the Hokies' achieve tremendous success over the past two decades.

Hilgart is well aware of the Hokies' past prowess in the weight room.

"This program has a great tradition as it relates to strength and conditioning," he said. "We want to continue that."

Hilgart himself knows first hand the importance of strength and conditioning. His effort in this area led to him becoming a scholarship football player at Western Illinois.

After he graduated, he knew he wanted to be a strength coach.

"This area gave me a chance, just through my hard work," Hilgart said of strength and conditioning. "It gave me an opportunity to become a scholarship football player and I think that's what drew me to the weight room, just the impact it's had on me physically and mentally.

"When I found out that strength and conditioning was a profession,









I knew it was what I wanted to do. It had an impact on me and I know it has an impact on these kids as well."

Hilgart has been tasked with making the football players bigger, stronger, and faster. That sounds simple, and in theory, it's the goal of every strength and conditioning program in the nation.

But his task goes beyond that. He and his staff want to make this team tough, and more importantly, instill Fuente's vision for the program.

"I think it starts with culture," Hilgart said. "It's bigger than any bench press or back squat that we'll do. Our job as a strength and conditioning coach is to promote the culture and instill the vision that the head football coach has for this entire program. That's something we can do every day.

"We have the unique opportunity to be around these players every single day. We're around them more than the assistant coaches are, so every single day, we're going to promote the culture and the vision of this football program.

"Beyond that, it's athletic development. We'll have a comprehensive plan in place that will train all aspects of athletic performance. I've coached five-star kids and zero-star kids and it all comes down to development and maximizing these kids' potential."

Hilgart and his staff believe in practicing what they preach. In breaks during their daily schedule, the coaches can be found lifting weights, though the goal isn't necessarily just to get stronger and stay in shape.

"I want to feel what these kids feel," Hilgart said.

Hilgart will have four other staff members helping with the football program for the 2016 season and that staff includes a mixture of old and new. Anthony Crosby came to Tech after four years at Ole Miss to serve as senior director and former Tech players Jarrett Ferguson and Ryan Shuman will remain in their current roles of senior director and associate director, respectively. Former Tech player Nick Acree is slated to come aboard as a full-time assistant in the summer.



VIRGINIA TECH HOKIES





# - HYDRATE

- OUTSMART HUNGER WITH FREQUENT MEALS

- KNOW YOUR ENERGY NEEDS

- IMMEDIATELY REFUEL AFTER WORKOUTS

Ε

- EAT A BALANCED AND VARIED DIET

# **SPORTS NUTRITION SERVICES:**

Individualized Meal Plans for Weight Gain/Weight Loss
Education/Distribution of NCAA permissible supplements
Team Talks on Sport Specific Topics
Handouts on Various Sports Nutrition Topics
Grocery Store Tours
Body Composition Analysis using the Bod Pod

Training Table Development/Supervision

Nutrition Oasis: Pre and Post Fueling, Open M-F

Bulletin Boards on Hot Topics
Nutrient-deficiency Screening
Injury & Illness Prevention
Disordered Eating Counseling
Travel Meal Arrangements
Pre-game/Post-game meals
Dining Hall Education
And more...

Jennie Zabinsky, Senior Director of Sports Nutrition - jlschaf@vt.edu

Becky Lindberg, Graduate Assistant - becky15@vt.edu • Jordan Dutro, Graduate Assistant - jdutro@vt.edu

# **HOKIE FUEL**

Eating healthy and making food functional for athletic performance are important aspects of a Virginia Tech student-athlete's life, and that's why the athletics department implemented the sports nutrition program in July of 2002. Jennie Zabinsky is the department's director of sports nutrition.

The sports nutrition program offers a wide variety of services that aim to enhance the performance of each student-athlete. Services include individual assessments, team talks, body composition analysis using the Bod Pod, grocery store tours, supplement management and education, disordered eating counseling, travel meal arrangements,

and football training table menu planning and management. Zabinsky works closely with coaches, team physicians, athletic trainers, strength coaches and the sport psychologist to address any performance concerns. She directs the nutrition and performance committee that meets monthly to discuss student-athletes of concern.

The sports nutrition staff manages two facilities, the Nutrition Oasis and Fueling Station, that provide athletes fuel in between workouts, classes and meals. Each facility provides recovery beverages, Gatorade products, smoothies, and a variety of high performance snack options as well as nutrition education resources.







ST


HOKIES

REVIEW

HISTORY

BEAMER

MEDIA



DOWNTOWN BLACKSBURG

offers more than 160 businesses and restaurants, making it easy to meet both students and residents.



The 150,000-square-foot P. Buckley Moss Center for the Arts, which includes a 1,260-seat performance hall, is a cultural asset for the region.



Known as the Star City, nearby Roanoke provides an eclectic mix of shopping, dining and cultural experiences for residents and visitors.

# BEST COLLEGE TOWN IN THE SOUTH

Reader's Choice — Southern Living

# BEST SOUTHERN COLLEGE TOWN

Garden & Gun Reader Favorite

# BEST PLACE IN THE U.S. TO RAISE KIDS

Bloomberg Business Week — 2011

# NO. 4 HAPPIEST SMALL PLACE IN AMERICA Movoto

25 BEST PLACES TO RETIRE IN 2005 Forbes

# NO. 19 MOST SECURE SMALL PLACE TO LIVE IN THE U.S.

Farmers Insurance — 2010




is one of the most "wired" communities on the planet, offering mobile connection to the Internet from anywhere in town.

One of the most beautiful waterfalls in Virginia, Cascade Falls in nearby Giles County attracts approximately 150,000 visitors each year.



The area surrounding Blacksburg provides many other attractions and scenic trails for hikers, bikers and nature-lovers.

# MERRYMAN CENTER



# Merryman Center undergoing major renovation in 2016

Earlier this year, the first part of a two-phase project began to that calls for updating the entrance to the Merryman Center and renovation of the Legends Hall area. The football offices and Olympic Sports entrance area on the first level of the Jamerson Athletics Center near the sports medicine area also received a major facelift.

New exhibits commemorate the accomplishments of Tech's greatest players, including All-Americans like Bruce Smith, Corey Moore and Michael Vick, while another area will highlight current Hokies playing

Brandon Flowers, the Fuller brothers, DeAngelo Hall, Tyrod Taylor and others. Tech's greatest football accomplishments will also be celebrated along with new graphics and video displays on the walls. The specifications of the area also call for an open floor plan that will allow for a stunning view the indoor practice facility.

in the NFL such as Duane Brown, Kam Chancellor,

Snyder & Associates. local company, started the demolition the project early January, while Cannon Design, with regional offices across the nation has been handling the design concepts. Nashvillebased 1220 Exhibits, Inc., will add Virginia Tech to its impressive list of exhibits and display clients that includes the Pro Football Hall of Fame, as well as Notre Dame and Tennessee.

The \$1.7 million Phase I of the project is being paid for with private contributions to the athletics department.

Phase II will involve overhauling McConnell Auditorium, which is the football team's meeting room inside the Merryman Center, and also the football team position meeting rooms – spaces adjacent to Legends Hall. Plans call for replacing the seating, the lighting and the ceiling, along with adding new graphics on the walls.

Plans are in the works to overhaul the Bowman Room, which resides on the fourth floor of the Jamerson Center. The room sees heavy use – from meetings to luncheons and dinners before and after football and basketball games to providing team meals for all sports on occasion. The athletics department wants to expand the room, adding seating and possibly a full-service kitchen. This area would provide a central place for team meals and other functions.



7

X0 X

SEAMER

A M M M M M



# STUDENT-ATHLETE DEVELOPMENT



A study abroad course entitled Sport, Policy & Society took this group of student-athletes and their advisors to the Olympic Museum in Lausanne, Switzerland.

Number of community outreach hours performed by Hokie student-athletes

Number of individuals impacted by student-athlete community involvement



Total percentage of teams that participated in community outreach initiatives



Reyna Gilbert-Lowry Associate Athletics Director of Student-Athlete Development



**Danny White** Assistant Athletics Director of Student-Athlete Development



Natalie Forbes Director of Student-Athlete Development



Shelby Miller Coordinator of Student-Athlete Development

# MISSION STATEMENT

The Office of Student-Athlete Development is committed to ensuring a first-class student-athlete experience. With a holistic focus on leadership development, career development and a commitment to community outreach, Virginia Tech studentathletes are provided with a foundation for success at the university level and beyond.







# LEADERSHIP DEVELOPMENT

We believe we've been afforded a tremendous opportunity to assist Virginia Tech student-athletes in their growth as leaders. Our intent is to help student-athletes identify ways they can thrive as leaders, students and competitors.

# CAREER DEVELOPMENT

The Office of Student-Athlete Development is committed to educating student-athletes on the proficiencies and strategies necessary to develop career success during their time at Virginia Tech and beyond. The office collaborates with Virginia Tech Career Services in order to enhance career development skills and opportunities.

With the university motto, Ut Prosim, (That I May Serve) at our core, the Office of Student-Athlete Development assists student-athletes in taking advantage of the many opportunities to volunteer throughout their college experience. Teams partner with national and local community organizations and volunteer their time at community-wide events.

# COMPANIES EMPLOYING OUR GRADUATES **INCLUDE THESE AND MANY MORE:**





















systems























# JUSTIN FUENTE @CoachFuente

HEAD COACH



# THE FUENTE FILE

Coaching Experience: 16th season, 1st at Virginia Tech **Head Coach:** 5th season, 1st at Virginia Tech

Record at Memphis: 26-23 Hometown: Tulsa, Okla. **High School:** Union (1995) Murray State (1999) College: Playing Exp: Oklahoma (1995-96) Murray State (1997-98)

Family: Wife - Jenny

Daughters - Cecilia. Caroline

and Charlotte

## COACHING HISTORY

rear	School	Position
2016	Virginia Tech	Head Coach
2012-15	Memphis	Head Coach
2009-11	TCU	Co-Offensive Coordinator/
		Quarterbacks
2007-08	TCU	Running Backs
2004-06	Illinois State	Offensive Coordinator/
		Quarterbacks
2001-03	Illinois State	Quarterbacks

# **BOWL GAMES/PLAYOFFS** COACHED (8 GAMES)

2015	Birmingham*	Memphis
2014	Miami Beach	Memphis
2011	Poinsettia	TCU
2010	Rose	TCU
2009	Fiesta	TCU
2008	Poinsettia	TCU
2007	Texas	TCU
2006	FCS Playoffs	Illinois St.

\*Joined VT prior to bowl game

### PLAYING HIGHLIGHTS

- · Was recruited to the University of Oklahoma by Howard Schnellenberger and played two seasons for the Sooners.
- Saw duty in 20 games at OU and led the Sooners to a 30-27 upset in win overtime against No. 25 Texas in the Red River Shootout (10/12/96) in the inaugural Big 12 contest between the two longtime rivals. Also set an OU freshman record with 11 TD passes that season.
- Transferred to Murray State, the same school that Frank Beamer coached prior accepting the Virginia Tech job in
- Set 11 schools records during his two-year career at Murray State, completing 458 of 794 passes (57.7%) for 6,372 yards with 50 touchdowns and 20 interceptions, good for a 140.8 rating. Also scored two rushing TDs and had a 15-yard reception.
- · Posted a career-high 553 yards at Southern Illinois (9/11/99) and threw for 470 yards and five TDs in his final game against Kentucky Wesleyan (11/20/99), leading the Racers to a 53-0 victory.
- Named the 1999 Ohio Valley Conference Offensive Player of the Year and was a finalist for the Walter Payton Award.
- Played professionally for the Arena Football League's Oklahoma Wranglers before embarking on his coaching

# PROMINENT OB PUPILS

Paxton Lynch (Memphis)

D1-2016 (26th overall) - Denver

Completed 555 of 856 (64.8%) of his passes for 6,807 yards with 50 TDs and 13 INTs in 2014-15.

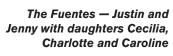
Andy Dalton (TCU)

D2-2011 (35th overall) - Cincinnati

Two-time Pro Bowler completed 63.8 percent (408 of 639) of his passes for 5,613 yards with 50 TDs and 14 INTs at TCU (2009-10). In 77 career regular season starts, has thrown for 18,008 yards with 124 TDs and 73 INTs, leading the Bengals to five straight playoff berths.

Casey Pachall (TCU)

Completed 66.5 percent of his throws (228 of 343) with 25 TDs and seven INTs in 2011





### OTHER PROMINENT NFL PUPILS

S LONNIE BALLENTINE D7-2014 - Houston Memphis

77 tackles, 3 INTs and 10 passes defensed in final

two collegiate seasons

T MARCUS CANNON **TCU** 

D5-2011 - New England Patriots (2011-16)

SB XLIX Champion, 65 career regular season NFL

WR SKYE DAWSON

FA-2013 - Washington

Buccaneers (2013), Lions (2014) Spent 2015 season in CFL with Calgary and

Edmonton

**G JORDAN DEVEY** Memphis

FA-2013 - Baltimore

SB XLIX champion with **New England Patriots** (2013-14), 49ers (2015) and Chiefs (2016)

**WR JEREMY KERLEY** TCU

D5-2011 - N.Y. Jets

Jets (2011-15), Lions (2016) 74 career NFL games - 182 receptions for 225 yards with nine

TDs

C JAKE KIRKPATRICK

TCU

FA-2011 - Indianapolis 2009 All-America selection by Sports Illustrated

**CB BOBBY MCCAIN** Memphis

D5-2015 - Miami

Played in 16 games (4 starts) as a rookie 11 INTs, 10 passes defensed in final two collegiate seasons

T MARSHALL NEWHOUSE D5-2010 - Green Bay

TCU

Packers, Bengals, Giants

(2010-16) 76 career NFL games (50 starts)

WR LAURENT ROBINSON D3-2007 - Atlanta

**Illinois State** 

192 career catches for 3,007 yards with 29 TDs at Illinois State

**RR MATTHEW TUCKER TCU** 

FA-2013 - Philadelphia Eagles (2013-14)

494 carries for 2,602 yards (5.3 avg.) with 33 TDs at

TCU









- Considered one of the hottest coaching commodities in a market filled with high-profile openings, Fuente later indicated that Virginia Tech was a program he had long admired from afar, and was the only job he truly coveted, thanks in large part to the rich football tradition, a great environment to raise his family in Blacksburg and campus leaders committed to winning with integrity.
- While following in the footsteps of a bona fide legend like Frank Beamer would be a daunting task for any individual, Fuente immediately embraced the lofty expectations associated with inheriting the nation's longest active bowl streak and a fanbase hungry for a return to championship
- Perhaps the coup de grâce for Fuente incorporating the best of BeamerBall into his own program came when he and longtime defensive coordinator Bud Foster forged an immediate connection and he promoted Foster to associate head coach, while retaining one of college football's most respected defensive minds.



Buffalo Bills Pro Bowl QB Tyrod Taylor, Coach Fuente and Seattle Seahawks Pro Bowl S Kam Chancellor

# THE MEMPHIS TURNAROUND

- · Compiled a 19-6 record in his final two seasons at Memphis, guiding the Tigers to back-to-back bowl berths after inheriting a program that went 5-31 in three vears before his arrival.
- Unanimous selection as 2014 American Athletic Conference Coach of the Year when he led Memphis to its first conference title since 1971.
- · Guided Memphis to a 15-game winning streak that included a 37-24 win over No. 13 Ole Miss (10/17/15).
- Memphis posted a 9-3 regular season mark in 2015, capped by a 63-0 win vs. SMU in Fuente's finale as the Tigers' head coach.
- The Tigers concluded a 10-3 season in 2014 with a 55-48 double-OT triumph over BYU in the Miami Beach Bowl, the first 10-win season for the Tigers since 1938.
- Fuente's final game as Memphis head coach was a 63-0 win vs. SMU (11/28/15). QB Paxton Lynch tied an FBS record with seven touchdown passes in the first half of that game. Lynch threw for a school-record 28 TD passes on the 2015 season.
- · Memphis outscored its opponents by an average margin of 20.7 points per game during a run of 15 consecutive wins from 2014-15, scoring 652 points (43.5 ppg), while allowing only 341 (22.7 ppg).

- Memphis scored 471 points in 2014, shattering the old school record of 430 points set in 2004, while allowing a mere 19.5 points per game, a figure that ranked 11th among FBS squads.
- The Tigers went +11 (31 takeaways/20 giveaways) in the turnover column in 2014, finishing the campaign ranked in both the AP Top 25 and in the USA Today/ Amway Coaches Polls, a first in school history.
- Fuente's squad led Conference USA in total defense in league games in 2012, giving up just 331.6 ypg.
- The Tigers also excelled on special teams under Fuente as Tom Hornsey won the 2013 Ray Guy Award as the nation's top collegiate punter.

CHAMPION

# **BUILDING THE**

- · Earned a well-deserved reputation not only as a top recruiter, but also as one of football's most innovative offensive minds during a record-setting five-year stint on head coach Gary Patterson's staff at TCU (2007-11).
- It was also at TCU where Fuente began a track record of developing quarterbacks and preparing them for NFL
- During his final three seasons as play caller, QBs coach and co-offensive coordinator at TCU from 2008-10, the Horned Frogs produced a 36-3 overall record and went on a 24-game win streak in the Mountain West Conference.
- From 2008-10, TCU was the only program in the country that finished in the Top 10 in both the AP Poll and USA Today Coaches Poll all three of those campaigns. TCU also made back-to-back appearances in BCS bowls with Fuente on the staff, registering a 2011 Rose Bowl victory over No. 5 Wisconsin.
- In 2010, TCU set single-season school marks in touchdowns (73), points scored (541), total offense (6,199 yards) and first downs (327).
- The Horned Frogs also ranked fourth nationally in scoring (41.6 ppg), sixth in passing efficiency (166.9), 10th in rushing (247.4 ypg) and 12th in total offense (476.9 ypg) in 2010.
- His prowess for mentoring quarterbacks garnered national attention as TCU QB Andy Dalton flourished under his tutelage. From 2009-10, Dalton led TCU to a 25-1 record and set the Mountain West career record for total offense (11,925 yards).
- TCU was the only school in the nation to have two different quarterbacks rank in the top 10 in the country in passing efficiency from 2009-11.
- · After Dalton completed his career as TCU's career leader in virtually every passing category, QB Casey Pachall picked up where Dalton left off. In 2011, Pachall led TCU to an 11-2 mark, completing 66.5 percent of his throws (228 of 343) with 25 TDs and seven INTs.







# FCS ROOTS AT ILLINOIS STATE

- The composition of the Fuente's current staff traces some key roots to his initial coaching assignment at Illinois State as four of his nine assistants - Brad Cornelsen, Galen Scott, Vance Vice and Holmon Wiggins - worked with him there. In an ironic twist, the hometown of Bud Foster (Nokomis, III.) is actually less than 100 miles from Bloomington, III.
- After beginning his tenure at Illinois State coaching quarterbacks in 2001, he added offensive coordinator duties to his assignment for his final three seasons with the Redbirds (2004-06).
- Under his direction in 2005, Illinois State ranked fifth in both total offense (477.6 ypg) and scoring (39.2 ppg) among FCS squads.

# COACHING INFLUENCES \_\_\_\_\_



# ANKENSHIP

Fuente played for Blankenship at Tulsa's Union High School. Blankenship later served as head coach at Tulsa (2011-14) and worked with Fuente at Memphis (2015). He currently is the head coach at Fayetteville High School in Fayetteville,

"I'd still run through a brick wall for him. Many years later, he's still my coach, but he's also become a great friend, confidant and mentor. I'm eternally grateful for everything he's taught me over the years, lessons that have extended far beyond the football field. He's taught me about life, how to treat people, how to deal with success and how to overcome adversity." - Fuente



The late Winder served as Oklahoma offensive coordinator when Fuente was quarterbacking the Sooners in the 1990s. Winder retired as Gary Patterson's quarterbacks coach at TCU following the 2006 season and encouraged Patterson to interview Fuente for that position.

"Coach Winder was as rough and tough and as hard as they come. I would have jumped in front of a train for him, though. He was the polar opposite of Coach Blankenship personality-wise, but what an amazing coach. While my demeanor may be different, a lot of techniques and idosyncracies of coaching offense and quarterbacks specifically, I took from Coach Winder." - Fuente

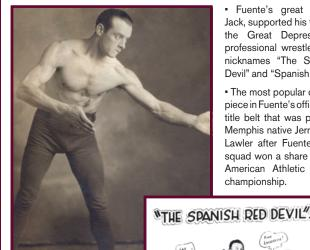


# PATTERSON

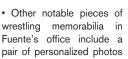
Before accepting the challenge of rebuilding the Memphis program, Fuente spent five invaluable seasons working with Patterson at TCU from 2007-11 as the Horned Frogs emerged as a national

"I patterned many organizational pieces of our program based on the structure of what Coach Patterson had developed at TCU. Working with Gary really prepared me in a number of facets to become a head coach. Gary's expertise was on defense, but I really appreciated the balance he stuck between giving us his input on the offense and then giving us the freedom to operate, while being mindful of the overall picture with defense and special teams. It was a great lesson and it's a style I try to emulate with our staff." - Fuente

# ON THE FUENTES **—**



- Fuente's great grandfather, Jack, supported his family during the Great Depression as a professional wrestler under the nicknames "The Spanish Red Devil" and "Spanish Jack".
- The most popular conversation piece in Fuente's office is a WWE title belt that was presented by Memphis native Jerry "The King" Lawler after Fuente's Memphis squad won a share of the 2014 American Athletic Conference championship.




from Hall of Fame wrestling announcer Jim Ross, who once served as a high school football referee in Oklahoma.

- Current Virginia Tech offensive line coach Vance Vice held that same role at Murray State when Fuente was the Racers' quarterback. Vice is also an Oklahoma native and once played in a high school game where Ross was an official.
- Current Tech assistant head coach Galen Scott introduced Fuente to his future wife - the former Jenny Kabbes - while Fuente and Scott were roommates at Illinois
- Jenny was an accomplished athlete in her own right as a volleyball student-athlete at Illinois State. The 1998 Missouri Valley Conference Newcomer of the Year was a first-team all-conference choice in 1999. After major shoulder surgery, sidelined her in 2000, she returned to the court to earn second-team All-MVC honors in 2001 and first-team accolades as a senior in 2001. She holds a business degree from

Illinois State in addition to earning a master's degree in kinesiology and recreation with an emphasis in sport management.

limited free time, Fuente enjoyed the thrill of playing Pebble Beach in June.

two dogs - Petey & Bear.



30









# STAFF

# BUD FOSTER @CoachFosterVT

# ASSOCIATE HEAD COACH, DEFENSIVE COORDINATOR & LINEBACKERS

CB

CB

CB

49ers (2000-04); Broncos (2005-08)

Chiefs (2008-13); Chargers (2014-present)

119 tackles, 8 INTs and 3.5 sacks for Hokies

Antone Exum, Jr.

**Brandon Flowers** 

Kendall Fuller

Kyle Fuller

Vikings (2014-present)

John Engelberger D2-2000 - San Francisco

D6-2014 - Minnesota

D2-2008 - Kansas City

D3-2016 - Washington

D1-2014 - Chicago



Experience: 36th season/30th at Virginia Tech

Hometown: Nokomis, III. High School: Nokomis (1977) College: Murray State (1981) Playing Exp: Murray State (1977-80)

Wife - Jacqueline; Children - Grant, Family:

Amy and Hillary Grandchildren – Jaiden and Braxton

# COACHING HISTORY

School	Position
Virginia Tech	Associate Head Coach/
	Defensive Coordinator/
	Linebackers
Virginia Tech	Defensive Coordinator/
	Inside Linebackers
Virginia Tech	Co-Defensive Coordinator/
	Inside Linebackers
Virginia Tech	Inside Linebackers
	/Special Teams
Virginia Tech	Linebackers/Special Teams
Virginia Tech	Outside Linebackers
Virginia Tech	Inside Linebackers
Murray State	Linebackers/Special Teams
Murray State	Outside Linebackers
Murray State	Graduate Assistant
0	
GAMES	/PLAYOFFS
HED (22	CAMES)
	Virginia Tech Murray State Murray State Murray State

2015 Independence Virginia Tech Military Virginia Tech 2014 Virginia Tech 2013 Sun 2012 Russell Athletic Virginia Tech 2011 Sugar Virginia Tech Virginia Tech 2010 Orange Chick-fil-A Virginia Tech 2009 Virginia Tech 2008 Orange 2007 Orange Virginia Tech 2006 Chick-fil-A Virginia Tech 2005 Virginia Tech Gator 2004 Virginia Tech Sugar Virginia Tech Insight 2003 2002 San Francisco Virginia Tech 2001 Gator Virginia Tech Virginia Tech 2000 Gator Virginia Tech 1999 Sugar 1998 Music City Virginia Tech Virginia Tech 1997 Gator 1996 Orange Virginia Tech 1995 Sugar Virginia Tech

#### PROMINENT NFL PUPILS

LB Xavier Adibi **D4-2008 - Houston** 

Texans, Vikings, Titans (2008-12)

Independence

1994

1993

Gator

**James Anderson** D3-2006 - Carolina Panthers, Patriots, Buccaneers, Cowboys, Titans, Saints (2006-15)

Virginia Tech

Virginia Tech

**CB** Ike Charlton D2-2000 - Seattle Seahawks, Jaguars, Giants (2000-03)

**Kam Chancellor** D5-2010 - Seattle

Seahawks (2010-present) Super Bowl XLVIII champion



# (1 GAME)

1979 Murray State

Division I-AA Playoffs



# 2016 FOOTBALL MEDIA GUIDE

# **BUD FOSTER**

### COACHING HIGHLIGHTS

- Respected as one of the nation's top coaching minds and one of college football's most decorated defensive coordinators, enters his 30th season at Virginia Tech.
- Elevated to the post of associate head coach by current Tech head coach Justin Fuente after enjoying a historic 29-season run under Frank Beamer that began in 1987. Interestingly, both Fuente and Foster played at Murray State more than a decade apart.
- · Architect of Tech's famed "Lunch Pail Defense," is the longest continually-tenured FBS defensive coordinator, holding that position with the Hokies since 1995 (as cocoordinator) and taking over sole possession of that role in 1996.
- Owns the second-longest continuous tenure at the same school among current FBS assistants, a mark surpassed only by Oregon running backs coach Gary Campbell, who has served with the Ducks since 1983.
- Has been a key component in helping the Hokies register the nation's longest active bowl streak recognized by the NCAA, a 23-year stretch that began in 1993.
- Beginning when he was named co-defensive coordinator in 1995, the Hokies began a stretch where the club produced 13 seasons with 10 or more victories during a 17-season span.
- Won the 2006 Broyles Award, given annually to the top assistant coach in the country, and was a finalist on three other occasions (1999, 2001, 2005).
- · Named the Division I-A Defensive Coordinator of the Year by American Football Coach magazine after helping the Hokies to the 1999 national championship game on the strength of a defense that led the nation in scoring defense at 10.5 ppg.
- His defenses have led the nation in a major defensive statistical category eight times and have placed in the top five 40 different times.
- · Virginia Tech has finished in the top five in scoring defense on six different occasions under Foster, leading the nation in both 1999 and 2006, while ranking second in 2001, 2004 and 2005. The Hokies registered six straight top 10 finishes in scoring defense from 2004-09.
- The Hokies led the nation in total defense in both 2005 and 2006, while ranking second in 2001.
- His 2006 defense was arguably one of Virginia Tech's finest as the Hokies led the nation in scoring defense (11.0 ppg), total defense (219.5 ypg) and pass defense (128.2 ypg).
- Since Foster took over sole reins as Tech's defensive coordinator in 1996, the Hokies lead all FBS programs in sacks (749.0), sack yardage (-5,177); interceptions (337) and INT return touchdowns (44), while owning a share of the nation's best mark in third-down defense with a 31.6 conversion rate.
- Over that same span, only Ohio State (16.5 ppg) and Alabama (16.6) can boast better scoring defenses than Virginia Tech (17.4), while Alabama (291.2 ypg) is the only squad that ranks ahead of Virginia Tech (303.1) in total defense.
- Since the start of the 1996 season the Hokies are second among FBS squads in pass defense (187.8 ypg), fourth in takeaways (552) and sixth in rushing defense (115.3 ypg).
- Thanks to his opportunistic defenses, Virginia Tech owns an unbelievable +120 turnover differential (552 takes/432 gives) dating back to 1996, while 50 different defensive players have scored a total of 77 touchdowns.
- Blacksburg has truly become a no-passing zone under his direction. Since the start of the 1996

campaign, Tech has permitted the lowest completion percentage (50.5) of any FBS team, while owning the nation's highest INT percentage (4.5) and the lowest TD/ INT differential (0.75) over that span.

- During that same timeframe, only Florida (105.9) has held opponents to a lower composite passer rating than Virginia Tech (106.0).
- · Going back to 1996 NFL Draft, 40 of his defensive pupils have been drafted including nine players picked in the first or second rounds. Six of those nine first or second-round selections have been defensive backs, including a pair of first rounders in CBs Kyle Fuller (D1-14, Chicago) and DeAngelo Hall (D1-08, Atlanta).
- Coached three of the four Fuller brothers Vinnie, Kyle and Kendall - part of the only quartet of brothers in NFL history to all be drafted and all attend the same college.

· Hall has gone on to earn three Pro Bowl berths during his professional career, while fifth-round pick Kam Chancellor has earned a Super Bowl ring, appeared in two Super Bowls and been named to four Pro Bowl squads with Seattle.

with the Hokies' defense with at least one defensive player earning All-America honors of some form in 18 different seasons

- Under Foster, Virginia Tech produced its first Lombardi Award winner and its first Nagurski Trophy winner in Corey Moore.
- The Hokies have also two BIG EAST defensive players of the year during Foster's tenure - Moore, who earned the honor in both 1998 and 1999, and Cornell Brown, who won it in 1995. Brown would later earn a Super Bowl ring with the Baltimore Ravens.
- · Originally came to Tech as inside linebackers coach in 1987 before serving as outside linebackers coach from 1988-92. Added special teams duties to his responsibilities in 1993 before becoming co-defensive coordinator in 1995 and taking over sole responsibility for those chores in 1996.

- Began his career as a graduate assistant at Murray State in 1981-82 before assuming a full-time role with the Racers from 1983-86 before



# TRADITION: DEFENSIVE DOMINANCE



# VIRGINIA TECH AMONG FBS DEFENSIVE LEADERS

### 1996 - PRESENT

Rank	Category	No.
1st	Sacks	749.0
1st	Interceptions	337
1st	INT Return TDs	44
T1st	Third-Down Pct.	31.6
1st	Sack Yards	-5,177
1st	Completion Pct.	50.5
1st	INT Pct.	4.5
1st	TD/INT Ratio	0.75
2nd	Total Defense	303.1 ypg
2nd	Pass Defense	187.8 ypg
2nd	Passer Rating	106.0
4th	Takeaways	552
6th	Rush Defense	115.3 ypg

# THE LUNCH PAIL D BY THE NUMBERS UNDER FOSTER

- 90-1 when holding foes to 10 points or fewer
- 67 defensive TDs
- 48 different players have scored defensive TDs
- 40 players selected in NFL Draft
- 40 games with three or more INTs
- 30 shutouts
- 9 players drafted in first or second rounds
- 3 players earned Super Bowl rings LB Cornell Brown, S Pierson Prioleau, S Kam Chancellor
- 3 Pro Bowlers S Kam Chancellor, CB Brandon Flowers, CB DeAngelo Hall

# TECH'S TOP-15 NATIONAL DEFENSIVE RANKINGS UNDER COACH BUD FOSTER

### 995\*

1st Rushing Defense (77.36 ypg) 5th Scoring Defense (14.09 ppg) 10th Total Defense (285.9 ypg)

### 1996

Tied-9th Scoring Defense (15.27 ppg)

### 1997

13th Scoring Defense (16.82 ppg)

### 1998

2nd Interceptions (23) 4th Scoring Defense (12.9 ppg) 7th Total Defense (284.9 ypg) 11th Rushing Defense (102.2 ypg) 11th Pass Efficiency Defense (103.4)

### 1000

1st Scoring Defense (10.5 ppg) 3rd Total Defense (247.3 ypg) 3rd Rushing Defense (75.9 ypg) 7th Pass Efficiency Defense (98.1)

### 2000

Tied-3rd Interceptions (23)

### 2001

2nd Total Defense (237.81 ypg) 2nd Rushing Defense (71.6 ypg) 2nd Scoring Defense (13.4 ppg) 3rd Pass Efficiency Defense (85.62) Tied-7th Interceptions (19) 8th Pass Defense (166.27 ypg)

### 2002

1st Interceptions (24) 5th Turnovers Gained (37)

### 2004

2nd Scoring Defense (12.85 ppg) Tied-2nd Turnovers Gained (32) 4th Total Defense (268.00 ypg) 4th Pass Defense (152.77 ypg) Tied-4th Interceptions (19) 7th Pass Efficiency Defense (100.95) 9th Turnover Margin (1.00)

### 2005

1st Total Defense (247.62 ypg) 2nd Scoring Defense (12.92 ppg) 2nd Pass Efficiency Defense (92.68) 3rd Pass Defense (154.23 ypg) 8th Rushing Defense (92.68 ypg) Tied-9th Interceptions (19)

### 2006

1st Total Defense (219.46 ypg) 1st Scoring Defense (11.00 ppg) 1st Pass Defense (128.23 ypg) 2nd Pass Efficiency Defense (91.37) 11th Rushing Defense (91.23 ypg) Tied-15th Interceptions (17)

### 2007

3rd Scoring Defense (16.07 ppg)
4th Total Defense (293.31 ypg)
5th Pass Efficiency Defense (99.12)
5th Rushing Defense (86.64 ypg)
5th Sacks (3.36)
Tied-8th Interceptions (22)
Tied-13th Turnovers Gained (31)

### 2008

Tied-4th Turnovers Gained (34)
7th Total Defense (279.43 ypg)
Tied-8th Interceptions (20)
9th Scoring Defense (16.71 ppg)
14th Rushing Defense (104.43 ypg)

### 200

8th Pass Efficiency Defense (99.21) 9th Scoring Defense (15.62 ppg) 11th Pass Defense (167.08) 12th Total Defense (295.46 ypg) 13th Turnover Margin (.69) 14th Sacks (2.77 spg) Tied-15th Tackles For Loss (7.08 pg)

### 2010

1st Turnover Margin (1.36) Tied-2nd Interceptions (23) Tied-8th Turnovers Gained (32) 15th Pass Efficiency Defense (122.45)

### 2011

7th Scoring Defense (17.64 ypg) 10th Total Defense (304.64 ypg) 12th Sacks (2.93) 14th Pass Efficiency Defense (112.05) 14th Rushing Defense (104.07 ypg)

### 2012

Tied-9th Tackles For Loss (7.62 pg) 14th Pass Efficiency Defense (108.89)

### 2013

4th Total Defense (283.2 ypg)
5th Pass Efficiency Defense (100.48)
6th Interceptions (19)
7th Sacks (3.00 spg)
8th Pass Defense (172.3 ypg)
10th Rushing Defense (110.9 ypg)
11th Scoring Defense (19.3 ppg)
15th Tackles For Loss (7.4 pg)

### 2014

3rd Tackles For Loss (8.4 pg)
3rd Sacks (3.69 spg)
4th Third Down Conv. Pct. Defense (.288)
6th Red Zone Defense (.714 pct)
10th First Downs Defense (216)
14th Pass Efficiency Defense (109.17)
14th Scoring Defense (20.2 ppg)
14th Defensive Touchdowns (4)
8th Fourth Down Conv. Pct. Defense (.278)

### 2015

Tied-2nd Fewest Completions (175) 4th Lowest Completion Pct. (49.6)

\*co-coordinator in 1995

# 2016 FOOTBALL MEDIA GUIDE

# GALEN SCOTT GOOGLAGS CONTROLL OF THE CONTROLL

ASSISTANT HEAD COACH & SAFFTIES

**Position** 

Assistant Head Coach/

Defensive Coordinator

Linebackers



# THE SCOTT FILE

Experience: 16th season/1st at Virginia Tech

Hometown: Orlando, Fla. High School: Evans (1997) College: Illinois State (2001) Playing Exp: Illinois State (1997-2000) Wife - Tashauna, Son - Reid, Family: Daughter - Ryan

### COACHING HISTORY

Virginia Tech

School

2016

2006-07

2001-05

	ŭ	Safeties
2015	Memphis	Associate Head Coacl
2015	iviempnis	Defensive Coordinator
		Linebackers
2014	Memphis	Defensive Coordinator
		Linebackers
2011-13	Memphis	Co-Defensive Coordina
		Linebackers Coach
2010	Memphis	Linebackers Coach
2009	Tulsa	Cornerbacks Coach
2008	Tulsa	Outside Linebackers/
		Safeties Coach

# **BOWL GAMES/PLAYOFFS** COACHED (3 GAMES)

2015 Memphis Birmingham 2014 Memphis Miami Beach 2008 Tulsa **GMAC** 

Illinois State

Illinois State

## PROMINENT PUPILS

Boomer Grigsby D5-2005 - Kansas City Three-time Gateway Conference Defensive Player of the Year

Career tackle leader in Illinois State and Missouri Valley Conference history (580)

### Charles Harris

American Athletic Conference Football Scholar-Athlete of the Year

#### LB Jamon Hughes

All-Conference USA selection - ranked third nationally with 147 tackles in 2010

### LB Tank Jakes

2014 American Athletic Conference Co-Defensive Player of the Year

### **James Lockett**

Two-time All-Conference USA selection

### **Cameron Siskowic**

2006 Gateway Conference Defensive Player of the Year

# PLAYOFF GAMES PLAYED

NCAA I-AA Playoffs 1999 Illinois State Illinois State NCAA I-AA Playoffs

## COACHING HIGHLIGHTS

- · Another longtime colleague of head coach Justin Fuente enters his inaugural season coaching for the Hokies. Scott's association with Fuente dates back to Illinois State when they both served as assistants on the Redbirds' staff and shared an apartment.
- · High-energy coach owns experience as a defensive coordinator at both Memphis and Illinois State, joining defensive line coach Charlie Wiles as another member of Bud Foster's defensive staff with experience in that role.
- · A former All-America linebacker in his own right, Scott brings 15 seasons of collegiate coaching experience to Tech and will work with the Hokies' safeties, in addition to duties assigned by Fuente as assistant head coach.
- The 2005 American Football Coaches Association I-AA Coach of the Year, Scott most recently served as defensive coordinator for Fuente at Memphis.
- · Played an integral role in helping Fuente resurrect a squad that finished 2-10 in 2011 and hadn't posted a winning campaign since 2007.
- Only 15 FBS squads allowed more points than Memphis in 2011 (35.1 ppg) and only three teams permitted more yards of total offense than the Tigers (491.0 ypg) that season. Just a year later, Memphis led Conference USA in total defense in league games at 331.6 ypg.

  By the 2014 and 2015 seasons, the Tigers registered back-
- to-back bowl berths, compiling a 19-7 record that included a 15-game winning streak that boasted a victory over No. 13 Ole Miss
- · Despite losing eight starters from the previous season, the Tigers held four opponents under 20 points in 2015, including a 63-0 shutout of SMU in the regular season finale. The Tigers followed up that performance by registering three interceptions in the Birmingham Bowl vs. Auburn, including one that was returned for a 53-yard TD.
- · With Scott serving as defensive coordinator in 2014, Memphis ranked 11th in the FBS in scoring defense (19.5 ppg), putting the Tigers ahead of traditionally stout defensive programs such as Ohio State, Michigan State, Wisconsin and many others.
- The 2014 squad led the American Athletic Conference and ranked eighth nationally in opponent passer rating (106.3) and was 19th among FBS squads in rushing (121.5 ypg).
- The defensive effort by the Tigers in 2014 played a pivotal role in Memphis claiming the American Athletic Conference championship, the team's first league title since 1971. At 10-3, Memphis equaled a school record for victories which had stood since 1938, capping the season with a dramatic,

- Memphis continued its defensive improvement in 2013, ranking 12th among FBS squads in rushing defense (116.3 ypg) as the Tigers permitted only one individual 100-yard rusher and contained four teams to under 100 net rushing yards. Memphis also ranked 39th nationally in total defense (370.7 ppg).
- Scott guided one of the most-successful linebackers in school history in 2010 when Jamon Hughes ranked third nationally with 147 tackles.
- · Spent two seasons working under head coach Bill Blankenship at Tulsa from 2008-09. Blankenship served as Fuente's prep coach at Union High School in Tulsa, Okla.
- · Coached outside linebackers and safeties in 2008 as the Golden Hurricane finished the season with an 11-3 record and a 45-13 win over Ball State in the GMAC Bowl.
- Served seven years at his alma mater, Illinois State (2001-07) and took on the role of defensive coordinator his last
- In his first season as defensive coordinator in 2006, Scott directed a Redbirds defense that was the Gateway Conference's No. 3 total defense and No. 2 scoring defense, allowing 19.7 ppg.
- Began his coaching career at Illinois State in 2001.
- Was one of nine minority coaches selected to participate in the 2016 NCAA Champion Forum in June 2016 where attendees gained a realistic view of the role of a successful college head football coach and the preparation necessary

## PLAYING HIGHLIGHTS

- · A three-time All-America selection and four-year All-Gateway Conference pick as a linebacker, helped Illinois State to its first Gateway Conference title (1999) and a pair of NCAA Division I-AA playoff appearances (1998, 1999).
- Held the school's career tackle record with 528 at the time of his graduation, a mark that was subsequently broken by one of his pupils, LB Boomer Grigsby (580), but still ranks third in Missouri Valley history.
- His 27-tackle performance against Southern Utah in 1998 remains an Illinois State record and ranks sixth in conference annals, while his 175 tackles that season stands as the eight-best single-season tally in conference history.
- Named to the 1997 All-Gateway Newcomer Team.







# ZOHN BURDEN \*\*@CoachBurdenVT

RUNNING BACKS

# THE BURDEN FILE

11th season/2nd at Virginia Tech Experience:

Hometown: Virginia Beach, Va. High School: Salem (2002) VMI (2006) College: VMI (2002-05) Playing Exp:

Family: Children - Zaria, Zamir and Langston

# COACHING HISTORY

Year School 2016 Virginia Tech Virginia Tech 2015 2012-14 Old Dominion

Richmond

2007-10 Old Dominion Fork Union

Running Backs Wide Receivers

Passing Game Coordinator/ Wide Receiver

Wide Receivers Defensive Backs Wide Receivers/ Defensive Backs

Richmond

# **BOWL GAMES/PLAYOFFS** COACHED (2 GAMES)

2015 Independence Virginia Tech 2012 FCS Playoffs Old Dominion

# PROMINENT PUPILS

WR Isaiah Ford All-ACC First Team

Virginia Tech

WR Tre Gray

AP All-America Third Team

WR Nick Mavers

**Old Dominion** All-Colonial Athletic Association First Team

WR Antonio Vaughan Old Dominion

All-Conference USA First Team

WR Zach Pascal **Old Dominion** All-Conference USA Honorable Mention

# PLAYING HIGHLIGHTS

- Three-time All-Big South wide receiver at VMI from 2002-05, finished his career with 162 receptions for 2,101 yards (13.0 avg.) with 12 touchdowns for the Keydets.
- His 162 catches rank second in school history behind only Mark Stock (165) while his yardage tally is third in VMI history.
- Owns a share of a school record with a reception in 34 consecutive games.
- Racked up 58 catches for 742 yards and three TDs as a senior in 2005, tying as the second-best season reception total at the school. Also had 57 catches as a junior in 2004.
- Registered two games with 10 catches during his career, a mark that ties as the second-best single-game tally in VMI history, while his five 100-yard contests are the second-highest total in the VMI record book.

# COACHING HIGHLIGHTS

- Talented and versatile coach enters his second season at Virginia Tech and will make the switch to running backs under head coach Justin Fuente in 2016 after serving as wide receivers coach in 2015.
- Born and raised in the heart of the 757, Burden hails from an area that has served as a hotbed of talent for the Hokies for generations. Also owns experience coaching at Fork Union Military Academy, a school that has produced a distinguished pedigree of NFL performers.
- A record-setting collegiate receiver in his own right at VMI, helped develop WR Isaiah Ford into Virginia Tech's first pass catcher to ever produce a 1,000-yard season in 2015.
- · As only a sophomore last season, Ford set single-season Tech records with 75 receptions for 1,164 yards and 11 touchdowns that was capped by a 12-catch, 227-yard effort in the Indepedence Bowl.
- Joined the Hokies after a three-year stint as the passing game coordinator and coaching wide receivers for Old Dominion (2012-14).
- Prior to Virginia Tech, Burden spent three seasons at Old Dominion (2012-14) in Norfolk, Virginia, where he groomed 1,000-yard wideouts such as Antonio Vaughan, Zach Pascal, Larry Pinkard and Nick Mayers.

· Old Dominion was one of 13 FBS schools in 2014 to have three players with 40 or more catches and one of 16 schools to have four players with 30 or more receptions.

· Vaughan produced his best collegiate season with 63 catches for a league-high 1,019 yards under Burden's guidance in 2014 as his 12 touchdowns tied for fourth among FCS programs. With Burden serving as passing game

coordinator in 2013, Old Dominion ranked fourth in the FCS in scoring offense (42.3 ppg), fourth in passing offense (359.4 ypg) and seventh in total offense (519.0 ypg) as Pinkard led the squad

with 68 catches for 1.020 yards.

- Helped lead the most prolific FCS offense in 2012 as the Monarchs led the nation in scoring (45.2 ppg), total offense (548.2 ypg), passing offense (393.8 ypg) and TD passes (44). Mayers tied for second among FCS performers with a school-record 16 TD catches. He also set single-season school records with 79 catches for 1,233 yards earning All-America honors from College Sports Madness and Beyond Sports Network.
- Developed WR Tre Gray into a record-setting receiver at Richmond in 2011. He earned third team All-America honors from the AP after leading the Colonial Athletic Association and setting Richmond single-season records with 95 receptions for 1,187 yards.
- · Served as an integral part of one of the most successful start-up programs in recent history as Old Dominion returned to the field in 2009 after a 68-year absence.
- Joined the Old Dominion staff as defensive backs coach in 2007, helping to build a roster from scratch as the Monarchs got on the field in 2009 and produced a 9-2 mark, the best record for a first-year program in the modern era of college football.
- · Embarked on his coaching career in 2006 at Fork Union Military Academy where he coached wide receivers and defensive backs while also serving as the







# BRAD CORNELSEN \*@CoachCornelsen

OFFENSIVE COORDINATOR & QUARTERBACKS



# THE CORNELSEN FILE

Experience: 18th season, 1st at Virginia Tech

Hometown: Texhoma, Okla. High School: Texhoma

Missouri Southern State (2000) College: Playing Exp: Missouri Southern State (1995-98) Family: Wife - Jaimi; Son - Wyatt

# COACHING HISTORY

0011	• · · · · · · · · · · · · · · · · · · ·	0111
Year	School	Position
2016	Virginia Tech	Offensive Coordinator/
		QBs
2015	Memphis	Co-Offensive Coordinator/
		QBs
2014	Memphis	Quarterbacks
2013	Memphis	Quarterbacks
2012	Memphis	Quarterbacks
2011	Northeastern State	Offensive Coordinator
2010	Northeastern State	Offensive Coordinator
2009	Northeastern State	Offensive Coordinator
2008	Oklahoma State	Quality Control
2007	Illinois State	Quarterbacks
2006	Illinois State	Wide Receivers
2005	Illinois State	Wide Receivers
2004	Illinois State	Wide Receivers
2003	Illinois State	Wide Receivers
2002	Oklahoma State	Graduate Asst.
2001	Oklahoma State (fall)	Graduate Asst.
2001	NW Missouri State	Graduate Asst.
	(spring)	
2000	Northeastern State	Student Asst.
1999	Missouri Southern State	Student Asst.

# **BOWL GAMES/PLAYOFFS** COACHED (5 GAMES)

2015	Birmingham	Memphis
2014	Miami Beach	Memphis
2008	Holiday	Oklahoma State
2007	Illinois State	FCS Playoffs
2002	Houston	Oklahoma State

# PROMINENT PUPILS

QB Paxton Lynch D1-2016 - Denver 8,863 yards with 59 TDs in three seasons at Memphis

WR Trey McVay

Set NCAA all-division single-game record with 425 receiving yards in 2011

WR Laurent Robinson D3-2007 - Atlanta Falcons, Rams, Cowboys, Jaguars (2007-12)

## PLAYING HIGHLIGHTS

- · Became the first quarterback in the history of NCAA Division II football to pass for at least 4,000 yards and rush for at least 2,000 yards during his career at Missouri Southern State from 1995-98.
- Inducted into the Missouri Southern State Athletics Hall of Fame in 2014.
- Was on the same Oklahoma roster as current Tech head coach Justin Fuente in the 1995 Oil Bowl, an annual Oklahoma vs. Texas high school summer all-star game.

# COACHING HIGHLIGHTS

- · Record-setting collegiate quarterback enters his initial season serving as offensive coordinator and quarterbacks coach at Virginia Tech.
- · Along with current Tech head coach Justin Fuente, helped lead a remarkable resurgence in four seasons at Memphis, taking a program that had gone 3-21 in the two seasons prior to their arrival to a squad that went 19-7 and earned back-toback bowl berths in 2014-15.
- Joined Fuente in grooming a relatively unheralded two-star quarterback prospect, Paxton Lynch, into a first-round NFL
- · During his final two campaigns for the Tigers, Lynch completed 64.8 percent (555 of 856) of his passes for 6,807 yards with 50 touchdowns and 13 interceptions, good for a 147.9 rating, a 5.8 touchdown percentage and a 1.5 interception percentage. He also ran for 15 TDs over that two year span, while surrendering a mere 32.0 sacks.
- By contrast, in the three seasons (2009-11) prior to Lynch's arrival at Memphis, the Tigers compiled a 5-31 record; threw for 7.182 yards with 37 touchdowns and 36 interceptions, while suffering 80.0 sacks.
- Under Cornelsen's tutelage in 2015, Lynch threw for 3,776 yards, with 28 touchdowns and only four interceptions. He tied an FBS record with seven touchdown passes in the first half of Memphis' 63-0 victory over SMU.
- In 2015, under his direction as co-offensive coordinator, Memphis finished 11th nationally in scoring offense (40.2 ppg), ranking ahead of both squads who played in the College Football Playoff Championship Game - Clemson (16th - 38.5 ppg) and Alabama (30th - 35.1 ppg).
- The Tigers averaged 307.5 passing ypg in 2015 to rank 18th among FBS squads and were 19th in total offense (486.9 ypg).
- Memphis was particularly efficient on third down in 2015, converting 48.8 percent (101 of 207) of the time to rank eighth in the FBS, a mark that no ACC squad could beat last season.
- Under his direction, the Memphis offense also gained big chunks of yardage on the ground. In 2014-15, the Tigers averaged 185.0 rushing ypg and scored 60 TDs on the ground, producing 11 games with 200 or more net rushing yards. By contrast, the Tigers averaged a mere 87.8 rushing ypg and scored 15 rushing TDs in 2010-11.
- The Tigers set a school record for points in consecutive seasons (993 in 2014-15) and were particularly adept in protecting the football under Cornelsen's direction during that timeframe, boasting a +19 turnover differential (53 takes/34 gives).
- In 2014, with Cornelsen as the quarterbacks coach, Lynch guided the Tigers to a Miami Beach Bowl win over BYU. Lynch was the MVP after completing 24 of 46 for 306 yards and four touchdowns. He also ran for three scores, tying an FBS record for touchdowns responsible for in a bowl game.
- Cornelsen coached quarterbacks at Memphis for all of his four seasons at Memphis. Lynch threw for more than 2,000 yards in three of those seasons. As a redshirt freshman in 2013, Lynch recorded just the 10th 2,000-yard passing season in program history, and as a redshirt sophomore in 2014, he set a school record for total offense (3,352 yards), becoming just the third quarterback in school history to throw for more than 3,000 yards. He subsequently broke those marks in
- In 2012, Cornelsen mentored Jacob Karam who completed 64.2 percent (176 of 274) of his passes, while throwing 14 touchdowns and a school-low three interceptions.

- Prior to joining the staff at Memphis. Cornelsen was the offensive coordinator at Northeastern State, a Division II school in Tahlequah, Okla. In his final season there in 2011, he helped the offense become among the nation's leaders in passing offense (13th, 291 ypg) and total offense (22nd, 440 ypg). NSU's seven wins that season were the program's most in 11 years.
- In 2011, Northeastern State receiver Trey McVay became a first-team All-American while in Cornelsen's offense, catching 82 passes for 1,533 yards. He set a school singleseason record for receiving yards. His 425-yard performance vs. Harding set an NCAA single-game record at any level for most receptions in a game. His 16 catches and six TDs in that contest also established school records.
- · Landed his initial full-time coaching position at Illinois State in 2003, where Fuente also served as an assistant on the Redbirds' staff from 2001-06. Current Tech assistants Holmon Wiggins and Vance Vice were also members of that Illinois State staff.
- When Fuente departed for TCU in 2007, Cornelsen took over as offensive coordinator/quarterbacks coaching at Illinois State as QB Luke Drone developed into an All-Gateway Conference choice, throwing for 2,222 yards and 18 touchdowns.
- In 2005, while the receivers coach at Illinois State, Cornelsen helped Laurent Robinson become an All-America selection and earn conference offensive player of the year honors after he set school records with 86 catches for 1,465 yards. That single-season yardage tally remains a Missouri Valley record, while those 86 catches are tied for third in conference annals. Robinson's 292-yard game against Indiana State in 2005 still stands as a conference record.
- In 2005, while the receivers coach at Illinois State, Cornelsen's had three receivers catch 30 passes or more, the most by a Redbirds' trio since 1996.
- · Robinson concluded his career at Illinois State with 192 catches for 3,007 yards with 29 TDs, a yardage total that still ranks sixth in Missouri Valley annals.
- Spent the spring of 2001 at NW Missouri State working as a graduate assistant under legendary NCAA Division II head coach Mel Tjeerdsma before taking a similar role at Oklahoma State under head coach Les Miles.











# BRIAN MITCHELL \*\* @CoachMitchellVT

CORNERBACKS



Experience: 22nd season/1st at Virginia Tech

Hometown: Waco, Texas High School: Waco (1987) BYU (1995) College: Playing Exp: BYU (1987-90);

Atlanta Falcons (1991-93) Family: Wife - Carri, Son - Brian,

Daughters - Halie and Mikenzi

# COACHING HISTORY

School Year Virginia Tech 2016 West Virginia 2013-15 2010-12 East Carolina

Cornerbacks Cornerbacks Defensive Coordinator/ Secondary

Position

2006-09 Texas Tech Cornerbacks Cornerbacks

# **BOWL GAMES COACHED** (13 GAMES)

2016 West Virginia Cactus West VIrgnia 2015 Liberty New Orleans 2012 East Carolina Military 2010 Fast Carolina 2009 Texas Tech Alamo 2008 Texas Tech Cotton 2007 Texas Tech Gator 2006 Texas Tech Insight Las Vegas BYU 2005 2001 RYII Liberty 1999 BYU Motor City BYU 1998 Liberty BYU 1996

# PROMINENT PUPILS

CB Emanuel Davis FA-2012 - Cleveland

2015 CFL All-Star for Hamilton with five INTs and three TDs

**Brian Gray** FA-2000 - Cincinnati Also spent time in camp with Detroit and Seattle Tim McTver FA-1997 - Philadelphia

Played in 28 NFL games for Eagles and Browns

Omarr Morgan FA-1999 - Saskatchewan Three-time CFL All-Star (2002-03, 2005)

Jamar Wall D6-2010 - Dallas Tied for CFL lead with six INTs and won Grey Cup with Calgary in 2014

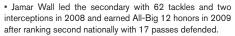
Daryl Worley D3-2016 - Carolina Two-time All-Big 12 selection with 10 INTs in three

# **BOWL GAMES PLAYED** (4 GAMES)

1990 BYU Holiday 1989 RYII Holiday 1988 BYU Freedom 1987 BYU All-American

# COACHING HIGHLIGHTS

- Veteran coach and former NFL player enters his first season with Virginia Tech as cornerbacks coach.
- · Comes to Blacksburg after spending the past three seasons in a similar capacity at West Virginia.
- · Served as defense coordinator and secondary coach for Ruffin McNeill at East Carolina from 2010-12 after working with McNeill on the defensive staff at Texas Tech.
- · During his distinguished coaching career, has been a member of staffs that have won five conference titles and made 13 bowl appearances.
- Ten of his defensive backs have gone on to sign professional contracts.
- In 2015, WVU's defense led all Power Five schools by forcing 23 interceptions and ranked second with 31 total takeaways. Mitchell's cornerbacks accounted for 11 of those INTs, finishing the year with 28 pass breakups. The Mountaineers finished the year with a +9 turnover margin (31 takes/22 gives) to rank 15th among FBS squads.
- Daryl Worley tied for third among Power Five players with six interceptions and was eighth among FBS performers with 12 passes defended.
- The Mountaineers also finished eighth among FBS squads in highest percentage of opponent three downs and out in 2011, while ranking No. 11 among Power Five squads in third-down defense (31.7%).
- In 2014, WVU's defense was eighth among Power Five teams in third-down defense (31.4%) and were No. 15 among FBS squads in terms of forcing three-and-outs. The Mountaineers also ranked No. 18 among Power Five teams in opposing passer efficiency (116.2).
- In 2013, WVU's defense was No. 4 among FBS squads with 16 fumbles recovered and ranked 14th among Power Five squads with 28 turnovers forced.
- In 2012, East Carolina tied UCF for first place in the Eastern Division of Conference USA with a 7-1 league record and made its second bowl appearance in three years with Mitchell serving as defensive coordinator and secondary coach.
- Spearheaded the installation of a 3-4 scheme in 2011, an alignment that produced immediate results and earned ECU a reputation as one of most improved units nationally as the Pirates allowed 947 total net yards and 185 fewer points than the previous season.
- Tutored cornerback Emanuel Davis to back-to-back All-Conference USA selections and developed Damon Magazu into a ball-hawking free safety who led the team with four interceptions and three fumble recoveries in 2011.
- Accompanied McNeill to East Carolina after a four-season stint at Texas Tech.



- The Red Raiders pass defense led the Big 12 Conference in net passing yards in both 2006 and 2007. In 2007, Texas Tech limited foes to 188.4 ypg in that department, a figure that ranked 13th among FBS squads.
- · Worked on the staff of legendary coach LaVell Edwards at BYU after a stellar playing career for the Cougars.
- Helped guide the team to five bowl appearances and a No. 5 national ranking following a 14-1 campaign in 1996, as well as back-to-back Western Athletic Conference championships.
- While at BYU, he also served as the faculty advisor to the Black Student Union from 1995-02.

# PLAYING HIGHLIGHTS

- · A seventh-round draft choice of Atlanta in the 1991 NFL Draft, played in 36 games over three seasons for the
- All-WAC cornerback who played in four bowls and ran the opening leg of BYU's All-America 400M relay team.
- Still holds the school record for the longest interception return, a 97-yard effort against New Mexico in 1989.
- · His 13 career interceptions stand fifth in the school's record book, while his five picks in 1989 were a season high.







# JAMES SHIBEST \*\*@CoachShibestVT



# SPECIAL TEAMS COORDINATOR & TIGHT ENDS



Experience: 27th season, 1st at Virginia Tech

Hometown: Houston, Texas High School: MacArthur (1983) College: Arkansas (1987) Playing Exp: Arkansas (1983-87)

Wife - Dianna, Son - James John III, Family:

Daughter - Jordyn Grace

# COACHING HISTORY

Year	School	Position
2016	Virginia Tech	Special Teams Coordinator
		Tight Ends
2012-15	Memphis	Special Teams Coordinator
		Tight Ends
2008-11	Ole Miss	Special Teams Coordinato
2006-07	Arkansas	Special Teams/Tight Ends
2002-05	Arkansas	Special Teams/
		Wide Receivers
2000-01	Arkansas	Special Teams/Tight Ends
1996-99	Butler County CC (Kan.)	Head Coach
1994-95	Garden City CC (Kan.)	Offensive Coordinator/
		QBs/WRs
1993	Independence CC (Kan.)	Defensive Backs

Independence CC (Kan.) Offensive Coordinator

Graduate Assistant

# **BOWL GAMES COACHED** (10 GAMES)

2015	Birmingham*	Memphis
2014	Miami Beach	Memphis
2009	Cotton	Ole Miss
2008	Cotton	Ole Miss
2007	Cotton	Arkansas
2006	Capital One	Arkansas
2003	Independence	Arkansas
2002	Music City	Arkansas
2001	Cotton	Arkansas
2000	Las Vegas	Arkansas

1990-91 Oklahoma State

\*Joined VT prior to bowl game

# PROMINENT PUPILS

## Jake Elliott

1992

2014 & 2015 American Athletic Conference Special Teams Player of the Year

### Tom Hornsey FA-2015 - Dallas

2013 Ray Guy Award Winner, Consensus All-America selection, 2013 American Athletic Conference Co-Special Teams Player of the Year

RB Felix Jones D1-2008 - Dallas 2007 Southeastern Conference Special Teams Player of the Year

Cowboys, Steelers (2008-13)

WR Mike Wallace D3-2009 - Pittsburgh Steelers, Dolphins, Vikings (2009-15)

# **BOWL GAMES PLAYED** (3 GAMES)

1986 Orange Arkansas 1985 Holiday Arkansas 1984 Liberty Arkansas

# COACHING HIGHLIGHTS

- Regarded as one of the nation's top special teams coaches, enters his first season serving as special teams coordinator and tight ends coach at Virginia Tech.
- Joins the Hokies after working with current Tech head coach Justin Fuente the past four seasons at Memphis.
- Brings 25 years of coaching experience with him to Blacksburg, which includes 12 seasons working as a special teams coach in the Southeastern Conference at both Ole Miss and Arkansas.
- · His special teams units at Memphis were among the nation's finest the past two seasons. His 2015 squad ranked seventh in the country in overall special teams efficiency via Football Outsiders, while his 2014 unit was the best in the FBS according to ESPN.
- · Helped Memphis register 19 victories during the 2014-15 seasons, including a 15-game victory streak that was highlighted by a 37-24 win over No. 13 Mississippi and a 55-48 double-OT victory in the 2014 Miami Beach Bowl
- Memphis kicker Jake Elliott was named the American Athletic Conference's Special Teams Player of the Year Award with in both 2014 and 2015.
- · Elliott was one of three finalists for the Lou Groza Award as the nation's top kicker in 2015. Memphis was the only collegiate program to have a semifinalist for both the Ray Guy Award and the Lou Groza Award in 2014.
- A three-time Groza Award semifinalist, Elliott connected on 76.9 percent (60 of 78) of his FGs the past three seasons under Shibest with eight makes from 50 or more yards, including a school-record 56-yard FG at South Florida
- Elliott established Memphis records in 2015 with 23 made field goals and 132 points. He connected on 82.1 percent (23 of 28) FGs and nailed all 63 of his PATs.
- · Special teams coverage units coached by Shibest haven't allowed a kick return or punt return TD over the past five seasons. His squads ranked among the nation's top 10 in net kickoff coverage three of the past four years.
- Was part of a Memphis staff that guided the Tigers to a 10win season in 2014, the first time the school had registered double-digit victories since 1938. The 2014 campaign also marked the first time Memphis had won a conference title since 1971.
- · Memphis ranked fourth among FBS squads in punt coverage in 2014, allowing opponents only a 2.77 yards per
- Memphis wide receiver Keiwone Malone concluded his collegiate career with a school-record 83 punt returns for 716 yards, a figure that ranked as the fourth-highest tally in
- In 2013, Shibest coached the nation's best punter, Tom Hornsey, who earned the Ray Guy Award and was honored by the American Athletic Conference as the league's Co-Special Teams Player of the Year.
- · Hornsey ranked seventh nationally in punting in 2013, averaging 45.2 yards per punt. He also landed 46.8 percent (29 of 62) of his punts inside the 20.
- Memphis led Conference USA in kickoff coverage with a net average of 42.6 yards in 2013.
- Freshman tight end Alan Cross led Memphis with five TD catches in 2012 and was named to the All-Conference USA Freshman Team.
- · Spent four seasons at Ole Miss, where he coached an NCAA statistical champion, four All-SEC honorees and two freshman award winners highlighted Shibest's special teams accomplishments.
- Tutored the top two kick returners in Ole Miss history in Mike Wallace and Jesse Grandy.

- In 2011, the Rebels ranked second nationally and led the SEC in punt returns with a 15.6-yard average.
- Kicker Joshua Shene wrapped up his career at Ole Miss second in career scoring (310), field goals (57), field goal attempts (75), PATs made (139) and PATs attempted (142).
- In his first season with the Rebels in 2008, Shibest was honored as the Special Teams Coordinator of the Year by FootballScoop.com.
- Shibest groomed running back Felix Jones into the SEC Special Teams Player of the Year at Arkansas in 2007. He ranked third in the nation with a 31.33-yard kickoff average with two TDs and earned a spot on the Walter Camp All-America First Team squad. Jones was a first-round pick of Dallas in the 2008 NFL Draft.
- Prior to his time at Ole Miss, Shibest spent eight years at his alma mater, Arkansas, from 2000-07, where he coached special teams and had stints tutoring tight ends (2000-01, 2006-07) and receivers (2002-05).
- Enjoyed a highly successful four-year stint as head coach at Butler County (Kan.) Community College. Shibest led the Grizzlies to a four-year record of 34-10 and back-toback National Junior College Athletic Association (NJCAA) championships in 1998 and 1999.
- Named the NJCAA Coach of the Year both seasons, and he also earned Jayhawk Conference Coach of the Year honors in 1996 and 1998.
- During his tenure at Butler County, Shibest coached 19 NJCAA All-Americans and 34 NCAA Division I signees, including Jermaine Petty who earned All-America first team honors from the American Football Coaches Association (AFCA).
- Led the Grizzlies to records of 7-4 in 1996, 4-5 in 1997, 12-0 in 1998 and 11-1 in 1999.
- Began his career as a graduate assistant at Oklahoma State, coaching receivers in 1990 and running backs in 1991.
- Started his ascent through the junior college coaching ranks as offensive coordinator at Independence (Kan.) Community College in 1992 and then coached the secondary in 1993.
- Embarked on a two-year tenure as an assistant at Garden City (Kan.) Community College. There, he helped the Bronc Busters to a 10-1 record in 1994 and a 9-2 mark in 1995 with an offense that ranked sixth in the NJCAA.

# PLAYING HIGHLIGHTS

• Prep All-American receiver at Houston's MacArthur High School earned All-Southwest Conference honors at Arkansas in 1984 and 1986, amassing a then-schoolrecord 1,920 receiving yards on 97 receptions, including 10 touchdowns.











# THE VICE FILE

Experience: 21st season/1st at Virginia Tech

Hometown: Bristow, Okla. High School: Bristow (1985) College: Oklahoma State (1990);

Georgia (1993); Clemson (1999) Playing Exp: Oklahoma State (1985-89) Family: Wife - Kerry, Son - Brock,

Daughters - Savannah and Sydni

# COACHING HISTORY

OUNDITING IIIOTONI									
Year	School	Position							
2016	Virginia Tech	Offensive Line							
2012-15	Memphis	Offensive Line							
2009-11	Louisiana-Monroe	Offensive Line							
2005-08	Utah State	Offensive Line							
2003-04	Illinois State	Assistant Head Coac							
		Offensive Line							
2000-02	Illinois State	Offensive Line							
1999	Murray State	Head Coach							
1996-98	Clemson	Tight Ends							
1992-95	Hart County HS	Passing Coordinator							
		M/D/TE							

Graduate Assistant

# **BOWL GAMES COACHED** (5 GAMES)

Memphis	Birmingham
Memphis	Miami Beach
Clemson	Peach
Clemson	Peach
Georgia	Independence
	Memphis Clemson Clemson

1990-91 Georgia

# PROMINENT PUPILS

Al Bond FA-2015 - Detroit Started 42 games at Memphis

Jordan Devey FA-2013 - Baltimore Super Bowl XLIX champion with New England: Patriots (2013-14), 49ers (2015) and Chiefs (2016)

Keavon Milton FA-2013 - New Orleans Browns, Seahawks and Patriots (2013-16)

Donald Penn FA-2006 - Minnesota 144 career games with Buccaneers (2006-13), Raiders (2014-15). 2011 Pro Bowler

**Ryan Tonnemacher** All-Western Athletic Conference

# **BOWL GAMES PLAYED** (3 GAMES)

1985 Oklahoma State Gator Oklahoma State Sun 1988 Oklahoma State Holiday

# PLAYING HIGHLIGHTS

- Two-way player at Oklahoma State who saw duty at both defensive tackle and tight end.
- Blocked for a pair of Pro Football Hall of Fame running backs in Thurman Thomas and Barry Sanders.
- · Was also a teammate of current Oklahoma State head coach, Mike Gundy, who quarterbacked OSU from 1986-89

# COACHING HIGHLIGHTS

- · Veteran offensive line coach represents another longtime associate of head coach Justin Fuente to Blacksburg. Their relationship dates back to 1999 when Vice served as offensive line coach at Murray State and Fuente was the Racers' quarterback. The duo later coached together at Illinois State before reuniting at Memphis.
- Fuente's "Hard, Smart, Tough" mantra is personified in Vice, who played collegiately as a defensive lineman and tight end at Oklahoma State in the 1980s.
- · Credited with helping Fuente establish a winning and competitive culture at Memphis, taking a once moribund program to back-to-back bowl games in 2014-15.
- During his final two campaigns at Memphis, the Tigers compiled a 19-7 record and allowed a conference-low 32.0 sacks, cutting that sack total in half compared to the 64.0 sacks Memphis allowed in the two years prior to his arrival in 2010-11. The Tigers also set a school record, scoring 993 points over that two-season period.
- The Tigers permitted a mere 17.0 sacks in 2015 as only nine teams in the Power Five permitted fewer. Memphis allowed 16.0 sacks in 2014, a total that ranked 15th among
- The rapid development of a blocking unit to protect QB Paxton Lynch allowed the Memphis passer to complete 64.8 percent (555 of 856) of his passes for 6,807 yards with 50 touchdowns and 13 interceptions, good for a 147.9 rating during the 2014-15 seasons. By contrast, Memphis registered only 24 TD passes during the 2010 and 2011
- The Memphis ground game also prospered thanks to Vice's blocking unit. In 2014-15, the Tigers averaged 185.0 rushing ypg and recorded 60 rushing TDs after averaging a 87.8 rushing ypg and scoring 15 rushing TDs in 2010-11.
- To put the ascent of the Memphis rushing game in additional perspective, Vice and the offensive staff inherited a squad that averaged 84.0 rushing ypg in 2011. The only FBS program that ran for fewer yards per game was Miami (Ohio)

- During the 2015 campaign, Memphis scored 40.2 ppg to rank 11th among FBS squads, while coming in 18th in passing offense (307.5 ypg) and 19th in total offense (486.9 ypg). The Tigers also ranked eight among FBS squads on third down, converting on 48.8 percent (101 of 207) of their
- Prior to rejoining Fuente at Memphis, Vice spent three seasons at Louisiana-Monroe (2009-11) where his offensive front paved the way for 21 rushing scores in 2009 and 22 rushing TDs in 2011. The Warhawks amassed 392.3 ypg of total offense in 2009, the program's highest offensive output since joining the FBS.
- RB Frank Goodin finished the 2009 season with 1,126 rushing yards, good for the fourth-highest seasonal total in school history, while his 13 TDs were the second-best mark in Louisiana-Monroe history as the squad averaged 183.9
- The Warhawks were tied for 21st in the FBS by permitting 16.0 sacks in 2009.
- During Vice's four seasons at Utah State, a guartet of his offensive linemen earned All-Western Athletic Conference (WAC) honors including Ryan Tonnemacher who was a twotime Rimington Trophy Watch List nominee at center.
- Enjoyed a five-year stint Illinois State as offensive line coach with additional responsibilities as assistant head coach.
- Three of Vice's linemen earned All-America honors and eight garnered All-Gateway Conference accolades at Illinois State. In 2003, the Redbirds established a school record with 248.1 yards per game rushing and allowed just 5.0 sacks on 367 pass attempts, tying as the fifth-lowest tally among FCS squads.
- Part of the Hokies' "Murray State Mafia," joining Fuente, Bud Foster and Charley Wiles who also spent time with the Racers earlier in their careers.
- Spent three seasons as tight ends coach at Clemson under head coach Tommy West from 1996-98.
- Began his coaching career as a graduate assistant under Ray Goff at Georgia before spending three seasons in the Georgia high school coaching ranks.



# 2016 FOOTBALL MEDIA GUIDE

# HOLMON WIGGINS General Manufacture (Property of the Company of the

WIDE RECEIVERS



• Well-versed in the offensive philosophy of head coach Justin Fuente and offensive coordinator Brad Cornelsen, Wiggins' relationship with that duo and current Tech offensive line coach Vance Vice dates back to their time together at Illinois State.

• Enters his initial season with the Hokies and will coach the wide receivers at Virginia Tech. Joins the Hokies from Memphis, where he spent the past four seasons in the same

· An integral component of Fuente's staff that helped lead Memphis to 19 victories and back-to-back bowl appearances in 2014-15. That amazing run featured a 15-game winning streak, the school's first conference championship since 1971 and a double-overtime win over BYU in the Miami Beach Bowl.

Inherits an All-ACC pass catcher in WR Isaiah Ford, who set single-season Tech records with 75 receptions for 1,164 yards and 11 touchdowns as a sophomore in 2015.

 Drastically improved the production of the wide receivers corps at Memphis. That position accounted for 125 receptions for 1,417 yards and eight touchdowns in 2012 and made incremental gains each subsequent season

 Memphis wideouts registering 148 receptions, 1,687 yards and four TDs in 2013 and upped that total to 205 receptions foir 2,422 yards and 14 TDs in 2014 before that hauling in 255 passes for 3,277 yards and 19 TDs in 2015.

• In total, Memphis registered 53 total receiving scores in 2014-15, compared to only 24 TD passes in the two seasons before Wiggins accompanied Fuente to the school.

• Under Wiggins' tutelage, WR Mose Frazier (who began his career at Arkansas-Pine Bluff) enjoyed a breakout senior campaign in 2015, leading the Tigers with 70 catches for 797 yards, while adding four scores.

The Tigers ranked 18th in passing offense (307.5 ypg) among FBS squads and were 19th in total offense (486.9 ypg) in 2015, while finishing 11th in scoring offense (40.2 ppg). Memphis also ranked eighth in the nation in third-down

• Frazier and fellow WR Keiwone Malone formed a dynamic tandem of wideouts for the Tigers in 2014, combining for 92 receptions, 1,061 yards and seven TDs.

 Joined the Memphis program after a one-year stint coaching running backs under head coach Bill Blankenship at Tulsa

 His Tulsa running backs combined for 2,006 rushing yards, while H-Back Willie Carter led Tulsa with 868 receiving yards that season, meriting a spot on the All-Conference USA Second Team.

 Enjoyed a five-year tour of duty coaching running backs at Illinois State from 2006-10, helping guide the Redbirds to the FCS quarterfinals in his initial season on the staff.

 Under his tutelage in 2006, RB Pierre Rembert earned All-America accolades and rushed for a school-record 1,743 yards. From 2006-08, Illinois State averaged 187.7 rushing ypg and racked up 76 rushing scores.

Wiggins began his coaching career at his alma mater of New Mexico after enjoying a standout playing career for the

# THE WIGGINS FILE

14th season/1st at Virginia Tech Experience: Hometown: Los Angeles, Cal.

High School: San Pedro (1998) College: New Mexico (2003) Playing Exp: New Mexico (1998-2001) Wife - Dominique, Daughters -Family: Justyce, Karyn, Brooklyn and Journye

# COACHING HISTORY

School 2016 Virginia Tech 2012-15 Memphis 2011 Tulsa 2006-10 Illinois State New Mexico 2003-04 New Mexico

**Position** Wide Receivers Wide Receivers Running Backs Running Backs Graduate Assistant Student Assistant

# **BOWL GAMES/PLAYOFFS** COACHED (6 GAMES)

2015 Memphis Birmingham\* 2014 Memphis Miami Beach 2011 Tulsa Bell Helicopter Armed Forces

Illinois State FCS Playoffs 2006 New Mexico 2003 **Emerald** New Mexico Las Vegas

\*Joined VT prior to bowl game

# PROMINENT PUPILS

# RB Ja'Terian Douglas

Second-team All-Conference USA at Tulsa in 2010

## WR Mose Frazier

Registered 135 receptions for 1,599 yards and eight TDs in three seasons at Memphis

## WR Keiwone Malone

Produced 126 catches for 1,497 yards with nine TDs at Memphis

# Pierre Rembert

AP All-America (2006); Illinois State single-season record 1,743 rushing yards

**Trey Watts** FA 2014 - St. Louis Honorable Mention All-Conference USA at Tulsa

# PLAYING HIGHLIGHTS

A four-year letterwinner and three-year starter at running back for New Mexico (1998-2001), he finished his career with 1,833 rushing yards, the 14th-most in school history. He also remains the Lobos' single-season leader in punt returns (46) and punt return yardage (392) - both set in 2000 - and ranks 12th all-time in all-purpose yards with 2.912 vards.

Named the Los Angeles Class 4A Player of the Year as a senior at San Pedro High School



# CHARLEY WILES \*\*@CoachWiles

DEFENSIVE LINE



# THE WILES FILE

Experience: 28th season/21st at Virginia Tech

Hometown: Deland, Fla. High School: DeLand (1983) Murray State (1987) College: Virginia Tech (1989)

Playing Exp: Murray State (1983-86) Family: Wife - Andrea, Son - Eric,

Daughter - Kendell (a member of the

Position

track and field squad at Indiana)

# COACHING HISTORY

Year School

1996-16	Virginia Tech	Defensive Line
1995	Murray State	Co-Defensive
		Coordinator/Linebac
1993-94	Murray State	Linebackers
1992	Murray State	Running Backs
1990-91	Murray State	Defensive Ends
1989	East Tennessee State	Offensive Line
1987-88	Virginia Tech	Graduate Assistant

# **BOWL GAMES/PLAYOFFS COACHED (24 GAMES)**

2015	Independence	Virginia Tech
2014	Military	Virginia Tech
2013	Sun	Virginia Tech
2012	Russell Athletic	Virginia Tech
2011	Sugar	Virginia Tech
2010	Orange	Virginia Tech
2009	Chick-fil-A	Virginia Tech
2008	Orange	Virginia Tech
2007	Orange	Virginia Tech
2006	Chick-fil-A	Virginia Tech
2005	Gator	Virginia Tech
2004	Sugar	Virginia Tech
2003	Insight	Virginia Tech
2002	San Francisco	Virginia Tech
2001	Gator	Virginia Tech
2000	Gator	Virginia Tech
1999	Sugar	Virginia Tech
1998	Music City	Virginia Tech
1997	Gator	Virginia Tech
1996	Orange	Virginia Tech
1995	Division I-AA Playoffs	Murray State

# PROMINENT PUPILS

**Cornell Brown** D6-1997 - Baltimore Ravens (1997-2004) Super Bowl XXXV Champions

Chris Ellis D3-2008 - Buffalo

Bills (2008-10); Steelers (2010-11)

John Engelberger D2-2000 - San Francisco

49ers (2000-04); Broncos (2005-08)

**Darryl Tapp** D2-2006 - Seattle Seahawks, Eagles, Redskins, Lions (2006-15)

Jason Worilds D2-2010 - Pittsburgh Steelers (2010-14)

# PLAYOFF GAMES PLAYED (1 GAME)

1986 Division I-AA Playoffs (Murray State)

# COACHING HIGHLIGHTS

- Enters his 21st season coaching Virginia Tech's defensive line, making him the second-longest tenured member of the Virginia Tech staff behind only associate head coach/defensive coordinator Bud Foster who joined the Hokies in 1987.
- The productivity and consistency of Virginia Tech's defensive front have been hallmarks of Tech's vaunted "Lunch Pail Defense" over the years, thanks in large part to Wiles.
- Dating back to 1996 when Wiles began his tenure coaching Tech's defensive line, the Hokies have registered 749.0 sacks, the highest total of any team in the nation over
- The Hokies are tied for the nation's best mark in third-down defense since 1996, limiting opponents to a 31.6 conversion
- The ability of Wiles' linemen to put pressure on the passer also helps explain why Virginia Tech has forced an FBS-best 337 interceptions during his tenure in Blacksburg.
- With Wiles helping Foster devise schemes to stop the run, Tech has permitted an average of 115.3 rushing ypg dating back to 1996 to rank sixth nationally.
- · Since he joined Tech as defensive line coach, only Ohio State (16.5 ppg) and Alabama (16.6) own better scoring defenses over the past 20 seasons than Virginia Tech (17.4).
- Has coached five All-America selections Cornell Brown (1995 & 1996), Corey Moore (1998 & 1999), John Engelberger (1999), Darryl Tapp (2005) and David Pugh (2001).
- · The most highly-decorated member of that group was Moore, who became the first-ever Tech defender to earn unanimous All-America honors in 1999.
- Moore also earned the 1999 Bronco Nagurski Award as the college football's defensive player of the year while also taking home the Lombardi Award as the national lineman of the year as the Hokies tied for the national lead with 58.0 sacks and advanced to the national championship game.
- Under his tutelage, 26 different Virginia Tech defensive linemen have earned all-conference honors. In 2015, Luther Maddy (second team), Dadi Nicolas (third team) and Corey Marshall (honorable mention) continued Wiles' trend of producing All-ACC performers as Tech extended its string of consecutive bowl berths to 23 straight years.
- In 2014, his linemen helped contribute 26.0 sacks as the Hokies ranked second among Power Five squads with 48.0 sacks.
- Behind second-team All-ACC pick, Derrick Hopkins, Tech ranked 10th nationally in rushing defense (110.9 ypg) and tied for eighth with 39.0 sacks in 2013 as all four starting linemen were represented on an All-ACC squad.

• His front was part of a 2011 defense that ranked seventh in the country in scoring defense (17.6 ppg) and 10th in total defense (304.6 ypg).

- Tech claimed the ACC title in 2010 as the Hokies led the nation with a +19 turnover differential (32 takes/13 gives) and ranked second among FBS squads with 23 INTs.
- In 2006, Virginia Tech led the nation in scoring defense (11.0 ppg), total defense (219.5 ypg) and pass defense
- Wiles' 2005 defensive line was led by first-team All-America Darryl Tapp who helped Tech lead the nation in total defense (247.6 ypg) and rank second in the nation in scoring defense (12.9 ppg).
- Tech won the ACC title during its debut season in 2004 when its defense ranked second nationally in scoring defense (12.8 ppg) and came in fourth in both total defense (268.0 ypg) and pass defense (152.8 ypg).
- The Sporting News ranked Tech's 2001 defensive line coached by Wiles as the fourth-best in the nation.
- In 1999, Corey Moore was chosen the BIG EAST Defensive Player of the Year for a second consecutive year as The Sporting News rated Tech's defensive front the best in the college football as the Hokies rattled off an undefeated regular season behind the nation's stingiest scoring defense (10.5 ppg).
- Under Wiles' guidance, one-time walk-on John Engelberger earned All-BIG EAST honors in both 1997 and 1998 before earning second team All-America honors from the AP in 1999
- · Wiles embarked on his two-decade career coaching the defensive line at Tech in 1996 when his star pupil was All-America defensive end Cornell Brown.
- As co-defensive coordinator at Murray State in 1995, he helped lead the Racers to an 11-0 regular-season mark and a berth in the Division I-AA playoffs.
- Originally began his coaching career as a graduate assistant for the Hokies in 1987, Frank Beamer's first season as Tech's head coach.

# PLAYING HIGHLIGHTS

- Wiles won Kodak Division I-AA All-America honors as an offensive lineman at Murray State in 1986 playing under Frank Beamer, who served as the Racers' head coach.
- Is one of three former Murray State players on the current Tech coaching staff, joining head coach Justin Fuente and associate head coach/defensive coordinator, Bud Foster.






# DANIELLE BARTELSTEIN

# SENIOR DIRECTOR OF FOOTBALL OPERATIONS

Danielle Bartelstein is in her first season as the senior director of football operations for new football head coach Justin Fuente. She oversees the daily administrative and operational duties within Virginia Tech's football program, the handling of team travel, and other assorted responsibilities to ensure that the program functions smoothly and efficiently.

"She possesses all of the attributes that I wanted in this role," Fuente said. "She's extremely organized, works hard, is passionate



about helping us win and understands the high standards we'll have for our program. Most importantly, she always has the best interests of our student-athletes and their families at heart."

Bartelstein is the only female in such a role among Power 5 schools and one of just four among all Football Bowl Subdivision schools. The Chicago, Illinois native came to Tech after working for a year as a senior advisor for Hance Scarborough, LLP, a prestigious law firm in Austin, Texas, where she assisted in the overall management for the former U.S. Congressman and Chancellor Emeritus at Texas Tech University. However, she possesses a lot of experience in working with football programs, having served in various operational capacities at Texas Tech, TCU, and Stanford.

Prior to working for Hance Scarborough, Bartelstein served as the director of football relations at Texas Tech from 2013-15. She was responsible for the day-to-day recruiting operations. This included coordinating all official and unofficial visits, developing seasonal recruiting campaigns, and evaluating and organizing all off-campus recruiting activities. She also assisted in the logistics of team travel and the operation of summer camps.

Before heading to Texas Tech, Bartelstein worked at TCU as the assistant director of football operations (2010-12) under head coach Gary Patterson. While at TCU, she worked with Fuente, who served as the quarterbacks coach and co-offensive coordinator at the time. She helped coordinate team travel, organized and maintained the recruiting database, and served as the contact for high schools and junior colleges. She was also the liaison to pro scouts.

Her first stop in college football occurred at Stanford, where she worked as a volunteer for then-head coach Jim Harbaugh. She helped with summer camps and game-day logistics.

Bartelstein's interest in sports came at a young age, as she learned about the game of football from her grandfather, Steve Reid, who was an All-America lineman at Northwestern during the 1930s and was inducted into the College Football Hall of Fame in 1985. When she went to Illinois, where she received her undergraduate degree, she volunteered to help with the football program - her first step toward a career in the sport.

She graduated in 2006 and moved to California to start teaching. She missed football, and with her summers free, she approached the Stanford football program in hopes of finding an opportunity. Her work there and the relationships that she cultivated ultimately have led her to Virginia Tech.

# **QUALITY CONTROL**



Joe Perri Defense



Steven Campbell Special Teams

# **GRADUATE ASSISTANTS**



**Daniel Mervos** Offense



Cody **Grimm** Defense



Courtney **Prince** Defense









**Mike** 

**Bangston** 

Offense



# CHUCK CANTOR DIRECTOR FOR PLAYER PERSONNEL

Chuck Cantor is in his third year as the director for player personnel for Virginia Tech football program, as he oversees all aspects of the football recruiting process – from official and unofficial visits to academic eligibility of prospects to social media and camps.

Cantor came to Virginia Tech following a year at Temple University as the coordinator of external operations/oncampus recruiting coordinator.

Cantor worked at LIU-C.W. Post as the receivers coach in 2013, and prior to that, he worked as an offensive graduate assistant at Middle Tennessee State in 2012. From 2008-11, he worked at Georgia with head coach Mark Richt as an assistant athletic recruiting coordinator, where he was an integral part of the recruiting efforts that landed Georgia's "Dream Team" recruiting class of 2011 considered by many to be the top recruiting class in the country.

In 2007, Cantor served as a recruiting assistant at Rutgers under then-head coach Greg Schiano for a year. Prior to that, he worked at his alma mater – Florida State – as a graduate assistant. Cantor, a native of New Hyde Park, N.Y., graduated from Florida State in 2006 with a degree in social science education and sport management and earned his master's from Florida State in 2011 (sport management).



# THOMAS GUERRY DIRECTOR OF HIGH SCHOOL RELATIONS

Thomas Guerry is in his third year as the director of high school relations for the Virginia Tech football program, as he is tasked with enhancing Tech's recruiting efforts by taking the lead on communicating with high school football coaches, assisting with official and unofficial visits and working on increasing the social media presence of the Virginia Tech football program.

Guerry came to Tech from Georgia, where he worked for the University of Georgia Athletic Association starting in 2010 as an assistant to the director of football operations. He also assisted with recruiting visits, was responsible for updating MarkRicht.com on a daily basis, and assisted with character education and the UGA Football Mentor Program.

In 2011, Guerry was promoted to football recruiting assistant and served in that position for three years.

The Madison, Miss., native graduated from Mississippi State in 2008 with a degree in business administration and earned his master's from Mississippi State in 2010 (M.B.A. with a minor in sport administration).



# MATT TRANSUE ASSISTANT DIRECTOR, PLAYER PERSONNEL AND RECRUITING

Matt Transue is in his first year on the Virginia Tech football staff, serving as the assistant director of player personnel and recruiting. Transue is responsible for assisting in the day-to-day operations of the Hokies' recruiting department. This includes managing databases, overseeing student workers and volunteers, taking care of administrative duties, assisting with content for the program's social media channels, and other general duties as assigned.

He also serves as the team's pro liaison to the NFL. Transue worked with Fuente and many members of his staff as a recruiting volunteer at the University of Memphis during the 2015 season.

While in Memphis, he also worked as an account executive in the ticket office of the Memphis Redbirds, the Triple-A affiliate of the St. Louis Cardinals. The Brentwood, Calif., native, is a graduate of the University of Tennessee, with an undergraduate degree and a master's degree in recreation and sport management. While at Tennessee, he served as a student assistant, and later a graduate assistant, in the football recruiting/operations area from 2011-15.



# SPORTS MEDICINE

The Sports Medicine Department at Virginia Tech continues to evolve, incorporating new ideas by utilizing state-of-the-art resources for the betterment of all Hokie student-athletes. Under the leadership of Associate Athletics Director for Sports Medicine Mike Goforth, the department is constantly improving and developing new strategies to provide the most current and comprehensive care.

The team of certified athletic trainers, orthopaedic surgeons, Board Certified primary care physicians, chiropractors, physical therapists, acupuncturists, brace consultants, sport psychologists, nutritionists and massage therapists are available on site to manage the health care needs of Virginia Tech's student-athletes.

Following the 10th full year in the 4,300-square-foot Eddie Ferrell Memorial Training Room, the space was expanded in 2013 to create a facility that unites the training and medical staffs in a centralized area to care for the needs of all Virginia Tech student-athletes.

Tech now has more than 10,000 square feet dedicated to sports medicine, placing it in the top five percent nationally. The addition of the rehabilitation area makes Tech the first school to install the new Pavi Gym Customized flooring and X-Lab Fitness Rack, while also adding numerous pieces of equipment to address strength, flexibility, proprioception, and cardiovascular endurance. This space is directly joined with the new training area that is home to dozens of training

tables, two cold tubs, whirlpools, an underwater treadmill, and a Biodex System 3.

A vital part of student-athlete medical services is access to the LewisGale Hospital at Montgomery's SWVA Center for Orthopaedics and various specialty services offered through HCA Southwest Virginia and its affiliated hospitals.

"We are privileged to have access to the finest physicians and services that HCA has at its disposal," Goforth said. "It is comforting knowing that our local hospital has the best care available in this region of the country for our student-athletes."

The team's chiropractor, Dr. Greg Tilley, also provides Tech athletes with specialized treatment for spine-related conditions and plays a huge role in performance enhancement through various chiropractic techniques.

"As certified athletic trainers, for us to have the resources we have is a tremendous asset," Goforth said. "The knowledge and skills that they bring are invaluable."

Over the past 17 years, Tech has developed the reputation for producing top-level certified athletic trainers. Graduates are now employed in positions across the country at various levels of the profession.

# MIKE GOFORTH

# ASSOCIATE ATHLETICS DIRECTOR FOR SPORTS MEDICINE I

**Responsibilities:** As associate athletics director for sports medicine, Goforth oversees the healthcare needs of all student-athletes and organizes all trainers and doctors while supervising all other healthcare-related services that Tech offers.

Joined VT Staff: 1998; 18th year.

**Prior to Virginia Tech:** Goforth came to Tech from the Hamilton Medical Center/Bradley Wellness Center in Dalton, Georgia, where he was the director of wellness and sports medicine. He has an extensive background in sports medicine, working at East Tennessee State University, William Fleming High School, Tusculum College, Greene County Sports Medicine/Industrial Cooperative, and Pioneer Sports Medicine/Physical Therapy Clinic. He also has consulted on program development throughout the country.

**Education:** East Tennessee State University, 1991, B.A. in physical education; Virginia Tech, 1995, master's in sport management.

**Family:** Goforth and wife Tracy, a teacher at Blacksburg Middle School, have two sons, Ethan and Luke.



# SPORTS MEDICINE STAFF



Gunnar Brolinson, D.O.



Mark Rogers, D.O.



David Dietter, ATC



Keith Doolan, ATC



Brett Griesemer, ATC Athletic Trainer

# **SPORTS MEDICINE STAFF NOT PICTURED:**

<b>Johnson Curran Optom</b>	etry Centers
Dr. Jose Rivero	Cardiologist
Dr. John Robertson	Dentist
Dr. Jay Bass	Dentist
Dr. Greg Beato	Team Physician
Dr. Brad McCrady	Team Physician
Dr. Michelle Napoli	Team Physician
Erin Gibson	Physical Therapist
Jen McCrady	Physical Therapist
Jordan Chang	Physical Therapist
Kelly Wilson	Physical Therapist
Andrew Queen	Physical Therapist
Matt Yost	Physical Therapist
Thomas Mitchell	Physical Therapist
Mario Travis	Massage Therapist
Aaron Gresham	Brace Consultant
Todd Gerl	Orthotist
Dr. Grea Tillev	Team Chiropractor











# ATHLETIC PERFORMANCE

The Virginia Tech Athletics Department contracts with the Thomas E. Cook Counseling Center to provide psychological services for its student-athletes through the Sport Psychology Office. Dr. Gary Bennett coordinates the sport psychology department, which offers psychological and performance enhancement services for student-athletes.

The mission of the sport psychology office is to promote studentathlete learning and development. Consistent with the university's mission to "educate the whole person," the sport psychology Program promotes the academic, intellectual, social, emotional, athletic, and personal development of student-athletes.

On average, Bennett conducts more than 50 individual sessions per week and meets weekly with teams as the need arises. The response to the sport psychology program has been positive. The student-athletes are very receptive to the services offered by the doctors. The sport psychology office reaches out to student-athletes who may not have considered going to the counseling service that is offered to all students at Virginia Tech.

# DR. GARY BENNETT SPORT PSYCHOLOGIST

**Responsibilities:** Bennett meets with student-athletes on an individual basis for personal counseling and to discuss the mental aspects of the game. He also works on team building, communication, and performance enhancement. Bennett has taught and supervised pre-doctoral level interns.

Joined VT Staff: 2000 (full time since 2007); 17th year.

At Virginia Tech: Bennett began working at Virginia Tech in 1995 at the Cook Counseling Center. Now, as the sport psychologist, he also serves on the committees for nutrition, performance, and substance abuse; and the planning committee for the "Summit for Student-Athlete Success" events. He also works with various teams in the area of performance enhancement.

**Education:** Centre (Ky.) College, 1981, B.A. in English, where he played baseball; University of Kentucky, 1988, master's in rehabilitation counseling; University of Kentucky, 1995, Ph.D in counseling psychology.

**Of Note:** Bennett is licensed as a clinical psychologist and has additional training in sport psychology. He is certified as a sport psychology consultant by the Association of Applied Sport Psychology and is a member of Division 47 (exercise and sport psychology) of the American Psychology Association.

**Personal:** Bennett lives in Blacksburg and enjoys playing golf and basketball, as well as hiking and skiing, in his spare time.



# JENNIE ZABINSKY, MAED, RD SPORTS NUTRITIONIST

**Responsibilities:** Zabinsky is responsible for all nutrition and performance related concerns for varsity student-athletes, including individual counseling, team talks, body composition analysis using the Bod Pod, recovery nutrition plans, grocery store tours, training table menu planning, travel meal arrangements, managing the Nutrition Oasis and Fueling Stations, and supplement education.

Joined VT Staff: 2011; sixth year

**At Virginia Tech:** Zabinsky worked as the sports nutrition graduate assistant under former director Amy Freel before being hired as director. She directs the nutrition and performance committee.

**Education:** Roanoke College, 2005 (B.A. in sociology), while competing in basketball for four years; Virginia Tech, 2009 (B.S. in human nutrition, foods and exercise: dietetics option); Virginia Tech, 2010 (dietetic internship); Virginia Tech, 2013 (master of arts in education).

**Of Note:** Zabinsky is in her sixth year as director. She is a member of the Collegiate and Professional Sports Dietitians Association (CPSDA) and Academy of Nutrition and Dietetics.

**Personal:** The Centreville, Virginia native, and husband Samuel live in Christiansburg. The couple have twin boys, Kyle Eli and Kaleb lames.



MER

EDIA



# STRENGTH & CONDITIONING

# **BEN HILGART**

# ASSOCIATE ATHLETICS DIRECTOR FOR STRENGTH & CONDITIONING

Ben Hilgart enters his initial year as associate AD for strength and conditioning after being hired by head coach Justin Fuente in January 2016.

Named a Master Strength and Conditioning Coach by the Collegiate Strength and Conditioning Coaches Association - the highest given in the profession - Hilgart owns an impressive resume. He has trained numerous players who have gone on to play in the NFL during his previous stints at New Mexico, Arizona State, Ohio State, and UTEP. In his seven years at Arizona State, 10 players earned first-team all-conference recognition, including tight end Zach Miller, who would go on to earn All-America honors in 2006.

Hilgart oversees the Hokies' entire football strength and conditioning program, which includes all phases of strength, conditioning, rehabilitation, and injury prevention.

Before coming to Tech, Hilgart spent four seasons at New Mexico, including the past two as the director of athletic performance. He was in charge of the entire athletics performance initiative for the Lobos and he was also responsible for a redesign of the Athletic Performance Center, revamping the area into one of the top performance centers in the West.

Prior to working at New Mexico, Hilgart spent seven years at Arizona State, which included the final four seasons as the head sports performance coach. He worked directly with the Sun Devils' football program in addition to overseeing the sports performance programs for all 20 of Arizona State's sports.

Before arriving at Arizona State, Hilgart spent two seasons at Ohio State. He started as the assistant strength and conditioning coach before being promoted to associate strength and conditioning coach. He also spent two years at UTEP as the graduate assistant strength and conditioning coach. He served as the head strength coach and assistant defensive line coach at his alma mater, Western Illinois, in 2001.

Hilgart was a two-year letterman at Western Illinois, earning his bachelor's degree in physical education in 2001, and he earned his master's degree in kinesiology from UTEP in 2003. Hilgart also once served as the head strength coach at Deer Valley High School in Glendale, Arizona.

Hilgart and wife Jamie have two daughters, Riley and Reagan.





# ANTHONY CROSBY SENIOR DIRECTOR, FOOTBALL

Anthony Crosby is in his first season as a member of the Virginia Tech strength and conditioning staff. Crosby came to Blacksburg from Ole Miss, where he spent four seasons as the assistant strength and conditioning coach for football and served in a similar role to his current one.

Prior to working at Ole Miss, the Lafayette, Louisiana native spent two seasons working with

the football program at Boston College, where he assisted with program design, freshman and transfer orientation, and the designing of injured player rehabilitation workouts.

Before achieving a full-time position, Crosby worked internships at Arizona State and LSU, where he helped with the football programs along with Olympic sports such as baseball, volleyball, softball, track and field, and wrestling.

Crosby played football at Louisiana Tech and graduated with a degree in kinesiology in 2008. He is married to the former Colby Flavin.



# RYAN SHUMAN ASSOCIATE DIRECTOR, FOOTBALL

Ryan Shuman enters his fourth season as a member of the Virginia Tech strength and conditioning staff. He currently serves as an associate director working with the football program. He graduated from Virginia Tech in 2008 after serving as a three-year starter for the Hokies. He started at left guard as a redshirt freshman before being moved to center for his final two seasons.

A former graduate assistant in the strength and conditioning department, he received his master's degree in curriculum and instruction in 2012 and moved into a full-time role with the strength and conditioning department shortly thereafter. Shuman and wife Meredith live in Salem.



# **JARRETT FERGUSON** SENIOR DIRECTOR, FOOTBALL

Former football player Jarrett Ferguson is entering his 10th season with the Virginia Tech athletics department - all with strength and conditioning and currently serves as the senior director of strength and conditioning for football. He helps design and implement the strength and condition programs for the squad.

Ferguson, a native of Goodview, Virginia, came to Tech from the University of North Carolina, where he served as an assistant strength and conditioning coach for the 2005 season. Prior to his stint with the Tar Heels, he worked as an assistant strength and conditioning coach in the strength and conditioning department at Ohio University under former Tech assistant Sonny Sano. In 2003-04, Ferguson worked as an intern at Tech.

Ferguson graduated from Tech in 2002 with a degree in physical education and he got a master's degree in health promotions from Tech a year later. A seventh-round pick of Buffalo in the 2002 NFL Draft, he and wife Kimberly live in Christiansburg with their four children.



# NICK ACREE **ASSISTANT DIRECTOR, FOOTBALL**

Nick Acree begins his initial season as a full-time member of the Virginia Tech strength and conditioning staff after previously serving as a graduate assistant for the Hokies. He began his playing career at defensive tackle for Tech as a redshirt freshman in 2010 before moving to offensive tackle in 2011. While his playing career was cut short by a knee injury, he still holds the program record with a

505-pound bench press in 2012. The King William, Virginia native concluded his prep career at Fork Union Military Academy before enrolling at Tech. He holds a degree from Tech in English/creative writing.

# FOOTBALL SUPPORT STAFF



# JOSH BOST DIRECTOR OF FOOTBALL VIDEO AND TECHNOLOGY

Josh Bost enters his first season as the director of football video and technology. In his position, he manages all facets of the football video department. That includes the Hokies' new virtual reality technology, a nearly \$100,000 investment that serves as a teaching tool for Tech's players. A player can put on the system's head gear and get a simulation of the staff's play calls as if he were out there on the field.

Bost's list of duties also includes budgeting, ordering, researching, and maintaining the Hokies' XOS Technology, a system utilized by many NFL teams and one that gives the coaching staff a wealth of information in a matter of seconds. In addition, Bost and his staff coordinate, record, and edit all video from practices, games, opponent's games and recruiting for each coach to review and breakdown. Bost came to Virginia Tech from Memphis, where he had worked on Justin Fuente's staff as the video coordinator from August of 2013 until Fuente was hired as Virginia Tech's football coach in 2015.

Prior to working at Memphis, Bost worked at North Texas for nine years as the director of video operations. He graduated from Middle Tennessee State in 2003 and worked in that office as both a student and graduate assistant before moving to North Texas.

Bost and wife Holly have two children - a son, Micah, and a daughter, Lizzie.



# ERIK LEWIS DIRECTOR OF EQUIPMENT SERVICES

Erik Lewis is in his third year working in the Virginia Tech equipment room and serves as the director of equipment services. In addition to outfitting the Hokies, he plays a key role facilitating and maintaining the department's relationship with Nike.

Prior to joining the Virginia Tech staff in 2014, Lewis spent 10 years in the equipment room at East Carolina. Before landing at ECU, Lewis was a student at Marshall and worked as a student manager in the equipment room all four years.

Lewis graduated from Marshall in 2002 with a degree in sports management and marketing. He earned Athletic Equipment Managers Association certification in June of 2003 and was named the organization's District III Equipment Manager of the Year in 2013. His department was also recognized in 2008 as Conference USA's Equipment Staff of the Year.

The Hurricane, West Virginia native is married to the former Shannon St. George, and they are the parents of two daughters, Gwen and Merryn.



**Tom Booth**Director, Football
Coaching Video



Ally LaRocque
Recruiting
Assistant



Shannon Lewis
Assistant to
the Head Coach



Lisa Marie Administrative Assistant



Dave Gittings
Team
Chaplain



# UDENT-ATHLETE ACADEMIC SUPPORT SERVICES

Student-Athlete Academic Support Services (SAASS) is committed to providing a comprehensive academic and personal development program with counseling and advising for student-athletes, offering academic counseling to ensure students receive a complete system of support consistent with university and NCAA policies.

Student-athletes have access to the department's spacious facilities, located in the West Side of Lane Stadium. Opened during the 2006-07 academic year, the SAASS suite, located in the Quillen Family Academic Center, features 17 private tutor rooms, a state-ofthe-art classroom, a 36-station computer lab with printer access, a conference room, three quiet areas for reading and studying and a reference library. To accommodate the busy schedules of all of Tech's student-athletes, the SAASS office is open and available for students to access from 8 a.m., until 10 p.m., weekdays and from 6 p.m., to 10 p.m., on weekends. The SAASS office offers a tutor program available

to Tech's student-athletes in both individual and group settings. Tutor services are availble six days a week and the staff assures options for nearly every subject a student-athlete could request assistance in. The collection of SAASS programs housed in Lane Stadium guarantees that all student-athletes achieve success during their time at Virginia Tech.

Tech's football student-athletes have always seen great success in the classroom much in part to the help of the SAASS office. Since 2012, 100 percent of Hokie seniors have earned their degree, and the football team has earned some of its highest scores ever in the Academic Progress Rate (APR) in recent reports. Academic All-America honorees in past years have included the likes of Danny Coale and Chris Drager. Among FBS schools, Tech is annually among the best in the number of players on the current roster who have already earned their undergraduate degrees.



**Matt Mayotte** Director



Kendrick Gholston Associate Director



Sarah Armstrong Senior Associate Director (football)



**Cory Byrd** Assistant Director (football)



**Tim Moore** Assistant Director



Mike Swanhart Associate Director



Nick Vaccaro Assistant Director



**Robyn Jones** Learning Specialist



**Ryndee Mitchell Tutor Coordinator** 



**Mary Anne** Steinberg LAP Coordinator



Terrie Repass Administrative Assistant

## ACADEMIC SERVICES FOR MORE INFORMATION, VISIT THE WEBSITE: SAASS.VT.EDU

## ATHLETIC TRANSITIONS

Freshman student-athletes - An optional course designed to ease the transition from high school to college.

# ORIENTATION

## Freshman and transfer student-athletes

- SAASS schedules team and individual sessions to acclimate new students to Virginia Tech.

## TUTORING

All student-athletes - Individual and group tutoring appointments are available on-site.

# ACADEMIC PROGRESS

All student-athletes - Professors send academic progress reports to his/her athletic advisors twice a semester.

## SAASS COMPUTER LAB

All student-athletes - The lab features computer and printer access conveniently located in Lane Stadium.

# ACADEMIC RECOGNITION

Qualified student-athletes - SAASS recognizes each student-athlete with a GPA of

3.0 and above at the end of each semester on the Athletic Director's Honor Roll.

## STUDY HALL

Freshman student-athletes and upperclassmen with a GPA below the team requirement - Study Hall is mandatory for all freshmen, transfers and currently enrolled students with an overall GPA below 2.30.

# ADVISING/COUNSELING

All student-athletes - SAASS works closely with each student's academic advisor within the college of their major.

# ACADEMIC AND ATHLETIC ELIGIBILITY

All student-athletes - The department monitors each student-athlete's academic record to ensure that they are making progress toward their degree.

# MEET THE HOKIES

# 2016 FOOTBALL MEDIA GU

# PLAYER PROFILES



# 2015

Appeared in 12 games ... Was in on 75 special teams plays and four plays as free safety ... Collected four total tackles ... Recorded first collegiate tackle at Purdue ... Made one tackle against No. 23 Duke ... Tallied one tackle at Boston College ... Had a solo tackle vs. Tulsa in the Independence Bowl.

# HIGH SCHOOL

Ranked as the No. 19 player in the state of Virginia by The Roanoke Times ... Listed as the No. 23 safety in the nation and the No. 14 prospect in Virginia by Rivals ... Ranked as the No. 67 safety in the country and the No. 32 player in his state by 247Sports ... Rated as the No. 106 safety in the country, the No. 6 safety in the East and the No. 1 safety in Virginia by Scout ... Ranked as the No. 42 safety in the country, the No. 70 player in his region and the No. 22 player in the state by ESPN Recruiting Nation ... A second-team all-state selection at the Class 6A level by VirginiaPreps ... A first-team selection as a utility player to the All-Coastal Conference, and a second-team selection as a wide receiver ... Tallied 62 tackles and seven interceptions as a junior.

# **PERSONAL**

Jahque K. Alleyne ... Born June 12, 1997 in Brooklyn, N.Y. ... Son of Carlo Davis and Ebony Theodis ... Has four younger sisters and a younger brother ... Major is undecided.

SACKS PASS DEFENSE FUMBLES | BLOCKED TACKLES SEASON GP GS | SOLO AST TOTAL TFL-YDS NO-YDS INT BU PD QBH 2015 12 0 0.0-0 0.0-0 0





# 2015

Spent the season redshirting.

# HIGH SCHOOL

Four-year letterwinner at Abingdon High School for coach Darren Reed ... Named a VHSCA All-Star ... All-region 3A ... Also named all-district and all-conference ... Also ran track, competing in the 55-meter dash.

# PERSONAL

Daniel R. Bailey ... Born Oct. 24, 1996 in Abingdon, Va. ... Son of Danny and Rhonda Bailey ... Has an older brother, Justin and an older sister, Sarah ... Majoring in human nutrition, foods and exercise.



## 2015

Appeared in two games making one tackle ... Made an assisted tackle vs. Furman ... Appeared in the Independence Bowl vs. Tulsa.

## 2014

Continued to work with the scout team ... Did not see any varsity action ... Posted a 290-pound bench press in spring max testing.

# 2013

Joined the team in the middle of the season and took a redshirt year while working with the scout team as a wide receiver ... Was moved to cornerback for spring practice ... Posted a 305-pound front squat in spring max testing.



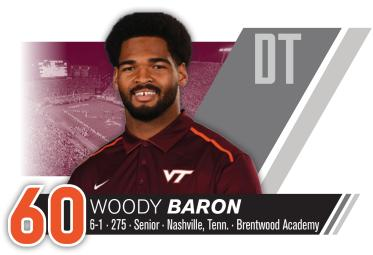
# HIGH SCHOOL

Lettered four times for Coach Matthew Hamilton at Eastside High ... Was named the Cumberland District Player of the Year in football as a senior, earning first-team all-district honors ... Earned second-team All-Group A all-state honors at linebacker ... Also earned all-district and all-region honors as a running back ... Played basketball for three seasons and ran track ... Won the district title in the 4X100, 4X400, 110 hurdles and long jump ... Graduated fourth in his senior class ... Earned the Gene Pappy Thompson Award ... A member of the National Honor Society.

# **PERSONAL**

Erikk De'Ron Banks ... Born March 13, 1995 in Charleston, S.C. ... Son of Omar Banks and Desire Banks ... Has a younger brother, Justin ... Majoring in building construction.

					TACKLES	SACKS								
SEASON	GP	GS	SOLO	AST	TOTAL	TFL-YDS	NO-YDS	INT	BU	PD	QBH	RCV	FF	KICK
2015	2	0	0	1	1	0.0-0	0.0-0	0	0	0	0	0	0	0



# 2015

Started five games, appearing in all 13 ... Logged 479 plays as defensive tackle during the regular-season ... Had 28 tackles, including 8.0 tackles for loss and 3.0 sacks ... Recorded one quarterback hurry versus Furman ... Forced two fumbles with one recovery ... Appeared in game against No. 1 Ohio State ... Made three tackles versus Furman, including 2.5 tackles for loss and 1.0 sack ... Started at Purdue, making three tackles with 1.0 tackle for loss versus Pittsburgh ... Started against NC State making four tackles with 1.5 tackles for loss and his third sack of the season ... Started at Miami, forcing a fumble with four tackles ... Started versus No. 23 Duke, recording two tackles ... Made two tackles with 1.0 tackle for loss after starting at Boston College ... Recorded a career high of five tackles with 1.0 tackle for loss at Georgia Tech ... Recovered a fumble versus No. 12 North Carolina ... Made one tackle against Virginia ... Saw action in the Independence Bowl vs. Tulsa.

# 2014

Played in 12 games, making two starts ... Was in on 181 plays at tackle and six specials teams plays ... Had seven tackles, including half a sack and 1.5 tackles for loss ... Recorded two quarterback hurries ... Was in on 15 defensive plays, while also seeing action on special teams against William & Mary ... Had one hurry while in at tackle at Ohio State ... Saw action on defense against East Carolina ... Made a tackle his first career start against Georgia Tech ... Was in on a sack against Western Michigan ... Did not travel for the North Carolina game after re-aggravating a sprained ankle, suffered in practice ... Saw limited action at tackle at Pitt ... Was in at tackle against Miami and Boston College ... Had a tackle while in on defense at Duke ... Was in on seven defensive plays at Wake Forest ... Saw action on 16 plays on defense against Virginia ... Was in for nine snaps on defense against Cincinnati in the Military Bowl ... Posted a

500-pound squat and a 315-pound power clean in spring max testing ... Earned the Don Williams Team United Award as the player who put team first in spring practice.

VIRGINIA TECH HOKIES ///

# 2013

Played in all 13 games ... Was in on 129 plays at defensive tackle, adding 70 special teams plays ... Had eight tackles and added four hurries in his debut season ... Assisted on a tackle while in on 18 defensive snaps in collegiate debut against Alabama ... Was in on defense against Western Carolina ... Made a tackle while in at tackle at East Carolina ... Had one tackle while in on defense against Marshall ... Was in at tackle at Georgia Tech ... Made two tackles while in on defense and special teams against North Carolina ... Made a tackle while in on defense and special teams against Pittsburgh ... Was in on defense and special teams against Duke and at Boston College ... Had a hurry in the win at Miami ... Made two tackles while in on defense and special teams against Maryland ... Saw action on defense and special teams at Virginia ... Had a quarterback hurry in the Sun Bowl ... Earned Iron Hokie honors in summer max testing ... Missed the spring after undergoing right ankle surgery after the bowl game.

# 2012

Signed with Tech in 2012, but deferred his enrollment until January of 2013 ... Joined the team in January and went through spring workouts ... Worked at tackle during spring practices ... Contributed three tackles in the spring game.

# HIGH SCHOOL

A two-time first-team all-state selection by the Tennessee Sports Writers Association for Coach Ralph Potter ... A finalist for Tennessee Mr. Football as a senior after recording 40 tackles, including 15 for a loss, and eight sacks despite being slowed with a knee injury ... Named to the All-Midstate first team by The Tennessean following his senior season ... A Division II-AA Mr. Football Lineman finalist following both his junior and senior seasons ... Tallied 50 tackles, including 31 for loss and 17 sacks as a junior ... Ranked as the No. 40 strongside defensive end in the country and the No. 17 player in his state by 247Sports ... Listed as the No. 19 prospect in Tennessee by Rivals ... Ranked as the No. 20 player in the state in Tennessee by SuperPrep ... Ranked as the No. 55 defensive end in the country, the No. 226 player in his region and the No. 14 player in the state by ESPN Recruiting Nation ... Listed as the No. 91 defensive end in the country by Scout.

# PERSONAL

William Dennis Baron ... Born Aug. 8, 1993 in Chicago ... Son of William Laboy and Jessica Baron ... Has an older brother and a younger brother ... The nephew of former Tech defensive tackle Jim Baron ... Majoring in Spanish.

	TACKLES	SACKS	PASS DEFENSE	FUMBLES	BLOCKED
SEASON GP GS	SOLO AST TOTAL	TFL-YDS NO-YDS	INT BU PD QBH	RCV FF	KICK
2013 13 0	4 4 8	0.0-0	0 0 0 4	0 0	0
2014 12 2	1 6 7	1.0-1 0.5-1	0 0 0 2	0 0	0
2015 13 5	16 12 28 8	3.0-31 3.0-22	0 0 0 1	1 2	0
Career 38 7	21 22 43 9	9.0-32 3.5-23	0 0 0 7	1 2	0



# 2016 FOOTBALL MEDIA GI



# 2015

Did not see playing time.

# 2014

Joined the team for spring practice.

# HIGH SCHOOL

Lettered three times for Coach George Massenburg at Heritage High ... Helped his team to a regional runner-up finish ... Team captain ... Won the team's academic award ... Blocked a punt against Kecoughtan High ... Also ran track, running the 100- and 200-meters ... Finished third in the conference in the 100 and made an appearance in the regionals ... Captain his junior and senior seasons.

# PERSONAL

Elisha Ramone Boyd ... Born April 28, 1996 in Newport News, Va. ... Son of Tulsa Boyd ... Has four siblings ... Majoring in architecture.



# 2015

Did not see playing time.

Was redshirted ... Posted a 265-pound bench press and a 355-pound squat in spring max testing.

# HIGH SCHOOL

Played for Coach Richard Morgan at Oscar Smith High ... A first-team 6A all-state selection by VirginiaPreps at wide receiver ... A 2013 American Family Insurance First-Team All-USA Virginia Football selection ... A firstteam All-Tidewater selection by The Virginian-Pilot in Norfolk ... Led South Hampton Roads' public school players in receiving during the regular season and finished with 65 catches for 1,102 yards and 18 touchdowns

... Helped lead Oscar Smith to the state title game ... The Conference 2 Tri-Offensive Player of the Year ... A first-team All-757 selection by Recruit757.com ... Had 35 catches and 10 touchdowns as a junior ... Ranked as the No. 20 player in the state of Virginia by The Roanoke Times ... Rated the No. 7 player in South Hampton Roads by The Virginian-Pilot ... Listed as the No. 88 wide receiver in the nation and the No. 20 prospect in Virginia by Rivals ... Ranked as the No. 147 wide receiver in the country and the No. 36 player in his state by 247Sports ... Ranked as the No. 130 wide receiver in the country, the No. 121 player in his region and the No. 29 player in the state by ESPN Recruiting Nation.

# PERSONAL

Jaylen D. Bradshaw ... Born July 31, 1996 in Jacksonville, Fla. ... Son of Tracey Bradshaw ... Has an older brother and a younger sister ... Majoring in management.



# 2015

Appeared in one game at East Carolina ... Redshirted.

Enrolled in January after a semester of prep school ... Posted a 335-pound bench press and a 500-pound squat in spring max testing.

# FORK UNION

Signed with Virginia Tech in 2014, but spent a semester at Fork Union ... Enrolled at Tech in January ... Rated the No. 7 Prep School Recruit in the country by the 247Sports Composite Rankings ... Listed as the No. 1 prep tight end and the No. 3 prep player in Virginia by 247Sports.

# HIGH SCHOOL

Played for Coach Harold Williams at Brunswick High ... A Semper Fidelis All-America Game selection ... Caught a touchdown pass in that game ... A first-team 2A all-state selection by VirginiaPreps at defensive end ... The defensive player of the year, as named by VirginiaPreps ... A first-team All-Conference 37 selection at defensive end ... A first-team Tri-Rivers District selection ... Helped lead his team to the state title game ... Finished the season with 95 tackles, including 18 for loss and 10 sacks, along with 20 quarterback hurries and four pass breakups ... Ranked as the No. 33 player in the state of Virginia by The Roanoke Times as a senior ... Listed as the No. 20 tight end in the country and the No. 18 prospect in Virginia by Rivals ... Ranked as the No. 21 tight end in the country and the No. 20 player in his state by 247Sports ... Listed as the No. 59 tight end in the country by Scout ... Ranked as the No. 10 tight end-Y in the country, the No. 49 player in his region and the No. 15 player in the state by ESPN Recruiting Nation.

# PERSONAL

Xavier A. Burke ... Born Oct. 25, 1995 in Petersburg, Va. ... Son of Davie and Valerie Burke ... Has a younger sister ... Majoring in marketing management.



# 2015

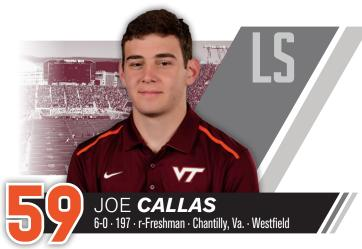
Spent season redshirting.

# HIGH SCHOOL

Lettered four times for Coach Derek White at Ben Lippen ... A two-time All-State selection ... Selected to the SCISA all-star game.

# **PERSONAL**

Benjamin Wright Bynum... Born June 10, 1999 in Columbia, S.C. ... Has three siblings: Ann, Henry and Satcher ... Father, Clarke, was a basketball player at Clemson ... Majoring in business.



## 2015

Did not see any playing time.

# 2014

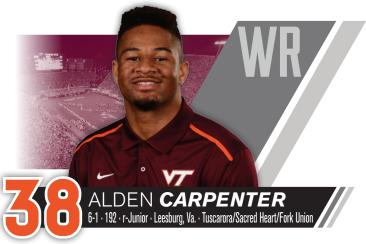
 $\mbox{\rm Did}$  not see any varsity action  $\dots$  Injury kept him from maxing out in the spring testing session.

# HIGH SCHOOL

Played at Westfield High for Coach Kyle Simmons ... Was a tight end and long snapper, earning two letters ... A member of the National Honor Society.

# PERSONAL

Joseph Peter Callas ... Born Sept. 6, 1995 in Fairfax, Va. ... Son of Jaci and Alex Callas ... Mother attended Virginia Tech ... Has two older brothers, Greg and Phil ... Majoring in communication studies.



# 2015

Spent season redshirting.

# 2014

Joined the team for spring practice after a semester at Fork Union.

## 2013

Played football at Sacred Heart before transferring ... Had a 42-yard interception against Chowan.

# HIGH SCHOOL

Lettered three times for Coach Michael Burnett at Tuscarora High ... A twotime first-team all-district selection ... Set the school record for interceptions in a season, receiving yards in a season and receiving yards in a game.

# PERSONAL

Alden Carpenter ... Born July 14, 1994 in Centreville, Va. ... Son of Brian and Gabrielle Carpenter ... Father played football for the University of Michigan and four years in the NFL for Washington, Buffalo and the New York Giants ... Has a younger brother, Colin ... Majoring in finance.



# 2016 FOOTBALL MEDIA GU



# 2015

Played in two games ... Played 15 total snaps ... Played eight snaps on offense and seven on special teams ... Appeared in games vs. Furman and at Purdue.

# 2014

Redshirted while working on the scout team ... Earned Hokie honors in the weight room after squatting 370 pounds and posting a 4.69 40-yard dash in spring max testing.

# HIGH SCHOOL

Lettered three times for Coach Bob Milloy at Our Lady of Good Counsel ... A high school teammate of Hokie cornerback Kendall Fuller ... A threetime All-WCAC selection ... Helped lead his team to two conference championships ... Selected to the Maryland Crab Bowl all-star game.

# PERSONAL

Christopher John Carroll ... Born July 25, 1995 in Stamford, Conn. ... Son of Rich and Dori Carroll ... Has five siblings: Lexi, McKenzie, Ryan, Jason and Shane ... Sister, Lexi, was a gymnast at Penn State ... Enrolled in university studies.

SEASON GP GS 2015 2 0



# 2015

Spent season redshirting.

# HIGH SCHOOL

Played football at Dominion High for Coach Karl Buckwatter ... A first-team all-state selection by Rivals.com ... Named All-Loudoun First Team as a senior ... Four year letterman... Also a four-year player on the basketball team for Sonny Green.

# PERSONAL

Matthew Timothy Christ ... Born September 25, 1996 in Atlanta, Ga. ... Son of Lori and Mike Christ... Father played football at the Naval Academy ... Has five siblings, brothers Mike, Tommy and Jimmy and sisters Jackie and Katie ... Older brother Mike plays football at Monmouth University ... Uncle Tim played for the Philadelphia Eagles and Rutgers University ... Majoring in accounting.



# 2015

Played in four games with one start ... Made first career start against North Carolina State ... Played 25 total snaps all on offense ... Played on snap vs. Ohio State ... Played 12 snaps vs. Furman ... Played eight snaps at Purdue ... Played four snaps vs. N.C. State.

# 2014

Missed the first four games after having preseason shoulder surgery ... First game dressing was for the Western Michigan game ... Was in on three plays on offense at North Carolina ... Dressed but didn't see the field for the final six games ... Missed the Military Bowl with an injury ... Had a second shoulder in January.

# 2013

Redshirted while working with the scout team on the offensive line ... Bench pressed 325 pounds and posted a 27.5-inch vertical jump in fall scout team max testing ... Had surgery to repair a torn left labrum and missed most of the spring session.

# HIGH SCHOOL

Played for Coach Mike Loyd at Ponte Vedra High ... Ranked as the No. 23 tight end-Y in the country, the No. 460 player in his region and the No. 168 player in the state by ESPN Recruiting Nation ... Rated the No. 29 tight end in the country and the No. 100 player in Florida by 247Sports ... Listed as the No. 49 tight end in the country by Scout ... Was a selection to the Times-Union's Super 24 team ... Also played lacrosse.

# PERSONAL

Kyle Eugene Chung ... Born Jan. 6, 1995 in Falmouth, Mass. ... Son of Eugene and Liza Chung ... Father was an All-American offensive lineman at Virginia Tech and an NFL player who now coaches in the NFL with the Philadelphia Eagles ... Has a younger brother ... Majoring in human development.

SEASON GP GS

2014 1 0 2015

Career 5 1







Started all 13 games ... Logged 880 plays, including 789 as cornerback and 91 on special teams during the regular season ... Had one interception and made 107 tackles, including 3.0 tackles for loss and 1.0 sack ... Caught one interception and recovered one fumble ... Had nine tackles against No. 1 Ohio State with a half tackle for loss ... Registered a careerhigh of 13 tackles against Furman ... Made a 20-yard fumble return for a touch down with five tackles and one pass breakup at Purdue ... Tallied nine tackles with 1.5 tackles for loss and 1.0 sack against Pittsburgh ... Made 10 tackles versus NC State ... Collected nine tackles at Miami ... Recorded seven tackles against No. 23 Duke with a half tackle for loss ... Made six tackles with three pass breakups and three passes defended at Boston College ... Had five tackles at Georgia Tech ... Tallied ten tackles with a half tackle for loss and one pass breakup and pass defended each versus No. 12 North Carolina ... Caught an interception with one pass defended and 12 tackles at Virginia ... Made seven tackles with two pass breakups and two passes defended in the Independence Bowl vs. Tulsa.

# 2014

Played in all 13 games, making 11 starts ... Was in on 930 plays, logging 840 on defense and 90 on special teams ... Finished third on the team with 73 tackles, including 8.5 for loss and 1.5 sacks ... Had an interception, 11 pass breakups and six quarterback hurries ... Made three tackles while in on defense and special teams in the season opener against William & Mary ... Got the start at Ohio State and led the Hokies with 11 tackles ... Had three tackles, two break ups and two hurries against East Carolina ... Made four tackles, including one for loss, against Georgia Tech ... Had four tackles and a hurry against Western Michigan ... Had a tackle, a hurry and broke up a pass at North Carolina ... Led the Hokies with nine tackles, also adding two pass break ups, at Pitt ... Had nine tackles against Miami ... Made seven tackles against Boston College... Had four tackles and two break ups at Duke ... Made seven tackles, adding two break ups and a QB hurry at Wake Foreste ... Had six tackles and two break ups in the win over Virginia ... Had five tackles and a key interception in Tech's Military Bowl win over Cincinnati ... A member of the 2014 All-ACC Academic Football Team ... A Super Iron Hokie in the weight room ... Benched 330 pounds and posted a 37.5-inch vertical jump in spring max testing ... Earned the George Preas Award as the defensive most valuable performer of spring practice.

# 2013

Played in 12 games, making two starts ... Was in on 145 plays on defense, adding action on 154 special teams plays to total 299 plays ... Made 22 tackles in his debut season ... Made four tackles while in on 13 special teams plays in his collegiate debut against Alabama ... Made two tackles while in on defense and special teams against Western Carolina ... Added two tackles while in on 12 special teams plays at East Carolina ... Was in on 12 special teams plays in the triple overtime win over Marshall ... Made a tackle while in at corner and on special teams at Georgia Tech ... Was in on special teams and defense in the win over North Carolina ... Made

three tackles while in on special teams against Pittsburgh ... Earned his first career start against Duke, finishing the game with three tackles ... Saw action on special teams at Boston College ... Did not travel for the Miami game due to a sprained ankle ... Made two tackles while in on special teams against Maryland ... Had two tackles during action on defense and special teams at Virginia ... Got the start in the Sun Bowl, seeing action on 58 snaps ... Recorded three tackles in the game ... Earned Super Iron Hokie honors in spring max testing ... Posted a personal-best 320-pound bench press.

# HIGH SCHOOL

Played for former Hokie football player Joe Jones at King's Fork High ... Listed as the No. 29 prospect in Virginia by Rivals ... Rated the No. 21 prospect in Virginia by The Roanoke Times ... Ranked as the No. 22 player in Virginia in SuperPrep's preseason issue ... Ranked as the No. 26 cornerback in the country and the No. 14 player in his state by 247Sports ... Listed as the No. 62 cornerback in the country by Scout ... Ranked as the No. 68 safety in the country, the No. 145 player in his region and the No. 34 player in the state by ESPN Recruiting Nation ... A secondteam Group AAA all-state selection by Virginia Preps ... A first-team All-Eastern Region selection at defensive back ... The Southeastern District Defensive Player of the Year both his junior and senior seasons ... A firstteam All-Tidewater selection by The Virginian Pilot as a senior after picking off four passes, returning three of them for touchdowns ... A two-time All-Tidewater first-team selection ... A first-team all-district defensive back and second-team running back ... First-team All-757 ... Had 57 tackles as a senior ... Returned six punts for 188 yards and a touchdown his senior year ... Recorded 58 tackles and recovered five fumbles as a junior ... Rushed for 788 yards and six touchdowns as a running back his junior season ... Also played basketball and ran track.

# PERSONAL

Charles Edward Clark, Jr. ... Born April 19, 1995 in Philadelphia ... Son of Charles, Sr., and Lashonda Clark ... Has an older brother and two younger sisters ... Majoring in human development.

				- 1	AUKLES	SAUKS	PASS DEFENSE				FUME	ILES	BLUCKED		
SEASON	GP	GS	SOLO	AST	TOTAL	TFL-YDS	NO-YDS	INT	BU	PD	QBH	RCV	FF	KICK	
						0.0-0									
2014	13	11	50	23	73	8.5-21	1.5-9	1	11	12	6	0	0	0	
2015	13	13	65	42	107	3.0-10	1.0-8	1	8	9	0	1	0	0	
						11.5-31									
			•				•	•				•		•	



# 6 FOOTBALL MEDIA



# 2015

Spent the season redshirting.

# 2014

Joined the team in January after a semester at Fork Union, playing for Coach John Shuman ... Posted a 255-pound bench press in spring max testing.

# HIGH SCHOOL

Played four years at Deep Run for Coach Dave Davis ... Team captain ... Named all-conference ... Passed for over 1,900 yards with 11 touchdowns his senior season ... Holds the record for the most single-season passing yards at Deep Run ... Also played baseball, earning all-district honors.

# PERSONAL

John Harrison Click III ... Born November 15, 1995 in Richmond, Va. ... Son of John Jr. and Amy Click ... Both parents went to Virginia Tech ... Has one sibling, Taylor ... Majoring in business.



# 2015

Started and played in all 13 games at right guard ... Logged 910 plays with 842 coming on offense and 68 on special teams during the regular season ... Played 68 snaps vs. Ohio State ... Played 48 snaps vs. Furman ... Of the 842 offensive snaps, he played 75 snaps at Purdue ... Logged 83 snaps at East Carolina ... 55 snaps vs. Pittsburgh ... In on 68 snaps vs. N.C. State ... Played 63 snaps at Miami ... Played 106 snaps at Duke ... Played 67 snaps at Boston College ... In on 64 snaps at Georgia Tech ... Played 86 snaps vs. North Carolina ... Logged 59 snaps vs. Virginia.

# 2014

Played in all 13 games, starting 10 ... Started nine games at right guard and one at right tackle ... Was in on 817 plays, 755 on offense and 62 on special teams ... Made the first start of his career at right guard against

William & Mary and was in on all 69 offensive snaps ... Had six knockdowns while in for every offensive play at Ohio State ... Was in on 89 plays on offense and also contributed on special teams against East Carolina ... Logged 70 plays at right guard while also contributing on special teams against Georgia Tech ... Totaled seven knockdowns while in on 64 snaps against Western Michigan ... Had five knockdowns while in on 72 snaps at North Carolina ... Logged 66 plays on offense, while also contributing on special teams at Pitt ... Was in on 38 plays against Miami ... Had four knockdowns while logging 38 offensive snaps against Boston College ... Saw limited action on offense, while also contributing on special teams at Duke ... Had three knockdowns while in one 34 offensive snaps at Wake Forest ... Was in on 46 plays on offense at both guard and tackle while also contributing on special teams against Virginia ... Moved out to right tackle and made the start there in Tech's Military Bowl win over Cincinnati, playing 61 snaps on offense at either tackle or guard ... Earned Super Iron Hokie honors in spring max testing ... Benched 440 pounds to go along with a 575-pound squat, a 390-pound clean and a 405-pound push jerk.

# 2013

Played in five games ... Logged 31 plays, 13 on offense and 18 on special teams ... Was in on 13 offensive snaps against Western Carolina ... Was in on six special teams plays in the win at Miami ... Was in on special teams against Maryland, at Virginia and in the Sun Bowl ... Earned Super Iron Hokie honors in summer max testing after posting personal bests in the bench press (430), front squat (435) and push jerk (380) ... Recorded a team-best 380-pound push jerk in the spring, as well ... Set a new Tech offensive tackle record with a 380-pound power clean en route to Super Iron Hokie honors ... Earned the Dr. Richard Bullock Award (player who showed the most improvement during spring workouts) for the offense at the end of the spring session.

# 2012

Worked at offensive tackle while taking a redshirt year ... Recorded a 370-pound bench press, a 395-pound front squat and a 340-pound jerk to earn Hokie level honors in fall scout team testing ... Improved to the Super Iron Hokies level during off-season testing with a 410-pound bench, a 525-pound low box squat and a 370-pound jerk ... Spent most of his time at right tackle during the spring.

# HIGH SCHOOL

A member of the PrepStar All-Atlantic Region squad for Coach Mike Henderson at Blessed Sacrament Huguenot High ... A first-team Virginia Independent Schools Division IV all-state selection as an offensive lineman his junior and senior seasons ... Also a first-team all-state selection as a defensive lineman as a senior ... A first-team All-Met selection at offensive tackle by The Richmond Times-Dispatch as a senior (honorable mention as a junior) ... Cleared the way for the Knights' run-first offense, which carried the ball for more than 2,300 yards his senior year ... BSH running backs went to his side about 80 percent of the time ... Had 49 tackles on defense ... Listed as the No. 54 offensive tackle in the country and the No. 14 prospect in Virginia by Rivals ... Ranked as the No. 64 offensive tackle in the country and the No. 26 player in his state by 247Sports ... Rated the No. 36 prospect in Virginia by The Roanoke Times ... Ranked as the No. 37 player in the state of Virginia by SuperPrep ... Listed as the No. 113 offensive tackle in the country by Scout ... Ranked as the No. 142 offensive tackle in the country, the No. 172 player in his region and the No. 37 player in the state by ESPN Recruiting Nation.

# PERSONAL

Joseph August Conte ... Born June 12, 1993 in Richmond, Va. ... Son of Tony and Mary Alice Conte ... Father played lacrosse at Hampden-Sydney ... Grandfather attended Virginia Tech ... Majoring in consumer studies.

SEASON GP GS 2013 5 0 2014 13 10 2015 13 13 Career 31 23













# 2015

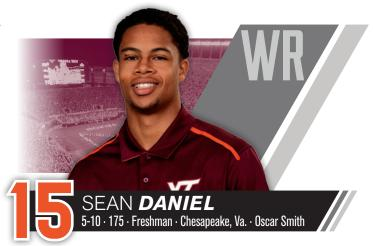
Spent the season redshirting.

# HIGH SCHOOL

Ranked as the No. 11 tight-end-H in the country and the No. 104 player in his state by ESPN Recruiting Nation ... Ranked as the No. 53 tight end in the country by 247Sports ... Listed as the No. 45 tight end in the country by Scout ... Rated the No. 21 prospect in the Jacksonville area by The Times-Union... A member of the All-Southeast Region Team by SuperPrep ... A Super 24 selection by the Jacksonville Times-Union ... A first-team choice to the Times-Union's 2014 All-First Coast football team ... Led his team with 241 receiving yards and four touchdowns as a senior ... Played in the Florida Athletic Coaches Association North-South All-Star Classic in Orlando, Florida ... A first-team All-Gateway Conference selection as both a senior and a junior ... An honorable mention selection to the Times-Union's 2013 All-First Coast football team.

# **PERSONAL**

Born May 28, 1997, in Jacksonville, Fla. ... Son of Chris, Sr., and Marsha Cunningham ... Has a younger brother and an older sister and has an older




# HIGH SCHOOL

Played for Coach Richard Morgan at Oscar Smith ... Named Second Team Allstate - 6A as a wide receiver after the 2014 season, after catching more than 900 receiving yards and 13 touchdowns ... Was also a First Team All-Region and First Team All-District in football.


# PERSONAL

Sean Daniel ... Born Feb. 15, 1997 in Hampton, Va. ... Son of William and Charlene Daniel ... Has one sibling: William ... Majoring in business.





# 6 FOOTBALL MEDI



# 2015

Appeared in 11 games ... Logged 153 total plays, including 83 as defensive end and 69 on special teams ... Had four tackles ... Recorded first tackle of the season against Furman ... Tied a career high two tackles versus NC State ... Made one tackle against No. 23 Duke.

# 2014

Played in all 13 games ... Logged 282 plays, 100 at end and 182 on special teams ... Made two tackles while in on defense and special teams against William & Mary ... Finished the Ohio State game with a pair of tackles while in on defense and special teams ... Was in on defense and special teams against East Carolina and Georgia Tech ... Saw action on 10 plays at defensive end, while also contributing on special teams against Western Michigan ... Made a tackle while in at end and on special teams at North Carolina ... Was in at defensive end for six plays, and also logged 15 special teams plays at Pitt ... Saw action on 13 plays at end and 18 plays on special teams against Miami ... Was in briefly on defense and also contributed on 19 plays on special teams against Boston College... Was in on 19 special teams plays at Duke ... Saw brief action on defense and was in on 15 special teams plays at Wake Forest ... Was in on 16 plays at end and on special teams against Virginia ... Posted a 530-pound squat in spring max testing ... Earned the Coaches Award for an exceptional spring practice session.

# 2013

Was redshirted while working with the scout team as a defensive end ... Earned Iron Hokie honors in summer max testing ... Posted a 365-pound bench press in the summer max testing.

# 2012

Signed with Tech in 2012, but deferred his enrollment until January of 2013 ... Joined the team in January and went through spring workouts ... Worked at defensive end during spring practice ... Posted a quarterback sack in his first spring scrimmage.

# HIGH SCHOOL

A member of the PrepStar All-Atlantic Region squad for Coach Kevin Clifford at Glenvar High ... A second-team Group A all-state selection at linebacker by VirginiaPreps ... A first-team All-Timesland selection by The Roanoke Times as a linebacker ... Led Glenvar to its second playoff berth since 1992 with 93 solo tackles, including 22 tackles for loss and four sacks ... Named first-team All-Three Rivers District and All-Region C ... Led his team in rushing with 782 yards and 11 touchdowns ... Registered 90 tackles, including 28.5 for a loss, his junior season ... Also had 8.5 sacks as a junior ...Listed as the No. 28 prospect in Virginia by Rivals ... Rated the No. 27 prospect in Virginia by The Roanoke Times ... Ranked as the No. 26 player in the state of Virginia by SuperPrep ... Ranked as the No. 69 weakside defensive end in the country and the No. 36 player in his state by 247Sports ... Listed as the No. 204 defensive end in the country by Scout

... Ranked as the No. 118 defensive end in the country, the No. 132 player in his region and the No. 24 player in the state by ESPN Recruiting Nation.

# PERSONAL

Seth Hunter Dooley ... Born Dec. 19, 1992 in Roanoke, Va. ... Son of Hugh and Monique Dooley ... Has two older brothers ... Majoring in human

		TACKLES SOLO AST TOTAL TFL-YDS				SACKS	F	'ASS I	DEFEN	SE	FUME	LES	BLOCKED
SEASON GP	GS	SOLO	AST	TOTAL	TFL-YDS	NO-YDS	INT	BU	PD	QBH	RCV	FF	KICK
2014 13	0	3	2	5	0.0-0	0.0-0	0	0	0	0	0	0	0
2015 11													
Career 24	0	3	6	9	0.0-0	0.0-0	0	0	0	0	0	0	0



Played in three games ... Logged nine total plays, six at quarterback and three on special teams ... Made collegiate debut vs. Furman ... Had four carries for 25 yards vs. Furman ... Spent part of the season working at tight end.

# 2014

Traveled with the squad, but was redshirted ... Posted a 325-pound bench press and a 31-inch vertical jump in spring max testing ... Missed the last portion of spring practice with a left (non-throwing shoulder) injury.

# HIGH SCHOOL

Played for Coach Larry Kempe at Ursuline High ... An Offense-Defense All-America Game selection ... Threw for more than 500 yards and rushed for more than 500 yards despite battling turf toe part of his senior season ... Passed for 887 yards and six touchdowns and ran for 722 yards and seven scores as a junior ... Listed as the No. 16 pro-style quarterback in the nation and the No. 20 prospect in Ohio by Rivals ... Ranked as the No. 19 pro-style quarterback in the country and the No. 15 player in his state by 247Sports.

# PERSONAL

Christopher M. Durkin, Jr. ... Born Feb. 15, 1995, in Youngstown, Ohio ... Son of Chris Durkin, Sr., and Doreen Durkin ... His stepmom is Rachelle Durkin ... Has two younger sisters ... Majoring in business.

			RUSHING									
SEASON	GP	GS	ATT	YDS	AVG	LONG	TD					
2014		0	0	0	0.0	-	0					
2015	3	0	4	25	6.3	9	0					
Career			4	25	6.3	9	0					











## 2015

Appeared in 13 games with eight starts ... Was in on 558 plays, logging 400 as rover and 158 on special teams during the regular season ... Had 34 tackles with 1.5 tackles for loss, recovering one fumble and one punt return ... Made collegiate debut against No. 1 Ohio State ... Notched one tackle versus Furman ... Recorded first blocked kick and solo tackle at Purdue, recording a punt return for 19 yards ... Posted three tackles at East Carolina ... Made first collegiate start against Pittsburgh, recovering a fumble with five tackles ... Started, recording a career high of seven tackles with 1.0 tackle for loss against NC State ... Had one tackle at Miami, followed by two against No. 23 Duke ... Notched one tackle with three pass breakups and three passes defended at Boston College ... Started at Georgia Tech ... Posted six tackles with a half tackle for loss and two pass breakups and passes defended each against No. 12 North Carolina ... Had six tackles after starting at Virginia ... Had one tackle with two pass breakups and two passes defended in the Independence Bowl vs. Tulsa.

## 2014

Was redshirted while working at corner on the scout team ... Posted a 365-pound squat and a 37.5-inch vertical jump in spring max testing.

# HIGH SCHOOL

Played at Dan River High ... A second-team Class 2A all-state selection by VirginiaPreps at running back his senior season ... Also a Class 2A West All-Region first-team selection as a running back ... The Offensive Back of the Year in the Courthouse Conference 37 ... An All-Conference 37 first-team selection his senior year ... Had 171 carries, rushing for 1,753 yards and 25 TDs while catching nine passes for 111 yards and a TD ... Had a career-high 344 yards and five touchdowns in a 32-28 victory at Martinsville ... Had 53 tackles, including two for loss and two interceptions ... Scored 29 total touchdowns his final season ... A second-team Group A Division 2 all-state pick as a junior at defensive back ... Ranked as the No. 24 player in the state of Virginia by The Roanoke Times ... Listed as the No. 30 player in the state of Virginia by Rivals ... Rated as the No. 123 cornerback in the country and the No. 50 player in his state by 247Sports ... Listed as the No. 110 cornerback in the country by Scout ... Ranked as the No. 42 safety in the country, the No. 74 player in his region and the No. 19 player in the state by ESPN Recruiting Nation.

# PERSONAL

FeDerius Terrell Edmunds ... Born Jan. 20, 1997 in Danville, Va. ... Son of Ferrell, Jr. and Felecia Edmunds ... Father was an NFL Pro Bowl tight end ... His younger brother, Tremaine, plays linebacker for the Hokies ... Skipped a grade of school when he was younger ... Majoring in multimedia journalism.

				- 1	ACKLES		SACKS	F	'ASS E	DEFEN	SE	FUMB	LES	BLOCKED
							SACKS NO-YDS							
2015	13	8	16	18	34	1.5-2	0.0-0	0	7	7	0	1	0	1



# 2015

Appeared in 13 games, making two starts ... Logged 294 plays, including 273 on special teams and 20 as linebacker during the regular season ... Totaled 11 tackles and 2.5 tacvkles for loss ... Had collegiate debut vs. Ohio State ... Appeared in the game against Furman ... Recorded first collegiate tackle at Purdue and finished game with two tackles ... Posted one tackle at East Carolina ... Took the field versus Pittsburgh, NC State and Miami ... Notched a tackle vs. Duke ... Appeared in the game at Boston College ... Made first collegiate start at Georgia Tech with one tackle ... Played vs. North Carolina ... Made one tackle at Virginia ... Started and had careerhighs with five tackles and 2.5 tackles for loss in the Independence Bowl vs. Tulsa.

# HIGH SCHOOL

Ranked as the No. 16 player in the state of Virginia by The Roanoke Times ... Listed as the No. 236 overall player nationally, the No. 15 outside linebacker in the country and the No. 12 player in the state of Virginia by Rivals ... Rated as the No. 24 outside linebacker in the country and the No. 15 player in his state by 247Sports ... Listed as the No. 53 outside linebacker in the country and the No. 4 OLB in the East by Scout ... Ranked as the No. 41 outside linebacker in the country, the No. 82 player in his region and the No. 28 player in the state by ESPN Recruiting Nation... A member of the All-Atlantic Region Team by SuperPrep ... Missed part of his senior season with an injury ... Still was named first-team all-state for the Class 2A level by both the VHSL and VirginiaPreps ... A 2014 American Family Insurance All-USA Virginia Football Team selection ... Named first-team All-Conference 37 as a senior as both a linebacker and tight end, earning Defensive Back of the Year honors ... Recorded 120 tackles his junior season with 17 tackles for a loss and four sacks ... Also had two interceptions, two blocked kicks, a forced fumble and a recovered fumble as he earned Conference 37 Defensive Back of the Year honors.


# PERSONAL

Born in Danville, Va. ... Son of Ferrell, Jr. and Felicia Edmunds ... Father played seven years in the NFL (Miami and Seattle) and was a two-time Pro Bowler ... His older brother, Terrell, plays rover for the Hokies ... Likes to draw and likes to dance ... Majoring in communications studies.

			TACKLES				F	ASS E	DEFEN	SE	FUME	LES	BLOCKED
SEASON GP G	S	SOLO	AST	TOTAL	TFL-YDS	NO-YDS	INT	BU	PD	QBH	RCV	FF	KICK
2015 13	2	6	5	11	2.5-7	0.0-0	0	0	0	0	0	0	0



# **7/1 2016 FOOTBALL** MEDIA GUI



# 2015

Started all 13 games at defensive end ... Totaled 740 plays, including 694 as linebacker and 46 on special teams during the regular season ... Tallied 39 tackles with 9.5 tackles for loss and 4.5 sacks ... Also forced two fumbles with six quarterback hurries, three breakups and three passes defended ... Had a hurry vs. Ohio State ... Posted four tackles with one pass breakup and pass defended each vs. Furman ... Tallied three tackles at Purdue ... Forced one fumble and made two tackles, including 1.5 tackles for loss at East Carolina ... Had a quarterback hurry vs. Pittsburgh ... Posted a career-high nine tackles with 2.5 tackles for loss, 1.5 sacks while also tallying 1.5 sacks, one pass breakup, one pass defended and one quarterback hurry vs. NC State ... Made three tackles at Miami ... Posted three tackles with two quarterback hurries vs. Duke ... Notched five tackles with 1.0 sack, 2.0 tackles for loss at Georgia Tech ... Logged three tackles with 1.0 tackle for loss and one pass breakup, one pass defended and one hurry vs. North Carolina ... Forced a fumble with three tackles and 1.5 tackles for loss at Virginia ... Had two tackles including 1.0 tackles for loss and a sack in the Independence Bowl vs. Tulsa.

# 2014

A third-team All-ACC selection by ACSMA ... A second-team all-state selection by The Roanoke Times ... Started all 13 games ... Logged 846 plays, 722 at end and 124 on special teams ... Finished the season with 53 tackles, including 14.5 for loss and a team-high 9.5 sacks ... Made the first start of his career against William & Mary, assisting on three tackles, including one for loss ... Had three tackles and a hurry in the win at Ohio State ... Made six tackles, including 3.5 for loss, and added two hurries against East Carolina ... Made a tackle against both Georgia Tech and Western Michigan ... Had six tackles, including three sacks for a loss of 20 yards, also forcing a fumble at North Carolina ... Was named the ACC Defensive Lineman of the Week after his performance at North Carolina ... Made three tackles at Pitt ... Had four tackles and a hurry against Miami ... Made five tackles against Boston College... Had four tackles at Duke ... Made seven tackles, 2.5 for a loss of 13 yards, also adding three QB hurries, at Wake Forest ... Had three tackles, two sacks for a 20-yard loss and two hurries in the win at Virginia ... Recorded seven tackles and a sack against Cincinnati in the Military Bowl ... Had off season shoulder injury and missed spring practice.

# 2013

Played in 11 games ... Was in on 76 plays, 69 on special teams and seven more on defense, making three tackles on the year ... Saw action on special teams in the season opener against Alabama ... Appeared on defense and special teams, helping on a pair of tackles against Western Carolina ... Was in on special teams at Georgia Tech and against North Carolina ... Made a tackle while in on special teams against Pittsburgh ... Saw action on defense and special teams against Duke ... Was in on special teams at Boston College and Miami ... Saw action on special teams against Maryland, at Virginia and in the Sun Bowl.

# 2012

Worked at defensive end while taking a redshirt year ... Recorded a 320-pound bench press, a 350-pound front squat and a 270-pound push jerk in fall scout team testing ... Registered three tackles for loss, including a sack, during the first spring scrimmage ... Added a sack in the final scrimmage and added three tackles during the spring game.

# HIGH SCHOOL

A SuperPrep and PrepStar All-American for Coach Chris Haddock at Centreville High ... A National Underclassmen Combine East Regional Second-Team All-America selection ... Named the Group AAA Defensive Player of the Year by VirginiaPreps ... Also a first-team Group AAA all-state selection at defensive line by VirginiaPreps ... The Co-Defensive Player of the Year and a first-team all-state selection at the Group AAA level by the Virginia High School Coaches Association ... The Northern Region Player of the Year ... A two-time All-Met selection by The Washington Post ... Made the first team his senior year as a defensive lineman ... Led Centreville to the Virginia Group AAA Division 6 title game ... Racked up 72 tackles his senior year, including 18 sacks, to go along with 32 quarterback pressures ... Also caught eight touchdown passes ... Had a 4.5-sack performance in the state semifinals against Hermitage ... Tore his ACL and meniscus in the state title game and underwent surgery in late December, 2011 ... A member of the National Underclassmen Combine preseason East Regional Second-Team All-American Team ... Ranked as the No. 197 player in the country overall, the No. 13 weakside defensive end in the country and the No. 7 player in his state by 247Sports ... Listed as the No. 209 overall prospect in the country, the No. 15 outside linebacker in the country and the No. 8 prospect in Virginia by Rivals ... Ranked as the No. 18 outside linebacker in the country by PrepStar ... Rated the No. 4 prospect in Virginia by The Roanoke Times ... Ranked as the No. 2 player in the state of Virginia by SuperPrep ... Listed as the No. 23 defensive end in the country by Scout ... Ranked as the No. 17 outside linebacker in the country, the No. 27 player in his region and the No. 5 player in the state by ESPN Recruiting Nation ... Ranked as the No. 196 overall prospect in the country and the No. 19 defensive end in the country by Tom Lemming on MaxPreps ... Listed as the No. 202 player in the country and the No. 25 defensive end in the country by Scout.

# PERSONAL

Kenneth Ime Ekanem ... Born April 8, 1994 in Centreville, Va. ... Son of Ime and Mary Ekanem ... Has an older brother and an older sister ... Majoring in management with a concentration in entrepreneurship, innovation and technology management.

					TACKLE		PASS DEFENSE							
SEASON	GP	GS	SOLO	AST	TOTAL	TFL-YDS	NO-YDS	INT	BU	PD	QBH	RCV	FF	KICK
2013	11	0	1	2	3	0.0-0	0.0-0	0	0	0	0	0	0	0
2014	13	13	26	27	53	14.5-83	9.5-72	0	1	1	19	0	1	0
2015	13	13	18	21	39	9.5-38	4.5-18	0	3	3	6	0	2	0
Career	37	26	45	50	95	24 0-121	14 0-90	n	4	4	25	Ω	3	0











# 2015

Started 10 of 12 games played ... Logged 690 plays, including 680 as cornerback and 10 on special teams ... Totaled 27 tackles with 1.0 tackle for loss ... Broke up 10 passes, defending 10 ... Started against No. 1 Ohio State, collecting two tackles with a breakup and pass defended each ... Recorded a tackle, breakup, and pass defended each against both Furman and Purdue ... Started at East Carolina ... Made three tackles with a breakup and pass defended versus Pittsburgh ... Collected four tackles, breakups, and passes defended apiece against NC State ... Tallied two tackles at Miami ... Set a career-high of five tackles vs. Duke with 1.0 tackles for loss ... Notched two tackles at Boston College ... Started at Georgia Tech, making one tackle ... Tied his career-high of five tackles with a pass breakup and pass defended each ... Had one tackle at Virginia ... Had four tackles in the Independence Bowl vs. Tulsa.

# 2014

Played in and started three games ... Was in on 103 plays on defense and seven special teams plays ... Made the start at corner against William & Mary, finishing the game with three tackles and two pass break ups ... Had two break ups and two tackles in the win at Ohio State ... Made a tackle and broke up a pass against East Carolina ... Dressed for the Georgia Tech game, but did not play ... Re-aggravated a shin injury suffered in the spring and missed the last nine games ... Suffered a broken leg in practice in December and had surgery ... Was granted a medical hardship waiver.

# 2013

A third-team All-ACC selection by ACSMA ... A first-team freshman All-American by 247Sports ... A second-team freshman All-American by College Football News ... Played in 12 games, starting nine ... Was in on 706 plays, 612 at corner and 96 on special teams ... Had 27 tackles, five interceptions and eight pass break ups in his first season ... Made the start at corner in his collegiate debut, finishing the opener against Alabama with a tackle ... Had an interception and two tackles against Western Carolina ... Made two interceptions and added two tackles at East Carolina ... Had two tackles in the triple overtime win over Marshall ... Made three tackles, also forcing a fumble and intercepting a pass at Georgia Tech ... Had four tackles and a break up in the win over North Carolina ... Broke up a pass and added three tackles in the win over Pittsburgh ... Missed the Duke game due to a concussion ... Returned but saw limited action on defense and special teams at Boston College ... Made three tackles, including one for loss, at Miami ... Had an interception and made three tackles against Maryland ... Made two tackles at Virginia ... Had two tackles and a pass break up in the Sun Bowl against UCLA ... Earned Iron Hokie honors in summer max testing ... Sat out the spring with a stress reaction in his left leg ... Had a bone graft procedure to aid the healing process after spring concluded.

# 2012

Did not sign an NLI as he graduated from high school early and enrolled at Virginia Tech in January of 2013 ... Went through off-season workouts with the team ... Was named the top defensive newcomer during spring practice

... Contributed four tackles and two pass breakups in the team's first spring scrimmage ... Intercepted a pass and added another breakup in scrimmage two, while posting a pair tackles and a break-up in the final scrimmage ... Was in on three tackles and broke up a pass in the spring game.

VIRGINIA TECH HOKIES ///

# HIGH SCHOOL

Named 2012 All-Region 4B-AAAAA first team at cornerback ... Named to the 2012 Newnan Times-Herald All-County Team as a receiver ... Led Northgate High as a senior with 31 receptions for 439 yards and four touchdowns ... Finished with 27 tackles ... Added six pass break-ups and caused a fumble ... Played both ways as a junior, earning all-county honors at receiver (18 catches, 294 yards, 4 TDs) and all-region honors at defensive back (47 tackles, 3 interceptions) ... Listed as the No. 54 cornerback in the country and the No. 55 prospect in Georgia by Rivals ... Ranked as the No. 39 cornerback in the country and the No. 40 player in his state by 247Sports ... Listed as the No. 99 safety in the country by Scout ... Ranked as the No. 26 cornerback in the country, the No. 183 player in his region and the No. 39 player in the state by ESPN Recruiting Nation ... A member of the National Honor Society and Beta Club.

# PERSONAL

Brandon Lamar Facyson ... Born Sept. 8, 1994 in Jacksonville, Fla. ... Son of Karen Riggins-Taylor and retired Navy pilot Frederick Facyson ... His mother and stepfather were principals in Dubai ... Cousin is former North Carolina quarterback Oscar Davenport ... Majoring in biological sciences, with a goal of becoming a heart surgeon.

					TACKLES		SACKS	P.	ASS I	DEFEN	ISE	FUME	LES	BLOCKED
SEASON	GP	GS	SOLO	AST	TOTAL	TFL-YDS	NO-YDS	INT	BU	PD	QBH	RCV	FF	KICK
2013	12	9	20	7	27	2.0-8	0.0-0	5	8	13	1	1	1	0
2014	3	3	5	1	6	0.0-0	0.0-0	0	5	5	0	0	0	0
2015	13	10	20	11	31	1.0-1	0.0-0	0	10	10	0	0	0	0
Career	28	22	45	19	64	3.0-9	0.0-0	5	23	28	1	1	1	0





# 2016 FOOTBALL MEDIA



# 2015

Did not see playing time.

# 2015 (SPRING)

Was a member of the Hokies' baseball team.

# HIGH SCHOOL

Played varsity football all four years at Cosby, and earned varsity letters each season playing as a slot receiver ... Earned all-region after junior and senior seasons and was a first team all-district both years as well ... In baseball, was a four-year letterwinner, and was a member of the allconference, all-region, all-metro and all-state teams after senior season ... Also, earned all-academic honors all four years.

# PERSONAL

Tyler Byrne Fitzgerald ... Born Dec. 19, 1995 in Midlothian, Va. ... Son of Mel Fitzgerald and Dr. Ellen Byrne ... Has an older sister, Bridget, and older brother, John ... Majoring in human nutrition, foods and exercise.



A first team All-ACC selection by the ACSMA and Coaches ... Played in 13 games with 12 starts ... Set a Virginia Tech single-season record with 75 catches ... Set a school record for touchdown catches in a season with 11 ... Became the first Virginia Tech player to have more than 1,000 receiving yards in a single season ... Had 75 catches for 1164 yards and 11 touchdowns ... Ran seven times for 51 yards ... Had three catches for 61 yards against Ohio State ... Had five catches for 77 yards and two touchdowns at Furman ... Had six catches for 128 yards at Purde ... Had eight catches for 95 yards at East Carolina ... Had two catches for 21 yards against Pittsburgh ... Had four catches for 39 yards and a career-high three touchdowns against NC State ... Had four catches for 76 yards and a touchdown at Miami ... Had nine catches for 67 yards against Duke ... Had

three catches for 51 yards at Boston College ... Had five catches for 46 yards and a touchdown at Georgia Tech ... Had eight catches for 155 yards and a touchdown against North Carolina ... Had six catches for 121 yards and a touchdown at Virginia ... Had a Tech bowl-record 12 catches for 227 yards and a touchdown vs. Tulsa in the Independence Bowl.

# 2014

An honorable mention All-ACC selection by ACSMA and the coaches ... A second-team all-state selection by The Roanoke Times ... Played in all 13 games, making 11 starts ... Caught a pass in all 13 games ... Was in on 884 plays at receiver ... On the season, had a team-leading 56 receptions for 709 yards and six touchdowns, both team highs ... Caught four passes for 43 yards and a touchdown in his collegiate debut against William & Mary ... Caught two passes for 26 yards in the win at Ohio State ... Scored two touchdowns against East Carolina, finishing the game making seven catches for 77 yards ... Became the first receiver to surpass 100 yards this season, finishing the Georgia Tech game with 114 on eight catches ... Went for 37 yards and a touchdown on three catches against Western Michigan ... Caught four passes for 69 yards at North Carolina ... Caught four passes for 58 yards at Pitt ... Surpassed the record for catches by a true freshman at Tech (30) ... Had two catches for 23 yards, including a 14-yard touchdown grab against Miami ... Led the way with 75 yards on seven catches against Boston College ... Caught four passes for 48 yards, including a 10-yard touchdown reception at Duke ... Had five receptions for 37 yards at Wake Forest ... Caught three passes for 58 yards against Virginia. ... Had three receptions for 44 yards in the Military Bowl win over Cincinnati ... Also completed a 30-yard pass to quarterback Michael Brewer ... Earned the Coaches Award for an exceptional spring practice session.

# HIGH SCHOOL

Played for Coach Verlon Dorminey at Trinity Catholic ... A first-team Class 3A all-state selection as a wide receiver his senior season ... Named first-team All-First Coast by The Jacksonville Times-Union after his senior season ... Had 717 yards receiving and 12 touchdowns as a senior ... Also rushed for 201 yards and four touchdowns and passed for a touchdown ... A member of the Times-Union Super 24 Team ... Rated as the No. 54 player in the state of Florida by the Orlando Sentinel ... Listed as the No. 67 wide receiver in the nation and the No. 68 prospect in Florida by Rivals ... Ranked as the No. 196 player in the country, the No. 30 wide receiver in the country and the No. 25 player in his state by 247Sports ... Also played basketball, averaging 37 points per game as a senior ... Scored 59 points in one game ... Was named first-team All-First Coast and scored over 1,500 career points.

## PERSONAL

Isaiah Alexander Ford ... Born Feb. 9, 1996 in Jacksonville, Fla. ... Son of Aaron Ford and Jocelyn Grissett ... Has two older siblings: Delvron and Jamell ... Enrolled in university studies.

				R	ECEIVING		
SEASON	GP	GS	NO	YDS	AVG	LONG	TD
2014	13	11	56	709	12.7	33	6
2015	13	12	75	1164	15.5	75	11
Career	26	23	131	1873	14.3	75	17
			•				
				F	RUSHING		
SEASON	GP	GS	ATT	YDS	RUSHING AVG	LONG	TD
<b>SEASON</b> 2014	<b>GP</b> 13	<b>GS</b> 11	ATT 4			LONG 5	<b>TD</b> 0
				YDS	AVG		
2014	13	11	4	<b>YDS</b> 0	<b>AVG</b> 0.0	5	0

# **VIRGINIA TECH RECORD BOOK**

	CAREER TOUCHDOWN RECEPT PLAYER	TIONS TDS		CAREER REC	
1.	Antonio Freeman	22	1.	Jarrett Boykin	184
2.	Jarrett Boykin	18		Danny Coale	
	Ricky Scales			Isaiah Ford	
	André Davis		4.	Ernest Wilford .	126
5.	Isaiah Ford	17	5.	Josh Morgan	122
6.	Josh Morgan	16	6.	Antonio Freema	n 120
	Sidney Snell		7.	Eddie Royal	119
	•		•	•	



5-11 · 192 · r-Freshman · Salem, Va. · Salem

# 2015

Redshirted while rehabbing a knee injury.

# HIGH SCHOOL

Ranked as the No. 53 running back in the country, the No. 68 player in his region and the No. 21 player in the state by ESPN Recruiting Nation ... Listed as the No. 129 running back in the country and the No. 49 player in his state by 247Sports ... Rated as the No. 43 player in the state of Virginia by Rivals ... Ranked as the No. 36 player in the state of Virginia by The Roanoke Times ... Listed as the No. 127 running back in the country and the No. 12 running back in the East by Scout... A first-team all-state selection for the Class 4A level at running back by the VHSL and a second-team all-state selection by VirginiaPreps ... The Timesland Player of the Year as a senior, as chosen by The Roanoke Times ... Led his team to the VHSL championship game ... Finished the season with 1,500 yards rushing on 167 carries despite not playing offense in the final 2.5 games because of an ankle sprain ... Also had 24 catches for 393 yards and six scores ... Threw a touchdown pass in the first half of a win against Patrick Henry ... A second-team All-Timesland selection at running back as a junior ... Ran for 1,134 yards in the regular season as a junior, then added 685 more in four playoff games.

# PERSONAL

Born Jan. 12, 1997, in Salem, Va. ... Son of Rich and Jennifer Fox ... Father played fullback for Virginia Tech from 1986-89, part of Frank Beamer's first teams in Blacksburg ... Has a younger brother ... Enjoys skiing and wakeboarding ... Majoring in finance.



# 2015

Spent the season redshirting.

# HIGH SCHOOL


Listed as the No. 22 strongside defensive end in the nation and the No. 8

prospect in Maryland by Rivals ... Ranked as the No. 30 weakside defensive end in the country and the No. 14 player in his state by 247Sports ... Listed as the No. 55 defensive end in the country and the No. 12 defensive end in the East by Scout ... Ranked as the No. 43 defensive end in the country, the No. 55 player in his region and the No. 11 player in the state by ESPN Recruiting Nation... A member of the All-Atlantic Region Team by SuperPrep ... Participated in the Semper Fidelis All-Star Game ... A 2014 American Family Insurance All-USA Maryland Football Team selection ... A second-team All-Met selection at defensive line by The Washington Post ... As a junior, had 11 tackles, including 3.5 for loss and three sacks, before breaking his foot after four games.

VIRGINIA TECH HOKIES

# **PERSONAL**

Born Feb. 12, 1997, in Cheverly, Md. ... Son of Daron Fullwood and Angela Jones ... Enjoys photography ... Majoring in business.



# 2015

Appeared in nine games ... Logged 43 plays on special teams.

# 2014

Did not dress for any games, taking a redshirt ... Worked with the scout team ... A Super Iron Hokie in the weight room ... Benched 375 pounds, squatted 440 pounds and posted a 36-inch vertical jump in spring max testing.

# 2013

Joined the team in Spring of 2014 as a walk-on after transferring from Bluefield College ... Went through spring practice as an outside linebacker and free safety.

# BLUEFIELD

Played the 2013 season for Coach Stacy Hairston at Bluefield (Va.) College ... Started all season, averaging 9.2 tackles per game ... Had four sacks and forced three fumbles ... Played on every special teams unit.

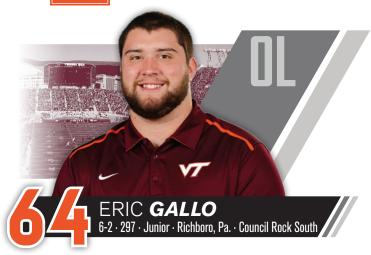
# HIGH SCHOOL

Lettered three times for Coach Tim Cromer at Christiansburg High ... An all-district selection at defensive end ... Helped lead team to a Virginia Group AA state runner-up finish ... Played quarterback, linebacker, defensive end, offensive guard and kicked during his high school career ... Also played basketball for Coach Shawn Good, a former Tech basketball player ... Team won the Virginia Group AA state title in 2012.

# PERSONAL

Johnathan Isaac Galante ... Born May 27, 1994 in Birmingham, Ala. ... Son of Joe and Stephanie Galante ... Both parents went to Virginia Tech ... Has a younger sister, Isabel ... Majoring in applied economic management, with a concentration in financial planning.

# 🖊 2016 FOOTBALL MEDIA GU



# 2015

Started and played 13 games at center ... Played 871 snaps, all on offense at center during the regular season ... In on 70 snaps vs. Ohio State ... Played 63 snaps vs. Furman ... Logged 75 snaps at Purdue ... Played 83 snaps at East Carolina ... In on 55 snaps vs. Pittsburgh ... In on 68 snaps vs. N.C. State ... Played 63 snaps at Miami ... Logged 106 snaps vs. Duke ... In on 71 snaps at Boston College ... Appeared in 69 snaps at Georgia Tech ... Logged 87 snaps vs. North Carolina ... Logged 61 snaps at Virginia.

# 2014

Played in three games ... Logged 14 plays on offense ... Made his collegiate debut, playing seven offensive plays against William & Mary ... Saw four snaps against Western Michigan ... Was in on three plays on offense at North Carolina ... Posted a 365-pound bench press in spring max testing ... Also squatted 420 pounds ... Earned the Paul Torgersen Award for the top newcomer in spring practice.

# HIGH SCHOOL

Played for Coach Vince Bedesem at Council Rock South High ... A Semper Fidelis All-America Game selection ... A Pennsylvania Class AAAA all-state selection to the first team following his senior season ... Earned first-team All-SOL National Conference as an interior offensive and defensive lineman ... Ranked as the No. 8 center in the country and the No. 26 player in his state by 247Sports ... Rated as the No. 38 player in the state of Pennsylvania by Rivals ... Ranked as the No. 30 offensive guard in the country, the No. 65 player in his region and the No. 12 player in the state by ESPN Recruiting Nation.

# PERSONAL

Eric Francis Gallo ... Born Oct. 18, 1995, in Philadelphia ... Son of Pat and Patty Gallo ... Has an older brother, a younger brother and a younger sister ... Majoring in business.





# 2015

Appeared in 11 games ... Logged 68 plays, including 39 on special teams and 29 as free safety during the regular season ... Made eight tackles and forced one fumble ... Had 14 kick returns for 363 yards ... Collected two tackles versus No. 1 Ohio State ... Recorded a career-high five tackles against Furman ... Returned a kickoff for a career-long 82 yards with two additional returns at Purdue ... Posted one kick off return for 25 yards versus NC State ... Had three kickoff returns for 58 yards with a long of 24 at Miami ... Notched two returns for 26 yards against No. 23 Duke ... Took the field at Boston College ... Collected a 19-yard kickoff return and one tackle at Georgia Tech ... Posted two kick returns for 35 yards versus No. 12 North Carolina ... Had a 41-yard kickoff return at Virginia ... Had two kickoff returns for 75 total yards including a 39-yard return in the Independence Bowl vs. Tulsa.

# 2014

Played in seven games, making one start ... Was in on 27 plays on defense and 44 on special teams ... Made one tackle while in on defense and special teams against William & Mary ... Saw action on defense in the win at Ohio State ... Was in on special teams against East Carolina and Georgia Tech ... Made his first career start and finished with a tackle against Western Michigan ... Saw action on special teams at North Carolina ... Made a tackle while in on special teams at Pitt ... Was in on special teams against Virginia ... Had a big game against Cincinnati in the Military Bowl, averaging 36.5 yards on kickoff returns.

# 2013

Played in all 13 games ... Was in on 225 plays, 128 on defense and 97 on special teams ... Made eight tackles and broke up a pass during his debut season ... Saw action on defense and special teams, returning two kicks for 39 yards, in the season opener against Alabama ... Was in on defense as well as special teams against Western Carolina and at East Carolina ... Saw action on special teams against Marshall and at Georgia Tech ... Made a tackle while in on special teams against Pittsburgh ... Saw action on special teams against Duke and at Boston College ... Was in on 14 plays on defense and 11 special teams plays, making one tackle, at Miami ... Made four tackles and broke up a pass while in on 43 plays on defense and four special teams plays against Maryland ... Made a tackle while in on 60 defensive plays, also contributing on special teams, at Virginia ... Got three plays on defense and three more on special teams in the Sun Bowl.

## 2012

Got a brief look at wide receiver before switching to cornerback during a redshirt season ... Gained some much-needed weight during the offseason program and turned in a 35-inch vertical jump ... Moved to free safety for the spring ... Intercepted a pass and had four tackles during the first scrimmage ... Returned an interception 98 yards for a touchdown during the spring game ... Also contributed five tackles for the winning White team.

A member of the PrepStar All-Atlantic Region squad for Coach Curtis Williams at Woodrow Wilson High ... A two-time first-team All-Eastern District choice as a defensive back ... As a senior, passed for 1,035 yards and eight touchdowns ... Also had 395 rushing yards and four scores ... On defense, recorded 32 tackles, four forced fumbles and had three fumble recoveries ... Listed as the No. 24 safety in the country and the No. 13 prospect in Virginia by Rivals ... Ranked as the No. 38 "athlete" in the country and the No. 17 player in his state by 247Sports ... Rated the No. 25 prospect in Virginia by The Roanoke Times ... Ranked as the No. 25 player in the state of Virginia by SuperPrep ... Listed as the No. 114 safety in the country by Scout ... Ranked as the No. 60 "athlete" in the country, the No. 79 player in his region and the No. 15 player in the state by ESPN Recruiting Nation.

# **PERSONAL**

Der'Woun T. Greene ... Born June 13, 1994 in Portsmouth, Va. ... Son of Derwood Greene and Latasha Sallee-Brown ... Has three younger brothers and two younger sisters ... Majoring in multimedia journalism.

		1		TACKLES			P.	ASS E	)EFEN	SE	FUME	LES	BLOCKED
SEASON G	P GS	SOLO	AST	TOTAL	TFL-YDS	NO-YDS	INT	BU	PD	QBH	RCV	FF	KICK
2013 13	3 0	5	3	8	0.0-0	0.0-0	0	1	1	0	0	0	0
2014	9 1	1	3	4	0.0-0	0.0-0	0	0	0	0	0	0	0
2015 1	1 0	5	3	8	0.0-0	0.0-0	0	0	0	0	0	1	0
Career 3	3 1	11	9	20	0.0-0	0.0-0	0	1	1	0	0	1	0
		· .		1/10	V DETUDNE								•

					KICK RETUR	NS	
SEASON	GP	GS	NO.	YDS	AVG	TD	LONG
2013	13	0	2	39	19.5	0	24
2014	9	1	2	73	36.5	0	46
2015	11	0	16	438	27.4	0	82
Career	33	1	20	550	27.5	0	82



# 2015

Spent the season redshirting.

# HIGH SCHOOL

Four-year letterwinner at Honaker High School for coach Doug Hubbard ... All-Western Section Honorable Mention .... Coaches Poll DI All-State Second Team his junior year .... Virginia Preps All-State First Team his junior season ... Coaches Poll D! All-State First Team his senior season ... Team captain .... Also played basketball at Honaker for Marcus Dunham.

# **PERSONAL**

Casey Sage Harman ... Born September 9, 1996 in Lebanon, Va. ... Son of Diane White and Chris Harman... Has two sisters, Cora and Kaiden and a younger brother, Evan ... Majoring in civil engineering.



# 2015

Spent the season redshirting.

# HIGH SCHOOL

Listed as the No. 21 weakside defensive end in the nation and the No. 17 prospect in the state by Rivals ... Ranked as the No. 231 prospect in the country, the No. 4 weakside defensive end in the country and the No. 12 player in his state by 247Sports ... Listed as the No. 46 defensive end in the country and the No. 8 defensive end in the East by Scout ... Ranked as the No. 30 defensive end in the country, the No. 39 player in his region and the No. 13 player in the state by ESPN Recruiting Nation ... Ranked as the No. 14 player in the state of Virginia by The Roanoke Times ... South Hampton Roads' No. 3 prospect in the Class of 2015 by The Virginian Pilot ... A member of the 247Sports Top 247 ... As a junior, helped lead Salem High to the Group 5A South Region championship game ... Earned all-state and All-Tidewater honors as a junior after recording 23 sacks.

# PERSONAL

Born Aug. 2, 1997, in Norfolk, Va. ... Son of Joseph and Marketa Hill ... Has an older brother and two younger brothers ... Enrolled in university studies.



REVIEW

HISTORY

R A M F R

MEDIA



# 2016 FOOTBALL MEDIA GL



# 2015

A second-team All-ACC selection by the coaches ... A third-team All-ACC selection by the ACSMA ... Started all 13 games ... Logged 691 plays,

logged 684 plays on offense and seven plays on special teams during the regular season... Had 40 catches for 530 yards and six touchdowns ... Ran five times for 27 yards and a touchdown ... Started vs. Ohio State ... Had two catches for 48 yards vs. Furman ... Had three catches for 11 yards and two touchdowns at Purdue ... Had five catches for 73 yards at East Carolina ... Had two catches for 42 yards against Pittsburgh ... Had two catches for 33 yards against NC State ... Had two catches for 41 yards at Miami ... Had five catches for 101 yards and a career-high three touchdowns against Duke ... Had three catches for 34 yards at Boston College ... Had three catches for 31 yards at Georgia Tech ... Had six catches for 44 yards and a touchdown against North Carolina ... Had three catches for 34 yards at Virginia ... Had five rushing attempts for 27 yards and a touchdown as well as four catches for 38 yards in the Independence Bowl vs. Tulsa.

# 2014

A third-team All-ACC selection by ACSMA ... A freshman All-American, as selected by USA Today ... A first-team all-state selection by The Roanoke Times ... Played in all 13 games, making 10 starts ... Logged 678 plays, 612 on offense and 66 on special teams ... Recorded 45 receptions on the season, the most ever for a freshman tight end at Tech ... Receptions







VIRGINIA TECH HOKIES ///

totaled 526 yards and six touchdowns ... Also scored a touchdown on special teams ... Caught six passes for 38 yards and a touchdown in his collegiate debut against William & Mary ... Scored a touchdown in his first career start, finishing the Ohio State win with two catches for 21 yards ... Made two receptions for 53 yards against East Carolina ... Helped the Hokies convert a two-point conversion after the Michael Brewer touchdown, also adding a 4-yard reception against Georgia Tech ... Went for 88 yards and touchdown on four catches against Western Michigan ... Caught two passes for 30 yards, including a 26-yard touchdown grab at North Carolina ... Had 55 yards on three receptions at Pitt ... Caught four passes for 27 yards against Miami ... Had 44 yards on five receptions, including a 7-yard touchdown grab, against Boston College... Scored the eventual game-winning touchdown on a 15-yard reception to start the fourth quarter, finishing the game at Duke with six catches for 57 yards ... Had four receptions for 39 yards at Wake Forest ... Became the single-season leader for catches by a tight end under Beamer as his four grabs surpassed the previous mark of 38 ... Scored the game-winning touchdown against Virginia on a 9-yard pass from Michael Brewer and recovered a blocked punt in the end zone in the second quarter ... Had three catches against Cincinnati in the Military Bowl ... Squatted 450 pounds in spring max testing.

# 2013

Redshirted while working with the scout team as both a quarterback and tight end ... Bench pressed 315 pounds and posted a 365-pound front squat in fall scout team max testing ... Improved those numbers in spring testing, posting a 325-pound bench press, a 400-pound front squat, a 315-pound power clean and a 300-pound push jerk ... Made the permanent move to tight end for the spring ... Earned the Coaches Award for the offense for his exceptional spring session.

# HIGH SCHOOL

Played for Coach Robert Jackson at Salem High ... Listed as the No. 171 overall player in the country, the No. 10 pro-style quarterback in the country and the No. 10 prospect in Virginia by Rivals ... Ranked as the No. 179 overall player in the country by PrepStar ... Rated the No. 4 prospect in Virginia by The Roanoke Times ... Ranked as the No. 5 player in Virginia in SuperPrep's preseason issue ... Ranked as the No. 114 overall player in the country, the No. 4 dual-threat quarterback in the country and the No. 7 player in his state by 247Sports ... Listed as the No. 43 quarterback in the country by Scout ... Ranked as the No. 15 dual-threat quarterback in the country, the No. 40 player in his region and the No. 14 player in the state by ESPN Recruiting Nation ... Rated as the No. 72 overall player in the country and the No. 5 combo quarterback by MaxPreps ... A member of the ESPN300, ranked 277th ... Participated in the Offense-Defense All-America Bowl ... A preseason SuperPrep All-American ... A first-team All-Eastern Region selection as an "athlete" ... A second-team All-Tidewater selection by The Virginian Pilot as a senior ... A first-team All-Beach District selection as an "athlete" and second-team selection at guarterback his senior year ... Second-team All-757 ... Completed 126 of 206 for 2.214 vards, with 18 touchdowns and six interceptions his senior season ... Also rushed for more than 505 yards and 11 touchdowns as a senior ... Completed 64 percent of his passes for 2,142 yards and 26 touchdowns, with six interceptions as a junior ... Ran for 434 yards and nine touchdowns his junior season.

# **PERSONAL**

Temuchin Hodges ... Goes by "Bucky" ... Born Aug. 8, 1995 in Virginia Beach, Va. ... Son of Temuchin Hodges and Kimberly Thompson ... Has an older brother and a younger sister ... Majoring in human development.

					RECEIVING		
SEASON	GP	GS	NO	YDS	AVG	LONG	TD
2014	13	10	45	526	11.7	50	7
2015	13	13	40	530	13.3	46	6
Career	26	23	85	1056	12.4	50	13
			•				
			ı				
					RUSHING		
SEASON	GP	GS	ATT	YDS	RUSHING AVG	LONG	TD
SEASON 2014	<b>GP</b> 13	<b>GS</b> 10	<b>ATT</b> 7	<b>YDS</b> 20		LONG 5	<b>TD</b> 0
					AVG		



# 2015

Appeared in four games, making two starts ... Was in on 150 plays, logging 143 as linebacker and seven on special teams ... Tallied 13 tackles with 3.5 tackles for loss and 1.0 sack ... Collected two tackles against Furman ... Started at Purdue making one tackle, defended one pass and recorded an interception ... Started against East Carolina, setting a careerhigh of 10 tackles with 3.5 tackles for loss and a sack ... Appeared in the Independence Bowl vs. Tulsa.

# 2014

Was in on 10 special teams plays ... Had a tackle while in on special teams against William & Mary ... Made a tackle in the Ohio State game, but suffered a season-ending ACL tear in his right knee ... Was limited in the spring.

# 2013

Joined the team in the fall as an invited walk-on ... Was redshirted as he worked with the scout team as a linebacker ... Posted a 285-pound bench press and a 400-pound front squat in fall scout team max testing.

# HIGH SCHOOL

Lettered three times for Coach Mike Lalli at Chantilly ... A first-team All-Group AAA selection by Virginia Preps and the Virginia High School Coaches' Association and the Concorde District Defensive Player of the Year. ... A second-team All-Met selection by The Washington Post as a senior ... Named all-region ... Rated the No. 91 player in the state of Virginia by The Roanoke Times ... Had more than 600 yards receiving as a tight end his final season ... Also accounted for 140 tackles as a senior, close to 40 of them for loss ... Also lettered in basketball three times.

# **PERSONAL**

Sean Patrick Huelskamp ... Born Feb. 20, 1995 in Fairfax, Va. ... Son of Ken and Colleen Huelskamp ... Brother, Trey, played football at Davidson ... Majoring in finance.

SEASON	GP	GS	SOLO	AST	TACKLES TOTAL	TFL-YDS	SACKS No-yds	P Int	ASS I Bu	DEFEN PD	SE OBH	FUMB RCV	LES FF	BLOCKED KICK
							0.0-0							
2015	4	2	7	6	13	3.5-11	1.0-8	1	0	1	0	0	0	0
Career	6	2	8	7	15	3.5-11	1.0-8	1	0	1	0	0	0	0

# 2016 FOOTBALL MEDIA GUIDE



# 2015


Spent season redshirting.

# HIGH SCHOOL

Listed as the No. 55 cornerback in the nation and the No. 8 prospect in D.C. by Rivals ... Ranked as the No. 65 cornerback in the country and the No. 8 player in D.C. by 247Sports ... Listed as the No. 41 cornerback in the country by Scout ... Ranked as the No. 44 cornerback in the country, the No. 74 player in his region and the No. 6 player in D.C. by ESPN Recruiting Nation... A member of the All-Atlantic Region Team by SuperPrep ... A second-team All-Met selection at defensive back by The Washington Post ... A 2014 American Family Insurance All-USA Washington D.C. Football Team selection ... Named the publication's defensive player of the year.

# PERSONAL

Born June 28, 1996 in Washington, D.C. ... Son of Tarshea Smith and Wayne Johnson ... Has a younger brother, an older brother and an older sister ... His older brother, Jerrard Hunter, plays receiver at Florida Atlantic... Enrolled in university studies.





# 2015

Spent season redshirting.

# HIGH SCHOOL

Played football at El Camino High School for coach John Roberts ... A second team all-league selection ... Played in San Diego Friday Night Lights All-Star Game ... Also participated in track and field at El Camino competing in the shot put and discuss for coach Sean Helgesen ... Named a San Diego Union Tribune Scholar Athlete for football in 2013 and 2014, and for track in 2015.

# PERSONAL

Connor James Kish ... Born Oct. 15, 1996 in Oceanside, Calif. ... Son of Joe and the late Shannon Kish ... Has a twin brother, Kevin, and an older brother, Kenny ... Majoring in building construction.



# 2015

Spent season redshirting.

# HIGH SCHOOL

Played football at El Camino High School for coach John Roberts ... A second team all-section selection and a first team all-league selection ... Played in San Diego Friday Night Lights All-Star Game ... Also participated in track and field at El Camino competing in the shot put and discuss for coach Sean Helgesen ... Named a San Diego Union Tribune Scholar Athlete for football in 2013 and 2014, and for track in 2015.

# PERSONAL

Kevin Riley Kish ... Born Oct. 15, 1996 in Oceanside, Calif. ... Son of Joe and the late Shannon Kish ... Has a twin brother, Connor, and an older brother, Kenny ... Majoring in business.

# VIRGINIA TECH HOKIES ///



# 2015

Spent season redshirting.

# HIGH SCHOOL

Played linebacker at James Madison for Coach Lenny Schultz ... Lettered three times ... Was all-conference and VYI High School Player of the Year as a senior ... Team captain... All-region honorable mention senior year... Had 134 tackles including 40 tackles for loss, six sakes and two TDs ... Named the No. 87 player in the state of Virginia by The Roanoke Times ... Also played basketball.

# **PERSONAL**

Joseph Koshuta ... Born April 18, 1997 in Reston, Va. ... Son of Jim and Shelly Koshuta ... Has a twin sister, Kelly ... Has three other siblings: Case, Katie and Jill ... Enrolled in university studies.



# 2015

Played in five games ... Logged 36 plays at quarterback ... Went 3-of-9 passing for 51 yards ... Ran 14 times for 55 yards and a touchdown ... Went 3-of-7 for 51 passing against Furman while carrying nine times for 51 yards and a touchdown ... Ran four times for five yards at Purdue and had a pass attempt ... Had one pass attempt against NC State ... Appeared in the game at Miami.

# HIGH SCHOOL


Listed as the No. 175 overall player in the country, the No. 7 dual-threat quarterback in the nation and the No. 56 prospect in Florida by Rivals ... Rated as the No. 12 pro-style quarterback in the country and the No. 40 player in his state by 247Sports ... Listed as the No. 29 quarterback in the country by Scout ... Ranked as the No. 199 overall prospect in the country,

the No. 5 dual-threat quarterback in the country and the No. 39 player in the state by ESPN Recruiting Nation ... Rated as the No. 224 overall player in the country by PrepStar... A member of the ESPN 300 and the Rivals Top 250 ... A PrepStar All-American ... Participated in the Semper Fidelis All-American Bowl ... A Florida All-State Class 6A first-team selection as a senior ... A first-team all-county selection ... Threw for 2,444 yards and 21 touchdowns and added another 867 rushing yards and 17 scores during his senior season ... Led the Terriers to the Class 6A region quarterfinals ... A first-team selection to the Tampa Tribune's 2014 All-Hillsborough County Team ... A first-team selection to the 2014 Western Conference football team for the American Division ... Threw for 2,120 yards and ran for another 1,068 and accounted for 31 touchdowns as a junior.

# PERSONAL

Born July 11, 1995, in Tampa, Fla. ... Son of Wayne Lawson and Tiffaney Boggs ... Has four sisters and two brothers ... State champion in the triple jump last year ... Majoring in agribusiness.

			PASSING EFFIC. COMP ATT PCT. YDS TD LONG INT							RUSHING					
2015	5	0	80.93	3	9	33.3	51	0	31	0	14	55	3.9	10	1





# 2016 FOOTBALL MEDIA GL



# 2015

Spent the season redshirting.

# HIGH SCHOOL

Ranked as the No. 21 player in the state of Virginia by The Roanoke Times ... Listed as the No. 32 prospect in Virginia by Rivals ... Ranked as the No. 35 defensive tackle in the country and the No. 25 player in his state by 247Sports ... Listed as the No. 67 defensive tackle in the country by Scout ... Ranked as the No. 57 defensive tackle in the country and the No. 33 player in the state by ESPN Recruiting Nation... A member of the All-Atlantic Region Team by SuperPrep ... A first-team Daily Press All-Star as a senior ... Played in the Adidas 757 All-Star football game ... Recorded 95 tackles, including 15 sacks, as a senior ... Had 60 tackles and 11 sacks as a junior.

# PERSONAL

Born Dec. 6, 1995, in Hampton, Va. ... Son of Harry Lewis, Jr., and Latica Lewis ... Has a younger sister ... Majoring in business.

# 2013

Joined the team in the fall as an invited walk-on ... Played in 10 games, logging 39 plays ... Kicked off 39 times, averaging 61.5 yards per kick ... Kicked off three times for an average of 63.0 yards in the season opener against Alabama ... Averaged 62.6 yards on five kickoffs against Western Carolina ... Kicked off three times averaging 64.0 yards at East Carolina ... Averaged 65.0 yards on four kickoffs against Marshall ... Kicked off four times for an average of 63.5 yards at Georgia Tech ... Averaged 63.0 yards on five kickoffs against North Carolina ... Kicked off six times, averaging 63.5 per kick in the win over Pittsburgh ... Missed the Duke, Boston College and Miami games due to an injury to his kicking leg ... Returned for the Maryland game and kicked off four times, averaging 62.8 yards and also making a tackle ... Had three kickoffs at Virginia ... Kicked off twice in the Sun Bowl.

# HIGH SCHOOL

A first-team all-state selection as a kicker by VirginiaPreps his senior season ... Averaged 42.5 yards per punt and dropped 48 percent of his punts inside the 20 yard line with just four touchbacks ... Was good on 11 field goals and also put 40 of his 46 kickoffs into the end zone for touchbacks ... Averaged 44 yards per punt as a junior while depositing over 70 percent of kickoffs into the end zone as a junior ... Converted 17 extra points as a junior and had seven field goals with a long of 49 yards ... Named first-team all-district and regional punter and second-team kicker ... A VirginiaPreps AA First-Team All-State punter and VirginiaPreps AA underclassmen first-team all-state punter ... Set five school kicking and punting records and one state record submitted (single game six punts for 50.33 yard average) ... Connected on four field goals and 36 extra points as a sophomore ... A Prokicker.com All-American in 2011.

# PERSONAL

Mitchell Robert Ludwig ... Born Aug. 10, 1994 in Charleston, W.Va. ... Son of Val and Matt Ludwig ... Has a younger sister, Ellie ... Majoring in consumer studies.

			KICKOFFS								
SEASON	GP	GS	GAMES	NO.	YDS	AVG	TB	OB			
2013	10	0	10	39	2,400	61.5	13	0			
2014	8	0	8	34	2,042	60.1	9	1			
2015	0	0	0	0	0	0.0	0	0			
Career	18	0	18	73	4 442	60.8	22	1			



# 2015

Did not see playing time.

# 2014

Played in seven games ... Logged 35 plays ... Kicked off twice and averaged 62.0 yards in the opener against William & Mary ... Kicked off three times against Georgia Tech, averaging 63.0 yards ... Kicked off seven times for an average of 63.4 yards against Western Michigan ... Kicked off seven times for a 60.1-yard average at North Carolina ... Averaged 61.3 yards on four kickoffs at Pitt ... Kicked off once against Miami ... Handled three of the five kickoffs against Boston College ... Kicked off seven times in the Military Bowl against Cincinnati.







### 2015

Appeared in 11 games, making four tackles with 1.0 tackle for loss ... Was in 75 plays, including 54 on special teams and 21 as linebacker during the regular season ... Made collegiate debut at Purdue ... Set a career-high of two tackles with 1.0 tackle for loss at East Carolina ... Took the field versus Pittsburgh ... Had one tackle vs. NC State and at Miami ... Appeared in the game vs. Duke, at Boston College, at Georgia Tech, vs. North Carolina and at Virginia ... Also appeared in the Independence Bowl vs. Tulsa.

### 2014

Joined the program in January after graduating from high school early ... Posted a 455-pound squat and a 320-pound clean in spring max testing.

### HIGH SCHOOL

A member of the All-Southeast Region Team by SuperPrep ... A Florida All-State Class 7A first-team selection as a senior ... The Pinellas County Defensive Player of Year as named by The Tampa Bay Times ... A first-team all-county selection ... In the Class 7A region final, tallied a season-high 18 tackles, an interception return for a touchdown and 37 yards rushing and another score in a 40-7 win over previously unbeaten Fort Myers ... Battled through injuries, but still finished with 93 tackles, three sacks, three blocked punts and two interceptions ... Scored seven touchdowns, two on defense ... Played at Raleigh's Cardinal Gibbons High as a sophomore before moving to Florida for his last two seasons ... Was a Tampa Bay Times first-team All-Pinellas County selection as a junior after recording 149 tackles, eight sacks and two interceptions to help the Eagles reach the state semifinals for the first time ... Was named third-team all-state that season ... Listed as the No. 81 outside linebacker in the country by 247Sports ... Ranked as the No. 39 outside linebacker in the country and the No. 107 player in the state by ESPN Recruiting Nation ... Rated as the No. 56 outside linebacker in the country and the No. 18 outside linebacker in the South by Scout.

### PERSONAL

Deshawn McClease ... Born July 16, 1996 in Norfolk, Va. ... Son of Shawn Brown and Tiffany Brown ... Has two younger brothers and two younger sisters ... Also runs track ... Majoring in business.



VIRGINIA TECH HOKIES ///

### 2015

Limited to two games due to torn right ACL from 2014-15 season and received medical hardship waiver ... Logged just 27 plays at running back ... Had 13 carries for 50 yards .... Had five carries for 24 yards against Furman ... Had eight carries for 26 yards at Purdue.

### 2014

Played in five games, but missed the second half of the season due to injury ... Logged 85 plays at tailback ... Tallied 269 yards rushing and three touchdowns on 53 carries ... Ran the ball nine times for 106 yards and a touchdown in his collegiate debut against William & Mary ... Made it back-to-back games with a touchdown, scoring on a 2-yard run in the first quarter of the win at Ohio State ... Ran the ball seven times for 18 yards against East Carolina ... Had 51 yards on 12 rushes against Georgia Tech ... Ran the ball 18 times for 87 yards and a touchdown, but suffered a torn right ACL late in the game ... Had surgery to repair the knee in October ... Was suspended from the team during spring practice.

### 2013

Enrolled in January, 2014 after graduating from high school early ... Went through spring practice with the Hokies in a limited role while still rehabbing the injured knee ... Was cleared for full activity at the end of spring practice.

### HIGH SCHOOL

Lettered four times for Coach Mike Bosnic at Washington High ... Missed most of his senior season after tearing his right ACL in a Sept. 13 game at Charleroi ... On just 36 carries, rushed for 650 yards and 11 touchdowns ... Led the WPIAL in rushing with 2,689 yards as a junior ... Finished his career with 4,856 rushing yards ... Participated in Nike's The Opening ... Listed as the No. 25 running back in the nation and the No. 7 prospect in Pennsylvania by Rivals ... Ranked as the No. 245 player in the country, the No. 16 running back in the country and the No. 4 player in his state by 247Sports ... Listed as the No. 170 player in the country and the No. 18 running back in the country by Scout ... Ranked as the No. 53 running back in the country, the No. 57 player in his region and the No. 9 player in the state by ESPN Recruiting Nation.

### PERSONAL

Shai Avian McKenzie ... Born Sept. 19, 1995 in Washington, Pa. ... Son of Sean McKenzie and Misty Nolder ... Has four siblings: Darnel, Sean, Sheniah and Gabby ... Majoring in human development.

					RUSHING		
SEASON	GP	GS	ATT	YDS	AVG	LONG	TD
2014	5	0	53	269	5.1	39	3
2015	2	0	13	50	3.8	11	0
Career	7	0	66	319	4.8	39	3

## 2016 FOOTBALL MEDIA GL



### 2015

Started and played all 13 games at left tackle ... Logged 837 plays during the regular season including 791 on offense and 46 on special teams ... Started and played 70 plays against Ohio State ... In on 47 snaps against Furman ... Logged 72 plays at Purdue ... Played on 83 plays at East Carolina ... In on 50 plays against Pittsburgh ... Logged 62 plays against N.C. State ... Played 48 snaps at Miami ... Logged 106 plays against Duke ... Played 59 snaps at Boston College ... In on 56 snaps at Georgia Tech ... Played 80 snaps against North Carolina ... Logged 58 snaps at Virginia.

### 2014

Started the first nine games of the year before suffering a season-ending injury ... Was in on 603 offensive snaps and 40 special teams plays ... Made the start at right tackle and tallied seven knockdowns in the opener against William & Mary ... Had five knockdowns and was in on every offensive snap at Ohio State ... Was in on 89 offensive plays against East Carolina ... Didn't miss a snap and had eight knockdowns against Georgia Tech ... Was in on 75 plays while also contributing on special teams against Western Carolina ... Had six knockdowns while in on 74 plays on offense at North Carolina ... Was in on all 72 offensive snaps at Pitt, finishing with three knockdowns ... Was in on all 63 plays on offense against Miami ... Saw action on 17 plays against Boston College before suffering a left ankle injury ... Posted a 400-pound squat in spring max testing ... Earned the President's Award for most outstanding leadership in spring practice.

### 2013

A second-team freshman All-American by College Football News ... Started all 13 games ... Was in on 896 plays, 852 on offense and 44 on special teams ... Had 39 knockdown blocks ... Became the first true freshman to start the season opener at left tackle under Frank Beamer and was in on 60 offensive snaps against Alabama ... Logged 58 offensive snaps and the start at left tackle against Western Carolina ... Was in on all 77 snaps at East Carolina ... Didn't miss an offensive snap, logging 89 at left tackle against Marshall ... Didn't miss a snap, in on all 55 plays at left tackle at Georgia Tech ... Was in on 64 plays between offense and special teams in the win over North Carolina ... Didn't miss a snap at left tackle, while also contributing on special teams against Pittsburgh ... Made the start and was in on 87 offensive snaps against Duke ... Was in on 72 snaps at left tackle at Boston College ... Logged 79 snaps on offense while also contributing on special teams in the win at Miami ... Didn't miss a snap on offense, in on all 70 plays against Maryland ... Was in on 75 snaps at left tackle at Virginia ... Played all 77 offensive snaps in the Sun Bowl.

### 2012

Enrolled at Virginia Tech in January, 2013 after spending a semester at Fork Union Military ... Went through off-season workouts with the team ... Worked at the left tackle position during spring drills ... Earned the Paul Torgersen Award as the top offensive newcomer of spring practice.

### FORK UNION

Spent one semester playing for Coach John Shuman at Fork Union Military ... Rated as the No. 14 prep player in the country by Rivals ... Ranked the No. 27 prep player in the country, the No. 3 prep offensive tackle and the No. 19 prep player in Virginia by 247Sports.

### HIGH SCHOOL

A Shrine Bowl of the Carolinas selection his senior year of high school ... Was listed as the No. 19 player in South Carolina by Rivals ... Was rated the No. 69 offensive tackle in the country by Scout ... Was ranked as the No. 96 offensive tackle in the country and the No. 24 player in his state by 247Sports ... Was rated as the No. 92 offensive tackle in the country, the No. 372 player in his region and the No. 28 player in the state by ESPN Recruiting Nation.

### PERSONAL

SEASON GP GS

Jonathan Lamont McLaughlin, Jr. ... Born Oct. 27, 1993 in Greensboro, N.C. ... Son of Jonathan, Sr., and Connie McLaughlin ... Has a younger brother and an older sister ... Cousin of former Hokie players Orion and Cam Martin ... Had perfect attendance for all 12 years of school ... Majoring in property management.









### 2015

Played in 13 games with seven starts ... Logged 396 plays, 359 at running back and 37 on special teams during the regular season ... Had 200 carries for 1,043 yards and seven touchdowns ... Had 12 receptions for 64 yards and a touchdown ... Had six carries for 26 yards against Ohio State ... Had six carries for 98 yards against Furman ... Started and had nine carries for 55 yards at Purdue ... Had five carries for 30 yards and one catch for eight yards at East Carolina ... Had six catches for 14 yards and one catch for six yards against Pittsburgh ... Had 11 carries for 96 yards and a touchdown and two catches for 16 yards against NC State ... Started and had 16 carries for 99 yards and three catches for 16 yards and a touchdown at Miami ... Had 29 carries for a career-high 142 yards and two touchdowns and one catch for two yards against Duke ... Had a career-high 33 carries for 105 yards at Boston College ... Started and had 24 carries for 135 and two touchdowns at Georgia Tech ... Started and had 21 carries for 80 yards against North Carolina ... Started and had 18 carries for 81 yards at Virginia ... Had 16 carries for 81 yards and two touchdowns in the Independence Bowl vs. Tulsa.

### 2014

Was redshirted ... Earned Super Iron Hokie honors in spring max testing ... Posted a 350-pound bench press, a 400-pound squat and a 36-inch vertical jump.

### HIGH SCHOOL

Played for Coach Tony Lilly at C.D. Hylton High ... A first-team 6A all-state selection by VirginiaPreps at quarterback as a senior ... The state's offensive player of the year ... A dangerous dual threat quarterback ... Completed 97 of 169 passes for 1,472 yards and 17 touchdowns while rushing for 1,537 yards and 20 scores on 166 attempts ... Totaled 3,009 yards and 37 touchdowns for his school ... An All-Met honorable mention selection by The Washington Post ... Ranked as the No. 14 player in the state of Virginia by The Roanoke Times ... Listed as the No. 30 "athlete" in the nation and the No. 16 prospect in Virginia by Rivals ... Rated as the No. 16 dual-threat quarterback in the country and the No. 18 player in his state by 247Sports ... Listed as the No. 208 player in the country and the No. 12 quarterback in the country by Scout ... Ranked as the No. 44 "athlete" in the country, the No. 41 player in his region and the No. 13 player in the state by ESPN Recruiting Nation.

### **PERSONAL**

Travon Delonté McMillian ... Born Feb. 5, 1996, in Woodbridge, Va. ... Son of Yolanda McMillian-Vaughan and Howard Vaughan ... Has three younger sisters and an older brother ... His older brother, Charles, played at Shenandoah University last year ... Majoring in finance.

<b>SEASON</b> 2015	<b>GP</b> 13	<b>GS</b> 7	<b>ATT</b> 200	<b>YDS</b> 1043	RUSHING AVG 5.2	LONG 63	<b>TD</b> 7	
<b>SEASON</b> 2015	<b>GP</b> 13	<b>GS</b> 7	<b>NO</b> 12	<b>YDS</b> 64	RECEIVING AVG 5.3	<b>LONG</b> 19	<b>TD</b> 1	



### 2016 FOOTBALL MEDIA GI



### 2015

Played in 12 games, making one start ... Logged 193 plays, including 138 as defensive tackle and 55 on special teams during the regular season ... Registered 12 tackles with 2.5 tackles for loss and a forced fumble ... Made two tackles versus Ohio State and Furman ... Appeared in the games at Purdue and East Carolina ... Blocked a kick versus Pittsburgh ... Took the field against NC State ... Had two tackles with 0.5f tackles for loss at Miami ... Tallied one tackle against Duke ... Appeared in the game at Georgia Tech ... Collected two tackles with 1.0 tackles for loss and a forced fumble against North Carolina ... Had first collegiate start at Virginia ... Made three tackles with a sack and 1.0 tackles for loss in the Independence Bowl against Tulsa.

### 2014

Was redshirted ... Posted a 355-pound bench press and a 400-pound squat in spring max testing ... Earned the Dr. Richard Bullock Award for the most improvement in spring practice.

### 2013

Enrolled in January, 2014 after graduating from high school early ... Went through spring practice with the Hokies ... Started at defensive end, but was moved inside to tackle early on.

### HIGH SCHOOL

Lettered four times at Massaponax High for Coach Eric Ludden ... Missed most of his senior season with a broken foot ... Was invited to the Offense-Defense All-American Bowl, but couldn't play due to injury ... Was ranked as the No. 29 player in the state of Virginia by The Roanoke Times ... Listed as the No. 27 strongside defensive end in the nation and the No. 19 prospect in Virginia by Rivals ... Ranked as the No. 14 strongside defensive end in the country and the No. 10 player in his state by 247Sports ... Listed as the No. 86 defensive end in the country by Scout ... Ranked as the No. 33 defensive end in the country, the No. 44 player in his region and the No. 13 player in the state by ESPN Recruiting Nation ... The district's defensive player of the year as a junior ... Named first-team all-area by The Fredericksburg Free Lance-Star and first-team all-state ... Threw the shot put and discus on the track team, advancing to regionals both years ... Played two years of ultimate frisbee as a forward, helping the team win the district title his sophomore year.

### PERSONAL

Vincent Jules Mihota ... Born July 18, 1996 in Carmichaels, Pa. ... Son of John and Valerie Mihota ... His older brother, Anthony, was a starting center for Virginia's football team ... Has a younger brother, Louis ... Father was a Division III All-American at IUP and brother was an All-ACC selection ... Majoring in electrical engineering.

					TACKLES		SACKS	PA	SS DE	FENS	iΕ	FUMBL	ES	BLOCKED
SEASON	GP	GS	SOLO	AST	TOTAL	TFL-YDS	NO-YDS	INT	BU	PD	QBH	RCV	FF	KICK
2014	0	0	0	0	0	0.0-0	0.0-0	0	0	0	0	0	0	0
2015	12	1	4	8	12	2.5-9	1.0-5	0	0	0	0	0	1	1
Career	12	1	4	8	12	2.5-9	1.0-5	0	0	0	0	0	1	1



### 2015

Appeared in eight games, tallying one tackle ... Logged 62 plays on special teams ... Made one tackle versus Ohio State ... Saw the field against Ohio State, Furman, Miami, Boston College, Georgia Tech, North Carolina, Virginia and in the Independence Bowl against Tulsa.

### 2014

Was redshirted ... Posted a 315-pound bench press, a 465-pound squat and a 33-inch vertical jump in spring max testing.

### HIGH SCHOOL

Played for Coach Greg Lily at Benedictine ... A first-team all-state linebacker by the VISAA ... A second-team All-Metro selection by The Richmond Times-Dispatch as a linebacker following his senior season ... Had 54 total tackles, including 11 for loss and a sack, forced two fumbles and recovered a fumble ... Had 28 catches for 570 yards and five TDs ... As a junior, had 31 catches for 571 yards ... Before reclassifying at Benedictine, attended Patrick Henry for three years ... During his final year at Patrick Henry, had 21 catches for 203 yards and 11 total touchdowns ... Also played basketball ... Is one of three males in Patrick Henry history to score 1,000 points or more ... Ranked as the No. 13 player in the state of Virginia by The Roanoke Times ... Listed as the No. 20 "athlete" in the nation and the No. 10 prospect in Virginia by Rivals ... Ranked as the No. 29 athlete in the country and the No. 12 player in his state by 247Sports ... Listed as the No. 100 overall player in the country and the No. 7 outside linebacker by Scout ... Ranked as the No. 100 athlete in the country, the No. 138 player in his region and the No. 36 player in the state by ESPN Recruiting Nation ... Also played basketball.

### PERSONAL

Raymon Leroy Minor ... Born Sept. 17, 1994 in Richmond, Va. ... Son of Kimberly Lee and Sonny Minor ... Has a younger brother, Isaiah ... Majoring in communication studies.

PASS DEFENSE FUMBLES BLOCKED SOLO AST TOTAL SEASON GP GS TFL-YDS NO-YDS INT BU PD QBH 2015 8 0 0 1 0 0.0-0 0.0-0





### 2015

Played in one game ... Made collegiate debut against Furman ... Played three snaps on offense.

### 2014

Was redshirted ... Posted a 320-pound bench press and a 485-pound squat in spring max testing.

### HIGH SCHOOL

Played for Coach Chris Partridge at Paramus Catholic High ... An Offense-Defense All-America Game selection ... A 2013 All-New Jersey first-team selection ... Helped team roll up 4,258 yards of total offense en route to a second straight Non-Public, Group 4 state title ... A three-year starter ... Ranked as the No. 35 offensive guard in the country and the No. 17 player in his state by 247Sports ... Rated as the No. 34 player in the state of New Jersey by Rivals ... Ranked as the No. 52 offensive guard in the country, the No. 139 player in his region and the No. 28 player in the state by ESPN Recruiting Nation.

### PERSONAL

William Ray Mitchell ... Born April 11, 1996, in Teaneck, N.J. ... Son of Russell and Diane Mitchell ... His dad played football at Ole Miss in the early 1980s ... Has a younger brother ... Majoring in business.

**SEASON GP GS** 2015 1 0



VIRGINIA TECH HOKIES

### 2015

Spent the season redshirting.

### 2014

Joined the program in January ... Went through winter workouts and spring practice with the team ... Posted a 275-pound bench press and a 370-pound squat in spring max testing.

### HIGH SCHOOL

Played for Coach Reggie Lucas and Wake Forest High.

### **PERSONAL**

Chaska Walton Moon  $\dots$  Born May 12, 1997 in Baltimore, Md.  $\dots$  Son of Scott and Vicky Moon  $\dots$  Majoring in engineering.



### 2016 FOOTBALL MEDIA GI



### 2015

Played in 12 games ... Logged 62 plays during the regular season on special teams ... Made one tackle against Ohio State ... Played on special teams against Ohio State, Furman, East Carolina, Pittsburgh, N.C. State, Miami, Duke, Boston College, Georgia Tech, North Carolina, Virginia and in the Independence Bowl against Tulsa.

### 2014

Played in all 13 games ... Logged 121 special teams plays ... Had two tackles on the season ... Was in on seven special teams plays in the opener against William & Mary ... Saw action on special teams at Ohio State and against East Carolina ... Logged 10 plays on special teams against Georgia Tech ... Was in on 12 special teams plays against Western Michigan ... Saw action on 14 special teams plays at North Carolina ... Was in on 11 special teams plays at Pitt ... Saw action on eight special teams plays against Miami ... Made a tackle while in on special teams against Boston College ... Saw action on 12 special teams plays at Duke ... Was in on nine plays on special teams at Wake Forest ... Saw action on eight special teams plays against Virginia ... Saw action on 12 plays in the bowl game ... Posted a 325-pound bench press and a 445-pound squat in spring max testing.

### 2013

Was redshirted ... Worked on the scout team as a linebacker ... Posted a 300-pound bench press and a 34.5-inch vertical jump in fall scout team max testing.

### HIGH SCHOOL

Played at Northeastern High for Coach Antonio Moore ... Ranked as the No. 88 outside linebacker in the country and the No. 34 player in his state by 247Sports ... Listed as the No. 88 outside linebacker in the country by Scout ... Ranked as the No. 68 outside linebacker in the country, the No. 309 player in his region and the No. 30 player in the state by ESPN Recruiting Nation ... A two-time, first-team all-area selection by The Daily Advance ... Had 135 tackles, including 12 for loss, as a senior ... Recorded 107 tackles, including eight for a loss, and three sacks his junior season.

### PERSONAL

Jamieon Alexander Moss ... Born Jan. 13, 1995 in Ruston, La. ... Son of Ernest Winston and Aline Moss ... Has three younger sisters ... Majoring in creative writing.

					TACKLES		SACKS							
SEASON	GP	GS	SOLO	AST	TOTAL	TFL-YDS	NO-YDS	INT	BU	PD	QBH	RCV	FF	KICK
2014	13	0	0	2	2	0.0-0	0.0-0	0	0	0	0	0	0	0
2015	12	0	0	1	1	0.0-0	0.0-0	0	0	0	0	0	0	0
Career	25	0	0	3	3	0.0-0	0.0-0	0	0	0	0	0	0	0



### 2015

Played in 10 games with six starts ... Took over as starting quarterback after the Ohio State game for the injured Michael Brewer ... Went 92-of-164 passing for 1,155 yards and 11 touchdowns ... Rused 88 times for 224 yards and three touchdowns ... Went 4-of-9 passing for 36 yards and a touchdown and ran seven times for 17 yards against Ohio State ... Started and went 16-of-24 for 233 yards and two touchdowns and ran four times for 38 yards and a touchdown against Furman ... Started and went 15-of-24 for 220 yards and two touchdowns and ran 15 times for 24 yards and a touchdown at Purdue ... Started and went 20-of-35 for 281 yards and a touchdown and ran 19 times for 85 yards and a touchdown at East Carolina ... Started and went 9-of-20 passing for 91 yards and a touchdown against Pittsburgh ... Started and went 14-of-28 for 158 yards and three touchdowns and ran nine times for 44 yards against NC State ... Started and went 14-of-23 for 136 yards and a touchdown and ran 11 times for 26 yards at Miami ... Ran two times for eight yards against Duke ... Had three carries at Boston College ... Had one carry at Georgia Tech.

### 2014

Played in four games ... Logged 23 plays at quarterback ... Saw the first action of his collegiate career at Duke and was in on six plays at quarterback, running the ball three times for 36 yards ... Threw a 17-yard pass on his only attempt, and ran the ball twice for 9 yards at Wake Forest ... Ran the ball eight times for 28 yards against Virginia before leaving the game with a foot injury ... Was in for two plays against Cincinnati in the Military Bowl ... Carried the ball once ... Posted a 32-inch vertical jump in spring max testing.

### 2013

Dressed for all 13 games as a back-up quarterback, but didn't see any game action ... Moved to the top of the depth chart midway through spring practice.

### 2012

Worked at quarterback while taking a redshirt year ... Recorded a 265-pound bench press, a 320-pound front squat and a 225-pound push jerk in fall scout team testing ... Suffered a torn meniscus in his left knee during the early stages of spring practice ... Did not participate in any scrimmages or the spring game.

### HIGH SCHOOL

A member of the PrepStar All-Atlantic Region squad for Coach Tim Cromer at Christiansburg High ... A first-team Group AA all-state selection at defensive back by VirginiaPreps and a first-team utility selection by the Virginia High School Coaches Association ... A first-team All-Timesland selection by The Roanoke Times as a senior as a utility player ... Passed for 951 yards and 12 touchdowns his final year ... Ran for 646 yards and 13 scores with four alone coming in the Region IV Division 4 final ... Blocked a punt in state semifinal win at Broadway ... Had 17 tackles and forced a fumble in state final vs. Briar Woods ... Completed 50 of

**76** 

VIRGINIA TECH HOKIES ///

93 passes for 982 yards and eight touchdowns as a junior ... Rushed for eight touchdowns as well his junior season ... Led Christiansburg to the Group AA Division 4 championship game appearance as a senior ... Also led the Blue Demons to the state semifinals as a junior ... Rated the No. 16 prospect in Virginia by The Roanoke Times ... Ranked as the No. 16 player in the state of Virginia by SuperPrep ... Ranked as the No. 50 "athlete" in the country and the No. 22 player in his state by 247Sports ... Listed as the No. 20 prospect in Virginia by Rivals ... Listed as the No. 80 quarterback in the country by Scout ... Ranked as the No. 105 "athlete" in the country, the No. 141 player in his region and the No. 26 player in the state by ESPN Recruiting Nation.

# PERSONAL

Brenden Curtis Motley ... Born June 17, 1994 in Radford, Va. ... Son of Andre and Brenda Motley ... Has an older sister, Daniella, who played basketball at Wofford ... The nephew of former Tech wide receiver Donald Wayne Snell ... Majoring in property management.

						PASSIN					l	RU	SHING		
SEASON	GP	GS	EFFIC.	COMP	ATT	PCT.	YDS	TD	LONG	INT	ATT	YDS	AVG	LONG	TD
2012	0	0	0.00	0	0	0.0	0	0		0	0	0	0.0		0
2013	1	0	0.00	0	0	0.0	0	0	0	0	0	0	0.0	0	0
2014	4	0	80.93	1	3	33.3	17	0	17	0	14	72	5.1	24	0
2015	10	6	128.85	92	164	56.1	1155	11	61	7	88	224	2.5	22	3
Career	15	6	127.99	93	167	55.7	1172	11	61	7	102	296	2.9	24	3

### VIRGINIA TECH FOOTBALL CONFERENCE AFFILIATIONS

- 1892-97: Independent
- 1898: Southern Intercollegiate Athletic Association
- 1899-1906: Independent
- 1907-21: South Atlantic Intercollegiate Athletic Association 1909, 1916, 1918 champions
- 1922-64: Southern Conference 1963 champions
- 1965-90: Independent
- 1991-2003: Big East 1995 champions, 1996 co-champions, 1999 champions
- 2004-present: ACC 2004, 2007, 2008, 2010 champions



### JUST VIRGINIA TECH, PLEASE

While the full name of the school is Virginia Polytechnic Institute and State University, the school is commonly referred to as "Virginia Tech."

Founded in 1872, as Virginia Agricultural and Mechanical College, the university changed its named to Virginia Polytechnic Institute in

Fans of the athletic department, as well as media covering the Hokies, shortened the name to VPI, but it eventually became Virginia Tech.

The "State University" was added in 1970 to bring the official title to what it is today.

Those covering Hokie athletics are asked to refer to the university as simply "Virginia Tech."

Virginia Tech University, VPI and SU, VPI&SU, VT or VA Tech are not recognized names and should not be used.

### OLD HOKIE

Following is the "Old Hokie" yell in its original form: Hoki, Hoki, Hoki Hy! Tech! Tech! V.P.I.! Sola-Rex Sola-Rah Polytech-Vir-gin-i-a!! Rae, Ri, V.P.I.



### 6 FOOTBALL MEDIA



### 2015

Started and played in 11 games ... Was in on 702 plays, logging 656 as linebacker and 46 on special teams during the regular season ... Recorded 73 tackles with 11.5 tackles for loss and 4.0 sacks ... Recovered two fumbles, forcing three ... Made four tackles against No. 1 Ohio State ... Had four tackles and an 18-yard interception returned for a touchdown versus Furman ... Did not play at Purdue or East Carolina due to a knee injury ... Tallied seven tackles with 1.0 sack, forcing two fumbles against Pittsburgh ... Collected two tackles with a half tackle for loss and half sack versus NC State ... Logged 10 tackles with 1.0 tackles for loss and two pass breakups and passes defended each at Miami ... Notched five tackles with one quarterback hurry versus No. 23 Duke ... Posted seven tackles, including 2.0 tackles for loss and 1.0 sack, and recovered a fumble for 34 yards at Boston College ... Had a season-high of 12 tackles, tying a career high 2.5 tackles for loss at Georgia Tech ... Tallied eight tackles and 2.0 tackles for loss versus No. 12 North Carolina ... Collected seven tackles with 1.0 tackles for loss at Virginia ... Had seven tackles, 1.5 tackles for loss, a sack, a pass breakup and a pass defended in the Independence Bowl vs. Tulsa.

### 2014

Played in 12 games, making three starts ... Logged 418 plays, 325 at linebacker and 93 on special teams ... Tallied 54 tackles on the season, including four sacks and two sacks ... Also had a fumble recovery ... Was in on six defensive plays, assisting on one tackle, in the season opener against William & Mary ... Saw action on special teams against East Carolina and Georgia Tech ... Recovered a fumble on the opening kickoff of the Western Michigan game and returned it for a touchdown, also adding a tackle and a hurry in the game ... Made a tackle while in on special teams at North Carolina ... Had three tackles while seeing action at linebacker and on special teams against Pitt ... Made his first start against Miami and finished the game with 11 tackles ... Led the Hokies with 14 tackles against Boston College ... Made ten tackles in the win at Duke ... Had 10 tackles, including two sacks, at Wake Forest ... Made two tackles while in on special teams against Virginia ... Had a tackle in the bowl game.

Was redshirted ... Worked on the scout team as a linebacker ... Posted a 365-pound bench press, a 380-pound front squat and a 32.5-inch vertical jump in fall scout team max testing ... Suffered a fractured right scapula late in spring practice that required surgery.

### HIGH SCHOOL

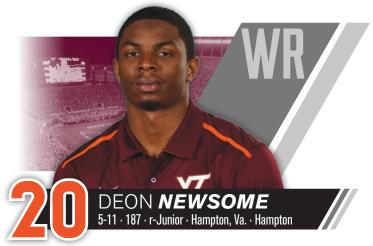
Played for Coach Robert Jackson at Salem High ... Listed as the No. 20 inside linebacker in the country and the No. 13 prospect in Virginia by Rivals ... Rated the No. 24 prospect in Virginia by The Roanoke Times ... Ranked as the No. 23 player in Virginia in SuperPrep's preseason issue ... Ranked as the No. 94 outside linebacker in the country and the No. 36 player in his state by 247Sports ... Listed as the No. 24 middle linebacker in the country by Scout ... Ranked as the No. 24 outside linebacker in the country, the No. 48 player in his region and the No. 15 player in the state by ESPN Recruiting Nation ... Selected to play in the Chesapeake Bowl ... A second-team Group AAA all-state selection by Virginia Preps ... A first-team All-Tidewater selection by The Virginian Pilot as a senior after posting 115 tackles, including 21 tackles for loss and eight sacks ... Also had three interceptions and five

forced fumbles ... A first-team All-Eastern Region selection at linebacker ... A firstteam All-Beach District selection at linebacker ... First-team All-757 ... A two-time All-Tidewater selection ... Had 97 tackles and three interceptions his junior year ... Also played basketball and threw the shot put and discus for the track team.

### PERSONAL

Andrew Warren Motuapuaka ... Born June 29, 1995 in Auckland, New Zealand ... Son of Siaosi and Manu Motuapuaka, who are from Tonga and went to school in New Zealand ... Has a younger brother and younger sister ... Family migrated to the U.S. and his father joined the U.S. Army ... Enrolled in university studies.

					TACKLES									BLOCKED
SEASON	GP	GS	SOLO	AST	TOTAL	TFL-YDS	NO-YDS	INT	BU	PD	QBH	RCV	FF	KICK
2014	12	4	27	27	54	4.0-11	2.0-8	0	0	0	1	1	0	0
2015	11	11	41	32	73	11.5-49	4.0-39	1	3	4	4	2	3	0
Career	23	15	68	59	127	15.5-60	6.0-47	1	3	4	5	3	3	0



### 2015

Played in six games ... Logged 31 plays, seven on offense and 24 on special teams ... Recorded a tackle against NC State ... Appeared in games against Ohio State, Furman, Purdue, East Carolina, N.C. State and Miami.

### 2014

Played in 12 games ... Logged 229 plays, 81 on offense and 148 on special teams ... Carried the ball 19 times on the season for 93 yards ... Also had seven receptions for 19 yards ... Saw action on offense and special teams in the opener against William & Mary ... Ran the ball four times for 38 yards and returned two kickoffs for 43 yards at Ohio State ... Caught three passes for 13 yards against East Carolina ... Saw action at receiver and on special teams against Georgia Tech and Western Michigan ... Ran the ball twice and caught two passes for 20 total yards, also recovered a fumble at North Carolina ... Contributed on special teams and on offense, running the ball once for 5 yards and returning a kickoff for 9 yards, at Pitt ... Saw action at receiver and returned a kickoff 58 yards against Miami ... Was in at receiver and on special teams against Boston College ... Ran the ball twice for 13 yards at Duke ... Had 10 yards on five rushes at Wake Forest ... Ran the ball once for 8 yards and was also in on ten special teams plays in the win over Virginia ... Was suspended for the Military Bowl against Cincinnati.

### 2013

Was redshirted ... Worked with the scout team as a wide receiver ... Posted a 300-pound bench press, a 365-pound front squat and a 37.5inch vertical jump in fall max testing to earn Iron Hokie honors.

### HIGH SCHOOL

Played for longtime coach Mike Smith at Hampton High ... Listed as the No. 28 prospect in Virginia by Rivals ... Ranked as the No. 509 overall player in the country by PrepStar ... Rated the No. 29 prospect in Virginia by The Roanoke Times ... Ranked as the No. 24 player in Virginia in SuperPrep's preseason issue ... Ranked as the No. 50 cornerback in the country and the No. 25 player in his state by 247Sports ... Listed as the No. 114 wide receiver in the country by Scout ... Ranked as the No. 120 "athlete" in the country, the No. 130 player in his region and the No. 32 player in the state by ESPN Recruiting Nation ... A







### VIRGINIA TECH HOKIES ///

first-team All-Eastern Region selection at defensive back and second-team at quarterback ... A first-team All-Peninsula District selection at both quarterback and defensive back ... Named to the Daily Press All-Star Squad as a first-team quarterback after accounting for 2,168 yards (1,141 rushing, 1,027 passing) and 29 touchdowns ... First-team All-757 ... Caught 15 passes for 462 yards and three touchdowns as a receiver his junior year ... Also played running back and carried the ball 40 times for 287 yards and two touchdowns his junior season.

### PERSONAL

Deon Javelle Newsome ... Born Feb. 5, 1995 in Newport News, Va. ... Son of Myron Newsome and Aisha Rogers  $\dots$  Father played football at Tech  $\dots$ Has two younger brothers and also has two stepsisters and a stepbrother ... Cousin of former Hokie player Tyrel Wilson ... Majoring in residential environments and design.

				R	RECEIVING		
SEASON	GP	GS	NO	YDS	AVG	LONG	TD
2014	12	0	7	19	2.7	9	0
2015	6	0	0	0	0.0	0	0
Career	18	0	7	19	2.7	9	0
				1	RUSHING		
SEASON	GP	GS	ATT	YDS	RUSHING AVG	LONG	TD
SEASON 2014	<b>GP</b> 12	<b>GS</b> 0	<b>ATT</b> 19			LONG 24	<b>TD</b> O
				YDS	AVG		



### 2015

Appeared in 12 games ... Logged 301 plays during the regular season on the offensive line ... Played 51 snaps against Ohio State ... In on 51 plays against Furman ... Logged 25 at Purdue ... Played 10 snaps at East Carolina ... In on five plays against Pittsburgh ... Logged 18 snaps against N.C. State ... In on 38 snaps at Miami ... In on 21 snaps against Duke ... In on 33 snaps on Boston College ... In on 30 snaps at Georgia Tech .. Logged 11 snaps at North Carolina ... Played eight snaps at Virginia.

### 2014

Enrolled in January after a semester at Fork Union ... Went through winter testing and spring practice ... Started spring practice as a defensive end, but made the move to offensive tackle ... Posted a 350-pound bench press, a 550-pound squat and a 36-inch vertical jump in spring max testing.

### FORK UNION

Signed with Virginia Tech in 2014, but spent a semester at Fork Union ... Enrolled at Tech in January ... Rated the No. 2 Top Prep School Recruit in the country by the 247Sports Composite Rankings, along with the No. 1 defensive tackle and the top prep player in Virginia ... Ranked as the No. 29 player in the state of Virginia by The Roanoke Times.

### HIGH SCHOOL

A top-flight shot put competitor at Columbia High ... Played football for Columbia, starring on both sides of the ball ... Earned all-area honors from

Worrall Media at Columbia ... Ran a 4.88 40-yard dash at the Nike Combine in high school ... Played in the Phil Simms North-South All-Star Game ... Named first-team all-state for Group 4 in the shot put ... A state champion for the Group 4 level in the shot put.

### PERSONAL

Yosuah H. Nijman ... Born Jan. 2, 1996 in Orange, N.J. .. Son of Hesdy and Astra Nijman ... Has an older sister and a younger sister ... His parents are originally from Suriname, a country in South America ... Enrolled in university studies.



### 6 FOOTBALL MEDIA



### 2015

Played in 12 games ... Played 102 snaps with 58 on special teams and 44 on offense ... In on three offensive snaps against Ohio State ... Played 23 snaps against Furman ... Played 11 snaps at Purdue ... In on a snap at Miami ... Logged five snaps at Georgia Tech ... Played one snap against North Carolina ... Also appeared on special teams against East Carolina, Pittsburgh, N.C. State, Boston College, Virginia and in the Independence Bowl against Tulsa.

### 2014

Played in six games ... Logged 13 plays on offense and 10 on special teams ... Was in on seven offensive snaps against William & Mary ... Saw action on four plays on offense against Western Michigan ... Was in on three snaps on offense at North Carolina ... Was in on special teams at Duke ... Was in briefly at the end of the Military Bowl game ... Posted a 340-pound bench press and a 475-pound squat in spring max testing.

### 2013

Dressed for several games early on, but ended up redshirting while working with the scout team on the offensive line ... Bench pressed 320 pounds and posted a 315-pound power clean in fall scout team max testing.

### 2012

Did not sign an NLI as he graduated from high school early and enrolled at Virginia Tech in January, 2013 ... Went through off-season workouts with the team ... Got a look at both tackle spots during the spring.

### HIGH SCHOOL

Named to the Daily Press All-Star Squad as a first-team offensive lineman ... A first-team All-Bay Rivers District selection ... Second-team All-757 ... Ranked as the No. 548 overall player in the country by PrepStar ... Rated the No. 28 prospect in Virginia by The Roanoke Times ... Ranked as the No. 29 player in the state of Virginia in SuperPrep's preseason issue ... Ranked as the No. 46 offensive tackle in the country and the No. 27 player in his state by 247Sports ... Listed as the No. 48 offensive tackle in the country by Scout ... Ranked as the No. 116 offensive tackle in the country, the No. 168 player in his region and the No. 38 player in the state by ESPN Recruiting Nation ... Caught seven passes for 265 yards as a tight end his junior season.

### PERSONAL

Jeffrey Parker Osterloh ... Born Sept. 1, 1994 in St. Louis, Mo. ... Son of Jeff and Betsy Osterloh ... Has a younger brother ... Majoring in environmental science.

SEASON GP GS 2013 0 0 2014 5 0 2015 12 Ω Career 17 0



### 2015

Did not see playing time.

### 2014

Was redshirted ... Posted a 300-pound squat and a 32.5-inch vertical jump in scout max testing.

### HIGH SCHOOL

Played for Coach David Bedwell at L.C. Bird High ... Helped lead his team to a state title as a senior ... Caught 22 passes for 331 yards and four touchdowns his final season ... Ranked as the No. 35 player in the state of Virginia by The Roanoke Times ... Ranked as the No. 110 safety in the country and the No. 40 player in his state by 247Sports ... Ranked as the No. 147 "athlete" in the country, the No. 205 player in his region and the No. 40 player in the state by ESPN Recruiting Nation.

### PERSONAL

Shawn Ryan Payne ... Born June 17, 1996, in Killeen, Texas (Fort Hood) ... Son of Christy Brown, who used to serve in the military ... Has a younger brother and sister ... Enrolled in university studies.



### 2015

Played in all 13 games ... Recorded five tackles ... Logged 195 snaps, 161 on special teams and 34 on offense during the regular season ... Made two tackles at East Carolina ... Made a tackle against N.C. State ... Had one tackle at Georgia Tech ... Had one tackle at Virginia.

### 2014

Joined the program in January after spending a semester at Fork Union ... Went through winter workouts and spring practice ... Posted a 375-pound bench press and a 32-inch vertical jump in spring max testing ... Earned the Frank O. Moseley Award for the most hustle in spring practice.

### HIGH SCHOOL

A record setter for Coach Mark Dixon at Galax High ... Ran for 3,078 yards and 44 touchdowns as a senior in 2013 ... Set a VHSL record with 502 rushing yards on 22 carries in a 54-7 victory over Graham ... Named the Timesland Offensive Player of the Year by The Roanoke Times.

### **PERSONAL**

Steven Tyrone Peoples ... Born July 5, 1995 in Galax, Va. ... Son of Tioronda Ravenell and Danny Peoples ... Majoring in human development.

SEASON	GP	GS	SOLO	AST	TACKLES Total	TFL-YDS	SACKS NO-YDS							
2015	13	0	2	3	5	0.0-0	0.0-0	0	0	0	0	0	0	0



### 2015

Played in one game ... Logged four snaps on the offensive line against Furman.

### 2014

Redshirted ... Dressed for several game early on, but sustained an injury in practice the week of the Georgia Tech game ... Underwent season-ending surgery on his left shoulder ... Posted a 485-pound squat in spring max testing.

### HIGH SCHOOL

Played for Coach Bill Inselmann at Patrick Henry High ... A first-team Associated Press Division VI All-Ohio team selection at defensive tackle as a senior ... The Co-Defensive Player of the Year in the state his senior season ... A first-team Division V all-Ohio selection as an offensive lineman as a junior ... Listed as the No. 60 prospect in Ohio by Rivals ... Ranked as the No. 38 offensive guard in the country and the No. 32 player in his state by 247Sports ... Listed as the No. 84 offensive guard in the country by Scout ... Ranked as the No. 25 offensive guard in the country, the No. 58 player in his region and the No. 17 player in the state by ESPN Recruiting Nation.

### PERSONAL

Born Feb. 19, 1996, in Hamilton, Ohio ... Son of Gregg and Fawn Pettit ... Has an older brother and has an older sister ... Majoring in consumer studies.

SEASON	GP	GS
2014	0	0
2015	1	0
Career	1	0



### 2015

Played in two games ... In on 11 snaps, five on special teams and six on offense ... In one four snaps against Furman ... Played two snaps at Purdue.

### 2014

Was in on five offensive snaps against William & Mary ... Suffered a shoulder injury in practice prior to the North Carolina game ... Had surgery on his shoulder ... Was granted a medical hardship waiver ... Posted a 365-pound bench press and a 530-pound squat in spring max testing.

### 2013

Signed with the Hokies in 2013, but deferred his enrollment ... Enrolled at Tech in January, 2014 and went through spring practices.

### HIGH SCHOOL

Played at Liberty Christian Academy for Coach Frank Rocco ... A member of the ESPN300, ranked 254th ... Played in the Semper Fidelis All-American Bowl ... Selected to play in the Chesapeake Bowl ... A first-team all-state selection by Virginia Preps ... Led his team to two state titles ... Recruited by Cornell Brown.

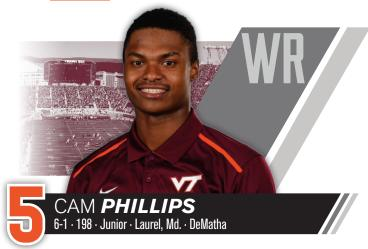
### PERSONAL

Braxton Pfaff  $\dots$  Born Sept. 22, 1994 in Lynchburg, Va.  $\dots$  Son of Darren and Fran Pfaff  $\dots$  Has three younger brothers and a younger sister  $\dots$  Majoring in human development.





### 2016 FOOTBALL MEDIA GU



Played in all 13 games with 10 starts ... Logged 783 plays, 766 at wide receiver and 17 on special teams during the regular season ... Had 49 catches for 582 yards and two touchdowns ... Had one carry for 24 yards ... Had two catches for four yards against Ohio State ... Had five catches for 86 yards against Furman ... Had three catches for 26 yards at Purdue ... Had three catches for 78 yards at East Carolina ... Had three catches for 20 yards and a touchdown against Pittsburgh ... Had five catches for 60 yards against NC State ... Had four catches for 26 yards at Miami ... Had three catches for 23 yards against Duke ... Had six catches for 87 yards and a touchdown at Boston College ... Had six catches for 95 yards at Georgia Tech ... Had three catches for 31 yards against North Carolina ... Had three catches for 13 yards at Virginia ... Had three catches for 33 yards in the Independence Bowl against Tulsa.

### 2014

Played in all 13 games, making nine starts ... Was in on 717 plays, 681 at receiver and 36 on special teams ... Finished the season with 40 receptions for 498 yards and three touchdowns ... Caught two passes for 34 yards in the season opener against William & Mary ... Was the lone starting receiver at Ohio State ... Led the Hokies with 89 yards on seven catches and scored the first touchdown of his career against East Carolina ... Caught six passes for 79 yards against Georgia Tech ... Saw action at receiver and on special teams against Western Michigan ... Caught three passes for 47 yards, also adding a 29-yard rush at North Carolina ... Had seven receptions for 59 yards and a touchdown at Pitt ... Caught three passes for 22 yards against Miami ... Brought in three passes for 43 yards against Boston College ... Caught a 19-yard pass and ran the ball three time for 33 yards at Duke ... Had three receptions for 33 yards at Wake Forest ... Caught five passes for 73 yards, including a 36-yard touchdown reception in the third quarter against Virginia.

### 2013

Was redshirted ... Worked with the scout team as a wide receiver ... Posted a 300-pound bench press, a 365-pound front squat and a 37.5inch vertical jump in fall max testing to earn Iron Hokie honors.

### HIGH SCHOOL

Played football for Coach Elijah Brooks at DeMatha High ... An Offense-Defense All-America Game selection ... A first-team all-state selection who was named the state's offensive player of the year by the media ... A Maryland Consensus All-State selection ... Named the Prince George Gazette's Player of the Year ... An All-Met first-team selection by The Washington Post ... Caught 68 passes for 1,233 yards and 15 touchdowns as a senior and 34 passes for 632 yards and eight touchdowns as a junior ... Listed as the No. 43 wide receiver in the nation and the No. 7 prospect in Maryland by Rivals ... Ranked as the No. 48 wide receiver in the country and the No. 6 player in his state by 247Sports ... Also competed in the high jump in track.

### PERSONAL

Cameron Darnell Phillips ... Born on Dec. 16, 1995, in Charlotte, N.C. ... Son of Raymond Phillips and Toeleesar Nicholson ... Has two older sisters, a younger sister, and an older brother ... Enrolled in university studies.

					RECEIVING		
SEASON	GP	GS	NO	YDS	AVG	LONG	TD
2014	13	9	40	498	12.5	36	3
2015	13	10	49	582	11.9	60	2
Career	26	19	89	1080	12.1	60	5
			•				
					RUSHING		
SEASON	GP	GS	ATT	YDS	RUSHING AVG	LONG	TD
SEASON 2014	<b>GP</b> 13	<b>GS</b> 9	<b>ATT</b> 5	<b>YDS</b> 65		<b>LONG</b> 29	<b>TD</b> 0
					AVG		
2014	13	9	5	65	<b>AVG</b> 13.0	29	0



### 2015

Spent the season redshirting.

### HIGH SCHOOL

Ranked as the No. 123 offensive tackle in the country and the No. 111 player in his state by 247Sports ... Listed as the No. 59 defensive tackle in the country by Scout ... Ranked as the No. 134 offensive tackle in the country by ESPN Recruiting Nation ... Committed to the Hokies on 11/5/2014 ... A firstteam all-region team for 7-A by the coaches as a senior ... A 2014 Gwinnett Daily Post All-County Football Team second-team selection.

### PERSONAL

Born Feb. 25, 1997, in Clemson, S.C. ... Son of Tony Plantin and Kiisha Gladden ... Father was a defensive tackle at Clemson (Class of 1996) ... Has two younger sisters ... Majoring in accounting and information systems.



2015

Did not see any playing time.





## VIRGINIA TECH HOKIES

### 2014

Was redshirted ... Posted a 320-pound bench press and a 365-pound squat in spring max testing.

### FORK UNION

Signed with Virginia Tech in 2013, but spent a year at Fork Union ... Ranked as the No. 4 prep athlete in the country, the No. 1 prep running back in the country and the No. 4 prep player in the state of Virginia by 247Sports.

### HIGH SCHOOL

Played for Coach Kevin Tucker at Thomas Dale High ... Selected to play in the Chesapeake Bowl ... An honorable mention All-Metro selection at running back by The Richmond Times-Dispatch ... Rushed for 1,159 yards on 170 carries and scored 10 touchdowns his senior year ... Also caught 10 passes for 190 yards and a score ... Rushed for 1,072 yards on 140 carries and scored 10 touchdowns as a junior ... Listed as the No. 55 "athlete" in the country and the No. 16 prospect in Virginia by Rivals ... Rated the No. 22 prospect in Virginia by The Roanoke Times ... Ranked as the No. 28 player in Virginia in SuperPrep's preseason issue ... Ranked as the No. 234 overall player in the country, the No. 12 "athlete" in the country and the No. 11 player in his state by 247Sports.

### **PERSONAL**

Daniel Lee Reid, Jr. ... Born Oct. 12, 1994 in Virginia Beach, Va. ... Son of Daniel and Wilma Reid ... Has two older sisters and two older brothers ... Enrolled in university studies.



### 2015

Played in 13 games, making two starts ... Totaled 294 plays, logging 252 as cornerback and 42 on special teams during the regular season... Had 30 tackles including 4.0 tackles for loss while recovering two fumbles, one quarterback hurry, one pass breakup and one pass defended ... Made collegiate debut versus Ohio State, tallying two tackles and recovering one fumble ... Appeared in the game against Furman ... Logged one tackle at Purdue ... Earned first collegiate start at East Carolina, collecting four tackles with 1.0 tackle for loss and one fumble recovery ... Posted one tackle against Pittsburgh ... Made two tackles with 2.0 tackles for loss versus NC State ... Broke up and defended one pass each with two tackles at Miami ... Set a career-high eight tackle with 1.0 tackle for loss and a quarterback hurry after starting versus No. 23 Duke ... Appeared in the games at Boston College and Georgia Tech ... Had one tackle against North Carolina ... Took the field at Virginia ... Made a career-high nine tackles in the Independence Bowl vs. Tulsa.

### 2014

Enrolled in January after graduating from high school early ... Went through winter workouts and spring practice ... Posted a 300-pound squat in spring max testing ... Earned the Paul Torgersen Award for the top newcomer in spring practice.

### HIGH SCHOOL

Led Northern Guilford to a state title as a senior ... A member of the 247Sports Top 247 ... Participated in Nike's The Opening ... A first-team selection to the 2014 NCPreps all-state team ... Named to the Carolina Gridiron Preseason All-Gridiron Team prior to his senior season ... Led Northern Guilford to the North Carolina Group 3AA state championship as a senior ... Tallied 65 tackles and an interception as a senior ... Also caught 54 passes for 1,230 yards and 13 touchdowns as a receiver his senior season ... Had 80 tackles, including 13 for a loss, and three sacks as a junior ... Caught 46 passes for 639 yards and 12 touchdowns his junior season ... Rated as the No. 39 cornerback in the country and the No. 11 player in the state of North Carolina by Rivals ... Listed as the No. 229 player nationally, the No. 29 cornerback in the country and the No. 8 player in the state of North Carolina by 247Sports ... Ranked as the No. 45 "athlete" in the country and the No. 17 player in the state by ESPN Recruiting Nation ... Listed as the No. 76 cornerback in the country and the No. 3 cornerback in North Carolina by Scout.

### PERSONAL

Jamon A. Reynolds ... Goes by "Mook" ... Born March 27, 1997 in Greensboro, N.C. ... John and Dwana Reynolds ... Has an older brother and an older sister ... Majoring in business.

					TACKLES		SACKS	P	ASS E	DEFEN	SE	FUMB	LES	BLOCKED
SEASON	GP	GS	SOLO	AST	TOTAL	TFL-YDS	NO-YDS	INT	BU	PD	QBH	RCV	FF	KICK
2015	13	2	20	10	30	4.0-17	0.0-0	0	1	1	1	2	0	0



### 2015

Did not see playing time.

### 2014

Joined the team as a walk-on for spring practice.

### HIGH SCHOOL

Lettered four times for Coach Ryan Turnage at Jamestown High ... Captain of his team ... Had 207 tackles, including 26 for loss and six sacks, with six blocked kicks and four fumble recoveries over his final two seasons ... Also had 24 catches for 254 yards and four touchdowns in that span.

### PERSONAL

Dalton Anthony Roe ... Born March 15, 1995 in Altamonte Springs, Fla. ... Son of Ralph and Lesa Roe ... Father and uncle, Rob, played football and the University of South Carolina ... Has a younger brother, Riley, and a younger sister, Bailey ... Majoring in mechanical engineering.

### 6 FOOTBALL MEDI



### 2015

Played in 13 games with five starts ... Logged 656 plays, 529 on offense and 127 on special teams during the regular season... Had 61 carries for 260 yards and two touchdowns ... Caught 16 passes for 193 yards and two touchdowns ... Caught three passes for 66 yards and a touchdown and had three carries for 23 yards against Ohio State ... Had one carry for 15 yards and caught two passes for 15 yards at Purdue ... Also completed a 13-yard pass to Brenden Motley ... Had four carries for eight yards and a touchdown and caught one pass for six yards at East Carolina ... Had two carries for two yards and one catch for two yards against Pittsburgh ... Had eight carries for 57 yards against NC State ... Had five carries for 22 yards at Miami ... Had eight carries for 28 yards and two catches for 34 yards against Duke ... Had three carries for six yards and two catches for eight yards at Boston College ... Had five carries for 10 yards at Georgia tech ... Had a career-high 12 carries for 52 yards and two catches for 36 yards against North Carolina ... Had four carries for four yards and one catch for three yards at Virginia ... Started and had six carries for 33 yards and a touchdown and two receptions for 23 yards in the Independence Bowl vs. Tulsa.

### 2014

Played in all 13 games, making six starts ... Was in on 766 plays, 577 on offense and 189 on special teams ... Ran the ball 32 times for 140 yards on the season ... Also caught 20 passes for 230 yards and a score ... Made the start at fullback and also saw action on special teams in the opener against William & Mary ... Caught five passes for 23 yards, including a 10-yard touchdown grab in the win at Ohio State ... Caught a 16-yard pass and also contributed on special teams against East Carolina ... Had two receptions for 17 yards against Georgia Tech ... Caught a 6-yard pass against Western Michigan ... Ran the ball twice for 4 yards and caught a 9-yard pass at North Carolina ... Had six rushes for 19 yards, also grabbing two passes for 13 yards at Pitt ... Had three receptions for 47 yards against Miami ... Caught four passes for 70 yards against Boston College ... Ran the ball once for 3 yards while in on 56 offensive plays at Duke ... Was in on 45 plays at fullback, running the ball twice for 4 yards at Wake Forest ... Ran the ball eight times for 39 yards, also catching a 16-yard pass while in on 61 snaps against Virginia ... Carried the ball four times for 18 yards and had a 19-yard reception against Cincinnati in the Military Bowl, but suffered a fractured left elbow ... Had surgery in January was limited in spring practice.

### 2013

Joined the team as an invited walk-on for the fall camp and won the starting fullback job ... Played in all 13 games, making two starts ... Was in on 362 plays, 257 on offense and 105 on special teams ... Caught 12 passes for 78 yards, also running the ball five times for 9 yards ... Saw action on offense as well as special teams in the season opener against Alabama ... Made the start against Western Carolina at fullback and caught one, 12yard pass ... Was in on 26 snaps at fullback at East Carolina ... Caught a 5-yard pass and ran the ball once for 3 yards against Marshall ... Had

an 8-yard reception at Georgia Tech ... Caught a 14-yard pass but saw limited action against North Carolina due to a sprained ankle ... Caught three passes for 7 yards, while also contributing on special teams against Pittsburgh ... Contributed on offense and special teams against Duke and at Boston College ... Caught a pass for 18 yards in the win at Miami ... Was in on 16 offensive plays, catching two passes for 7 yards, also contributing on special teams against Maryland ... Completed a 9-yard pass to Logan Thomas, also carrying the ball once for 3 yards, in the win at Virginia ... Caught two passes for 7 yards against UCLA in the Sun Bowl ... Earned the President's Award (player who demonstrates the most outstanding leadership during the offseason program and spring workouts) for the offense at the end of the spring session.

### HIGH SCHOOL

Lettered four times for Coach Joshua Just at Hanover High ... Played quarterback, receiver, running back, and multiple positions on defense ... Rushed for 1,178 yards and 18 touchdowns and threw for 1,006 yards and six touchdowns as a senior ... Also caught five passes for 90 yards ... Earned first-team all-state as a utility player as a senior ... A two-time first-team All-Metro selection by The Richmond Times-Dispatch ... Was also first-team all-district and all-region ... As a junior, was a first-team all-district and second-team all-region tight end ... Was a first-team alldistrict and second-team All-Met quarterback selection as a sophomore and earned second-team all-district honors as a freshman ... Also played basketball, earning three letters, and lacrosse for a year.

### PERSONAL

Samuel Edward Rogers ... Born April 12, 1995 in Mechanicsville, Va. ... Son of Todd and Becky Rogers ... Brother, Ben, was an All-American center for Hampden-Sydney ... Majoring in human nutrition, foods and exercise.

				-	RECEIVING		
SEASON	GP	GS	NO	YDS	AVG	LONG	TD
2013	13	2	12	78	6.5	18	0
2014	13	6	20	230	11.5	26	1
2015	13	5	16	193	12.1	51	2
Career	39	13	48	501	10.4	51	3
					RUSHING		
SEASON	GP	GS	ATT	YDS	RUSHING AVG	LONG	TD
<b>SEASON</b> 2013	<b>GP</b> 13	<b>GS</b> 2	ATT 5			LONG 3	<b>TD</b> 0
				YDS	AVG		
2013	13	2	5	<b>YDS</b> 9	<b>AVG</b> 1.8	3	0



### 2015

Played in two games ... Was in on eight plays on special teams ... Had collegiate debut against Furman... Had a 54-yard kickoff and 3-for-3 on extra point attempts against Furman... Missed only field goal attempt of the season from 39 yards against Furman ... Had one kickoff for 46 yards at Purdue.

### 2014

Was redshirted ... Used the year to get stronger, improving in his bench













VIRGINIA TECH HOKIES ///

press, squat and clean ... Squatted 335 pounds in spring max testing ... Kicked a 48-yard field goal in the spring game.

### HIGH SCHOOL

Played at Athens Academy ... A 2012 and 2013 Chris Sailer Kicking Top 12/Event Elite honoree ... Participated in the inaugural FCA All-Star game, making field goals from 33 and 48 yards ... Won the Atlanta Falcons Captain in the Community Award as a senior ... Seventy-eight percent of his kickoffs went for touchbacks as a senior ... Also saw time at quarterback, wide receiver, tailback and free safety ... As a senior, earned Region 8A All-Purpose Player of the Year honors for his performance ... As a junior, was 44 of 45 on extra points, 5 of 8 on field goals with a long of 46 ... A GACA all-state selection as a junior ... As a sophomore, was 13 of 13 on extra points and 7 of 9 on field goals with a long of 38 yards ... Named all-region and all-area as a sophomore and junior ... A preaseon all-state selection as a juniot and senior by The Atlanta Journal-Constitution and Georgia High School Football Daily ... Ranked as the No. 14 kicker in the country and the No. 179 player in Georgia by 247Sports ... Ranked as the No. 53 kicker in the country, the No. 629 player in his region and the No. 130 player in the state by ESPN Recruiting Nation ... Rated as a 5-star recruit and ranked No. 13 nationally by Chris Sailer Kicking.

### **PERSONAL**

Michael Pablo Santamaria ... Born June 11, 1995, in Atlanta ... Son of Pablo and Cyndie Santamaria ... Has a younger sister ... Majoring in business.

				EXTRA POINTS								
SEASON	GAMES	MADE-ATT	PCT	1-19	20-29	30-39	40-49	50+	LONG	BLKD	MADE-ATT	POINTS
2014	0	0-0	0.0	0-0	0-0	0-0	0-0	0-0		0	0-0	0
2015	2	0-1	0.0	0-0	0-0	0-1	0-0	0-0	0	0	3-3	3
Career	2	0-1	0.0	0-0	0-0	0-1	0-0	0-0	0	0	3-3	3

		KICKOFFS									
SEASON	GAMES	NO.	YDS	AVG	TD	OB					
2014	0	0	0	0.0	0	0					
2015	2	2	100	50.0	0	0					
Career	2	2	100	50.0	0	0					



### 2015

Spent the season redshirting.

### HIGH SCHOOL

Ranked as the No. 19 overall player in the country, the No. 4 defensive tackle in the country, the No. 2 player in his region and the No. 2 player in the state by ESPN Recruiting Nation ... Rated as the No. 39 overall player in the country by PrepStar ... Listed as the No. 174 player nationally, the No. 17 defensive tackle in the country and the No. 10 prospect in Virginia by Rivals ... Rated the No. 6 prospect in Virginia by The Roanoke Times ... Ranked as the No. 162 overall player in the country, the No. 14 defensive tackle in the country and the No. 6 player in his state by 247Sports ... Listed as the No. 138 player nationally and the 15 defensive tackle in the country by Scout ... Named to the PrepStar Dream Team ... A member of the ESPN 300, the Rivals Top 250, the Scout Top 300 and the 247Sports Top 247... Selected to play in the Under Armour All-America Game ...

Participated in Nike's The Opening ... A 2014 American Family Insurance All-USA Virginia Football Team selection ... A first-team All-Met selection at defensive line by The Washington Post his final two seasons ... A Class 6A North Region second-team defense selection ... Had 72 tackles, including 25 for loss and three sacks, two fumble recoveries and 10 pass deflections from his nose tackle position as a senior.

### PERSONAL

Born July 11, 1997, in Philadelphia ... Son of Tim, Sr., and Paula Settle ... Has an older brother, two younger brothers and a younger sister ... Contemplated major is business or management.





### 2016 FOOTBALL MEDIA

SEASON GP

2015 13

2014

GS

6 0 SOLO AST TOTAL

16 13 29

2 3



### 2015

Played in 13 games, making flve starts ... Tallied 29 tackles with 0.5 tackles for loss while recovering two fumbles, two pass breakups and two passes defended ... Recovered one fumble against Ohio State ... Appeared in the game versus Furman ... Notched one tackle at Purdue and East Carolina ... Took the field against Pittsburgh ... Had one tackle versus NC State ... Played at Miami ... Recorded a quarterback hurry against No. 23 Duke ... Made first collegiate start at Boston College, tallying three tackles ... Collected four tackles with one pass breakup and pass defended each after starting at Georgia Tech ... Recorded a career-high eight tackles and one fumble recovery with a start against North Carolina ... Started at Virginia, making four tackles and 0.5 tackles for loss ... Started and had seven tackles in the Independence Bowl vs. Tulsa.

### 2014

Played in six games, making one start ... Was in on 57 plays, 16 on defense and 41 on special teams ... Had three tackles on the season ... Saw action on defense against East Carolina ... Was in on special teams at Pitt and at Duke ... Was in on 10 plays on special teams at Wake Forest ... Made a tackle while in on 13 special teams plays against Virginia ...Got the start against Cincinnati in the Military Bowl, playing 12 snaps on defense and 12 on special teams.

### 2013

Was redshirted ... Worked with the scout team ... Post a 35-inch vertical jump in fall scout team max testing.

### HIGH SCHOOL

Played for Coach Joseph Mangano at North Stafford ... Rated the No. 16 prospect in Virginia by The Roanoke Times ... Ranked as the No. 18 player in Virginia in SuperPrep's preseason issue ... Ranked as the No. 68 safety in the country and the No. 31 player in his state by 247Sports ... Ranked as the No. 46 "athlete" in the country, the No. 55 player in his region and the No. 17 player in the state by ESPN Recruiting Nation ... Listed as the No. 62 safety in the country by Scout ... Committed to the Hokies on March 13, 2012 ... A first-team Group AAA all-state selection by Virginia Preps ... Named the All-Area Player of the Year by the Fredericksburg Free Lance-Star ... Scored 16 touchdowns his senior year, including two on defense and two on punt returns ... Compiled 1,111 yards of total offense, had 63 tackles, five forced fumbles, five fumble recoveries, two interceptions and blocked three extra point kicks ... Five of his eight rushing touchdowns covered 56 yards or more, including a 97-yard score against Potomac ... Had scoring touchdowns of 41 and 51 yards ... Earned first-team All-Commonwealth District and first-team All-Northwest Region honors two years in a row.

### PERSONAL

Anthony Darnell Shegog ... Born July 24, 1995 in San Diego, Calif. ... Son of Darnell and Theresea Shegog ... Father serves in the Navy, and the family lived in San Diego and Hawaii before moving to northern Virginia to be closer to the Pentagon ... Has an older sister and an older brother ... Sister, Chay, was an All-ACC basketball player at the University of North Carolina ... Majoring in communication studies.



TFL-YDS

0.0-0

0.5-1

NO-YDS

0.0-0

0.0-0

INT BU PD QBH

0 0 0

RCV

0

KICK

0

### 2015

Spent the season redshirting.

### HIGH SCHOOL

Played football at George Wythe High for Coach Brandon Harner ... A first-team all-state selection as a senior ... First-team all-region and all-conference as a senior ... Named All-Timesland Sizzling Sophomore as a sophomore ... Helped his team win the state championship in 2012 ... Set the school record for rushing yards in a game with 302 ... Ran for 4,880 yards and 52 touchdowns in his high school career.

### PERSONAL

Richard Wayne Skeens III ... Born Oct. 8, 1996 in Radford, Va. ... Son of Danielle and Ricky Skeens... Has two younger brothers, Reid and Camden ... Majoring in crop soil and environmental science.



### 2015

Played in all 13 games ... Logged 116 plays on special teams during the regular season ... Went 23-of-30 on field goals with a long of 48 yards and went 41-of-42 on PATs ... Had 71 kickoffs with 51 touchbacks ... Went 1-of-2 on field goals and 3-of-3 on extra points against Ohio State ... Went 3-of-3 on extra points against Furman ... Went 3-of-4 on field gields and 6-of-6 on PATs at Purdue ... Went 4-of-4 on PATs at East Carolina ... Went 2-of-2 on field goals against Pittsburgh with a long of 48 yards ... Went 4-of-4 on PATs against NC State ... Went 2-of-2 on field goals and 2-of-2 on PATS ... Went 3-of-4 on field goals and 2-of-2 on PATs against Duke ... Went 4-of-4 on field goals and 2-of-2 on PATs at Boston College ... Went 1-of-2 on field goals and 2-of-3 on extra points at Georgia Tech ... Went 2-of-3 on field goals and

VIRGINIA TECH HOKIES ///

3-of-3 on PATS at North Carolina ... Went 3-of-3 on field goals including the game-winner and 2-of-2 on PATs at Virginia ... Went 2-of-2 on field goals and 7-of-7 on extra points in the Independence Bowl vs. Tulsa.

### 2014

Played in all 13 games ... Logged 83 plays ... Was 20-for-28 on field goals with a long of 49 yards and was 33-for-34 on PATs ... Went 4 for 4 on PATS and added a pair of field goals in the season opener against William & Mary ... Went 5 for 5 on PATs and averaged 58.3 yards on six kickoffs to help the Hokies upset Ohio State on the road ... Kicked off four times for a 61.8-yard average, also going 3 for 3 on PATs against East Carolina ... Made three field goals, including one from 42 yards, and also kicked off three times against Georgia Tech ... Made a 37-yarder in the first quarter and a 27-yarder in the fourth against Western Michigan, also adding three PATs ... Went 4 for 4 on PATs and added a pair of field goals at North Carolina ... Was 3 for 3, including a 42-yard field goal, and also made his only PAT attempt of the game at Pitt ... Was in on one play against Miami ... Made a 27-yard field goal and also kicked off twice against Boston College ... Put a 35-yard field goal through the uprights at the end of the third quarter and kicked off four times at Duke ... Made a 28-yard field goal in overtime, but was unable to convert on a 53-yard attempt in the second overtime at Wake Forest ... Put the Hokies on the board with a 22-yard field goal and made all three PATs, and also kicked off three times, against Virginia ... Set a new Military Bowl record by making all four field goals against Cincinnati ... Set a new Tech bowl record, and a new Military Bowl record, with a 49-yard field goal ... Was named to ESPN. com's all-bowl team ... A Super Iron Hokie in the weight room ... Posted a 355-pound bench press and a 335-pound front squat in spring max testing.

### HIGH SCHOOL

Played at North Stafford High for Coach Joe Mangano ... Lettered four times ... Connected on four field goals as a senior, including a 46-yarder, and 80 percent of his kickoffs went for touchbacks ... Earned all-conference, all-region, all-state and all-area honors as a kicker and linebacker ... Named The Free Lance-Star's male high school athlete of the year ... In his only high school track season, finished all-state in both the shot put and discus, placing fifth and eighth in the events at the state meet, respectively ... Played soccer for three years, helping lead his team to a state title.

### PERSONAL

Joseph David Slye ... Born April 10, 1996 in Albuquerque, N.M. ... Son of David and Laura Slye ... Older brother, A.J., passed away in February of 2014, after a battle with leukemia ... Majoring in human nutrition, foods and exercise.

				EXTRA POINTS	TOTAL								
SEASON	GAMES	MADE-ATT P	CT	1-19	20-29	30-39	40-49	50+	LONG	BLKD	MADE-ATT	POINTS	
2014	13	20-28 71	.4	0-01	0-10	6-8	4-6	0-4	49	2	33-34 41-42	93	
2015	13	23-30 76	3.7	0-0	2-2	8-91	3-16	0-3	48	0	41-42	110	
Career	26	43-58 74	1.1	0-01	2-12	14-17	17-22	20-7	49	2	74-76	203	
												, ,	

		l		KIUKUFFS			ı
SEASON	GAMES	NO.	YDS	AVG	TD	OB	
2014	13	27	1,626	60.2	5	1	
2015	13	74	4,707	63.6	51	0	
Career	26	101	6,333	62.7	56	1	



## 2016 FOOTBALL MEDIA GUIDE



### 2015

Spent the season redshirting.

### 2014

Enrolled at Tech in January after a semester at prep school ... Went through winter workouts and spring practice ... Posted a 355-pound bench press and a 405-pound squat in spring max testing.

### **CUSHING ACADEMY**

Signed with Virginia Tech in 2014, but spent a semester at Cushing Academy in Massachusetts.

### HIGH SCHOOL

A 2013 All-New Jersey second-team selection ... A first-team all-state selection by the Star-Ledger following his senior season ... A second-team all-state choice by MSG Varsity as a senior ... Listed as the No. 27 prospect in New Jersey by Rivals coming out of high school ... Ranked as the No. 125 offensive tackle in the country and the No. 44 player in his state by 247Sports ... Listed as the No. 56 offensive guard in the country by Scout ... Ranked as the No. 84 offensive tackle in the country, the No. 140 player in his region and the No. 29 player in the state by ESPN Recruiting Nation.

### PERSONAL

Tyrell A. Smith ... Born July 22, 1996 in New Brunswick, N.J. ... Son of Fred Smith and Sandra Robinson ... Has a younger sister ... Majoring in economics.



### 2015

Played in six games, collecting two tackles ... Was in on 42 plays as defensive tackle ... Made collegiate debut against No. 1 Ohio State, making one tackle ... Appeared in the games against Furman and Purdue ... Took the field versus NC State ... Collected one tackle at Miami ... Played in the Independence Bowl vs. Tulsa.

### 2014

Was redshirted ... Posted a 485-pound squat and a 295-pound clean in spring max testing ... Came on strong toward the end of spring practice.

### HIGH SCHOOL

Played for Coach Eric Ludden at Massaponax High ... An Offense-Defense All-America Game selection ... A second-team 5A all-state selection by VirginiaPreps as a defensive lineman his senior season ... Named first-team all-area by The Fredericksburg Free-Lance Star ... A 5A-North All-Region first-team selection ... Finished his senior season with 21 tackles for loss and recovered a pair of fumbles ... A key offensive lineman for a dominant option offense ... Named second-team all-area by The Fredericksburg Free Lance-Star as a junior ... Ranked as the No. 41 player in the state of Virginia by The Roanoke Times ... Listed as the No. 84 defensive tackle in the country and the No. 42 player in his state by 247Sports ... Rated as the No. 120 defensive tackle in the country, the No. 247 player in his region and the No. 47 player in the state by ESPN Recruiting Nation.

### **PERSONAL**

Steven John Sobczak, Jr. ... Born April 8, 1996, in Newport News, Va. ... Son of Steve and Yahsa Sobczak ... Father played football at JMU for two years before finishing his career at Newport News Apprentice ... Has an older sister ... Majoring in communication studies.





in the country by Scout ... Ranked as the No. 174 athlete in the country, the No. 228 player in his region and the No. 44 player in the state by ESPN

# GREG STROMAN 6-1 · 170 · Junior · Bristow, Va. · Stonewall Jackson

### 2015

Played in 13 games, making six starts ... Logged 452 yards, including 101 on special teams, 33 on offense, and 318 on defense during the regular season ... Had 27 punt returns for 109 yards while tallying 24 tackles, 0.5 tackles for loss, two interceptions ... Had seven carries for 12 yards ... Started, recording two tackles and one punt return against Ohio State ... Made one tackle versus Furman ... Returned a career-high of five punt returns with four tackles in his start at Purdue ... Collected five tackles with one punt return after a start at East Carolina ... Returned one punt against Pittsburgh ... Started versus N.C. State, making two punt returns and four carries for nine yards... Had two punt returns versus both Miami and Duke ... Had one carry for four yards againt Duke ... Made one tackle with four returns and an interception at Boston College ... Logged two punt returns at Georgia Tech ... Started versus North Carolina making five tackles with two returns ... Tallied three punt returns and tackles each at Virginia ... Started and had three tackles as well as four punt returns for 132 yards and a career-long return of 67 yards in the Independence Bowl against Tulsa.

### 2014

A second-team all-state selection by The Roanoke Times as a return specialist ... Played in all 13 games, starting one ... Saw most of his action as Tech's main punt returner ... Averaged 6.9 yards per return ... Had three tackles on defense ... Also had two rushes and caught a pass ... Logged 136 plays, 26 on defense, eight on offense and 136 on special teams ... Saw action on defense and special teams in the opener against William & Mary ... Returned two punts for 35 yards in the win at Ohio State ... Returned five punts for 40 yards against East Carolina ... Was in on one defensive play, and returned four punts against Georgia Tech ... Returned five punts for 58 yards and also saw action at corner against Western Michigan ... Was in on 14 special teams plays at North Carolina ... Returned three punts for 47 yards at Pitt ... Saw action on punt return against Miami and Boston College ... Made a tackle while in on special teams at Duke ... Returned a pair of kickoffs at Wake Forest ... Returned two punts and made a tackle while in on 13 special teams plays against Virginia ... Was all over the field in the Military Bowl win over Cincinnati, playing offense, defense and special teams ... Carried the ball twice, picking up 17 yards on one rush ... Caught a pass and recovered a fumble that he returned for a touchdown ... Had an 88-yard punt return for a touchdown in the spring game.

### HIGH SCHOOL

Played football for Coach Mike Dougherty at Stonewall Jackson High ... An Offense-Defense All-America Game selection ... A first-team 6A all-state selection by VirginiaPreps at "athlete" as a senior ... The Conference 8 offensive player of the year as well ... An All-Met honorable mention selection by The Washington Post ... Rushed for 1,233 yards and 15 touchdowns on 133 carries while passing for 1,544 yards and 17 touchdowns on 92 of 167 passes ... Totaled 2,777 yards and 32 touchdowns ... Ranked as the No. 22 player in the state of Virginia by The Roanoke Times ... Ranked as the No. 127 athlete in the country and the

### **PERSONAL**

13

26

6

2015

Career

Recruiting Nation ... Also ran track.

31 241

67

Gregory O'Neill Stroman, Jr. ... Born March 8, 1996, in Warrenton, Va. ... Greg, Sr., and Priscilla Stroman ... Has a younger brother and a younger sister ... Majoring in consumer studies.

					TACKLE	S		SACKS	P/	ASS E	EFEN	ISE	FUME	LES	BLOCKED
SEASON	GP	GS	SOLO	AST	TOTAL	TFL-YDS		NO-YDS	INT	BU	PD	QBH	RCV	FF	KICK
2014	13	1	2	1	3	0.0-0		0.0-0	0	1	1	0	0	0	0
2015	13	6	16	8	24	0.5-1		0.0-0	2	5	7	0	0	0	0
Career	26	7	18	9	27	0.5-1		0.0-0	2	6	8	0	0	0	0
					ı	OUNT RETURNS									
SEASON	GI	P G	S I	VO.	YDS	AVG	ΓD	LONG	1						
2014	13	3	1 :	36	249	6.9	0	38	1						

67

7.8



### 2015

Played in five games ... Appeared in games Furman, Purdue, North Carolina, Virginia and the Independence Bowl against Tulsa ... Was in on 15 plays on special teams during the regular season at long snapper.

### 2014

Was the back-up long and short snapper, but did not appear in any games ... Posted a 275-pound bench press and a 445-pound squat in spring max testing.

### 2013

Dressed for several games late in the season, but didn't see any action on the field ... Set a new specialist record for the program with a 36.5-inch vertical jump in spring testing.

### 2012

An invited walk-on graduated high school early and enrolled at Virginia Tech in January, 2013 ... Went through off-season workouts with the team.

### HIGH SCHOOL


Lettered three times for Coach Stephen Magenbauer at Salem High School.

### PERSONAL

Colton Austin Taylor ... Born April 3, 1994 in Salem, Va. ... Son of Greg and Jackie Taylor ... Has an older sister ... Majoring in human development.

SEASON	GP	GS
2013	0	0
2014	0	0
2015	5	0
Career	5	0

### 2016 FOOTBALL MEDIA



### 2015

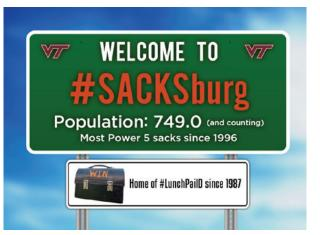
Played in all 13 games with 12 starts at left guard ... PLayed 919 snaps during the regular season including 851 on offense and 68 on special teams .... Played 71 snaps against Ohio State ... Logged 57 plays against Furman ... Played 72 snaps at Purdue ... Played 83 snaps at East Carolina ... In on 55 snaps against Pittsburgh ... Played 64 snaps against N.C. State ... In on 55 snaps at Miami ... Played 106 snaps against Duke ... Logged 71 snaps at Boston College ... In on 69 snaps at Georgia Tech ... Had 87 snaps against North Carolina ... Played 61 snaps at Virginia ... Started the Independence Bowl against Tulsa.

### 2014

A second-team all-state selection by The Roanoke Times ... Played in all 13 games, starting the last six games ... Logged 629 plays, 567 on offense and 62 on special teams ... Was in on 20 offensive snaps, while also contributing on special teams in the opener against William & Mary ... Saw action on special teams in the win at Ohio State and against East Carolina ... Was in on one offensive snap while also contributing on special teams against Georgia Tech ... Had four knockdowns while in on 41 offensive plays against Western Michigan ... Was in on 27 plays on offense, making four knockdowns, and also contributed on special teams at North Carolina ... Was in on 46 plays on offense at Pitt ... Logged 57 plays in his first offensive start against Miami ... Had 10 knockdowns while in on all 78 plays on offense against Boston College ... Didn't miss a snap at Duke and finished the game with 11 knockdowns ... Was in on all 70 snaps at Wake Forest ... Had nine knockdowns while in on all 79 plays on offense against Virginia ... Was in on 69 snaps against Cincinnati in the Military Bowl ... Posted a 430-pound bench press and a 560-pound squat in spring max testing.

### 2013

Started as a defensive end, but moved to offensive tackle in the preseason ... Dressed for several games early in the season, but ended up redshirting



while working with the scout team on the offensive line ... Bench pressed 405 pounds, squatted 410 pounds and posted a 27.5-inch vertical jump in fall scout team max testing to earn Iron Hokie honors ... Followed that up in the spring with a monster showing in the spring max testing ... Earned Super Iron Hokie honors after posting a 370-pound push jerk, a teamhigh 600-pound back squat, a team-high 385-pound power clean and a 420-pound bench press ... Moved to offensive guard in the spring.

### HIGH SCHOOL

Played for Coach Chris Watts at Liberty High ... Listed as the No. 59 overall prospect in the country, the No. 6 strongside defensive end overall and the No. 8 prospect in Virginia by Rivals ... Rated the No. 11 prospect in Virginia by The Roanoke Times ... Ranked as the No. 10 player in Virginia in SuperPrep's preseason issue ... Ranked as the No. 110 overall player in the country, the No. 9 strongside defensive end in the country and the No. 6 player in his state by 247Sports ... Listed as the No. 28 defensive tackle in the country by Scout ... Ranked as the No. 35 defensive tackle in the country, the No. 60 player in his region and the No. 19 player in the state by ESPN Recruiting Nation ... A U.S. Army All-America Game selection ... A second-team 247Sports All-American ... A preseason SuperPrep All-American ... The state's defensive player of the year for the Group AA level, as voted on by the VHSCA ... A first-team Group AA all-state selection by both the VHSCA and Virginia Preps ... Totaled over 120 total tackles, including 11 sacks, and forced four fumbles ... Earned Defensive Player of the Year honors in Region II and the Evergreen District ... Recorded 85 tackles, including 27 for a loss, 9.5 sacks and four forced fumbles his junior year ... Also had three interceptions and five blocked kicks his junior year.

### PERSONAL

William Wyatt Teller ... Born Nov. 21, 1994 in Manassas, Va. ... Son of Richard and Cheryl Teller ... Has an older brother and three older sisters ... Majoring in property management.

SEASON GP GS 2013 0 0 2014 13 6 2015 13 12 Career 26 18



### 2015

Spent the season redshirting.

### HIGH SCHOOL

Played football at Newton South High School for coach Ted Delicandro ... Also ran track at Newton South for coach Ted Norton ... Named DCL All-Star and ran the 4 x 100-meter dash as well as the 100-meter dash.

### PERSONAL

Tyrone C. Thorton ... Born Sept. 4, 1995 in Boston ... Son of Hazel and Tyrone Thorton ... Has two sisters, Achantel and Shanay ... Majoring in university studies.









### 2015


Spent the season redshirting.

### HIGH SCHOOL

Played football at Blacksburg High School for coach David Crist, earning three varsity letters ... Was a two-time all-conference player, including a first team linebacker as a senior ... Als, was on the Panthers' swimming and diving team, earning three top four finishes in the state in diving and was a member of the school-record setting 200 free relay team.

### **PERSONAL**

Zachary Steven Treser ... Born Aug. 19, 1996 in Pittsburgh, Pa. ... Son of Steve and Katherine Treser ... Has an older brother, Tommy, a younger brother, Erik, and a younger sister, Heidi ... Majoring in biology.



### 2015

Spent the season redshirting.

### 2014

Played in 11 games ... Logged 160 plays, 99 coming on defense and 61 on special teams ... Recorded nine tackles on the season, including one for a loss ... Was in on eight defensive plays against East Carolina ... Saw action on special teams against Georgia Tech ... Was in on 22 defensive plays while also contributing on special teams ... Saw action on nine plays on defense at North Carolina ... Helped on a sack while contributing on defense and special teams against Pitt ... Made two tackles while in on 13 plays on defense against Miami ... Had a tackle while in on defense against Boston College ... Was in on 13 plays on defense and 10 special teams plays at Duke ... Saw action on defense and special teams at Wake Forest ... Made three tackles while contributing on defense and special teams against Virginia ... Had a tackle in the bowl game win over Cincinnati ... Posted a 375-pound bench press in spring max testing.

### HIGH SCHOOL

Played for Coach Bubba Hooker at Bethel High ... A member of the ESPN300 ... A Semper Fidelis All-America Game selection ... A second-team 6A all-state selection by VirginiaPreps at offensive lineman ... A Newport News Daily Press All-Star two straight years ... Missed two games his senior season due to injury ... Recorded 73 tackles, including 15 for loss and 11 sacks, his final season ... A first-team All-757 selection by Recruit757.com ... Had 70 tackles and 11 sacks as a junior ... Ranked as the No. 10 player in the state of Virginia by The Roanoke Times ... Listed as the No. 19 defensive tackle in the nation and the No. 9 prospect in Virginia by Rivals ... Ranked as the No. 25 defensive tackle in the country and the No. 11 player in his state by 247Sports ... Listed as the No. 38 defensive tackle in the country, the No. 23 defensive tackle in the country, the No. 31 player in his region and the No. 11 player in the state by ESPN Recruiting Nation.

VIRGINIA TECH HOKIES

### **PERSONAL**

Richard Dano Walker, Jr. ... Born April 18, 1996, in Newport News, Va. ... Son of Richard Walker, Sr., and Asia Garcia ... Has an older brother, a younger brother, and two younger sisters ... Majoring in business.

PASS DEFENSE SACKS SEASON GP GS SOLO AST TOTAL TFL-YDS INT BU PD QBH NN-VNS RCV FF 2014 11 0 1 8 1.0-5 0.0-0 0 0 0 O 0 0



### 2015

Appeared in one game ... Made collegiate debut against Furman.

### 2014

Did not see any varsity action.

### 2013

Joined the team in the spring as a walk-on.

### HIGH SCHOOL

Played football at Amelia County High ... Recorded 31 tackles, including a sack, and a forced fumble as a senior ... Also returned two punts for touchdowns.

### PERSONAL

Curtis Michael Williams ... Born April 21, 1994 in West Palm Beach, Fla. ... Son of Lisa Williams ... Majoring in building construction and real estate.



### 2016 FOOTBALL MEDIA GI



### 2015

Spent the season redshirting while recovering from a knee injury.

### 2014

Played nine games, making eight starts ... Logged 205 plays at tailback ... Tallied 475 yards on 124 rushes, scoring four touchdowns ... Ran the ball 12 times for 41 yards in the season opener against William & Mary ... Scored the first touchdown of his career on a 14-yard run in the first guarter of the Ohio State game ... Ran the ball 17 times for 74 yards against East Carolina ... Rushed for 36 yards on 10 carries, scoring a touchdown against Georgia Tech ... Ran for 114 yards on 14 rushes against Western Michigan ... Had 47 yards on 20 carries, including a touchdown in the opening minute of the game at North Carolina, but suffered a sprained left ankle late in the game ... Missed the game at Pitt due to the ankle injury ... Ran the ball 21 time for 100 yards against Miami ... Had 32 yards on 13 carries, including an 8-yard touchdown run, against Boston College ... Had five rushes for 6 yards at Duke before leaving the game with a knee injury ... Tore his left ACL against Duke and underwent surgery in December ... Missed all of spring practice.

### 2013

Enrolled in January, 2014 after graduating from high school early ... Went through spring practice with the Hokies ... Earned the Paul Torgersen Award (the top up and comer) during spring practice for the offense.


### HIGH SCHOOL

Played his final season for Coach Jeremy Blunt at Phoebus High ... After rushing for 1,854 yards and 31 touchdowns his first three seasons at Hampton High, transferred to Phoebus for his senior season ... Rushed for 2,192 yards and 30 touchdowns (including eight in one game) on 265 carries, helping the Phantoms to a 10-2 record ... A first-team All-Group 4A South Region selection ... A Newport News Daily Press All-Star ... The player of the year, as selected by the newspaper ... The Conference 18/Ironclad Offensive Player of the Year ... A first-team selection, as well ... A first-team All-757 selection by Recruit757.com ... A second-team 4A all-state selection by VirginiaPreps at running back ... A 2013 American Family Insurance First-Team All-USA Virginia Football selection ... Ranked as the No. 17 player in the state of Virginia by The Roanoke Times ... Listed as the No. 29 running back in the nation and the No. 15 prospect in Virginia by Rivals ... Ranked as the No. 227 player in the country, the No. 15 running back in the country and the No. 8 player in his state by 247Sports ... Listed as the No. 64 running back in the country by Scout ... Ranked as the No. 74 running back in the country, the No. 93 player in his region and the No. 24 player in the state by ESPN Recruiting Nation ... Also ran track for two years, winning a district title in the shot put.

### PERSONAL

Marshawn Williams ... Born Jan. 6, 1996, in Hampton, Va. ... Son of Solomon Bassett and Tracey Williams ... Has two older brothers and an older sister ... Enrolled in university studies.

				RUSHING							
SEASON	GP	GS	ATT	YDS		LONG	TD				
2014	9	8	124	475	3.8	42	4				













### 2015

Played in all 13 games, collecting eight tackles with 1.5 tackles for loss and a forced fumble ... Logged 250 plays, including 131 as defensive tackle and 119 on special teams during the regualr season ... Appeared in the game versus Ohio State ... Logged one pass breakup and defended a pass against Furman ... Took the field at Purdue and East Carolina ... Recorded one tackle versus Pittsburgh ... Played against N.C. State ... Registered two tackles with a half tackle for loss at Miami ... Appeared in the games versus Duke and Boston College ... Recorded a season-high three tackles with 1.0 tackles for loss at Georgia Tech ... Made one tackle versus North Carolina ... Had a tackle at Virginia ... Appeared in the Independence Bowl against Tulsa.

### 2014

An honorable mention All-ACC selection by ACSMA ... Played in all 13 games, making 10 starts ... Logged 672 plays, 560 at tackle and 112 on special teams ... Had nine tackles, including one for a loss ... Made



a tackle while in on 20 defensive plays, while also contributing on special teams in the season opener against William & Mary ... Made a tackle while contributing on both defense and special teams at Ohio State ... Made his first career start against East Carolina and finished the game with two tackles ... Had one tackle while contributing at tackle and one special teams ... Made a tackle while in on 22 defensive plays against Western Michigan ... Had three tackles and a hurry at North Carolina ... Sacked the quarterback for a 7-yard loss at Pitt ... Made five tackles against Miami ... Had five tackles, a sack and a hurry against Boston College ... Made two tackles and added a hurry at Duke ... Had two sacks and two hurries at Wake Forest ... Made five tackles and added two hurries in the win over Virginia ... Was on for 48 snaps on defense and 15 on special teams against Cincinnati in the Military Bowl.

VIRGINIA TECH HOKIES ///

### 2013

Played in all 13 games ... Was in on 201 plays, 140 on defense and 61 on special teams ... Made 14 tackles, including seven for loss and two sacks, with four hurries in his debut season ... Made three tackles, including a sack for a 6-yard loss in the season opener against Alabama ... Made a tackle for a three-yard loss while in on defense and special teams against Western Carolina ... Had a tackle and two QB hurries at East Carolina ... Made two tackles while in on defense and special teams ... Had a sack for the 3-yard loss while seeing action on defense and special teams at Georgia Tech ... Made a tackle in the win over North Carolina ... Had one tackle for a 4-yard loss while contributing on defense and special teams against Pittsburgh ... Saw action on defense and special teams against Duke and at Boston College ... Logged 11 defensive plays, while also contributing on special teams at Miami ... Made a tackle while in on defense and special teams against Maryland. ... Saw action on defense and special teams at Virginia ... Had tackle in the Sun Bowl against UCLA.

### 2012

Worked at defensive tackle while redshirting ... Recorded a 400-pound low box squat and a 300-pound push jerk in off-season testing ... Registered a sack and three tackles in the first spring scrimmage ... Had a tackle during the spring game.

### HIGH SCHOOL

A member of the PrepStar All-Atlantic Region squad for Coach Greg Lilly at Benedictine High ... A first-team Virginia Independent School Division I all-state selection as a defensive lineman following both his junior and senior seasons ... Also a first-team All VIS Division I choice as a tight end his senior year ... A first-team All-Met selection at tight end by The Richmond Times-Dispatch as a senior ... Was used as an H-back, fullback and tight end in the running game ... Had 13 receptions for 169 yards and two scores ... On defense, had 57 tackles (34 solo), including 20.5 for loss and eight sacks ... Recorded 17.5 tackles for a loss and 6.5 sacks as a junior ... Also caught 15 passes for 236 yards from his tight end position as a junior ... Ranked as the No. 35 defensive tackle in the country and the No. 16 player in his state by 247Sports ... Listed as the No. 49 defensive tackle in the country and the No. 15 prospect in Virginia by Rivals ... Rated the No. 11 prospect in Virginia by The Roanoke Times ... Ranked as the No. 12 player in the state of Virginia by SuperPrep ... Listed as the No. 82 defensive tackle in the country by Scout ... Ranked as the No. 100 defensive end in the country, the No. 110 player in his region and the No. 22 player in the state by ESPN Recruiting Nation.


### PERSONAL

Nigel L. Williams ... Born Dec. 20, 1993 in Richmond, Va. ... Son of Lamar and Charlene Williams ... Has two younger brothers ... Majoring in applied economic management.

							SACKS No-yds								
2013	13	0	7	7	14	7.0-23	2.0-9	0	0	0	4	0	0	0	
2014	13	10	15	19	34	9.5-46	4.5-31	0	0	0	10	1	0	0	
							0.0-0								
Career	39	10	27	29	56	18.0-71	6.5-40	0	1	1	14	1	1	0	



### 6 FOOTBALL MEDIA GU



### 2016

Began practicing with the football team during spring drills.

### 2013-2016

Has been a three-year member of the Hokies' men's basketball team ... So far, has started 67 games and played in 96 in his time on the court ... His career numbers also include 565 points, 358 assists and 221 rebounds, while adding 78 steals and eight blocks to his totals.

### HIGH SCHOOL

Coached by Lou Cerro at Montour ... Was a three-star recruit and rated the 26th-best player in the state of Pennsylvania by 247Sports ... ESPN listed him as a three-star recruit and the 33rd best player in the state ... As a wide receiver, caught 230 passes in 49 games played for 3,200 career yards and 41 touchdowns ... At time of graduation, was the WPIAL all-time leader in receptions and receiving yards ... Added 489 rushing yards on 73 careers as a senior with five touchdowns ... Helped on special teams as well, with 306 total yards on 21 kick returns and 445 yards on 35 punt returns ... Played defensive back as well, intercepting six career passes and recovered a fumble.



### 2015

Appeared in six games ... Was in on 21 special teams plays during the regular season ... Played on special teams against Ohio State, Furman, Purdue, North Carolina, Virginia and the Independence Bowl against Tulsa.

### 2014


Was redshirted ... Posted a 320-pound bench press and a 465-pound squat in spring max testing.

### HIGH SCHOOL

Played at Douglas Freeman High for Coach Mike Henderson ... A secondteam all-state selection ... Also made first-team All-Metro and first-team all-region ... The 5A South/Conference 11 Player of the Year ... Also played baseball for four seasons.

### PERSONAL

Cameron Trent Young Jr. ... Born Jan. 19, 1996 in Salem, Va. ... Son of Cam and LeAnn Young ... Has one sibling, Merritt ... Father played football at Virginia Tech ... Majoring in finance.



# STAF

# HOKIES

# **2016 RECRUITING CLASS**

# TAVANTE **BECKETT** LB 6-0 · 215 · Freshman · Chesapeake, Va. · Indian River

### HIGH SCHOOL

Coached by Glenwood Ferebee at Indian River ... Named to the USA Today's 2015 All-USA Virginia football team ... Named Conference 9 Defensive Player of the Year in 2015 ... Rated a 3-star recruit and 51st as a linebacker by ESPN ... Also rated as a 3-star recruit and 27th in the state by 247Sports ... Ranked 17th in the state with a 3-star rating by Rivals ... Garnered first-team all-conference honors as a linebacker and second-team honors at tight end as a senior ... Earned All-South Region (5A) honors on the first-team defense ... Totals in 2015 included 131 tackles – 24 for loss – along with 12 sacks and seven forced fumbles.



### HIGH SCHOOL

Coached by Kevin Reach at Collins Hill ... Rated a 3-star recruit by ESPN, 247Sports, and Rivals ... Named honorable mention to the 2015 Georgia Sports Writers Association All-State Class 6A Football ... Had a total of 78 tackles with 10 sacks as a senior.



### FORK UNION

Spent one semester playing for Coach John Shuman at Fork Union Military ... Earned a letter playing the center position.

### HIGH SCHOOL

Played for coach Roscoe Johnson at Atlee High ... Was a three-year starter and letter winner at left guard for the Raiders ... Senior year was named first team all-state and first team All-Metro, while also receiving first team all-conference accolades as both a junior and senior ... Also competed on the track team for coach Jim Triemilar in the shot put and discus events ... Won three state titles – 2014 discus, 2015 indoor shot put and 2015 outdoor shot put ... Was a four-time all-state performer, a seven-time conference champion and holds the school record in the shot put for both indoor and outdoor.

### PERSONAL

Austin Jacob Cannon ... Born May 19, 1996 in Mechanicsville, Va. ... Son of Mike and Debbie Cannon ... Has two older brothers, James and Dolan, and an older sister, Elizabeth ... Majoring in history.



### HIGH SCHOOL

Coached by Bobby Humphries at Palatka ... Named to the 2015 Second Team 5A All-State Football – Linebacker – after racking up 163 tackles, 93 unassisted – and forced three fumbles in nine games ... Named the 2015 Putnam All-County MVP ... Was a four-year varsity starter and a three-time all-county linebacker ... Also wrestled, earning the 2015 Palatka Daily News Wrestler of the Year Award, and was on the track team in high school, winning district, region and state titles in both the shot put and discus as a junior.



### HIGH SCHOOL

Coached by Laymarr Marshall at Mount Tabor ... Rated as a 4-star recruit by ESPN and the 172nd player in the 2016 ESPN Top 300 ... Ranked the No. 9 player in the state of North Carolina and the No. 22 wide receiver in the country by ESPN ... Rivals lists him No. 70 by position and No. 20 overall in the state ... Scout ranks him the third-best position player in the state and No. 107 in the country, while 247Sports lists him at No. 178 by position and the 50th-best player in the state ... Selected to play in the Shrine Bowl of the Carolinas ... Three-time Central-Piedmont 4A all-conference selection ... Had 10 touchdowns, averaging over 21 yards per reception, and added an interception as a senior ... Averaged 18 yards a catch for more than 700 yards as a junior ... Earned All-Northwest Conference honors as a senior.

### PERSONAL

Divine Ahmad Deablo ... Born Aug. 17, 1998 in Winston-Salem, N.C. ... Son of Donnelle and Rehea Deablo ... Has an older sister, Arabia, and two younger brothers, Donnie and Deity ... Majoring in business - finance.

## 2016 FOOTBALL MEDIA GI



### HIGH SCHOOL

Coached by Charles Patterson at Hanahan ... Rated as a 4-star recruit by ESPN Football Recruiting and ranked the No. 62 wide receiver in the country and the No. 6 player in the state ... He is listed at No. 110 by position in the country and No. 12 in the state by 247Sports, while overall, they have him at No. 698 ... Scout ranks him the third-best wide receiver in the state and No. 172 in the country, while Rivals lists him overall at No. 13 in the state ... Selected to play in the Shrine Bowl of the Carolinas and caught three passes for 50 yards with a long of 33 yards ... Was an all-state selection in 2014 and 2015, while earning all-region accolades three times ... Also ran track at Hanahan, winning the South Carolina Class 3A State titles in both the 100-meter and 200-meter races and placing second in the 100 in 2014, while helping the Hawks to the team title.

### **PERSONAL**

Samuel Theron Denmark ... Was a member of the Virginia Tech 4x100 relay team that competed at the ACC championships ... Born Feb. 2, 1998 in Charleston, S.C. ... Son of Theron and Doreen Denmark ... Has an older sister, Jasmine ... Enrolled in university studies.



### HIGH SCHOOL

Coached by Tony Lilly at C.D. Hylton ... Played both ways his senior season, racking up 56 tackles on defense, while protecting the blindside of the quarterback ... Only started playing football during his sophomore year, while mostly playing basketball at C.D. Hylton ... Named a 2014 Second Team all-Conference 4 selection - Offensive Line, and an honorable mention -Defensive Line.



### TRINITY VALLEY

Coached by Brad Smiley at Trinity Valley CC ... Rated as a 4-star recruit by 247Sports and the fourth-best player in the country, the best player at his position, nationally, and the best player in his state ... ESPN Football Recruiting listed Evans as the third-best player at his position ... Scout ranks him a 4-star recruit and the No. 10 player on its JUCO Top 100 list for this year ... Led the conference in passing yards per game (395.5) and touchdown (38) while landing in the top five in four other categories (completions, attempts, completion percentage, total yards).

### PERSONAL

Jerod X. Evans ... Born Jan. 16, 1994 in Dallas, Texas ... Son of Efrem and Kimberly Evans ... Is one of nine children, includes two sisters, Rebekah and Naomi, and six brothers, Trey, Lance, Caleb, Simeon, Titus, Nathaniel ... Majoring in sociology.



### HIGH SCHOOL

Coached by Darryl Robinson at Stonewall Jackson ... Rated a 3-star recruit, ranking 14th in the state by 247Sports ... Also rated a 3-star recruit by ESPN and Rivals ... Named to the All-Conference 8 first team as a senior running back ... Earned honorable mention honors to the 6A-North Region football team as a senior.



### HIGH SCHOOL

Coached by John Peacock at Venice ... Was a two-time Florida 7A First Team All-State performer, and earned the Herald Tribune Player of the Year Award this past season ... Rated a three-star recruit by 247Sports, ESPN and Scout ... Rated the No. 9 defensive tackle in the state of Florida by Scout ... Is ranked in the top 100 in the country by position by three recruiting sites, with ESPN listing him No. 56, 247Sports has him No. 88 and Scout at No. 97 ... Junior season, had 112 tackles, 74 solo, and 12 sacks, while registering 105 tackles, 22 solo, and 10 sacks this past season and added two forced fumbles.



### HIGH SCHOOL

Coached by David Coccoli at Nansemond River ... Was named First-Team All-Tidewater and All-Ironclad Conference his senior year ... Ranked a threestar recruit by ESPN.com and ranked the 30th best player in the state of Virginia and the 76th best offensive tackle in the nation ... Ranked a threestar recruit by 247Sports and the 63rd offensive tackle in the country and the 24th best player in Virginia ... His junior season he was named second-team All-Tidewater selection by the Virginian-Pilot and All-Ironclad First Team.





### HIGH SCHOOL

Coached by Steve Magenbauer at Salem ... Ranked the No. 22 center prospect nationally by 247Sports ... Ranked the No. 49 prospect overall in Virginia by 247Sports ... Rated as the No. 48 player in the state of Virginia by The Roanoke Times ... A first-team all-state selection to the Class 4A team as a senior by both the VHSL and Virginia Preps ... A first-team All-Timesland choice as an offensive lineman by The Roanoke Times.

### PERSONAL

Zachariah Jeffrey Knight Hoyt ... Born Dec. 12, 1996 in Peterborough, N.H. ... Son of Jeffrey and Lisa Hoyt ... Has four sisters, Sarah, Beckah, Jen, Hannaleah, and two brothers, Bill and Chris ... Enrolled in university studies.



### HIGH SCHOOL

Coached by Joe Palka at Saline ... Rated as a 4-star recruit by ESPN Football Recruiting and the 184th player in the 2016 ESPN Top 300 ... Also, ranked as the No. 9 dual-threat quarterback and the No. 4 player in the state by ESPN ... Rivals lists him No. 22 by position and No. 12 overall in the state ... Scout ranks him the best dual-threat quarterback in the state and No. 37 in the country, while 247Sports lists him at No. 20 overall by position and the 20th-best player in the state ... Was a finalist for Michigan Player of the Year Award ... Threw for 1,780 yards with 20 touchdowns as a senior and rushed for 470 yards and eight more touchdowns.

### **PERSONAL**

Joshua Anthony Jackson ... Born Jan. 20, 1998 in Ann Arbor, Mich. ... Son of Fred and Teresa Jackson ... Father has been a football coach for more than 40 years, including 23 seasons at Michigan ... Has two older brothers, Jeremy and Fred, and an older sister, Tonya ... Majoring in business.



VIRGINIA TECH HOKIES ///

### HIGH SCHOOL

Coached by Ed Knapp at Cumberland County ... Ranked a three-star recruit by Rivals and the 30th best player in the state of Virginia ... Listed as a three-star prospect by ESPN.com and ranked the 38th best player in Virginia and the 84th best offensive tackle in the nation ... Ranked a three-star recruit by 247Sports, the 51st player in the state of Virginia and the 110th offensive tackle in the nation ... Played both sides of the ball as a senior, averaging 13 tackles per game ... Focused on basketball his junior season at Wesleyan Christian Academy in High Point, N.C. ... Was named to the VISAA Division IV All-State Second Team as a defensive lineman as a sophomore at Fuqua School.



### HIGH SCHOOL

Coached by Joe Fowler at Goochland and earned four letters as a four-year starter ... Made the Big River Rivalry All-Star game in 2014 ... Was the VHSCA Group A Divsion 2 Defensive Player of the Year and Richmond Times Dispath All-Metro first team member ... Was a three-time VHSL Group A D2 Al-State selection and helped the Bulldogs to the 2012 football championship ... Also earned two letters playing basketball for the Bulldogs under caoch Preston Gordon and four letters while on the track team and was a member of the all-state 4x100 relay team ... Named an Army Reserve National Scholar Athlete for Academic and Athletic Excellence.

### **PERSONAL**

Jordan Prescott Jefferson ... Born Oct. 19, 1996 in Richmond, Va. ... Son of Jonathan Jefferson and DaVanda Hopkins ... Has a step brother, Brent, and two sisters, Shaderra and Lauren ... Enrolled in university studies. studies.



### HIGH SCHOOL

Coached by Tommy Atha at Darlington School ... Ranked a three-star recruit by Rivals ... Listed as a three-star prospect by ESPN.com and the 71st best offensive tackle in the country and the 97th best player in Georgia ... Ranked a three-star recruit by 247Sports, the 68th offensive tackle in the nation and the 60th best player in the state of Georgia ... Was named to the GACA Class 2A All-North Region Team his junior season.

## **7/1 2016 FOOTBALL** MEDIA GU



### HIGH SCHOOL

Coached by Daniel Bruton at Forest Park ... Rated as a four-star recruit by ESPN Football Recruiting and ranked the No. 67 wide receiver in the country and the No. 8 player in the state ... Listed No. 83 by position in the country and No. 16 in the state by 247Sports ... Scout ranks him the fifth-best wide receiver in the state and No. 93 in the country, while Rivals lists him overall at No. 23 in the state ... Was named to the VHSL 6A All-State Second Team as a senior ... Named All-Met first team as a senior with 1,387 receiving yards, leading the area, and 14 touchdown catches ... Set school records for receptions (50) and receiving yards (1,400) in and was named the Conference 4 Offensive Player of the Year ... As a junior, was named All-Met Honorable Mention after catching 43 passes for 830 yards and totaled 24 touchdowns for a school record 122 points as a wide receiver and a kick returner ... Was named a second-team all-6A punt returner and a second-team all-6A South Region wide receiver.

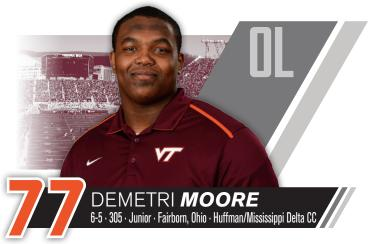


### HIGH SCHOOL

Coached by Kevin Wright at IMG Academy ... Rated as a four-star recruit by ESPN Football Recruiting and ranked the No. 26 cornerback in the country and the No. 61 player in the state ... He is listed at No. 55 by position in the country and No. 70 in the state by 247Sports ... Scout ranks him the seventh-best cornerback in the state and No. 84 in the country, while Rivals lists him overall at No. 27 in the state and No. 21 by position ... Spent this past season at IMG Academy recovering from a torn ACL ... Prior to IMG, starred at Stephenson High School, where he was named to the 5A All-State team as a junior ... Was an honorable mention all-state in Georgia for Class 5A as a sophomore in 2013 after he recorded 53 tackles, intercepted six passes, caused three fumbles and had eight tackles for losses ... Was named to the 5A Preseason All-State team by the Atlanta Journal Constitution and was selected to play in the Rising Seniors All-Star game.

### PERSONAL

Khalil Jamar Ladler ... Born May 2, 1998 in Stone Mountain, Ga. ... Son of Kenneth and Erica Ladler ... Has two older sisters, Kenisha and Kahliah, and an older brother, Kenneth ... Majoring in criminology.



### 2015

Joined the team for spring practice after enrolling in January.

### MISSISSIPPI DELTA

Coached by Jeff Tatum at Mississippi Delta CC ... Rated as a 3-star recruit by 247Sports and was listed as the No. 8 JUCO offensive tackle ... Listed as a 3-star prospect by Rivals ... A 3-star recruit by ESPN Recruiting.

### HIGH SCHOOL

Played just one year of football at Huffman, his senior season, as his main sport was basketball.

### **PERSONAL**

Demetri J Moore ... Born July 2, 1996 in Cincinnati, Ohio ... Son of Melvin Bostic and Raquel Moore ... Has two younger brothers, Donovan and Devonte, and younger sister, Dominique ... Majoring in studio art, graphic design.



### HIGH SCHOOL

Coached by John White at Bayside ... Ranked as a three-star recruit by Rivals, 247Sports and ESPN... Listed as No. 39 wide receiver in the country by ESPN ... Rated the No. 17 best recruit in the state of Virginia by 247Sports and No. 20 by Rivals ... Two-way starter who in 2015 finished with 40 receptions for 801 yards and 11 TDs at wide receiver ... Earned a First Team All-Tidewater as a defensive back.




### HIGH SCHOOL

Coached by Mike Smith at Hampton ... Named the Daily Press' Offensive Player of the Year ... Named Second Team Class 5A All-State - Defensive Back ... Ranked as a three-star athlete by all four major recruiting services ... Listed the No. 19 best athlete prospect in the state of Virginia and the 49th best at his position in his class by 247Sports ... Compiled 2,370 total yards of offense and had 39 touchdowns — 18 rushing, 20 passing and one on an interception return as a safety ... Became the third player in Peninsula District history to both rush and pass for 1,000 yards in a single season.



### HIGH SCHOOL

Coached by Nick Strom at Camden Catholic ... Rated a three-star recruit by 247Sports, Scout and Rivals ... Scout ranks him No. 2 by position in the state of New Jersey, while Rivals has him ranked the No. 21 overall athlete in the state and 247Sports has him No. 28 ... As a quarterback, threw for 1,569 yards and 13 touchdowns his senior season (to only six interceptions) and ran for 262 yards and four scores ... On defense, had 16 tackles, five interception and four pass break-ups ... Was a Second Team All non-public selection.



### HIGH SCHOOL

Coached by Phil Padgett and Charlie Dempsey at Southwest-Onslow  $\dots$  Ranked the No. 36 player in the state of North Carolina and the No. 74 overall as a defensive end in the country by ESPN  $\dots$  Listed No. 27 by

position in the country and No. 24 in the state by 247Sports ... Scout ranks him the fourth-best defensive end in the state and No. 124 in the country, while Rivals lists him overall at No. 24 in the state and No. 27 overall by position... As a junior, had 71 tackles, 15.5 sacks and 11 more tackles for a loss at Southwest Onslow High.

VIRGINIA TECH HOKIES ///

### PERSONAL

Jimmie Lee Taylor, IV ... Born April 19, 1998 in Fort Worth, Texas ... Son of Jimmy Lee Taylor, III ... Has an older sister, Jazsman, and a younger brother, Kenneth ... Majoring in business.



### HIGH SCHOOL

Lettered two times for Coach Jason Estep at Charlotte Christian ... Named NCISAA All-State and All-Conference... Named to Southeast Super-Region Team... Helped lead his team to two state championships.

### PERSONAL

Jackson Taylor VanSickle ... Born Jan. 21, 1997 in Salem, Mass. ... Son of Eric and Laura VanSickle ... Has two siblings: Christian and Sarah ... Majoring in business.





# **2016 VIRGINIA TECH ROSTERS**

## **NUMERICAL**

### No. Name Pos. Isaiah Ford WR 1 2 **Dwayne Lawson** QB 2 Tyree Rodgers DB **Greg Stroman** DB 3 Ken Ekanem DE Jerod Evans QB 5 Cam Phillips WR 6 FS Mook Reynolds 7 TE **Bucky Hodges** 8 Phil Patterson WR 9 Khalil Ladler СВ 9 **Brenden Motley** QB 11 Jack Click QB 12 Josh Jackson QB 13 **Chris Durkin** ΤE **Tavante Beckett** 14 LB 15 Sean Daniel WR 16 Coleman Fox RB 17 Jahque Alleyne FS 18 Raymon Minor LB 19 Chuck Clark DB 20 Deon Newsome WR 21 Reggie Floyd DR 22 Terrell Edmunds ROV 23 Der'Woun Greene FS 24 **Anthony Shegog** LB 26 DB Jovonn Quillen 27 Shawn Payne CB 28 Shai McKenzie RB 28 **Curtis Williams** СВ 29 Tyler Fitzgerald WR 29 DuWayne Johnson CB 30 **Eron Carter** LB 30 Jordan Jefferson WR 31 **Brandon Facyson** CB 32 Steven Peoples FB 33 Deshawn McClease RB 34 Travon McMillian RB 35 СВ Erikk Banks 35 Michael Santamaria K WR 38 Alden Carpenter 37 Johnathan Galante LB WR 39 Javlen Bradshaw 39 **Tyrone Thornton** 40 Emmanual Belmar LB 41 Trey Skeens FB 42 Elisha Boyd СВ 42 Marshawn Williams RB 43 **Seth Dooley** DE 45 Sam Rogers FΒ 46 Joey Slye K 47 DE **Darius Fullwood** 48 D.J. Reid RB 49 Tremaine Edmunds LB 50 Patrick Kearns OL 50 **Jamieon Moss** ΙR 51 Silas Dzansi OL Harry Lewis DT

## **ALPHABETICAL**

No.	Name	vl	Pos.	Ht.	Wt.	CI.	Hometown	High School/Last School
17	Jahque Alleyne	1	FS	6-1	175	So.	Virginia Beach, Va.	Ocean Lakes
63	Daniel Bailey	-	OL	6-4	296	r-Fr.	Abingdon, Va.	Abingdon
35	Erikk Banks	-	СВ	5-10	173	r-Jr.	Coeburn, Va.	Eastside
60	Woody Baron	3	DT	6-1	275	Sr.	Nashville, Tenn.	Brentwood Academy
14	Tavante Beckett	-	LB	6-0	215	Fr.	Chesapeake, Va.	Indian River
40	Emmanual Belmar	-	LB	6-2	230	Fr.	Suwanee, Ga.	Collins Hill
42	Elisha Boyd	-	СВ	6-0	175	r-So.	Newport News, Va.	Heritage
39	Jaylen Bradshaw	-	WR	6-1	198	r-So.	Chesapeake, Va.	Oscar Smith
82	Xavier Burke	-	TE	6-2	270	r-Fr.	Lawrenceville, Va.	Brunswick/Fork Union
89	Wright Bynum	-	LS	6-4	230	r-Fr.	Columbia, S.C.	Ben Lippen
59	Joe Callas	-	LS	6-0	197	r-Fr.	Chantilly, Va.	Westfield
52	Austin Cannon	-	OL	6-3	315	Fr.	Mechanicsville, Va.	Atlee/Fork Union
38	Alden Carpenter	-	WR	6-1	192	Jr.	Leesburg, Va.	Tuscarora/Sacred Heart/Fork Union
86	C.J. Carroll	-	WR	5-7	165	r-So.	Olney, Md.	Our Lady of Good Counsel
30	Eron Carter	-	LB	6-2	230	Fr.	Palatka, Fla.	Palatka
65	Matt Christ	-	OL	6-4	274	r-Fr.	Sterling, Va.	Dominion
61	Kyle Chung	-	OL	6-4	290	r-Jr.	Ponte Vedra Beach,	Fla. Ponte Vedra
19	Chuck Clark	3	DB	6-1	204	Sr.	Suffolk, Va.	King's Fork
11	Jack Click	-	QB	6-3	216	r-Fr.	Glen Allen, Va.	Deep Run/Fork Union
72	Augie Conte	3	OL	6-6	303	r-Sr.	Richmond, Va.	Blessed Sacrament Huguenot
85	Chris Cunningham	-	TE	6-2	242	r-Fr.	Jacksonville, Fla.	Atlantic Coast
15	Sean Daniel	-	WR	5-10	175	Fr.	Chesapeake, Va.	Oscar Smith
88	Divine Deablo	-	WR	6-3	210	Fr.	Winston-Salem, N.C	. Mount Tabor
81	Samuel Denmark	-	WR	6-0	182	Fr.	Hanahan, S.C.	Hanahan
43	Seth Dooley	2	DE	6-6	239	r-Jr.	Salem, Va.	Glenvar
13	Chris Durkin	-	TE	6-4	232	r-So.	Poland, Ohio	Ursuline
51	Silas Dzansi	-	OL	6-5	270	Fr.	Woodbridge, Va.	C.D. Hylton
22	Terrell Edmunds	1	ROV	6-1	201	r-So.	Danville, Va.	Dan River
49	Tremaine Edmunds	1	LB	6-5	236	So.	Danville, Va.	Dan River
4	Ken Ekanem	3	DE	6-3	255	r-Sr.	Centreville, Va.	Centreville
4	Jerod Evans	-	QB	6-4	235	Jr.	Dallas, Texas	Mansfield/Trinity Valley CC
31	Brandon Facyson	2	CB	6-2	191	r-Jr.	Newnan, Ga.	Northgate
29	Tyler Fitzgerald	-	WR	5-9	175	r-Fr.	Midlothian, Va.	Cosby
21	Reggie Floyd	-	DB	6-0	200	Fr.	Manassas, Va.	Stonewall Jackson
1	Isaiah Ford	2	WR	6-2	190	Jr.	Jacksonville, Fla.	Trinity Christian
16	Coleman Fox	-	RB	5-11	192	r-Fr.	Salem, Va.	Salem
47	Darius Fullwood	-	DE	6-4	262	r-Fr.	College Park, Md.	Our Lady of Good Counsel
37	Johnathan Galante	1	LB	5-9	210	r-Jr.	Blacksburg, Va.	Christiansburg/Bluefield College
64	Eric Gallo	2	OL	6-2	297	Jr.	Richboro, Pa.	Council Rock South
23	Der'Woun Greene	2	FS	5-11	194	r-Sr.	Portsmouth, Va.	Woodrow Wilson
80	Casey Harman	-	TE	6-4	240	r-Fr.	Swords Creek, Va.	Honaker
55	Jarrod Hewitt	-	DL	6-1	290	Fr.	Venice, Fla.	Venice
94	Trevon Hill	-	DE	6-5	234	r-Fr.	Virginia Beach, Va.	Salem
7	Bucky Hodges	2	TE	6-7	245	r-Jr.	Virginia Beach, Va.	Salem
76	Jarrett Hopple	-	OL	6-6	280	Fr.	Suffolk, Va.	Nansemond River
75	Zachariah Hoyt	-	OL	6-5	286	Fr.	Salem, Va.	Salem
56	Sean Huelskamp	2	LB	6-1	207	r-Jr.	Centreville, Va.	Chantilly
12	Josh Jackson	-	QB	6-2	207	Fr.	Ann Arbor, Mich.	Saline
56	T.J. Jackson	-	OL	6-3	330	Fr.	Cumberland, Va.	Cumberland County
30	Jordan Jefferson	-	WR	5-10	168	Fr.	Goochland, Va.	Goochland
29	DuWayne Johnson	-	СВ	6-2	180	r-Fr.	Washington, D.C.	H.D. Woodson
50	Patrick Kearns	-	OL	6-5	280	Fr.	Adairsville, Ga.	Darlington School
68	Connor Kish	-	OL	6-2	280	r-Fr.	Oceanside, Calif.	El Camino
70	Kevin Kish	-	OL	6-2	280	r-Fr.	Oceanside, Calif.	El Camino
61	Joe Koshuta	-	LB	6-2	240	r-Fr.	Vienna, Va.	Madison
83	Eric Kumah	-	WR	6-2	203	Fr.	Woodbridge, Va.	Forest Park
9	Khalil Ladler	-	CB	5-11	178	Fr.	Stone Mountain, Ga	. IMG Academy
2	Dwayne Lawson	-	QB	6-6	230	So.	Tampa, Fla.	Hillsborough











VIRGINIA TECH HOKIES

N.	Name	D	Na	Nama		Dee		1474	CI.	Hamataum	High Cabaal (Last Cabaal
No.	Name	Pos.		Name	vl -	Pos.	Ht.	Wt.	CI.	Hometown	High School/Last School
52	Austin Cannon	OL	51	Harry Lewis		DT	6-0	270	r-Fr.	Hampton, Va.	Phoebus
53 54	Trent Young	LB LS	90	Mitchell Ludwig Deshawn McClease	2	P RB	5-11 5-9	200 177	r-Jr. r-Fr.	Abingdon, Va. Chesapeake, Va.	Abingdon Oscar Smith
54	Chaska Moon Andrew Motuapuaka		28	Shai McKenzie	1	RB	5-9 5-11	215	So.	Washington, Pa.	Washington
55	Jarrod Hewitt	DL	71	Jonathan McLaughlin		OL	6-5	292	Sr.	Mauldin, S.C.	Mauldin/Fork Union
56		LB	34	Travon McMillian	1	RB	6-0	200	r-So.	Woodbridge, Va.	C.D. Hylton
56	T.J. Jackson	OL	99	Vinny Mihota	1	DL	6-5	270	r-So.	Fredericksburg, Va.	Massaponax
57	Wyatt Teller	OL	18	Raymon Minor	-	LB	6-2	221	r-So.	Ashland, Va.	Benedictine
58	Colt Pettit	OL	66	Billy Ray Mitchell		OL	6-4	286	r-So.	Westwood, N.J.	Paramus Catholic
58	Zack Treser	LB	54	Chaska Moon	-	LS	6-0	249	r-Fr.	Wake Forest, N.C.	Wake Forest
59	Joe Callas	LS	77	Demetri Moore	-	OL	6-5	305	Jr.	Fairborn, Ohio	Huffman/Mississippi Delta CC
60	Woody Baron	DT	50	Jamieon Moss	2	LB	6-2	220	r-Jr.	Elizabeth City, N.C.	Northeastern
61	Kyle Chung	OL	9	Brenden Motley	2	QB	6-3	225	r-Sr.	Christiansburg, Va.	Christiansburg
61		LB	54	Andrew Motuapuaka	2	LB	6-0	235	r-Jr.	Virginia Beach, Va.	Salem
62	D'Andre Plantin	OL	20	Deon Newsome	2	WR	5-11	187	r-Jr.	Hampton, Va.	Hampton
63	Daniel Bailey	OL	69	Yosuah Nijman	1	OL	6-8	298	So.	Maplewood, N.J.	Columbia/Fork Union
64	Eric Gallo	OL	67	Parker Osterloh	1	OL	6-8	336	r-Jr.	Williamsburg, Va.	Warhill
65	Matt Christ	OL	8	Phil Patterson	-	WR	6-2	185	Fr.	Virginia Beach, Va.	Bayside
66	Billy Ray Mitchell	OL	27	Shawn Payne		СВ	6-3	185	So.	Chesterfield, Va.	L.C. Bird
67	Parker Osterloh	OL	32	Steven Peoples	1	FB	5-9	218	So.	Galax, Va.	Galax/Fork Union
68	Connor Kish	OL	58	Colt Pettit		OL	6-4	298	r-So.	Deshler, Ohio	Patrick Henry
69	Yosuah Nijman	OL	74	Braxton Pfaff	-	OL	6-5	295	r-So.	Lynchburg, Va.	Liberty Christian Academy
70	Kevin Kish	OL	5	Cam Phillips	2	WR	6-1	198	Jr.	Laurel. Md.	DeMatha
71	Jonathan McLaughlin		62	D'Andre Plantin	-	OL	6-5	290	r-Fr.	Norcross, Ga.	Norcross
72	Augie Conte	OL	26	Jovonn Quillen		DB	6-2	195	Fr.	Hampton, Va.	Hampton
74	Braxton Pfaff	OL	48	D.J. Reid	-	RB	6-1	240	r-So.	Chester, Va.	Thomas Dale/Fork Union
75	Zachariah Hoyt	OL	92	Matt Reinhart	-	LB	6-2	225	r-Fr.	Shoemakersville, Pa.	Berks Catholic
76	Jarrett Hopple	OL	6	Mook Reynolds	1	FS	6-1	184	So.	Greensboro, N.C.	Northern Guilford
77	Demetri Moore	OL	2	Tyree Rodgers	-	DB	6-1	180	Fr.	Camden, N.J.	Camden Catholic
79	Tyrell Smith	OL	90	Dalton Roe	-	DT	6-1	235	r-Jr.	Williamsburg, Va.	Jamestown
80	•	TE	45	Sam Rogers	3	FB	5-10	228	Sr.	Mechanicsville, Va.	Hanover
81	Samuel Denmark	WR	35	Michael Santamaria		K	5-8	168	r-So.	Athens, Ga.	Athens Academy
82	Xavier Burke	TE	97	Tim Settle	-	DT	6-3	344	r-Fr.	Manassas, Va.	Stonewall Jackson
83	Eric Kumah	WR	24	Anthony Shegog	2	LB	6-3	212	r-Jr.	Stafford, Va.	North Stafford
85		TE	41	Trey Skeens	-	FB	6-0	215	r-Fr.	Wytheville, Va.	George Wythe
86	•	WR	46	Joey Slye	2	K	6-1	207	Jr.	Stafford, Va.	North Stafford
87	Colton Taylor	LS	79	Tyrell Smith	-	OL	6-3	292	r-Fr.		Don Bosco Prep/Cushing Academy (Mass.)
88	Divine Deablo	WR	91	Steve Sobczak	-	DT	6-1	300	r-So.	Milford, Va.	Massaponax
89		LS	3	Greg Stroman	2	DB	6-1	170	Jr.	Bristow, Va.	Stonewall Jackson
89	Devin Wilson	WR	87	Colton Taylor	1	LS	6-1	212	r-Jr.	Salem, Va.	Salem
90	Mitchell Ludwig	Р	96	Jimmie Taylor	-	DE	6-3	225	Fr.	Jacksonville, N.C.	Southwest-Onslow
90	Dalton Roe	DT	57	Wyatt Teller	2	OL	6-5	304	r-Jr.	Bealeton, Va.	Liberty
91	Steve Sobczak	DT	39	Tyrone Thornton	-	DB	5-10	190	r-Fr.	Boston, Mass.	Newton South
92		LB	58	Zack Treser	-	LB	6-4	221	r-Fr.	Blacksburg, Va.	Blacksburg
93	Jackson VanSickle		93		-	K	6-1	205	r-Fr.	Charlotte, N.C.	Charlotte Christian
94		DE	98	Ricky Walker	1	DT	6-2	288	r-So.	Hampton, Va.	Bethel
95		DT	28	Curtis Williams	-	СВ	5-9	167	r-Jr.	Amelia, Va.	Amelia County
96	Jimmie Taylor	DE	42	Marshawn Williams		RB	5-11	239	r-So.	Hampton, Va.	Phoebus
97	Tim Settle	DT	95	Nigel Williams	3	DT	6-4	295	r-Sr.	Richmond, Va.	Benedictine
98		DT	89	Devin Wilson	-	WR	6-4	190	Sr.	McKees Rocks, Pa.	Montour
99	Vinny Mihota	DL	53	Trent Young	1	LB	5-10	212	r-So.	Richmond, Va.	Douglas Freeman

## PRONUNCIATION GUIDE

JAHQUE ALLEYNE	. jah-KAY ALLEN
ZOHN Burden (Coach)	ZONN
Augie CONTE	CON-tee
Brad CORNELSEN (Coach)	CORNELL-son
TERRELL Edmunds	TARE-el
Ken EKANEM	ee-CAN-um
JEROD Evans	juh-ROD
Brandon FACYSON FAY-sun (rhy	mes with Jason)
HOUSHUN Gaines	HOW-shun
Johnathan GALANTE	guh-LAHN-tay

DER'WOUN Greene	DARE-ee-on
Sean HUELSKAMP	HULES-camp
DuWAYNE Johnson	Dwayne
Joe KOSHUTA	CO-SHOOT-uh
KHALIL Ladler	kuh-LEAL
SHAI McKenzie	SHY
Travon McMILLIAN	mick-MILL-en
Vinny MIHOTA	muh-HOE-ta
RAYMON Minor	RAY-mahn
JAMIEON Moss	JAY-mee-on

Andrew MOTUAPUAKA . mo-TOO-uh-poo-WAH-kuh
YOSUAH NIJMANYOSH-u-ah NYJ-man
Parker OSTERLOHOH-ster-low
Colt PETTIT PEH-tit
Braxton PFAFF FAFF
Anthony SHEGOGshih-GOG
James SHIBEST (Coach)SHE-best
Steve SOBCZAK SOB-check
HOLMON Wiggins WHOLE-mon



# **2015 HONORS & AWARDS**

### **CB** Adonis Alexander

Fr. All-American Second Team, S - Pro Football

VaSID Second Team, CB

### **CB** Chuck Clark

All-ACC Academic VaSID Second Team, DB ACC Defensive Back of the Week - Nov. 30 All-ACC Third Team, Phil Steele All-ACC Fourth Team, Athlon Sports

### **LB Deon Clarke**

All-ACC Second Team, Athlon Sports All-ACC Third Team, Phil Steele

### **RB J.C. Coleman**

All-ACC Fourth Team, Athlon Sports

### **OL Augie Conte**

All-ACC Academic

### **DE Ken Ekanem**

All-ACC Third Team, DL - Phil Steele Lombardi Award Watch List All-ACC First Team, Athlon Sports All-ACC First Team, Phil Steele

### **CB** Brandon Facyson

All-ACC Academic All-ACC Second Team, Athlon Sports All-ACC Second Team, Phil Steele

### **CB Kendall Fuller**

Thorpe Award Watch List Walter Camp Award Watch List Bednarik Award Watch List Preseason First-Team All-American, ESPN.com Preseason Second-Team All-American, Sl.com First-Team Preseason All-American, Athlon Sports First-Team Preseason All-American, Phil Steele All-ACC Preseason Team, ACC Media, ESPN.com, Athlon Sports, Phil Steele

### **WR** Isaiah Ford

Independence Bowl Offensive MVP All-ACC First Team, WR - Phil Steele All-ACC First Team, WR - Associated Press ACC All Conference First Team, WR - Coaches' All-ACC First Team, WR - Pro Football Focus ACC All Conference First Team, WR - ACSMA VaSID First Team, WR ACC Receiver of the Week - Nov. 30 ACC All-Conference - Midseason, ESPN.com Bilentnikoff Watch List - Midseason All-ACC Third Team, Athlon Sports All-ACC Third Team, Phil Steele

### **OL Eric Gallo**

All-ACC Academic

### OL Wade Hansen

All-ACC First Team, OT - Pro Football Focus

### **TE Bucky Hodges**

@VT\_Football @vthokiefootball A HokiesFB

All-ACC Second Team, TE - Phil Steele SI.com All-American Team Honorable Mention, TE ACC All Conference Second Team, TE - Coaches' All-ACC Second Team, TE - Pro Football Focus ACC All Conference Third Team, TE - ACSMA

VaSID First Team, TE Mackey Award semi-finalist

Mackey TE of the Week, Honorable Mention - Oct. 28 Mackey Award Midseason Watch List

Mackey Award Watch List

Third-Team Preseason All-American, Phil Steele Fourth-Team Preseason All-American,

Athlon Sports

All-ACC Preseason Team, ACC Media All-ACC Preseason Team, ESPN.com All-ACC First Team, Athlon Sports All-ACC First Team, Phil Steele

### P A.J. Hughes

Ray Guy Award nominee

### **DT Luther Maddy**

All-ACC Second Team, DL - Phil Steele All-ACC First Team, DL - Associated Press SI.com All-American Team Honorable Mention, DT ACC All Conference Second Team, DT - Coaches' 2016 East-West Shrine game participant ACC All Conference First Team, DT - ACSMA Defensive Lineman of the Year - TD Club of Richmond VaSID Second Team, DL

ACC All-Conference - Midseason, ESPN.com Lombardi Award Watch List Danny Wuerffel Award All-ACC Preseason Team, ACC Media

All-ACC Preseason Team, ESPN.com All-ACC First Team, Athlon Sports

### TE Ryan Malleck

Mackey Award Watch List

### DT Corey Marshall

ACC All Conference honorable mention, DT -Coaches'

ACC All Conference honorable mention, DT -**ACSMA** 

All-ACC Second Team, Athlon Sports All-ACC Second Team, Phil Steele

### OL Jonathan McLaughlin

All-ACC Second Team, Athlon Sports All-ACC Fourth Team, Phil Steele

### **RB Travon McMillian**

All-ACC Third Team, RB - Phil Steele ACC All Conference honorable mention, RB -Coaches'

ACC All Conference Third Team, RB - ACSMA VaSID Offensive Rookie of the Year VaSID Second Team, RB

### DE Dadi Nicolas

ACC All Conference Third Team, DE - Coaches' 2016 Reese's Senior Bowl participant Lombardi Award Watch List

Bednarik Award Watch List

Fourth-Team Preseason All-American,

Athlon Sports

Fourth-Team Preseason All-American, Phil Steele

All-ACC Preseason Team, ACC Media

All-ACC Preseason Team, ESPN.com

All-ACC First Team, Athlon Sports

All-ACC First Team, Phil Steele

### K Joey Sive

All-ACC Second Team, K - Pro Football Focus Lou Groza Award semifinalist

### **CB** Greg Stroman

All-ACC Third Team Specialist, Athlon Sports

### **OL** Wyatt Teller

All-ACC Second Team, OG - Pro Football Focus All-ACC First Team, Athlon Sports

### **OFFENSIVE LINE**

Semi-finalist for The Joe Moore Award

Italics = Preseason



# 2015 REVIEW





# **2015 STATISTICS**

RECORD & RESULTS		0\	VERAL	L	номе	<u> </u>	AWA	Y I	NEUTRAL	RUSHING		GP	Att	Gain	Loss	Net	Avg	TD	Long	Avg/G
All Games			7-6		2-4		4-2		1-0	Travon McMillian		13	200	1098	56	1042	5.2	7	63	80.2
Conference			4-4		1-3		3-1		0-0	Sam Rogers		13	61	271	11	260	4.3	2	29	20.0
Non-Conference <b>Date</b>	Onnonon		3-2		1-1		1-1 <b>Sco</b>	**	1-0	Brenden Motley J.C. Coleman		10 12	88 48	367 214		224 210	2.5 4.4	3 1	22 13	22.4 17.5
	Opponen #1 OHIO				L		24-4		<b>Attend</b> 65632	Trey Edmunds		13	47	196		185	3.9	3	35	14.2
	FURMAN	OIMIL			w		42		60118	Dwayne Lawson		5	14	60		55	3.9	1	10	11.0
	at Purdue				W		51-2		45759	Isaiah Ford		13	7	51	0	51	7.3	0	10	3.9
	at East Ca				L		28-3		50514	Shai McKenzie		2	13	51	1	50	3.8	0	11	25.0
'	PITTSBUF				L		13-1		49120	Bucky Hodges		13	5	27			5.4	1	16	2.1
'	NC STATE at Miami (I				W		28-1 20-3		61183 50787	Chris Durkin		4	4 1	25 24		25	6.2	0	9	6.2 1.8
	#23 DUKI				L (401	_)	43-4		63257	Cam Phillips Greg Stroman		13 13	7	16		24 12	24.0 1.7	0	24 6	0.9
	at Boston		е		W	,	26-		28108	A.J. Hughes		13	1	0		-4	-4.0	0	0	-0.3
	at Georgia				W		23-2		48522	Michael Brewer		8	37	71	151	-80	-2.2	1	16	-10.0
'	#12 NOR	TH CA	ROLIN	IA	L (OT)	)	27-3		65632	TEAM		11	12	0		-11	-0.9	0	0	-1.0
	at Virginia vs Tulsa				W		23-2 55-8		53777 31289	Total		13	545	2471	401	2070	3.8	19	63	159.2
* indicates conference					vv		30-0	J2	31209	Opponents		13	514	2713	364	2349	4.6	22	80	180.7
SCORE BY QUARTERS	5 1st	2nd	3rd	4th	ОТ	2 <b>O</b> T	зот	40T	TOTAL	PASSING Michael Brewer	<b>G</b> 8	10	<b>Effic</b> 7.94		Att-Int 216-7	Pct 58.3	<b>Yds</b> 1703	<b>TD</b> 13		Avg/G 212.9
Virginia Tech	85	123	74	99	6	7	3	6	403	Brenden Motley	10		8.85		164-7	56.1	1155	11	61	115.5
Opponents	117	47	77	74	9	7	3	8	342	Dwayne Lawson	5		0.93	02	3-9-0	33.3	51	0		10.2
TEAM STATISTICS						VT			OPP	Isaiah Ford	13		8.80		1-2-0	50.0	14	0		1.1
SCORING						03			342	Sam Rogers	13	10	4.60		1-2-0	50.0	13	0		1.0
Points Per Game						1.0			26.3	TEAM	11		0.00		0-1-0	0.0	0	0		0.0
Points Off Turnovers						85			65	Total	13		2.19		94-14	56.6	2936	24		225.8
FIRST DOWNS Rushing						.61 18			238 101	Opponents	13		9.25		53-10	49.6	2459	18		189.2
Passing					1	23			108	RECEIVING Isaiah Ford		<b>G</b> 13		<b>lo.</b> 75	<b>Yds</b> 1164	Avg 15.5			Long 75	Avg/G 89.5
Penalty VADDACE						20			29	Cam Phillips		13		49	582	11.9		2	60	44.8
RUSHING YARDAGE Yards gained rushing						70 71			2349 2713	Bucky Hodges		13		40	530	13.2		3	46	40.8
Yards lost rushing						01			364	Ryan Malleck		13		21	289	13.8		2	71	22.2
Rushing Attempts						45			514	Sam Rogers		13		16	193	12.1		2	51	14.8
Average Per Rush						3.8			4.6	Travon McMillian	1	13		12 3	64	5.3		1	19 31	4.9
Average Per Game					15				180.7	Kalvin Cline J.C. Coleman	1	9 12		2	38 21	12.7 10.5		)	11	4.2 1.8
TDs Rushing PASSING YARDAGE						19 36			22 2459	Michael Brewer		8		1	14	14.0		)	14	1.8
Comp-Att-Int				22	23-394-			179	5-353-10	Kevin Asante	1	11		1	13	13.0	(	)	13	1.2
Average Per Pass						7.5			7.0	Brenden Motley		10		1	13	13.0		)	13	1.3
Average Per Catch						3.2			14.1	Trey Edmunds	1	13		1	8	8.0		)	8 7	0.6
Average Per Game TDs Passing					22	5.8 24			189.2 18	Demitri Knowles <b>Total</b>	4	2 1 <b>3</b>	2	1 <b>23</b>	7 <b>2936</b>	7.0 <b>13.2</b>		) 1	7 <b>5</b>	3.5 <b>225.8</b>
TOTAL OFFENSE					50	06			4808	Opponents		13		<b>7</b> 5	2459	14.1			58	189.2
Total Plays						39			867											
Average Per Play						5.3			5.5	PUNT RETURNS			No.		Yds		Avg		TD	Long
Average Per Game					38				369.8	Greg Stroman			31		241		7.8		1	67
KICK RETURNS: #-Ya PUNT RETURNS: #-Ya					34-7 32-2				25-512 19-54	Terrell Edmunds Anthony Shegog			1 0		19 15		19.0 0.0		0 1	0 15
INT RETURNS: #-Yard					10-				14-110	Total			32		275		8.6		2	67
KICK RETURN AVERA						2.3			20.5	Opponents			19		54		2.8		0	14
PUNT RETURN AVER						8.6 1.2			2.8 7.9	INTERCEPTIONS			No.		Yds		Avg		TD	Long
FUMBLES-LOST	<i>1</i> L					6-7			31-15	Adonis Alexander			4		-4		-1.0		0	
PENALTIES-Yards					96-8	116			95-751	Greg Stroman			2		-2		-1.0		0	0
Average Per Game						2.8			57.8	Desmond Frye			1		0		0.0		0	C
PUNTS-Yards					71-30				76-3107 40.9	Andrew Motuapu	aka		1		18		18.0		1	18
Average Per Punt Net punt average						2.3 8.7			35.2	Chuck Clark			1		0		0.0		0	C
KICKOFFS-Yards					76-48				65-4140	Sean Huelskamp Total			1 <b>10</b>		0 <b>12</b>		0.0 <b>1.2</b>		0 <b>1</b>	18
Average Per Kick					6	3.2			63.7	Opponents			14		110		7.9		1	43
Net kick average	2016					9.7			40.9	- Phonouro									•	70
TIME OF POSSESSIC					31:				28:33	KICK RETURNS			No.		Yds		Avg		TD	Long
3RD-DOWN Conversions 3rd-Down Pct	10112				74/1 38	93 8%			63/188 34%	Der'Woun Green	е		16		438		27.4		0	82
4TH-DOWN Conversi	ions					/13			10/20	J.C. Coleman			9		170		18.9		0	25
4th-Down Pct					6:	2%			50%	Travon McMillian			5		88		17.6		0	24
SACKS BY-Yards					26-1				34-254	Kevin Asante <b>Total</b>			4 <b>34</b>		61 <b>757</b>		15.2 <b>22.3</b>		0 <b>0</b>	17 <b>82</b>
MISC YARDS	ODED					1			24	Opponents			25		512		20.5		0	56
TOUCHDOWNS SCO					23-	48 31			42 16-22	• • • • • • • • • • • • • • • • • • • •										
ON-SIDE KICKS	•					0-2			0-1	FUMBLE RETURN	NS		No.		Yds		Avg		TD	Long
RED-ZONE SCORES					5-52) 8'	7%			-40) 88%	Mook Reynolds			1		17		17.0		0	17
RED-ZONE TOUCHD	OWNS				3-52) 6				-40) 60%	Terrell Edmunds			1		9		9.0		0	9
PAT-ATTEMPTS ATTENDANCE				(44	1-45) 91 3649			(38-	-39) 97%	Chuck Clark	oko		1		20		20.0		1	20
Games/Avg Per Gam	ne				6/608				277467 6/46244	Andrew Motuapu <b>Total</b>	aKa		1 <b>4</b>		34 <b>80</b>		34.0 <b>20.0</b>		1 <b>2</b>	34 <b>34</b>
Neutral Site Games					2.000				1/31289	Opponents			2		91		45.5		1	90
10/						_		_												



105

	SCORING Joey Slye Isaiah Ford Travon McMillian Bucky Hodges	<b>TD</b> 0 11 8 7	0 23-30 41-42 0-0 11 0-0 0-0 0-0 8 0-0 0-0 1-1 7 0-0 0-0 0-0		0 41-42 0-0 0 0-0 0 0 110 0 0-0 0-0 0 0-0 0 0 66 0 0-0 1-1 0 0-0 0 0 50 0 0-0 0-0 0 0-0 0 0 42						PUNTING A.J. Hughes TEAM Total Opponents	No. 70 1 71 76	Yds 3002 0 <b>3002</b> 3107	60 0 <b>60</b> 69	<b>TB</b> 10 0 <b>10</b> 8	<b>Blkd</b> 5 0 1 1 5 1				
	Sam Rogers Trey Edmunds	4 3	0-0 0-0	0-0 0-0		0	0-0 0-0	0	0	24 18	KICKOFFS	No.	Yds	Avg	ТВ	ОВ	Retn	Net	YdLn	$\triangleleft$
	Brenden Motley Ryan Malleck	3 2	0-0 0-0	0-0 0-0		0	0-1 0-0	0	0	18 12	Joey Slye	74	4707	63.6	51	0				S
	Cam Phillips	2	0-0	0-0		0	0-0	0	0	12	Michael Santamaria Total	2 <b>76</b>	100 <b>4807</b>	50.0 <b>63.2</b>	0 <b>51</b>	0 <b>0</b>	512	39.7	25	
	Andrew Motuapuaka		0-0	0-0		0	0-0	0	0	12	Opponents	65	4140	63.7	29	2	757	40.9	24	
	Chuck Clark Greg Stroman	1 1	0-0 0-0	0-0 0-0		0	0-0 0-0	0	0	6 6				_						
	Anthony Shegog	1	0-0	0-0	0-0	0	0-0	0	0	6	ALL PURPOSE	<u>G</u>	Rush	Rec	PR	KOR	<u>IR</u>		Avg/G	
	Dwayne Lawson Michael Brewer	1 1	0-0 0-0	0-0 0-0		0	0-0 0-1	0	0	6 6	Isaiah Ford Travon McMillian	13 13	51 1042	1164 64	0	0 88	0	1215 1194	93.5 91.8	
	J.C. Coleman	1	0-0	0-0		0	0-0	0	0	6	Cam Phillips	13	24	582	0	0	0	606	46.6	$\circ$
	Michael Santamaria	0	0-1	3-3		0	0-0	0	0	3	Bucky Hodges Sam Rogers	13 13	27 260	530 193	0	0	0	557 453	42.8 34.8	Ш
	<b>Total</b> Opponents	<b>48</b> 42	<b>23-31</b> 16-22	<b>44-45</b> 38-39		<b>0</b> 1	<b>0-2</b> 1-1	<b>0</b> 0	0	<b>403</b> 342	Der'Woun Greene	11	0	0	0	438	0	438	39.8	$\leq$
											J.C. Coleman	12	210	21	0	170	0	401	33.4	0
	Michael Brewer	<u>G</u> 8	Pla	i <b>ys</b> 53	-80	1700		<b>Total</b> 1623		Avg/G 202.9	Ryan Malleck Greg Stroman	13 13	0 12	289 0	0 241	0	0 -2	289 251	22.2 19.3	
	Brenden Motley	10		52	224	115		1379		137.9	Brenden Motley	10	224	13	0	0	0	237	23.7	
	Travon McMillian	13		00	1042	(		1042		80.2	Trey Edmunds Kevin Asante	13 11	185 0	8 13	0	0 61	0	193 74	14.8 6.7	
	Sam Rogers J.C. Coleman	13 12		63 48	260 210	10		273 210		21.0 17.5	Dwayne Lawson	5	55	0	0	0	0	55	11.0	
	Trey Edmunds	13		47	185	Ċ		185		14.2	Shai McKenzie	2	50	0	0	0	0	50	25.0	_
	Dwayne Lawson	5		23 9	55 51	5		106		21.2	Kalvin Cline Chris Durkin	9 4	0 25	38 0	0	0	0	38 25	4.2 6.2	$\leq$
	Isaiah Ford Shai McKenzie	13 2		9 13	50	14		65 50		5.0 25.0	Terrell Edmunds	13	0	0	19	0	0	19	1.5	Щ
	Bucky Hodges	13		5	27	(		27		2.1	Andrew Motuapuaka Anthony Shegog	11 13	0	0	0 15	0	18 0	18 15	1.6 1.2	EVIEW
	Chris Durkin Cam Phillips	4 13		4 1	25 24	(		25 24		6.2 1.8	Demitri Knowles	2	0	7	0	0	0	7	3.5	2
	Greg Stroman	13		7	12	(		12		0.9	Adonis Alexander	12	0	0	0	0	-4	-4	-0.3	
	A.J. Hughes	13		1	-4	(		-4		-0.3	A.J. Hughes Michael Brewer	13 8	-4 -80	0 14	0	0	0	-4 -66	-0.3 -8.2	
	TEAM Total	11 <b>13</b>		13 <b>39</b>	-11 <b>2070</b>	293		-11 <b>5006</b>		-1.0 <b>385.1</b>	TEAM	11	-11	0	0	0	0	-11	-1.0	
	Opponents	13		67	2349	2459		4808		369.8	<b>Total</b> Opponents	<b>13</b> 13	<b>2070</b> 2349	<b>2936</b> 2459	<b>275</b> 54	<b>757</b> 512	<b>12</b> 110	<b>6050</b> 5508	<b>465.4</b> 423.7	
	FIELD GOALS I	FGM-F	GA P	ct 01-1	19 20-29	30-39	40-	49 50	-59	Lg Blk	- pp									
	Joey Slye Michael Santamaria		-30 76. 0-1 0.			8-9 0-1			0-3 0-0	48 0 0 0										2
	FG SEQUENCE	•	0 1 0.		Virginia Te		Ü			NENTS										$\bigcirc$
	Ohio State				50,(4				0110	43			N. C.							S
	Furman				45,3	39				(49)				HO						$\equiv$
	Purdue East Carolina			(35)	,53,(42),(4	6) 37				(34)			-0		-					
	Pittsburgh				(43),(4					(45),42		116			40			_		
	NC State					-		,		33),(36)			4		76	JC	DEY SLYE			
	Miami (FL) Duke			(44)	(30),(3 4),(37),67					19),(21) 38),(20)			4							
	Boston College			(47),(3	38),(32),(3	2)		,(,		43,(29)		1								()
	Georgia Tech North Carolina				(29),4 46,(32),(4	10 1)				(20)					-					0
	Virginia			(4	48),(44),(4	1)			(42),	(42),45										0
	Tulsa		!:4- £:		(27),(4	1)				(29)		1								
	Numbers in parenth	eses II	паісате п	eia goai	was made							6	16		1					
									in the second se											BEAMER
-	3	-	1	1	1		13	1				-		200	*	5				



# 2016 FOOTBALL MEDIA GUIDE

# **2015 STATISTICS**

### **DEFENSIVE LEADERS**

DETERMINE E	TTE EEABERO		—— Та	ckles —		-Sacks	Р	ass Def		─ Fumb	les —			
	GP	Solo	Ast	Total	TFL/Yds	No-Yards	Int-Yds	BrUp	QBH	Rcv-Yds	FF	Kick	Saf	
Chuck Clark	13	65	42	107	3.0-10	1.0-8	1-0	8		1-20				
Deon Clarke	12	43	34	77	10.5-37	3.0-16		4	6	1-0				
Andrew Motuapuaka	11	41	32	73	11.5-49	4.0-39	1-18	3	4	2-34	3			
Luther Maddy	13	17	40	57	7.0-27	2.5-19			3	1-0	1			
Adonis Alexander	12	37	18	55	0.5-1		44	6						
Dadi Nicolas	13	21	24	45	7.0-41	2.5-23		2	5	2-0	2			
Ken Ekanem	13	18	21	39	9.5-38	4.5-18		3	6		2			
Terrell Edmunds	13	16	18	34	1.5-2			7		1-9		1		
Brandon Facyson	13	20	11	31	1.0-1			10						
Mook Reynolds	13	20	10	30	4.0-17			1	1	2-17				
Anthony Shegog	13	16	13	29	0.5-1			2	1	2-0				
Desmond Frye	10	18	10	28			1-0	1			1			
Woody Baron	13	16	12	28	8.0-31	3.0-22			1	1-0	2			
Ronny Vandyke	13	14	12	26	2.0-2	3.3	•		1	1-0		•	·	
Donovan Riley	13	16	9	25	2.0 2	•	•	2		1-0	1	•	•	
Greg Stroman	13	16	8	24	0.5-1		22	5						
Corey Marshall	10	8	9	17	5.5-39	2.5-31			3	•	2	•	•	
Sean Huelskamp	6	7	6	13	3.5-11	1.0-8	1-0			•				
Vinny Mihota	13	4	8	12	2.5-9	1.0-5	10	•		•	1	1		
Tremaine Edmunds	13	6	5	11	2.5-7	1.0 0					'	'		
Der'Woun Greene	11	5	3	8	2.0-7	•					1	•	•	
Nigel Williams	13	5	3	8	1.5-2			1			1			
Kendall Fuller	3	3	4	7	1.0-6	1.0-6	•	1		•	1	•	•	
Dahman McKinnon	3	2	4	6	1.0-6	1.0-6		'		•	'			
Steven Peoples	13	2	3	5	1.0-1	•	•	•			•	•	•	
	13	2	3	5				•						
Joey Slye Seth Dooley	11	2	4	4	•		•			•	•			
,														
Jahque Alleyne	12	3	1	4							•			
Carson Lydon	11	2	2	4	1.0-3									
Ryan Malleck	13	1	1	2							•	•	•	
Sam Rogers	13	1	1	2										
Steve Sobczak	6		2	2										
Trey Edmunds	13	2		2										
Isaiah Ford	13	2		2	•	•								
Augie Conte	13	1		1				•		•				
Eddie D'Antuono	11		1	1	•	•	•			•				
Jonathan Galante	11	1		1										
Greg Jones	12	1		1										
Wade Hansen	13	1		1										
Joel Caleb	12		1	1										
Raymon Minor	8	1		1										
Deon Newsome	6	1		1										
Erikk Banks	2		1	1										
A.J. Hughes	13		1	1										
Brenden Motley	10	1		1										
J.C. Coleman	12		1	1										
Michael Brewer	8	1		1										
Cam Phillips	13	1		1										
Travon McMillian	13	1		1										
Jamieon Moss	12		1	1										
Total	13	459	379	838	85-336	26-195	10-12	56	31	15-80	18	2		
Opponents	13	479	536	1015	82.0-382	34-254	14-110	45	24	7-91	10	1		











# **PARTICIPATION**

Name	GP/GS	OSU	FUR	PUR	ECU	UP	ST	UM	DU	ВС	GT	NC	VA	TLS
Alexander, Adonis	12/8	XXX	XXX	START	START	START	START	START	START		XXX	XXX	START	START
Alleyne, Jahque	12/0 11/0	~~~	XXX											
Asante, Kevin Banks, Erikk	2/0	XXX 	XXX	XXX 	XXX 	XXX 			XXX 	XXX 	XXX 		XXX 	XXX
Baron, Woody	13/6	XXX	XXX	START	XXX	XXX	START	START	START	START	START	XXX	XXX	XXX
Brainard, Michael	12/0	XXX		XXX	XXX	XXX								
Brewer, Michael	8/7	START						XXX	START	START	START	START	START	START
Burke, Xavier Burns, Drew	1/0 2/0		XXX	XXX	XXX									
Caleb, Joel	12/0		XXX											
Carroll, C.J.	2/0		XXX	XXX										
Chung, Kyle	4/1	XXX	XXX	XXX			START							
Clark, Chuck	13/13	START	START	START	START	START	START	START START	START	START START	START XXX	START START	START START	START
Clarke, Deon Cline, Kalvin	12/11 9/0	START	START	START XXX	START XXX	START XXX	START XXX	XXX	START XXX	JIARI		31AR1 	JIARI 	XXX
Coleman, J.C.	12/4	START	START	XXX	START	START	XXX		XXX	XXX	XXX	XXX	XXX	XXX
Conte, Augie	13/13	START												
D'Antuono, Eddie	11/0	XXX												
Dooley, Seth Durkin, Chris	11/0 4/0	XXX												
Eberly, Josh	4/0		XXX								XXX	XXX		XXX
Edmunds, Terrell	13/8	XXX	XXX	XXX	XXX	START	XXX							
Edmunds, Tremaine	13/2	XXX	START	XXX	XXX	START								
Edmunds, Trey	13/0	XXX												
Ekanem, Ken Facyson, Brandon	13/13 13/10	START START	START XXX	START START	START START	START XXX	START XXX							
Ford, Isaiah	13/10	START	XXX	START	START	START	START							
Frye, Desmond	10/4	START	START	XXX	XXX	XXX			XXX	START	XXX	XXX	START	
Fuller, Kendall	3/3	START	START	START										
Galante, Johnathan	11/0	OTA DT	XXX	CTADT	XXX									
Gallo, Eric Greene, Der'Woun	13/13 11/0	START	START XXX	START XXX	START	START	START XXX	START						
Hansen, Wade	13/13	START												
Haynes, Jeremy	13/0	XXX												
Hodges, Bucky	13/13	START												
Huelskamp, Sean	6/2	XXX	XXX	START	START	 VVV	XXX	~~~	XXX	 VVV	XXX	 VVV		XXX
Hughes, A.J. Jones, Greg	13/0 12/0	XXX	XXX	XXX 	XXX									
Knowles, Demitri	2/0		XXX	XXX										
Lawson, Dwayne	5/0		XXX	XXX	XXX		XXX	XXX						
Lydon, Carson	11/0			XXX										
Maddy, Luther Malleck, Ryan	13/13 13/13	START START												
Marshall, Corey	10/6	XXX	START	XXX	START	START			XXX		XXX	START	START	START
McKenzie, Shai	2/0		XXX	XXX										
McKinnon, Dahman	3/0	XXX	XXX	XXX										
McLaughlin, Jonathan McMillian, Travon	13/13	START	START XXX	START START	START XXX	START XXX	START XXX	START START	START XXX	START START	START START	START START	START START	START START
Meyer, Charley	13/7	XXX												
Mihota, Vinny	13/1	XXX	START	XXX										
Minor, Raymon	8/0	XXX	XXX					XXX		XXX	XXX	XXX	XXX	XXX
Mitchell, Billy Ray	1/0		XXX											
Moss, Jamieon Motley, Brenden	12/0 10/6	XXX	XXX START	START	XXX START	XXX START	XXX START	XXX START	XXX	XXX	XXX	XXX 	XXX 	XXX 
Motuapuaka, Andrew		START	START			START								
Newsome, Deon	6/0	XXX	XXX	XXX	XXX		XXX	XXX						
Nicolas, Dadi	13/12	START	XXX	START										
Nijman, Yoshuah Osterloh, Parker	12/0 13/0	XXX	XXX	XXX	XXX	XXX	XXX	XXX XXX	XXX	XXX	XXX	XXX	XXX	XXX
Peoples, Steven	13/0	XXX												
Pettit, Colt	1/0		XXX											
Pfaff, Braxton	2/0		XXX	XXX										
Phillips, Cam	13/10	START	START	XXX	START	START	XXX	START	START	START	START	START	START	XXX
Redman, Darius Reynolds, Mook	13/0 13/2	XXX	XXX	XXX	XXX START	XXX	XXX XXX	XXX	XXX START	XXX	XXX	XXX	XXX	XXX
Riley, Donovan	13/2	XXX	START	XXX	XXX	START								
Rogers, Sam	13/5	XXX	XXX	START	XXX	XXX	START	XXX	START	START	XXX	XXX	XXX	START
Santamaria, MIchael	2/0		XXX	XXX			:	:						
Shegog, Anthony	13/5	XXX	START	START	START	START	START							
Slye, Joey Smith, Alston	13/0 3/0	XXX												
Sobczak, Steve	6/0	XXX	XXX	XXX			XXX	XXX						XXX
Stroman, Greg	13/6	START	XXX	START	START	XXX	START	XXX	XXX	XXX	XXX	START	XXX	START
Taylor, Colton	5/0		XXX	XXX								XXX	XXX	XXX
Taylor, Quinton	2/0	 STADT	XXX	 STADT	 STADT	 STADT		 STADT	 STADT	 STADT	 STADT	 STADT	XXX	 STADT
Teller, Wyatt Vandyke, Ronny	13/12 13/6	START START	START START	START XXX	START XXX	START START	XXX START	START START	START XXX	START START	START XXX	START XXX	START XXX	START XXX
Willenbrock, Jack	11/0	XXX	XXX	XXX			XXX							
Williams, Curtis	1/0		XXX											
Williams, Nigel	13/0	XXX												
Young, Trent	6/0	XXX	XXX	XXX								XXX	XXX	XXX
														107

STAFF

SHIXOF

EVIEW

HSIORY

SO2

AMER

MEDIA



# **2015 SPECIALTY STATS**

### IRGINIA TECH TAKEAWAYS

Date	Opponent	Takeaway	Qtr.	Yd-Line	Result
9/7	Ohio State	D. Frye - INT	2nd	VT44	FG
9/7	Ohio State	A. Shegog - FR	2nd	OSU38	TD
9/7	Ohio State	M. Reynolds - FR	4th	OSU41	TD
9/12	Furman	A. Motuapuaka - INT	1st	FUR0	TD*
9/12	Furman	R. Vandyke - FR	1st	FUR46	Punt
9/12	Furman	A. Alexander - INT	3rd	FUR32	TD
9/19	Purdue	C. Clark - FR	1st	PUR0	TD*
9/19	Purdue	A. Alexander - INT	3rd	VT11	Punt
9/19	Purdue	S. Huelskamp - INT	4th	PUR38	Punt
9/26	East Carolina	G. Stroman - INT	1st	ECU31	TD
9/26	East Carolina	M. Reynolds - FR	1st	ECU19	TD
10/3	Pitt	Te. Edmunds - FR	3rd	UP23	FG
10/9	NC State	A. Alexander - INT	4th	VT49	End of Game
10/31	Boston College	D. Riley - FR	2nd	BC5	INT
10/31	Boston College	A. Motuapuaka - FR	2nd	BC0	TD*
10/31	Boston College	D. Nicolas - FR	4th	BC16	FG
10/31	Boston College	G. Stroman - INT	4th	VT10	End of Game
11/12	Georgia Tech	D. Clarke - FR	3rd	VT48	Punt
11/12	Georgia Tech	L. Maddy - FR	4th	VT32	Punt
11/12	Georgia Tech	D. Nicolas - FR	4th	GT18	TD
11/21	North Carolina	A. Motuapuaka - FR	2nd	NC30	Punt
11/21	North Carolina	W. Baron - FR	4th	VT37	TD
11/21	North Carolina	A. Shegog - FR	4th	NC48	TD
11/28	Virginia	A. Alexander - INT	3rd	VT41	Punt
11/28	Virginia	C. Clark - INT	4th	VT22	End of Game

## **OPPONENTS TAKEAWAYS**

Date	Opponent	Takeaway	Qtr.	Yd-Line	Result
9/7	Ohio State	E. Apple - FR	3rd	OSU47	TD
9/7	Ohio State	T. Powell - INT	3rd	OSU25	TD
9/19	Purdue	D. Ezechukwu - FR	2nd	VT0	TD*
9/26	East Carolina	J. Williams - INT	4th	ECU24	Punt
10/3	Pitt	A. Maddox - INT	2nd	VT46	Punt
10/3	Pitt	T. Webb - INT	4th	VT25	Blocked FG
10/3	Pitt	M. Caprara - INT	4th	VT22	End of Game
10/17	Miami	T. Harris - FR	1st	VT3	TD
10/17	Miami	A. Burns - INT	3rd	UM23	Punt
10/17	Miami	J. Young - INT	3rd	VT28	FG
10/17	Miami	A. Burns - INT	4th	VT31	End of Game
10/31	Boston College	J. Johnson - INT	2nd	BC34	Fumble
10/31	Boston College	C. Strachan - FR	4th	BC31	FG
11/12	Georgia Tech	J. Golden - FR	1st	VT45	TD
11/12	Georgia Tech	B. Mitchell - INT	3rd	VT0	TD
11/21	North Carolina	N. Jones - FR	4th	VT45	TD
11/21	North Carolina	D. Lawrence - INT	4th	NC16	TD
11/21	North Carolina	M. Stewart - INT	4th	NC16	Fumble
11/28	Virginia	T. Harris - INT	3rd	VT31	Missed FG
12/26	Tulsa	J. Brady - INT	3rd	VT9	TD
12/26	Tulsa	Team - FR	4th	TLS20	Punt

			Points		Points	10	Points Off
Date	Opponent	Takeaways	Off	Giveaways	Off	Margin	Margin
9/7	Ohio State	3	17	2	14	+1	+3
9/12	Furman	3	14	0	0	+3	+14
9/19	Purdue	3	7	1	7	+2	0
9/26	East Carolina	2	14	1	0	+1	+14
10/3	Pitt	1	3	3	0	-2	+3
10/9	NC State	1	0	0	0	+1	0
10/17	Miami	0	0	4	10	-4	-10
10/24	Duke	0	0	0	0	0	0
10/31	Boston College	4	10	2	3	+2	+7
11/12	Georgia Tech	3	7	2	14	+1	-7
11/21	North Carolina	3	14	3	14	0	0
11/28	Virginia	2	0	1	0	+1	0
12/26	Tulsa	0	0	2	7	-2	-7
	Totals	25	86	21	69	+4	+17









<sup>\*</sup> takeaway returned for touchdown

# **2015 SUPERLATIVES**

#### INDIVIDUAL GAME HIGHS

INDIVIDUAL	UAI	NL IIIUIIU
Rushes	33	Travon McMillian at Boston College (Oct 31, 2015)
Yards Rushing	142	Travon McMillian vs Duke (Oct 24, 2015)
TD Rushes	2	Travon McMillian vs Duke (Oct 24, 2015)
ID Rusiles	2	Travon McMillian at Georgia Tech (Nov 12, 2015)
		Travon McMillian vs Tulsa (Dec 26, 2015)
Long Rush	63	Travon McMillian vs Furman (Sep 12, 2015)
Pass attempts	45	Michael Brewer vs Duke (Oct 24, 2015)
Pass attempts Pass completions	24	
		Michael Brewer vs Duke (Oct 24, 2015)
Yards Passing	344	Michael Brewer vs Tulsa (Dec 26, 2015)
TD Passes	3	Brenden Motley vs NC State (Oct 09, 2015)
		Michael Brewer vs Duke (Oct 24, 2015)
Long Pass	75	Michael Brewer vs Tulsa (Dec 26, 2015)
Receptions	12	Isaiah Ford vs Tulsa (Dec 26, 2015)
Yards Receiving	227	Isaiah Ford vs Tulsa (Dec 26, 2015)
TD Receptions	3	Isaiah Ford vs NC State (Oct 09, 2015)
		Bucky Hodges vs Duke (Oct 24, 2015)
Long Reception	75	Isaiah Ford vs Tulsa (Dec 26, 2015)
Field Goals	4	Joey Slye at Boston College (Oct 31, 2015)
Long Field Goal	48	Joey Slye vs Pittsburgh (Oct 03, 2015)
		Joey Slye at Virginia (Nov 28, 2015)
Punts	8	A.J. Hughes at Virginia (Nov 28, 2015)
Punting Avg	49.5	A.J. Hughes at Miami (FL) (Oct 17, 2015)
Long Punt	60	A.J. Hughes vs Duke (Oct 24, 2015)
		A.J. Hughes at Georgia Tech (Nov 12, 2015)
Punts inside 20	5	A.J. Hughes at Virginia (Nov 28, 2015)
Long Punt Return	67	Greg Stroman vs Tulsa (Dec 26, 2015)
Long Kickoff Return	82	Der'Woun Greene at Purdue (Sep 19, 2015)
Tackles	13	Chuck Clark vs Furman (Sep 12, 2015)
Sacks	1.5	Ken Ekanem vs NC State (Oct 09, 2015)
		Dadi Nicolas vs Tulsa (Dec 26, 2015)
Tackles For Loss	3.5	Sean Huelskamp at East Carolina (Sep 26, 2015)
		Dadi Nicolas at Boston College (Oct 31, 2015)
Interceptions	1	Desmond Frye vs Ohio State (Sep 07, 2015)
		Adonis Alexander vs Furman (Sep 12, 2015)
		Andrew Motuapuaka vs Furman (Sep 12, 2015)
		Adonis Alexander at Purdue (Sep 19, 2015)
		Sean Huelskamp at Purdue (Sep 19, 2015)
		Greg Stroman at East Carolina (Sep 26, 2015)
		Adonis Alexander vs NC State (Oct 09, 2015)
		Greg Stroman at Boston College (Oct 31, 2015)
		Chuck Clark at Virginia (Nov 28, 2015)
		Adonis Alexander at Virginia (Nov 28, 2015)

# Long Punt 60 vs Duke (Oct 24, 2015) at Georgia Tech (Nov 12, 2015) Punts inside 20 5 at Virginia (Nov 28, 2015) Long Punt Return 67 vs Tulsa (Dec 26, 2015)

### OPPONENT INDIVIDUAL GAME HIGHS

<u> </u>		TIPONE UNIONE INTUINE
Rushes	21	James Summers, East Carolina (Sep 26, 2015)
Yards Rushing	169	James Summers, East Carolina (Sep 26, 2015)
TD Rushes	2	James Summers, East Carolina (Sep 26, 2015)
		Elijah Hood, North Carolina (Nov 21, 2015)
		D'Angelo Brewer, Tulsa (Dec 26, 2015)
Long Rush	80	Ezekiel Elliott, Ohio State (Sep 07, 2015)
Pass attempts	44	Dane Evans, Tulsa (Dec 26, 2015)
Pass completions	27	Dane Evans, Tulsa (Dec 26, 2015)
Yards Passing	374	Dane Evans, Tulsa (Dec 26, 2015)
TD Passes	4	Thomas Sirk, Duke (Oct 24, 2015)
Long Pass	58	Justin Thomas, Georgia Tech (Nov 12, 2015)
Receptions	11	Josh Atkinson, Tulsa (Dec 26, 2015)
Yards Receiving	139	Josh Atkinson, Tulsa (Dec 26, 2015)
TD Receptions	2	Scott Rashawn, Miami (FL) (Oct 17, 2015)
		Max McCaffrey, Duke (Oct 24, 2015)
Long Reception	58	Ricky Jeune, Georgia Tech (Nov 12, 2015)
Field Goals	3	Michael Badgley, Miami (FL) (Oct 17, 2015)
		Ross Martin, Duke (Oct 24, 2015)
Long Field Goal	49	Hollingsworth, Furman (Sep 12, 2015)
		Michael Badgley, Miami (FL) (Oct 17, 2015)
Punts	8	Joey Mangili, North Carolina (Nov 21, 2015)
Punting Avg	49.3	Joe Schopper, Purdue (Sep 19, 2015)
Long Punt	69	Joe Schopper, Purdue (Sep 19, 2015)
Punts Inside 20	3	Hollingsworth, Furman (Sep 12, 2015)
		Worth Gregory, East Carolina (Sep 26, 2015)
		AJ Cole, NC State (Oct 09, 2015)
		Will Monday, Duke (Oct 24, 2015)
Long Punt Return	14	Bra'Lon Cherry, NC State (Oct 09, 2015)
Long Kickoff Return	<b>1</b> 56	Michael Walker, Boston College (Oct 31, 2015)
Tackles	15	DeVon Edwards, Duke (Oct 24, 2015)
		Shakeel Rashad, North Carolina (Nov 21, 2015)
Sacks	2.5	Mikey Bart, North Carolina (Nov 21, 2015)
Tackles For Loss	3.5	Ejuan Price, Pittsburgh (Oct 03, 2015)
Interceptions	2	Artie Burns, Miami (FL) (Oct 17, 2015)

### TEAM GAME HIGHS

Rushes	56	at Purdue (Sep 19, 2015)
Yards Rushing	299	vs Furman (Sep 12, 2015)
Yards Per Rush	7.3	vs Furman (Sep 12, 2015)
TD Rushes	5	vs Tulsa (Dec 26, 2015)
Pass attempts	47	vs Duke (Oct 24, 2015)
Pass completions	24	vs Duke (Oct 24, 2015)
Yards Passing	344	vs Tulsa (Dec 26, 2015)
Yards Per Pass	9.2	vs Furman (Sep 12, 2015)
TD Passes	3	vs Ohio State (Sep 07, 2015)
		vs NC State (Oct 09, 2015)
		vs Duke (Oct 24, 2015)
Total Plays	100	vs Duke (Oct 24, 2015)
Total Offense	598	vs Tulsa (Dec 26, 2015)
Yards Per Play	8.1	vs Furman (Sep 12, 2015)
Points	55	vs Tulsa (Dec 26, 2015)
Sacks By	5	vs Tulsa (Dec 26, 2015)
First Downs	30	vs Tulsa (Dec 26, 2015)
Penalties	11	vs Furman (Sep 12, 2015)
		at Purdue (Sep 19, 2015)
		at East Carolina (Sep 26, 2015)
		at Boston College (Oct 31, 2015)
Penalty Yards	114	vs Furman (Sep 12, 2015)
Turnovers	4	at Miami (FL) (Oct 17, 2015)
Interceptions By	2	vs Furman (Sep 12, 2015)
		at Purdue (Sep 19, 2015)
		at Virginia (Nov 28, 2015)
Punts	8	at Virginia (Nov 28, 2015)
Punting Avg	49.5	at Miami (FL) (Oct 17, 2015)

#### OPPONENT TEAM GAME HIGHS

UPPUNENI	IEA	M GAME HIGHS
Rushes	47	Georgia Tech (Nov 12, 2015)
		North Carolina (Nov 21, 2015)
Yards Rushing	359	Ohio State (Sep 07, 2015)
Yards Per Rush	10.0	Ohio State (Sep 07, 2015)
TD Rushes	4	Tulsa (Dec 26, 2015)
Pass attempts	44	Tulsa (Dec 26, 2015)
Pass completions	27	Tulsa (Dec 26, 2015)
Yards Passing	374	Tulsa (Dec 26, 2015)
Yards Per Pass	11.4	East Carolina (Sep 26, 2015)
TD Passes	4	Duke (Oct 24, 2015)
Total Plays	83	Tulsa (Dec 26, 2015)
Total Offense	572	Ohio State (Sep 07, 2015)
Yards Per Play	10.2	Ohio State (Sep 07, 2015)
Points	52	Tulsa (Dec 26, 2015)
Sacks By	7	Pittsburgh (Oct 03, 2015)
First Downs	27	Tulsa (Dec 26, 2015)
Penalties	10	Purdue (Sep 19, 2015)
Penalty Yards	81	NC State (Oct 09, 2015)
		Miami (FL) (Oct 17, 2015)
Turnovers	4	Boston College (Oct 31, 2015)
Interceptions By	3	Pittsburgh (Oct 03, 2015)
	_	Miami (FL) (Oct 17, 2015)
Punts	8	North Carolina (Nov 21, 2015)
Punting Avg	45.7	Virginia (Nov 28, 2015)
Long Punt	69	Purdue (Sep 19, 2015)
Punts inside 20	3	Furman (Sep 12, 2015)
		East Carolina (Sep 26, 2015)
		NC State (Oct 09, 2015)
		Duke (Oct 24, 2015)
Long Punt Return	14	NC State (Oct 09, 2015)
		100



# 015 GAME-BY-GAME



# NO. 1 OHIO STATE

#### LANE STADIUM • BLACKSBURG, VA. • SEPTEMBER 7, 2015 • ATTENDANCE: 65,632

BLACKSBURG - Ohio State quarterback Cardale Jones threw two touchdown passes and rushed for 99 yards, as the No. 1-ranked Buckeyes rallied from a small halftime deficit to defeat Virginia Tech 42-24 at Lane Stadium on Monday

Jones had a touchdown pass and a touchdown run in the second half, helping the Buckeyes avenge last season's 35-21 loss to the Hokies in Columbus, Ohio. Behind Jones, Ohio State amassed 572 yards of total offense.

Worse than the loss, Hokies quarterback Michael Brewer fractured his collarbone in the third quarter and was expected to miss at least 4-8 weeks

After Brewer's injury, the Hokies didn't mount much in the way of offense behind untested backup Brenden Motley. Tech amassed just 77 yards of offense after Brewer left the game.

Braxton Miller gave the Buckeyes a 28-17 lead on a 53-yard touchdown run with 2:05 left in the third quarter. Jones' 10-yard touchdown run with 12:26 left in the game essentially put the game away.

Brewer completed 11 of 16 for 156 yards and two touchdowns for the Hokies. Motley completed 4 of 9 for 36 yards, with a touchdown and an interception.

#### **GAME NOTES**

- Five true freshmen saw action vs. Ohio State for the Hokies.
- Michael Brewer had a career-long 51-yard pass for a touchdown to Sam
- Tech sold out its first home game since (10/5/13) vs. UNC (attendance of 65,632).

**OHIO STATE** VIRGINIA TECH 0 17 0 24

OSU (9:44 - 1st) - Curtis 24 pass from Jones (Willoughby kick)

OSU (6:39 - 1st) - Elliott 80 run (Willoughby kick)

VT (13:13 - 2nd) - Rogers 51 pass from Brewer (Slye kick)

VT (7:05 - 2nd) - Slye 46 FG

VT (0:15 - 2nd) - Malleck 1 pass from Brewer (Slye kick)

OSU (13:53 3rd) - Miller 54 pass from Jones (Willoughby kick)

OSU (02:05 - 3rd) - Miller 53 rush (Willoughby kick)

OSU (11:40 - 4th) - Jones 10 rush (Willoughby kick)

OSU (8:14 - 4th) - Thomas 24 pass from Jones10 (Willoughby kick)

VT (1:55 - 4th) - Ford 17 pass from Motley (Slye kick)

TEAM STAT	s vt	OSU
First downs	18	21
Rushing yds.	44-128	37-360
Passing yds.	192	212
Return yds.	75	13
Passes	15-25-1	9-18-1
Punts-avg.	7-43.1	3-38.7
Fumbles-lost	1-1	2-2
Penalties-yds.	5-50	6-58
Time of poss.	32:52	27:08

#### **INDIVIDUAL STATS**

Rushing - VT, Rogers 3-23, McMillian 6-27, Coleman 12-43, Motley 7-30, Edmunds 11-31, Brewer 4-9, Stroman 1-(-4); OSU, Barrett 1-40, Elliott 11-124, Jones 13-99, Miller 6-62, Dunn 1-12, Ball 3-16, Samuel 1-10, Team 1-(-1).

Passing - VT, Brewer 11-16-0 156, Motley 4-9-1 36; OSU, Jones 9-18-1 186, Barrett 1-1-0 26.

Receiving - VT, Malleck 4-48, Rogers 3-66, Ford 3-61, Phillips 2-4, McMillian 2-5, Edmunds 1-8; OSU, Miller 2-78, Thomas 2-46, Elliot 2-16, Samuel 2-32, Dixon



### FURMAN

## VIRGINIA TECH

LANE STADIUM - BLACKSBURG, VA. - SEPTEMBER 12, 2015 - ATTENDANCE: 60,118

BLACKSBURG - Coming off a short week and playing a quarterback who came into the season as the backup left Virginia Tech fans feeling that disaster loomed on the horizon. But Brenden Motley took away those doubts.

Making his first collegiate start, Motley threw two touchdown passes and rushed for a touchdown to lead the Hokies past Furman 42-3 on Saturday afternoon. Motley started in place of injured Michael Brewer, who broke his collarbone in the Hokies' Monday night loss to No. 1 Ohio State.

Enter Motley, a redshirt junior who played his high school ball at nearby Christiansburg High School. He completed 16 of 24 passes for 233 yards, and he also rushed for 38 yards on four carries.

Mostly behind Motley, Virginia Tech (1-1) finished with 583 yards of total offense, the Hokies' most in a game since 2010 and their most under offensive coordinator Scot Loeffler, who took over in 2013. Virginia Tech had a balanced attack, running for 299 yards and throwing for 284.

Much of that came in the second half. The Hokies had 371 yards in the final 30 minutes, including 200 on the ground.

Andrew Motuapuaka's interception return for a touchdown - his second career touchdown - headlined a Tech defense that forced three turnovers and held Furman to 254 yards.

Travon McMillian paced the Hokies' rushing attack with 98 yards on six carries, while Lawson finished with 51 on nine carries. Cam Phillips and Ford each caught five passes for 86 and 77 yards, respectively.

#### **GAME NOTES**

- Isaiah Ford tied a career-high with two TD receptions.
- Brenden Motley made his first career start and set career-highs in passing attempts (24), completions (16), yards and TDs (2).
- Tech had its most offensive yards under Scot Loeffler with 583. Most since a 2010 win over Wake Forest.
- Freshman Travon McMillian ran for a team-high and a career-high 98 yards.

**FURMAN** VIRGINIA TECH 21

VT (08:49 - 1st) - Motuapuaka 18 interception (Slye kick)

VT (13:53 - 2nd) - Motley 4 rush (Slye kick)

VT (12:45 - 3rd) - Ford 1 pass rrom Motley (Slye kick)

FUR (09:42 - 3rd) - Hollingsworth 49 FG VT (6:07 - 3rd) - Edmunds 1 rush (Santamaria kick)

VT (4:48 - 3rd) - Ford 32 pass from Motley (Santamaria kick)

VT (05:15 - 4th) - Lawson 4 rush (Santamaria kick)

<b>TEAM STATS</b>	VT	<b>FURMAN</b>
First downs	25	17
Rushing yds.	41-299	41-136
Passing yds.	284	118
Return yds.	28	0
Passes	19-31-0	9-26-2
Punts-avg.	4-39.8	7-36.4
Fumbles-lost	0-0	2-1
Penalties-yds.	11-114	6-50
Time of poss.	29:22	30:38

Rushing - VT, McMillian 6-98, Coleman 3-15, Motley 4-38, Edmunds 9-41, Lawson 9-51, Durkin 4-25, McKenzie 5-24, Ford 1-7; FURMAN, Luke 10-79, Wilcox 4-21, Cain 6-16, Blazejowski 4-12, Robinson 1-7, Hannon 13-3, Sanders 2-0, Suttles 1-(-2) Passing — VT, Motley 16-24-0 233, Lawson 3-7-0 51; FURMAN, Hannon 7-21-2 84, Blazejowski 2-4-0 34, TEAM 0-1-0

Receiving - VT, Phillips 5-86, Ford 5-77, Hodges 2-48, McMillian 2-11, Malleck 2-11, Cline 1-31, Asante 1-13, Knowles 1-7; FURMAN, Suttles 3-29, Schumpert 2-23, Snellings 2-23, Mall 1-27, Wilcox 1-11, Luke 0-5



#### ROSS-ADE STADIUM • WEST LAFAYETTE, IND. • SEPTEMBER 19, 2015 • ATTENDANCE: 45,759

WEST LAFAYETTE, Ind. – Tech quarterback Brenden Motley threw two touchdown passes and ran for one, and Tech's defense and special teams also scored as the Hokies pulled away from the Boilermakers 51-24 at Ross-Ade Stadium on Saturday afternoon.

Motley, making his second straight start in place of injured quarterback Michael Brewer, completed 15 of 23 for 220 yards, with the touchdown and no interceptions. Behind Motley, Tech amassed 471 yards of total offense.

Defensively, Chuck Clark returned a fumble for a touchdown for the Hokies, and Terrell Edmunds' blocked punt in the third quarter was returned by Anthony Shegog for a touchdown.

Slye added a field goal in the fourth quarter and a 3-yard touchdown pass from Motley to Bucky Hodges – their second hookup of the day – accounted for the final margin.

#### **GAME NOTES**

- This game marked the first time since the Clemson game in 2007 that the Hokies scored in all three phases of the game.
- It was the highest point total for Tech since it had 52 points against Wake Forest in 2010.
- Bucky Hodges had a career-high two TD receptions. Hodges had one TD catch seven previous times in his career.

VIRGINIA TECH	10	14	17	10	-	51
PURDUE	7	10	0	7	_	24

VT (10:53 - 1st) - 35 FG by Slye

VT (10:02 - 1st) - Clark 20 fumble return (Slye kick)

PUR (06:56 - 1st) - Appleby 2 rush (Griggs kick)

PUR (14:03 - 2nd) - Ezechukwu 90 fumble return

VT (8:00 - 2nd) - Hodges 3 pass from Motley (Slye kick)

PUR (02:24 - 2nd) - Griggs 34 FG

VT (01:08 - 2nd) - Brenden Motley 5 rush (Slye kick)

VT (13:53 - 3rd) - Slye 42 FG

VT (05:10 - 3rd) - Coleman 1 rush (Slye kick)

VT (1:00 - 3rd) - Shegog 15 blocked punt return (Slye kick)

VT (13:34 - 4th) - Slye 46 FG

PUR (07:02 - 4th) - Jones 60 rush (Griggs kick)

VT (02:04 - 4th) - Hodges 3 pass from Motley (Slye kick)

<b>TEAM STATS</b>	VT	<b>PURDUE</b>
First downs	20	9
Rushing yds.	56-238	29-144
Passing yds.	233	121
Return yds.	186	87
Passes	16-26-0	12-35-2
Punts-avg.	5-41.6	7-42.3
Fumbles-lost	5-1	2-1
Penalties-yds.	11-87	10-79
Time of poss.	38:11	21:49

#### INDIVIDUAL STATS

**Rushing** — VT, Edmunds 9-72, McMillian 9-55, Coleman 10-46, Motley 15-24, Lawson 4-5, McKenzie 8-26, Rogers 1-15; PURDUE, Jones 6-90, Burgess 1-29, Knox 8-16, Appleby 13-11, TEAM 1-(-2)

**Passing** — VT, Motley 15-23-0 220, Lawson 0-1-0 0; PURDUE, Appleby 9-28-2 110, Blough 3-7-0 11

Receiving — VT, Ford 6-128, Phillips 3-26, Hodges 3-11, Rogers 2-15, Malleck 1-40, Motley 1-13; PURDUE, Anthrop 3-43, Herdman 2-13, Posey 2-27, Yancey 2-24, Jones 1-1, Phillips 1-3, Knox 1-8



VIRGINIA TECH HOKIES ///

DOWDY-FICKLEN STADIUM • GREENVILLE, N.C. • SEPTEMBER 26, 2015 • ATTENDANCE: 50,514

GREENVILLE, N.C. – East Carolina quarterback James Summers rushed for 169 yards and threw for 110 yards, helping the Pirates rally from a 14-0 deficit to beat Virginia Tech 35-28 in a non-conference game at Dowdy-Ficklen Stadium on Saturday.

The loss marked the Hokies' second straight to the Pirates, who downed Tech in Blacksburg last year. Tech lost in Greenville, North Carolina, for the first time since 1992.

East Carolina scored 28 consecutive points at one stretch after the Hokies scored two touchdowns off Pirate turnovers.

Tech had two chances to score in the final five minutes. One drive ended when Bucky Hodges couldn't corral a fourth-down pass from Motley that would have given the Hokies a first down in ECU territory. The final chance came at the end of the game when Tech got the ball to its 41 and tried a "Hail Mary" that fell incomplete.

Motley led the Hokies with 366 of their 439 yards of offense. He completed 20 of 35 for 281 yards, with a touchdown and an interception. He also rushed for 85 yards and a score.

#### **GAME NOTES**

- Tech trailed for the first time all season at halftime, 21-14.
- Isiaih Ford became the fastest player to 1,000 receiving yards under Frank Beamer, passing Andre Davis.
- Motley became the first Tech quarterback under Beamer to score a rushing touchdown or throw for at least 200 yards in each of his first three starts.

VIRGINIA TECH	14	0	7	7	-	28
EAST CAROLINA	14	7	14	0	_	35

VT (11:18 - 1st) - Edmunds 1 rush (Slye kick)

VT (07:13 - 1st) - Malleck 7 pass from Motley (Slye kick)

ECU (04:33 - 1st)- Kemp 3 rush (Plowman kick)

ECU (00:16 - 1st) - Brown 11 pass from Kemp (Plowman kick)

ECU (10:02 - 2nd) - Summers 5 rush (Plowman kick)

ECU (10:09 - 3rd)- Jones 26 pass from Summers (Plowman kick)

VT (06:47 - 3rd)- Rogers 2 rush (Slye kick)

ECU (03:43 - 3rd) - Summers 41 rush (Plowman kick)

VT (08:18 - 4th)- Motley 5 rush (Slye kick)

TEAM STATS	VT	ECU
First downs	20	19
Rushing yds.	42-158	43-182
Passing yds.	281	228
Return yds.	17	79
Passes	20-35-1	14-20-1
Punts-avg.	5-39.2	5-41.2
Fumbles-lost	0-0	3-1
Penalties-yds.	11-89	7-97
Time of poss.	33:10	26:50

#### INDIVIDUAL STATS

**Rushing** — VT, Motley 19-85, McMillian 5-30, Coleman 7-13, Ford 1-10, Edmunds 5-9, Lawson 1-4, Rogers 4-8; ECU, Summers 21-169, Kemp 4-15, Hairston 15-3, Furlow 1-(-1), TEAM 2-(-4)

Passing — VT, Motley 20-35-1 281; ECU, Kemp 9-12-1 118, Summers 5-8-0 110 Receiving — VT, Ford 8-95, Phillips 3-78, Hodges 5-73, Rogers 1-6, Malleck 2-21, McMillian 1-8; ECU, Brown 4-44, Grayson 3-53, Johnson 3-55, Jones 2-55, Williams 2-21



## **2015** GAME-BY-GAME

# PITTSBURGH VIRGINIA TECH

LANE STADIUM • BLACKSBURG, VA. • OCTOBER 3, 2015 • ATTENDANCE: 49,120

BLACKSBURG - Pittsburgh rushed for 166 yards and its defense held the Hokies in check for much of the game, enabling the Panthers to knock off Virginia Tech 17-13 in the ACC opener for both schools.

The win marked just Pittsburgh's second in Blacksburg - the other one came in 2002 - and sent the Hokies to their second straight loss. Pittsburgh is now 3-1 overall, 1-0 in the ACC. Tech is 2-3, 0-1.

Tech cut a 17-10 lead to 17-13 on a 48-yard field goal by Joey Slye with 13:20, but the Hokies couldn't get any closer. Their next three drives ended in an interception, a punt and an interception.

Tech finished with only 100 yards of total offense, including just nine rushing. Brenden Motley was sacked seven times, and he completed 9 of 20 for 91 yards, with a touchdown and three interceptions.

Off to a slow start, the Hokies finally put together a good drive spanning the first and second quarters. A 12-play, 83-yard drive that took more than six minutes ended when Motley hit Cam Phillips for an 11-yard touchdown play. The big play on the drive, though came two plays earlier when, on third-and-17 from the Pittsburgh 40, Motley completed a 28-yard pass to tight end Bucky Hodges for a first down. Slye's extra point following the touchdown cut the Pittsburgh lead to 10-7 with 11:38 left in the half.

Pittsburgh wasted little time in getting going in the second half. Ollison rumbled 43 yards on the Panthers' first play from scrimmage, giving Pittsburgh a first down at the Tech 25. On the next play, he scored, and Blewitt's extra point gave the Panthers a 17-7 lead.

Tech sliced into that lead midway through the third quarter. Andrew Motuapuaka forced Ollison to fumble, and the Hokies' Terrell Edmunds recovered and returned it to the Pittsburgh 23. The drive stalled, but the Hokies got a 43-yard field goal from Joey Slye to cut the lead to 17-10 with 6:03 left in the third quarter.

That turned out to be their last score. On the final eight plays from scrimmage, Tech's offense turned the ball over twice and gave up three sacks.

- Tech had its lowest offensive output of 100 yards since Beamer's first game vs. Clemson in 1987.
- Joey Slye made a season-long 48 yard field goal.
- Virginia Tech blocked its136th kick and 41st field goal under Beamer.
- The Hokies have forced a turnover so far in every game in 2015.

**PITTSBURGH** VIRGINIA TECH 0

PITT (09:12 - 1st) - Blewitt 45 FG

PITT (3:15 - 1st) - Holtz 23 pass from Peterman (Blewitt kick)

VT (11:38 - 2nd) - Phillips 11 pass from Motley (Slye kick)

PITT (14:15 - 3rd) - Ollison 25 rush (Plowman kick)

VT (06:03 - 3rd) - Slye 43 FG

VT (13:20 - 4th) - Slye 48 FG

<b>TEAM STATS</b>	VT	PITT
First downs	12	15
Rushing yds.	33-9	46-166
Passing yds.	91	110
Return yds.	18	39
Passes	9-20-3	9-15-0
Punts-avg.	5-45.2	6-38.8
Fumbles-lost	4-1	1-0
Penalties-yds.	8-60	5-40
Time of poss.	34:00	26:00

#### **INDIVIDUAL STATS**

Rushing -VT, Motley 17-(-14), McMillian 6-14, Coleman 5-3, Edmunds 2-5, Rogers 2-2; TEAM 1-(-1) PITT, Ollison 19-125, Voytik 5-37, James 5-6, Peterman 15-4, TEAM 2-(-3) Passing - VT. Motley 9-20-3 91: PITT. Peterman 9-15-0 115

Receiving - VT, Phillips 3-20, Hodges 2-42, Ford 2-21 Rogers 1-2, McMillian 1-6; PITT, Boyd 5-48, Orndoff 2-34, Holtz 1-23, Ford 1-5







# NC STATE

#### VIRGINIA TECH 28

LANE STADIUM • BLACKSBURG, VA. • OCTOBER 9, 2015 • ATTENDANCE: 61,183

BLACKSBURG - Virginia Tech quarterback Brenden Motley threw three touchdown passes to Isaiah Ford, and the Hokies rushed for 200 yards, as they notched a much-needed 28-13 victory over ACC foe NC State on Friday night.

For the second straight game, Tech found itself behind 10-0 in the first half. But Tech's defense responded after that, holding the Wolfpack to just a field goal the rest of the game. In fact, the Wolfpack amassed just 125 yards in the final three quarters and finished with just 270 yards for the game.

The Hokies' defense also held NC State quarterback Jacoby Brissett in check. Brissett threw for just 113 yards and his streak of passes without an interception ended at 241 when Adonis Alexander intercepted him in the fourth quarter.

Tech's offense exploded in the second quarter, scoring on three straight possessions - all ending on touchdown passes from Motley to Ford. Motley's 27-yard touchdown pass to Ford with 10:41 left in the first half cut the NC State lead to 10-7 and then his 5-yard touchdown pass to Ford with 5:54 left in the first half gave Tech a lead it would not relinquish.

A 2-yard touchdown pass to Ford with 18 seconds left gave the Hokies a 21-10 lead at halftime. Ford became the first Tech receiver since Ernest Wilford in 2002 (Syracuse) to catch at least three touchdown passes in a game. Wilford caught four in the Hokies' triple overtime loss to the Orangemen.

NC State added a field goal in the third quarter, but the Hokies put the game way midway through the fourth quarter. Leading 21-13 and taking over at their own 12, they drove to their own 41 before Motley handed the ball off to Travon McMillian on a second-down play. McMillian broke down the left sideline, hurdled a tackler and went 59 yards for a touchdown that gave Tech a 28-13 lead with 6:54 left in the game.

#### **GAME NOTES**

- Isaiah Ford became the fastest Tech player to reach 10 TD receptions and the first to ever have three TD catches in one guarter.
- This win gave Virginia Tech a 4-0 record in Friday night games.
- With his three TD passes in the second quarter, Motley became the third QB under Beamer to toss three TD passes in one quarter. The first was Michael Vick (Oct. 9, 1999 in the second quarter) and the second was Grant Noel (Sept. 22, 2001 in the first quarter). Both Hokies accomplished the feat at Rutgers.

NC STATE	3	7	3	0	-	13
VIRGINIA TECH	0	21	0	7	-	28

NCSU (09:52 - 1st) - Bambard 33 FG

NCSU (13:56 - 2nd) - Ramos 8 pass from Brissett (Bambard kick)

VT (11:41 - 2nd) - Ford 27 pass from Motley (Slye kick)

VT (05:54 - 2nd) - Ford 5 pass from Motley (Slye kick)

VT (00:18 - 2nd) - Ford 2 pass from Motley (Slye kick)

NCSU (00:56 - 3rd) - 33 Bambard field goal

VT (06:54 - 4th) - 59 run (Slye kick)

<b>TEAM STATS</b>	VT	NCSU
First downs	20	17
Rushing yds.	36-200	40-157
Passing yds.	158	113
Return yds.	21	68
Passes	14-29-0	12-25-1
Punts-avg.	6-45.7	6-44.7
Fumbles-lost	1-0	0-0
Penalties-yds.	7-48	9-81
Time of poss.	27:13	32:47

#### **INDIVIDUAL STATS**

Rushing — VT, Motley 9-44, McMillian 11-97, Stroma 4-9, Rogers 8-57, Hughes 1-4; NCSU, Dayes 14-66, Brissett 11-39, Samuels 7-33, Gallaspy 4-13, Hines 3-7, TEAM 1-(-1) Passing — VT, Motley 14-28-0 158; NCSU, Brissett 12-25-1 113

Receiving - VT, Phillips 5-60, Hodges 2-33, Ford 4-39, McMillian 2-16, Coleman 1-10; NSCU, Dayes 3-0, Samuels 2-29, Alston 2-27, Ramos, 2-12, Hines, 1-17, Grinnage, 1-15, Cherry 1-4



SUN LIFE STADIUM • MIAMI GARDENS, FLA. • OCTOBER 17, 2015 • ATTENDANCE: 50,787

MIAMI GARDENS, Fla. – Virginia Tech turned the ball over four times, and that turned out to be the difference in the game, as Miami converted those turnovers into 10 points and knocked off the Hokies 30-20 in an ACC game at Sun Life Stadium.

With the loss, the Hokies fell to 3-4 on the season, 1-2 in ACC play. Miami moved to 4-2 overall, 1-1 in the league.

Michael Brewer, who hadn't played since fracturing his clavicle in the season opener against Ohio State, came into this game toward the end of the third quarter after starter Brenden Motley had committed his third turnover. A Motley interception with 3:34 left in the third led to a 21-yard field goal by Miami kicker Michael Badgley that gave the 'Canes a 23-13 lead with 58 seconds left in the quarter.

The Hokies managed to slice into Miami's lead on a 33-yard pass from Brewer to Isaiah Ford, and Joey Slye's extra point cut the lead to 23-20 with 7:20 remaining.

But Tech's defense couldn't get a stop. Miami drove 75 yards in nine plays on the ensuing possession and scored on a 2-yard touchdown pass from quarterback Brad Kaaya to Rashawn Scott with 2:44 remaining. Badgley's extra point basically sealed the game.

The Hokies finished the game with 361 yards of offense. Motley completed 14 of 23 for 136 yards, with a touchdown and two interceptions, while Brewer completed 3 of 4 for 65 yards, with a touchdown and an interception. Tailback Travon McMillian led the Hokies' ground game with a career-best 99 yards, and he also caught a touchdown pass from Motley

Miami finished with 395 yards of offense.

#### **GAME NOTES**

- Deon Clarke, Ken Ekanem and Dadi Nicolas all have started 20 consecutive games.
- Tech extended its scoring streak to 263 straight games.

VIRGINIA TECH 10 3 0 7 - 20 MIAMI 10 10 3 7 - 30

MIA (12:03 - 1st) - Yearby 3 rush (Badgley kick)

VT (08:45 - 1st) - Slye 30 FG

MIA (03:43 - 1st) - Badgley 24 FG

VT (00:00 - 1st) - McMillian 9 pass from Motley (Slye kick)

MIA (09:44 - 2nd) - Badgley 49 FG

VT (00:58 - 2nd) - Slye 38 FG

MIA (00:04 - 2nd) - Scott 7 pass from Kaaya (Badgley kick)

MIA (00:58 - 3rd) - Badgley 21 FG

VT (07:20 - 4th) - Ford 33 pass from Brewer

MIA (02:44-4th) - Scott 2 pass from Kaaya (Badgley kick)

TEAM STATS	VT	MIAMI
First downs	20	20
Rushing yds.	35-160	39-99
Passing yds.	160	99
Return yds.	79.5	11
Passes	17-27-3	19-30-0
Punts-avg.	2-45.7	4-40.5
Fumbles-lost	2-1	2-0
Penalties-yds.	8-69	9-81
Time of poss.	27:52	32:08

#### **INDIVIDUAL STATS**

Rushing —VT, McMillian 16-99, Motley 11-26, Edmunds 3-13, Rogers 5-22; MIA, Yearby 19-60, Walton 12-37, Coley 1-15, Tucker 1-2, Kayaa 4-(-9), TEAM 2-(-6) Passing — VT, Motley 14-23-3 136, Brewer 3-4-1 65; MIA, Kaaya 19-30-0 296 Receiving — VT, Ford 4-76, Phillips 4-26, Hodges 2-41, McMillian 3-16, Malleck 2-35, Kline 2-7; MIA, Coley 4-63, Scott 4-31, Waters 3-89, Yearby, 3-51, Njoku 3-50, Herndon 2-12



VIRGINIA TECH HOKIES ///

LANE STADIUM • BLACKSBURG, VA. • OCTOBER 24, 2015 • ATTENDANCE: 63,257

BLACKSBURG – Virginia Tech tailback Travon McMillian rushed for a career-high 142 yards, but it wasn't enough as the Hokies came up on the losing end of a 45-43 four-overtime affair with the No. 23 Duke Blue Devils.

Duke quarterback Thomas Sirk threw a 25-yard touchdown pass to Erich Schneider in the fourth overtime and then ran in the two-point conversion to give Duke the wild win in the first four-overtime game in ACC history.

With the loss, Tech fell to 3-5 overall, 1-3 in the ACC. Duke moved to 6-1 overall, 3-0 in league play.

The Hokies had taken a 43-37 lead on a 1-yard touchdown run by McMillian to start the fourth overtime. Tech went for two points, as required by NCAA rules, but quarterback Michael Brewer's pass attempt to Isaiah Ford was broken up by a Duke defender.

Duke immediately went to work. On the Blue Devils' first play, Sirk lofted a strike to Schneider, who scored, and then he ran in the two-point conversion for the win.

Tech lost despite out-gaining Duke 452-449. Led by McMillian, the Hokies rushed for 182 yards. McMillian carried the ball a career-high 29 times and scored twice.

Brewer completed 24 of 45 for 270 yards, with three touchdowns.

Sirk paced Duke's attack, throwing for 270 yards and four touchdowns. He also rushed for 109 yards on 18 carries.

#### **GAME NOTES**

- The last time Tech lost scoring 40+ points was a 52-49 defeat to California on Dec. 26, 2003 at the Insight Bowl in Phoenix, Arizona.
- The 4 OTs set a school record for Tech and is the most played in an ACC game.
- Bucky Hodges had a career-high 101 yards receiving and 3 TDs.

DUKE 14 0 7 3 3 7 3 8 - 43 VIRGINIA TECH 7 3 6 8 3 7 3 6 - 45

DU (9:49 - 1st) - McCaffrey 1 pass from Sirk (Martin kick)

VT (7:21 - 1st) - Hodges 16 pass from Brewer (Slye kick)

DU (4:51 - 1st) - McCaffrey 16 pass from Sirk (Martin kick

VT (13:07 - 2nd) - Slye 44 FG

DU (10:17 - 3rd) - Wilson 58 run (Martin kick)

VT (00:27 - 3rd) - McMillian 2 run (Motley 2-pt failed)

DU (11:48 - 4th) - Martin 41 FG

VT (2:07 - 4th) - Hodges 23 pass from Brewer (McMillian rush)

DU (OT) - Martin 38 FG

VT (OT) - Slye 37 FG

VT (2 OT) - Hodges 11 pass from Brewer (Slye kick)

DU (2 OT) - Nash 4 pass from Sirk

DU (3 OT) - Martin 20 FG

VT (4 OT) - McMillian 1 run (Brewer pass failed)

DU (4 OT) - Schneider 25 pass from Sirk (Sirk rush)

<b>TEAM STATS</b>	VT	DUKE
First downs	20	18
Rushing yds.	53-182	32-179
Passing yds.	270	270
Return yds.	71	27
Passes	24-47-0	19-40-0
Punts-avg.	7-45.4	5-42.2
Fumbles-lost	0-0	0-0
Penalties-yds.	5-35	7-22
Time of poss.	23:09	36:51

#### INDIVIDUAL STATS

**Rushing** —VT, McMillian 29-142, Rogers 8-34, Edmunds 5-13, Motley 2-8, Stroman 1-4, Brewer 8-(-12); DUKE, Sirk 18-109, Wilson 4-60, Powell 7-15, Boehme 2-2, Duncan 1-(-7).

**Passing** — VT, Brewer 24-25-0 270, Motley 0-1-0, Ford, 0-1-0; DUKE, Sirk 19-39-0 270, Boehme 0-1-0

Receiving — VT, Phillips 3-23, Hodges 5-101, Ford 9-67, Malleck 4-43, McMillian 1-2, Rogers 2-34; DUKE, McCaffrey 6-94, Barnes 5-47, Nash 3-72, Schneider 3-40. Reeves 2-17



## **2015** GAME-BY-GAME



## VIRGINIA TECH BOSTON COLLEGE

#### ALUMNI STADIUM • CHESTNUT HILL, MASS. • OCTOBER 31, 2015 • ATTENDANCE: 28,108

CHESTNUT HILL, Mass. - Travon McMillian rushed for 105 yards, Joey Slye booted four field goals and the Hokies' defense scored a touchdown, helping Virginia Tech down the Boston College Eagles 26-10 in an ACC game played at Alumni Stadium. The win snapped the Hokies' two-game losing streak.

The Eagles came into the game ranked in the top 10 nationally in nine defensive categories, but the Hokies got off to a good start, and the Eagles offense, which has struggled much of the season, couldn't make up the

Tech's defense held the Eagles to just 218 yards and forced four turnovers, including three fumbles, and it didn't give up a touchdown until the fourth quarter. Tech's offense finished with 275 yards of offense, led by McMillian's 105 rushing and Michael Brewer's 180 throwing.

Tech's defense accounted for the Hokies' second touchdown, as mike linebacker Andrew Motuapuaka stripped Jordan Gowins of the ball at the BC 34 and then grabbed it. He returned it 34 yards for a touchdown, and Slye's extra point gave Tech a 17-0 lead with 11:01 left in the first half.

The Eagles finally got on the board toward the end of the third. An 11play, 59-yard drive ended when Mike Knoll hit a 29-yard field goal that cut the Hokies' lead to 23-3 with 3:26 left in the third. The Eagles added a touchdown on a 3-yard run by Richard Wilson with 8:09 left in the game.

#### **GAME NOTES**

- Joey Slye tied a career-high with four made field goals going 4-for-4.
- Travon McMillian had 32 rush attempts, the most by a Tech player since Ryan Williams in 2009.
- The three recovered fumbles by the Hokies were the most since 2009 vs. NC State.

VIRGINIA TECH 10 10 3 26 **BOSTON COLLEGE** 

VT (06:44 - 1st) - Phillips 27 pass from Brewer (Slye kick)

VT (01:13 - 1st) - Slye 47 FG

VT (11:01 - 2nd) - Motuapuaka 34 fumble return (Slye kick)

VT (00:00 - 2nd) - Slye 38 FG

VT (07:40 - 3rd) - Slye 32 FG

BC (03:26 - 3rd) - Knoll 29 FG

BC (08:09 - 4th) - Wilson 3 rush (Knoll kick)

VT (01:21 - 4th) - Slye 32 FG

TEAM STATS	VT	ВС
First downs	17	15
Rushing yds.	46-81	35-75
Passing yds.	194	143
Return yds.	64	148
Passes	16-23-1	8-21-1
Punts-avg.	7-40.6	7-38.7
Fumbles-lost	2-1	4-3
Penalties-yds.	11-98	6-48
Time of poss.	34:43	25:17

#### INDIVIDUAL STATS

Rushing -VT, McMillian 33-105, Motley 3-(-2), Brewer 5-(-29), Rogers 3-6, Stroman 1-3, TEAM 1-(-2); BC, Fadule 15-53, Willis 10-11, Rouse 3-9, Alston 2-6, Wilson 2-4, Wolford 1-(-1), Gowins 1-(-1), Flutie 1-(-6)

Passing -VT, Brewer 15-21-1, 180, Ford 1-1-0 14; BC, Fadule 8-20-1 143, Flutie 0-1-0 0

Receiving - VT, Phillips 6-87, Ford 3-51, Hodges 3-34, Rogers 2-8, Brewer 1-14, Malleck 1-0; BC, Callinan 2-43, Rouse 2-53, Sweeney 1-18, Dudeck 1-3, Alston 1-1, Robinson 1-25

## VIRGINIA TECH GEORGIA TECH

#### BOBBY DODD STADIUM • ATLANTA, GA. • NOVEMBER 12, 2015 • ATTENDANCE: 48,522

ATLANTA - Virginia Tech used great defense and a timely touchdown in the fourth quarter to rally from a 14-0 deficit and knock off Georgia Tech 23-21 in an ACC game played at Bobby Dodd Stadium in Atlanta on Thursday night.

Georgia Tech's third lost fumble of the game put Virginia Tech in prime scoring position in the fourth quarter. Virginia Tech defensive tackle Woody Baron forced Georgia Tech's Marcus Allen to fumble, and Dadi Nicolas recovered at the Georgia Tech 18 for the Hokies.

Travon McMillian took advantage, scoring a touchdown on a 4-yard run with 6:58 left that gave the Hokies the lead. Joey Slye missed the extra point, but Virginia Tech still led 23-21.

Virginia Tech's defense did the rest. Georgia Tech twice had chances to take the lead, but the Hokies held both times. On the Yellow Jackets final drive, they drove into Virginia Tech territory, but an unsportsmanlike penalty pushed them back and then the Hokies' Ken Ekanem came up with a big third-down sack of Georgia Tech's Justin Thomas. On fourth-and-27, Thomas' pass fell incomplete, enabling the Hokies to secure the win.

McMillian paced Virginia Tech's offense with 135 yards rushing and two touchdowns. Quarterback Michael Brewer threw for 178 yards and a score.

The Hokies fell behind 14-0 in the first quarter, but came from behind to tie the game at 14 at halftime following two long second-quarter scoring drives. The first one ended with a McMillian 2-yard touchdown run and the second one ended with a 17-yard touchdown pass from Brewer to Isaiah Ford.

Georgia Tech's lone score in the second half came when Brewer threw a pass that was intercepted on Georgia Tech's Brant Mitchell on third-and-10. Mitchell took it 32 yards to the end zone for a touchdown that gave the Yellow Jackets a 21-14 lead with 14 minutes left in the third guarter.

- Cam Phillips had a career-high 95 yards recieving in the game.
- Travon McMillian ran for 100+ yards for the third straight game
- Isaiah Ford has caught at least two passes in every game of his career, 23 straight games breaking Danny Coale's record of 22 games

VIRGINIA TECH	0	14	3	6	-	23
GEORGIA TECH	14	0	7	0	-	21

GT (13:11 - 1st) - Allen 4 rush (Butker kick)

GT (01:00 - 1st) - Lynch 4 rush (Butker kick) VT (05:56 - 2nd) - McMillian 2 rush (Slye kick)

VT (00:35 - 2nd) - Ford 17 pass from Brewer (Slye kick)

GT (14:00 - 3rd) - Mitchell 32 interception return (Butker kick)

VT (08:42 - 3rd) - Slye 29 FG

VT (06:58 - 4th) - McMillian 4 rush (Slye kick failed)

TEAM STATS	VT	GT
First downs	17	15
Rushing yds.	39-165	47-161
Passing yds.	178	97
Return yds.	25	21
Passes	15-29-1	4-13-0
Punts-avg.	5-44.6	5-35.4
Fumbles-lost	1-1	4-3
Penalties-yds.	8-58	3-26
Time of poss.	30:07	29:53

#### **INDIVIDUAL STATS**

Rushing — VT, McMillian 24-135, Phillips 1-24, Rogers 5-10, Ford 1-5, Coleman 1-2, Edmunds 1-0, Motley 1-(-2), Brewer 4-(-8), TEAM 1-(-1); GT, Allen 16-75, Thomas 15-52, Willis 4-26, Lynch 3-6, Marhsall 4-4, Skov 1-2, Snoddy 3-1, Lands-Davis 1-(-5)

Passing - VT, Brewer 15-29-1, 178; GT, Thomas 4-13-0 97

Receiving - VT, Phillips 6-95, Ford 5-46, Hodges 3-31, Malleck 1-6; GT, Willis 2-24, Jeune 1-58, Snoddy 1-15











#### LANE STADIUM • BLACKSBURG, VA. • NOVEMBER 21, 2015 • ATTENDANCE: 65,632

BLACKSBURG – Virginia Tech rallied from a 14-point deficit in the fourth quarter to tie the game, but the Hokies couldn't quite overcome No. 12 North Carolina, falling 30-27 in overtime to the Tar Heels at Lane Stadium in what marked the final home game of Tech head coach Frank Beamer's coaching career.

There were multiple tributes to Beamer, who, on Nov. 1, announced his plans to retire at the end of the season following 29 seasons as the Hokies' head coach. The Hokies played with emotion for their head coach, but were unable to overcome the Tar Heels.

On the field, North Carolina opened a 24-10 lead in the fourth quarter, taking advantage of a Sam Rogers fumble and a Michael Brewer interception on back-to-back possessions to score two touchdowns – both on Elijah Hood touchdown runs.

But the Tar Heels couldn't salt the game away. Quarterback Marquise Williams fumbled on back-to-back possessions in the fourth quarter, with the first one leading to an 8-yard touchdown pass from Brewer to tight end Bucky Hodges and the second one leading to a 4-yard touchdown pass from Brewer to receiver Isaiah Ford.

Ford's touchdown catch came with 1:07 remaining and tied the game at 24. Tech's defense held the Tar Heels on the ensuing possession and forced a punt. The Hokies then ran out the clock, sending the game into overtime.

Tech lost the toss heading into overtime, and North Carolina elected to play defense first. The Hokies went three-and-out and settled for a 41-yard field goal by Joey Slye that gave them a 27-24 lead.

North Carolina then got the ball. The Tar Heels drove to the Tech 3, but a false start pushed them back. A 3-yard run by quarterback Marquise Williams left North Carolina faced a third-and-goal from the 5.

Out of timeouts, Williams threw a 5-yard touchdown pass to Quinshad Davis to end the game. Davis appeared to be juggling the ball, but the officials reviewed the play, and the call stood.

#### **GAME NOTES**

- Tech has scored in 267 straight games, sixth-longest streak in the country
- Isaiah Ford had a career-high 155 yards receiving
- Ford tied for the school record in reception TDs in a season with Andre Davis and Antonio Freeman

NORTH CAROLINA	7	0	3	14	6	-	30
VIRGINIA TECH	0	3	7	14	3	_	27

UNC (11:19 - 1st) - Williams 18 rush (Weiler kick)

VT (10:50 - 2nd) - Slye 32 FG

UNC (08:16 - 2nd) - Weilier 20 FG

VT (03:44 - 3rd) - Brewer 3 rush (Slye kick)

UNC (13:32 4th) - Hood 13 rush (Weiler kick)

UNC (07:56 - 4th) - Hood 7 rush (Weiler kick)

VT (02:54 - 4th) - Hodges 8 pass from Brewer (Slye kick)

VT (01:07 - 4th) - Ford 4 pass from Brewer

VT (OT) - Slye 41 FG

UNC (OT) - Davis 5 pass from Williams

<b>TEAM STATS</b>	VT	UNC
First downs	22	22
Rushing yds.	47-130	47-240
Passing yds.	273	205
Return yds.	105	-4
Passes	20-35-2	13-26-0
Punts-avg.	6-34.0	8-40.1
Fumbles-lost	1-1	6-3
Penalties-yds.	6-54	9-60
Time of poss.	33:26	26:34

#### INDIVIDUAL STATS

**Rushing** —VT, McMillian 21-80, Rogers 12-52, Coleman 2-10, Brewer 11 (-11), TEAM 1-(-1); UNC- Hood 17-115, Williams 18-74, Logan 10-55, Switzer 1-1 **Passing** —VT, Brewer 20-35-2, 273; UNC, Williams 13-26-0

Receiving — VT, Ford 8-155, Hodges 6-44, Phillips 3-31, Rogers 2-36, Malleck

1-7; UNC, Switzer 4-46, Fritts 3-63, Davis 3-42, Proehl 1-32, Hollins 1-20, Logan 1-2



# VIRGINIA TECH 23 VIRGINIA 20

#### SCOTT STADIUM • CHARLOTTESVILLE, VA. • NOVEMBER 28, 2015 • ATTENDANCE: 53,777

VIRGINIA TECH HOKIES

CHARLOTTESVILLE, Va. – Virginia Tech kicker Joey Slye hit a field goal with 1:38 remaining, and safety Chuck Clark sealed the game with an interception in the final minute to lift the Hokies past in-state rival Virginia 23-20 at Scott Stadium in Charlottesville in the regular-season finale for both teams.

The win marked Tech's 12th straight over the Cavaliers and moved the Hokies to 6-6 overall, 4-4 in the ACC. The Hokies extended another streak, becoming bowl eligible for the 23rd consecutive season.

The game marked the final regular-season game for Tech head coach Frank Beamer, who announced Nov. 1 that he was retiring at the conclusion of the season. For the second straight week, Tech's players carried their head coach off the field.

Tech trailed by seven on two occasions in the second half, but rallied both times. The final time came midway through the fourth quarter when the Hokies trailed 20-13 after Virginia quarterback Matt Johns threw a 27-yard touchdown pass to Canaan Severin with 10:04 remaining.

On the ensuing possession, the Hokies quickly went 75 yards in six plays. On third-and-15 from the UVA 27, quarterback Michael Brewer threw a 27-yard touchdown pass to Isaiah Ford, and Slye's extra point tied the game with 8:40 left.

Tech's defense held UVA on the ensuing possession, and the Hokies took over at their own 20 with 6:38 to go. Tech then drove to the Virginia 23, eating five minutes off the clock. The Hokies settled for a 41-yard field goal by Slye that gave them a three-point lead.

Virginia had time for one final drive, taking over at its 20 with 1:38 to go. But on the third play of the drive, Clark intercepted Johns' pass, and the Hokies then ran out the clock, giving Beamer his 20th victory over the Cavaliers.

Tech's offense struggled for much of the afternoon and only finished with 304 yards, but 134 of that came in the fourth quarter when the Hokies amassed 17 points to rally past the Cavaliers.

Brewer paced the Hokies offensively by completing 15 of 29 for 237 yards, with two touchdowns and an interception. Travon McMillian rushed for 81 yards on 18 carries.

#### **GAME NOTES**

- The Hokies became bowl-eligible for the 23rd-straight season, the longest active streak recognized by the NCAA
- Isaiah Ford set the single-season school records for TD catches (10) and receptions (63)
- Luther Maddy tied the school record for games played in a career with 55 (Collin Carroll, 55, 2008-12)

VIRGINIA TECH 3 3 0 17 - 23 VIRGINIA 3 3 7 7 - 20

VT (11:37 - 1st) - Slye 48 FG

UVA (03:40 - 1st) - Frye 42 FG UVA (04:24 - 2nd) - Frye 42 FG

VT (00:57 - 2nd) - Slye 44 FG

UVA (13:32 3rd) - Reid 57 rush (Frye kick) VT (14:56 - 4th) - Rogers 3 pass from Brewer (Slye kick)

UVA (10:04 - 4th) - Severin 27 pass from Johns (Frye kick)

VT (08:40 - 4th) - Ford 32 pass from Brewer

VT (01:38 - 1st) - Slye 41 FG

<b>TEAM STATS</b>	VT	UVA
First downs	12	21
Rushing yds.	30-67	40-262
Passing yds.	237	171
Return yds.	71	33
Passes	15-29-1	18-38-2
Punts-avg.	8-43.5	6-45.7
Fumbles-lost	1-0	1-0
Penalties-yds.	3-35	9-65
Time of poss.	25:23	34:37

#### **INDIVIDUAL STATS**

**Rushing** — McMillian 18-84, Ford 1-6, Rogers 4-5, Brewer 5-(-20), TEAM 2-(-4); UVA- Reid 9-103, Johns 6-58, Zaccheaus 10-50, Mizzell 11-26, Conte 1-14, English 0-7, Hamm 1-2, Thorpe 1-1, Ellis 1-1

Passing — VT, Brewer 15-29-1, 237; UVA, Johns 18-38-2

**Receiving** —VT, Ford 6-121, Hodges 3-34, Phillips 3-13, Malleck 2-66, Rogers 1-3; UVA, Mizzell 7-50, Thorpe 3-26, Butts 2-25, Zaccheaus 2-19, Severin 2-34, Reid 1-5, Johnson 1-12



## **2015** GAME-BY-GAME

### HOKIES HOLD ON TO WIN INDEPENDENCE BOWL OVER TULSA

### Tech sends Frank Beamer out a winner in his final game as the Hokies' head coach



SHREVEPORT, La. - Virginia Tech made the final game for its head coach a memorable one, beating Tulsa 55-52 in a record-setting performance Saturday night at Independence Stadium in Shreveport.

The win marked the final one for Frank Beamer, who decided in November to

retire at the conclusion of this season after 29 seasons as the Hokies' head coach. Tech's players doused Beamer as he walked across the field to shake the hands of Tulsa coach Philip Montgomery.

Beamer finished his career with 280 coaching victories, including 238 at Tech. The win also marked the 11th bowl win for Beamer, who won three of his final four bowl games.

The win - Tech's fourth in the final five games of the season enabled the Hokies to extend their streak of winning seasons to 23 straight. They finished 7-6 overall.

"The first time, we came to Shreveport, I left here a happy guy," an elated Beamer said afterward. "The last time I come to Shreveport, I leave here a happy guy. I'm going to come back to Shreveport just for the hell of it. I like it down here.

"I'd say for the football team ... the way we hang in there and keep battling, and we got up against a quarterback tonight who really threw well. They've got some tall guys that went up and got it. We got to scrambling around a little bit with personnel, but I give them credit. I thought we had a quarterback that stayed in there and battled and threw a lot of good balls, too.

"Great win for the program and a great way to finish this thing up."

The Hokies set a school record for points in a bowl game and total offense (598) in a bowl game, among the many records set in what turned out to be the highest-scoring Independence Bowl in history. Wide receiver Isaiah Ford set individual school records for receptions in a bowl game (12) and receiving yards in a bowl game (227). One of his catches was a 75-yarder for a touchdown, which marked the longest reception of his career.

But a defensive play sealed the game - arguably a perfect ending for a defensive-minded coach such as Beamer.

Tulsa (6-7) cut Tech's lead to 55-52 on a 36-yard touchdown pass from quarterback Dane Evans to Keyarris Garrett with 3:47 remaining. The Hokies picked up a first down on their ensuing drive, but ultimately were forced to punt, and the Golden Hurricane took over at the Tulsa 20 with two minutes left.

Tulsa drove to its 46, but on second-and-10, Tech's Luther Maddy sacked quarterback Dane Evans for a six-yard loss to the 40. An incomplete pass on third down left the Golden Hurricane facing fourth-and-16.

Forced to go for it, Evans went back to pass. But Tech defensive end Dadi Nicolas sacked him, sealing the game for the Hokies.

"I just wanted to finish it strong with my teammates, my brothers," Nicolas said. "We didn't want to take an 'L.' That was not an option for us. We kept sticking together the whole time, and God willing, He gave me the power, the strength and the skills to be able to finish that game.

"After I got the sack, it was just a great feeling. I haven't felt that feeling - a clean sack like that - in a while. I really wanted one. It was a great feeling. I looked up, and all I saw was my teammates running to me on the field. That was just a great experience. That was the perfect play just to remember my whole college career."

The Hokies trailed 7-0 and 14-7 early in the game, as the two teams went back and forth early and often in the first five minutes of the game. But Tech tied the game on a 75-yard touchdown pass from quarterback Michael Brewer to Ford and grabbed a 17-14 lead on a 27-yard field goal by Joey Slye with 9:53 left in the quarter.

That gave the Hokies a lead they would not relinquish. Sam Rogers' 14-yard touchdown run gave Tech a 24-14 lead at the end of the first quarter - the most points scored by a Tech team in a quarter of a bowl

A Bucky Hodges touchdown run, a Travon McMillian touchdown run and Greg Stroman's 67-yard punt return for a touchdown enabled Tech to take a 45-21 lead in the second quarter. Tulsa scored 10 points late in the second quarter to make things interesting, cutting the lead to 45-31 at halftime.

On the opening drive of the second half, the Hokies went 81 yards in 15 plays, scoring on a 1-yard run by Trey Edmunds with 7:38 left in the third quarter. Slye's extra point gave the Hokies a 52-31 lead.

"The offensive line played great," Brewer said. "We told them there at the beginning of the game that, if we could keep getting big chunks in the run game, then it would open things up and make it easier in pass protection. We felt like if we could get some time - Isaiah and Bucky [Hodges], in particular - then we could get them open down the field. You saw that."

The Golden Hurricane scored 21 points in the final 20 minutes sandwiched around a field goal by Slye, who tied the school record for field goals in a season with his 23rd (Dustin Keys, 2008). But Tulsa couldn't get into field goal position on its final drive at the end.

Brewer completed 23 of 37 for 344 yards, with a touchdown and an interception. McMillian rushed for 82 yards on 16 carries and scored two touchdowns to lead the Hokies' rushing attack.

Ford was named offensive MVP of the bowl game. He also became the first Tech receiver in school history to go over 1,000 yards in a season.

"It gets down to people," Beamer said. "These are two great players for us [Brewer and Ford], but two great people. Isaiah's mom sent me the nicest letter this week. That's what it is really all about. That's what makes this game so good. That's why I know I've been fortunate to stay around guys like this that long. That's my final word."

INDEPENDENCE BOWL BOXSCORE, PAGE 167





Passed for 5 TDs

Kicked a 60-69 punt

Bryan Randall, at Syracuse, 2002

# THE LAST TIME

	-		
_		T.	
	//■		
	-		•

Scored 90+ points	99, vs. Emory & Henry, 1919
Scored 80-89 points	86, vs. Roanoke College, 1905
Scored 70-79 points	77, vs. Akron, 1995
Scored 60-69 points	66, vs. Appalachian State, 2011
Scored 50-59 points	55, vs. Tulsa, 2015
Scored 40-49 points	43, at Duke (4OT), 2015
Back-to-back 40+ games v	s. Furman (45), at Purdue (51), 2015
Three straight 40+ games at NCSU (	41), vs. CMU (45), vs. WF (52), 2010
Four straight 40+ gamesNCSU (41),	
Rushed for 500+ yards	500, at Pittsburgh, 1993
Rushed for 400-499 yards	444, vs. Marshall, 2009
Rushed for 300-399 yards	308, vs. Western Michigan, 2014
Rushed for 200-299 yards	254, vs. Tulsa, 2015
Passed for 500+ yards	504, at Syracuse, 2002
Passed for 400-499 yards	408, at Wake Forest, 1972
Passed for 300-399 yards	344 vs. Tulsa, 2015
Passed for 200-299 yards	273, vs. UNC, 2015
Rushed/Passed for 200+ yards	at Purdue 2015
, and the second se	238 rush, 233 pass
Had 600+ yards in total offense	605, vs. Wake Forest, 2010
Had 500-599 yards in total offense	598, vs. Tulsa, 2015
Scored on first offensive play	vs. Appalachian State, 2011
	David Wilson 20-yard run
Won on final offensive play	vs. Virginia, 2012
' '	Cody Journell 29 yd FG
Lost on final offensive play	UNC, 2015
Quinshad Davis 5	-yd pass from Marquise Williams (OT)
Won in overtime	29-21, vs. Marshall, 2013
Lost in overtime	30-27 (OT), vs. UNC, 2015
Recorded a safety	vs. Western Michigan, 2014
Recorded two defensive TDs	at Boston College, 2008
Zero punts in a game	vs. James Madison, 2010
Zero sacks allowed in a game	vs. Furman, 2015
Recorded a shutout	vs. Bowling Green, 2012
Held opp. to 0 yards or less rushing	-15, vs. Florida State, 2012
Blocked two kicks in a game	vs. Marshall, 2013
Scored special teams TD	vs. Tulsa, 2015
Scored defensive & special teams TD	at Purdue, 2015
Played an overtime game	vs. Duke [4 OT], 2015

### INDIVIDUAL

Rushed for 200+ yards	253, Darren Evans, vs. Maryland, 2008
Rushed for 150-199 yards	157, J.C. Coleman, vs. Cincinnati, 2014
Two players rushed for 100 yard	ls NC State, 2010
(Darr	en Evans, 160 yds. & Tyrod Taylor, 121 yds.)
Three players rushed for 100 ya	rds at South Carolina, 1974
Phil Rogers (120),	Roscoe Coles (111) & George Heath (104)
Had 40+ carries	42, Cyrus Lawrence, vs. Memphis St., 1981
Had 30-39 carries	33, Travon McMillian, at BC, 2015
Had 20-29 carries	21, Travon McMillian, UNC, 2015
Had two players with 20+ carrie	es Logan Thomas (23) &
	Trey Edmunds (22) vs. Marshall, 2013
Rushed for 6 TDs	Tommy Francisco, vs. VMI, 1966
Rushed for 5 TDs	Lee Suggs, at UCF, 2000
Rushed for 4 TDs	Trey Edmunds, at Miami, 2013
Rushed for 3 TDs	David Wilson, vs. Appalachian State, 2011
Rushed for 2 TDs	Travon McMillian, vs. Tulsa, 2015
Passed for 500+ yards	504, Bryan Randall, at Syracuse, 2002
Passed for 300-499 yards	344, Michael Brewer, vs. Tulsa, 2015
Passed for 200-299 yards	270, Michael Brewer, vs. Duke (4OT), 2015
Two QBs each pass for 100+ ya	ards vs. Appalachian State, 2011

(Logan Thomas, 149 yds. & Mark Leal, 113 yds.)

1 400004 101 0 1 00	Diyan Nandan, at Oyradasc, 2002
Passed for 4 TDs	Bryan Randall, vs. Florida A&M, 2004
Passed for 3 TDs	Michael Brewer, vs. Duke (4 OT), 2015
Passed for 2 TDs	Michael Brewer, at UVA, 2015
Two QBs with 2 TD passes apie	ece Logan Thomas and Mark Leal
	vs. Appalachian State, 2011
Had 50+ pass attempts	56, Michael Brewer, vs. East Carolina, 2014
Had 40-49 pass attempts	45, Michael Brewer, vs. Duke (4 OT), 2015
Had 30-39 pass attempts	37, Michael Brewer, vs. Tulsa, 2015
Had 20-29 pass attempts	29, Michael Brewer at UVA, 2015
Had 30+ pass completions 31	I, Michael Brewer, vs. Boston College, 2014
Had 20-29 pass comps	23, Michael Brewer, vs. Tulsa, 2015
QB rush/pass for 100 yards	Logan Thomas, at Miami, 2012
	(124 rush, 199 pass)
Had 10+ receptions	12, Isaiah Ford, vs. Tulsa, 2015
Had 250+ yards receiving	279, Ernest Wilford, at Syracuse, 2002
Had 200-249 yards receiving	227, Isaiah Ford, vs. Tulsa, 2015
Had 100+ yards receiving	121, Isaiah Ford, at UVA, 2015
Two players with 100+ receiving	
	Joshua Stanford (107) & Willie Byrn (103)
Had 4 TD receptions	Ernest Wilford at Syracuse, 2002
Had 3 TD receptions	Bucky Hodges, vs. Duke (4 OT), 2015
Had 2 TD receptions	Bucky Hodges, at Purdue, 2015
Intercepted 3 passes	Kendall Fuller, vs. Duke, 2013
Intercepted 2 passes	Brandon Facyson, at East Carolina, 2013
Returned a KO for TD	Demitri Knowles, at UNC, 2012
Returned punt for TD	Greg Stroman, vs. Tulsa, 2015
Returned an INT for TD	Andrew Motuapuaka, vs. Furman, 2015
Returned a fumble for TD	Andrew Motuapuaka at BC, 2015
Returned blocked punt for TD	Adonis Alexander, at Purdue, 2015
Returned blocked FG for TD	D.J. Parker, vs. GT, 2005
Returned blocked PAT for 2 pts	Stephan Virgil, vs. ECU, 2008
Blocked an extra point	Dadi Nicolas, vs. Miami, 2014
Blocked a FG	Vinny Mihota, vs. Pittsburgh, 2015
Blocked a punt	Terrell Edmunds, vs. Purdue, 2015
Scored a def. and special teams	
	Arkansas St., 2002 (49-yd. INT & 69-yd. PR)
Returned two punts for TDs	DeAngelo Hall
0 (10 )	vs. Syracuse, 2003 (58 & 60 yds.)
Successful 2-point conversion	vs. Duke (4 OT), 2015
M   0.50	Travon McMillian, rush
Made 6 FGs	Mickey Thomas, vs. Vanderbilt, 1989
Made 5 FGs	Chris Kinzer, vs. Vanderbilt, 1986
Made 4 FGs	Joey Slye, atBC, 2015
Made 3 FGs	Joey Slye, at UVA, 2015
Kicked a 60+ FG	61, Wayne Latimer, vs. Florida St., 1975
Kicked a 50-59 FG	56, Cody Journell, at Boston College, 2013
Kicked a 40-49 FG	Joey Slye, vs. Tulsa, 2015
Kicked two 40+ yards FGs in or	
Kicked a 70+ punt	75, Michael Branthover, at Duke, 2011
Kicked a 60-60 punt	60 A I Hughes vs Boston College 2014



60, A.J. Hughes, vs. Boston College, 2014



# THE LAST TIME — OPPONENT

Alabama, 2013

### TEAM

Scored 70+ points	77, Alabama 1973
Scored 60-69 points	66, Washington & Lee, 1951
Scored 50-59 points	52,Tulsa, 2015
Scored 40-49 points	45, Duke (4 OT), 2015
Rushed for 500+ yards	748, Alabama, 1973
Rushed for 400-499 yards	461, Alabama, 1972
Rushed for 300-399 yards	360, No. 1 Ohio State, 2015
Rushed for 200-299 yards	262 at UVA, 2015
Had 50-99 yards rushing	74, Wake Forest, 2014
Had FEWER than 50 yards rushing	38, Virginia, 2014
Passed for 500+ yards	NEVER
Passed for 400-499 yards	427, East Carolina, 2014
Passed for 350-399 yards	374, Miami, 2015
Had 50-99 yards passing	97, at GT, 2014
Had FEWER than 50 yards passing	20, Duke, 2008
Had 800+ yards in total offense	833, Alabama, 1973
Had 700-799 yards in total offense	NEVER
Had 600-699 yards in total offense	604, Syracuse, 2002
Had 500-599 yards in total offense	563, vs. Tulsa, 2015
Recorded a safety	Boston College [2], 2008
Recorded a defensive TD	at GT, 2015
Shut out Tech	Cincinnati, 1995
Blocked two kicks in a game	Duke, 2006
Scored a special teams TD	Alabama, 2013

### MDIVIDIIAI

Scored defensive & special teams TD

INUIVIUUAL	
Rushed for 200+ yards	249, Duke Johnson, Miami, 2014
Rushed for 150-199 yards	169, James Summers, East Carolina, 2015
Rushed for 100-149 yards	105, D'Angelo Brewer, Tulsa, 2015
Two players rushed for 100 yards	Miami, 2014
	Duke Johnson (249) & Gus Edwards (115)
Three players rushed for 100 yar	ds NEVER
Had 40+ carries	44, Paul Palmer, Temple, 1986
Had 35-39 carries	38, Derrick Knight, Boston College, 2003
Rushed for 6 TDs	Willis McGahee, Miami, 2002
Rushed for 5 TDs	NEVER
Rushed for 4 TDs	Chris Brantley, Rutgers, 1992
Rushed for 3 TDs	Tevin Washington, Georgia Tech, 2011
Rushed for 2 TDs	D'Angelo Brewer, Tulsa, 2015
Passed for 500+ yards	NEVER
Passed for 400-499 yards	427, Shane Carden, East Carolina, 2014
Passed for 300-399 yards	374, Dane Evans, Tulsa, 2015
Passed for 5 TDs	NEVER
Passed for 4 TDs	Thomas Sirk, Duke (4 OT), 2011
Passed for 3 TDs	Dane Evans, Tulsa, 2015
Had 50+ pass attempts	52, Matt Ryan, Boston College, 2007
Had 40-49 pass attempts	44, Dane Evans, Tulsa, 2015
Had 30-39 pass attempts	38, Matt Johns, UVA, 2015
Had 30+ pass completions	30, Dominique Davis, ECU, 2010
Had 20-29 pass comps	23, Shane Carden, East Carolina, 2014
QB rush/pass for 100 yards	Thomas Sirk, Duke (4 OT), 2015

Had 11+ receptions 11, Josh Atkins, Tulsa, 2015 Had 250+ yards receiving NEVER

Had 200-249 yards receiving	224, Cam Worthy, East Carolina, 2014
Had 100+ yards receiving	Two players, Cincinnati, 2014
Two players w/100+ yards receiving	Tulsa, 2015
Jos	h Atkinson, 139 & Keyarris Garrett, 137

Had 4 TD receptions	Chris Brantley, Rutgers, 1992
Had 3 TD receptions	Coby Fleener, Stanford, 2011
Had 2 TD receptions	Max McCaffrey, Duke (4 OT), 2015
Intercented 3 pages	Aaron Raaslay West Virginia 1004

Intercepted 2 passes	Arti Burns, Miami, 2015
Returned a KO for TD	Christion Jones, Alabama, 2013
Returned punt for TD	William Likely, Maryland, 2013

David Dean, Virginia, 2014

Ezechukwu, Purdue, 2015

Nick O'Leary pass from E.J. Manuel

Returned blocked punt for TD	T.J. Lee, East Carolina, 2008
Returned blocked FG for TD	NEVER
Returned blocked PAT for 2 pts	Nigel Bradham, FSU, 2010
Blocked an extra point	Richard Ash, Western Michigan, 2014
Blocked a FG	Connor Wujciak, Boston College, 2014
Blocked a punt	Gabriel Terry, Miami, 2012
2-point conversion	Florida State, 2012

Made 6 FGs	NEVER
Made 5 FGs	Alex Henery, Nebraska, 2009
Made 4 FGs	Will Snyderwine, Duke, 2009
Made 3 FGs	Ross Martin, Duke (4 OT), 2015
Kicked a 60+ FG	NEVER
Kicked a 50-59 FG	53, Ross Martin, Duke, 2013
Kicked two 50+ FGs	51 & 53, Ross Martin, Duke, 2013
Kicked a 40-49 FG	42 & 42, lan Frye, UVA, 2015

Kicked a 70+ punt 76, Alex Henery, Nebraska, 2009 Kicked a 60-69 punt 60, Alexander Kinal, Wake Forest, 2014

Returned an INT for TD

Returned/recovered a fumble for TD

Lost two fumbles	Virginia, 2014
Lost three fumbles	Miami, 2014
Lost four fumbles	Miami, 2005
Lost five or more fumbles	5, Kentucky, 1977

Threw three interceptions	@ Miami, Brenden Motley, 2015
Threw four interceptions	vs. Duke, 2013
Threw five interceptions	vs. Virginia, 1994
Threw six or more interceptions	7, vs. Florida St., 1959

#### THE LAST TIME AN OPPONENT...

Lost two fumbles	vs. Ohio State, 2015
Lost three fumbles	vs. UNC (OT), 2015
Lost four fumbles	vs. Arkansas St., 2002
Lost five or more fumbles	5, Clemson, 1985
Threw three interceptions	at Ohio State, 2014
Threw four interceptions	vs. Duke, 2013
Threw five interceptions	Georgia Tech, 2007
Threw six or more interceptions	6, Rutgers, 1998







270 yds passing, 109 yds rushing







# **SCORING**

	ING RECORDS
oints S	cored
77	vs. Akron (since 1950)1995
99	vs. Emory & Henry (all-time) 1919
474	2010
uchdo	wns
11	vs. Akron
61	2000 & 2003
oints b	y Kicking
18	vs. Vanderbilt
116	2010
oints A	ttempted
	ttempted vs. VMI1966
	vs. VMI
10	vs. VMI. 1966 vs. Akron 1995 
10 61 <b>Dints IV</b>	vs. VMI. 1966 vs. Akron 1995 
10 61 <b>Dints IV</b>	vs. VMI. 1966 vs. Akron 1995 2003  lade vs. VMI. 1966
10 61 Dints W 10 58	vs. VMI. 1966 vs. Akron 1995 2003  lade vs. VMI. 1966
10 61 Dints W 10 58	vs. VMI. 1966 vs. Akron 1995 2003  lade vs. VMI. 1966 2003
	99 474 buchdo 11 61 bints by

### **INDIVIDUAL SCORING**

#### **Most Points Scored**

Game	36	tb Tommy Francisco vs. VMI 196	6
Season	168	tb Lee Suggs200	0
Career	371	pk Shayne Graham1996-9	9

#### **Most Touchdowns**

Game	6	tb Tommy Francisco vs. VMI 1966
Season	28	tb Lee Suggs2000
Career	56	tb Lee Suggs1999-02

#### **Most Points by Kicking**

Game	18	Mickey Thomas vs. Vanderbilt 1989
Season	116	Chris Hazley
Career	371	Shayne Graham 1996-99

#### **Extra Points Attempted**

Game	10	Jon Utin vs. VMI	1966
Season	57	Shayne Graham	1999
		Carter Warley 20	00 & 2003
Career	195	Carter Warley	.2000-03

#### **Extra Points Made**

Game	10	Jon Utin vs. VMI	1966
Season	56	Shayne Graham	1999
		Carter Warley	2000
Career	190	Carter Warley	2000-03

rielu du	ais At	tempteu	
Game	6	Wayne Latimer vs. Florida St 1	973
		Mickey Thomas vs. Vanderbilt 1	989
		Atle Larsen vs. Miami	995
Season	32	Shayne Graham	998
Career	93	Shavne Graham	6-99

Game	6	Mickey Thomas vs. Vanderbilt 1989
Season	23	Dustin Keys2008
		Joey Slye 2015
Career	68	Shayne Graham

#### **Most Consecutive Field Goals Made**

Season	21	Chris Hazley	J
Career	22	Brandon Pace2005-0	6

#### **Most Consecutive PAT Kicks Made**

MOST CONSCIUTE I AT MICKS MAGE					
Season	34	Chris Hazley	2010		
Career	100	Carter Warley	2000-02		



**Bold** indicates a current player

# **CAREER SCORING LEADERS**

Pos.	Name	Yrs. Played	TDs	EPK/	other	FGs	TP
pk	Shayne Graham	1996-99		167		68	371
tb	Lee Suggs	1999-02	56				336
pk	Brandon Pace	2003-06		136		58	310
pk	Carter Warley	2000-03		190		39	307
pk	Ryan Williams	1991-94		137		39	254
pk	Chris Kinzer	1985-88		93		47	234
pk	Cody Journell	2010-13		101		44	233
pk	Don Wade	1981-84		98		42	224
tb	Kevin Jones	2001-03	35				210
pk	Joey Slye	2014-		74		43	203
tb	Branden Ore	2005-07	33				198
tb	Ryan Williams	2009-10	32				192
rb	James Barber	1971-73	30				180
tb	Cyrus Lawrence	1979-82	30				180
rb	Roscoe Coles	1974-77	29		1		176
tb	Ken Oxendine	1994-97	27				162
tb	Tony Kennedy	1989-92	26		1		158
wr	André Davis	1998-01	26				156
qb	Logan Thomas	2010-13	25		1		152
tb	Maurice Williams	1983-86	25				150
tb	Dwayne Thomas	1992-95	25				150
tb	David Wilson	2009-11	25				150
pk	Wayne Latimer	1973-75		72		25	147
tb	Terry Smoot	1967-69	24				144
se	Antonio Freeman	1991-94	23				138
qb	Tyrod Taylor	2007-10	23				138
pk	Mickey Thomas	1989-91		44		31	137
qb	Bob Schweickert	1962-64	22		1		134
tb	Tommy Francisco	1964-66	22		1		134
fb	Sonny Utz	1962-64	22				132
tb	Eddie Hunter	1983-86	22				132
tb	Darren Evans	2008-10	22				132



## YEAR-BY-YEAR SCORING LEADERS

Vaar	Diavas	TD-	EDV	Other	EC-	TP
<b>Year</b> 1952	Player Dickie Beard	<b>TDs</b> 5	EPK	Other	rus	30
1953	Jack Williams	5				30
1954	Dickie Beard	4	15			39
1955	Don Divers	7				42
	Leo Burke	7				42
1956	Jimmy Lugar	8				48
1957	Barry Frazee	3	13		1	34
1958	Pat Henry	7		1		44
1959	Alger Pugh	11				66
1960	Terry Strock	7				42
1961	Terry Strock	3				18
	Warren Price	3				18
1962	Bob Schweickert	5				30
1963	Sonny Utz	10				60
1964	Sonny Utz	11				66
1965	Bobby Owens	7				42
1966	Tommy Francisco	14				84
1967	Jon Utin		17		10	47
1968	Jack Simcsak		24		9	51
1969	Terry Smoot	12				72
1970	Perry Tiberio	10				60
1971	James Barber	9				54
1972	James Barber	13				78

Year	Player	TDs		Other		TP
1973	Wayne Latimer		22		13	61
1974	Bruce Arians	11		1		68
1975	Roscoe Coles	10				60
1976	Roscoe Coles	9		1		56
1977	David Lamie	8				48
1978	Kenny Lewis	10				60
1979	Cyrus Lawrence	9				54
1980	Cyrus Lawrence	8				48
	Sidney Snell	8				48
1981	Don Wade		23		13	62
1982	Don Wade		14		9	41
1983	Don Wade		37		8	61
1984	Don Wade		24		12	60
1985	Maurice Williams	9				54
1986	Chris Kinzer		27		22	93
1987	Chris Kinzer		23		8	47
1988	Chris Kinzer		20		12	56
1989	Mickey Thomas		14		21	77
1990	Mickey Thomas		29		10	59
1991	Tony Kennedy	11				66
1992	Ryan Williams		28		12	64
1993	Dwayne Thomas	12				72
1994	Ryan Williams		27		17	78

Year	Player	TDs		Other FGs	TP
1995	Atle Larsen		33	12	69
1996	Ken Oxendine	13			78
1997	Shayne Graham		35	19	92
1998	Shayne Graham		37	22	103
1999	Shayne Graham		56	17	107
2000	Lee Suggs	28			168
2001	Carter Warley		44	11	77
2002	Lee Suggs	24			144
2003	Kevin Jones	21			126
2004	Brandon Pace		43	21	106
2005	Brandon Pace		51	19	108
2006	Branden Ore	17			102
2007	Jud Dunlevy		45	21	108
2008	Dustin Keys		32	23	101
2009	Ryan Williams	22			132
2010	Chris Hazley		53	21	116
2011	Cody Journell		43	14	85
2012	Cody Journell		34	20	94
2013	Trey Edmunds	12			72
2014	Joey Slye		33	20	93
2015	Joey Slye		41	23	110
	, - , -				

# TECH IN THE NCAA RECORD BOOK

# CURRENT INDIVIDUAL RECORD HOLDERS

#### **GAME**

Most Yards on Interception Returns Ashley Lee, 182 vs. Vanderbilt, 1983

**Highest Average Gain Per Interception** Ashley Lee, 91.0 vs. Vanderbilt, 1983

Most Field Goals Made by a Freshman Mickey Thomas, 6 vs. Vanderbilt, 1989

#### **SEASON**

Most Games Scoring a Touchdown Lee Suggs, 14, 2002 (nationally tied)

#### **CAREER**

Most Consecutive Games Scoring a Touchdown Lee Suggs, 27, 2001-2003

## STATISTICAL CHAMPIONS

#### **TEAM**

#### **Total Defense**

2005 – 1. Virginia Tech, 247.6 ypg. 2006 – 1. Virginia Tech, 219.46 ypg.

#### **Scoring Defense**

1983 – 1. Virginia Tech, 8.3 ppg. 1999 – 1. Virginia Tech, 10.5 ppg. 2006 – 1. Virginia Tech, 11.0 ppg.

#### **Rushing Defense**

1982 – 1. Virginia Tech, 49.5 ypg. 1983 – 1. Virginia Tech, 69.4 ypg. 1995 – 1. Virginia Tech, 77.4 ypg.

#### Pass Defense

2006 - 1. Virginia Tech, 128.23 ypg.

#### **Scoring Offense**

1999 - 1. Virginia Tech, 41.4 ppg.

#### **Passing**

1972 - 1. Virginia Tech, 304.4 ypg.

#### **Punt Return Yards**

2000 - 1. Virginia Tech, 18.23

#### Interceptions

2002 - 1. Virginia Tech, 24

#### **Turnover Margin**

2010 - 1. Virginia Tech, 1.36 pg (+19)

#### Individual

#### **Total Offense**

1972 - 1. Don Strock, 288.2 ypg.

#### **Passing**

1972 - 1. Don Strock, 3,243 yds.

#### Scoring

2000 - 1. Lee Suggs, 15.27 ppg.

#### Field Goals

1986 - 1. Chris Kinzer, 2.0 pg.

#### **Punt Returns**

1991 - 1. Bo Campbell, 18.2 ypr.

#### **Passing Efficiency**

1999 - 1. Michael Vick, 180.4

#### Interceptions

2010 - 1. Jayron Hosley, .69 pg (9)

#### **HIGHEST SCORING TEAMS**

Year	Pts.	Avg.	Year	Pts.	Avg.	Year	Pts.	Avg.
1999	455	. 41.4	2009	. 414	. 31.8	1995	. 321	. 29.2
2000.	443	. 36.9	1996	349	. 31.7	1997	. 321	. 29.2
1993	400	. 36.4	1998	. 343	. 31.2	2007	. 402	. 28.7
2003	460	. 35.4	2015	403	.31.0	2011	. 391	. 27.9
2010.	474	. 33.9	2004	. 400	. 30.8	1972	. 307	. 27.9
2005	440	. 33.8	2002	. 429	. 30.6	1994	. 304	. 27.6
2001	359	. 32.6	1905	305	. 30.5	1983	. 301	. 27.4



REAMER

V | U | V



# RUSHING

### INDIVIDUAL RUSHING

#### **MOST RUSHES**

Game	42	tb Cyrus Lawrence vs. Memphi	s St.1981
Season	325	tb Cyrus Lawrence	1981
Career	843	tb Cyrus Lawrence	1979-82

#### **MOST NET YARDS**

Game	253	tb Darren Evans vs. Maryland 2008
Season	1709	tb David Wilson2011
Career	3767	tb Cyrus Lawrence 1979-82

#### MOST TOUCHDOWNS SCORED RUSHING

Game	6	tb Tommy Francisco vs. VMI.	1966
Season	27	tb Lee Suggs	2000
Career	53	tb Lee Sugas	. 1999-02

#### HIGHEST YARDS-PER-CARRY AVERAGE

Season	6.26	tb André	Kendrick.		1999			
(min. 100 carries)								
Career	5.76	tb David	Wilson	20	09-11			
(min 200 carrida)								

### TEAM RUSHING **RUSHING ATTEMPTS**

Game Most:	87 vs. Wake Forest	1975
Fewest:	17 vs. Virginia	1994
Season Most:	728	1975

#### **MOST NET YARDS GAINED RUSHING**

Game	500	vs. Pittsburgh1993	
Season	3076	1975	

#### MOST TOUCHDOWNS SCORED RUSHING

Game	8	vs. Akron1995
Season	46	2000

#### **HIGHEST YARDS-PER-CARRY AVERAGE**

Game	9.24	vs. Akron1995
Season	5.28	2003

#### MOST FIRST DOWNS RUSHING

Game	25	vs. South Carolina1974
Season	171	1970

### SINGLE-SEASON 1,000-YARD RUSHERS

Name	Year	Carries	Yards
David Wilson	2011	290	1709
Ryan Williams	2009	293	1655
Kevin Jones	2003	281	1647
Cyrus Lawrence	1981	325	1403
Lee Suggs	2002	257	1325
Darren Evans	2008	287	1265
Cyrus Lawrence	1980	271	1221
Lee Suggs	2000	222	1207
Branden Ore	2006	241	1137
Dwayne Thomas	1993	214	1130
Roscoe Coles	1976	209	1119
Shyrone Stith	1999	226	1119
Roscoe Coles	1975	194	1045
Travon McMillian	2015	200	1043
Phil Rogers	1973	175	1036
Maurice Williams	1986	166	1029
Kenny Lewis	1978	184	1020



## YEAR-BY-YEAR RUSHING LEADERS

Year	Player	Carries	Net Yds.	TDs	Year	Player	Carries	Net Yds.	TDs
1952	Don Welsh	102	392	2	1984	Maurice Williams	149	574	6
1953	Dickie Beard	60	349	1	1985	Maurice Williams	167	936	9
1954	Dickie Beard	128	647	2	1986	Maurice Williams	166	1029	6
1955	Dickie Beard	92	382	2	1987	Jon Jeffries	125	599	3
1956	Bobby Wolfende	n 74	459	4	1988	Ralph Brown	140	514	4
1957	Corbin Bailey	89	366	0	1989	Vaughn Hebron	134	584	1
1958	Pat Henry	78	375	5	1990	Vaughn Hebron	133	640	3
1959	Alger Pugh	112	615	6	1991	Tony Kennedy	143	684	10
1960	Warren Price	98	350	5	1992	Vaughn Hebron	105	579	5
1961	Warren Price	93	356	3	1993	Dwayne Thomas	214	1130	11
1962	Gerald Bobbitte	95	312	3	1994	Dwayne Thomas	142	655	5
1963	Bob Schweickert	155	839	7	1995	Dwayne Thomas	167	673	7
1964	Sonny Utz	175	777	10	1996	Ken Oxendine	150	890	13
1965	Bobby Owens	146	526	7	1997	Ken Oxendine	237	904	8
1966	Tommy Francisco	203	753	13	1998	Lamont Pegues	178	745	7
1967	Terry Smoot	68	356	4	1999	Shyrone Stith	226	1119	13
1968	Terry Smoot	196	820	8	2000	Lee Suggs	222	1207	27
1969	Terry Smoot	246	940	11	2001	Kevin Jones	175	957	5
1970	Perry Tiberio	184	764	8	2002	Lee Suggs	257	1325	22
1971	James Barber	93	501	9	2003	Kevin Jones	281	1647	21
1972	James Barber	186	624	13	2004	Mike Imoh	158	720	6
1973	Phil Rogers	175	1036	1	2005	Cedric Humes	162	752	11
1974	Phil Rogers	153	663	7	2006	Branden Ore	241	1137	16
1975	Roscoe Coles	194	1045	10	2007	Branden Ore	276	992	9
1976	Roscoe Coles	209	1119	9	2008	Darren Evans	287	1265	11
1977	Roscoe Coles	158	672	4	2009	Ryan Williams	293	1655	21
1978	Kenny Lewis	184	1020	10	2010	Darren Evans	151	854	11
1979	Cyrus Lawrence	177	791	9	2011	David Wilson	290	1709	9
1980	Cyrus Lawrence	271	1221	8	2012	Logan Thomas	174	524	9
1981	Cyrus Lawrence	325	1403	8	2013	Trey Edmunds	166	675	10
1982	Billy Hite	145	622	3	2014	J.C. Coleman	107	533	3
1983	Otis Copeland	158	709	7	2015	Travon McMillian	200	1043	7










### 100-YARD+ RUSHING GAMES

100	J-IAI	NDT NOSIIINU	U A IVI	LU	
No.	Pos.	Player	Best		Year
16	tb	Cyrus Lawrence	202 vs. V	/irginia	1981
15	tb	Kevin Jones	241 vs. F	Pittsburgh	2003
14	rb	Roscoe Coles	214 vs. T	Tulsa	1976
12	tb	David Wilson	175 vs. C	Georgia Tech	2011
11	tb	Eddie Hunter	160 vs. V	/MI	1984
11	tb	Ken Oxendine	163 vs. T	Temple	1996
11	tb	Lee Suggs	197 vs. F	Rutgers	2002
11	tb	Ryan Williams			
10	tb	Kenny Lewis	223 vs. V	/MÏ	1978
9	rb-qb	Phil Rogers			
9	tb	Branden Ore			
8	tb	Terry Smoot			
8	tb	Maurice Williams			
8	tb	Shyrone Stith			
7	hb	James Barber			
7	tb	Vaughn Hebron			
7	tb	Dwayne Thomas			
6	qb	Bob Schweickert			
6	fb	Mickey Fitzgerald			
6	qb	Tyrod Taylor			
5	tb	Cedric Humes			
5	tb	Darren Evans			
4	fb	Sonny Utz			
4	tb	Jon Jeffries		•	
4	tb	Tony Kennedy			
4	tb	Lamont Pegues			
4	qb	Michael Vick			
3	tb	Tommy Francisco		· ·	
3	tb	Perry Tiberio			
3	tb	Mike Imoh			
3	tb	J.C. Coleman			
3	tb	Travon McMillian			
2	hb	Alger Pugh			
2	fb	Ken Edwards			
2	fb	Paul Adams			
2	tb	Johnnie Edmonds			
2	tb	Otis Copeland			
2	tb	Desmar Becton			
2	tb	Ralph Brown		•	
2	ab	Al Clark			
2	fb-tb	Marcus Parker			
2	tb-tb	Keith Burnell			
2		Bryan Randall			
	qb	•			
2	dp	Logan Thomas			
2 <b>2</b>	tb <b>tb</b>	Trey Edmunds			
		Marshawn Williams			
1 1	hb	Dickie Longerbeam			
	qb	Bobby Owens			
1	qb	Tommy Stafford			
1	fb	George Constantinides			
1	tb	Rich Matijevich			
1	fb	George Heath			
1	qb	David Lamie			
1	qb	Steve Casey			
1	dp	Mark Cox			
1	fb	Earnie Jones			
1	fb	Phil Bryant			
1	tb	Tommy Edwards			
1	tb	André Kendrick			
1 <b>1</b>	qb	Marcus Vick			
1	tb	Shai McKenzie	106 VS. V	wiiiam & Wary	.2014

### THREE 100+ PERFORMANCES IN SAME GAME:

### TWO 100+ PERFORMANCES IN SAME GAME:

963
969
969
973
973
975
975
975
978
979
979
980



# **CAREER RUSHING LEADERS**

Pos.	Name	Yrs. Played	Carries	Tot. Yds.
tb	Cyrus Lawrence	1979-82	843	3767
tb	Kevin Jones	2001-03	616	3475
rb	Roscoe Coles	1974-77	656	3459
tb	Maurice Williams	1983-86	550	2981
tb	Branden Ore	2005-07	617	2776
tb	Lee Suggs	1999-02	535	2767
tb	Dwayne Thomas	1992-95	576	2696
tb	David Wilson	2009-11	462	2662
tb	Ken Oxendine	1994-97	526	2645
tb	Eddie Hunter	1983-86	466	2523
rb-qb	Phil Rogers	1973-75	528	2461
tb	Vaughn Hebron	1989-92	481	2327
tb	Shyrone Stith	1996-99	448	2292
tb	Tony Kennedy	1989-92	535	2259
qb	Tyrod Taylor	2007-10	501	2196
tb	Ryan Williams	2009-10	403	2132
tb	Darren Evans	2008-10	438	2119
tb	Terry Smoot	1967-69	510	2116
rb	James Barber	1971-73	454	2052
fb	Paul Adams	1972-76	470	1984
tb	Kenny Lewis	1976-79	358	1928
tb	Cedric Humes	2002-05	373	1805
qb	Bob Schweickert	1962-64	337	1723
fb	Sonny Utz	1962-64	375	1605
tb	Tommy Francisco	1964-66	366	1555
qb	Bryan Randall	2001-04	409	1526
fb	Mickey Fitzgerald	1976-79	303	1449

Hunter (160) & Becton (114) vs. VMI	1984	
M. Williams (165) & Hunter (159) vs. Wm. & Mary	1985	
E. Jones (116) & M. Williams (102) vs. Vanderbilt	1985	
M. Williams (159) & Hunter (125) vs. Syracuse	1986	
M. Williams (143) & Hunter (130) vs. Virginia	1986	
M. Williams (149) & Hunter (139) vs. Richmond	1986	
Hebron (135) & Kennedy (114) vs. East Carolina	1989	
Bryant (120) & Kennedy (114) vs. Akron	1991	
Oxendine (135) & Clark (120) vs. Akron		
Clark (118) & Parker (101) vs. Rutgers	1997	
Pegues (166) & Stith (117) vs. Temple	1998	
Vick (210) & Suggs (145) vs. Boston College		
K. Jones (174) & Suggs (153) vs. Marshall	2002	
Suggs (154) & K. Jones (144) vs. Boston College	2002	
Suggs (197) & K. Jones (132) vs. Rutgers		
Ore (115) & Humes (113) vs. Virginia	2005	
Humes (134) & Ore (104) vs. North Carolina	2005	
Wilson (165) & R. Williams (164) vs. Marshall	2009	
Evans (160) & T.Taylor (121) vs. NC State	2010	

### **MOST IN SINGLE SEASON:**

10 by Ryan Williams	2009
David Wilson	2011

### **SEASONS WITH NO 100+ PERFORMANCES:**

1957, '58, '60, '61, '72



# **PASSING**

#### INDIVIDUAL PASSING

MUSI	<b>PASSES</b>	ATTEMPTED
Game	56	Michael Brewer vs. East

Game	56	Michael Brewer vs. East (	Carolina2014
Season	441	Michael Brewer	2014
Career	1248	Logan Thomas	2010-13

#### **MOST PASSES COMPLETED**

Game	34	Don Strock vs. Houston	1972
Season	262	Michael Brewer	2014
Career	693	Logan Thomas	2010-13

#### **MOST YARDS GAINED PASSING**

Game	527	Don Strock vs. Houston.	1972
Season	3243	Don Strock	1972
Career	9003	Logan Thomas	2010-13

#### MOST TOUCHDOWN PASSES THROWN

Game	5	Bryan Randall vs. Syracus	e2002
Season	24	Tyrod Taylor	2010
Career	53	Logan Thomas	2010-13

#### **MOST INTERCEPTIONS THROWN**

Game	5	Don Strock vs. Kentucky	1971
		Steve Casey vs. Duke	1981
		Will Furrer vs. N.C. State	1991
		Maurice DeShazo vs. Virgi	nia1994
Season	27	Don Strock	1972
Career	47	Don Strock	1970-72

#### **HIGHEST YARDS-PER-GAME AVERAGE**

Season	294.8	Don Strock	1972
Career	209.3	Michael Brewer	2014-15

#### HIGHEST YARDS-PER-COMPLETION AVERAGE

Season	20.4	Michael Vick	1999
Career	14.4	Maurice DeShazo	1991-94
(min 200 c	omplet	ione)	

### HIGHEST YARDS-PER-ATTEMPT AVERAGE

Season	12.0	Michael Vick	1999
(min. 150 a	attempts	3)	
Career	9.79	Michael Vick	1999-00
(min. 300 a	attempts	3)	

#### HIGHEST COMPLETION PERCENTAGE

Season	.637	Bryan Randall	2002
(min. 150 a	attempts	3)	
Career	.591	Michael Brewer	2014-15
(min. 500 a	attempts	s)	

#### TEAM PASSING

#### **MOST PASSES ATTEMPTED**

Game	56	vs. East Carolina	2014
Season	456		2014

### **MOST PASSES COMPLETED**

Game	34	vs. Houston
Season	271	2014

### MOST YARDS GAINED PASSING

Game	527	vs. Houston	
Season	3348	1972	

### MOST TOUCHDOWN PASSES THROWN

Game	5	vs. Temple
		vs. Syracuse
Season	24	

#### **MOST INTERCEPTIONS THROWN**

		OLI IIOIIO IIIIOIII	
Game	7	vs. Florida State 1	959
Season	28		972

#### HIGHEST YARDS-PER-GAME AVERAGE

Seaso	n 304.4	 	 1972

#### HIGHEST YARDS-PER-COMPLETION AVERAGE

Season	18.6		 	1999
(min. 10	0 comr	oletions)		

#### HIGHEST YARDS-PER-ATTEMPT AVERAGE

Season	9.6		 2009
(min 200	attem	ints)	

#### HIGHEST COMPLETION PERCENTAGE

Season	.618		 	 2002
(min. 20	0 atten	npts)		

#### MOST FIRST DOWNS PASSING

Game	23	vs. UCF 200	03
Season	152	19'	72

## YEAR-BY-YEAR PASSING LEADERS

Year	Player	Comp-Att	Yds.	TDs	Int.
1952	Johnny Dean	62-136	878	2	17
1953	Johnny Dean	26- 62	314	0	6
1954	Billy Cranwell	18- 37	316	7	6
1955	Billy Cranwell	25- 54	458	4	5
1956	Jimmy Lugar	32- 76	556	6	8
1957	Billy Cranwell	36- 57	391	0	2
1958	Billy Holsclaw	70-127	1013	9	7
1959	Frank Eastman	32- 68	548	10	8
1960	Warren Price	29- 73	386	7	7
1961	Warren Price	37- 93	381	5	5
1962	Pete Cartwright	26- 60	266	3	3
1963	Bob Schweickert	62-116	687	6	8
1964	Bob Schweickert	52-109	833	9	3
1965	Bobby Owens	68-122	891	6	7
1966	Tommy Stafford	53-113	610	5	6
1967	Al Kincaid	64-132	556	3	6
1968	Al Kincaid	47- 97	537	2	5
1969	Bob German	51-105	743	2	8
1970	Gil Schwabe	61-126	815	5	7
1971	Don Strock	195-356	2577	12	19
1972	Don Strock	228-427	3243	16	27
1973	Rick Popp	70-131	784	7	9
1974	Bruce Arians	53-118	952	3	7
1975	Phil Rogers	25- 53	379	3	3
1976	Mitcheal Barnes David Lamie	39- 72	589	5	2
1977		43-107	752	0	10
1978	Steve Casey	61-118	678	2	4 13
1979 1980	Steve Casey	105-190 97-176	1419 1119	10 13	14
1980	Steve Casey Steve Casey	79-163	1083	4	9
1982	Todd Greenwood		987	6	7
1983	Mark Cox	86-156	1188	9	7
1984	Mark Cox	86-164	983	5	8
1985	Todd Greenwood		919	7	9
1986	Erik Chapman	113-222	1627	10	6
1987	Erik Chapman	119-231	1340	10	14
1988	Will Furrer	128-279	1384	6	16
1989	Will Furrer	45- 88	589	3	3
1990	Will Furrer	173-296	2122	19	11
1991	Will Furrer	148-257	1820	15	16
1992	Maurice DeShazo	101-215	1504	12	11
1993	Maurice DeShazo		2080	22	7
1994	Maurice DeShazo	164-296	2110	13	13
1995	Jim Druckenmiller	151-294	2103	14	11
1996	Jim Druckenmiller	142-250	2071	17	5
1997	Al Clark	110-192	1476	10	3
1998	Al Clark	72-148	1050	9	5
1999	Michael Vick	90-152	1840	12	5
2000	Michael Vick	87-161	1234	8	6
2001	Grant Noel	146-254	1826	16	11
2002	Bryan Randall	158-248	2134	12	11
2003	Bryan Randall	150-245	1996	15	10
2004	Bryan Randall	170-306	2264	21	9
2005	Marcus Vick	177-289	2393	17	10
2006	Sean Glennon	170-302	2191	11	11
2007	Sean Glennon	143-235	1796	12	5
2008	Tyrod Taylor	99-173	1036	2	7
2009	Tyrod Taylor	136-243	2311	13	5
2010	Tyrod Taylor	188-315	2743	24	5
2011	Logan Thomas	234-391	3013	19	10
2012	Logan Thomas	220-429	2976	18	16

2013 Logan Thomas

227-402


262-441

2907

13

## **CAREER PASSING LEADERS**

Name	Yrs. Played	Comp-Att.	TDs	Tot. Yds.
Logan Thomas	2010-13	693-1248	53	9003
Tyrod Taylor	2007-10	495-865	44	7017
Bryan Randall	2001-04	490-833	48	6508
Don Strock	1970-72	440-829	29	6009
Will Furrer	1988-91	494-920	43	5915
Maurice DeShazo	1991-94	397-745	47	5720
Sean Glennon	2004-08	386-656	28	4867
Michael Brewer	2014-15	388-657	31	4395
Jim Druckenmiller	1993-96	313-582	34	4383
Steve Casey	1978-81	342-647	29	4299
Mark Cox	1981-85	281-518	22	3526
Michael Vick	1999-00	177-313	20	3074
Erik Chapman	1985-87	234-458	20	2996
Marcus Vick	2003,05	207-346	19	2868
Todd Greenwood	1982-85	234-443	16	2721
Al Clark	1995-98	193-361	19	2622
Grant Noel	1999-02	158-284	18	1971
Bob Schweickert	1962-64	133-266	18	1725
David Lamie	1975-78	79-190	4	1327
Bruce Arians	1972-74	78-174	6	1270
Billy Holsclaw	1956-58	87-169	11	1262











# RECEIVING



### INDIVIDUAL RECORDS

#### **MOST PASSES CAUGHT**

Game	13	se Donald Snell vs. Cincinnati 1985	
		se Nick Cullen vs. So. Miss1990	
_			
Season	75	wr Isaiah Ford2015	

Game	279	se Ernest Wilford vs. Syracuse	2002
Season	1164	wr Isaiah Ford	2015
Career	2884	se Jarrett Boykin2	2008-11

#### NOST TOUCHDOWN RECEPTIONS

Game	4	se Ernest Wilford vs. Syracuse 2002
Season	11	wr Isaiah Ford2015
Career	22	se Antonio Freeman1991-94

Season	27.5	tl André Davis	1999
(min. 30	catches	s)	
Caroar	20.1	wr Dioky Sooloo	1070-74

# **CAREER RECEIVING LEADERS**

_					
Pos.	Name	Yrs. Played	Cgt.	TDs	Yds.
se	Jarrett Boykin	2008-11	184	18	2884
fl	Danny Coale	2008-11	165	8	2658
wr	Isaiah Ford	2014-	131	17	1873
se	Ernest Wilford	2000-03	126	11	2052
se	Josh Morgan	2004-07	122	16	1817
se	Antonio Freeman	1991-94	121	22	2207
fl	Eddie Royal	2004-07	119	12	1778
wr	Ricky Scales	1972-74	113	18	2272
se	Marcus Davis	2009-12	105	13	1827
se	Mike Giacolone	1979-82	103	10	1384
fl	André Davis	1998-01	103	18	1986
se	Myron Richardson	1986-89	100	9	1541
wr	Willie Byrn	2011-14	99	2	1063
fl	Dyrell Roberts	2008-12	96	6	1363
fl	David Clowney	2003-06	93	6	1373
se	Donald Snell	1983-86	92	7	1409
te	Mike Burnop	1970-72	90	5	1141
wr	Cam Phillips	2014-	89	5	1080
wb	Sidney Snell	1978-80	86	15	1274
te	Bucky Hodges	2014-	85	13	1056
te	Steve Johnson	1984-87	84	8	1058
se	Justin Harper	2004-07	83	9	1338
se	Josh Hyman	2004-07	82	6	1142
se	Cornelius White	1993-96	78	7	1114
fl	Marcus Mickel	1988-91	77	1	868
fl	Bryan Still	1992-95	74	11	1458
se-wb	Jimmy Quinn	1969-71	72	4	1262
se	Nick Cullen	1987-90	70	5	946
te	Ken Barefoot	1965-67	68	8	752
wr	Donnie Reel	1970-72	68	5	1260
se	Bo Campbell	1989-92	68	9	1145
se	Carroll Dale	1956-59	67	15	1195
se	Jermaine Holmes	1992-95	67	7	993
se	Ricky Hall	1998-99	62	11	1048
	,				

# YEAR-BY-YEAR **RECEIVING LEADERS**

Year	Player	Cgt.	Yds.	TDs
1952	Bob Luttrell	11	142	0
1953	Tom Petty	10	216	0
1954	Tom Petty	9	236	0
1955	Roger Simmons	9	153	0
1956	Carroll Dale	8	157	3
1957	Carroll Dale	17	171	0
1958	Carroll Dale	25	459	6
1959	Carroll Dale	17	408	6
1960	Terry Strock	16	236	6
1961	Terry Strock	10	68	1
1962	Tommy Marvin	11	137	1
1963	Tommy Marvin	28	303	1
1964	Tommy Marvin	21	330	3
1965	Gene Fisher	30	387	2
1966	Ken Barefoot	22	267	4
1967	Ken Barefoot	26	225	2
1968	Danny Cupp	21	323	1
1969	Terry Smoot	18	161	1
1970	Jimmy Quinn	30	481	1
1971	Mike Burnop	46	558	2
1972	Ricky Scales	43	826	7
1973	Ricky Scales	36	772	7
1974	Ricky Scales	34	674	4
1975 1976	Steve Galloway	18	378	4
1976	Moses Foster Ellis Savage	20	429	5
1977		23	416	0
1978	Dennis Scott	21 43	300 706	1 7
1979	Sidney Snell	43	568	8
1981	Sidney Snell Mike Giacolone	28	514	7
1982	Mike Giacolone	37	405	2
1983	Mike Shaw	23	357	2
1984	Joe Jones	39	452	1
1985	Donald Snell	31	369	0
1986	Donald Snell	34	661	6
1987	Steve Johnson	38	475	3
1988	Myron Richardson	36	583	1
1989	Myron Richardson	27	450	4
1990	Marcus Mickel	38	409	0
1991	Bo Campbell	29	494	7
1992	Antonio Freeman	32	703	6
1993	Antonio Freeman	32	644	9
1994	Antonio Freeman	38	586	5
1995	Bryan Still	32	628	3
1996	Shawn Scales	30	510	4
1997	Marcus Parker	20	212	0
1998	Ricky Hall	37	650	8
1999	André Davis	35	962	9
2000	Emmett Johnson	34	574	3
2001	André Davis	39	623	7
2002	Ernest Wilford	51	925	7
2003	Ernest Wilford	55	886	3
2004	Eddie Royal	28	470	3
2005	David Clowney	34	619	3
2006	David Clowney	34	429	0
2007	Josh Morgan	46	552	5
2008	Danny Coale	36	408	0
2009	Jarrett Boykin	40	835	5
2010	Jarrett Boykin	53	847	6
2011	Jarrett Boykin	61	761	5
2012	Marcus Davis	51	953	5
2013	Willie Byrn	51	660	2
2014	Isaiah Ford Isaiah Ford	56 75	709 1164	6 11
2010	ISAIAH FUI'U	/5	1104	



# **TOTAL OFFENSE**

#### INDIVIDUAL RECORDS

#### **MOST PLAYS**

Game	69	qb Marcus Vick vs. Florida State	2005
Season	603	qb Logan Thomas	2012
Career	1743	qb Logan Thomas2	2010-13

#### **MOST YARDS**

Game	516	qb Don Strock vs. Houston	.1972
Season	3500	qb Logan Thomas	.2012
Career 1	0362	qb Logan Thomas20	10-13

#### **MOST YARDS PER GAME**

Season	288.2	qb Don Strock	1972
Career	220.5	qb Logan Thomas	2010-13

#### **MOST YARDS PER PLAY**

Season	9.3	qb Michael Vick	1999
Career	8.14	qb Michael Vick	1999-2000

#### TEAM RECORDS

#### **MOST PLAYS**

Game	100	vs. Duke2015
Season	995	2011

#### **MOST YARDS**

Game	675	vs. Pittsburgh	1993
Season	5782		2011

#### **MOST YARDS PER GAME**

Season 451.8	1999

#### **MOST YARDS PER PLAY**

Season	6.6	1999	

#### FIRST DOWNS

Game	30	VS. UCF2003
Season	296	2011

## CAREER TOTAL OFFENSE LEADERS

Pos.	Name	Yrs. Played	Plays	Tot. Yds.
qb	Logan Thomas	2010-13	1743	10362
qb	Tyrod Taylor	2007-10	1366	9213
qb	Bryan Randall	2001-04	1242	8034
qb	Maurice DeShazo	1991-94	1026	6105
qb	Don Strock	1970-72	974	5871
qb	Will Furrer	1988-91	1047	5782
qb	Steve Casey	1978-81	982	4987
qb	Sean Glennon	2004-08	826	4695
qb	Jim Druckenmiller	1993-96	725	4634
qb	Michael Brewer	2014-15	774	4310
qb	Michael Vick	1999-00	525	4276
qb	Mark Cox	1981-85	754	3890
tb	Cyrus Lawrence	1979-82	844	3767
tb	Kevin Jones	2001-03	616	3475
rb	Roscoe Coles	1974-77	658	3458
qb	Bob Schweickert	1962-64	603	3448
qb	Marcus Vick	2003, 05	530	3350
qb	Al Clark	1995-98	547	3190
rb-qb	Phil Rogers	1973-75	589	3025
tb	Maurice Williams	1983-86	550	2981
qb	Erik Chapman	1985-87	640	2828
tb	Branden Ore	2005-07	617	2776
tb	Lee Suggs	1999-02	535	2767
tb	Dwayne Thomas	1992-95	576	2696
qb	Todd Greenwood	1982-85	604	2669
tb	Ken Oxendine	1994-97	526	2645
tb	Eddie Hunter	1983-86	471	2550
tb	Tony Kennedy	1989-92	546	2336
tb	Vaughn Hebron	1989-92	481	2327
tb	Shyrone Stith	1996-99	448	2292

## YEAR-BY-YEAR TOTAL OFFENSE LEADERS

Year	Player	Plays	Yds.
1952	Johnny Dean	208	914
1953	Jack Williams	n/a	592
1954	Dickie Beard	131	729
1955	Billy Cranwell	120	593
	•		
1956	Jimmy Lugar	156	865
1957	Billy Cranwell	83	407
1958	Billy Holsclaw	230	1227
1959	Alger Pugh	146	859
1960	Warren Price	171	736
1961	Warren Price	186	737
1962	Bob Schweickert	80	513
1963	Bob Schweickert	271	1526
1964	Bob Schweickert	240	1409
1965	Bobby Owens	268	1417
1966	Tommy Stafford	278	1193
1967	Al Kincaid	251	765
1968	Terry Smoot	197	852
1969	Terry Smoot	246	940
1970	Gil Schwabe	159	773
1971	Don Strock	413	2404
1972	Don Strock	480	3170
1973	Phil Rogers	182	1221
1974	Bruce Arians	225	1195
1975	Phil Rogers	264	1141
1976	Roscoe Coles	209	1119
1977	David Lamie	229	1040
1977			
	Kenny Lewis	184	1020
1979	Steve Casey	295	1622
1980	Steve Casey	248	1287
1981	Cyrus Lawrence	325	1403
1982	Todd Greenwood	227	941
1983	Mark Cox	245	1403
1984	Mark Cox	209	1057
1985	Maurice Williams	167	936
1986	Erik Chapman	308	1583
1987	Erik Chapman	323	1246
1988	Will Furrer	337	1297
1989	Will Furrer	101	590
1990	Will Furrer	329	2046
1991	Will Furrer	280	1849
1992	Maurice DeShazo	315	1710
			2177
1993	Maurice DeShazo	313	
1994	Maurice DeShazo	379	2081
1995	Jim Druckenmiller	355	2160
1996	Jim Druckenmiller	324	2276
1997	Al Clark	287	1820
1998	Al Clark	217	1118
1999	Michael Vick	260	2425
2000	Michael Vick	265	1851
2000	Grant Noel	315	1812
2002	Bryan Randall	419	2641
2003	Bryan Randall	327	2400
2004	Bryan Randall	442	2775
2005	Marcus Vick	436	2773
2006	Sean Glennon	365	2110
2007	Sean Glennon	301	1753
		320	
2008	Tyrod Taylor		1774
2009	Tyrod Taylor	349	2681
2010	Tyrod Taylor	461	3402
2011	Logan Thomas	544	3482
2012	Logan Thomas	603	3500
2013	Logan Thomas	564	3251
2014	Michael Brewer	521	2687
2015	Michael Brewer	253	1623
2010	WHOTIACI DIEWEI	200	1023



# STAFF

# HOKIES

# REVIEW

# INTERCEPTIONS

#### INDIVIDUAL RECORDS

#### **MOST INTERCEPTIONS**

Game	3	hb Ron Davidson vs. Florida St1967
		s Lenny Smith vs. Wake Forest1968
		hb John Bell vs. Florida St1973
		hb John Bell vs. West Va1974
		cb Paul Davis vs. Florida St1979
		cb Derek Carter vs. VMI1982
		olb Lorenzo Ferguson vs. Clemson 1998
		fs Keion Carpenter vs. Pittsburgh 1998
		cb Ike Charlton vs. West Va1998
		cb/s Anthony Midget vs. Miami1999
		fs Willie Pile vs. Syracuse2000
		cb Garnell Wilds vs. Syracuse2002
		cb Jayron Hosley vs. NC State2010
		cb Kendall Fuller vs. Duke2013
Season	9	hb Ron Davidson1967
		cb Jayron Hosley2010
Career	18	cb-fs Gene Bunn1976-78

#### MOST YARDS GAINED ON INTERCEPTION RETURNS

Game *182	fs Ashley Lee vs. Vanderbilt	1983
Season210	hb Johnny Watkins	1960
Career 351	fs Ashley Lee	1980-84

### MOST TOUCHDOWNS ON INTERCEPTION RETURNS

UUI		M I/FIOI/M
2	lb Don Divers vs. VMI	1954
	fs Ashley Lee vs. Vanderbilt	1983
2	lb Don Divers	1954
	lb Mike Widger	1968
	fs Ashley Lee	1983
	cb Eric Green	2003
	cb Victor Harris	2008
4	cb Victor Harris	2005-08
	2	2 lb Don Divers

<sup>\*</sup>NCAA record

### **TEAM RECORDS**

#### **MOST INTERCEPTIONS**

Game	6	vs. Florida State	1968
		vs. Rutgers	1992
		vs. Rutgers	1998
Season	27		1967

#### MOST YARDS ON INTERCEPTION RETURNS

Game 182	vs. Vanderbilt	1983
Season594		1954

#### MOST INTERCEPTION TOUCHDOWN RETURNS

INIO91		KUEFIIUN IUUUNUWI	N KETUKNO
Game	2	vs. VMI	1954
		vs. Vanderbilt	1983
		vs. South Carolina	1988
		vs. Rutgers	1998
		vs. Boston College	2008
Season	5		2005 & 2007

## YEAR-BY-YEAR INTERCEPTION LEADERS

Year	Player	Int.	Yds.	TDs	Long	Year
1952	Julian King	4	27	-	-	1983
1953	Don Booth	2	53	1	-	
	Leo Burke	2	35	0	-	1984
1954	Dickie Beard	3	119	1	-	1985
	Leo Burke	3	55	0	-	1986
1955	Leo Burke	3	12	0	-	
1956	Jimmy Lugar	3	58	0	37	1987
1957	Carroll Dale	2	43	0	37	1988
1958	Ken Byrd	2	43	0	-	1989
	Billy Holsclaw	2	2	0	-	
1959	Alger Pugh	5	103	0	59	
1960	Johnny Watkins	4	210	1	88	1990
1961	Buddy Perry	4	45	0	32	1991
1962	Gerald Bobbitte	5	51	0	25	1992
1963	Mike Cahill	4	32	0	11	1993
1964	Vic Kreiter	2	19	0	12	
1965	Billy Edwards	2	12	0	12	1994
	Jimmy Richards	2	0	0	0	
	George Foussekis		0	0	0	1995
1966	Frank Beamer	4	22	0	22	1996
1967	Ron Davidson	9	149	0	75	1997
1968	Mike Widger	7	203	2	74	1998
1969	Tim Bosiack	4	36	0	18	
	Lenny Smith	4	29	0	27	1999
1969	Mike Widger	4	9	0	5	2000
1970	Ronnie Holsinger	5	82	0	66	2001
1971	Kent Henry	5	57	0	25	2002
1972	Jerry Scharnus	5	31	0	15	2003
1973	John Bell	5	84	1	36	2004
1974	John Bell	5	71	0	30	2005
1975	Billy Hardee	7	83	0	31	2006
1976	Gene Bunn	7	23	0	21	2007
1977	Gene Bunn	6	69	0	32	
1978	Gene Bunn	5	14	0	8	2008
1979	Jerome Pannell	4	39	0	35	
	Matt Mead	4	36	0	18	2009
	Paul Davis	4	27	0	13	2010
1980	Mike Scharnus	2	59	1	44	2011
	Paul Davis	2	14	0	9	2012
	Rick Miley	2	7	0	5	2013
1981	Mike Johnson	4	75	0	55	2014
	Gillett Ford	4	73	1	34	2015
1982	Derek Carter	5	18	0	18	

Year	Player I	Int.	Yds.	TDs	Long
1983	Jake Clarke	4	44	0	33
	Mike Johnson	4	13	0	9
1984	Ashley Lee	7	155	0	44
1985	Carter Wiley	5	53	0	32
1986	Carter Wiley	3	15	0	15
	Billy Myers	3	9	0	9
1987	six players with 1	1	90	1	90
1988	John Granby	4	27	0	27
1989	Roger Brown	3	55	1	55
	John Granby	3	53	0	44
	Randy Cockrell	3	14	0	9
1990	Tyronne Drakeford		22	0	22
1991	Tyronne Drakeford		1	0	1
1992	Tyronne Drakeford	7	121	1	40
1993	Antonio Banks	3	22	0	21
	Torrian Gray	3	48	0	46
1994	Torrian Gray	4	74	1	66
	William Yarboroug	h 4	0	0	0
1995	William Yarboroug		14	0	12
1996	Antonio Banks	4	63	0	45
1997	Keion Carpenter	4	52	0	32
1998	Keion Carpenter	5	92	1	40
	Ike Charlton	5	81	1	26
1999	Anthony Midget	4	5	0	3
2000	Willie Pile	6	22	1	11
2001	Willie Pile	4	77	0	53
2002	Garnell Wilds	5	8	0	8
2003	Eric Green	3	166	2	84
2004	Jimmy Williams	5	81	1	34
2005	Aaron Rouse	4	52	0	25
2006	Victor Harris	4	75	1	72
2007	Brandon Flowers	5	93	1	49
	Victor Harris	5	61	1	44
2008	Victor Harris	6	142	2	55
	Stephan Virgil	6	94	0	36
2009	Rashad Carmichae	el 6	71	1	28
2010	Jayron Hosley	9	110	0	42
2011	Jayron Hosley	3	56	0	22
2012	Antone Exum	5	44	0	32
2013	Kendall Fuller	6	1	0	3
2014	Kyshoen Jarrett	3	35	0	26
2015	Adonis Alexander	4	-4	0	0
	<b>a</b> .				



## **CAREER INTERCEPTION LEADERS**

Pos.	Name	Yrs. Played	Int.	TDs	Ret.Yds.
cb-s	Gene Bunn	1976-78	18	0	106
cb	Tyronne Drakeford	1990-93	16	1	144
cb	Victor Harris	2005-08	15	4	278
S	Willie Pile	1999-02	14	2	270
hb	Ron Davidson	1966-68	13	0	174
S	Lenny Smith	1968-70	13	0	120
lb	Mike Widger	1967-69	12	3	220
cb	John Granby	1987-91	12	0	98

Pos.	Name	Yrs. Played	Int.	TDs	Ret.Yds.
cb	Jayron Hosley	2009-11	12	0	166
lb	Mike Johnson	1980-83	11	1	173
fs	Ashley Lee	1980-84	11	2	351
cb-fs	William Yarboroug	h 1992-95	11	0	30
s-cb	John Bell	1972-74	10	1	155
cb	Billy Hardee	1973-75	10	1	168
cb	Derek Carter	1981-84	10	0	77
S	Keion Carpenter	1995-98	10	2	244

Pos.	Name	Yrs. Played	Int.	TDs	Ret.Yds.
cb	Brandon Flowers	2004-07	10	2	172
hb	Frank Beamer	1966-68	9	1	81
S	Carter Wiley	1984-87	9	1	143
S	Torrian Gray	1993-96	9	1	122
cb	Garnell Wilds	2000-03	9	0	32
cb	Jimmy Williams	2002-05	9	2	173



# **PUNT RETURNS**

### INDIVIDUAL RECORDS

#### MOST RETURNS

Game	10	John Ludlow vs. Virginia1982
		Bo Campbell vs. Akron1989
		Angelo Harrison vs. Clemson1998
Season	51	John Ludlow1982
Career	136	John Ludlow1979-82

#### **MOST YARDAGE ON RETURNS**

Game	164	Antonio Freeman vs. Pitt	1994
Season	510	Ricky Hall	1999
Career	1296	Eddie Royal	2004-07

#### **MOST TOUCHDOWNS ON RETURNS**

Game	2	DeAngelo Hall vs. Syrac	use2003
Season	3	Frank Loria	1966
		André Davis	2000
		DeAngelo Hall	2003
Career	5	DeAngelo Hall	2001-03

#### **BEST RETURN AVERAGE**

Season	22.0	André Davis	2000
(15 or mo	ore retui	ns)	
Career	15.9	André Davis	1998-01

#### TEAM RECORDS

#### **MOST RETURNS**

Game	10	vs. VMI1971
		vs. Virginia1982
		vs. Clemson1989
		vs. Clemson1998
Season	53	1982

#### **MOST YARDAGE ON RETURNS**

Game	164	vs. Pittsburgh1994
Season	711	2000


#### MOST TDS ON RETURNS

3 ......1966, 2000, 2003 & 2007

#### BEST RETURN AVERAGE

## **CAREER PUNT RETURN LEADERS**

Name \	rs. Played	No.	Yds.	TDs	Avg.
Eddie Royal	2004-07	111	1296	3	11.7
André Davis	1998-01	55	872	4	15.9
DeAngelo Hall	2001-03	56	839	5	15.0
John Ludlow	1979-82	136	837	0	6.2
Jayron Hosley	2009-11	68	815	2	12.0
Frank Loria	1965-67	61	813	4	13.3
Billy Myers	1984-87	90	750	0	8.3
Angelo Harriso	n 1995-98	73	697	0	9.5
Antonio Freema	an 1991-94	63	651	1	10.3
Bo Campbell	1989-92	67	587	0	8.8
Billy Anderson	1952-54	43	557	1	13.0
Ricky Hall	1998-99	41	534	1	13.0
Billy Hardee	1973-75	63	529	1	8.4
<b>Greg Stromar</b>	n 2014-	67	490	1	7.3



## YEAR-BY-YEAR PUNT **RETURN LEADERS**

Year	Player	No.	Yds.	TDs
1952	Billy Anderson	23	375	1
1953	Billy Anderson	7	60	0
1954	Billy Anderson	13	122	0
1955	Dave Ebert	15	91	0
1956	Bobby Wolfenden	8	123	1
1957	Corbin Bailey	15	242	0
1958	Pat Henry	7	142	1
1959	Alger Pugh	12	129	0
1960	Bobby Watkins	14	182	1
1961	Terry Strock	9	83	0
1962	Mike Cahill	20	138	0
1963	Mike Cahill	18	138	0
1964	Tommy Francisco	9	58	0
1965 1966	Frank Loria Frank Loria	15 16	145 248	3
1967	Frank Loria	30	420	1
1968	Ron Davidson	25	62	0
1969	Wayne Humphries	24	89	0
1970	Tim Bosiack	34	177	0
1971	Jerry Scharnus	25	238	0
1972	Jerry Scharnus	26	229	0
1973	Billy Hardee	6	118	0
1974	Billy Hardee	30	263	0
1975	Billy Hardee	27	148	1
1976	Greg Payne	16	156	1
1977	Henry Bradley	13	58	0
1978	Gene Bunn	6	42	0
1979	John Ludlow	13	114	0
1980	John Ludlow	37	220	0
1981	John Ludlow	35	219	0
1982	John Ludlow	51	284	0
1983	Derek Carter	37	289	0
1984	Billy Myers	34	335	0
1985	Billy Myers	24	142	0
1986	Billy Myers	27	236	0
1987	Myron Richardson	16	70	0
1988	Myron Richardson	25	142	0
1989	Bo Campbell	26	134	0
1990 1991	Marcus Mickel	25 15	292 273	0
1991	Bo Campbell	20	135	0
1992	Bo Campbell Antonio Freeman	24	184	0
1994	Antonio Freeman	39	467	1
1995	Larry Green	23	208	0
1996	Angelo Harrison	22	189	0
1997	Angelo Harrison	10	90	0
1998	Angelo Harrison	38	376	0
1999	Ricky Hall	40	510	1
2000	André Davis	18	396	3
2001	André Davis	35	437	1
2002	DeAngelo Hall	22	352	2
2003	DeAngelo Hall	33	487	3
2004	Eddie Royal	25	274	0
2005	Eddie Royal	32	263	0
2006	Eddie Royal	23	304	1
2007	Eddie Royal	31	455	2
2008	Victor Harris	25	233	0
2009	Jayron Hosley	31	348	1
2010	Jayron Hosley	19	239	1
2011	Jayron Hosley	18	228	0
2012	Kyshoen Jarrett	18	250	1
2013	Kyshoen Jarrett	26	139	0
2014	Greg Stroman	36	249	0
2015	Greg Stroman	31	241	1

# **KICKOFF RETURNS**

### INDIVIDUAL RECORDS

#### MOST RETURNS

Game	9	James Barber vs. Tulsa1971
		Billy Hardee vs. Alabama1973
Season	33	Billy Hardee1973
Career	67	Jon Jeffries 1987-91

#### **MOST YARDAGE ON RETURNS**

Game	214	Marcus Mickel vs. C	lemson1989
Season	758	Billy Hardee	1973
Career	1577	Dyrell Roberts	2008-12

#### MOST TDS ON RETURNS

Season	2	David Wilson	2010
Career	2	Terry Strock	1959-61
		David Wilson	2009-11

#### **BEST RETURN AVERAGE**

Season	34.3	Tommy Francisco	1965
(10	or more	e returns)	

Career 27.5 Der'Woun Greene.....2013-

### TEAM RECORDS

#### MOST RETURNS

Game	12	vs. Alabama	1973
Season	67		1950

#### **MOST YARDAGE ON RETURNS**

Game	245	vs. South Carolina1973
Season	1431	1973

#### **MOST TDS ON RETURNS**

#### **BEST RETURN AVERAGE**

# **CAREER KICKOFF** RETURN LEADERS

Name	Yrs. Played	No.	Yds.	TDs	Avg.
Dyrell Roberts	2008-12	61	1577	1	25.9
Jon Jeffries	1987-91	67	1447	1	21.6
Eddie Royal	2004-07	59	1376	0	23.3
Demitri Knowles	2012-15	58	1345	1	23.2
David Wilson	2009-11	61	1324	2	21.7
Bob Thomas	1981-84	51	1088	0	21.3
Marcus Mickel	1988-91	47	963	1	20.5
Eddie Hunter	1983-86	38	889	1	23.4
Mike Imoh	2002-05	34	864	1	25.4
Dickie Longerbean	n 1965-68	34	842	1	24.8
Billy Hardee	1973-75	37	833	1	22.5
Tommy Francisco	1964-66	34	789	1	23.2
Rich Matijevich	1969-71	36	780	1	21.7
Richard Johnson	2001-04	35	752	0	21.5
Sonny Utz	1962-64	33	741	0	22.5
Larry Fallen	1976-78	32	689	1	21.5

JON JEFFRII

# YEAR-BY-YEAR KICKOFF **RETURN LEADERS**

	I DIVIN LLA	MFI	J	
Year	Player	No.	Yds.	TDs
1952	Don Booth	18	413	0
1953	Howie Wright	6	125	0
1954	Billy Anderson	5	96	0
1955	Dickie Beard	5	115	0
1956	Bobby Wolfenden	5	173	0
1957	Frank Eastman	5	60	0
1958	Jay Whitesell	5	192	1
1959	Alger Pugh	12	305	0
1960 1961	Terry Strock Warren Price	6 13	208 273	1
1961	Sonny Utz	11	2/3	0
1963	Tommy Walker	7	259	1
1964	Tommy Francisco	15	301	0
1965	Dickie Longerbeam	12	404	1
1966	Tommy Francisco	9	145	0
1967	Dickie Longerbeam	14	317	0
1968	Ron Davidson	6	105	0
1969	Rich Matijevich	7	192	1
1970	Rich Matijevich	25	501	0
1971	Jimmy Quinn	14	324	0
1972	Don Testerman	11	294	0
1973	Billy Hardee	33	758	1
1974	Morris Blueford	15	305	0
1975	Roscoe Coles	14	312	0
1976	Ellis Savage	17	311	0
1977	Kenny Lewis	24	540	0
1978	Larry Fallen	23	526	1
1979 1980	Billy Hite	8 11	156 264	0
1980	Sidney Snell Bob Thomas	9	172	0
1982	Bob Thomas	22	487	0
1983	Eddie Hunter	7	162	0
1984	Bob Thomas	14	278	0
1985	Eddie Hunter	12	265	0
1986	Eddie Hunter	19	462	1
1987	Jon Jeffries	22	561	1
1988	Jon Jeffries	15	311	0
1989	Marcus Mickel	25	546	1
1990	Marcus Mickel	15	285	0
1991	Jon Jeffries	16	273	0
1992	Tony Kennedy	16	386	1
1993	Dwayne Thomas	14	305	0
1994	Bryan Still	19	493	0
1995	Dwayne Thomas	13	238	0
1996 1997	Shawn Scales Ike Charlton	12 18	312 373	0
1997	Shyrone Stith	14	282	0
1999	Shyrone Stith	15	387	0
2000	André Kendrick	22	447	0
2001	Richard Johnson	12	267	0
2002	Richard Johnson	23	485	0
2003	Mike Imoh	18	549	1
2004	Eddie Royal	12	346	0
2005	Eddie Royal	14	293	0
2006	Eddie Royal	19	431	0
2007	Eddie Royal	14	316	0
2008	Dyrell Roberts	22	545	0
2009	Dyrell Roberts	18	574	1
2010	David Wilson	22	584	2
2011	David Wilson	22	415	0
2012	Demitri Knowles	21	595	1
2013	Demitri Knowles	22	480	0
2014	Demitri Knowles	15	270	0

Der'Woun Greene

#HardSmartTough #LunchPailD



# **PUNTING**

#### **MOST PUNTS**

Game	14	Jack Simscak vs. Ala	bama1968
Season	88	Gene Fisher	1967
		Brent Bowden	2007
Career	310	A.I. Hughes	2012-15

#### **MOST YARDS PUNTING**


Game	586	A.J. Hughes vs. Alabama	2013
Season	3742	Brent Bowden	2007
Career	12962	A.J. Hughes20	12-15

#### **BEST PUNTING AVERAGE**

(min. 100 punts)

### PRINCIPAL PLACE-KICKERS

Season(s)		EP	FG	TP
1920-21	J.G. (Rip) Wallace	29		95
1922-24	Don Rutherford	31		107
1925	Paul Robertson	4		10
1926-28	J.B. (Scotty) MacArthu	ur 26		
1928-30	Bird Hooper	21		41
1931	Heinie Groth	3		3
1932	Gene Hite	8		8
1933	Ray Mills	5		5
1934	George Sodaro	5		5
1935	Herman (Foots) Dicke	rson 5		47
1936	George Sodaro	6	1	9
1937	C.L. Shockey	6		6
1938	Frank Pierce	6		12
1939	Ward Boswell	5		5
1940-42	Roger McClure	39	9	74
1945-48	Ross M. Orr, Jr.	35		35
1949	Ralph Beard	16		22
1950	Ronnie Raugh	5		5
1951				
1952	Don (Duckie) Welsh	14	1	29
1953-55	Dickie Beard	43	1	46
1955-57	Barry Frazee	32	2	38
1958-59	Chuck Stephens	17-27	2-4	23
1960-62	Aster (Cat) Sizemore	39-46	1-9	42
1962-64	Dickie Cranwell	43-49	8-17	67
1965-67	Jon Utin	63-69	20-36	123
1968-70	Jack Simscak	59-64	21-48	122
1971-72	Dave Strock	50-56	22-42	116
1973-75	Wayne Latimer	72-77	25-55	147
1976-78	Paul Engle	54-58	16-42	102
1979-80	Dennis Laury	41-47	12-24	77
1981-84	Don Wade	98-107	42-70	224
1985	Tom Taricani	9-10	3-6	18
1985-88	Chris Kinzer	93-95	47-69	234
1989-91	Mickey Thomas	44-45	31-41	137
1991-94	Ryan Williams	137-147	39-57	254
1994-95	Atle Larsen	36-37	15-26	81
1996-99	Shayne Graham	167-169	68-93	371
2000-03	Carter Warley	190-195	39-63	307
2004-06	Brandon Pace	136-140	58-68	310
2007	Jud Dunlevy	45-47	21-26	108
2008	Dustin Keys	32-34	23-29	101
2009	Matt Waldron	48-48	20-23	108
2010	Chris Hazley	53-56	21-22	116
2011-13	Cody Journell	101-106	44-58	233
2014-	Joey Slye	74-76	43-58	203



# **CAREER PUNTING**

(Minimum 100 punts)

(Minimum 100 parts)					
Name	Yrs. Kicked	No.	Yds.	Avg.	
Nic Schmitt	2002-06	114	4862	42.6	
Brent Bowden	2007-09	214	9022	42.2	
A.J. Hughes	2012-15	310	12962	41.8	
George Roberts	1976-77	128	5345	41.8	
Dave Smigelsky	1978-80	172	7065	41.1	
Jimmy Kibble	1996-99	180	7372	41.0	
Jack Williams	1951-53	157	6229	39.7	
Vinnie Burns	2001-04	237	9387	39.6	
Robbie Colley	1991-94	169	6676	39.5	
Jack Simcsak	1968-70	210	8257	39.3	
Andy Hromyak	1970-72	115	4513	39.2	
David Cox	1982-85	173	6785	39.2	
Bruce McDaniel	1972-75	171	6675	39.0	
Bill Renner	1981-82	141	5492	39.0	
Gene Fisher	1965-67	205	7840	38.2	

# YEAR-BY-YEAR

Year	Player	No. Punts	Avg.
1952	Jack Williams	66	40.7
1953	Jack Williams	30	40.9
1954	Tom Petty	40	35.6
1955	Bobby Wolfende		39.9
1956	Bobby Wolfende	en 30	37.3
1957	Bobby Conner	25	34.8
1958	Carroll Dale	28	33.6
1959	Carroll Dale	36	32.8
1960	Terry Strock	47	37.2
1961	Terry Strock	35	36.5
1962	Jake Adams	25	38.8
1963	Bob Schweicker		39.1
1964	Bob Schweicker		37.7
1965	Gene Fisher	49	40.6
1966	Gene Fisher	68	37.9
1967	Gene Fisher	88	37.1
1968	Jack Simcsak	82	38.7
1969	Jack Simcsak	66	41.2
1970	Jack Simcsak	62	38.1
1971	Andy Hromyak	57	39.3
1972	Andy Hromyak	42	41.4
1973	Bruce McDaniel	55	40.3
1974	Bruce McDaniel	53	39.6
1975	Bruce McDaniel	60	
1976	George Roberts		41.5
1977	George Roberts		42.1
1978	Dave Smigelsky	58	41.0
1979	Dave Smigelsky	58	
1980	Dave Smigelsky	53	39.8
1981	Bill Renner	62	39.5
1982	Bill Renner	79	38.6
1983	David Cox	61	41.0
1984	David Cox	56	41.9
1985	David Cox	55	34.9
1986	Tony Romero	47	36.0
1987	Tony Romero	51	37.9
1988	Kelly Fitzgerald	39 77	36.7
1989 1990	Chris Baucia Chris Baucia	66	37.5 38.5
1991	Jack Wiltshire	55	37.2
1991	Robbie Colley	55	38.1
1993	Robbie Colley	51	38.4
1994	Robbie Colley	57	42.1
1995	John Thomas	61	38.9
1996	Jimmy Kibble	32	37.3
1997	Jimmy Kibble	50	45.1
1998	Jimmy Kibble	52	41.5
1999	Jimmy Kibble	46	38.4
2000	Robert Peaslee	44	
2001	Vinnie Burns	59	37.8
2002	Vinnie Burns	64	40.5
2003	Vinnie Burns	57	39.8
2004	Vinnie Burns	57	40.3
2005	Nic Schmitt	52	43.2
2006	Nic Schmitt	61	42.2
2007	Brent Bowden	88	42.5
2008	Brent Bowden	69	40.4
2009	Brent Bowden	57	43.8
2010	Brian Saunders	60	44.0
2011	Michael Brantho		36.6
2012	A.J. Hughes	79	40.6
2013	A.J. Hughes	78	44.1
2014	A.J. Hughes	83	39.9
2015	A.J. Hughes	70	42.9









# **TEAM DEFENSE**

78 by Wake Forest, 1971

748 vs. Alabama, 1973

9 by Alabama, 1973

9 by Syracuse, 1988

1 numerous times

GAIVIE HI	PH9 & LUM9	91MGF 1820
TOTAL DEFENSE	Fewest	Most
Plays	37 by Richmond, 1963	100 by Wm. & Mary, 1971

West Virginia, 1966 Ohio, 1971 & Syracuse, 2002 Yards Allowed 35 vs. Duke, 2005 833 vs. Alabama, 1973 TDs 11 by Alabama, 1973

### **RUSHING DEFENSE**

Rushing Attempts 16 by Marshall, 2002 by East Carolina, 2011 (-28) vs. Tampa, 1967 Yards Allowed Arkansas St., 1997 **TDs** 

**PASS DEFENSE** 

Passing Attempts 2 by Clemson, 1956 67 by Clemson, 2007 38 by Clemson, 2007 Completions 0 six times Yards Allowed 0 vs. Clemson, 1956 498 vs. Maryland, 1993 West Virginia, 1957 TDs 6 by Vanderbilt, 1982

#### **PUNT RETURNS**

O numerous times Returns Yards Allowed (-13) vs. East Carolina, 2011 187 vs. Maryland, 1950 TDs

#### **KICKOFF RETURNS**

0 five times 9 several times Returns (-1) vs. Wake Forest, 1979 226 vs. UNC. 2012 Yards Allowed TDs 1 numerous times

#### **FIRST DOWNS**

4 vs. Pennsylvania, 1955 34 vs. Wm. & Mary, 1971 FDs Allowed Rushing FDs Allowed 0 vs. Maryland, 2008 26 vs. Alabama, 1973 Passing FDs Allowed 0 10 times 22 vs. East Carolina, 1992 FDs by Penalty 0 numerous times 6 three times

#### **FUMBLES**

Fumbles Caused 11 vs. Fla. State, 1958 Fumbles Recovered 5 several times

#### SEASON HIGHS & LOWS SINCE 1950

TOTAL DEFENSE	Fev	west	Mos	t
Plays	552	in 1954 (9 games)	960	in 2007 (14 games)
		in 1955 (10 games)		
		in 1997 (11 games)		
Yards Allowed		in 1954 (9 games)	5,136	in 1973 (11 games)
		in 1957 (10 games)		
		in 1980 (11 games)		
Yards Per Game		in 1957 (10 games)	466.9	in 1973
		in 1980 (11 games)		
Yards Per Play		in 1966 (10 games)	6.3	in 1973
	3.34	in 1984 (11 games)		
RUSHING DE	ENSI	E		
Rushing Attempt		in 1966 (10 games)	610	in 1973 (11 games)
	367	in 1983 (11 games)		
Yards Allowed		in 1982 (11 games)		in 1973
Yards Per Game		in 1982 (11 games)		in 1973
Yards Per Carry		in 1982 (11 games)		in 1973
TDs Rushing	2	in 1968 (10 games)	37	in 1973
		in 1982 (11 games)		
PASS DEFENS	SE			
Passing Attempt	s 108	in 1957 (10 games)	518	in 2007 (14 games)
	177	in 1952 (11 games)		
Completions	38	in 1957 (10 games)	277	in 2007 (14 games)
	87	in 1952 (11 games)		
Yards Allowed		in 1957 (10 games)	3,009	in 2003
		in 1952 (11 games)		
Yards Per Game		in 1957 (10 games)	251.0	in 1993 (11 games)
		in 1952 (11 games)		
Yards Per Attem		in 1957 (10 games)	8.3	in 1973 (11 games)
		in 2001 (11 games)		
Yards Per Completi		in 1962 (10 games)	16.0	in 1973
		in 2006 (13 games)		
TDs Passing		in 1963 (10 games)		in 2003 & 2010
	6	in 1975 & 1983 (11	games);	
		2006 (13 games)		
Completion Pct.	35.2	in 1957 (10 games)	60.2	in 2003 (13 games)

43.0 in 1980 (11 games)

#### **SCORING DEFENSE**

75 in 1954 (9 games) 430 in 1950 (10 games) Points Allowed 90 in 1966 (10 games) 380 in 1973 (11 games) 91 in 1983 (11 games) Points Per Game 8.27 in 1983 43.0 in 1950 (10 games)

in 1980, 1982 & 1983 (11 games)

34.5 in 1973 (11 games) 11 in 1954 (9 games) 52 in 1973 in 1966 (10 games)

#### **PUNT RETURNS** (\*DOES NOT INCUDE BLOCKED PUNTS)

Returns Allowed 9 in 1999 (11 games) 44 in 1966 (10 games) 40 in 1970 & 1988 (11 games) 36 in 1999 (11 games) 529 in 1952 (11 games) Yards Allowed 14.5 in 1974 (11 games) Yards Per Return 2.4 in 1986 (11 games) TD Returns 2 in 1970 (11 games)\* in 2008 (14 games)\* in 2013 (13 games)

#### **KICKOFF RETURNS**

19 in 1961 (9 games) 63 in 2007 (14 games) Returns Allowed 26 in 1968 (10 games) in 2009 (13 games) 23 in 1978 (11 games) 368 in 1961 (9 games) Yards Allowed 1,461 in 2010 (14 games) 419 in 1953 (10 games) 404 in 1975 (11 games) Yards Per Return 15.3 in 1980 (11 games) 25.9 in 1968 (10 games) 25.8 in 1970 (11 games)

#### TD Returns

**FIRST DOWNS** FDs Allowed 111 in 1955 (10 games) 252 in 1971 (11 games) 143 in 1980 (11 games) Rushing FDs Allowed 40 in 1967 (10 games) 151 in 1973 (11 games) 46 in 1982 (11 games) Passing FDs Allowed 20 in 1957 (10 games) 138 in 2007 (14 games) 34 in 1952 (11 games) FDs by Penalty 29 in 2015 (13 games) 2 in 1952 (11 games)

1 numerous seasons

#### **FUMBLES**

14 in 1992, 1997, 2000, 2010 Opp. Fumbles 48 in 1975 (11 games) Fumbles Recovered 6 in 2000 (11 games) 29 in 1972 (11 games)

\*Does not include blocked punts.

# CKLING RECORDS

#### MOST TACKLES

Game:	30	lb Rick Razzano vs. Kentucky	. 1977
Season:	177	lb Rick Razzano	. 1975
		dt Scott Hill	. 1987
Career:	634	lb Rick Razzano19	74-77

#### MOST UNASSISTED TACKLES

G	ame:	21	lb Rick Razzano vs. Richmond	1975
Se	eason:	102	lb Rick Razzano	1975
Ca	areer:	368	lb Rick Razzano1	974-77

#### MOST ASSISTED TACKLES

Game:	15	lb Ashley Lee vs. Richmond	1981
		lb Mike Johnson vs. Miami (Fla.)	1982
Season:	110	dt Scott Hill	1987
Career:	266	lb Rick Razzano	1974-77

#### MOST QUARTERBACK SACKS

Game:	4	dt Bruce Smith vs. Duke	1983
		dt Bruce Smith vs. Wm. & Mary	1984
		de Morgan Roane vs. Wm. & Mary	1985
Season:	22	dt Bruce Smith	1983
Career:	46	dt Bruce Smith	1981-84

#### MOST TACKLES FOR LOSS (INCLUDES SACKS)

Season:	31	dt Bruce Smith	1983
Career:	71	dt Bruce Smith	1981-84

## YEAR-BY-YEAR LEADERS

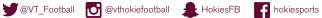
1974	lb Rick Razzano	165
1975	lb Rick Razzano	177
1976	lb Rick Razzano	140
1977	lb Rick Razzano	152
1978	lb Chip Keatley	102
1979	lb Chris Cosh	86
1980	lb Ashley Lee	95
1981	lb Ashley Lee	146
1982	lb Mike Johnson	148
1983	lb Mike Johnson	135
1984	lb Vince Daniels	113
1985	lb Paul Nelson	103
1986	lb Paul Nelson	104
1987	dt Scott Hill	177
1988	dt Horacio Moronta	81
1989	ilb Bobby Martin	79
1990	olb Archie Hopkins	89
1991	de Wooster Pack	70
1992	olb P.J. Preston	89
1992	ilb Melendez Byrd	89
1993	lb Ken Brown	113
1994	lb George DelRicco	130
1995	lb George DelRicco	137
1996	olb Brandon Semones	88
1997	ilb Steve Tate	104
1998	ilb Jamel Smith	99
1999	ilb Jamel Smith	89
2000	ilb Ben Taylor	103
2001	ilb Ben Taylor	121
2002	ilb Mikal Baaqee	112
2003	rov Michael Crawford	131
2004	ilb Mikal Baaqee	71
2005	ilb Vince Hall	112
2006	ilb Vince Hall	128
2007	ilb Xavier Adibi	115
2008	ilb Purnell Sturdivant	99
2009	olb Cody Grimm	106
2010	ilb Bruce Taylor	91
2011	fs Antone Exum	89
2012	ilb Jack Tyler	119
2013	ilb Jack Tyler	100
2014	rov Kyshoen Jarrett	88
2015	ss Chuck Clark	107



# INDIVIDUAL RECORDS

HIGHEST TOTAL OFFE	NSE GAMES (BY TECH)		241 (20)	Josh Harris of Wake Forest	2010
	) Don Strock vs. Houston	1979	241 (20) 239 (44)	Paul Palmer of Temple	
	Bryan Randall vs. Syracuse		233 (48)	Barry Redden of Richmond	
	) Logan Thomas vs. Boston College		226 (21)	Wesley McFadden of Clemson	
	) Logan Thomas vs. Miami		223 (32)	Barry Redden of Richmond	1981
	Bryan Randall vs. California		205 (39)	Willis McGahee of Miami	
	) Don Strock vs. Ohio U.		200 (00)		
	Don Strock vs. Wake Forest		MOST RUSHING AT	TEMPTS (BY TECH)	
,			42 (179 yards)	Cyrus Lawrence vs. Memphis St	1981
HIGHEST TOTAL OFFE	NSE GAMES (BY OPPONENT)		40 (194)	Cyrus Lawrence vs. Virginia	
	Scott Milanovich of Maryland	1993	38 (202)	Cyrus Lawrence vs. Virginia	
445 (448 pass, -3 rush)	Glenn Foley of Boston College	1993	37 (181)	Kevin Jones vs. Virginia	
	) Todd Ellis of South Carolina		37 (203)	Branden Ore vs. Clemson	
396 (362 pass, 34 rush)	Russell Wilson, NC State	2010	, ,		
392 (406 pass, -14 rush	n) Byron Leftwich of Marshall	2002	MOST RUSHING AT	TEMPTS (BY OPPONENT)	
, , ,	•		48 (233 yards)	Barry Redden of Richmond	1980
HIGHEST PASSING GA	AMES (BY TECH)		44 (239)	Paul Palmer of Temple	1986
527 (34 of 53)	Don Strock vs. Houston	1972	39 (205)	Willis McGahee of Miami	2002
504 (23 of 35)	Bryan Randall vs. Syracuse	2002	38 (197)	Derrick Knight of Boston College	2003
398 (24 of 34)	Bryan Randall vs. California	2003	34 (149)	Larry Russell of Wake Forest	
391 (24 of 41)	Logan Thomas vs. Boston College	2013	34 (124)	Clinton Portis of Miami	
385 (25 of 47)	Don Strock vs. Wake Forest				
376 (19 of 31)	Don Strock vs. Ohio U		MOST POINTS SCO	RED (BY TECH)	
			36 (6 TDs)	Tommy Francisco vs. VMI	1966
HIGHEST PASSING GA	AMES (BY OPPONENT)		30 (5 TDs)	Lee Suggs vs. UCF	
498 (29 of 52)	Scott Milanovich of Maryland	1993	26 (4 TDs, 1 convers	ion) George Constantinides vs. UR	1967
448 (21 of 29)	Glenn Foley of Boston College	1993	24 (4 TDs)	Terry Smoot vs. VMI	
427 (23 of 47)	Shane Carden of East Carolina	2014	24 (4 TDs)	Kenny Lewis vs. Tulsa	
407 (28 of 46)	David Priestley of Pittsburgh	1999	24 (4 TDs)	Cyrus Lawrence vs. Wm. & Mary	1982
406 (31 of 49)	Byron Leftwich of Marshall		24 (4 TDs)	Tommy Edwards vs. Pittsburgh	1993
403 (24 of 40)	Troy Nunes of Syracuse		24 (4 TDs)	Lee Suggs vs. Rutgers	2000
	,		24 (4 TDs)	Lee Suggs vs. Virginia	2000
MOST PASSING ATTER	MPTS (BY TECH)		24 (4 TDs)	Ernest Wilford vs. Syracuse	2002
56 (30 for 298)	Michael Brewer vs. East Carolina	2014	24 (4 TDs)	Kevin Jones vs. Pittsburgh	2003
53 (34 for 527 yards)	Don Strock vs. Houston	1972	24 (4 TDs)	Ryan Williams vs. NC State	2009
53 (27 for 339)	Sean Glennon vs. Georgia Tech	2006	24 (4 TDs)	Ryan Williams vs. Virginia	
52 (26 for 335)	Marcus Vick vs. Florida State		24 (4 TDs)	Trey Edmunds vs. Miami	
50 (27 for 268)	Will Furrer vs. Oklahoma			,	
49 (26 for 354)	Logan Thomas vs. North Carolina	2012	MOST POINTS SCO	RED (BY OPPONENT)	
			36 (6 TDs)	Willis McGahee of Miami	2002
MOST PASSING ATTER	MPTS (BY OPPONENT)		26 (4 TDs, 2 PATs)	Jim Bakhtiar of Virginia	1957
66 (38 for 272 yards)	Cullen Harper of Clemson	2007	24 (3 TDs, 6 PATs)	Dickie Lewis of Wm. & Mary	1950
54 (28 for 269)	Dean May of Louisville		24 (4 TDs)	Marvin Allen of Tulane	
53 (28 for 312)	Gary Pajcic of Florida State	1966	24 (4 TDs)	Mike Dingle of South Carolina	1990
53 (22 for 272)	Todd Ellis of South Carolina	1988	24 (4 TDs)	Chris Brantley of Rutgers	1992
52 (27 for 302)	Randy Joyce of Appalachian St	1981		, ,	
52 (29 for 498)	Scott Milanovich of Maryland	1993	MOST RECEPTIONS	(BY TECH)	
52 (25 for 285)	Matt Ryan of Boston College	2007	13 (133 yards)	Donald Snell vs. Cincinnati	1985
52 (33 for 305)	Matt Ryan of Boston College		13 (170)	Nick Cullen vs. Southern Miss	1990
			12 (227)	Isaiah Ford vs. Tulsa	2015
MOST PASSING COMP	PLETIONS (BY TECH)		10 (106)	Sidney Snell vs. Virginia	1979
34 (of 53, 527 yards)	Don Strock vs. Houston	1972	10 (106)	Jarrett Boykin vs. North Carolina	2011
31 (of 48, 345)	Michael Brewer vs. Boston College	2014	9 (213)	Ricky Scales vs. Wake Forest	1972
30 (of 56, 298)	Michael Brewer vs. East Carolina	2014	9 (96)	Ernest Wilford vs. UCF	2003
29 (of 44, 349)	Don Strock vs. South Carolina	1972			
27 (of 50, 268)	Will Furrer vs. Oklahoma	1991	MOST RECEPTIONS	(BY OPPONENT)	
27 (of 53, 339)	Sean Glennon vs. Georgia Tech	2006	14 (106 yards)	Frank Wycheck of Maryland	1990
26 (of 52, 335)	Marcus Vick vs. Florida State		13 (138)	Ron Sellers of Florida State	
26 (of 49 for 354)	Logan Thomas vs. North Carolina		13 (215)	Antonio Bryant of Pittsburgh	1999
			13 (145)	Heath Miller of Virginia	2003
MOST PASSING COMP	PLETIONS (BY OPPONENT)		13 (92)	Andre Callender of Boston College	2007
38 (of 66, 272 yards)	Cullen Harper of Clemson	2007	12 (125)	Chuck Albertson of Wm. & Mary	
33 (of 52, 305)	Matt Ryan of Boston College		12 (188)	Latef Grim of Pittsburgh	1999
32 (of 46, 358)	Matt Schaub of Virginia		•	ŭ	
31 (of 49, 406)	Byron Leftwich of Marshall		MOST RECEIVING Y	ARDAGE (BY TECH)	
30 (of 47, 350)	Danny McCoin of Cincinnati		279 (8 receptions)	Ernest Wilford vs. Syracuse	2002
30 (of 50, 332)	Marcus Crandell of East Carolina		227 (12)	Isaiah Ford vs. Tulsa	
30 (of 44, 251)	Dominique Davis of East Carolina		213 (9)	Ricky Scales vs. Wake Forest	
•	•		194 (8)	Antonio Freeman vs. Temple	
MOST YARDS RUSHIN	G (BY TECH)		172 (5)	André Davis vs. Boston College	
253 (32 carries)	Darren Evans vs. Maryland	2008	171 (5)	Sidney Snell vs. VMI	
243 (32)	Mike Imoh vs North Carolina		171 (6)	Joshua Stanford vs. Boston College	
241 (30)	Kevin Jones vs. Pittsburgh	2003	170 (13)	Nick Cullen vs. Southern Miss	
223 (34)	Kenny Lewis vs. VMI		• •		
214 (28)	Roscoe Coles vs. Tulsa		MOST RECEIVING Y	ARDAGE (BY OPPONENT)	
210 (16)	Michael Vick vs. Boston College		229 (8 receptions)	Ron Sellers of Florida State	1967
207 (23)	Branden Ore vs. Southern Miss		229 (9)	David Tyree of Syracuse	
204 (29)	Bob Schweickert vs. Richmond		224 (6)	Cam Worthy of East Carolina	
203 (37)	Branden Ore vs. Clemson		215 (13)	Antonio Bryant of Pittsburgh	
• •		· · ·	193 (6)	Andre Johnson of Miami	
MOST YARDS RUSHIN	G (BY OPPONENT)		188 (12)	Latef Grim of Pittsburgh	
262 (23 carries)	Giovani Bernard of North Carolina	2012	182 (11)	Fred Biletnikoff of Florida State	
249 (29)	Duke Johnson of Miami		180 (6)	Herman Moore of Virginia	
179			* *	3	











# STAFF

# TEAM RECORDS

	OFFENSE (BY TECH)
675	vs. Pittsburgh
641	vs. Maryland
638	vs. Akron10/14/95
617	vs. William & Mary10/29/83
606	vs. Connecticut9/1/01
605	vs. Wake Forest10/16/10
605	vs. Marshall 9/12/09
605	vs. Houston10/7/72
	OFFENSE (BY OPPONENT)
833	Alabama10/27/73
649	Maryland 9/25/93
646	Houston11/13/71
617	Boston College 11/6/93
608	Florida State11/14/70
606	Rutgers10/31/92
	PLAYS (BY TECH)
100	vs. Duke10/24/15
98	vs. Cincinnati8/31/85
96	vs. Wake Forest11/22/75
95	vs. Virginia11/24/12
95	vs. South Carolina11/11/72
94	vs. Richmond10/26/74
94	vs. Houston10/7/72
94	vs. N.C. State
TOTAL F	PLAYS (BY OPPONENT)
100	Syracuse11/9/02
100	Ohio10/23/71
100	William & Mary10/16/71
98	Cincinnati
93	South Carolina10/6/73
92	Alabama11/18/72
87 87 86 85	G ATTEMPTS (BY TECH)       vs. Wake Forest     11/22/75       vs. South Carolina     10/12/74       vs. Richmond     10/26/74       vs. N.C. State     9/29/56
81	vs. Virginia10/27/56
	G ATTEMPTS (BY OPPONENT)
78	Wake Forest
77	Kentucky9/14/74
77	Alabama11/18/72
74	Kentucky9/13/75
73	SMU
73	Oklahoma State10/14/72
	G YARDS (BY TECH)
500	vs. Pittsburgh
469	vs. Duke11/15/69
467	vs. William & Mary10/12/85
453	vs. Akron10/14/95
451	vs. William & Mary10/29/83
	G YARDS (BY OPPONENT)
748	Alabama10/27/73
577	Maryland 12/2/50
500	SMÚ 9/29/73
461	Alabama11/18/72
457	Houston11/13/71
RUSHIN	G TOUCHDOWNS (BY TECH)
8	vs. Akron10/14/95
7	vs. VMI11/24/66
	Pittsburgh9/11/93
6	on 11 occasions
	(most recent: vs. Virginia 11/28/09)
5	on 16 occasions
J	(most recent: vs. Tulsa 12/26/15)
DIICHIN	G TOUCHDOWNS (BY OPPONENT)
9	Alabama10/27/73
8	Maryland 12/2/50
6	Miami

Alabama.....11/18/72

Virginia ...... 10/7/50

PASSIN	G ATTEMPTS (BY TECH)	
56	vs. East Carolina	
54	vs. Georgia Tech	
53 52	vs. Houstonvs. Florida State	
52 51	vs. Cincinnati	
50	vs. Oklahoma	
	G ATTEMPTS (BY OPPONENT) Clemson	10/0/07
67 58	East Carolina	
57	Maryland	
57	Appalachian State	
56	Marshall	
56	Appalachian State	
56	Florida State	.10/29/66
PASSIN	G COMPLETIONS (BY TECH)	
34	vs. Houston	
31	vs. Boston College	
31 30	vs. South Carolinavs. East Carolina	
29	vs. UCF	
28	vs. Southern Miss	
27	vs. Georgia Tech	
27	vs. Oklahoma	9/28/91
DASSIN	G COMPLETIONS (BY OPPONE	NT)
38	Clemson	
36	Marshall	
34	East Carolina	
34	William & Mary	
33 32	Boston CollegeVirginia	
32	Virginia	.11/29/03
PASSIN	G YARDS (BY TECH)	
527	vs. Houston	
504	vs. Syracuse	
413 408	vs. South Carolinavs. Wake Forest	
398	vs. California	
391	vs. Boston College	
380	vs. UCF	8/31/03
PASSIN	G YARDS (BY OPPONENT)	
498	Maryland	9/25/93
448	Boston College	
442	Marshall	
427 426	Pittsburgh	
408	Florida State	
403	Syracuse	
427	East Carolina	
DACCINI	G TOUCHDOWNS (BY TECH)	
5 PASSIN	vs. Syracuse	11/9/02
5	vs. Temple	
4	on 11 occasions	
	(most recent: vs. Appalachian St. 9	9/3/11)
PASSIN	G TOUCHDOWNS (BY OPPONE	NT)
6	Vanderbilt	
5	Rutgers	
5	Florida State	.11/11/67
4	on 12 occasions (most recent: vs. Duke 10/24/15	3
	(most recent. vs. Duke 10/24/15	,
TOTAL F	IRST DOWNS (BY TECH)	
36	vs. UCF	
35	vs. Wake Forest	
34 31	vs. Akronvs. Pittsburgh	
30	vs. Virginia	
30	vs. Houston	
30	vs. Pittsburgh	
30	vs. Tulsa	12/26/15

vs. Tulsa ..... 12/26/15

William & Mary ......10/16/71

Florida Štate ......11/14/70

Alabama.....10/27/73

TOTAL FIRST DOWNS (BY OPPONENT)

34

32

31

31

30

30

	G FIRST DOWNS (BY TECH)	
25	vs. South Carolina	
24 23	vs. N.C. Statevs. Pittsburgh	
23	vs. Wake Forest	
23	vs. VMI	
	<b>G FIRST DOWNS (BY OPPONE</b>	ENT)
26	Alabama	
23 23	Alabama Wake Forest	
22	Kentucky	
	•	
	G FIRST DOWNS (BY TECH)	
23	vs. UCF	
22 19	vs. Houstonvs. Wake Forest	
18	vs. South Carolina	
PASSIN	G FIRST DOWNS (BY OPPONE	NT)
22	East Carolina	9/12/92
21	Marshall	
21 20	Cincinnati	
20	VVIIIIaiii & iviaiy	10/10//1
KICKOF	F RETURN YARDAGE (BY TEC	H)
245	vs. South Carolina	
243	vs. Alabama	
240 214	vs. Alabamavs. Clemson	
214	vs. Alabama	
211	vs. NC State	
206	vs. Maryland	
226	F RETURN YARDAGE (BY OPP North Carolina	
208	Miami	
205	Florida State	
205	Houston	
203	VMI	
203	Richmond	10/20/56
PUNT R	ETURN YARDAGE (BY TECH)	
164	vs. Pittsburgh	10/22/94
155	vs. Syracuse	10/11/03
154	vs. Richmond	
152 141	vs. West Virginiavs. Duke	
141	vs. Duke	9/10/00
PUNT R	ETURN YARDAGE (BY OPPON	
187	Maryland	
171	Florida State	
155 127	N.C. State Kentucky	
122	Southern Mississippi	9/17/88
	P	
INTERC	EPTIONS (BY TECH)	
6	vs. Rutgers	11/21/98
6 6	vs. Rutgersvs. Florida State	11/9/68
5	on nine occasions	11/2/00
_	(most recent: vs. Georgia Tech 1	1/1/07)
	EPTIONS (BY OPPONENT)	10/10/50
7 5	Florida Stateon nine occasions	10/10/59
3	(most recent: Virginia 11/19/94)	
INTERC	EPTION RETURN YARDAGE (B'	
182	vs. Vanderbilt	
169	vs. Rutgers	
152 151	vs. Miamivs. William & Mary	
148	vs. Waynesburg	
	.,	

. 9/29/90

Clemson ...... 9/16/89

Florida State.....

Quantico......9/30/50

East Carolina.....11/16/91

Virginia ......11/10/79

INTERCEPTION RETURN YARDAGE (BY OPPONENT)

108

107

107



# **SEASON RECORDS**

TOTAL OFFENSE			21	tb Kevin Jones, 2003	35	in 2002	PAGGI	NG TOUCHDOWNS		
Individual	Team		21	tb Ryan Williams, 2009	33	in 1974			<b>T</b>	
3500 qb Logan Thomas, 2012	5782	in 2011	16	tb Branden Ore, 2006	33	in 2003	Individu 24	gb Tyrod Taylor, 2010	Team 24	in 1993
3482 qb Logan Thomas, 2011	5632	in 2010	13	tb Tommy Francisco, 1966	33	in 2009	22	gb Maurice DeShazo, 1993	24	in 2004
3402 qb Tyrod Taylor, 2010	5223	in 2003	13 13	tb James Barber, 1972 tb Ken Oxendine, 1996	32 30	in 1956 in 2005	21	gb Brian Randall, 2004	24	in 2010
3251 qb Logan Thomas, 2013	5203	in 2002	13	tb Shyrone Stith, 1999	30	in 2003	19	qb Will Furrer, 1990	24	in 2015
3170 qb Don Strock, 1972	5097	in 2009	11	tb Terry Smoot, 1969	28	in 1993	19	qb Logan Thomas, 2011	21	in 2011
2775 qb Bryan Randall, 2004 2773 qb Marcus Vick, 2005	<b>5007</b> 4970	<b>in 2015</b> in 1999	11	qb Bruce Arians, 1974	27	in 1983	18	qb Logan Thomas, 2012	20	in 1990
2687 qb Michael Brewer, 2014	4952	in 2005	11	tb Dwayne Thomas, 1993	27	in 1996	18 17	qb Michael Brewer, 2014 qb Jim Druckenmiller, 1996	19 18	in 2014 in 1972
2681 gb Tyrod Taylor, 2009	4898	in 2012	11	tb Cedric Humes, 2005			17	gb Marcus Vick, 2005	18	in 2005
2641 qb Bryan Randall, 2002	4885	in 1993	11 11	tb Darren Evans, 2008 tb Darren Evans, 2010			16	qb Don Strock, 1972	18	in 2012
2425 qb Michael Vick, 1999	4752	in 2004	11	qb Logan Thomas, 2011			16	qb Grant Noel, 2001	17	in 1996
2404 qb Don Strock, 1971	4749	in 2014	• • •	45 20gair momae, 20 1 .			16	qb Logan Thomas, 2013	17	in 2003
2400 qb Bryan Randall, 2003 2276 qb Jim Druckenmiller, 1996	4690 4628	in 2000 in 2013	PASS	ING ATTEMPTS			15	qb Will Furrer, 1991	17	in 2007
2177 qb Maurice DeShazo, 1993	4627	in 2007	Individ	ual	Team		15	qb Bryan Randall, 2003		
•			441	qb Michael Brewer, 2014	456	in 2014	PASS	RECEPTIONS		
TOTAL PLAYS			429	qb Logan Thomas, 2012	440	in 1972	Individu	ıal		
Individual	Team		427 402	qb Don Strock, 1972 qb Logan Thomas, 2013	437 432	in 2012 in 2013	75	wr Isaiah Ford		
603 qb Logan Thomas, 2012	995	in 2011	391	gb Logan Thomas, 2011	405	in 2013	61	se Jarrett Boykin		
561 qb Logan Thomas, 2013	963	in 2014	356	gb Don Strock, 1971	394	in 2015		fl Danny Coale		
544 qb Logan Thomas, 2011 521 qb Michael Brewer, 2014	944 939	in 2012 in 2007	315	qb Tyrod Taylor, 2010	379	in 2007	56 55	wr Isaiah Fordse Ernest Wilford		
480 gb Don Strock, 1972	939	in 2015	306	qb Bryan Randall, 2004	368	in 1971	53	se Jarrett Boykin		
461 gb Tyrod Taylor, 2010	936	in 2008	302	qb Sean Glennon, 2006	343	in 2010	51	se Ernest Wilford		
442 qb Bryan Randall, 2004	931	in 2002	296	qb Will Furrer, 1990 qb Maurice DeShazo, 1994	329	in 1990	51	se Marcus Davis		
436 qb Marcus Vick, 2005	925	in 2013	296 294	gb Jim Druckenmiller, 1995	324 322	in 1988 in 2006	51	wr Willie Byrn		
419 qb Bryan Randall, 2002	913	in 2010	289	gb Marcus Vick, 2005	319	in 2004	49	wr Cam Phillips		
413 qb Don Strock, 1971	900	in 2005	279	qb Will Furrer, 1988	317	in 1994	47	wr Willie Byrn		
379 qb Maurice DeShazo, 1994 365 qb Sean Glennon, 2006	871 857	in 2004 in 1972	257	qb Will Furrer, 1991	313	in 1991	46 46	te Mike Burnop se Josh Morgan		
355 qb Jim Druckenmiller, 1995	853	in 1988	254	qb Grant Noel, 2001	313	in 1995	45	wr Demitri Knowles		
349 qb Tyrod Taylor, 2009	838	in 1974	DAGG	ING COMPLETIONS			45	te Bucky Hodges		
DUCUMO ATTEMPTO			Individ		Team		43	wr Ricky Scales		
DIIGHINE ATTEMBLE			IIIuiviu				43	wb Sidney Snell		1979
RUSHING ATTEMPTS			262	gb Michael Brewer, 2014	243	ın 2011	40	1.011.01		
Individual	Team		262 234	qb Michael Brewer, 2014 qb Logan Thomas, 2011	243 243	in 2011 in 2013	43	wb Sidney Snell		
Individual 325 tb Cyrus Lawrence, 1981	728	in 1975		qb Michael Brewer, 2014 qb Logan Thomas, 2011 qb Don Strock, 1972			43	se Corey Fuller		
Individual 325 tb Cyrus Lawrence, 1981 293 tb Ryan Williams, 2009	728 710	in 1976	234 228 227	qb Logan Thomas, 2011 qb Don Strock, 1972 qb Logan Thomas, 2013	243 233 224	in 2013 in 1972 in 2012	43			
Individual 325 tb Cyrus Lawrence, 1981 293 tb Ryan Williams, 2009 290 tb David Wilson, 2011	728 710 704	in 1976 in 1974	234 228 227 220	qb Logan Thomas, 2011 qb Don Strock, 1972 qb Logan Thomas, 2013 qb Logan Thomas, 2012	243 233 224 <b>223</b>	in 2013 in 1972 in 2012 <b>in 2015</b>	43	se Corey FullerVING YARDS		
Individual 325 tb Cyrus Lawrence, 1981 293 tb Ryan Williams, 2009	728 710	in 1976	234 228 227 220 195	qb Logan Thomas, 2011 qb Don Strock, 1972 qb Logan Thomas, 2013 qb Logan Thomas, 2012 qb Don Strock, 1971	243 233 224 <b>223</b> 219	in 2013 in 1972 in 2012 <b>in 2015</b> in 2007	RECEIVINGUION 1164	se Corey Fuller  VING YARDS  Ial  wr Isaiah Ford		2012
Individual 325 tb Cyrus Lawrence, 1981 293 tb Ryan Williams, 2009 290 tb David Wilson, 2011 287 tb Darren Evans, 2008	728 710 704 659	in 1976 in 1974 in 2002	234 228 227 220 195 188	qb Logan Thomas, 2011 qb Don Strock, 1972 qb Logan Thomas, 2013 qb Logan Thomas, 2012 qb Don Strock, 1971 qb Tyrod Taylor, 2010	243 233 224 <b>223</b> 219 202	in 2013 in 1972 in 2012 <b>in 2015</b> in 2007 in 1971	43 <b>RECEI</b> Individu 1164 962	se Corey Fuller  VING YARDS  Ial  wr Isaiah Ford		2012 2015 1999
Individual   325   tb Cyrus Lawrence, 1981   293   tb Ryan Williams, 2009   290   tb David Wilson, 2011   287   tb Darren Evans, 2008   281   tb Kevin Jones, 2003   271   tb Cyrus Lawrence, 1980   267   tb Branden Ore, 2007	728 710 704 659 649 645 621	in 1976 in 1974 in 2002 in 1977 in 2008 in 1956	234 228 227 220 195	qb Logan Thomas, 2011 qb Don Strock, 1972 qb Logan Thomas, 2013 qb Logan Thomas, 2012 qb Don Strock, 1971	243 233 224 <b>223</b> 219	in 2013 in 1972 in 2012 <b>in 2015</b> in 2007	43 <b>RECEI</b> Individu  1164  962  953	se Corey Fuller		2012201519992012
Individual   325   tb Cyrus Lawrence, 1981   293   tb Ryan Williams, 2009   290   tb David Wilson, 2011   287   tb Darren Evans, 2008   281   tb Kevin Jones, 2003   271   tb Cyrus Lawrence, 1980   267   tb Branden Ore, 2007   257   tb Lee Suggs, 2002	728 710 704 659 649 645 621 615	in 1976 in 1974 in 2002 in 1977 in 2008 in 1956 in 1983	234 228 227 220 195 188 177	qb Logan Thomas, 2011 qb Don Strock, 1972 qb Logan Thomas, 2013 qb Logan Thomas, 2012 qb Don Strock, 1971 qb Tyrod Taylor, 2010 qb Marcus Vick, 2005	243 233 224 <b>223</b> 219 202 200	in 2013 in 1972 in 2012 <b>in 2015</b> in 2007 in 1971 in 2010	43  RECEI Individu 1164 962 953 925	ving yards		20122015199920122002
Individual   325   tb Cyrus Lawrence, 1981   293   tb Ryan Williams, 2009   290   tb David Wilson, 2011   287   tb Darren Evans, 2008   281   tb Kevin Jones, 2003   271   tb Cyrus Lawrence, 1980   267   tb Branden Ore, 2007   257   tb Lee Suggs, 2002   246   tb Terry Smoot, 1969	728 710 704 659 649 645 621 615 599	in 1976 in 1974 in 2002 in 1977 in 2008 in 1956 in 1983 in 1978	234 228 227 220 195 188 177 173 170	qb Logan Thomas, 2011 qb Don Strock, 1972 qb Logan Thomas, 2013 qb Logan Thomas, 2012 qb Don Strock, 1971 qb Tyrod Taylor, 2010 qb Marcus Vick, 2005 qb Will Furrer, 1990 qb Bryan Randall, 2004 qb Sean Glennon, 2006	243 233 224 <b>223</b> 219 202 200 192 181 181	in 2013 in 1972 in 2012 <b>in 2015</b> in 2007 in 1971 in 2010 in 1990 in 2003 in 2005	43  RECEI Individu 1164 962 953 925	se Corey Fuller		201220151999201220022011
Individual   325   tb Cyrus Lawrence, 1981   293   tb Ryan Williams, 2009   290   tb David Wilson, 2011   287   tb Darren Evans, 2008   281   tb Kevin Jones, 2003   271   tb Cyrus Lawrence, 1980   267   tb Branden Ore, 2007   257   tb Lee Suggs, 2002	728 710 704 659 649 645 621 615 599	in 1976 in 1974 in 2002 in 1977 in 2008 in 1956 in 1983 in 1978 in 2005	234 228 227 220 195 188 177 173 170 170	qb Logan Thomas, 2011 qb Don Strock, 1972 qb Logan Thomas, 2013 qb Logan Thomas, 2012 qb Don Strock, 1971 qb Tyrod Taylor, 2010 qb Marcus Vick, 2005 qb Will Furrer, 1990 qb Bryan Randall, 2004 qb Sean Glennon, 2006 qb Maurice DeShazo, 1994	243 233 224 <b>223</b> 219 202 200 192 181 181	in 2013 in 1972 in 2012 <b>in 2015</b> in 2007 in 1971 in 2010 in 1990 in 2003 in 2005 in 2006	43  RECEI Individu 1164 962 953 925 904	se Corey Fuller  VING YARDS  Ital  wr Isaiah Ford  If André Davis  se Marcus Davis  se Ernest Wilford.  If Danny Coale		2012201519992012200220112003
Individual   325	728 710 704 659 649 645 621 615 599	in 1976 in 1974 in 2002 in 1977 in 2008 in 1956 in 1983 in 1978	234 228 227 220 195 188 177 173 170 170 164 158	qb Logan Thomas, 2011 qb Don Strock, 1972 qb Logan Thomas, 2013 qb Logan Thomas, 2012 qb Don Strock, 1971 qb Tyrod Taylor, 2010 qb Marcus Vick, 2005 qb Will Furrer, 1990 qb Bryan Randall, 2004 qb Sean Glennon, 2006 qb Maurice DeShazo, 1994 qb Bryan Randall, 2002	243 233 224 <b>223</b> 219 202 200 192 181 181 181	in 2013 in 1972 in 2012 <b>in 2015</b> in 2007 in 1971 in 2010 in 1990 in 2003 in 2005 in 2006 in 1991	43  RECEI Individu 1164 962 953 925 904 886 847 835	ving yards  ving y		201220151999201220022011200320102009
Individual   325   tb Cyrus Lawrence, 1981   293   tb Ryan Williams, 2009   290   tb David Wilson, 2011   287   tb Darren Evans, 2008   281   tb Kevin Jones, 2003   271   tb Cyrus Lawrence, 1980   267   tb Branden Ore, 2007   257   tb Lee Suggs, 2002   246   tb Terry Smoot, 1969   241   tb Branden Ore, 2006   237   tb Ken Oxendine, 1997	728 710 704 659 649 645 621 615 599 599	in 1976 in 1974 in 2002 in 1977 in 2008 in 1956 in 1983 in 1978 in 2005 in 1969	234 228 227 220 195 188 177 173 170 170	qb Logan Thomas, 2011 qb Don Strock, 1972 qb Logan Thomas, 2013 qb Logan Thomas, 2012 qb Don Strock, 1971 qb Tyrod Taylor, 2010 qb Marcus Vick, 2005 qb Will Furrer, 1990 qb Bryan Randall, 2004 qb Sean Glennon, 2006 qb Maurice DeShazo, 1994 qb Bryan Randall, 2002 qb Jim Druckenmiller, 1995	243 233 224 <b>223</b> 219 202 200 192 181 181	in 2013 in 1972 in 2012 <b>in 2015</b> in 2007 in 1971 in 2010 in 1990 in 2003 in 2005 in 2006	43  RECEI Individue 1164 962 953 925 904 886 847 835 826	ving yards		201220151999201220022011200320102009
Individual  325 tb Cyrus Lawrence, 1981 293 tb Ryan Williams, 2009 290 tb David Wilson, 2011 287 tb Darren Evans, 2008 281 tb Kevin Jones, 2003 271 tb Cyrus Lawrence, 1980 267 tb Branden Ore, 2007 257 tb Lee Suggs, 2002 246 tb Terry Smoot, 1969 241 tb Branden Ore, 2006 237 tb Ken Oxendine, 1997 226 tb Shyrone Stith, 1999	728 710 704 659 649 645 621 615 599 599 597	in 1976 in 1974 in 2002 in 1977 in 2008 in 1956 in 1983 in 1978 in 2005 in 1969 in 1969	234 228 227 220 195 188 177 173 170 164 158 151 150	qb Logan Thomas, 2011 qb Don Strock, 1972 qb Logan Thomas, 2013 qb Logan Thomas, 2012 qb Don Strock, 1971 qb Tyrod Taylor, 2010 qb Marcus Vick, 2005 qb Will Furrer, 1990 qb Bryan Randall, 2004 qb Sean Glennon, 2006 qb Maurice DeShazo, 1994 qb Bryan Randall, 2002 qb Jim Druckenmiller, 1995 qb Bryan Randall, 2003	243 233 224 <b>223</b> 219 202 200 192 181 181 181	in 2013 in 1972 in 2012 <b>in 2015</b> in 2007 in 1971 in 2010 in 1990 in 2003 in 2005 in 2006 in 1991	43  RECEI Individu 1164 962 953 925 904 886 847 835 826 815	se Corey Fuller  VING YARDS  Ital  wr Isaiah Ford  If André Davis  se Marcus Davis  se Ernest Wilford.  If Danny Coale  se Ernest Wilford.  se Jarrett Boykin  se Jarrett Boykin  wr Ricky Scales  se Corey Fuller		20122015199920122002201120032010200919722012
Individual  325 tb Cyrus Lawrence, 1981 293 tb Ryan Williams, 2009 290 tb David Wilson, 2011 287 tb Darren Evans, 2008 281 tb Kevin Jones, 2003 271 tb Cyrus Lawrence, 1980 267 tb Branden Ore, 2007 257 tb Lee Suggs, 2002 246 tb Terry Smoot, 1969 241 tb Branden Ore, 2006 237 tb Ken Oxendine, 1997 226 tb Shyrone Stith, 1999	728 710 704 659 649 645 621 615 599 599 597 597	in 1976 in 1974 in 2002 in 1977 in 2008 in 1956 in 1983 in 1978 in 2005 in 1969 in 1969	234 228 227 220 195 188 177 173 170 164 158 151 150	qb Logan Thomas, 2011 qb Don Strock, 1972 qb Logan Thomas, 2013 qb Logan Thomas, 2012 qb Don Strock, 1971 qb Tyrod Taylor, 2010 qb Marcus Vick, 2005 qb Will Furrer, 1990 qb Bryan Randall, 2004 qb Sean Glennon, 2006 qb Maurice DeShazo, 1994 qb Bryan Randall, 2002 qb Jim Druckenmiller, 1995	243 233 224 <b>223</b> 219 202 200 192 181 181 181	in 2013 in 1972 in 2012 <b>in 2015</b> in 2007 in 1971 in 2010 in 1990 in 2003 in 2005 in 2006 in 1991	43  RECEI Individu 1164 962 953 925 904 886 847 835 826 815	ving yards		20122015199920122002201120032010200919722012
Individual   325	728 710 704 659 645 621 615 599 597 597 590	in 1976 in 1974 in 2002 in 1977 in 2008 in 1956 in 1983 in 1978 in 2005 in 1969 in 1969 in 2011	234 228 227 220 195 188 177 173 170 170 164 158 151 150 PASS Individ	qb Logan Thomas, 2011 qb Don Strock, 1972 qb Logan Thomas, 2013 qb Logan Thomas, 2012 qb Don Strock, 1971 qb Tyrod Taylor, 2010 qb Marcus Vick, 2005 qb Will Furrer, 1990 qb Bryan Randall, 2004 qb Sean Glennon, 2006 qb Maurice DeShazo, 1994 qb Bryan Randall, 2002 qb Jim Druckenmiller, 1995 qb Bryan Randall, 2003	243 233 224 <b>223</b> 219 202 200 192 181 181 180 179	in 2013 in 1972 in 2012 <b>in 2015</b> in 2007 in 1971 in 2010 in 1990 in 2003 in 2005 in 2006 in 1991 in 2004	43  RECEI Individu 1164 962 953 925 904 886 847 835 826 815 772 761	se Corey Fuller  VING YARDS  Ial  Wr Isaiah Ford  fl André Davis  se Marcus Davis  se Ernest Wilford.  fl Danny Coale  se Ernest Wilford.  se Jarrett Boykin  wr Ricky Scales  se Corey Fuller  wr Ricky Scales  se Jarrett Boykin  fl Danny Coale		20122015199920122002201120032010200919722012197320112010
Individual   325	728 710 704 659 649 645 621 615 599 597 597 590  Team 3076	in 1976 in 1974 in 2002 in 1977 in 2008 in 1956 in 1983 in 1978 in 2005 in 1969 in 2011	234 228 227 220 195 188 177 173 170 164 158 151 150  PASS Individ 3243	qb Logan Thomas, 2011 qb Don Strock, 1972 qb Logan Thomas, 2013 qb Logan Thomas, 2012 qb Don Strock, 1971 qb Tyrod Taylor, 2010 qb Marcus Vick, 2005 qb Will Furrer, 1990 qb Bryan Randall, 2004 qb Sean Glennon, 2006 qb Maurice DeShazo, 1994 qb Bryan Randall, 2002 qb Jim Druckenmiller, 1995 qb Bryan Randall, 2003	243 233 224 223 219 202 200 192 181 181 180 179 Team 3348	in 2013 in 1972 in 2012 <b>in 2015</b> in 2007 in 1971 in 2010 in 1990 in 2003 in 2006 in 1991 in 2004	43  RECEI Individu 1164 962 953 925 904 886 847 835 826 815 772 761 732 709	se Corey Fuller  VING YARDS  Ial  Wr Isaiah Ford  fl André Davis  se Marcus Davis  se Ernest Wilford.  fl Danny Coale  se Ernest Wilford.  se Jarrett Boykin  wr Ricky Scales  se Corey Fuller  wr Ricky Scales  se Jarrett Boykin  fl Danny Coale  wr Isaiah Ford		20122015199920122002201120032010200919722012197320112010
Individual   325	728 710 704 659 645 621 615 599 597 597 590	in 1976 in 1974 in 2002 in 1977 in 2008 in 1956 in 1983 in 1978 in 2005 in 1969 in 1969 in 2011	234 228 227 220 195 188 177 173 170 164 158 151 150 PASS Individ 3243 3013	qb Logan Thomas, 2011 qb Don Strock, 1972 qb Logan Thomas, 2013 qb Logan Thomas, 2012 qb Don Strock, 1971 qb Tyrod Taylor, 2010 qb Marcus Vick, 2005 qb Will Furrer, 1990 qb Bryan Randall, 2004 qb Sean Glennon, 2006 qb Maurice DeShazo, 1994 qb Bryan Randall, 2002 qb Jim Druckenmiller, 1995 qb Bryan Randall, 2003	243 233 224 223 219 202 200 192 181 181 180 179 Team 3348 3166	in 2013 in 1972 in 2012 <b>in 2015</b> in 2007 in 1971 in 2010 in 1990 in 2003 in 2006 in 1991 in 2004	43  RECEI Individual 1164 962 953 925 904 886 847 835 826 815 772 761 732 709 706	se Corey Fuller  VING YARDS  Ial  Wr Isaiah Ford  fl André Davis  se Marcus Davis  se Ernest Wilford.  fl Danny Coale  se Ernest Wilford.  se Jarrett Boykin  wr Ricky Scales  se Corey Fuller  wr Ricky Scales  se Jarrett Boykin  fl Danny Coale  wr Isaiah Ford  wb Sidney Snell.		201220151999201220022001200320102009197220121973201120102014
Individual   325   tb Cyrus Lawrence, 1981   293   tb Ryan Williams, 2009   290   tb David Wilson, 2011   287   tb Darren Evans, 2008   281   tb Kevin Jones, 2003   271   tb Cyrus Lawrence, 1980   267   tb Branden Ore, 2007   257   tb Lee Suggs, 2002   246   tb Terry Smoot, 1969   241   tb Branden Ore, 2006   237   tb Ken Oxendine, 1997   226   tb Shyrone Stith, 1999     RUSHING YARDS   Individual   1709   tb David Wilson, 2011   1655   tb Ryan Williams, 2009	728 710 704 659 649 645 621 615 599 597 597 597 590 <b>Team</b> 3076 3069	in 1976 in 1974 in 2002 in 1977 in 2008 in 1956 in 1983 in 1978 in 2005 in 1969 in 2011 in 1975 in 1983	234 228 227 220 195 188 177 173 170 164 158 151 150  PASS Individ 3243 3013 2976	qb Logan Thomas, 2011 qb Don Strock, 1972 qb Logan Thomas, 2013 qb Logan Thomas, 2012 qb Don Strock, 1971 qb Tyrod Taylor, 2010 qb Marcus Vick, 2005 qb Will Furrer, 1990 qb Bryan Randall, 2004 qb Sean Glennon, 2006 qb Maurice DeShazo, 1994 qb Bryan Randall, 2002 qb Jim Druckenmiller, 1995 qb Bryan Randall, 2003	243 233 224 223 219 202 200 192 181 181 180 179 Team 3348 3166 3071	in 2013 in 1972 in 2012 in 2015 in 2007 in 1971 in 2010 in 1990 in 2003 in 2006 in 1991 in 2004 in 1972 in 2011	43  RECEI Individu 1164 962 953 925 904 886 847 835 826 815 772 761 732 709 706 705	se Corey Fuller  VING YARDS  Ital  Wr Isaiah Ford  fl André Davis  se Marcus Davis  se Ernest Wilford.  fl Danny Coale  se Ernest Wilford.  se Jarrett Boykin  wr Ricky Scales  se Corey Fuller  wr Ricky Scales  se Jarrett Boykin  fl Danny Coale  wr Isaiah Ford  wb Sidney Snell.  wr Donnie Reel		20122015199920122002201120032010200919722012197320112010201020141979
Individual   325	728 710 704 659 649 645 621 615 599 597 590  Team 3076 3069 2992 2975 2974	in 1976 in 1974 in 2002 in 1977 in 2008 in 1956 in 1983 in 1978 in 2005 in 1969 in 1969 in 2011  in 1975 in 1983 in 1993 in 2000 in 2002	234 228 227 220 195 188 177 173 170 170 164 158 151 150 <b>PASS</b> <b>Individ</b> 3243 3013 2976 2907	qb Logan Thomas, 2011 qb Don Strock, 1972 qb Logan Thomas, 2013 qb Logan Thomas, 2012 qb Don Strock, 1971 qb Tyrod Taylor, 2010 qb Marcus Vick, 2005 qb Will Furrer, 1990 qb Bryan Randall, 2004 qb Sean Glennon, 2006 qb Maurice DeShazo, 1994 qb Bryan Randall, 2002 qb Jim Druckenmiller, 1995 qb Bryan Randall, 2003	243 233 224 223 219 202 200 192 181 181 180 179 Team 3348 3166 3071 3002	in 2013 in 1972 in 2012 <b>in 2015</b> in 2007 in 1971 in 2010 in 1990 in 2003 in 2005 in 2006 in 1991 in 2004	43  RECEI Individual 1164 962 953 925 904 886 847 835 826 815 772 761 732 709 706 705 703	se Corey Fuller  VING YARDS  Ial  Wr Isaiah Ford  fl André Davis  se Marcus Davis  se Ernest Wilford.  fl Danny Coale  se Ernest Wilford.  se Jarrett Boykin  wr Ricky Scales  se Corey Fuller  wr Ricky Scales  se Jarrett Boykin  dr Ricky Scales  se Jarrett Boykin  wr Ricky Scales  se Jarrett Boykin  wr Ricky Scales  se Jarrett Boykin  wr Ricky Scales  se Jarrett Boykin  fl Danny Coale  wr Isaiah Ford  wb Sidney Snell.  wr Donnie Reel  se Antonio Freeman		20122015199920122002201120032010200919722012197320112010201020141979
Individual   325   tb Cyrus Lawrence, 1981   293   tb Ryan Williams, 2009   290   tb David Wilson, 2011   287   tb Darren Evans, 2008   281   tb Kevin Jones, 2003   271   tb Cyrus Lawrence, 1980   267   tb Branden Ore, 2007   257   tb Lee Suggs, 2002   246   tb Terry Smoot, 1969   241   tb Branden Ore, 2006   237   tb Ken Oxendine, 1997   226   tb Shyrone Stith, 1999     RUSHING YARDS   Individual   1709   tb David Wilson, 2011   1655   tb Ryan Williams, 2009   1647   tb Kevin Jones, 2003   1403   tb Cyrus Lawrence, 1981   1325   tb Lee Suggs, 2002   1265   tb Darren Evans, 2008	728 710 704 659 649 645 621 615 599 597 590  Team 3076 3069 2992 2975 2974	in 1976 in 1974 in 2002 in 1977 in 2008 in 1956 in 1983 in 1978 in 2005 in 1969 in 1969 in 2011  in 1975 in 1983 in 1993 in 2000 in 2002 in 1974	234 228 227 220 195 188 177 173 170 164 158 151 150  PASS Individ 3243 3013 2976	qb Logan Thomas, 2011 qb Don Strock, 1972 qb Logan Thomas, 2013 qb Logan Thomas, 2012 qb Don Strock, 1971 qb Tyrod Taylor, 2010 qb Marcus Vick, 2005 qb Will Furrer, 1990 qb Bryan Randall, 2004 qb Sean Glennon, 2006 qb Maurice DeShazo, 1994 qb Bryan Randall, 2002 qb Jim Druckenmiller, 1995 qb Bryan Randall, 2003	243 233 224 223 219 202 200 192 181 181 180 179 Team 3348 3166 3071	in 2013 in 1972 in 2012 in 2015 in 2007 in 1971 in 2010 in 1990 in 2003 in 2006 in 1991 in 2004 in 1972 in 2011	43  RECEI Individual 1164 962 953 925 904 886 847 835 826 815 772 761 732 709 706 705 703	se Corey Fuller  VING YARDS  Ital  Wr Isaiah Ford  fl André Davis  se Marcus Davis  se Ernest Wilford.  fl Danny Coale  se Ernest Wilford.  se Jarrett Boykin  wr Ricky Scales  se Corey Fuller  wr Ricky Scales  se Jarrett Boykin  fl Danny Coale  wr Isaiah Ford  wb Sidney Snell.  wr Donnie Reel		20122015199920122002201120032010200919722012197320112010201020141979
Individual   325	728 710 704 659 649 645 621 615 599 597 597 590  Team 3076 3069 2992 2975 2974 2932 2835	in 1976 in 1974 in 2002 in 1977 in 2008 in 1956 in 1983 in 1978 in 2005 in 1969 in 2011  in 1975 in 1983 in 1993 in 2000 in 2002 in 1974 in 1956	234 228 227 220 195 188 177 170 170 164 158 151 150 PASS Individ 3243 3013 2976 2907 2743 2692 2577	qb Logan Thomas, 2011 qb Don Strock, 1972 qb Logan Thomas, 2013 qb Logan Thomas, 2012 qb Don Strock, 1971 qb Tyrod Taylor, 2010 qb Marcus Vick, 2005 qb Will Furrer, 1990 qb Bryan Randall, 2004 qb Sean Glennon, 2006 qb Maurice DeShazo, 1994 qb Bryan Randall, 2002 qb Jim Druckenmiller, 1995 qb Bryan Randall, 2003  ING YARDS  ual qb Don Strock, 1972 qb Logan Thomas, 2011 qb Logan Thomas, 2012 qb Logan Thomas, 2013 qb Tyrod Taylor, 2010 qb Michael Brewer, 2014 qb Don Strock, 1971	243 233 224 223 219 202 200 192 181 181 180 179  Team 3348 3166 3071 3002 2936 2850 2826	in 2013 in 1972 in 2015 in 2017 in 2010 in 1971 in 2010 in 1990 in 2003 in 2006 in 1991 in 2004  in 1972 in 2011 in 2013 in 2012 in 2015 in 2010 in 2014	43  RECEI Individual 1164 962 953 925 904 886 847 835 826 815 772 761 732 709 706 705 703	se Corey Fuller  VING YARDS  Ial  Wr Isaiah Ford  fl André Davis  se Marcus Davis  se Ernest Wilford.  fl Danny Coale  se Ernest Wilford.  se Jarrett Boykin  wr Ricky Scales  se Corey Fuller  wr Ricky Scales  se Jarrett Boykin  wr Ricky Scales  se Arrett Boykin  wr Ricky Scales  se Arrett Boykin  wr Ricky Scales  se Arrett Boykin  wr Ricky Scales  se Jarrett Boykin  wr Ricky Scales  se Jarrett Boykin  fl Danny Coale  wr Isaiah Ford  wb Sidney Snell.  wr Donnie Reel  se Antonio Freeman  VING TDS		201220151999201220022011200320102009197220112011201419791971
Individual   325   tb Cyrus Lawrence, 1981   293   tb Ryan Williams, 2009   290   tb David Wilson, 2011   287   tb Darren Evans, 2008   281   tb Kevin Jones, 2003   271   tb Cyrus Lawrence, 1980   267   tb Branden Ore, 2007   257   tb Lee Suggs, 2002   246   tb Terry Smoot, 1969   241   tb Branden Ore, 2006   237   tb Ken Oxendine, 1997   226   tb Shyrone Stith, 1999     The Stite of the State of the St	728 710 704 659 649 645 621 615 599 597 597 590  Team 3076 3069 2992 2975 2974 2932 2835 2793	in 1976 in 1974 in 2002 in 1977 in 2008 in 1956 in 1983 in 1978 in 2005 in 1969 in 1969 in 2011  in 1975 in 1983 in 1993 in 2000 in 2002 in 1974 in 1956 in 1999	234 228 227 220 195 188 177 173 170 164 158 151 150 PASS Individ 3243 3013 2976 2907 2743 2692 2577 2393	qb Logan Thomas, 2011 qb Don Strock, 1972 qb Logan Thomas, 2013 qb Logan Thomas, 2012 qb Don Strock, 1971 qb Tyrod Taylor, 2010 qb Marcus Vick, 2005 qb Will Furrer, 1990 qb Bryan Randall, 2004 qb Sean Glennon, 2006 qb Maurice DeShazo, 1994 qb Bryan Randall, 2002 qb Jim Druckenmiller, 1995 qb Bryan Randall, 2003  ING YARDS ual qb Don Strock, 1972 qb Logan Thomas, 2011 qb Logan Thomas, 2012 qb Logan Thomas, 2013 qb Tyrod Taylor, 2010 qb Michael Brewer, 2014 qb Don Strock, 1971 qb Marcus Vick, 2005	243 233 224 223 219 202 200 192 181 181 180 179  Team 3348 3166 3071 3002 2936 2850 2826 2756	in 2013 in 1972 in 2015 in 2007 in 1971 in 2010 in 1990 in 2003 in 2006 in 1991 in 2004  in 1972 in 2011 in 2013 in 2012 in 2015 in 2014 in 2017	43  RECEI Individu 1164 962 953 925 904 886 847 835 826 815 772 761 732 709 706 705 703  RECEI	se Corey Fuller  VING YARDS  Ial  Wr Isaiah Ford  fl André Davis  se Marcus Davis  se Ernest Wilford.  fl Danny Coale  se Ernest Wilford.  se Jarrett Boykin  wr Ricky Scales  se Corey Fuller  wr Ricky Scales  se Jarrett Boykin  fl Danny Coale  wr Isaiah Ford  wb Sidney Snell.  wr Donnie Reel  se Antonio Freeman  VING TDS  Ial  wr Isaiah Ford		20122015199920122002201120032010200919722012197320112014197919711992
Individual   325	728 710 704 659 649 645 621 615 599 597 597 590  Team 3076 3069 2992 2975 2974 2932 2835	in 1976 in 1974 in 2002 in 1977 in 2008 in 1956 in 1983 in 1978 in 2005 in 1969 in 2011  in 1975 in 1983 in 1993 in 2000 in 2002 in 1974 in 1956	234 228 227 220 195 188 177 173 170 164 158 151 150  PASS Individ 3243 3013 2976 2907 2743 2692 2577 2393 2311	qb Logan Thomas, 2011 qb Don Strock, 1972 qb Logan Thomas, 2013 qb Logan Thomas, 2012 qb Don Strock, 1971 qb Tyrod Taylor, 2010 qb Marcus Vick, 2005 qb Will Furrer, 1990 qb Bryan Randall, 2004 qb Sean Glennon, 2006 qb Maurice DeShazo, 1994 qb Bryan Randall, 2002 qb Jim Druckenmiller, 1995 qb Bryan Randall, 2003  ING YARDS ual qb Don Strock, 1972 qb Logan Thomas, 2011 qb Logan Thomas, 2011 qb Logan Thomas, 2013 qb Tyrod Taylor, 2010 qb Michael Brewer, 2014 qb Don Strock, 1971 qb Marcus Vick, 2005 qb Tyrod Taylor, 2009	243 233 224 223 219 202 200 192 181 181 180 179  Team 3348 3166 3071 3002 2936 2856 2856 2695	in 2013 in 1972 in 2015 in 2007 in 1971 in 2010 in 1990 in 2003 in 2006 in 1991 in 2004  in 1972 in 2011 in 2013 in 2012 in 2015 in 2010 in 1991 in 2017 in 1971	43  RECEI Individue 1164 962 953 925 904 886 847 835 826 815 772 761 732 709 706 705 703  RECEI Individue 11	se Corey Fuller  VING YARDS  Ital  Wr Isaiah Ford  fl André Davis  se Marcus Davis  se Ernest Wilford.  fl Danny Coale  se Ernest Wilford.  se Jarrett Boykin  wr Ricky Scales  se Corey Fuller  wr Ricky Scales  se Jarrett Boykin  fl Danny Coale  wr Isaiah Ford  wb Sidney Snell.  wr Donnie Reel  se Antonio Freeman  VING TDS  Ital  wr Isaiah Ford  se Antonio Freeman		201220151999201220022011200320102009197220121973201120102014197919711992
Individual   325   tb Cyrus Lawrence, 1981   293   tb Ryan Williams, 2009   290   tb David Wilson, 2011   287   tb Darren Evans, 2008   281   tb Kevin Jones, 2003   271   tb Cyrus Lawrence, 1980   267   tb Branden Ore, 2007   257   tb Lee Suggs, 2002   246   tb Terry Smoot, 1969   241   tb Branden Ore, 2006   237   tb Ken Oxendine, 1997   226   tb Shyrone Stith, 1999     To Stitle State	728 710 704 659 649 645 621 615 599 597 590  Team 3076 3069 2992 2975 2974 2932 2835 2793 2782	in 1976 in 1974 in 2002 in 1977 in 2008 in 1956 in 1983 in 1978 in 2005 in 1969 in 2011  in 1975 in 1983 in 1993 in 2000 in 2002 in 1974 in 1956 in 1999 in 2010	234 228 227 220 195 188 177 173 170 164 158 151 150 PASS Individ 3243 3013 2976 2907 2743 2692 2577 2393 2311 2264	qb Logan Thomas, 2011 qb Don Strock, 1972 qb Logan Thomas, 2013 qb Logan Thomas, 2012 qb Don Strock, 1971 qb Tyrod Taylor, 2010 qb Marcus Vick, 2005 qb Will Furrer, 1990 qb Bryan Randall, 2004 qb Sean Glennon, 2006 qb Maurice DeShazo, 1994 qb Bryan Randall, 2002 qb Jim Druckenmiller, 1995 qb Bryan Randall, 2003  ING YARDS ual qb Don Strock, 1972 qb Logan Thomas, 2011 qb Logan Thomas, 2012 qb Logan Thomas, 2012 qb Logan Thomas, 2013 qb Tyrod Taylor, 2010 qb Michael Brewer, 2014 qb Don Strock, 1971 qb Marcus Vick, 2005 qb Tyrod Taylor, 2009 qb Bryan Randall, 2004	243 233 224 223 219 202 200 192 181 181 181 180 179  Team 3348 3166 3071 3002 2936 2850 2826 2695 2502	in 2013 in 1972 in 2015 in 2010 in 2010 in 1971 in 2010 in 1990 in 1990 in 2005 in 2006 in 1991 in 2004  in 1972 in 2011 in 2011 in 2012 in 2015 in 2010 in 2014 in 2017 in 2017 in 2017 in 2017 in 2017	43  RECEI Individu 1164 962 953 925 904 886 847 835 826 815 772 761 732 709 706 705 703  RECEI Individu 11 9 9	se Corey Fuller  VING YARDS  Ital  Wr Isaiah Ford  fl André Davis  se Marcus Davis  se Ernest Wilford.  fl Danny Coale  se Ernest Wilford.  se Jarrett Boykin  wr Ricky Scales  se Corey Fuller  wr Ricky Scales  se Jarrett Boykin  fl Danny Coale  wr Isaiah Ford  wb Sidney Snell  wr Donnie Reel  se Antonio Freeman  fl André Davis		2012201519992012201220102010201919722011201020141979197919791992201519931999
Individual   325	728 710 704 659 649 645 621 615 599 597 597 590  Team 3076 3069 2992 2975 2974 2932 2835 2793 2782 2757 2721 2706	in 1976 in 1974 in 2002 in 1977 in 2008 in 1956 in 1983 in 1978 in 2005 in 1969 in 2011  in 1975 in 1983 in 1999 in 2000 in 2002 in 1974 in 1956 in 1999 in 2010 in 1976 in 2003 in 2009	234 228 227 220 195 188 177 173 170 164 158 151 150  PASS Individ 3243 3013 2976 2907 2743 2692 2577 2393 2311	qb Logan Thomas, 2011 qb Don Strock, 1972 qb Logan Thomas, 2013 qb Logan Thomas, 2012 qb Don Strock, 1971 qb Tyrod Taylor, 2010 qb Marcus Vick, 2005 qb Will Furrer, 1990 qb Bryan Randall, 2004 qb Sean Glennon, 2006 qb Maurice DeShazo, 1994 qb Bryan Randall, 2002 qb Jim Druckenmiller, 1995 qb Bryan Randall, 2003  ING YARDS ual qb Don Strock, 1972 qb Logan Thomas, 2011 qb Logan Thomas, 2011 qb Logan Thomas, 2013 qb Tyrod Taylor, 2010 qb Michael Brewer, 2014 qb Don Strock, 1971 qb Marcus Vick, 2005 qb Tyrod Taylor, 2009	243 233 224 223 219 202 200 192 181 181 180 179  Team 3348 3166 3071 3002 2936 2850 2826 2756 2695 2502 2473	in 2013 in 1972 in 2015 in 2010 in 1971 in 2010 in 1990 in 2003 in 2005 in 2006 in 1991 in 2004  in 1972 in 2011 in 2013 in 2015 in 2010 in 2014 in 2017 in 2017 in 2018 in 2019	43  RECEI Individu 1164 962 953 925 904 886 847 835 826 815 772 761 732 709 706 705 703  RECEI Individu 11 9 9 8	se Corey Fuller  VING YARDS  Ial  Wr Isaiah Ford  fl André Davis se Marcus Davis se Ernest Wilford. fl Danny Coale se Ernest Wilford. se Jarrett Boykin wr Ricky Scales se Corey Fuller wr Ricky Scales se Jarrett Boykin fl Danny Coale wr Isaiah Ford wb Sidney Snell wr Donnie Reel se Antonio Freeman fl André Davis wb Sidney Snell.  wr Isaiah Ford se Antonio Freeman fl André Davis wb Sidney Snell.		2012201519992012201220112003201020191973201120102014197919711992201520152019
Individual   325	728 710 704 659 649 645 621 615 599 597 597 590  Team 3076 3069 2992 2975 2974 2932 2835 2793 2782 2757 2721 2706 2616	in 1976 in 1974 in 2002 in 1977 in 2008 in 1956 in 1983 in 1978 in 2005 in 1969 in 1969 in 2011  in 1975 in 1983 in 1993 in 2000 in 2002 in 1974 in 1956 in 1999 in 2010 in 1976 in 1976 in 1976 in 1976 in 2003 in 2009 in 2011	234 228 227 220 195 188 177 173 170 164 158 151 150  PASS Individ 3243 3013 2976 2907 2743 2692 2577 2393 2311 2264 2191	qb Logan Thomas, 2011 qb Don Strock, 1972 qb Logan Thomas, 2013 qb Logan Thomas, 2012 qb Don Strock, 1971 qb Tyrod Taylor, 2010 qb Marcus Vick, 2005 qb Will Furrer, 1990 qb Bryan Randall, 2004 qb Sean Glennon, 2006 qb Maurice DeShazo, 1994 qb Bryan Randall, 2002 qb Jim Druckenmiller, 1995 qb Bryan Randall, 2003  ING YARDS  ual qb Don Strock, 1972 qb Logan Thomas, 2011 qb Logan Thomas, 2011 qb Logan Thomas, 2012 qb Logan Thomas, 2011 qb Michael Brewer, 2014 qb Don Strock, 1971 qb Marcus Vick, 2005 qb Tyrod Taylor, 2009 qb Bryan Randall, 2004 qb Sean Glennon, 2006	243 233 224 223 219 202 200 192 181 181 181 180 179  Team 3348 3166 3071 3002 2936 2850 2826 2695 2502	in 2013 in 1972 in 2015 in 2010 in 2010 in 1971 in 2010 in 1990 in 1990 in 2005 in 2006 in 1991 in 2004  in 1972 in 2011 in 2011 in 2012 in 2015 in 2010 in 2014 in 2017 in 2017 in 2017 in 2017 in 2017	43  RECEI Individu 1164 962 953 925 904 886 847 835 826 815 772 761 732 709 706 705 703  RECEI Individu 11 9 9	se Corey Fuller  VING YARDS  Ital  Wr Isaiah Ford  fl André Davis  se Marcus Davis  se Ernest Wilford.  fl Danny Coale  se Ernest Wilford.  se Jarrett Boykin  wr Ricky Scales  se Corey Fuller  wr Ricky Scales  se Jarrett Boykin  fl Danny Coale  wr Isaiah Ford  wb Sidney Snell  wr Donnie Reel  se Antonio Freeman  fl André Davis		201220151999201220122011200320102009197220121973201120102014197919711992201519931998
Individual   325	728 710 704 659 649 645 621 615 599 597 597 590  Team 3076 3069 2992 2975 2974 2932 2835 2793 2782 2757 2721 2706	in 1976 in 1974 in 2002 in 1977 in 2008 in 1956 in 1983 in 1978 in 2005 in 1969 in 2011  in 1975 in 1983 in 1999 in 2000 in 2002 in 1974 in 1956 in 1999 in 2010 in 1976 in 2003 in 2009	234 228 227 220 195 188 177 170 170 164 158 151 150 <b>PASS</b> Individ 3243 3013 2976 2907 2743 2692 2577 2393 2311 2269 2191 2194	qb Logan Thomas, 2011 qb Don Strock, 1972 qb Logan Thomas, 2013 qb Logan Thomas, 2012 qb Don Strock, 1971 qb Tyrod Taylor, 2010 qb Marcus Vick, 2005 qb Will Furrer, 1990 qb Bryan Randall, 2004 qb Sean Glennon, 2006 qb Maurice DeShazo, 1994 qb Bryan Randall, 2002 qb Jim Druckenmiller, 1995 qb Bryan Randall, 2003  ING YARDS  ual qb Don Strock, 1972 qb Logan Thomas, 2011 qb Logan Thomas, 2011 qb Logan Thomas, 2012 qb Logan Thomas, 2013 qb Tyrod Taylor, 2010 qb Michael Brewer, 2014 qb Don Strock, 1971 qb Marcus Vick, 2005 qb Tyrod Taylor, 2009 qb Bryan Randall, 2004 qb Sean Glennon, 2006 qb Bryan Randall, 2002 qb Will Furrer, 1990 qb Maurice DeShazo, 1994	243 233 224 223 219 202 200 192 181 181 181 180 179  Team 3348 3166 3071 3002 2936 2850 2826 2756 2695 2502 2473 2435 2391 2373	in 2013 in 1972 in 2015 in 2007 in 1971 in 2010 in 1990 in 2006 in 1991 in 2004 in 2015 in 2011 in 2013 in 2012 in 2014 in 2007 in 1971 in 2003 in 2005 in 2014 in 2007 in 1971 in 2003 in 2005 in 2004 in 2009 in 1990	43  RECEI Individue 1164 962 953 925 904 886 847 835 826 815 772 761 732 709 706 705 703  RECEI Individue 11 9 9 8 8	se Corey Fuller  VING YARDS  Ial  wr Isaiah Ford  fl André Davis  se Marcus Davis  se Ernest Wilford.  fl Danny Coale  se Ernest Wilford.  se Jarrett Boykin  wr Ricky Scales  se Corey Fuller  wr Ricky Scales  se Jarrett Boykin  fl Danny Coale  wr Ricky Scales  se Antonio Freeman  fl André Davis  wb Sidney Snell  se Antonio Freeman  fl André Davis  wb Sidney Snell  se Ricky Hall		2012201519992012200220112003201020091972201120112014197919711992199819981998
Individual   325	728 710 704 659 649 645 621 615 599 597 597 590  Team 3076 3069 2992 2975 2974 2932 2835 2793 2782 2757 2721 2706 2616	in 1976 in 1974 in 2002 in 1977 in 2008 in 1956 in 1983 in 1978 in 2005 in 1969 in 1969 in 2011  in 1975 in 1983 in 1993 in 2000 in 2002 in 1974 in 1956 in 1999 in 2010 in 1976 in 1976 in 1976 in 1976 in 2003 in 2009 in 2011	234 228 227 220 195 188 177 173 170 164 158 151 150 PASS Individ 3243 3013 2976 2907 2743 2692 2577 2393 2311 2264 2191 2134 2192	qb Logan Thomas, 2011 qb Don Strock, 1972 qb Logan Thomas, 2013 qb Logan Thomas, 2012 qb Don Strock, 1971 qb Tyrod Taylor, 2010 qb Marcus Vick, 2005 qb Will Furrer, 1990 qb Bryan Randall, 2004 qb Sean Glennon, 2006 qb Maurice DeShazo, 1994 qb Bryan Randall, 2002 qb Jim Druckenmiller, 1995 qb Bryan Randall, 2003  ING YARDS  ual qb Don Strock, 1972 qb Logan Thomas, 2011 qb Logan Thomas, 2012 qb Logan Thomas, 2012 qb Logan Thomas, 2011 qb Logan Thomas, 2011 qb Logan Thomas, 2011 qb Michael Brewer, 2014 qb Don Strock, 1971 qb Marcus Vick, 2005 qb Tyrod Taylor, 2009 qb Bryan Randall, 2004 qb Sean Glennon, 2006 qb Bryan Randall, 2002 qb Will Furrer, 1990	243 233 224 223 219 202 200 192 181 181 181 180 179  Team 3348 3166 3071 3002 2936 2850 2826 2695 2502 2473 2435 2391 2373 2363	in 2013 in 1972 in 2015 in 2007 in 1971 in 2010 in 1990 in 2003 in 2006 in 1991 in 2004  in 1972 in 2011 in 2013 in 2012 in 2015 in 2010 in 2010 in 2007 in 1971 in 2003 in 2005 in 2006 in 2006 in 1990 in 2006	43  RECEI Individu 1164 962 953 925 904 886 847 835 826 815 772 761 732 709 706 705 703  RECEI Individu 11 9 9 8 8 8 7 7 7	se Corey Fuller  VING YARDS  Ital  wr Isaiah Ford  fl André Davis se Marcus Davis se Ernest Wilford. fl Danny Coale se Ernest Wilford. se Jarrett Boykin wr Ricky Scales se Corey Fuller wr Ricky Scales se Jarrett Boykin fl Danny Coale wr Isaiah Ford wb Sidney Snell wr Isaiah Ford se Antonio Freeman fl André Davis wb Sidney Snell se Ricky Hall wr Ricky Scales se Antonio Freeman fl André Davis wb Sidney Snell se Ricky Hall wr Ricky Scales wb Sidney Snell se Ricky Scales wb Sidney Snell se Ricky Hall wr Ricky Scales wb Sidney Snell sv Ricky Scales wb Sidney Snell		20122015199920122002201120032010201919722011201020141979197119922015199319981998199819721973
Individual   325	728 710 704 659 649 645 621 615 599 597 597 590  Team 3076 3069 2992 2975 2974 2932 2835 2793 2782 2757 2721 2706 2616	in 1976 in 1974 in 2002 in 1977 in 2008 in 1956 in 1983 in 1978 in 2005 in 1969 in 1969 in 2011  in 1975 in 1983 in 1993 in 2000 in 2002 in 1974 in 1956 in 1999 in 2010 in 1976 in 1976 in 1976 in 1976 in 2003 in 2009 in 2011	234 228 227 220 195 188 177 173 170 164 158 151 150 PASS Individ 3243 3013 2976 2907 2743 2692 2577 2393 2311 2264 2113 2122 2110	qb Logan Thomas, 2011 qb Don Strock, 1972 qb Logan Thomas, 2013 qb Logan Thomas, 2012 qb Don Strock, 1971 qb Tyrod Taylor, 2010 qb Marcus Vick, 2005 qb Will Furrer, 1990 qb Bryan Randall, 2004 qb Sean Glennon, 2006 qb Maurice DeShazo, 1994 qb Bryan Randall, 2002 qb Jim Druckenmiller, 1995 qb Bryan Randall, 2003  ING YARDS  ual qb Don Strock, 1972 qb Logan Thomas, 2011 qb Logan Thomas, 2011 qb Logan Thomas, 2012 qb Logan Thomas, 2013 qb Tyrod Taylor, 2010 qb Michael Brewer, 2014 qb Don Strock, 1971 qb Marcus Vick, 2005 qb Tyrod Taylor, 2009 qb Bryan Randall, 2004 qb Sean Glennon, 2006 qb Bryan Randall, 2002 qb Will Furrer, 1990 qb Maurice DeShazo, 1994	243 233 224 223 219 202 200 192 181 181 181 180 179  Team 3348 3166 3071 3002 2936 2850 2826 2756 2695 2502 2473 2435 2391 2373	in 2013 in 1972 in 2015 in 2007 in 1971 in 2010 in 1990 in 2006 in 1991 in 2004 in 2015 in 2011 in 2013 in 2012 in 2014 in 2007 in 1971 in 2003 in 2005 in 2014 in 2007 in 1971 in 2003 in 2005 in 2004 in 2009 in 1990	43  RECEI Individu 1164 962 953 925 904 886 847 835 826 815 772 761 732 709 706 705 703  RECEI Individu 11 9 9 8 8 7 7 7	se Corey Fuller  VING YARDS  Ial  wr Isaiah Ford  fl André Davis se Marcus Davis se Ernest Wilford. fl Danny Coale se Ernest Wilford. se Jarrett Boykin wr Ricky Scales se Corey Fuller wr Ricky Scales se Jarrett Boykin fl Danny Coale wr Isaiah Ford wb Sidney Snell wr Donnie Reel se Antonio Freeman fl André Davis wb Sidney Snell se Antonio Freeman fl André Davis wb Sidney Snell se Ricky Hall wr Ricky Scales wr Ricky Scales wb Sidney Snell se Ricky Hall wr Ricky Scales wr Ricky Scales wb Sidney Snell se Mike Giacolone.		201220151999201220122010201020102012201120122014197919711992201519931998199819981998197319791971
Individual   325	728 710 704 659 649 645 621 615 599 597 597 590  Team 3076 3069 2992 2975 2974 2932 2835 2793 2782 2757 2721 2706 2616	in 1976 in 1974 in 2002 in 1977 in 2008 in 1956 in 1983 in 1978 in 2005 in 1969 in 1969 in 2011  in 1975 in 1983 in 1993 in 2000 in 2002 in 1974 in 1956 in 1999 in 2010 in 1976 in 1976 in 1976 in 1976 in 2003 in 2009 in 2011	234 228 227 220 195 188 177 173 170 164 158 151 150 PASS Individ 3243 3013 2976 2907 2743 2692 2577 2393 2311 2264 2113 2122 2110	qb Logan Thomas, 2011 qb Don Strock, 1972 qb Logan Thomas, 2013 qb Logan Thomas, 2012 qb Don Strock, 1971 qb Tyrod Taylor, 2010 qb Marcus Vick, 2005 qb Will Furrer, 1990 qb Bryan Randall, 2004 qb Sean Glennon, 2006 qb Maurice DeShazo, 1994 qb Bryan Randall, 2002 qb Jim Druckenmiller, 1995 qb Bryan Randall, 2003  ING YARDS  ual qb Don Strock, 1972 qb Logan Thomas, 2011 qb Logan Thomas, 2011 qb Logan Thomas, 2012 qb Logan Thomas, 2013 qb Tyrod Taylor, 2010 qb Michael Brewer, 2014 qb Don Strock, 1971 qb Marcus Vick, 2005 qb Tyrod Taylor, 2009 qb Bryan Randall, 2004 qb Sean Glennon, 2006 qb Bryan Randall, 2002 qb Will Furrer, 1990 qb Maurice DeShazo, 1994	243 233 224 223 219 202 200 192 181 181 181 180 179  Team 3348 3166 3071 3002 2936 2850 2826 2695 2502 2473 2435 2391 2373 2363	in 2013 in 1972 in 2015 in 2007 in 1971 in 2010 in 1990 in 2003 in 2006 in 1991 in 2004  in 1972 in 2011 in 2013 in 2012 in 2015 in 2010 in 2010 in 2007 in 1971 in 2003 in 2005 in 2006 in 2006 in 1990 in 2006	43  RECEI Individue 1164 962 953 925 904 886 847 835 826 815 772 761 732 709 706 705 703  RECEI Individue 11 9 9 8 8 7 7 7 7	se Corey Fuller  VING YARDS  Ial  wr Isaiah Ford  fl André Davis se Marcus Davis se Ernest Wilford. fl Danny Coale se Ernest Wilford. se Jarrett Boykin wr Ricky Scales se Corey Fuller wr Ricky Scales se Corey Fuller wr Ricky Scales se Jarrett Boykin fl Danny Coale wr Isaiah Ford wb Sidney Snell wr Donnie Reel se Antonio Freeman  fl André Davis wb Sidney Snell se Ricky Hall wr Ricky Scales wr Ricky Scales se Antonio Freeman  fl André Davis wb Sidney Snell se Ricky Hall wr Ricky Scales wb Sidney Snell se Mike Giacolone. se Bo Campbell		2012201519992012201220112003201020191973201120102014197919711992201519931998199819981973197319731973
Individual   325	728 710 704 659 649 645 621 615 599 597 590  Team 3076 3069 2992 2975 2974 2932 2835 2782 2757 2721 2706 2616 2600	in 1976 in 1974 in 2002 in 1977 in 2008 in 1956 in 1983 in 1978 in 2005 in 1969 in 1969 in 2011  in 1975 in 1983 in 1993 in 2000 in 2002 in 1974 in 1956 in 1999 in 2010 in 1976 in 1976 in 1976 in 1976 in 2003 in 2009 in 2011	234 228 227 220 195 188 177 173 170 164 158 151 150 PASS Individ 3243 3013 2976 2907 2743 2692 2577 2393 2311 2264 2113 2122 2110	qb Logan Thomas, 2011 qb Don Strock, 1972 qb Logan Thomas, 2013 qb Logan Thomas, 2012 qb Don Strock, 1971 qb Tyrod Taylor, 2010 qb Marcus Vick, 2005 qb Will Furrer, 1990 qb Bryan Randall, 2004 qb Sean Glennon, 2006 qb Maurice DeShazo, 1994 qb Bryan Randall, 2002 qb Jim Druckenmiller, 1995 qb Bryan Randall, 2003  ING YARDS  ual qb Don Strock, 1972 qb Logan Thomas, 2011 qb Logan Thomas, 2011 qb Logan Thomas, 2012 qb Logan Thomas, 2013 qb Tyrod Taylor, 2010 qb Michael Brewer, 2014 qb Don Strock, 1971 qb Marcus Vick, 2005 qb Tyrod Taylor, 2009 qb Bryan Randall, 2004 qb Sean Glennon, 2006 qb Bryan Randall, 2002 qb Will Furrer, 1990 qb Maurice DeShazo, 1994	243 233 224 223 219 202 200 192 181 181 181 180 179  Team 3348 3166 3071 3002 2936 2850 2826 2695 2502 2473 2435 2391 2373 2363	in 2013 in 1972 in 2015 in 2007 in 1971 in 2010 in 1990 in 2003 in 2006 in 1991 in 2004  in 1972 in 2011 in 2013 in 2012 in 2015 in 2010 in 2010 in 2007 in 1971 in 2003 in 2005 in 2006 in 2006 in 1990 in 2006	43  RECEI Individu 1164 962 953 925 904 886 847 835 826 815 772 761 732 709 706 705 703  RECEI Individu 11 9 9 8 8 7 7 7	se Corey Fuller  VING YARDS  Ial  Wr Isaiah Ford  fl André Davis  se Marcus Davis  se Ernest Wilford.  fl Danny Coale  se Ernest Wilford.  se Jarrett Boykin  wr Ricky Scales  se Corey Fuller  wr Ricky Scales  se Jarrett Boykin  fl Danny Coale  wr Ricky Scales  se Antered Boykin  fl Danny Coale  wr Isaiah Ford  wb Sidney Snell.  wr Donnie Reel  se Antonio Freeman  VING TDS  Ial  wr Isaiah Ford  se Antonio Freeman  fl André Davis  wb Sidney Snell.  se Ricky Hall  wr Ricky Scales  ws Sidney Snell.  se Ricky Hall  wr Ricky Scales  wr Ricky Scales  wb Sidney Snell.  se Mike Giacolone.  se Bo Campbell.  fl André Davis		2012201519992012200220112003201020091972201120102014197919711992201519931998199819981979197119911991
Individual   325	728 710 704 659 649 645 621 615 599 597 597 590  Team 3076 3069 2992 2975 2974 2932 2835 2793 2782 2757 2721 2706 2616 2600	in 1976 in 1974 in 2002 in 1977 in 1983 in 1978 in 2005 in 1969 in 1969 in 2011  in 1975 in 1983 in 1993 in 2000 in 2002 in 1974 in 1956 in 1999 in 2010 in 1976 in 2003 in 2009 in 2011 in 1978	234 228 227 220 195 188 177 173 170 164 158 151 150 PASS Individ 3243 3013 2976 2907 2743 2692 2577 2393 2311 2264 2113 2122 2110	qb Logan Thomas, 2011 qb Don Strock, 1972 qb Logan Thomas, 2013 qb Logan Thomas, 2012 qb Don Strock, 1971 qb Tyrod Taylor, 2010 qb Marcus Vick, 2005 qb Will Furrer, 1990 qb Bryan Randall, 2004 qb Sean Glennon, 2006 qb Maurice DeShazo, 1994 qb Bryan Randall, 2002 qb Jim Druckenmiller, 1995 qb Bryan Randall, 2003  ING YARDS  ual qb Don Strock, 1972 qb Logan Thomas, 2011 qb Logan Thomas, 2011 qb Logan Thomas, 2012 qb Logan Thomas, 2013 qb Tyrod Taylor, 2010 qb Michael Brewer, 2014 qb Don Strock, 1971 qb Marcus Vick, 2005 qb Tyrod Taylor, 2009 qb Bryan Randall, 2004 qb Sean Glennon, 2006 qb Bryan Randall, 2002 qb Will Furrer, 1990 qb Maurice DeShazo, 1994	243 233 224 223 219 202 200 192 181 181 181 180 179  Team 3348 3166 3071 3002 2936 2850 2826 2695 2502 2473 2435 2391 2373 2363	in 2013 in 1972 in 2015 in 2007 in 1971 in 2010 in 1990 in 2003 in 2006 in 1991 in 2004  in 1972 in 2011 in 2013 in 2012 in 2015 in 2010 in 2010 in 2007 in 1971 in 2003 in 2005 in 2006 in 2006 in 1990 in 2006	43  RECEI Individue 1164 962 953 925 904 886 847 835 826 815 772 761 732 709 706 705 703  RECEI Individue 11 9 9 8 8 7 7 7 7 7	se Corey Fuller  VING YARDS  Ial  wr Isaiah Ford  fl André Davis se Marcus Davis se Ernest Wilford. fl Danny Coale se Ernest Wilford. se Jarrett Boykin wr Ricky Scales se Corey Fuller wr Ricky Scales se Corey Fuller wr Ricky Scales se Jarrett Boykin fl Danny Coale wr Isaiah Ford wb Sidney Snell wr Donnie Reel se Antonio Freeman  fl André Davis wb Sidney Snell se Ricky Hall wr Ricky Scales wr Ricky Scales se Antonio Freeman  fl André Davis wb Sidney Snell se Ricky Hall wr Ricky Scales wb Sidney Snell se Mike Giacolone. se Bo Campbell		20122015199920122001200320102009197220112011201419791971199220151993199819981998197919711991199119911991











TOTAL	TOUOUDOWNE			34	Tim Bosiack, 1970	44	in 1996	LAUGOELL ANEGUO
	L TOUCHDOWNS	<b>T</b>		34	Billy Myers, 1984	44	in 2013	MISCELLANEOUS
Individ 28	tb Lee Suggs, 2000	<b>Team</b> 61	in 2000	33	DeAngelo Hall, 2003	43	in 1970	
22	tb Lee Suggs, 2002	61	in 2003	DIINT	RETURN YARDAGE			RECORDS
22	tb Ryan Williams, 2009	59	in 2010	Individ		Team		I/LCOI/DJ
21 17	tb Kevin Jones, 2003 tb Branden Ore, 2006	57 56	in 1999 in 2002		Ricky Hall, 1999	711	in 2000	Overall record: *719-457-46 (122 seasons)
14	tb Tommy Francisco, 1966	55	in 1993	487		659	in 2007	Overall winning seasons: 86
13	rb James Barber, 1972	55	in 2005	467	Antonio Freeman, 1994	589	in 1994	Overall losing seasons: 27
13	tb Ken Oxendine, 1996	51	in 2009	455 420	Eddie Royal, 2007 Frank Loria, 1967	572 572	in 1998 in 2002	Overall .500 seasons: 9
13 12	tb Shyrone Stith, 1999 tb Terry Smoot, 1969	48 48	in 2004 in 2007	437	André Davis, 2001	560	in 2002	Most wins in a season: 11 in 1999, 2000, 2005,
12	tb Dwayne Thomas, 1993	48	in 2011	396	André Davis, 2000	558	in 1952	2007, 2010 & 2011 Most losses in a season: 10 in 1950
12	tb Trey Edmunds, 2013	48	in 2015	376	Angelo Harrison, 1998	554	in 1967	Most consecutive wins: 13 (Sept. 23, 1995 vs. Miami
TOTAL	DOINTS			375 352	Billy Anderson, 1952 DeAngelo Hall, 2002	537 537	in 1957 in 2003	through Sept. 21, 1996 vs. Rutgers
IUIAL	L POINTS	Team		348	Jayron Hosley, 2009	518	in 1999	Ended by Syracuse, Sept. 28, 1996)
	tb Lee Suggs, 2000	474	in 2010	335	Billy Myers, 1984	451	in 1956	Most consecutive losses: 10 (Sept. 30, 1950 vs.
144		460	in 2003	304	Eddie Royal, 2006	446	in 1958	Quantico through Dec. 2, 1950 vs. Maryland Ended
132	tb Ryan Williams, 2009	455	in 1999	KICK	OFF RETURNS			against Marshall, Sept. 15, 1951)  Most wins at home in a season: 7 in 1996 & 2006
126 116	tb Kevin Jones, 2003 pk Chris Hazley, 2010	443 440	in 2000 in 2005	Individ		Team		Most losses at home in a season: 4 in 1992, 2014
110	pk Joey Siye, 2015	429	in 2003	33		67	in 1950	& <b>2015</b>
108	pk Brandon Pace, 2005	414	in 2009	25	Rich Matijevich, 1970	64	in 1973	Most consecutive wins at home: 23 (Nov. 7, 1914 vs.
108	pk Jud Dunlevy, 2007			25 24	Marcus Mickel, 1989 Kenny Lewis, 1977	50 50	in 1988 in 2010	Marshall through Oct. 9, 1920 vs.
108 107	pk Matt Waldron, 2009 pk Shayne Graham, 1999	402 400	in 2007 in 1993	23	Larry Fallen, 1978	48	in 1971	Emory & Henry Ended by Maryland, Oct. 23, 1920)  Most consecutive losses at home: 9 (Sept. 25, 1948)
107	pk Brandon Pace, 2004	400	in 2004	23	Richard Johnson, 2002	47	in 2011	vs. George Washington through
103	pk Shayne Graham, 1998	391	in 2011	22	Bob Thomas, 1982	46	in 1974	Oct. 27, 1951 vs. N.C. State Ended against
102	tb Branden Ore, 2006	359	in 2001	22 22	Jon Jeffries, 1987 André Kendrick, 2000	46 45	in 2008 in 1977	Richmond, Nov. 17, 1951)
101	pk Dustin Keys, 2008	349	in 1996	22	Dyrell Roberts, 2008	45	in 2007	Most wins on the road in a season: 7 in 1963 &
PUNT	S			22	David Wilson, 2010	45	in 2012	1995 (includes neutral sites)
Individ		Team		22	David Wilson, 2011			Most consecutive wins on the road: 9 (Sept. 30,
	Gene Fisher, 1967	89	in 2007	22	Demitri Knowles, 2013			1995 vs. Pittsburgh through Sept. 14, 1996 vs. Boston College Ended by Syracuse, Sept. 28, 1996)
88 82	Brent Bowden, 2007	88 82	in 1967 in 1968	KICKO	)FF RETURN YARDAGE			Most losses on the road in a season: 7 in 1950
83	Jack Simcsak, 1968 A.J. Hughes, 2014	83	in 2014	Individ	ual	Team		(includes neutral sites)
79	Bill Renner, 1982	81	in 2012		Billy Hardee, 1973	1431	in 1973	Most consecutive losses on the road: 9 (Sept. 19,
79	A.J. Hughes, 2012	80	in 1982	595 584	Demitri Knowles, 2012 David Wilson, 2010	1136 1082	in 2010 in 2012	1987 vs. Virginia through Sept. 24, 1988 vs. Syracuse
78 77	A.J. Hughes, 2013 Chris Baucia, 1989	79 79	in 1970 in 1989	574		1002	in 1950	Ended against Cincinnati, Oct. 15, 1988)  Undefeated seasons: 2; 1918 (7-0) & 1954 (8-0-1)
70	A.J. Hughes, 2015	79	in 2013	561	Jon Jeffries, 1987	994	in 2009	Winless seasons: 3; 1893 (0-2), 1948 (0-8-1) & 1950
69	Brent Bowden, 2008	74	in 1988	549	Mike Imoh, 2003	962	in 1971	(0-10)
68	Gene Fisher, 1966	72	in 2008	546 545	Marcus Mickel, 1989 Dyrell Roberts, 2008	947 941	in 2008 in 2011	Undefeated seasons at home: 55
68 66	George Roberts, 1976 Jack Williams, 1952	71	in 1950	540	Kenny Lewis, 1977	909	in 1987	Winless seasons at home: 6
66	Jack Simcsak, 1969			526	Larry Fallen, 1978	872	in 1988	Undefeated seasons on the road: 4; 1901, 1918,
66	Chris Baucia, 1990			501	Rich Matijevich, 1970	866	in 1977	1954 & 1995 (includes neutral sites) Winless seasons on the road: 7 (includes neutral
DIINT	ING AVERAGE			INTER	CEPTIONS			sites)
Individ		Team		Individ		Team		Most consecutive winning seasons: 23 (1993
45.1	Jimmy Kibble, 1997	44.2	in 2013	9	hb Ron Davidson, 1967	27	in 1967	through present)
44.1	A.J. Hughes, 2013	43.8	in 2009	9	cb Jayron Hosley, 2010	25	in 1968	Most consecutive losing seasons: 8 (1945 through
44.0 43.8	Brian Saunders, 2010 Brent Bowden, 2009	43.3 43.2	in 2010 in 2005	7 7	lb Mike Widger, 1968 cb Billy Hardee, 1975	24 23	in 2002 in 1954	1952) Overall record in season openers: 84-37-1
43.2	Nic Schmitt, 2005	<b>42.3</b>	in 2005	7	cb Gene Bunn, 1976	23	in 1998	Overall record in season openers at home: 64-14-0
42.9	A.J. Hughes, 2015	42.3	in 2007	7	fs Ashley Lee, 1984	23	in 2000	Most consecutive opening-game wins: 40 (1903
42.5 42.3	Brent Bowden, 2007	42.3 42.1	in 1979 in 1994	7	cb Tyronne Drakeford, 1992	23	in 2010	through 1942)
42.2	Dave Smigelsky, 1979 Nic Schmitt, 2006	42.0	in 1997	6 6	s Lenny Smith, 1968 cb Gene Bunn, 1977	22 22	in 1984 in 2007	Most consecutive opening-game losses: 8 (1968
42.1	George Roberts, 1977	41.9	in 1984	6	fs Willie Pile, 2000	21	in 1983	through 1975)
42.1 41.9	Robbie Colley, 1994 David Cox, 1984	41.6 41.5	in 2006 in 1976	6	cb Victor Harris, 2008	20	in 1963	Most consecutive games scoring: 269 (Sept. 23, 1996 vs. Miami still ongoing at start
41.5	George Roberts, 1976	41.4	in 1970	6	cb Stephan Virgil, 2008	20	in 2008	of the 2016 season)
41.5	Jimmy Kibble, 1998	41.2	in 1969	6 <b>6</b>	cb Rashad Carmichael, 2009 cb Kendall Fuller, 2013			Most shutouts in a season: 7 in 1905 & 1906
41.4 41.2	Andy Hromyak, 1972 Jack Simcsak, 1969	40.8	in 1998 in 1952					Most consecutive shutouts: 7 (Nov. 7, 1903 vs. UNC
41.2	Dave Smigelsky, 1978	40.7 40.4	in 1932	INTER	CEPTION YARDAGE			through Oct. 22, 1904 vs. William & Mary Ended by
41.0	David Cox, 1983	40.3	in 1983	Individ		Team		UNC, Oct. 29, 1904)
DUNT	DETIIDMO			210 203	hb Johnny Watkins, 1960 lb Mike Widger, 1968	594 475	in 1954 in 1998	Most shutouts by opponents in a season: 5 in five different seasons
	RETURNS	T		182	fs Ashley Lee, 1983	423	in 1968	Most consecutive shutouts by opponents: 5 (Sept.
Individ 51		<b>Team</b> 53	in 1982	171	fs Willie Pile, 2002	409	in 2002	25, 1948 vs. George Washington through Oct. 23,
40	Ricky Hall, 1999	47	in 1998	166	cb Eric Green, 2003	404	in 2003	1948 vs. Duke Ended against Army, Oct. 30, 1948)
39	Antonio Freeman, 1994	47	in 2004	155 149	fs Ashley Lee, 1984 hb Ron Davidson, 1967	397 365	in 1967 in 2004	Most ties in a season: 3; 1924, 1933 & 1946
38	Angelo Harrison, 1998	46 45	in 2005 in 1969	149		364	in 2004	Most consecutive ties: 2; five different times
0.5			เก 1 นห์น					
37 37	John Ludlow, 1980 Derek Carter, 1983			121	cb Tyronne Drakeford, 1992	355	in 1983	*Tomple forfeited a win to Tb-desire - th- 1000
37 37 36	Derek Carter, 1983 Greg Stroman, 2014	45 45	in 1983 in 2014	119	hb Dickie Beard, 1954	350	in 1984	*Temple forfeited a win to Tech during the 1986 season
37	Derek Carter, 1983	45	in 1983	119	•			*Temple forfeited a win to Tech during the 1986 season because of an ineligible player. (This win is not recognized by the NCAA.)

VIRGINIA TECH HOKIES ///



# LONGEST PLAYS SINCE 1954

#### **PUNT RETURNS**

Yds.	Player	Opponent	Date
95	Frank Loria	. Miami	11/4/67
94	Kyshoen Jarrett	. Pittsburgh	9/15/12
87	André Davis	. East Carolina	9/7/00
84	Justin Harper	. Kansas	1/3/08
82	Bob Schweickert	. VMI	11/28/63
82	Eddie Royal	. Clemson	10/6/07
80	Frank Loria	. Geo. Washington.	9/24/66
80	Frank Loria	. Florida State	10/29/66
80	Antonio Freeman	. Pittsburgh	10/22/94
80	Jayron Hosley	. Central Michigan	10/9/10
77n	Billy Hardee	. Virginia	10/19/74
76	André Davis	. West Virginia	10/12/00

#### KICKOFF RETURNS

Yds.	Player	Opponent	Date
100	Larry Fallen	. Clemson	10/7/78
100	Victor Harris	. Clemson	10/6/07
99	Tommy Walker	. VMI 1	1/28/63
99	Eddie Hunter	. South Carolina 1	0/11/86
98	Dyrell Roberts	. Alabama	9/5/09
96	Terry Strock	. Virginia1	0/21/61
96	Billy Hardee	South Carolina	10/6/73
95	Dickie Longerbeam	. Richmond	9/25/65
93	Tommy Francisco	. VMI 1	1/25/65
93	Demitri Knowles	. North Carolina	10/6/12

#### INTERCEPTION RETURNS

Yds.	Player	Opponent	Date
100	s Keion Carpenter	Miami1	1/16/96
98	lb Jamel Smith	Rutgers1	1/21/98
96	fs Willie Pile	Miami	12/7/02
95	s Kirk Alexander	Cincinnati1	0/19/91
94	s Ashley Lee	Vanderbilt1	1/12/83
90	lb Randy Cockrell	Navy	10/3/87
88n	hb Johnny Watkins	William & Mary 1	0/15/60
88	fs Ashley Lee	Vanderbilt 1	1/12/83
87	lb Clarence Culpepper.	William & Mary	9/23/67
85	lb Mike Johnson	Appalachian St 1	0/23/82
85	rov Pierson Prioleau	Boston College	10/8/98

#### FIELD GOALS

Yds.	Player	Opponent	Date
61	c Wayne Latimer	. Florida State	.10/11/75
59	c Dave Strock	. So. Mississippi	11/4/72
56	s Paul Engle	. Virginia	. 10/15/77
56	s Cody Journell	. Boston College	11/2/13
55	c Jack Simcsak	. Kentucky	.10/11/69
55	c Dave Strock	. So. Mississippi	11/4/72
53	s Shayne Graham	. Clemson	9/12/98
55	c Wayne Latimer	. Virginia	.10/20/73
53	c Dave Strock	. Oklahoma State	.10/14/72
52	s Shayne Graham	. Pittsburgh	.10/30/99
52	s Jud Dunlevy	. UNC	9/29/07
52	s Chris Hazley	. UNC	.11/13/10
51	c Wayne Latimer	. Houston	.10/12/73
c: co	nventional-style s: soc	ccer-style	

#### **PUNTS**

Yds.	Player	Opponent	Date
78	Gene Fisher	at West Virginia 1	0/28/67
75	Jimmy Kibble	at Pittsburgh1	1/22/97
75	Michael Branthover	at Duke1	0/29/11
71	Bill Renner	Appalachian State 1	10/24/81
70	Jack Simcsak	at Richmond	.10/4/69

#### **RUNNING PLAYS**

Yds.		Player	Opponent	Date
96	qb	Bob Schweickert	.Wake Forest	11/10/62
89	rb	Roscoe Coles	.Auburn	10/4/75
88	fb	Ken Edwards	.Florida State	11/2/68
87	tb	Kevin Jones	.Temple	11/10/01
86	tb	J.C. Coleman	.Duke	10/13/12
84	tb	Ryan Williams	.Miami	11/20/10
82	hb	Phil Rogers	.VMI	11/15/75
82	qb	Michael Vick	.Boston College	9/30/00
81	qb	Al Clark	.Rutgers	8/30/97
80	tb	Kevin Jones	.Pittsburgh	11/8/03
77	qb	Warren Price	.William & Mary	9/16/61
77n	tb	Tommy Francisco	.Wake Forest	9/18/65
77	qb	David Lamie	.William & Mary	10/8/77
77	tb	Trey Edmunds	.Alabama	8/31/13
76	fb	George Constantinides	.Richmond	10/21/67
76	fb	Jarrett Ferguson	.Syracuse	11/14/98
76	tb	Chris Mangus	.Western Carolina	9/7/13
75	qb	Michael Vick	.Temple	11/20/99
75	qb	Bryan Randall	.Syracuse	10/11/03

#### **PASS PLAYS**

Yds.		Players (Opponent) Da	te
91	qb	Steve Casey to wb Sidney Snell (VMI) 11/17/7	79
88	qb	Erik Chapman to se Donald Wayne Snell (UR) 11/8/8	36
87	qb	Bryan Randall to se Ernest Wilford (Syracuse) 11/9/0	)2
87n	qb	Bryan Randall to te Keith Willis (Syracuse)	)2
85n	qb	Jim Druckenmiller to fl Bryan Still (Pittsburgh)	)5
85	qb	Logan Thomas to se Marcus Davis (Pittsburgh) 9/15/1	12
83	qb	Treg Koel to se Antonio Freeman (West Va.)	)2
83n	qb	Logan Thomas to fl Willie Byrn (UNC)	3
81n	qb	Tyrod Taylor to fl Danny Coale (Nebraska)	9(
80	hb	Phil Rogers to wr Ricky Scales (Virginia) 10/20/7	13
80	qb	Jim Druckenmiller to fl Bryan Still (Boston College) 9/7/9	)5
80	qb	Al Clark to fl Marcus Gildersleeve (Rutgers)	
80	qb	Bryan Randall to Eddie Royal (Georgia Tech) 10/28/0	
80	qb	Bryan Randall to Josh Morgan (Auburn)	
80	qb	Ju-Ju Clayton to se Marcus Davis (Boston College) . 10/10/0	
78	qb	Don Strock to se Jimmy Quinn (Ohio) 10/23/7	
78	qb	Will Furrer to tb Vaughn Hebron (West Va.)10/6/9	
75	qb	Bryan Randall to se Ernest Wilford (Syracuse)	
75	qb	Michael Brewer to wr Isaiah Ford (Tulsa) 12/26/1	15
n: non-	scorin	g plays	

Longest run from scrimmage: 97 yards, rb Larry Key of Florida State, Nov. 20, 1976, at Tallahassee

Longest pass completion: 97 yards. qb Tim Hasselbeck to wr Dedrick Dewalt of Boston College, Nov. 26, 1999, at Blacksburg

Longest kickoff return: 100 yards, Leon Bright of Florida State, Nov. 16, 1974, at Tallahassee and Jim Stewart of Tulsa, Nov. 6, 1976, at Blacksburg

Longest punt return: 90 yards, Danny Ezechukwu of Purdue, Sept. 20, 1957, at West Lafayette, Ind.

Longest interception return: 99 yards, Marcus Mauney of West Virginia, Nov. 23, 1974, at Blacksburg

Longest field goal: 56 yards, Ken Stadlin of Virginia, Sept. 29, 1984, at Blacksburg

Longest punt: 78 yards, Mark Fazzolari of West Virginia, Nov. 6, 1999, at Morgantown, W.Va.

## THE LAST TIME

#### A PUNT WAS RETURNED FOR A TOUCHDOWN:

VT Dec. 26, 2015 Greg Stroman vs. Tulsa, at Shreveport, La., 67 yards William Likely of Maryland, at Opp. Nov. 16, 2013 Virginia Tech, 63 yards

#### A KICKOFF WAS RETURNED FOR A TOUCHDOWN:

VT Oct. 6, 2012 Demitri Knowles at North Carolina, Opp. Aug. 31, 2013 Christion Jones of Alabama, at Atlanta, Ga., 94 yards

#### A PASS INTERCEPTION WAS RETURNED FOR A TOUCHDOWN:

Sept. 12, 2015 Andrew Motuapuaka vs. Furman, 18 yards Opp. Nov. 12, 2015 Brent Mitchell of Georgia Tech, at Georgia Tech, 32 yards

#### A PUNT WAS BLOCKED:

VT Sept. 19, 2015 Terrell Edmunds at Purdue Opp. Nov. 21, 2015 Bug Howard of North Carolina, at Virginia Tech

#### A PUNT WAS BLOCKED FOR A TOUCHDOWN:

Sept. 19, 2015 Terrell Edmunds at Purdue, Anthony Shegog returned 15 yards for TD Opp. Aug. 30, 2008 T.J. Lee of ECU blocked a punt and returned it for a TD, at Charlotte, N.C.

#### A SAFETY WAS RECORDED:

VT Sept. 27, 2014 Western Michigan punter tackled in the end zone, at Virginia Tech Opp. Dec. 6, 2008 Tech punter intentionally ran out of end zone vs. Boston College, at Tampa, Fla.

#### A FUMBLE WAS RECOVERED FOR A TOUCHDOWN:

VT Nov. 9, 2013 Demitri Knowles at Miami (offensive) Opp. Dec. 28, 2012 Khaseem Greene of Rutgers, at Orlando, Fla.

#### A FUMBLE OR INTERCEPTED FUMBLE WAS **RETURNED FOR A TOUCHDOWN:**

Oct. 31, 2015 Andrew Motuapuaka at Boston College, 34 yards Opp. Sept. 19, 2015 Danny Ezechukwu of Purdue, at West Lafayette, Ind., 90 yards

#### **TEAMMATES RUSHED FOR 100 YARDS IN SAME GAME:**

VT Oct 2 2010 Darren Evans (160) and Tyrod Taylor (121) at NC State Opp. Oct. 23, 2014 Duke Johnson (249) and Gus Edwards (115) of Miami, at Virginia Tech

#### A OB SURPASSED THE CENTURY MARK IN **RUSHING AND PASSING IN ONE GAME:**

Oct. 26, 2013 Logan Thomas (101 rushing; 214 passing) vs. Duke

Opp. Oct. 24, 2015 Thomas Sirk (109 rushing; 270 passing) of Duke, at Virginia Tech













# **VARSITY LETTERMEN**

# (1932-2015)

Α		
Abbott, Brooks	20	12
Abraham, Jack	1969, 1970, 19	71
Adams, Jake	1961, 1962, 19	63
Adams, Jim	1946, 19	47
Adams, Paul 1972,	, 1974, 1975, 19	76
Adibi, Nathaniel 2000,	, 2001, 2002, 20	003
Adibi, Xavier 2004,	, 2005, 2006, 20	07
Agee, Peery		
Agemy, Jamel 1984,	, 1985, 1986, 19	87
Aguilar, Art	19	68
Albright, Kyle		
Albrittain, Chris	1977, 19	78
Alexander, Adonis		
Alexander, Kirk 1989,		
Alford, Dewayne		
Allen, Bob	19	52
Allen, Bobby		
Allen, Jesse		
Alleyne, Jahque		
Ambers, Andy		
Amos, Mike	19	88
Anders, Cliff	1997, 1998, 19	99
Anderson, Billy		
Anderson, James 2002,		
Anderson, Lars	19	80
Anderson, Van		
Andreadis, Chris		
Arbaugh, Mike		
Arians, Bruce		
Arkema, Matt		
Aromire, Boye		
Arrington, Marvin		
Arthur, Richard		
Asante, Kevin		
Ashworth, Fred		
Ausbrooks, Dwight		
Austin, Larry1998,	, 1999, 2000, 20	01


	В
Baagee Mikal	2001, 2002, 2003, 2004
	1962, 1963
	1975, 1976, 1977
	2006
	1956, 1957
	1962, 1963, 1964
	1968, 1969, 1970
	1977, 1978, 1979, 1980
Bailey, Leslie	1986, 1987, 1988, 1989
	1983
Ballance, Jeff	1984, 1985, 1986
	1945, 1946, 1947
Banks, Antonio	1993, 1994, 1995, 1996
Banks, Jim	1976
	1934, 1935, 1936
	1971, 1972, 1973
	1942, 1946, 1947
	1965, 1966, 1967
	1987, 1988
	2012
	1959, 1960, 1961
	1974, 1975, 1976
	1958
	1945
	1994, 1995
	2013, 2014, 2015
	1990, 1991, 1992, 1993
	1968
	1957, 1958, 1959
	1990, 1991, 1992, 1993
	1992, 1993, 1994
	2009, 2010
	1988, 1989, 1990
Baylor, Brad	1996, 1997
Beamer, Frank	1966, 1967, 1968

Beamer, Shane 1996	6, 1997, 1998, 1999
Beard, Dickie 1952	2, 1953, 1954, 1955
Beard, Ralph 1945	5, 1946, 1948, 1949
Bearekman, Larry	1972, 1973, 1974
Beasley, Chad 1998	3, 1999, 2000, 2001
Beasley, Ray	1946, 1947, 1948
Beasley, Tom1973	3, 1974, 1975, 1976
Becton, Desmar	1983, 1984, 1985
Becton, Nick Behl, Dennis	
Beiro, Riley	2011 2012
Belcher, A.H	
Belcher, Gippy	
Belcher, J.R	
Bell, John	1972, 1973, 1974
Benedict, Brent	
Bennett, Bill	
Bennett, Kevin	
Berish, Jason	1995, 1996
Bertovich, Tony	
Beyer, JeffBianchin, Mike	
Bigelow, Jud	
Bird, Cory1997	
Birtsch, Greg 1997	1 1976 1977 1978
Blackburn, Preston	
Blacken, Malcolm 1985	
Blackmon, Tony	1979
Blandford, Mason	
Blankenship, Bo	1985, 1986
Blankenship, Charlie	
Blankenship, Herb	
Bledsoe, Brent	1973, 1974
Bloomer, Joe	
Blueford, Morris	
Blunt, Larry1973 Boatwright, William . 1988	3, 1974, 1975, 1976
Bobbitte, Gerald	
Bocko, Steve	
Boitnott, Tim	1987, 1988, 1989
Bolton, Jeff	1979, 1980, 1981
Bond, Bob	1971
Bonner, Detrick 2011	
Booker, Barry	2005, 2006, 2007
Boone, Greg 2006	
Booth, Don	
Booth, Jack	
Borden, Karl Borden, Mike	
Bosiack, Tim	1060 1070 1071
Boswell, I.W	
Botnick, Benny	
Bowden, Brent	
Bowe, Nigel	
Bowen, Rich	
Bowles, Floyd (Jr.)	1945, 1946, 1947
Bowling, Andy	
Bowling, Herb	
Bowman, Andrew	
Bowser, Franklin	
Boyce, Xavier	
Boykin, Jarrett 2008	
Boyle, Dean1996 Bradley, Carl1996	
Bradley, Carl Bradley, Frank	
Bradley, Henry 1974	
Bradley, Nate	
Bradshaw, Bill	
Brainard, Michael	
Brammer, Mike	
Branch, Tyrone	
Branthover, Michael	
Breen, Gene	
Breheny, Chris	1992, 1993

Bria, Sammy		.1969,	1970,	1971
Briggs, Wayne			.2000,	2001
Brilliant, Ricky				1979
Brinkley, Ed				
Briscoe, Mark		,	1987	1988
Britts, Bill			,	1979
Brooks, Greg	1082	1083	108/	1085
Brooks, Jaymes	1902,	0000	0010	0011
Brown, Cornell	1993,	1994,	1995,	1990
Brown, Duane				
Brown, Frank	1952,	1953,	1954,	1955
Brown, Geoff				
Brown, Glenn				1972
Brown, Ken	1991,	1992,	1993,	1994
Brown, Nekos	2006,	2007,	2008,	2009
Brown, Ralph		.1987,	1988,	1990
Brown, Robert			.1980.	1981
Brown, Roger	. 1986,	1987,	1988,	1989
Brown, Todd			.1989.	1990
Brown, Wiley			.2010.	2011
Brown, Wilson				
Browne, Wally	1070	1980	1981	1082
Brownell, Jud				
Bruce, Donnie				
Bruce, George				
Bruce, Maynard			. 1946,	1947
Bryant, Phil				
Bryant, Tommy				1951
Bryson, Jimmy				
Buchanan, G.S				
Buckland, Jason				
Buie, Chris			.2000,	2002
Bulheller, Eddie		.1964,	1965,	1966
Bunn, Gene		.1976,	1977,	1978
Burchette, Noland	. 2003,	2004,	2005,	2006
Burke, John				
Burke, Leo	. 1952.	1953	1954.	1955
Burks, Jim	,	1956	1957	1958
Burleigh, Bryan				
Burleson, Hayes		.1002,	1054	1055
Burnell, Keith				
Burnett, Chris				
Burnette, Gene				
Burnop, Mike		.1970,	1971,	1972
Burns, Drew			.2013,	2015
Burns, Tommy				
Burns, Vinnie				
Bush, Nick				
Bush, Rickey				1974
Buskirk, Blair		.1974,	1975,	1976
Butler, Reggie		.2003,	2004,	2005
Butler, Tee				
Byrd, Ken		.1957.	1958.	1959
Byrd, Melendez	. 1989.	1990	1991.	1992
Byrn, Willie				
,,			,	
	С			
			1060	

C
Cahill, Mike1962, 1963
Caleb, Joel2014, 2015
Callison, Mike1975
Camaioni, Alex1962, 1963
Cameron, Archie1937, 1938
Camp, Cass1979, 1980, 1981
Camp, Don1954
Campbell, Bo1989, 1990, 1991, 1992
Campbell, Bryan 1988, 1989, 1990, 1991
Campbell, David1998
Campbell, Johnny1950
Candelas, John2005
Cannaday, Mike1980, 1981
Cannon, Steve1975, 1976
Canter, Steve
Capps, Larry1974, 1975, 1976
Carmichael, Rashad 2007, 2008, 2009, 2010
Carpenito, Pat1955, 1956, 1957

.2014, 2015




**Bruce Arians** 

Carpenito, Tommy		
Carpenter, Buck		
Carpenter, Keion		
Carroll, Collin	2008, 2009, 201	0, 2011
Carroll, Tripp	200	4, 2005
Carter, Derek	1997, 1998, 199	9, 2000
Carter, Derek Carter, Derek	1981, 1982, 198	3, 1984
Carter, Eddie	196	7. 1968
Cartwright, Matt		
Cartwright, Pete		
Cary, Phil	196	2 1963
Casey, Al		
Casey, Rickie		
Casey, Steve	1978 1979 198	n 1981
Casto, Ron		
Caver, Chris		
Chambers, Coy		
Chamblee, Al	1007 1000 100	7, 1949 0 1000
Chancellor, Kam	1907, 1900, 190	9, 1990
Chapman, Erik Charlton, Ike	1007 100	0, 1907
Charlton, Leroy		
Chasen, Irvin		
Cheeseman, Jahre.		
Chung, Eugene	1988, 1989, 199	0, 1991
Church, Joe	1948, 1949	9, 1950
Churchill, Bob		
Clapp, Mike		
Clark, Al		
Clark, Chuck		
Clark, Daniel		1942
Clark, Gerald		
Clarke, Deon		
Clarke, Jake	1980, 1981, 198	2, 1983
Clayton, Ju-Ju	2009, 201	0, 2011
Clifton, Chris		
Cline, Kalvin		
Clowney, David	2003, 2004, 200	5, 2006
Coale, Danny	2008, 2009, 201	0, 2011
Cobb, Freddie		
Cobb, Lamar	2000, 200	1, 2002
Cockrell, Randy	1986, 1987, 198	8, 1989
Cogan, Dennis		
Colas, Cols	2000, 2001, 200	2, 2003
Cole, Michael		
Coleman, Hank		
Coleman, J.C		
Coleman, Jim		
Coleman, Rainer	198	4. 1985
Coles, D.J		
Coles, Roscoe	1974. 1975. 197	6. 1977
Colley, Robbie	1992 199	3 1994
Collins, J.R	2010 2011 201	2 2013
O, J.1 C	2010, 2011, 201.	2, 2010
	4	

HOKIES

### 2016 FOOTBALL MEDIA GU

## **VARSITY LETTERMEN**



#### Tyronne Drakeford

Collis, Chris			1969
Collum, Pete	1947,	1948,	1949
Colobro, Nick			
Comer, Glen			1977
Conaty, Billy1993,	1994,	1995,	1996
Conlin, Jon			1970
Connor, Bobby	1955,	1956,	1957
Constantinides, George			
Conte, Augie	2013,	2014,	2015
Conway, Travis	2001,	2003,	2004
Cook, Rusty			
Cooke, Donnie			
Cooke, Jack			
Cooper, Chad2001,			
Cooper, Ron			
Cooper, Tom			
Copeland, Otis			
Copenhaver, Jim		1933,	1934
Cosh, Chris			
Cothran, Bo			
Courtney, Chris			
Cowan, Howard			
Cowne, John 1980,	1981,	1982,	1983
Cox, David			
Cox, Joe			1962
Cox, Mark1982,	1983,	1984,	1985
Cox, Mike			
Cox, Rod			
Coyner, Doug			
Crabtree, Bob		1959,	1960
Cramer, Bryson			1977
Cranwell, Billy			
Cranwell, Dickie			
Crawford, James			
Crawford, Michael 2000,	2001,	2002,	2003
Creasey, Skip			
Creekmore, Larry			
Creger, Doug			
Cregger, Pete			
Crigger, Dee			
Crittenden, Ray			
Cruickshank, Bobby			
Cruise, Scott			
Cuba, Chuck			
Culicerto, Phil			1982
Cullen, Nick1987,			
Culpepper, Clarence			
Cupp, Danny			
Cure, Allen			
Cyrus, Chris	1997,	1998,	1999

	D
D'Antuono, Eddie	2013, 2014, 2015
Dabbs, Bobby	1971, 1972
Dahl, Jeff	1979, 1980, 1981
Dale, Carroll	1956, 1957, 1958, 1959
Daley, Bill	1954, 1955, 1956

Dalzell, Tom1954,	1956
Daniels, Greg 1988, 1989, 1990,	1991
Daniels, Mike2001, 2002, 2003,	2004
Daniels, Sam	
Daniels, Vince	
Darnell, W.T	
Davidson, Ron1966, 1967,	
Davie, Jim	
Davis, André1998, 1999, 2000,	
Davis, Anthony 1999, 2000, 2001,	
Davis, Don1990, 1991,	
Davis, Ernie1986, 1987, 1988,	1989
Davis, George	1949
Davis, Jim2000, 2001, 2002,	
Davis, Junior1936,	
Davis, Marcus 2009, 2010, 2011,	
Davis, Paul1979,	
Davis, Robert	
Davis, Ron1973, 1974,	
Davis, Rondal1974, 1975,	
Davis, William1941,	1942
Davison, Bloice1958, 1959,	1961
Dawson, Scott1965, 1966,	1967
Dawyot, Pete1967, 1968,	1969
Dean, Johnny1951, 1952, 1953,	1954
DeChristopher, Blake 2008, 2009, 2010,	2011
Dedo, Damon1965, 1966,	
DeHart, David1975, 1976,	
DelRicco, George 1992, 1993, 1994,	1005
DelViscio, Nick1968, 1969,	
DeMarr, Buddy	1971
DeMasi, Steve1999, 2000,	
DeMuro, Phil1937, 1938,	
Denardo, Bruce	1970
Denardo, Pat1947,	1948
DePoy, James1990, 1991,	1992
DeShazo, Dick1946,	
DeShazo, Maurice1992, 1993,	
Develli, Jared 2004, 2005, 2006,	
Devlin, W.H	
Dew, Nick	
Di Nardo, Derek 2011, 2012, 2013,	
Dick, Kevin1973, 1974,	
Dickerson, Herman1934, 1935,	
Dillard, Brandon2007,	
DiNapoli, Gennaro 1994, 1995, 1996,	
Divers, Don1954, 1955,	1956
Dobbins, John1970, 1971,	
Dodge, Ben1934,	1935
Dodson, Dennis1971, 1972,	
Dodson, George	
Dolphin, Dave1975, 1976,	
Donahue, Mike1999,	2000
Donnelly, Sean1985, 1986,	1007
Dooley, Seth2014,	
Dotson, William1990,	
Doty, Jeff	1991
Dove, Mitch1986,	
Dovel, Scott1978, 1979, 1980,	1981
Doxey, Lloyd1935, 1936,	1937
Dozier. vernon	1994
Dozier, Vernon	
Drager, Chris2008, 2009, 2010,	2011
Drager, Chris2008, 2009, 2010, Drakeford, Tyronne 1990, 1991, 1992,	2011 1993
Drager, Chris	2011 1993 1987
Drager, Chris	2011 1993 1987 1979
Drager, Chris	2011 1993 1987 1979 1996
Drager, Chris	2011 1993 1987 1979 1996 1985
Drager, Chris	2011 1993 1987 1979 1996 1985 2007
Drager, Chris	2011 1993 1987 1979 1996 1985 2007
Drager, Chris	2011 1993 1987 1979 1996 1985 2007 2004 2012
Drager, Chris	2011 1993 1987 1979 1996 1985 2007 2004 2012
Drager, Chris	2011 1993 1987 1979 1996 1985 2007 2004 2012 1949
Drager, Chris	2011 1993 1987 1979 1996 1985 2007 2004 2012 1949

	1938, 1939
Ellison, Shelly	1996, 1997
Ellsworth, Steve 19	83, 1984, 1985, 1986
Engelberger, John 19	96 1997 1998 1999
England, Ray	1055 1056 1057
Engle, Paul	
English, Red	
Evans, Darren	2008, 2010
Evans, George19	79. 1980. 1981. 1982
Everett David	1985 1986 1987
Everett, David20	110 2011 2012 2013
Exam, Antono 20	710, 2011, 2012, 2010
	_
	F
Facyson, Brandon	2013, 2015
Fallen, Larry	
Farmer, Dave	
Farmer, John	
Farr, Jim	
Farris, Caleb	
Faulkner, Mike19	
Felber, Matt	2001
Ferebee, Rashad	
Ferguson, Jarrett 19	198 1999 2000 2001
Ferguson, Lorenzo	1007 1000
Ferrell, William	1992, 1993, 1994
Finnegan, Matt	
Fisher, Bud	1948, 1949, 1950
Fisher, Gene	1965, 1966, 1967
Fittro, Louis	
Fitts, Ray19	182 1083 1084 1085
Fitzgerald, John	1000, 1904, 1900
Fitzgerald, Kelly	
Fitzgerald, Mickey 19	76, 1977, 1978, 1979
FitzHugh, John	1985, 1986, 1987
Fixx, Jimmy	1938
Fleenor, Glen	1953
Flowers, Brandon	2005 2006 2007
Flowers, William	
Foltz, Joe	
	1990
Forbes, Charles	1990 1945
	1990 1945
Forbes, Charles19	1990 1945 979, 1980, 1981, 1982
Forbes, Charles	1990 1945 779, 1980, 1981, 1982 2014, 2015
Ford, Gillett	
Forbes, Charles	
Forbes, Charles	
Forbes, Ćharles	
Forbes, Ćharles	
Forbes, Charles	
Forbes, Ćharles	
Forbes, Ćharles	
Forbes, Charles	
Forbes, Ćharles	
Forbes, Charles	

Ebert, Dave.....1954, 1955, 1956 Eddy, Danny ......1987, 1988, 1989 Edmond, Tyron.........1995, 1996, 1997, 1998 Edmonds, Brian.......1993, 1994, 1995, 1996 Edmonds, Johnnie......1980 Edmunds, Terrell......2015 Edmunds, Trey ......2013, 2014, 2015 Edwards, Billy ......1963, 1964, 1965 Edwards, Danny ...... 1995 Edwards, Ken.....1967, 1968, 1969 Edwards, Lacy ......1962, 1963, 1964 Edwards, Randall......1961 Edwards, Tariq......2010, 2011, 2013 Edwards, Tommy......1993, 1994 Ekanem, Ken .....2013, 2014, 2015 Ellenbogen, Bill......1971, 1972 Ellis, Chris......2004, 2005, 2006, 2007 Ellison, M.L. ......1938, 1939

Fry, Keener	1980
Frye, Brandon	
Frye, Desmond	2012, 2013, 2015
Fuerst, Gary	1977
Fuller, Austin	2009, 2010
Fuller, Corey	2012
Fuller, Kendall	2013, 2014, 2015
Fuller, Kyle2010	, 2011, 2012, 2013
Fuller, Nelson	1941, 1942, 1946
Fuller, Vincent 2001	, 2002, 2003, 2004
Furrer, Will1988	, 1989, 1990, 1991

G	
Gadell, Greg2013,	2014
Gaines, Jerry	
Galante, Johnathan	2015
Gallagher, Jack1941, 1942,	1946
Gallo, Eric2014,	
Galloway, Steve1972, 1973,	
Gambone, John1978, 1979,	
Garber, Barry1972, 1973,	
Garcia, Sal1964, 1965,	
Gardner, Laird	
Garland, Roger1990,	
Gates, Chester	
Gaugler, Jim1936,	
Gayle, James	2013
Gentry, Bo	
George, George2011,	2011
German, Bob1969, 1970,	
Giacolone, Mike 1979, 1980, 1981,	1089
Gibson, Jacob2001, 2002,	
Gibson, Keith 1973, 1974, 1975,	
Gibson, Laurence2012, 2013,	2014
Gibson, Lyndell2019, 2009,	
Gilchrist, Jeremy	
Gildersleeve, Marcus1996, 1997,	
Gillespie, Dave1961, Gilley, Richard1948, 1949,	1902
Glatthorn, Bruce1969, 1970,	
Glennon, Sean 2004, 2006, 2007,	
Glick, Chris	
Goff, Lance	
Good, Rodney1986,	
Goode, Dick	
Goodman, Richard1948,	
Goodwin, John	
Gordon, Corey 2004, 2005, 2006,	
Gordon, Leon 1981, 1982, 1983,	1984
Gore, Brandon 2003, 2004, 2005,	
Gorham, Billy2006,	
Gosney, H.W1938,	
Gouveia-Winslow, Jeron2010, 2011,	
Gowin, Will1987,	
Graham, Richard2007, 2008,	
Graham, Shayne 1996, 1997, 1998,	1999
Granby, John 1987, 1988, 1989,	1991
Grantham, Todd 1985, 1986, 1987,	
Grantz, Shon	
Graves, John 2007, 2008, 2009,	
Graves, Preston1939,	
Gray, Keith	
Gray, Torrian1993, 1994, 1995,	
Grayson, Shawn1990,	
Green, Dave1961, 1962,	1963
Green, Eric2000, 2001, 2003,	2004
Green, Jerry1967, 1968,	1969
Green, Larry1993, 1994, 1995,	
Green, Newt1961, 1962,	1963
Greene, Der'Woun2013, 2014,	2015
Greenwood, Todd 1982, 1983, 1984,	1985
Gregory, Bob	
Gregory, Tony 2010, 2011, 2012,	2013
Gresh, Trey2011, 2012,	2013
Griffin, James2003,	
Griffith, Bob1965, 1966,	
Grimm, Chad	
Grimm, Cody2006, 2007, 2008,	2009
Grinus, Bill	

Eadie, Josh....

Eberly, Josh.....

Eakin, Lowell .......1980 Easlick, Doug.....2001, 2002, 2003

Eastman, Frank......1957, 1959

Grizzard, Harold	1951, 1952, 1953
Groom, Tommy	1964, 1965, 1966
Grove, Jake	2000, 2002, 2003
Grube, Chad	
Gwaltney, Dwayne	1984, 1985, 1986

Haakhirth David	1989, 1990
	1993, 1994, 1995, 1996
	1994
Hairston, Kerwin	1996, 1997
Hale, Steve	1985, 1986, 1987, 1988
	1932
	2001, 2002, 2003
	1968, 1969, 1970 1954, 1955, 1956
	1994, 1998, 1999
	1979
Hall, Tom	1986, 1987, 1988
	2004, 2005, 2006, 2007
	1972, 1973
Hamilton, J.L	1945
	2002, 2003, 2004, 2003
Hamlin, Jared	1992, 1993, 1994
	1996, 1997, 1998
	1963, 1964, 1965
	2014, 2015
	1949, 1950
Hardee, Billy (III)	2000, 2001, 2002 1973, 1974, 1975
Haran lim	1973, 1974, 1975
	1949, 1950
	1989, 1990, 1991
	2012
Harman, Rick	1974, 1975
Harper, Justin	2004, 2005, 2006, 2007
Harris, Alan	1982, 1984, 1985
	1958, 1960
Harris, VICTOR	2005, 2006, 2007, 2008 1960
Harrison, Angelo	1995, 1996, 1997, 1998
Hartman, Tom	1982, 1983, 1984
Hartzog, Jeff	2000
	1966, 1967, 1968
Hash, Ryan	2004, 2005, 2006
Hawkes, Michael	1996, 1997, 1998, 1999 1996, 1997, 1999, 2000
Hawkins Ron	1996, 1997, 1999, 2000
	1969, 1971
Hawkins, Tommy	1962, 1963
	1984, 1985
	1965, 1966, 1967
	2015
	1982, 1983, 1984, 1985
Heath. George	1973. 1974. 1975. 1976
Hebron, Vaughn	1989, 1990, 1991, 1992
Hedrick, Jim	1954, 1956
	1945, 1948
	1972, 1973
Henderson Rert	1975, 1976, 1977 1967, 1968, 1969
	1986, 1987, 1988
Henderson, John	1938, 1939, 1940, 1941
Henley, Stacy	1991, 1992, 1993, 1994
Henry, Kent	1971, 1972, 1973
	1935, 1936, 1937
Henry, Pat	1958, 1959
Herdman Danwin	1950, 1952, 1953 1987, 1988, 1990, 1990
	1967, 1966, 1990, 1990
	1973
Hess, Bob	1945, 1946, 1947
	1964
	1962, 1963
	1999
	1950
	2008, 2009, 2010, 2011
	1976, 1977, 1978, 1979
	1981, 1982
Hill, Robert	1980

Hill, Scott 1986, 1			
Hilman, J.B			
Hines, Charlie1	959,	1960,	1961
Hite, Billy1979, 1			
Hite, Gene			
Hite, Griffin			2014
Hobbs, Fran			1950
Hodges, Bucky			
Hodges, G.D			
Hodges, Mike1			
Hodgson, Andy			1950
Hoepner, Fuller			
Hoestine, G.W			
Hoffmann, Joe			
Holbrook, Gerald			
Holbrook, Wynston			
Holland, Brandon			
Holland, Jeff1			
Holloway, Stephan1 Holmes, Jermaine1	989,	1990,	1005
Holmes, Michael			
Holsclaw, Billy1 Holsclaw, Duncan1	950,	1957,	1000
Holsclaw, Duncan1 Holsinger, Ron1	060	1070	1071
Holt, Chris1	000,	1001	1000
Holt, Cory2005, 2	200,	2007	2008
Holway, Dickie1			
Hopkins, Antoine 2009, 2	0010	2011	2010
Hopkins, Archie1			
Hopkins, Derrick 2010, 2			
Hopkins, Oren 1946, 1			
Hopper, James			
Horoszko, Pete1			
Hosley, Jayron2			
Hosp, Bob			
Houff, Tony1			
House, Bill1			
Houseright, Bill1973, 1974,	1975,	1976,	1977
Houseright, Bill (Jr.)			1995
Houseright, Jake 1998, 1	999,	2000,	2001
Houseright, Jonas2	2006,	2007,	2008
Howard, Harry			
Howell, Terrence 1982, 1	983,	1984,	1985
Hromyak, Andy			
Hudson, Rankin1			
Hudson, Robby			
Huelskamp, Sean			
Huff, Dick			
Huffman, Richard1	932,	1933,	1934
Hughes, A.J 2012, 2	2013,	2014,	2015
Hughes, Mike		1977,	1978
Hughes, Tom1	951,	1952,	1953
Humes, Cedric 2002, 2			
Hummel, Scott			
Humphries, Wayne			
Hunsucker, Jeff			
Hunt, Steven 1996, 1			
Hunter, Ben			
Hunter, Eddie 1983, 1			
Hurd, Caleb1996, 1			
Hurd, Scott		1975,	1976
Hvozdovic, Mike1			
Hyman, Josh2004, 2	2005,	2006,	2007
llarda Lana			1000

1	
llardo, Leno	1982
Immel, Hank	1968
Imoh, Mike2003, 20	04, 2005
Inge, Jerry1973, 19	74, 1975
Ingles, Bud19	35, 1936
Irby, Korey 1994, 1995, 19	96, 1997
Ittner, Jack1946, 1947, 194	48, 1949
Ivanac, John19	69, 1970

J	
Jackson, Pete	1980, 1981
Jackson, Robby1983,	1984, 1985
Jackson, T.J	2000, 2001
Jackson, Waverly 1993, 1994,	1995, 1996
Jacobsen, Steve1977,	1980, 1981
Jamerson, Bill	1954, 1955
Jamerson, Phil	1980

James, Bill			
Jamison, Randy	1982,	1985,	1986
Jarrett, Kyshoen 2011,	2012,	2013,	2014
Jefferson, Kenny		2008,	2009
Jeffries, Jon	.1987,	1988,	1991
Jennings, Bryan 1993,	1994,	1995,	1996
Joe, Tony			1996
Johns, Eddie	1969,	1970,	1971
Johnson, Emmett 1998,	1999,	2000,	2001
Johnson, Erick	1964,	1965,	1966
Johnson, Jake		2008,	2009
Johnson, James		1977,	1978
Johnson, Loren 1995,	1996,	1997,	1998
Johnson, Mark 1981,	1983,	1984,	1985
Johnson, Mike 1980,	1981,	1982,	1983
Johnson, Richard 2001,			
Johnson, Robert			
Johnson, Stacy		1985,	1986
Johnson, Steve 1984,	1985,	1986,	1987
Johnson, Stud			
Johnson, Ted			
Johnson, Vincent 1981,			
Jones, Brad			
Jones, Calvert			
Jones, Dave			
Jones, Earnie1984,			
Jones, Greg			
Jones, Grover			
Jones, Jerry			
Jones, Jock			
Jones, Joe 1980,	1982,	1983,	1984
Jones, Kevin	2001,	2002,	2003
Jones, Lynn	1962,	1963,	1964
Jones, Scott1990,			
Jones, Victor1984,			
Joseph, Bernard			
Journell, Cody			
Joyce, Eddie			
Judy, Ben	1940,	1941,	1942
	_	_	
K			

K
1998, 1999, 200
199
1970, 1971, 197
195
194
1976, 1977, 197
1984, 1985, 1986, 198
195
1981, 1982, 198
201
2000, 2001, 200
1963, 196
1997, 1998, 1999, 200
1977, 197
1989, 1990, 1991, 199
193
1952, 1953, 195
1939, 1940, 194
1948, 1949, 195
197
200
1981, 1983, 198
200
1996, 1997, 1998, 199
198
198
1967, 1968, 196
1975, 197
198
1991, 199
1937, 193
1978, 1979, 198
2002, 2003, 2004, 200
1951, 1952, 195
2006, 200
1985, 1986, 1987, 198
2004, 200
1947, 194
1990, 1991, 1992, 199
2012, 2013, 2014, 201
1976, 1977, 197



VIRGINIA TECH HOKIES ///

Kevin Jones

Koel, Treg	1992, 1993
Kosco, Joe	1950
Kovac, Mike	1978, 1979, 1980
Kraynak, Ed	1950
Krebs, Chris	. 1998, 1999, 2000, 2001
Kreiter, Vic	1962, 1963, 1964
Kristensen, Eric	2013
Kritsky, Thor	1980, 1981, 1982
Kroehling, J.H	1946, 1947
Kuhn, Richard	1949, 1950
Kujawa, Anthony	1941
Kushner, Larry	1968, 1969, 1970
Kwiatkowski, Frank	1950, 1951, 1952

	4			
	-			4050
Lagana, Lou				
Lallis, Jason				
Lambert, Ken				
Lambo, Anthony	1997,	1998,	1999,	2000
Lamie, David				
Landrum, Ken				
Lanier, Andrew				
Larsen, Atle			,	
LaRue, Don				
Lassiter, Greg				
Lathan, Kevin				
Latimer, Wayne				
Latina, John				
Laury, Dennis				
Law, Rick				
Lawler, Tim				
Lawlor, Bob				1972
Lawrence, Cyrus	1979,	1980,	1981,	1982
Lawrence, Paul				1973
Lawson, Bob		.1939,	1940,	1941
Lawson, Chip				1973
Lawson, Frank				1942
Lawson, Leland				1957
Layne, Aaron				1996
Leal, Mark		.2011,	2012,	2013
Ledbetter, Joe				
Lee, Ashley		.1980,	1983,	1984
Leeson, Billy				
Leeson, Nick		.2003,	2005,	2006
Lehr, Matt				
Leland, Harry				1963
Lemmert, Bruce			1972,	1973
Leonard, Carl				
Lewis, Ed				
Lewis, Jonathan				
Lewis, Kenny (Jr.)				
Lewis, Kenny (Sr.)				
Lewis, Kevin				
Lewis, Lawrence				
Lindon, Ronnie				
Lindsey, K.T.				
Linson, Billy				
Little, Allen				
Lloyd, Stevie Ray				
, Olovio ray				



# **VARSITY LETTERMEN**



### George Preas

Locke, Jim	1954, 1955
Longerbeam, Dickie	1965, 1967, 1968
LoPresti, Mike	
Loria, Frank	1965, 1966, 1967
Lowe, Zac	
Lowery, Curt1973,	1974, 1975, 1976
Lucas, Sean	1986, 1988, 1989
Luckett, Zach	2007, 2009, 2010
Luczak, Ki	1949, 1950, 1951
Ludd, Danny	1973
Ludlow, John 1979,	1980, 1981, 1982
Ludwig, Mitchell	2013, 2014
Lugar, Jimmy	1956, 1957
Luongo, Len	1967, 1968
Luraschi, Ron 1977, 1978	, 1979, 1980, 1981
Luttrell, Bob1951,	1952, 1953, 1954
Lydon, Carson	2015

M
Maccaroni, Warren1960, 1961
Maddy, Luther 2011, 2012, 2013, 2015
Maguigan, Steve1970, 1971, 1972
Majcher, Stanley1945
Maksanty, Dick1971
Malleck, Ryan2011, 2012, 2014, 2015
Malone, Chris 1992, 1993, 1994, 1995
Malone, Michael2003, 2004
Mangum, Bob1957
Mangus, Chris2013
Mann, Tim 1984
Manning, Brandon 2001, 2002, 2003, 2004
Manning, Donaldven2012
Marchant, Joe1998, 2000
Markogiannakis, Alex2002
Marshall, Corey 2011, 2012, 2014, 2015
Marshman, Nick 2005, 2006, 2007, 2008
Marsingill, Luke1974
Martin, Bobby1986, 1987, 1988, 1989
Martin, Cam2006, 2007, 2008, 2009
Martin, Charlie1972, 1973, 1974
Martin, Eric2010, 2011, 2012
Martin, Jimmy2002, 2003, 2004, 2005
Martin, Kevin1992, 1993, 1994
Martin, Orion
Marvel, David
Marvin, Tommy
Maskas, John1941, 1942, 1946
Massie, Ray1960, 1961
Mast, Howard
Matheny, Chris
Matijevich, Rich1969, 1970, 1971
Maxwell, John
Mays, Eugene
Mazzetta, Jared 2001, 2002, 2003, 2004
McCadam, Kevin2000, 2001 McCall, Brian1986, 1987, 1988, 1989
McCann, Randy1971, 1972, 1973

McCarter.	, Keith	. 1973,	1974,	1975,	1976
McClaugh	nerty, C.A.			.1941,	1942
McClung,	Marcus	. 1990,	1991,	1992,	1993
McClure,	Roger		.1940,	1941,	1942
McCoy, B	Bob				1956
	ynn				
	Cordell				
	Zack				
	, Bruce				
	d, Carl				
McDouga	ld, Doug	. 1976,	1977,	1978,	1979
McGinnio	, Ray , Bill				1060
	n, Dave				
	Danny				
	y, Dylan				
McGuiga	n, Ron		.1964.	1965.	1966
McIntire, .	J.A			.1932,	1933
McKee, To	ony	. 1979,	1980,	1981,	1982
McKenzie	, Shai				2014
McKinnor	n, Dahman			.2013,	2014
McLaughl	lin, Jonatha	ın	.2013,	2014,	2015
	, Damien				
McMillian,	Travon				2015
McMillin,	Bart				2007
	ıtt				
Maakaa I	odd		.1989,	1990,	1991
Mobr Ton	Kevin n	1001	1009,	1970,	1005
Manaulaa	, Gus	. 1901,	1040	1046	1045
Moriwoth	er, Otey (Jr		1042,	1040,	1047
	re, Claude				
Methfess	el, Bucky	1977	1978	1979	1980
Meyer Ch	narley	,	2013	2014	2015
Meyer, Da	ave		.1998.	1999.	2000
Mickel, M	arcus	. 1988,	1989,	1990,	1991
Midget, A	nthony	. 1996,	1997,	1998,	1999
Mihalas, N	nthony Nick		.1956,	1957,	1958
Mihota, Vi	inny				2015
	Гіт				
	m				
Miles, Sha	aine	. 1993,	1994,	1995,	1996
Miley, Ric	k	. 1979,	1980,	1981,	1982
Miller, Al				.1937,	1938
Miller, And	drew	. 2010,	2011,	2012,	2013
Miller, And	dy	. 1991,	1992,	1993,	1994
Miller, Bai	rry	. 1974,	1975,	1976,	1977
Miller, Jan	nes	. 2001,	2002,	2003,	1067
	t				
	John				
	land				
	Steve				
	Gary				
	Jon				
	hard				
	Derrius				
	ery, Isaac				
Montgom	ery, Will		.2003,	2004,	2005
Moody, Jo	hn	. 1952,	1953,	1956,	1957
Moon, Ru	ss			.1956,	1957
	ayne				
	Dan				
	orey				
	Charlie				
	Davon				
	osh				
	「im				
	Horacio				
	latt				
	Tony				
	drew				
	nieon				
	renden				
	aka, Andrev				
	ith				
	Greg				
	ubba				

Murphy, Jason Murphy, John Murray, R.P Mutter, Wayne Myer, Justin Myers, Billy	
myoro, Grog	
	N
Nash, Joe	1992
	1974, 1975
	1976, 1977
Neel, Eddie	1985, 1986, 1987
Neel, Roger	1948, 1949, 1950
	1932, 1933
Nelson, Anthony	2001
Nelson, Clarence	1982, 1983, 1984
Nelson, Jomo	1995, 1996
Noloon Poul	1083 1084 1085 1086

Neve, Nyle 1982
Newsome, Deon
Newsome, Myron 1995, 1996
Nicolas, Dadi2012, 2013, 2014, 2015
Nihipali, Daniel1999
Nijman, Yosuah2015
Noel, Grant2001, 2002
Norment, James1942
Nosal, Greg2009, 2010, 2011
Novell, Charles1977, 1978
Nutter, Buzz1950, 1951, 1952
Nuttycombe, Chuck1975, 1976
0
O'Brien, Tommy1958
O'Neale, M.L
Oakes, Don1958, 1959, 1960
Ochs, Norman1933, 1934
Odom, Quillie2008
Oglesby, Josh2008, 2009, 2010, 2011
Oliver, Frank

Ogiesby, Josn 2008, 2009, 2010, 2011
Oliver, Frank 1938
Olson, Hilmer1956
Onderko, Joe1951
Onhaizer, Jerry 1977
Ore, Branden2005, 2006, 2007
Orr, Ross1945, 1946, 1947, 1948
Osborne, Danny1993, 1994
Osterloh, Parker 2015
Otey, Eddie1980, 1981
Ottaway, Jim1934
Owens, Bobby1964, 1965
Owens, Luke 1999, 2000, 2001, 2002
Oxendine, Ken 1994, 1995, 1996, 1997
P
Pace, Brandon 2003, 2004, 2005, 2006
Pack, Anthony 1988, 1989, 1990, 1991

P
Pace, Brandon 2003, 2004, 2005, 2006
Pack, Anthony 1988, 1989, 1990, 1991
Page, Darrell1962, 1963, 1964
Page, Taron 1988
Paige, Tony1980, 1981, 1982, 1983
Paine, Jim1959, 1960
Painter, Vinston2011, 2012
Palmer, Benny1932
Pannell, Jerome 1977, 1978, 1979, 1980
Parham, Terrell1999, 2001, 2002
Parker, Carlis
Parker, D.J2004, 2005, 2006, 2007
Parker, Marcus 1994, 1995, 1996, 1997
Parker, Nate1978, 1979
Parker, Prince
Parker, Robert2004, 2005
Parks, Tom1968, 1969
Pasi, Steve1973
Patten, Jake 2006
Patterson, Danny1973
Patterson, James1982, 1983
Patterson, Stuart1974, 1975, 1976
Pavlik, Skip1988, 1989
Payne, Greg1974, 1976
Peak, Bob1961, 1962

Pearce, Horace (Jr.).		.1942,	1946,	1947
Peaslee, Robert	2000,	2001,	2002,	2003
Peduzzi, Chris		.1992,	1993,	1994
Peery, Larry			1987,	1988
Pegues, Lamont			1997,	1998
Pendleton, Rusty	1989,	1990,	1991,	1992
Penn, Jesse				
Peoples, Steven				
Perdue, Chuck	1972.	1973.	1974.	1975
Perez, Devin				
Perez-Means, Duan				
Perry, Buddy				
Perry, Joe				
Petrovich, Jim				
Petty, Doug				
Petty, Tom	1051	1050	1053	105/
Philbrick, Steve	. 1951,	1072	1074	1075
Phillips, Cam				
Phillips, Joey Phillips, Padro	1070	.2010,	2011,	1000
Phillips, Padro	. 1979,	1980,	1981,	1982
Philpot, Larry				
Pickle, Dustin				
Pierce, Frank				
Pigninelli, Jim				
Piland, O.G				
Piland, Rick				
Pile, Willie				
Piniella, Derek			.1998,	1999
Pitts, Dave				
Plank, Stuart				
Poindexter, Mark				
Polascik, John				1983
Polito, Jim		.1970,	1971,	1972
Popp, Rick				1973
Porch, Dorian	2006,	2007,	2008,	2009
Porterfield, Bill			1932,	1933
Powell, Carlton	2004,	2005,	2006.	2007
Powers, Sonny				1938
Prater, Jack				
Preas. George	1951.	1952.	1953.	1954
Preston, Jerome	1989.	1990.	1991.	1992
Preston, P.J	,	1990	1991	1992
Price, Cory				
Price, J.C	1992	1993	1994	1995
Price, Warren				
Prince, Courtney				
Prioleau, Pierson				
Provitt, Deon				
Pruett, Art		1050	1060	1061
Pryor, John				
Pugh, Alger	4000	.1957,	1908,	1909
Pugh, David	. 1998,	1999,	2000,	2001
Purdham, Rob		.1979,	1980,	1981
Pyne, Jim	,	1991,	1992,	1993

	u		
Quinn, Jimmy	/1969,	1970,	1971

	R	
Raible, John	1964, 1965,	1966
Rand, Erving		1947
Randall, Bryan	2001, 2002, 2003,	2004
Randall, Jim	1952, 1953,	1957
Ransome, Frank		1946
Rapone, Nick	1974, 1977,	1978
Ratcliffe, Barney		1972
Ratliff, Jay	1945, 1948, 1949,	1950
Razzano, Rick	1974, 1975, 1976,	1977
Reaves, Brian	1990, 1991,	1992
Reavis, C.J		2014
Reba, Jim		1966
Redding, Josh	1997, 1998, 1999,	2000
Reed, Channing	2000,	2001
	1971,	
	1989, 1990,	
Reid Mike		2007











Reidy, Matt	2007, 2	2008,	2009	Sedwick, Rod1971, 1972,	1973
Remley, Brian				Segaar, Chris	
Render, Sergio				Selmon, Tim	
Renner, Bill				Semones, Brandon1993, 1994, 1995,	
Reynolds, L.S				Semones, Dennis	
Reynolds, Mook				Shaffer, Sam1957, 1958,	
Reynolds, Tom				Sharpe, J.	
Rhodes, Leon				Shaw, Mike1980, 1981, 1982,	
Rice, Scott				Shawhan, D.G.	
Richards, Jimmy				Sheehan, Jerry1976, 1977,	
Richards, Tom				Sheehy, John1964,	
Richardson, Myron				Shegog, Anthony2014,	
Rider, Scott				Shields, Jon	
Riley, Donovan				Shipley, John1964,	
Ringer, Dick				Shirley, Tom1972,	
Ripley, Paul				Shockey, Carol1935, 1936,	
Ritz, John				Shockley, Greg	
Rivers, Barquell	2008, 2	2009,	2011	Short, Keith1997, 1998,	
Rivers, John				Shorter, Chuck	
Roane, Morgan				Shreve, Chris2002,	
Roberts, Dyrell				Shuman, Mark	
Roberts, George				Shuman, Ryan2006, 2007,	
Roberts, Jeff				Simcsak, Jack1968, 1969,	
Roberts, Steve				Simmons, Roger1953, 1954,	
Robertson, Kory				Simpson, Donnie1980,	
Robinette, Roy				Singleton, Rick1985,	
Robinson, James				Singleton, Ron1985,	
Robinson, Vegas				Sink, Donald	
Robison, Arthur				Sizemore, Aster1960, 1961,	
Robison, Carl				Skinner, Bill	
Rodgers, Burt Mac				Slaughter, Bobby1967, 1968,	
Rogers, Mickey				Slowikowski, Bob 1998, 1999, 2000,	
Rogers, Phil				Slye, Joey2014,	
Rogers, Sam				Smigelsky, Dave1978, 1979,	
Romagnoli, Mike				Smiling, E.L.	
Romero, Tony				Smith, Alonzo	
Rosenbaum, Dick				Smith, Alston2013,	
Roth, Matt				Smith, Andre 2007, 2008, 2009,	
Rouse, Aaron				Smith, Bobby1941, 1946,	
Roy, Mike				Smith, Bruce 1981, 1982, 1983,	
Royal, Eddie				Smith, Derek1996, 1997,	
Rucker, John				Smith, Eric	
Rudzinski, Don				Smith, G.L.	
Ruff, Bob				Smith, Gary1975, 1976, 1977,	
Ruffing, Sean				Smith, Gary1978, 1979, 1980,	
Runyan, Bruce				Smith, George1932, 1933,	
Russell, Damien Russell, J.D				Smith, Henry	
Russo, Vince	1060 1	1070	1071	Smith, J.F.	
rtusso, villoe	1909, 1	1370,	1371	Smith, J.O	
	6			Smith, Jamel 1996, 1997, 1998,	
	3			Smith, Jim1980, 1981,	
Samuel, Reggie				Smith, Jimmy	
Sanchez, Eros				Smith, Lamar 1987, 1988, 1989,	
Sanders, Steve				Smith, Larry1969, 1970,	
Sandidge, Tim				Smith, Lenny1968, 1969,	
Sansone, Joe				Smith, Mike	
Satterwhite, Jim				Smith, Okesa1993,	
Saunders, Brian				Smith, Pete	
Saunders, Mike				Smith, Ryan1997,	
Savage, Ellis				Smith, Terry	
Scaggs, Steve				Smith, Tory	
Scales, Martin				Smoot, Terry1967, 1968,	
Scales, Ricky				Snead, Dickie1957, 1958,	
Scales, Shawn				Snell, Donald Wayne1984, 1985,	
Scharnus, Jerry				Snell, Eddie	
Scharnus, Mike				Snell, Sidney1977, 1978, 1979,	
Schmidt, Ben				Sodaro, George1934, 1935,	
Schmidt, Larry				Soncini, Dale	
Schmitt, Nic				Sorensen, Nick 1997, 1998, 1999,	
Schnecker, Tim				Spain, Dennis	
Schneider, John				Speck, Charlie1959, 1960,	
Schnurr, Rodney				Spence, Josh	
Schoenadel, Chuc				Spinner, Baron	
Schrews, Bill				Sprenkle, John1970, 1971,	
Schwabe, Gil				Sprouse, Donnie1971,	
Schweickert, Bob.				Spruill, Hank	
Scott, Dennis				Squires, Warren	
Scott, John				St. Germain, Joe2012,	
Scott, Mark				Stafford, Tommy1964, 1965,	1966
Scott, Steve				Staley, E.G.	
Scruggs, Bobby				Stanford, Joshua2013,	2014
Seal, Bobby				Stanton, Rob	
			1000	Caral, MCIII.	1050
Seaman, Al			1932	Stark, William	1900

1970

Sebeck, Ron..

Steadley, Chris..

Steadman, MarkStephens, Chuck		,	
Stevens, Pete			1951
Stevens, Tewon		1992,	1994
Stewart. Ramon		1983.	1984
Stewart, Terry		1971.	1972
Still, Bryan1992, 1	993,	1994,	1995
Stinnette, Wayne			
Stith, Shyrone			
Stokes, Don 1986, 1			
Stollings, Mike			
Stonesifer, Wayne			
Stortz, Bobby			1950
Strager, Duke1	968,	1969,	1970
Streiff, F.A.			1939
Striffler, Pete			1973
Strock, Dave1	970,	1971,	1972
Strock, Don1	970,	1971,	1972
Strock, Terry1			
Stroman, Greg		2014,	2015
Stuart, Lewis 1977, 1	978,	1979,	1980
Stuewe, Michael1	995,	1996,	1997
Stultz, C.W			1949
Stump, Bob			1933
Stup, Steve			1984
Sturdivant, Michael		1990,	1991
Sturdivant, Purnell 2005, 2	2006,	2007,	2008
Suggs, Lee1	999,	2000,	2002
Sullivan, Sean			1997
Summers, Phillip 1997, 1	998,	1999,	2000
Sustek, Mike			
Swarm, Billy		1991,	1992
Swarm, Joe		1992,	1993
Swink, Hunter		1952,	1953
Swords, Tommy			1968
Sykes, Jacob		2008,	2010

	т			
T. U A.U.	4000	1000	1001	1005
Talbott, Allen				
Taliaferro, Curtis				
Tan, Edmund				1996
Tapp, Darryl	. 2002,	2003,	2004,	2005
Taricani, Tom			.1984,	1985
Tate, Ben				1941
Tate, Bill				
Tate, Steve				
Taylor, Alfred				1942
Taylor, Ben	. 1998,	1999,	2000,	2001
Taylor, Bob				
Taylor, Bruce				
Taylor, Colton				2015
Taylor, Demetrius		.2007,	2008,	2009
Taylor, Dirk				
Taylor, Frank				
Taylor, G.E.				
Taylor, Tyrod				
Teller, Wyatt				
Tennessee, Andre.				
Tennis, Ed				
Testerman, Don				
Thacker, Don				
Thacker, Doug		.1973,	1974,	1975
Thibodeau, Anthon	y			2000
Thomas, Allan		.1982,	1984,	1985
Thomas, Bob				
Thomas, Dave				
Thomas, Dave		.1946,	1947,	1948
Thomas, Dwayne	. 1992,	1993,	1994,	1995
Thomas, Herb				
Thomas, Jeremiah.				
Thomas, John I				
Thomas, John M				
Thomas, Kent	. 1982,	1983,	1984,	1985
Thomas, Logan	. 2010,	2011,	2012,	2013
Thomas, Mickey				
Thomas, Mike				
Thompson, Cordarrow	2006	, 2007	, 2008,	2009
Thompson, Jeff				2001
Throckmorton, Gra				
Tiberio, Perry				
Tilling, Billy				
Tilson, Sumner				
Toal, Greg				
Todd, Andy				1940



VIRGINIA TECH HOKIES ///

### Darryl Tapp

Tolley, Rick	1960
Tomblin, Leon	1959, 1960, 1961
Tommelleo, Andy	1979
Trask, Steve	1976, 1977
Traynham, Pete	1940
Treadwell, Randy	1968
Trice, Tom	1972
Trimble, Josh	2012, 2013, 2014
Trimble, W.H	
Trott, Jordan	2002, 2003, 2005
Tucker, Dwight	2010, 2011
Tucker, Joe	1967, 1968, 1969
Tuggle, John	
Turner, Joe	
Turner, Tom	1973, 1974
Tuttle, Matt	2009
Tweedy, Alonzo 20	09, 2010, 2011, 2012
Tyler, Jack20	10, 2011, 2012, 2013

U	
Udinski, Mark 1979, 1980, 1981, 198	2
Uglow, Dave1986	0
Unger, Phil1954, 195	5
Unterzuber, R.T194	0
Urquhart, Cornell1982, 1983, 1984	4
Utin, Jon1965, 1966, 196	7
Utz, Kit1971, 1975	2
Utz, Sonny1962, 1963, 1964	4

V
Valentine, Craig1971, 1972
Vali, Viktor1988, 1989
Van Schoick, Craig1977, 1978, 1979, 1980
Vandyke, Ronny2012, 2014, 2015
Varney, Rodney1986, 1987
Vaughan, Rob 1987, 1988, 1989, 1990
Vaughn, Chad 1995
Vaught, Don1958, 1959, 1960
Vecellio, Leo1935, 1936, 1937
Verniel, Marc1989, 1990, 1991, 1992
Vey, Randy1973, 1974
Via, Michael2009, 2011, 2012
Vick, Dwight1996, 1997, 1998
Vick, Marcus2003, 2005
Vick, Michael1999, 2000
Vincent, A.F
Virgil, Stephan 2006, 2007, 2008, 2009
Vishneski, Bernie1958, 1959, 1960
Vorhies, Bob1977

VV	
Wachter, Bob1949, 1	950
Wade, Cary 2002, 2004, 2005, 2	2006
Wade, Don 1981, 1982, 1983, 1	984
Wade, Tim1994, 1995, 1	996
Waldron, Matt2	2009
Waldron, Roe 1977, 1978, 1979, 1	980
Walker, Leonard 1975, 1976, 1977, 1	978
Walker, Ricky2	2014
Walker, Tommy1962, 1	963

## 2016 FOOTBALL MEDIA GUIDE





#### Mike Widger

Wallace, Bill1973, 1974
Waller, Quinton1995
Walton, D.J2002
Walton, Harry1946, 1947, 1948
Wang, David2011, 2012, 2013, 2014
Wang, Ed2006, 2007, 2008, 2009
Ward, Ross2014
Ward, Wayne1998, 1999, 2000, 2001
Wardach, Jeff2010
Warley, Carter2000, 2001, 2002, 2003
Warner, P.A
Warren, Beau2007, 2008, 2009, 2010
Warren, Blake 2002, 2003, 2004, 2005
Warren, Brett 2004, 2005, 2007, 2008
Warriner, George1938, 1939, 1940
Washington, T.J1994, 1995, 1996
Washington, Todd1995, 1996, 1997
Watkins, Johnny1958, 1960
Watkins, Paul
Watson, Bob1981, 1982, 1983
Watson, Chuck1985, 1986, 1987
Watts, Glenn1987, 1988, 1990
Wauters, Scott1982
Weatherford, Carlton2006, 2007
Webb, Bobby1946, 1948, 1949
Webb, Mark1983, 1984, 1985, 1986 Webb, Tom1976, 1977, 1978, 1979
Webster, Frank1976, 1977, 1976, 1979
Weihe, Buddy1961, 1962, 1963
Weiss, Tyler2011
Welch, Brian1998, 2000, 2001
Wellman, B.J
Weisn, Don1951, 1952, 1953
Welsh, Matt
Wheatley, Todd
Wheel, Danny1995, 1996, 1997
Wheeler, E.H1940, 1941
Wheeler, Sam2006, 2007, 2009
Whipple, Cody
Whitaker, Ike
Whitaker, Ronyell 1999, 2000, 2001, 2002
White, Chad1950, 1951, 1952
White, Cornelius 1993, 1994, 1995, 1996
White, Lawrence1984, 1985, 1986
White, Ranall1992, 1993, 1994
White, Richard1977
Whiteman, Donald1949
Whitesell, Jay1957, 1958
Whitley, Eddie2008, 2009, 2010, 2011
Whitley, Ken1963, 1964, 1966
Whitten, Jimmy 1987, 1988, 1989, 1990
Whittier, Allen1958, 1959, 1960
Widger, Mike1967, 1968, 1969 Wilds, Garnell2000, 2001, 2002, 2003
Wilds, Garnell2000, 2001, 2002, 2003
Wilev. Al
Wiley, Carter 1984, 1985, 1986, 1987

Wilford, Ernest 2000, 2001, 2002, 2003
Wilkins, Willie 1993
Wilkinson, Dan2000, 2001
Willenbrock, Jack2013, 2015
Williams, Brian1989, 1991
Williams, Chase 2011, 2012, 2013, 2014
Williams, Jack1951, 1952, 1953
Williams, Jimmy 2002, 2003, 2004, 2005
Williams, Jimmy E2002
Williams, Lorenzo
Williams, Marshawn2014
Williams, Maurice 1983, 1984, 1985, 1986
Williams, Michael1993, 1994
Williams, Nathaniel1996, 1997, 1998, 1999
Williams, Nigel2013, 2014, 2015
Williams, Orlando
Williams, Rafael1992, 1995
Williams, Rich1987, 1988
Williams, Ryan2009, 2010
Williams, Ryan J 1991, 1992, 1993, 1994
Willis, Keith2000, 2001, 2002, 2003
Willson, Louis
Wilson, David2009, 2010, 2011
**113011, David2003, 2010, 2011

Wilson, Elmer	.1941,	1942,	1946
Wilson, Jason	.1988,	1989,	1990
Wilson, Joe			2001
Wilson, Tyrel2010,	2011,	2012,	2013
Wiltshire, Jack		1991,	1992
Wimmer, David 1989,	1990,	1991,	1992
Wincek, Matt1998,	1999,	2000,	2001
Windmuller, Denny		1977,	1978
Winfree, Joe			1973
Wingo, Sterling 1947,	1948,	1949,	1950
Wirt, Steve1977,	1978,	1979,	1980
Witten, Shawn 1999,	2000,	2001,	2002
Wolfe, Benny			
Wolfe, Ernie			
Wolfenden, Bobby	.1954,	1955,	1956
Wood, N.S			
Woody, Sands			
Woolwine, Jimmy			
Wooten, Rodd			
Worilds, Jason			
Worthington, George			
Wrenn, Pete			
Wright, Howie	.1952,	1953,	1954

Wright, Jerome	. 2013
Wright, Trevor1983,	1984
Wynn, Browning 1998, 1999, 2000,	2001

Υ	
Yarborough, Frank	1949
Yarborough, William 1992, 19	993, 1994, 1995
Yeager, George19	981, 1982, 1983
Young, Cam	1988, 1989
Young, Lawrence19	978, 1979, 1980
Young, Trent	2015
Younger, Kenny20	007, 2009, 2010

Z	
Zban, Tom	1991
Zekert, Gerry	1945, 1946, 1947
Zender, Paul	1946
Zeno, Mike	1958, 1959, 1960
Zollicoffer, Ron	1977, 1978
Zouzalik, Mike	1977, 1978, 1979
Zwinak, B.J1980	, 1981, 1982, 1983
Zydiak, Bill	1939, 1940, 1941



**ALL-TIME** FIRST-ROUND **PICKS** 

Year	Player	Team	Overall
1960	WR Carroll Dale	Oakland (AFL)	
1984	LB Mike Johnson	Cleveland (Supplemental)	
1985	DE Bruce Smith	Buffalo	1
1992	T Eugene Chung	New England	13
1997	QB Jim Druckenmiller	San Francisco	26
2001	QB Michael Vick	Atlanta	1
2004	CB DeAngelo Hall	Atlanta	8
2004	RB Kevin Jones	Detroit	30
2008	T Duane Brown	Houston	26
2012	RB David Wilson	N.Y. Giants	32
2014	CB Kyle Fuller	Chicago	14











## **HOKIE ALL-AMERICANS**

## VIRGINIA TECH'S UNANIMOUS **ALL-AMERICA SELECTIONS**



#### JIM PYNE C - 1993

In 1993, Jim Pyne achieved something even Bruce Smith failed to do - earn unanimous All-America honors. Pyne helped pave the way for an offensive unit that set school season marks for total offense and scoring in 1993.

The Hokies averaged 444.1 yards and 36.4 points per game and finished 14th nationally in total offense, 11th in scoring offense and 10th in rushing.

Pyne was named first-team All-America by the AP,

UPI, Walter Camp, the Football Writers Association and the Football Coaches Association (Kodak). He was one of the 12 semifinalists for the Lombardi Award, which goes to the nation's top lineman.

In four seasons at Tech, Pyne played more than 2,700 snaps and allowed just one quarterback sack. He started 35 consecutive games and 41 of the 42 games in



#### **COREY MOORE DE · 1998, 1999 (Unanimous)**

Following an outstanding senior season in 1999, Corey Moore was voted first-team on all six major All-America teams to become the Hokies' second unanimous All-American. He was selected first-team by the AP, the Football Writers Association, the Football Coaches Association. Walter Camp, The Sporting News and Football News.

Moore posted a BIG EAST record 17 sacks during the '99 season to go with 11 other TFLs and 60 total tackles.

He also earned All-America honors in 1998 when he led the BIG EAST with 13.5 sacks. He gained first-team All-America recognition from the Football Coaches Association. Moore was a second-team pick by the AP and The Sporting News and a third-team choice of Football News.



collegiate center.

#### **JAKE GROVE** C · 2002, 2003 (Unanimous)

Jake Grove became the third unanimous All-American in Tech football history when he was named to the first team of all five recognized All-America squads: the FWAA, the AFCA, The Sporting News, the Walter Camp Football Foundation and the AP. He was a fourth-team All-American in 2002 (Sporting News).

As a senior, he was named first-team All-BIG EAST and was presented the Rimington Trophy in Lincoln, Neb., honoring the nation's top

In 13 regular season games, Grove graded out at 91.8 percent on over 700 offensive plays and led the offensive line in knockdowns with 48.

He went on to be drafted in the second round by the Oakland Raiders in the 2004 NFL Draft as the first center taken.



### JIMMY WILLIAMS

Jimmy Williams became Tech's fourth unanimous All-American in football history when he was named to the first team of all five recognized All-America squads: the Football Writers Association of America, the American Football Coaches Association, The Sporting News, the Walter Camp Football Foundation and the AP.

As a senior, he was named first-team All-Atlantic Coast Conference and was one of three finalists for the Jim Thorpe award, honoring the nation's top collegiate defensive back.

In 13 games, he recorded 44 tackles, including two for loss and a sack, along with 14 quarterback hurries, five pass break ups and an interception.

He went on to be drafted in the second round by the Atlanta Falcons in the 2006 NFI Draft.

## THE HOKIES' OTHER FIRST-TEAM **SELECTIONS**



#### **CARROLL DALE**

After earning second-team Associated Press All-America honors as a junior in 1958, Carroll Dale went on to become the first Virginia Tech football player to earn first-team All-America honors following the 1959 season. Dale was named to the Football Writers Association (LOOK Magazine) and Newspaper Enterprise Association first teams as a senior and

was once again a second-team choice by the AP. He led Tech in receiving four straight years and finished the '59 season with 17 receptions for 408 yards and six



#### **BOB SCHWEICKERT** QB • 1963, 1964

One of the finest triple-threat quarterbacks in the history of the Southern Conference, Bob Schweickert was named to the LOOK All-America team picked by the Football Writers Association following the 1964 season. Schweickert fought off injuries during the '64 season to rush for 576 yards and nine touchdowns and pass for 833 yards and nine more TDs.

He also handled the punting duties with a 37.7-yard average. As a junior in 1963, Schweickert earned third-team All-America honors from The Associated Press.



#### **FRANK LORIA** S • 1966, 1967 (Consensus)

Safety Frank Loria was the first Tech football player to gain first-team All-America honors in back-to-back seasons and became the Hokies' first consensus All-America pick in 1967. As a junior in 1966, Loria helped Tech to the Liberty Bowl, contributing three interceptions and returning three punts for touchdowns. He was named to first-team A-A squads picked

by The Associated Press and the Football Writers Association and was a secondteam selection by the Helms Athletic Foundation. Loria was named to six major All-America squads following the 1967 season. He finished the year with three interceptions and 420 yards on punt returns, including a 95-yard return for a TD against Miami. His first-team honors came from the AP, United Press International, NEA, the Football Coaches Association, the Football Writers Association and the Walter Camp Foundation.



### **MIKE WIDGER**

Mike Widger capped an incredible junior season by earning first-team All-America honors from The Associated Press and the Football Writers Association. Widger compiled a record 825 tackling points and was among the national leaders in pass interceptions (7) and return yardage (203 yards). He returned two of his interceptions for touchdowns and scored another TD

after pulling the football loose from a Kansas State running back and racing 46 yards to the end zone.



#### **BRUCE SMITH** DT • 1983, 1984 (Consensus)

Bruce Smith was named to first-team All-America squads picked by the Football Coaches Association and the Newspaper Enterprise Association after registering an incredible 22 quarterback sacks as a junior in 1983. Smith, who also was named to The Associated Press second team that year, finished with a total of 55 tackles, 31 of which were behind the line of scrimmage. As a senior in 1984,

Smith accumulated 16 sacks and nine other tackles behind the line. He finished the year with 69 total tackles and was a consensus All-America pick, making first teams selected by the AP, the Football Writers of America, Kodak and Walter Camp.



## HOKIE FIRST-TEAM ALL-AMERICA SELECTIONS



**EUGENE CHUNG** 

When Eugene Chung was named to the Football Writers Association All-America team following his senior season, he became the first Tech offensive lineman to win first-team All-America honors. Chung started every game at tackle for the Hokies in 1991, allowing just one quarterback sack in 730

plays. The Washington Gridiron Club honored Chung as the National Lineman of the Year.



**CORNELL BROWN** DE • 1995 (Consensus), 1996

Cornell Brown became the first Virginia Tech football player to gain consensus All-America honors as a junior when he was named to five first teams in 1995. Brown was a first-team A-A pick by AP, UPI, the Football Writers Association, The Sporting News and Football News. He finished the year with 103 total tackles, including a BIG EAST-leading 14 sacks. He was

selected National Defensive Player of the Year by Football News and was one of five finalists for the Defensive Player of the Year. In 1996, Brown missed three games, but still earned first-team honors from Walter Camp and second-team recognition from AP. He posted eight sacks, five other tackles behind the line, 19 quarterback hurries and 58 total tackles during the '96 season.



BILLY CONATY C • 1996

Considered one of the top offensive linemen in school history, Billy Conaty saw action on 98 percent of Virginia Tech's offensive plays in 1996 and went on to earn first-team All-America honors from The Sporting News. Conaty helped the Hokies to a 10-2 record and a trip to the Orange Bowl that season, grading a winning percentage in 10 of the 12

games and leading the squad with 65 knockdown blocks. He finished his career by setting an all-time school record for starts and consecutive starts with 48.



MICHAEL VICK QB • 1999

In a spectacular freshman season that saw him lead Virginia Tech to its first ever 11-0 regular season and its first appearance in the national championship game, Michael Vick became the first Tech freshman football player to earn first-team All-America honors. Vick was named first-team by The Sporting News. He also was a second-team pick by The Associated Press. The redshirt

freshman quarterback was third in the voting for the 1999 Heisman Trophy and second in the voting for the AP Player of the Year. Vick led Division I-A in passing efficiency (180.37), setting an NCAA record for a freshman in the process. He completed 59.2 percent of his passes for 1,840 yards and 12 touchdowns. He also contributed 585 yards and eight TDs rushing.



**ANDRÉ DAVIS** PR - 2000

André Davis finished the 2000 season second in the Division I-A ranks in punt returns and earned first-team All-America honors on the American Football Coaches Association team as a return specialist. Davis returned 18 punts for 396 yards for a school-record average of 22 yards per return. He tied another school season mark when he returned three punts for

touchdowns. His 87-yard TD return against East Carolina was the second-longest in school history.



**KEVIN JONES** RB • 2003 (Consensus)

One of the highest-rated recruits ever to sign with Virginia Tech, Kevin Jones rushed for a school-record 1,647 yards, including 241 yards against Pittsburgh, on 281 attempts with 21 touchdowns as a junior in '03. He went on to earn firstteam All-America honors from The Sporting News, The Walter Camp Football Foundation, FWAA and AFCA. He was named


to the second team by AP.



DARRYL TAPP

Considered one of the best defensive ends in school history, Darryl Tapp capped an incredible career, earning first-team All-America honors by AFCA and second-team honors by The Associated Press. During his senior season, Tapp, who started all 13 games, recorded team-bests for sacks, tackles for loss and forced fumbles. He recorded 10 sacks,

14.5 tackles for loss and three forced fumbles. Tapp was also fifth on the team in tackles. He won the Dudley Award, given to the state's top player, and was a Lott Trophy finalist.



**XAVIER ADIBI** 

Xavier Adibi teamed with fellow linebacker Vince Hall throughout his career to form what was arguably the best linebacking duo in school history. Though he enjoyed a breakout season as a junior, Adibi put up eye-popping numbers as a senior on his way to first-team All-America honors from the American Football Coaches Association. He

led the team with 115 tackles, including 12 tackles for loss, while chipping in three sacks and two interceptions - one of which he returned for a touchdown. In addition to being named first-team All-ACC, Adibi was also awarded a spot on The Associated Press All-America third team.



**BRANDON FLOWERS** 

Despite leaving a year early for the NFL, cornerback Brandon Flowers became only the seventh Hokie to be named a twotime All-American when he was placed on the American Football Coaches Association first team after his junior season. He was also named second team by both The Associated Press and the Walter Camp Football Foundation.

Flowers was a third-team AP honoree as a sophomore. In 2007, he placed third on the team with 86 tackles from his secondary spot, adding eight tackles for loss in the process. After leading the ACC in 2006 in passes broken up and passes defended, opponents shied away from him as a junior, but he still managed nine breakups, 14 passes defended and a career-high five interceptions.



## **VICTOR "MACHO" HARRIS**

One of the nation's top cornerbacks, Victor Harris earned first-team All-America honors from Sporting News and was a second-team pick by The Associated Press after a stellar senior season. Harris considered entering the NFL Draft following his junior year, but decided to return, earning his degree along with A-A honors. He tied for 11th nationally in

interceptions with six, two of which he returned for touchdowns. A two-time firstteam All-ACC selection, he finished fourth in the league in interceptions and passes defended, and third in punt returns. His 15 career interceptions rank third all-time at Tech, while his four career TDs on picks are an all-time record for a Hokie.



**JAYRON HOSLEY** 

Jayron Hosley tied a 43-year old Virginia Tech season record for interceptons on the way to being selected first-team on the Walter Camp All-America squad. Hosley led the nation in interceptions with nine and tied for third in most passes defended with 17. The sophomore cornerback was also a second-team A-A pick by The Associated Press and earned the National Defensive Back Trophy from the College Football

Performance Awards. Hosley was named first team All-ACC after topping the league in both interceptions and passes defended. He also ranked second among ACC players in punt returns.

## HOKIE SECOND & THIRD-TEAM ALL-AMERICA SELECTIONS \_\_\_\_

#### **CARROLL DALE**

E • 1958

2nd-team Associated Press

#### **GEORGE FOUSSEKIS**

**DE • 1966** 

2nd-team Associated Press

#### **DON STROCK**

QB • 1972

3rd-team Associated Press

#### **ROBERT BROWN**

**DE • 1981** 

2nd team-Newspaper Enterprise Association

#### **CHRIS KINZER**

PK • 1986

2nd-team Associated Press 2nd-team United Press International

#### J.C. PRICE

DT • 1995

3rd-team Associated Press

#### **PIERSON PRIOLEAU**

**ROV • 1997** 

3rd-team Sporting News

#### **DEREK SMITH**

OT • 1998

3rd-team Football News

#### JOHN ENGELBERGER

**DE • 1999** 

2nd-team Associated Press

#### **JAMEL SMITH**

LB • 1999

2nd-team Associated Press

#### **ANTHONY MIDGET**

**CB** • 1999

3rd-team Sporting News

#### **MATT LEHR**

OG - 2000

2nd-team Walter Camp

#### **LEE SUGGS**

TB • 2000

3rd-team Associated Press 3rd-team Football News

#### **BEN TAYLOR**

LB - 2000

3rd-team Associated Press LB • 2001

2nd-team Associated Press 2nd-team Football News 3rd-team Sporting News

#### **RONYELL WHITAKER**

CB • 2001

3rd-team Associated Press

#### **DAVID PUGH**

DT • 2001

3rd-team Sporting News

#### **WILLIE PILE**

FS - 2002

2nd-team Sporting News

#### **DEANGELO HALL**

DB • 2003

2nd-team Sporting News

#### **BRANDON FLOWERS**

CB • 2006

3rd-team Associated Press

#### **CODY GRIMM**

LB • 2009

3rd-team Associated Press

#### **RYAN WILLIAMS**

TB • 2009

3rd-team Sporting News

#### **DAVID WILSON**

TB • 2011

2nd-team Associated Press

#### **KYLE FULLER**


CB • 2013

2nd-team Walter Camp Foundation

#### **KENDALL FULLER**

CB • 2014

2nd-team Walter Camp Foundation 3rd-team Associated Press





## NATIONAL HONORS

JAKE GROVE WON THE RIMINGTON TROPHY IN 2003

Jake Grove arrived on the Virginia Tech campus as a lightly recruited guard from Forest, Va. He left as a unanimous All-American, winner of the Rimington Trophy as the nation's top center and a second-round draft pick of the Oakland Raiders.

Heading into his junior season, Grove made the switch over to the center position and became a natural fit. By the time he headed into his final season, he was gaining headlines and recognition for his play. He was rewarded by being named to all five major All-America first teams. He was awarded the Dave Rimington Trophy, given to the nation's top collegiate center.

### MICHAEL VICK WON AN ESPY AS THE NATIONAL PLAYER OF THE YEAR IN 1999

When Michael Vick took to the field against James Madison on Sept. 4, 1999, little did people in attendance or watching on television realize they would be witnessing the beginning of the most exciting two years in Virginia Tech football history.

> In 1999, Vick led the Hokies to a perfect 11-0 regular season and a berth in the national championship game, both firsts in school history. The Hokies lost that game to Florida State, but all the talk was about the performance the redshirt freshman put on in that game.

> > For his accomplishments that year, he was awarded an ESPY by ESPN, given to the nation's top college football player. Vick was awarded the trophy at the ESPY ceremonies on Feb. 14, 2000, in Las Vegas as he mingled with some of sports' all-time greats.



In three years on campus, Corey Moore amassed 35 sacks for losses, totaling 292 yards. He left Tech as the most decorated player sensational college career in 1984 by winning the Outland Trophy as ever to put on the Hokie uniform. He won the 1999 Bronko Nagurski Award as college football's Defensive Player of the Year. Moore also won the 1999 Lombardi Award as college football's lineman of the year. He became Tech's second-ever unanimous All-American, joining Jim Pyne. Moore won the Dudley Award as the top college player in Virginia, the BIG EAST Defensive Player of the Year award and was selected as Football News' Defensive Player of the Year.

### BRUCE SMITH WON THE OUTLAND TROPHY **AS THE TOP LINEMAN IN 1984**


Bruce Smith, "The Sack Man" of Virginia Tech football, capped his America's top lineman.

The big announcement was made by Wilt Browning at a press luncheon in Tech's Bowman Room. Browning, a sports columnist of The Greensboro Daily News and a committee member of the Football Writers' Association of America, began by reading a long list of former Outland Trophy winners. He then said,

> "Add to that list today, the 1984 winner -Bruce Smith of Virginia Tech."


"The one thing though, that stuck in my mind was the statistic on his tackles for losses," Browning said. "In four years at Virginia Tech, he accounted for losses totaling more than five times the length of a football field (504 yards). That's amazing."

> Smith was a consensus All-American and was the first Virginian to win one of the national awards (including the Heisman and the Lombardi).





## **RETIRED NUMBERS & JERSEYS**



#### **CARROLL DALE**

A native of Wise, Va., Carroll Dale entered Virginia Tech in 1956 as an offensive and defensive end. After seeing varsity action as a reserve in the first game of the '56 season, Dale went on to start the remaining 39 games of his college


career and became Tech's first bona fide All-American. As a junior in 1958, he was named the Southern Conference Player of the Year. In 1959, Dale was captain of the Tech team and earned first-team A-A honors. Dale led the Hokies in pass receiving each of his four seasons and finished his Tech career with 67 catches for 1,195 yards and 15 touchdowns. He went on to a pro football career that lasted more than a decade and was inducted into the College Football Hall of Fame in 1987. His Tech jersey was the first to be retired.



#### **BRUCE SMITH**

Known as "The Sack Man" of Virginia Tech football, Bruce Smith capped his sensational college career in 1984. As a Tech player, Smith had a career total of 71 tackles behind the line of scrimmage for losses totaling 504 yards. Smith had 46 career

quarterback sacks, including 22 during his junior season in 1983 when he was named first-team All-America. In 1984, the Norfolk, Va., native won the Outland Trophy as America's top lineman and was a consensus All-American. Smith was the No. 1 player picked in the 1985 National Football League draft. During his pro career, he established himself as one of the greatest defensive players ever to play the game. He ended his career in 2003 as the NFL's all-time sack leader with 200.



10

## **FRANK LORIA**

Despite his 5-9, 175-pound frame, Frank Loria was one of the most tenacious football players ever to play for Virginia Tech. Loria, who started every game at safety from 1965-67, rapidly established himself as one of Tech's all-time

greats. During his junior year, he earned first-team All-American honors. As a senior in 1967, Loria became Tech's first consensus All-American, making seven first-team All-American squads. He finished his Tech career with seven interceptions and a number of punt return records. He went on to coach at Marshall. In 1970, at age 23, he died in an airplane tragedy that claimed the lives of the Marshall football team and staff. He was inducted into the College Football Hall of Fame in 1999. His number was retired prior to the 1971 season.



JIM PYNE

Center Jim Pyne became Virginia Tech's first unanimous All-American when he made all five major teams that were selected in 1993. In addition to All-America honors, Pyne was named winner of the Dudley Award as Virginia's

Player of the Year. During his four seasons at Tech, he established himself as one of the Hokies' top linemen of all time, leading the charge for the 1993 team that rewrote the school record books for scoring and total offense. Pyne started 35 consecutive games and 41 of the 42 Tech games in which he played. He allowed just one quarterback sack by the man he was assigned to block during more than 2,700 career snaps. Pyne spent nine seasons as an NFL lineman before becoming an assistant coach in the pro ranks.

## BEAMER AMONG FIVE WHO HAVE HAD JERSEYS RETIRED

In 2002, the Virginia Tech Athletics Department developed a new policy on retiring football jerseys. This special honor is bestowed to acknowledge an individual who has won an established national award in their sport, while allowing the number to continue to be worn by others. Tech no longer retires numbers. That year, three jerseys were retired in ceremonies. The jerseys of Frank Beamer, Cornell Brown and Michael Vick were the first to be honored. In 2006, Jake Grove had the same honor bestowed upon him. Corey Moore's jersey has been retired since 2009.



Michael Vick · Sept. 1, 2002 Won 2000 ESPY as College Football's Performer of the Year.



Frank Beamer · Sept. 12, 2002
Winner of eight national coach
of the year awards following
Tech's 1999 season.



Cornell Brown · Nov. 20, 2002
Named 1995 National
Defensive Player of the Year
by Football News in 1995.



Jake Grove · Sept. 23, 2006
Winner of the 2003 Rimington
Trophy, given to the nation's top
collegiate center.



Corey Moore · Oct. 23, 2010 Won Lombardi and Nagurski Awards in 1999.

AMER



## YEAR-BY-YEAR SCORES & RESULTS

## 1890s

#### 1892 (1-1)

Coach: E.A. Smyth 10/21 W 14-10 ST. ALBANS 10/29 I 0-10 at St. Albans

#### 1893 (0-2)

Coach: E.A. Smyth 10/21 L 0-6 at Emory & Henry 11/11 L 6-34 Randolph-Macon<sup>1</sup> <sup>1</sup>Played in Bedford, Va.

#### 1894 (4-1)

Coach: Joseph Massie 10/20 W 16-0 EMORY & HENRY 10/29 W 36-0 ROANOKE COLLEGE 11/10 W 42-0 ST. ALBANS 11/17 W 12-0 at St. Albans 11/30 L 6-10 VMI<sup>1</sup> <sup>1</sup>Played in Staunton, Va.

#### 1895 (4-2)

Coach: A.C. Jones 10/5 L 0-38 at Virginia 10/12 W 12-0 ST. ALBANS 10/26 W 30-0 at Washington & Lee 11/9 W 16-2 at Roanoke YMCA 11/16 L 5-32 North Carolina<sup>1</sup> 11/28 W 6-4 VMI<sup>2</sup> <sup>1</sup>Played in Charlotte, N.C. <sup>2</sup>Played in Lynchburg, Va.

#### 1896 (5-2-1)

Coach: A.C. Jones 10/10 W 20-0 ALLEGHANY INST. 10/20 W 12-0 ROANOKE COLLEGE 10/24 T 0-0 North Carolina<sup>1</sup> 10/31 L 0-44 at Virginia 11/2 W 46-0 Hampden-Sydney<sup>2</sup> 11/14 L 4-6 at Tennessee 11/16 W 52-0 Marvville3 11/26 W 24-0 VMI<sup>4</sup> <sup>1</sup>Played in Danville, Va. <sup>2</sup>Played in Lynchburg, Va. <sup>3</sup>Played in Knoxville, Tenn. <sup>4</sup>Played in Roanoke, Va.

#### 1897 (5-2)

Coach: Charles Firth 10/16 W 54-0 KING COLLEGE 10/30 W 4-0 North Carolina<sup>1</sup> 11/2 W 41-0 ROANOKE COLLEGE L 4-18 UMBC<sup>2</sup> 11/13 W 36-0 at Richmond 11/15 W 10-0 at Hampden-Sydney 11/25 L 0-18 Tennessee<sup>3</sup> <sup>1</sup>Played in Danville, Va.

<sup>2</sup>Played in Norfolk, Va.

<sup>3</sup>Played in Roanoke, Va.

#### 1898 (3-2)

Coach: J. Lewis Ingles 11/4 I 6-28 North Carolina<sup>1</sup> W 17-0 at Guilford 11/7 L 0-23 UMBC<sup>2</sup> 11/11 W 58-0 KING COLLEGE 11/12 W 29-0 BELLEVUE <sup>1</sup>Played in Winston-Salem, N.C. <sup>2</sup>Played in Lynchburg, Va.

#### 1899 (4-1) Coach: James Morrison

110/13W 21-0 ST. ALBANS 10/27 W 5-0 at Tennessee 11/11 L 0-28 at Virginia 11/18 W 45-0 Roanoke College<sup>1</sup> 11/25 W 35-0 Washington & Lee<sup>2</sup> <sup>1</sup>Played in Roanoke, Va. <sup>2</sup>Played in Roanoke, Va.

## 1900s

#### 1900 (3-3-1) Coach. Dr. Davis

10/6 W 21-0 ST ALBANS 10/20 W 16-6 at St. Albans 10/25 W 18-2 at NC State 10/27 T 0-0 at North Carolina 11/14 L 5-17 at Virginia 11/24 L 5-12 Clemson<sup>1</sup> 11/25 L 0-5 VMI<sup>2</sup> <sup>1</sup>Played in Charlotte, N.C. <sup>2</sup>Played in Roanoke, Va.

#### 1901 (6-1)

Coach: A.B. Morrison 9/28 W 16-0 at Roanoke College 10/12 W 11-0 WASHINGTON & LEE 10/19 W 32-6 at Georgetown 10/26 L 0-16 VIRGINIA 10/31 W 17-11 Clemson<sup>1</sup> 11/16 W 18-0 UMBC2 11/28 W 21-0 VMI<sup>3</sup> <sup>1</sup>Played in Columbia, S.C. <sup>2</sup>Played in Richmond, Va. <sup>3</sup>Played in Norfolk, Va.

#### 1902 (3-2-1) Coach: R.R. Brown

10/11 L 0-6 Washington & Lee<sup>1</sup> 10/18 W 11-6 NC STATE 10/25 T 0-0 North Carolina<sup>2</sup> 11/8 W 28-0 GEORGETOWN 11/15 L 0-6 at Virginia 11/27 W 50-5 VMI<sup>3</sup> <sup>1</sup>Played in Lynchburg, Va. <sup>2</sup>Played in Roanoke, Va.

<sup>3</sup>Played in Roanoke, Va.

#### 1903 (5-1)

Coach: C. A. Lueder

10/14 W 29-0 ST. ALBANS 10/17 W 21-0 NC STATE 10/24 L 0-21 Virginia<sup>1</sup> 11/7 W 21-0 North Carolina<sup>2</sup> 11/21 W 11-0 at Navy 11/25 W 26-0 Davidson3 <sup>1</sup>Played in Richmond, Va. <sup>2</sup>Played in Norfolk, Va. <sup>3</sup>Played in Roanoke, Va.

#### 1904 (5-3)

Coach: John O'Connor 10/1 W 18-0 RICHMOND W 24-0 WASHINGTON & LEE 10/12 W 32-0 NASHVILLE 10/22 W 30-0 WILLIAM & MARY 10/29 L 0-6 NORTH CAROLINA 11/5 L 0-5 Virginia<sup>1</sup> 11/19 L 0-11 at Navy 11/24 W 17-5 VMI<sup>2</sup> <sup>1</sup>Played in Richmond, Va. <sup>2</sup>Played in Roanoke, Va.

#### 1905 (9-1) Coach: C.P. Miles

9/30 W 86-0 ROANOKE COLLEGE 10/6 W 12-0 CUMBERLAND (TENN.) 10/14 W 16-6 at Army 10/21 W 56-0 GALLAUDET 10/28 W 35-6 North Carolina<sup>1</sup> 11/4 W 11-0 at Virginia 11/11 W 15-0 WASHINGTON & LEE

11/18 W 34-0 South Carolina<sup>2</sup> 11/25 L 6-12 at Navy 11/30 W 34-0 VMI3 <sup>1</sup>Played in Richmond, Va.

<sup>2</sup>Played in Roanoke, Va. <sup>3</sup>Played in Richmond, Va.

#### 1906 (5-2-2) Coach: C.P. Miles

10/8 W 28-0 WILLIAM & MARY 10/13 T 0-0 at Clemson 10/27 T 0-0 North Carolina<sup>2</sup> 11/3 W 18-0 ROANOKE COLLEGE 11/10 I 0-10 Bucknell<sup>3</sup> 11/17 W 10-0 DAVIDSON 11/24 L 0-5 at Navy 11/29 W 6-0 NC State4 <sup>1</sup>Played in Roanoke, Va. <sup>2</sup>Played in Richmond, Va. <sup>3</sup>Played in Norfolk, Va. <sup>4</sup>Played in Richmond, Va.

10/6 W 12-0 William & Mary<sup>1</sup>

#### 1907 (7-2) Coach: C.R. Williams

10/12 W 18-0 HAMPDEN-SYDNEY 10/19 W 5-0 Washington & Lee<sup>1</sup> 10/20 L 5-12 Davidson<sup>2</sup> 11/2 W 20-0 Georgetown<sup>3</sup> 11/9 W 22-0 VMI<sup>4</sup> 11/16 W 34-0 GEORGE-WASH 11/23 L 0-12 at Navy 11/28 W 20-6 North Carolina5 <sup>1</sup>Played in Lynchburg, Va. <sup>2</sup>Played in Roanoke, Va. 3Played in Richmond, Va. <sup>4</sup>Played in Roanoke, Va. <sup>5</sup>Played in Richmond, Va.

10/5 W 33-0 ROANOKE COLLEGE

#### 1908 (5-4) Coach: R.M. Brown

10/10 W 6-0 at Clemson 10/17 L 4-10 at Princeton 10/24 W 10-0 VMI<sup>1</sup> 10/31 W 15-4 Washington & Lee<sup>2</sup> 11/10 W 10-0 North Carolina<sup>3</sup> 11/14 L 0-6 GEORGE-WASH 11/21 L 4-15 at Navy 11/26 L 5-6 NC State4 <sup>1</sup>Played in Roanoke, Va. <sup>2</sup>Played in Lynchburg, Va. <sup>3</sup>Played in Richmond, Va. <sup>4</sup>Played in Norfolk, Va.

10/3 W 50-0 HAMPDEN-SYDNEY

#### 1909 (6-1)

#### South Atlantic Champs Coach: Branch Bocock

W 6-0 CLEMSON 10/13 L 6-8 at Princeton 10/23 W 52-0 at Richmond 10/30 W 34-6 Washington & Lee<sup>1</sup> 11/6 W 15-0 North Carolina<sup>2</sup> 11/13 W 17-8 at GEORGE-WASH 11/25 W 18-5 NC State<sup>3</sup> <sup>1</sup>Played in Lynchburg, Va. <sup>2</sup>Played in Richmond, Va. 3Played in Norfolk, Va.

#### 1910 (6-2)

Coach: Branch Bocock W 18-0 HAMPDEN-SYDNEY W 16-6 DAVIDSON

10/15 W 13-0 WESTERN MARYLAND 10/22 L 0-3 at Navy 10/29 W 23-0 Washington & Lee<sup>1</sup> W 20-0 North Carolina<sup>2</sup> 11/12 W 16-5 GEORGE-WASH3 11/24 L 3-5 NC State4 <sup>1</sup>Played in Roanoke, Va. <sup>2</sup>Played in Richmond, Va. <sup>3</sup>Played in Lynchburg, Va. <sup>4</sup>Played in Norfolk, Va.

1911 (6-1-2) Coach: L.W. Reiss 9/30 W 16-0 HAMPDEN-SYDNEY 10/6 W 12-0 UMBC1 10/14 I 0-33 at Yale 10/21 W 94-0 ROANOKE COLLEGE 10/28 T 5-5 Washington & Lee<sup>2</sup> 11/4 T 0-0 North Carolina<sup>3</sup> 11/11 W 36-11 TENNESSEE 11/18 W 10-3 CHARLESTON 11/30 W 3-0 NC State<sup>4</sup> <sup>1</sup>Played in Norfolk, Va. <sup>2</sup>Played in Roanoke, Va. <sup>3</sup>Played in Richmond, Va. <sup>4</sup>Played in Norfolk, Va.

#### 1912 (5-4)

Coach: Branch Bocock 9/30 W 40-0 ROANOKE COLLEGE W 42-7 HAMPDEN-SYDNEY 10/12 L 0-31 at Princeton 10/19 W 44-0 WESTERN MARYLAND 10/26 W 26-0 North Carolina<sup>1</sup> 11/2 L 0-10 MED. COLL. OF VA. 6-20 Washington & Lee<sup>2</sup> 11/9 I 11/16 W 41-0 WEST VIRGINIA 11/28 L 3-24 at Georgetown <sup>1</sup>Played in Raleigh, N.C. <sup>2</sup>Played in Roanoke, Va.

#### 1913 (7-1-1)

Coach: Branch Bocock 9/27 W 26-0 ROANOKE COLLEGE W 14-0 HAMPDEN-SYDNEY 10/11 W 34-13 MISSISSIPPI 10/18 W 20-12 VPI STARS 10/25 W 14-7 North Carolina<sup>1</sup> 11/1 L 0-21 Washington & Lee<sup>2</sup> W 47-0 MARSHALL 11/15 W 14-0 CHARLESTON 11/27 T 6-6 VMI<sup>3</sup> <sup>1</sup>Played in Winston-Salem, N.C. <sup>2</sup>Played in Roanoke, Va. <sup>3</sup>Played in Roanoke, Va.

#### 1914 (6-2-1)

Coach: Branch Bocock 9/26 W 35-0 KING COLLEGE W 13-0 RANDOLPH-MACON 10/10 W 22-0 HAMPDEN-SYDNEY 10/17 L 0-13 W. Va. Wesleyan1 10/24 T 7-7 ROANOKE COLLEGE 10/31 L 6-7 Washington & Lee<sup>2</sup> 11/7 W 54-6 MARSHALL 11/14 W 3-0 NC State3 11/26 W 3-0 VMI<sup>4</sup> <sup>1</sup>Played in Charleston, W.Va. <sup>2</sup>Played in Roanoke, Va. <sup>3</sup>Played in Roanoke, Va.

#### 1915 (4-4)

Coach: Branch Bocock 9/26 W 26-0 ROANOKE COLLEGE W 19-3 RANDOLPH-MACON

<sup>4</sup>Played in Roanoke, Va.

10/9 W 19-0 HAMPDEN-SYDNEY 10/16 L 0-13 Washington & Lee<sup>1</sup> 10/23 L 0-20 at Navy 10/30 L 0-45 at Cornell 11/13 L 0-19 at West Virginia 11/25 W 27-9 VMI<sup>2</sup> <sup>1</sup>Played in Roanoke, Va. <sup>2</sup>Played in Roanoke, Va.

1916 (7-2) South Atlantic Champs Coach: Jack Ingersoll 9/30 W 13-0 RICHMOND W 10-0 HAMPDEN-SYDNEY 10/14 L 0-20 West Virginia<sup>1</sup> 10/20 L 0-19 at Yale 10/28 W 40-0 NC State<sup>2</sup> 11/4 W 14-7 North Carolina<sup>3</sup> 11/11 W 52-0 WAKE FOREST 11/18 W 41-0 ROANOKE COLLEGE 11/30 W 23-14 VMI4 <sup>1</sup>Played in Charleston, W. Va. <sup>2</sup>Played in Norfolk, Va. <sup>3</sup>Played in Roanoke, Va. <sup>4</sup>Played in Roanoke, Va.

#### 1917 (6-2-1)

Coach: Charles Bernier 10/6 W 12-0 HAMPDEN-SYDNEY 10/13 W 59-6 EMORY & HENRY 10/20 W 13-7 DAVIDSON 10/27 L 0-28 at Georgetown 11/3 W 50-0 WAKE FOREST 11/10 L 3-27 West Virginia<sup>1</sup> 11/17 T 7-7 NC State<sup>2</sup> 11/24 W 70-0 ROANOKE COLLEGE 11/29 W 6-0 VMI3 <sup>1</sup>Played in Huntington, W.Va. <sup>2</sup>Played in Norfolk, Va.

<sup>3</sup>Played in Roanoke, Va.

#### 1918 (7-0)

#### South Atlantic Champs

Coach: Charles Bernier 10/19 W 30-0 BELMONT ATH. CLUB 10/26 W 33-6 CAMP HUMPHREYS 11/2 W 13-0 Washington & Lee<sup>1</sup> 11/9 W 27-0 WAKE FOREST 11/16 W 25-0 NC State<sup>2</sup> 11/23 W 18-7 at North Carolina Club 11/28 W 6-0 VMI3 <sup>1</sup>Plaved in Roanoke, Va. <sup>2</sup>Played in Norfolk, Va. <sup>3</sup>Played in Roanoke, Va.

Coach: Charles Bernier 10/4 W 13-0 HAMPDEN-SYDNEY 10/11 W 21-0 RICHMOND 10/18 L 7-33 at Georgetown 10/25 W 6-0 at Maryland 11/1 L 0-3 Washington & Lee1 11/8 W 40-0 WAKE FOREST 11/15 I 0-3 NC State<sup>2</sup> 11/22 W 99-0 EMORY & HENRY 11/27 L 0-13 VMI<sup>3</sup> <sup>1</sup>Played in Lynchburg, Va. <sup>2</sup>Played in Norfolk, Va. <sup>3</sup>Played in Roanoke, Va.

















## 1920s

#### 1920 (4-6)

1920 (4-6)
Coach: Stanley Sutton
9/25 W 35-0 HAMPDEN-SYDNEY
10/2 W 21-0 WILLIAM & MARY
10/9 W 75-6 EMORY & HENRY
10/16 L 6-19 at Rutgers
10/23 L 0-7 MARYLAND
10/30 L 0-13 Washington & Lee¹
11/16 W 21-0 at Richmond

11/20 L 0-28 Centre<sup>3</sup>
11/25 L 7-24 VMI<sup>4</sup>

<sup>1</sup>Played in Lynchburg, Va.

<sup>2</sup>Played in Norfolk, Va.

<sup>3</sup>Played in Roanoke, Va.

11/11 L 6-14 NC State<sup>2</sup>

#### 1921 (7-3)

Coach: B.C. Cubbage 9/24 W 14-6 HAMPDEN-SYDNEY W 14-0 WILLIAM & MARY 10/8 L 0-14 at Centre 10/15 W 34-0 at Richmond 10/22 L 7-10 Maryland\*1 10/29 L 0-3 Washington & Lee\*2 11/5 W 54-7 CHARLESTON 11/11 W 7-3 NC State\*3 11/19 W 35-0 ROANOKE COLLEGE 11/24 W 26-7 VMI4 <sup>1</sup>Played in Washington, D.C. <sup>2</sup>Played in Lynchburg, Va. <sup>3</sup>Played in Norfolk, Va. <sup>4</sup>Played in Roanoke, Va.

#### 1922 (8-1-1)

9/23 W 38-0 HAMPDEN-SYDNEY 9/30 W 25-0 KING COLLEGE W 20-6 WILLIAM & MARY 10/7 10/14 I 6-10 Centre<sup>1</sup> 10/21 T 7-7 at Davidson 10/28 W 73-0 CATHOLIC 11/4 W 21-0 MARYLAND\* 11/11 W 24-0 NC State\*2 11/18 W 41-6 Washington & Lee\*3 11/30 W 7-3 VMI4 <sup>1</sup>Played in Richmond, Va. <sup>2</sup>Played in Norfolk, Va. 3Played in Lynchburg, Va. <sup>4</sup>Played in Roanoke, Va.

#### 1923 (6-3)

10/13 L 17-21 at 3rd Corps Area 10/20 W 16-7 Maryland\*1 10/27 L 0-12 Washington & Lee\*2 11/3 W 25-6 CLEMSON\* 11/10 W 16-0 NC State\*3 11/17 W 6-3 at Virginia\* 11/29 L 0-6 VMI\* \*Played in Washington, D.C. \*Played in Lynchburg, Va.

<sup>4</sup>Played in Roanoke, Va.

9/29 W 29-0 HAMPDEN-SYDNEY

10/6 W 7-0 DAVIDSON

#### 1924 (4-2-3)

<sup>4</sup>Played in Roanoke, Va.

#### 1925 (5-3-2)

<sup>4</sup>Played in Roanoke, Va.

#### 1926 (5-3-1)

Coach: A.F. Gustafson 9/25 W 47-0 ROANOKE COLLEGE 10/2 W 30-0 HAMPDEN-SYDNEY L 0-21 at Dartmouth 10/9 10/16 W 24-8 Maryland\*1 10/23 W 6-0 VIRGINIA\* 10/30 T 13-13 at Kentucky\* 11/6 L 0-19 South Carolina\*2 11/13 L 0-13 Washington & Lee\*3 11/25 W 14-7 VMI\*4 <sup>1</sup>Played in Norfolk, Va. <sup>2</sup>Played in Richmond, Va. <sup>3</sup>Played in Lynchburg, Va. <sup>4</sup>Played in Roanoke, Va.

#### 1927 (5-4)

Coach: A.F. Gustafson
9/24 W 21-2 ROANOKE COLLEGE
10/1 W 13-0 HAMPDEN-SYDNEY
10/8 W 6-0 at Colgate
10/15 L 7-13 Maryland\*1
10/22 L 0-7 at Virginia\*
10/29 L 13-14 at Chattanooga
11/5 W 35-0 South Carolina\*2
11/12 W 21-0 WASHINGTON & LEE\*
11/24 L 9-12 VMI\*3

\*\*Played in Norfolk, Va.

\*\*Played in Richmond, Va.

\*\*Played in Roanoke, Va.

## **1928 (7-2)**Coach: A.F. Gustafson

9/29 W 34-7 ROANOKE COLLEGE
10/6 W 32-7 HAMPDEN-SYDNEY
10/13 L 14-35 at Colgate
10/20 W 16-14 at North Carolina\*
10/27 W 54-0 KING COLLEGE
11/3 W 9-6 Maryland\*¹
11/10 W 20-0 VIRGINIA\*
11/17 W 13-7 at Washington & Lee\*
11/29 L 6-16 VMI\*²
1/Played in Norfolk, Va.
2/Played in Roanoke, Va.

#### 1929 (5-4)

Coach: A.F. Gustafson
9/28 W 19-0 ROANOKE COLLEGE
10/5 W 37-6 HAMPDEN-SYDNEY
10/12 L 8-14 at Pennsylvania
10/19 W 25-14 William & Mary¹
10/26 L 13-38 at North Carolina\*
11/2 W 36-6 Washington & Lee\*²
11/9 W 32-12 at Virginia\*
11/16 L 0-24 Maryland\*3
11/28 L 0-14 VWII<sup>4</sup>

<sup>1</sup>Played in Richmond, Va.

<sup>2</sup>Played in Lynchburg, Va.

<sup>3</sup>Played in Norfolk, Va. <sup>4</sup>Played in Roanoke, Va.

## 1930s

Coach: O.E. Neale

9/24 W 9-0 ROANOKE COLLEGE 10/4 L 21-39 NORTH CAROLINA\* 10/11 L 0-40 at Vanderbilt\*
10/18 W 7-6 William & Mary\*
10/25 W 20-19 at Davidson
11/1 T 0-0 at Washington & Lee\*
11/8 W 34-13 VIRGINIA\*
11/15 L 7-13 Maryland\*²
11/27 W 24-0 VMI\*3

\*\*Played in Richmond, Va.

\*\*Played in Roanoke, Va.

## **1931 (3-4-2)** Coach: O.E. Neale

9/26 W 33-0 KING COLLEGE

10/3 L 0-40 at Georgia\*

10/10 W 18-6 DAVIDSON

10/17 T 6-6 William & Mary¹

10/24 L 6-20 at Kentucky\*

10/31 L 0-20 MARYLAND\*

11/7 L 0-6 Washington & Lee\*2

11/14 T 0-0 at Virginia\*

11/26 W 13-6 VMI\*3

\*\*Played in Roanoke, Va.

\*\*Played in Roanoke, Va.

\*\*Played in Roanoke, Va.

#### 1932 (8-1)

Coach: Henry B. Redd 10//
9/24 W 32-7 ROANOKE COLLEGE 10//
10/1 W 7-6 at Georgia 10//
10//8 W 23-0 at Maryland\* 10//
10//15 W 7-0 William & Mary' 11//
10//22 W 7-0 KENTUCKY 11//
10//29 W 32-6 at Washington & Lee\* 11//
11/5 L 6-9 at Alabama

11/5 L 6-9 at Alabama 11/12 W 13-0 VIRGINIA\* 11/24 W 26-0 VMI\*2

<sup>1</sup>Played in Richmond, Va. <sup>2</sup>Played in Roanoke, Va.

9/23 W 7-0 ROANOKE COLLEGE

## **1933 (4-3-3)**Coach: Henry B. Redd

9/30 L 0-27 at Tennessee
10/7 W 14-0 Maryland\*1
10/14 W 13-7 William & Mary²
10/28 L 0-12 SOUTH CAROLINA\*
11/4 T 7-7 WASHINGTON & LEE\*
11/11 L 0-27 at Alabama
11/18 T 6-6 at Virginia\*
11/30 T 0-0 VMI\*³

\*\*Played in Norfolk, Va.

\*\*Played in Richmond, Va.

\*\*Played in Roanoke, Va.

## **1934 (5-5)**Coach: Henry B. Redd

9/29 L 0-34 at Temple
10/6 L 13-20 FLORIDA
10/13 W 6-0 William & Mary¹
10/20 L 9-14 Maryland\*²
10/27 L 7-13 at Washington & Lee\*
11/3 L 0-20 at South Carolina\*
11/10 W 7-6 NC State\*3
11/17 W 19-6 VIRGINIA\*
11/29 W 13-0 VMI\*⁴
1/Played in Richmond, Va.
2/Played in Portsmouth, Va.
4/Played in Portsmouth, Va.
4/Played in Roanoke, Va.

9/22 W 21-0 ROANOKE COLLEGE

#### 1935 (4-3-2)

11/28 W 12-6 VMI\*5

Coach: Henry B. Redd
9/21 W 7-0 ROANOKE COLLEGE
9/28 L 7-28 CLEMSON\*
10/5 L 0-7 Maryland\*1
10/12 T 0-0 William & Mary²
10/26 W 15-0 Washington & Lee\*3
11/2 W 27-0 SOUTH CAROLINA\*
11/16 T 0-6 NC State\*4

<sup>1</sup>Played in Baltimore, Md. <sup>2</sup>Played in Richmond, Va. <sup>3</sup>Played in Bluefield, W.Va. <sup>4</sup>Played in Portsmouth, Va. <sup>5</sup>Played in Roanoke, Va.

VIRGINIA TECH HOKIES

#### 1936 (5-5)

Coach: Henry B. Redd
9/17 W 16-7 ROANOKE COLLEGE
9/26 L 0-20 at Clemson\*
10/3 L 0-6 Maryland\*1
10/10 W 14-0 William & Mary\*2
10/17 L 0-14 at South Carolina\*
10/24 L 0-13 at NC State\*
10/31 W 20-7 RICHMOND\*
11/7 L 0-27 at Washington & Lee\*
11/14 W 7-6 VIRGINIA\*
11/26 W 6-0 VMI\*3

\*\*Played in Roanoke, Va.
\*\*Played in Roanoke, Va.
\*\*Played in Roanoke, Va.

#### 1937 (5-5)

9/18 W 27-7 ROANOKE COLLEGE
9/25 L 0-25 Duke\*1
10/2 L 0-27 at Tennessee
10/9 L 0-12 William & Mary\*2
10/16 L 7-13 at NC State\*
10/23 W 19-7 WASHINGTON & LEE\*
10/30 W 31-0 HAMPDEN-SYDNEY
11/6 L 7-12 at Richmond\*
11/13 W 14-7 at Virginia
11/25 W 12-6 VMI\*3

\*\*Played in Greensboro, N.C.

\*\*Played in Richmond, Va.

\*\*Played in Roanoke, Va.

#### 1938 (3-5-2)

Coach: Henry B. Redd 9/17 W 33-0 EMORY & HENRY 9/24 L 0-18 Duke\*1 10/1 L 0-39 at Army 10/8 W 27-0 William & Mary\*2 10/15 L 6-14 VIRGINIA 10/22 L 0-6 at Washington & Lee\* 10/29 W 7-0 NC STATE\* 11/5 I 0-7 at North Carolina\* 11/11 T 0-0 at Richmond\* 2-2 VMI\*3 11/24 T 1Played in Greensboro, N.C. 2Played in Richmond, Va. 3Played in Roanoke, Va.

#### 1939 (4-5-1)

Coach: Henry B. Redd 9/23 W 26-0 RANDOLPH-MACON 9/30 L 0-20 at Marshall I 6-13 North Carolina\*1 10/7 10/14 T 6-6 William & Mary\*2 10/21 W 28-0 CENTRE 10/28 L 0-6 Washington & Lee\*3 11/4 W 20-7 FURMAN\* 11/11 L 0-13 at Richmond\* 11/18 W 13-0 at Virginia 11/30 L 7-19 VMI\*4 <sup>1</sup>Played in Norfolk, Va. <sup>2</sup>Played in Richmond, Va. <sup>3</sup>Played in Lynchburg, Va.

<sup>4</sup>Played in Roanoke, Va.

## 1940s

#### 1940 (5-5)

Coach: Henry B. Redd
9/21 W 34-12 CATAWBA
9/28 L 7-13 at Marshall
10/5 L 7-13 RICHMOND\*
10/12 L 13-20 William & Mary\*
10/19 L 4-46 at Georgetown
10/26 W 21-0 Washington & Lee\*2
11/2 W 6-0 Virginia³
11/9 W 38-21 FURMAN\*
11/16 W 10-6 at Centre

11/21 L 0-14 VMI\*4

<sup>1</sup>Played in Richmond, Va.

<sup>2</sup>Played in Lynchburg, Va.

<sup>3</sup>Played in Norfolk, Va.

<sup>4</sup>Played in Roanoke, Va.

9/20 W 22-2 CATAWBA

#### **1941 (6-4)** Coach: James R. Kitts

L 14-37 Kentucky<sup>1</sup> 9/27 10/4 W 3-0 GEORGETOWN 10/11 L 7-16 William & Mary\*2 10/18 W 16-0 at Davidson\* 10/25 W 13-3 Washington & Lee\*3 11/1 L 0-34 Virginia4 11/8 W 14-13 NC State\*5 11/20 L 10-15 VMI\*6 11/29 W 13-0 RICHMOND\* <sup>1</sup>Played in Louisville, Ky. <sup>2</sup>Played in Richmond, Va. <sup>3</sup>Played in Lynchburg, Va. <sup>4</sup>Played in Norfolk, Va. <sup>5</sup>Played in Winston-Salem, N.C. <sup>6</sup>Played in Lynchburg, Va.

#### 1942 (7-2-1)

Coaches: S.D. Tilson/H.M. McEver 9/19 W 28-14 CATAWBA 9/26 W 7-6 at Furman\* 10/3 L 7-21 WILLIAM & MARY\* 10/10 W 16-0 DAVIDSON\* 10/17 T 21-21 Kentucky¹ 10/24 W 19-6 Washington & Lee\*² 10/31 W 20-14 Virginia³ 11/7 W 16-7 at Richmond\*

11/7 W 16-7 at Richmond\* 11/14 L 7-19 at Army 11/26 W 20-6 VMI\*4 <sup>1</sup>Played in Roanoke, Va.

W 20-6 VMI\*4

1 Played in Roanoke, Va.
2 Played in Lynchburg, Va.
3 Played in Norfolk, Va.
4 Played in Roanoke, Va.

## **1945 (2-6)**Coach: H.M. McEver

#### 1946 (3-4-3)

Coach: James R. Kitts
9/28 T 14-14 at North Carolina\*
10/15 T 21-21 Virginia\*
10/12 L 0-49 at William & Mary\*
10/18 L 0-6 at Maryland\*
10/26 W 14-6 NC STATE\*
11/2 L 7-14 CLEMSON\*
11/9 W 13-7 Washington & Lee\*2
11/16 T 7-7 at Richmond\*

## 11/28 W 20-7 VMI\*3 Sun Bowl (El Paso, Texas)

L 6-18 Cincinnati
<sup>1</sup>Played in Roanoke, Va.
<sup>2</sup>Played in Lynchburg, Va.
<sup>3</sup>Played in Roanoke, Va.

#### 1947 (4-5)

Coach: James R. Kitts

9/27 W 20-6 FURMAN\* 10/4 L 7-41 Virginia¹ 10/11 L 7-21 William & Mary\*² 10/18 L 0-40 at Army 10/25 L 19-21 MARYLAND\*

10/25 L 19-21 MARYLAND\* 10/31 W 42-6 at GEORGE-WASH\* 11/8 W 27-14 Washington & Lee\*<sup>3</sup> 11/15 W 26-14 RICHMOND\*

149



## YEAR-BY-YEAR SCORES & RESULTS

11/27	L 14-28 VMI*4
	<sup>1</sup> Played in Roanoke, Va.
	<sup>2</sup> Played in Richmond, Va.
	<sup>3</sup> Played in Lynchburg, Va.
	<sup>4</sup> Played in Roanoke, Va.

#### 1948 (0-8-1)

Coach: Robert C. McNeish 9/25 L 0-13 GEORGE-WASH\* L 0-28 Virginia<sup>1</sup> 10/9 L 0-28 Maryland\*2 10/16 L 0-30 WILLIAM & MARY\* 10/23 L 0-7 Duke\*3 10/30 L 7-49 at Army 11/6 L 7-14 Washington & Lee\*4 11/13 T 7-7 at Richmond\* 11/25 L 7-33 VMI\*5 <sup>1</sup>Played in Roanoke, Va. <sup>2</sup>Played in Washington, D.C. <sup>3</sup>Played in Roanoke, Va.

<sup>4</sup>Played in Lynchburg, Va.

<sup>5</sup>Played in Roanoke, Va.

#### 1949 (1-7-2)

Coach: Robert C. McNeish L 14-33 Quantico1 L 7-34 MARYLAND\* L 13-39 at William & Mary\* 10/8 L 0-26 Virginia<sup>2</sup> 10/15 L 14-24 GEORGE-WASH\* 10/22 L 7-55 at Duke\* 10/29 L 13-14 NC State\*3 11/5 T 6-6 Washington & Lee\*4 11/12 W 28-13 at Richmond\* 11/24 T 28-28 VMI\*5 <sup>1</sup>Played in Alexandria, Va. <sup>2</sup>Played in Roanoke, Va.

<sup>3</sup>Played in Norfolk, Va.

<sup>4</sup>Played in Lynchburg, Va.

<sup>5</sup>Played in Roanoke, Va.

## 1950s

#### 1950 (0-10)

Coaches: Robert C. McNeish/Allan M. Learned

9/30 L 21-61 QUANTICO 10/7 L 6-45 Virginia<sup>1</sup> 10/13 L 7-42 at GEORGE-WASH\* 10/21 L 0-54 WILLIAM & MARY\* 10/28 I 6-34 at NC State\* 11/4 L 7-25 at Washington & Lee\* 11/11 L 12-32 RICHMOND\* 11/18 L 6-47 Duke\*2 11/23 L 0-27 VMI\*3 12/2 L 7-63 at Maryland\* <sup>1</sup>Played in Roanoke, Va. <sup>2</sup>Played in Winston-Salem, N.C.

<sup>3</sup>Played in Roanoke, Va.

Coach: Frank O. Moseley 9/15 W 18-12 Marshall L 20-32 DAVIDSON\* 9/29 10/6 L 0-33 Virginia<sup>2</sup> 10/12 L 13-38 GEORGE-WASH\*3 10/20 L 6-55 Duke\*4 10/27 L 14-19 NC STATE\* 11/3 L 0-60 Washington & Lee\*5 11/10 L 7-28 at William & Mary\* 11/17 W 20-14 RICHMOND\* 11/22 L 7-20 VMI\*6 <sup>1</sup>Played in Bluefield, W.Va. <sup>2</sup>Played in Roanoke, Va. <sup>3</sup>Played in Alexandria, Va. <sup>4</sup>Played in Norfolk, Va.

<sup>5</sup>Played in Richmond, Va.

<sup>6</sup>Played in Roanoke, Va.

Coach: Frank O. Moseley 9/13 W 19-14 Marshall<sup>1</sup> W 27-14 at Davidson' W 14-7 at The Citadel\* 9/27 10/4 L 0-42 Virginia<sup>2</sup> 10/11 L 0-33 at Alabama 10/18 L 0-6 GEORGE-WASH\* 10/25 L 27-34 at Washington & Lee\* 11/1 W 20-2 at Richmond\* 11/8 L 15-35 WILLIAM & MARY 11/15 L 7-27 at West Virginia\* 11/27 W 26-7 VMI\*3 <sup>1</sup>Played in Bluefield, W.Va. <sup>2</sup>Played in Roanoke, Va. <sup>3</sup>Played in Roanoke, Va.

#### 1953 (5-5)

Coach: Frank O. Moseley 9/19 W 7-0 Marshall<sup>1</sup> W 20-6 at Virginia L 13-20 at Rutgers 10/3 10/10 W 21-7 RICHMOND\* 10/17 L 7-13 at William & Mary 10/24 W 32-12 WASHINGTON & LFF\* 10/30 W 22-0 The Citadel\*2 11/7 L 7-12 West Virginia\*3 11/13 L 0-26 at Miami 11/26 L 13-28 VMI\*4 <sup>1</sup>Played in Bluefield, W.Va. <sup>2</sup>Played in Roanoke, Va. <sup>3</sup>Played in Bluefield, W.Va. <sup>4</sup>Played in Roanoke, Va.

#### 1954 (8-0-1)

Coach: Frank O. Moseley

9/18 W 30-21 NC STATE

W 32-0 Wake Forest1 9/25 W 18-7 at Clemson 10/16 W 19-12 at Richmond\* 10/23 W 6-0 Virginia<sup>2</sup> 10/30 T 7-7 WILLIAM & MARY\* W 20-13 at GEORGE-WASH\* 11/5 11/13 W 20-6 WAYNESBURG 11/25 W 46-9 VMI\*3 <sup>1</sup>Played in Richmond Va <sup>2</sup>Played in Roanoke, Va. 3Played in Roanoke, Va.

#### 1955 (6-3-1) Coach: Frank O. Moseley

L 0-13 at Wake Forest 9/24 W 33-0 at Pennsylvania 10/1 W 14-7 at William & Mary\* 10/8 W 24-20 at Florida State 10/15 T 7-7 RICHMOND\* 10/22 W 17-13 Virginia1 10/29 L 7-13 GEORGE-WASH\* 11/5 L 16-21 Clemson<sup>2</sup> 11/12 W 34-26 NC State3 11/24 W 39-13 VMI\*4 <sup>1</sup>Played in Roanoke, Va. <sup>2</sup>Played in Roanoke, Va. <sup>3</sup>Played in Bluefield, W.Va. <sup>4</sup>Played in Roanoke, Va.

#### 1956 (7-2-1)

Coach: Frank O. Moseley W 37-2 East Carolina<sup>1</sup> 9/22 L 14-21 at Tulane 9/29 W 35-6 NC State<sup>2</sup> W 20-7 at Florida State 10/13 W 34-7 WILLIAM & MARY\* 10/20 W 46-14 at Richmond\* 10/27 W 14-7 Virginia<sup>3</sup> L 6-21 at Clemson 11/3 11/10 T 13-13 WAKE FOREST 11/22 W 45-0 VMI\*4

<sup>1</sup>Played in Bluefield, W.Va.

<sup>2</sup>Played in Norfolk, Va.

3Played in Roanoke, Va.

<sup>4</sup>Played in Roanoke, Va.

Coach: Frank O. Moseley

9/20 W 14-13 at Tulane L 0-14 at West Virginia\* 10/5 L 7-13 at William & Mary\* 10/12 W 21-14 VILLANOVA 10/19 L 7-38 Virginia<sup>1</sup> 10/26 L 7-20 at Florida State W 42-7 RICHMOND\* 11/2 11/9 W 10-3 at Wake Forest 11/16 L 0-12 NC State<sup>2</sup> 11/28 L 6-14 VMI\*3 <sup>1</sup>Played in Richmond, Va. <sup>2</sup>Played in Roanoke, Va. 3Played in Roanoke, Va.

#### 1958 (5-4-1) Coach: Frank O. Moseley

9/20 W 28-12 West Texas State<sup>1</sup> <sup>4</sup>Played in Roanoke, Va. I 6-13 Wake Forest<sup>2</sup> W 27-15 WILLIAM & MARY\* 10/11 W 22-13 Virginia<sup>3</sup> 10/18 L 0-28 at Florida State 10/25 L 20-21 West Virginia\*4 11/1 T 14-14 at NC State 11/8 W 27-23 RICHMOND\* 11/15 L 0-41 at Southern Miss 11/27 W 21-16 VMI\*5 <sup>1</sup>Played in Roanoke, Va. <sup>2</sup>Played in Norfolk, Va. <sup>3</sup>Played in Roanoke, Va. <sup>4</sup>Played in Richmond, Va. <sup>5</sup>Played in Roanoke, Va.

#### 1959 (6-4)

9/26

Coach: Frank O. Moseley 1964 (6-4) 9/19 L 13-15 NC State1 Coach: Jerry Claiborne L 18-27 at Wake Forest 9/19 W 18-14 at Tampa W 20-14 William & Mary\*2 L 21-38 Wake Forest<sup>1</sup> 10/10 L 6-7 FLORIDA STATE 10/3 L 17-20 at Virginia 10/17 W 40-14 Virginia<sup>3</sup> 10/24 W 24-14 at Villanova 10/31 W 51-29 RICHMOND\* W 26-21 at West Texas State 11/14 W 12-0 at West Virginia\* 11/7 W 28-19 NC STATE 11/26 I 12-37 VMI\*4 11/14 L 15-20 at Syracuse <sup>1</sup>Played in Norfolk, Va. 11/26 W 35-13 VMI\*2 <sup>2</sup>Played in Roanoke, Va. 1 Played in Roanoke, Va. 3Played in Richmond, Va. <sup>4</sup>Played in Roanoke, Va.

## 1960s

#### 1960 (6-4)

Coach: Frank O. Moseley 9/17 L 14-29 at NC State W 15-0 West Virginia\*1 L 7-13 at Clemson W 22-13 WAKE FOREST 10/15 W 27-0 at William & Marv 10/22 W 40-6 Virginia<sup>2</sup> 10/29 W 20-0 at Richmond\* 11/5 L 7-9 DAVIDSON\* 11/11 L 8-21 at GEORGE-WASH\* 11/24 W 13-12 VMI\*3 <sup>1</sup>Played in Richmond, Va. <sup>2</sup>Played in Roanoke, Va. <sup>3</sup>Played in Roanoke, Va.

#### 1961 (4-5)

Coach: Jerry Claiborne 9/16 W 20-6 William & Mary\*1 L 0-28 at West Virginia\* 10/14 L 14-27 at Tulane 10/21 W 20-0 Virginia<sup>2</sup> 10/28 W 10-7 FLORIDA STATE 11/4 L 0-11 at Richmond\* 11/11 L 15-24 at Wake Forest 11/17 W 14-3 GEORGE WASH\* 11/23 L 0-6 VMI\*3 <sup>1</sup>Played in Roanoke, Va.

<sup>2</sup>Played in Roanoke, Va. <sup>3</sup>Played in Roanoke, Va.

#### 1962 (5-5)

Coach: Jerry Claiborne 9/15 L 0-3 at William & Mary\* W 15-14 GEORGE-WASH\*1 L 0-14 West Virginia\*2 W 20-15 Virginia<sup>3</sup> 10/6 10/13 W 13-7 RIČHMOND\* 10/20 L 12-20 at Army 10/27 L 7-20 at Florida State 11/3 W 24-22 at Tulane 11/10 W 37-8 WAKE FOREST 11/22 L 9-14 VMI\*4 <sup>1</sup>Played in Roanoke, Va. <sup>2</sup>Played in Richmond, Va. <sup>3</sup>Played in Roanoke, Va.

1963 (8-2) Southern Champs Coach: Jerry Claiborne L 14-33 at Kentucky W 27-0 at Wake Forest W 10-0 Virginia<sup>1</sup> 10/11 W 22-8 at GEORGE-WASH\* 10/19 W 28-13 WILLIAM & MARY\* 10/26 W 31-23 at Florida State W 14-13 at Richmond\* L 7-13 at NC State 11/16 W 28-3 at West Virginia\* 11/28 W 35-20 VMI\*2 <sup>1</sup>Played in Roanoke, Va. <sup>2</sup>Played in Roanoke, Va.

10/10 W 33-0 GEORGE-WASH\* 10/17 L 10-23 WEST VIRGINIA\* 10/24 W 20-11 FLORIDA STATE 10/31 W 27-20 at William & Mary 2Played in Roanoke, Va.

#### 1965 (7-3)

Coach: Jerry Claiborne 9/18 W 12-3 Wake Forest1 W 25-7 at Richmond W 9-7 WILLIAM & MARY 10/9 W 17-12 at GEORGE-WASH 10/16 L 10-21 at Vanderbilt 10/23 W 22-14 VIRGINIA 10/30 L 6-7 at Florida State 11/6 L 22-31 at West Virginia 11/13 W 21-19 VILLANOVA 11/25 W 44-13 VMI2 <sup>1</sup>Played in Roanoke, Va. <sup>2</sup>Played in Roanoke, Va. 1966 (8-2-1)

Coach: Jerry Claiborne 9/17 L 0-13 at Tulane W 49-0 GEORGE-WASH T 13-13 WEST VIRGINIA 10/1 10/8 W 7-0 at Kentucky 10/15 W 21-6 Vanderbilt1 10/22 W 24-7 at Virginia 10/29 W 23-21 FLORIDA STATE 11/5 W 11-0 at Wake Forest 11/12 W 20-18 at William & Mary 11/24 W 70-12 VMI<sup>2</sup> Liberty Bowl (Memphis, Tenn.) 12/10 L 7-14 Miami

<sup>1</sup>Played in Richmond, Va.

<sup>2</sup>Played in Roanoke, Va.

#### 1967 (7-3)

Coach: Jerry Claiborne W 13-3 at Tampa 9/23 W 31-7 WILLIAM & MARY W 15-3 at Kansas State 9/30 10/7 W 3-0 VILLANOVA 10/14 W 24-14 at Kentucky 10/21 W 45-14 RICHMOND 10/28 W 20-7 at West Virginia 11/4 L 7-14 MIAMI 11/11 L 15-38 at Florida State 11/23 L 10-12 VMI1 <sup>1</sup>Played in Roanoke, Va.

#### 1968 (7-4) Coach: Jerry Claiborne

9/21 L 7-14 Alabama<sup>1</sup> 9/28 W 12-0 at William & Mary 10/5 L 19-34 KANSAS STATE 10/12 W 7-6 WAKE FOREST 10/18 L 8-13 at Miami 10/26 W 27-12 WEST VIRGINIA 11/2 W 40-22 at Florida State 11/9 W 31-18 RICHMOND 11/16 W 17-6 at South Carolina 11/28 W 55-6 VMI2 Liberty Bowl (Memphis, Tenn.) 12/14 L 17-34 Mississippi <sup>1</sup>Played in Birmingham, Ala. <sup>2</sup>Played in Roanoke, Va.

#### 1969 (4-5-1)

Coach: Jerry Claiborne 9/20 L 13-17 ALABAMA L 10-16 at Wake Forest 9/27 10/4 L 10-17 at Richmond 10/11 L 6-7 KENTUCKY 10/18 L 16-17 SOUTH CAROLINA 10/25 W 21-7 at Buffalo 11/1 W 48-7 William & Marv 11/8 T 10-10 FLORIDA STATE 11/15 W 48-12 Duke<sup>2</sup> 11/27 W 52-0 VMI<sup>3</sup> <sup>1</sup>Played in Roanoke, Va. <sup>2</sup>Played in Norfolk, Va.

<sup>3</sup>Played in Roanoke, Va.

## 1970s

#### 1970 (5-6)

Coach: Jerry Claiborne 9/12 L 0-7 VIRGINIA 9/19 L 18-51 Alabama<sup>1</sup> L 20-21 MEMPHIS L 7-24 at South Carolina 10/10 L 9-28 at Wake Forest 10/17 W 17-14 TUI SA 10/24 W 31-14 BUFFALO 10/31 W 35-14 at William & Mary 11/7 W 34-7 VILLANOVA 11/14 L 8-34 at Florida State 11/21 W 20-14 VMI<sup>2</sup> <sup>1</sup>Played in Birmingham, Ala. <sup>2</sup>Played in Roanoke, Va.

#### 1971 (4-7)

Coach: Charlie Coffey L 9-20 WAKE FOREST 9/18 16-24 at Oklahoma State 3-17 FLORIDA STATE 10/9 L 39-46 at Tulsa 10/16 W 41-30 WILLIAM & MARY 10/23 W 37-29 OHIO 10/30 L 27-33 at Kentucky 11/6 W 6-0 at Virginia 11/13 L 29-56 at Houston 11/20 L 8-17 SOUTHERN MISS 11/27 W 34-0 VMI1 <sup>1</sup>Played in Roanoke, Va.













#### 1972 (6-4-1) Coach: Charlie Coffey

9/16 L 20-24 at Virginia 9/23 L 15-27 at Florida State

9/30 W 13-10 SMU T 27-27 HOUSTON 10/7

10/14 W 34-32 OKLAHOMA STATE 10/21 W 53-21 at Ohio

10/28 L 16-17 William & Mary<sup>1</sup> 11/4 W 27-14 SOUTHERN MISS

11/11 W 45-20 SOUTH CAROLINA 11/18 L 13-52 at Alabama 11/25 W 44-9 at Wake Forest

<sup>1</sup>Played in Richmond, Va. 1973 (2-9)

Coach: Charlie Coffey

L 24-31 WILLIAM & MARY 9/8 L 26-31 at Kentucky 9/15

L 10-24 at West Virginia 9/29 L 6-37 at SMU

L 24-27 SOUTH CAROLINA 10/6

10/12 L 27-54 at Houston 10/20 W 27-15 VIRGINIA

10/27 L 6-77 at Alabama 11/3 L 16-49 at Memphis

11/10 W 36-13 FLORIDA STATE 11/17 L 21-22 VMI

#### 1974 (4-7)

Coach: Jimmy Sharpe 9/14 L 7-38 KENTUCKY

9/21 L 25-28 at SMU L 12-49 HOUSTON 9/28

L 17-22 VMI1 10/5 10/12 W 31-17 at South Carolina

10/19 L 27-28 at Virginia 10/26 W 41-7 RICHMOND

11/1 L 7-14 at Miami

11/9 W 34-15 at William & Mary 11/16 W 56-21 at Florida State

11/23 L 21-22 WEST VIRGINIA <sup>1</sup>Played in Richmond, Va.

#### 1975 (8-3)

Coach: Jimmy Sharpe

9/13 L 8-27 at Kentucky 9/20 I 11-17 at Kent State W 21-9 RICHMOND 9/27

10/4 W 23-16 at Auburn

10/11 W 13-10 FLORIDA STATE 10/18 W 24-17 VIRGINIA

10/25 L 7-10 at West Virginia

11/1 W 24-7 William & Mary1

11/8 W 34-28 at Houston 11/15 W 33-0 VMI

11/22 W 40-10 WAKE FOREST <sup>1</sup>Played in Norfolk, Va.

#### 1976 (6-5)

Coach: Jimmy Sharpe 9/4 W 23-6 at Wake Forest

9/11 L 0-19 at Texas A&M 9/18 W 16-7 SOUTHERN MISS

L 15-27 WILLIAM & MARY 10/2

10/9 W 37-7 VMI<sup>1</sup> 10/16 W 14-10 at Virginia

10/23 W 42-14 KENT STATE 10/30 W 24-7 WEST VIRGINIA

11/6 L 31-35 TULSA

11/13 L 0-16 at Richmond

11/20 L 21-28 at Florida State

<sup>1</sup>Played in Richmond, Va.

#### 1977 (3-7-1)

Coach: Jimmy Sharpe 9/17 L 6-27 TEXAS A&M

L 20-21 at Memphis

10/1 L 13-31 CLEMSON 10/8 W 17-8 William & Marv1

10/15 T 14-14 VIRGINIA 10/22 L 14-17 at Richmond 10/29 L 0-32 at Kentucky

11/5 L 21-23 FLORIDA STATE

11/12 L 14-20 at West Virginia 11/19 W 28-10 WAKE FOREST 11/26 W 27-7 VMI <sup>1</sup>Played in Richmond, Va.

#### 1978 (4-7)

Coach: Bill Dooley L 33-35 TULSA 9/16 W 28-6 at Wake Forest

L 7-18 AUBURN 9/23 W 22-19 WILLIAM & MARY 9/30

10/7 L 7-38 at Clemson 10/14 W 16-3 WEST VIRGINIA 10/21 L 7-17 at Virginia

10/28 L 0-35 at Alabama 11/4 I 0-28 KENTUCKY 11/11 L 14-24 at Florida State

11/18 W 28-2 VMI

#### 1979 (5-6)

Coach: Bill Dooley

W 15-14 at Louisville 9/8 9/15 W 41-32 APPALACHIAN STATE

W 35-14 WILLIAM & MARY L 10-17 FLORIDA STATE 9/29

L 14-19 WAKE FOREST 10/6 10/13 I 0-21 CLFMSON 10/20 W 34-0 RICHMOND

10/27 L 7-31 at Alabama L 23-34 at West Virginia 11/10 L 18-20 at Virginia

11/17 W 27-20 VMI

## 1980s

#### 1980 (8-4)

W 16-7 at Wake Forest 9/6

9/13 W 35-7 ETSU

9/20 W 7-3 WILLIAM & MARY W 38-6 JAMES MADISON 9/27

10/4 L 10-13 at Clemson

10/11 W 34-7 RHODE ISLAND 10/18 W 30-0 VIRGINIA

10/25 L 7-18 at Richmond 11/1 W 34-11 WEST VIRGINIA 11/8

L 7-31 at Florida State 11/15 W 21-6 VMI<sup>1</sup>

Peach Bowl (Atlanta, Ga.) 1/2

L 10-20 Miami

<sup>1</sup>Played in Norfolk, Va.

#### 1981 (7-4)

Coach: Bill Dooley

9/12 W 28-12 RICHMOND

W 47-3 WILLIAM & MARY 9/19 W 30-14 WAKE FOREST 9/26

10/3 W 17-13 MEMPHIS 10/10 L 7-14 at Duke

10/17 L 6-27 at West Virginia

10/24 W 34-12 APPALACHIAN STATE

10/31 W 29-3 at Kentucky

11/14 L 14-21 at Miami 11/21 L 0-6 VMI

11/28 W 20-3 at Virginia

#### 1982 (7-4)

Coach: Bill Dooley

W 20-9 at Richmond 9/4 I 8-14 MIAMI 9/18

W 47-3 WILLIAM & MARY 9/25

10/2 L 10-13 WAKE FOREST

10/9 W 22-21 at Duke 10/16 L 6-16 WEST VIRGINIA

10/23 W 34-0 APPALACHIAN STATE 10/30 W 29-3 KENTUCKY

11/13 L 0-45 at Vanderbilt 11/20 W 14-3 VMI1 11/25 W 21-14 VIRGINIA

### 1983 (9-2)

Coach: Bill Dooley

9/10 L 6-13 WAKE FOREST

<sup>1</sup>Played in Norfolk, Va.

9/17 W 17-10 at Memphis 9/24

W 28-0 VMI W 31-0 LOUISVILLE 10/1

10/8 W 27-14 DUKE 10/15 L 0-13 at West Virginia

10/22 W 38-0 RICHMOND 10/29 W 59-21 WILLIAM & MARY

11/5 W 26-10 at Tulane 11/12 W 21-10 VANDERBILT 11/19 W 48-0 at Virginia

#### 1984 (8-4)

Coach: Bill Dooley

W 21-20 at Wake Forest L 7-14 WEST VIRGINIA

W 21-13 RICHMOND 9/22 9/29 I 23-26 VIRGINIA 10/6 W 54-7 VMI1

10/13 W 27-0 DUKE 10/20 W 38-14 WILLIAM & MARY

10/27 W 9-7 at Temple 11/3 W 13-6 TULANE

11/10 L 10-17 at Clemson 11/17 W 23-3 at Vanderbilt

Independence Bowl (Shreveport, La.)

12/15 L 7-23 Air Force <sup>1</sup>Played in Norfolk, Va.

#### 1985 (6-5)

Coach: Bill Dooley

8/31 L 14-31 at Cincinnati L 14-24 RICHMOND L 17-20 CLEMSON 9/14

9/28 W 24-14 SYRACUSE 10/5 L 9-24 at West Virginia

10/12 W 40-10 WILLIAM & MARY 10/19 W 28-10 at Virginia

10/26 L 18-35 at Florida 11/2 W 31-10 MFMPHIS

11/9 W 41-17 LOUISVILLE 11/16 W 38-24 at Vanderbilt

#### 1986 (10-1-1)\*

Coach: Bill Dooley

L 20-24 CINCINNATI 9/6 9/13 W 20-14 at Clemson 9/20 W 26-17 at Syracuse

W 37-10 ETSU W 13-7 WEST VIRGINIA 10/4

10/11 T 27-27 SOUTH CAROLINA 10/18 F, 13-29<sup>F</sup> Temple<sup>1</sup>

10/25 W 42-10 VIRGINIA 11/1 W 17-15 KENTUCKY

11/8 W 17-10 at Richmond 11/15 W 29-21 VANDERBILT

Peach Bowl (Atlanta, Ga.)

12/31 W 25-24 NC State

<sup>1</sup>Played in Norfolk, Va. FTemple forfeited due to ineligible player

#### 1987 (2-9)

Coach: Frank Beamer

9/12 L 10-22 CLEMSON 9/19 L 13-14 at Virginia

9/26 L 21-35 SYRACUSE 10/3 W 31-11 NAVY

10/10 L 10-40 at South Carolina 10/17 L 23-32 EAST CAROLINA

10/24 L 38-57 at Tulane 10/31 L 7-14 at Kentucky

11/7 L 16-28 at West Virginia 11/14 I 13-97 at Miami 11/21 W 21-20 CINCINNATI

1988 (3-8) Coach: Frank Beamer

L 7-40 at Clemson 9/3 9/10 W 27-16 EAST CAROLINA 9/17 L 13-35 at Southern Miss L 0-35 at Syracuse

L 10-22 WEST VIRGINIA L 24-26 SOUTH CAROLINA 10/8 10/15 W 41-14 at Cincinnati

10/29 L 10-16 VIRGINIA

11/5 L 3-13 at Louisville

11/12 L 14-41 at Florida State 11/19 W 27-6 JAMES MADISON

#### 1989 (6-4-1)

Coach: Frank Beamer

9/2 W 29-3 AKRON T 17-17 at South Carolina 9/16 I 7-27 CLEMSON

9/23 W 23-0 TEMPLE

10/7 W 12-10 at West Virginia 10/14 L 7-41 FLORIDA STATE 10/21 L 10-14 at East Carolina

10/28 W 30-13 TULANE 11/4 W 18-0 VANDERBILT 11/11 L 25-32 at Virginia

11/18 W 25-23 at NC State

## 1990s

#### 1990 (6-5)

Coach: Frank Beamer L 13-20 at Maryland 9/1 9/8 W 21-7 BOWLING GREEN 9/15 W 24-23 at East Carolina L 24-35 SOUTH CAROLINA 9/22

9/29 L 28-39 at Florida State 10/6 W 26-21 WFST VIRGINIA 10/20 L 28-31 at Temple

10/27 W 20-16 SOUTHERN MISS 11/3 W 20-16 NC STATE 11/10 L 3-6 at Georgia Tech

#### 1991 (5-6, 1-0)

11/24 W 38-13 VIRGINIA

Coach: Frank Beamer

8/31 W 41-12 JAMES MADISON 9/7 I 0-7 at NC State L 21-28 at South Carolina 9/21 9/28 L 17-27 at Oklahoma W 20-14 at West Virginia\*

10/12 I 20-33 Florida State<sup>1</sup> 10/19 W 56-9 CINCINNATI 10/26 W 41-13 LOUISVILLE

11/9 W 42-24 AKRON 11/16 L 17-24 EAST CAROLINA 11/23 I 0-38 at Virginia

#### <sup>1</sup>Played in Orlando, Fla.

1992 (2-8-1, 1-4)

Coach: Frank Beamer 9/5 W 49-20 JAMES MADISON 9/12 I 27-30 at Fast Carolina

9/19 W 26-7 at Temple\*

9/26 L 7-16 WEST VIRGINIA\* 10/10 L 17-21 at Louisville

10/17 T 13-13 NC STATE

11/21 L 38-41 VIRGINIA

10/24 L 23-43 MIAMI\* 10/31 L 49-50 at Rutgers\* 11/7 L 9-28 at Syracuse\* 11/14 L 12-13 SOUTHERN MISS

1993 (9-3, 4-3) Coach: Frank Beamer W 33-16 BOWLING GREEN 9/4 W 63-21 at Pittsburgh\* 9/11 9/18 L 2-21 at Miami\*

9/25 W 55-28 MARYLAND 10/2 L 13-14 at West Virginia 10/16 W 55-7 TEMPLE\* 10/23 W 49-42 RUTGERS\*

10/30 W 31-12 EAST CAROLINA 11/6 L 34-48 at Boston College 11/13 W 45-24 SYRACUSE\*

Independence Bowl (Shreveport, La.)

11/20 W 20-17 at Virginia

12/31 W 45-20 Indiana

#### 1994 (8-4, 5-2)

VIRGINIA TECH HOKIES

Coach: Frank Beamer

W 34-7 ARKANSAS STATE 9/3 W 24-14 at Southern Miss 9/17

W 12-7 at Boston College\* W 34-6 WEST VIRGINIA\* 9/22

10/1 L 20-28 at Syracuse\* 10/8 W 41-13 TEMPLE\*

10/15 W 27-20 at East Carolina 10/22 W 45-7 PITTSBURGH\* 10/29 L 3-24 at Miami\* 11/12 W 41-34 RUTGERS\*

11/19 L 23-42 VIRGINIA

Gator Bowl (Gainesville, Fla.) 12/30 | 23-45 Tennessee

#### 1995 (10-2, 6-1) **BIG EAST Champs**

Coach: Frank Beamer L 14-20 BOSTON COLLEGE\*

9/16 L 0-16 CINCINNATI W 13-7 MIAMI\* 9/23 9/30

W 26-16 at Pittsburgh\* 10/7 W 14-0 at Navy 10/14 W 77-27 AKRON

10/21 W 45-17 at Rutgers\* 10/28 W 27-0 at West Virginia\*

11/4 W 31-7 SYRACUSE\* 11/11 W 38-16 Temple\*1 11/18 W 36-29 at Virginia

Sugar Bowl (New Orleans, La.) 12/31 W 28-10 Texas <sup>1</sup>Played in Washington, D.C.

## 1996 (10-2, 6-1)

**BIG EAST Champs** Coach: Frank Beamer W 21-18 at Akron 9/7 9/14 W 45-7 at Boston College\*

9/21 W 30-14 RUTGERS\* L 21-52 at Syracuse\* 10/12 W 38-0 TEMPLE\*

10/26 W 34-17 PITTSBURGH\* 11/2 W 47-16 LA-LAFAYETTE

11/9 W 35-14 FAST CAROLINA 11/16 W 21-7 at Miami\* 11/23 W 31-14 WEST VIRGINIA\*

11/29 W 26-9 VIRGINIA Orange Bowl (Miami Gardens, Fla.)

#### 19/31 | 91-41 Nebraska

1997 (7-5, 5-2) Coach: Frank Beamer

8/30 W 59-19 at Rutgers\* W 31-3 SYRACUSE\* 9/13 9/20 W 23-13 at Temple\*

W 50-0 ARKANSAS STATE 9/97 L 17-24 MIAMI UNIVERSITY 10/4

10/11 W 17-7 BOSTON COLLEGE\* 10/25 L 17-30 at West Virginia\* 11/1 W 37-0 HAR

11/8 W 27-25 MIAMI\* 11/22 L 23-30 at Pittsburgh\* 11/29 L 20-34 at Virginia Gator Bowl (Jacksonville, Fla.)

#### L 3-42 North Carolina 1/1

1998 (9-3, 5-2) Coach: Frank Beamer 9/5 W 38-3 EAST CAROLINA W 37-0 9/12 at Clemson W 27-20 (OT) at Miami\* 9/19 PITTSBURGH\* 9/26 W 27-7 10/8 W 17-0 at Boston College\*

TEMPLE\* 10/17 L 24-28 10/24 W 41-0 at UAB 10/31 W 27-13 WEST VIRGINIA\* 11/14 L 26-28 at Syracuse\* 11/21 W 47-7 **RUTGERS\*** 

11/28 L 32-36 VIRGINIA Music City Bowl (Nashville, Tenn.) 12/29 W 38-7 Alabama

## YEAR-BY-YEAR SCORES & RESULTS

#### 1999 (11-1, 7-0) **BIG EAST Champs**

Coach: Frank Beamer W 47-0 JAMES MADISON W 31-10 UAB 9/11

W 31-11 CLEMSON 9/23 10/2 W 31-7 at Virginia 10/9 W 58-20 at Rutgers\* 10/16 W 62-0 SYRACUSE

10/30 W 30-17 at Pittsburgh\* 11/6 W 22-20 at West Virginia\* 11/13 W 43-10 MIAMI\*

11/20 W 62-7 at Temple\* 11/26 W 38-14 BOSTON COLLEGE\*

Sugar Bowl (New Orleans, La.) L 29-46 Florida State

## 2000s

#### 2000 (11-1, 6-1)

Coach: Frank Beamer 8/27 GEORGIA TECH (canc.)

W 52-23 AKRON 9/2 9/7 W 45-28 at East Carolina 9/16 W 49-0 RUTGERS\*

9/30 W 48-34 at Boston College\* W 35-13 TEMPLE\* 10/12 W 48-20 WEST VIRGINIA\*

10/21 W 22-14 at Syracuse' 10/28 W 37-34 PITTSBURGH\* 11/4 L 21-41 at Miami\*

11/11 W 44-21 at UCF 11/25 W 42-21 VIRGINIA Gator Bowl (Jacksonville, Fla.)

W 41-20 Clemson

#### 2001 (8-4, 4-3)

Coach: Frank Beamer W 52-10 CONNECTICUT W 31-0 WESTERN MICHIGAN 9/8 9/22 W 50-0 at Rutgers\* W 46-14 UCF 9/29 W 35-0 at West Virginia\*

10/13 W 34-20 BOSTON COLLEGE\* 10/27 L 14-22 SYRACUSE 11/3 I 7-38 at Pittsburght

11/10 W 35-0 at Temple\* 11/17 W 31-17 at Virginia 12/1 L 24-26 MIAMI'

Gator Bowl (Jacksonville, Fla.) I 17-30 Florida State

#### 2002 (10-4, 3-4)

Coach: Frank Beamer 8/25 W 63-7 ARKANSAS STATE

W 26-8 LSU W 47-21 MARSHALL 9/19 W 13-3 at Texas A&M 9/21 at Western Michigan 9/28 W 30-0 10/10 W 28-23 at Boston College\* 10/19 W 35-14 **RUTGERS\*** 10/26 W 20-10 TEMPLE\* PITTSBURGH\* 11/2 | 21-28

L 42-50 (3OT) at Syracuse\* 11/9 11/20 L 18-21 WFST VIRGINIA\* 11/30 W 21-9 VIRGINIA

L 45-56 San Francisco Bowl (San Francisco. Calif.)

at Miami\*

12/31 W 20-13 Air Force

#### 2003 (8-5, 4-3)

12/7

Coach: Frank Beamer 8/31 W 49-28 UCF IAMES MADISON 9/6 W 43-0 9/18 W 35-19 TEXAS A&M

9/27 W 47-13 CONNECTICUT 10/4 W 48-22 at Rutgers'

SYRACUSE<sup>5</sup> 10/22 L 7-28 at West Virginia\* 11/1 W 31-7 MIAMI\* 11/8 L 28-31 at Pittsburgh\* 11/15 W 24-23 (OT) at Temple\* 11/22 L 27-34 BOSTON COLLEGE\* 11/29 L 21-35 at Virginia Insight Bowl (Phoenix, Ariz.)

California

#### 12/26 L 49-52 2004 (10-3) ACC Champs

Coach: Frank Beamer

8/28 L 13-24 Southern California<sup>1</sup> W 63-0 WESTERN MICHIGAN W 41-17 DUKE\* 9/18 L 16-17 NC STATE\* 9/25 10/2 W 19-13 WEST VIRGINIA

10/9 W 17-10 at Wake Forest\* 10/16 W 62-0 FLORIDA A&M 10/28 W 34-20 at Georgia Tech\* 11/6 W 27-24 at North Carolina\*

11/18 W 55-6 MARYLAND\* 11/27 W 24-10 VIRGINIA\* 12/4 W 16-10 at Miami\*

Sugar Bowl (New Orleans, La.) L 13-16 Auburn <sup>1</sup>Played in FedExField, Landover, Md.

#### 2005 (11-2, 7-1)

Coach: Frank Beame 9/4 W 20-16 at NC State\* 9/10 W 45-0 at Duke\*

9/17 W 45-0 OHIO 9/24 W 51-7 GEORGIA TECH\* 10/1 W 34-17 at West Virginia

W 41-14 MARSHALL 10/8 10/20 W 28-9 at Maryland\* 10/27 W 30-10 BOSTON COLLEGE\*

L 7-27 MIAMI\* 11/19 W 52-14 at Virginia\* 11/26 W 30-3 NORTH CAROLINA\*

L 22-27 Florida State1 Gator Bowl (Jacksonville, Fla.) W 35-24 Louisville <sup>1</sup>Played in Jacksonville, Fla.

#### 2006 (10-3, 6-2)

Coach: Frank Beamer

W 38-0 NORTHEASTERN 9/2 W 35-10 at North Carolina\* 9/9 W 36-0 DUKE\* W 29-13 CINCINNATI 9/23 L 27-38 GEORGIA TECH\* 9/30 10/12 L 3-22 at Boston College

10/21 W 36-6 SOUTHERN MISS 10/26 W 24-7 CLFMSON\* 11/4 W 17-10 at Miami\*

11/11 W 23-0 KENT STATE 11/18 W 27-6 at Wake Forest\* 11/25 W 17-0 VIRGINIA\*

Chick-fil-A Bowl (Atlanta, Ga.) 12/30 L 24-31 Georgia

#### 2007 (11-3, 7-1) ACC Champs

Coach: Frank Beamer

W 17-7 EAST CAROLINA L 7-48 at LSU 9/15 W 28-7 OHIO

W 44-3 WILLIAM & MARY 9/22 W 17-10 NORTH CAROLINA\* 9/29 W 41-23 at Clemson\*

10/13 W 43-14 at Duke\* 10/25 L 10-14 BOSTON COLLEGE\* W 27-3 at Georgia Tech\*

11/10 W 40-21 FLORIDA STATE\* 11/17 W 44-14 MIAMI\* 11/24 W 33-21 at Virginia\*

12/1 W 30-16 Boston College Orange Bowl (Miami Gardens, Fla.)

L 21-24 Kansas <sup>1</sup>Played in Jacksonville, Fla.



2008 (10-4, 5-3) ACC Champs

Coach: Frank Beamer 8/30 | 22-27 Fast Carolina<sup>1</sup> 9/6 W 24-7 FURMAN W 20-17 GEORGIA TECH\*

9/20 W 20-17 at North Carolina\* 9/27 W 35-30 at Nebraska W 27-13 WKU 10/4

10/18 L 23-28 at Boston College\* 10/25 L 20-30 at Florida State' 11/6 W 23-13 MARYLAND\* 11/13 L 14-16 at Miami\*

11/22 W 14-3 DUKE\*

11/29 W 17-14 VIRGINIA\* 12/6 W 30-12 Boston College2

Orange Bowl (Miami Gardens, Fla.) W 20-7 Cincinnati <sup>1</sup>Played in Charlotte, N.C. <sup>2</sup>Played in Tampa, Fla.

#### 2009 (10-3, 6-2)

Coach: Frank Beamer L 24-34 Alabama<sup>1</sup> 9/5 9/12 W 52-10 MARSHALL

9/19 W 16-15 NEBRASKA 9/26 W 31-7 MIAMI\* W 34-26 at Duke\* 10/3

10/10 W 48-14 BOSTON COLLEGE\* 10/17 L 23-28 at Georgia Tech\*

10/29 L 17-20 NORTH CAROLINA\* 11/5 W 16-3 at East Carolina 11/14 W 36-9 at Maryland\*

11/21 W 38-10 NC STATE\* 11/28 W 42-13 at Virginia\*

Chick-fil-A Bowl (Atlanta, Ga.) 12/31 W 37-14 Tennessee

<sup>1</sup>Played in Atlanta, Ga.

## 2010s

#### 2010 (11-3, 8-0) ACC Champs

Coach: Frank Reamer

L 30-33 Boise State<sup>1</sup> L 16-21 JAMES MADISON W 49-27 EAST CAROLINA W 19-0 at Boston College\* W 41-30 at NC State\* 10/2 W 45-21 CENTRAL MICHIGAN 10/9

10/16 W 52-21 WAKE FOREST\* 10/23 W 44-7 DUKE\*

W 28-21 GEORGIA TECH\* 11/13 W 26-10 at North Carolina\* 11/20 W 31-17 at Miami\*

11/27 W 37-7 VIRGINIA\* 12/4 W 44-33 Florida State<sup>2</sup> Orange Bowl (Miami Gardens, Fla.)

L 12-40 Stanford <sup>1</sup>Played in FedExField, Landover, Md. <sup>2</sup>Played in Bank of America, Charlotte, N.C.

#### 2011 (11-3, 7-1)

Coach: Frank Beamer W 66-13 APPALACHIAN ST. 9/3 9/10 W 17-10 at East Carolina 9/17 W 26-7 ARKANSAS STATE 9/24 W 30-10 at Marshall

10/1 L 3-23 CLEMSON' 10/8 W 38-35 MIAMI\* 10/15 W 38-17 at Wake Forest\*

10/22 W 30-14 BOSTON COLLEGE\* 10/29 W 14-10 at Duke\*

11/10 W 37-26 at Georgia Tech 11/17 W 24-21 NORTH CAROLINA 11/26 W 38-0 at Virginia

12/3 L 10-38 Clemson<sup>1</sup> Sugar Bowl (New Orleans, La.) L 20-23 (OT) Michigan <sup>1</sup>Played in Charlotte, N.C.

#### 2012 (7-6, 4-4)

Coach: Frank Beamer W 20-17 (OT) GEORGIA TECH\* 9/3 9/8 W 42-7 AUSTIN PEAY 9/15 I 17-35 at Pittsburgh 9/22 W 37-0 BOWLING GREEN 9/29 L 24-27 Cincinnati<sup>1</sup> 10/6 I 34-48 at North Carolina' 10/13 W 41-20 DUKE\* at Clemson' 10/201 17-38 11/1 L 12-30 at Miami\* 11/8 L 22-28 FLORIDA STATE\* 11/17 W 30-23 (OT) at Boston College\* 11/24 W 17-14 VIRGINIA\* Russell Athletic Bowl (Orlando, Fla.)

11/30 W 16-6

12/28 W 13-10 (OT) Rutgers

<sup>1</sup>Played in Landover, Md.

2013 (8-5, 5-3) Coach: Frank Beamer 8/31 I 10-35 Alahama<sup>1</sup> 9/7 W 45-3 WESTERN CAROLINA 9/14 W 15-10 at East Carolina 9/21 W 29-21(3OT) MARSHALL 9/26 W 17-10 at Georgia Tech\* NORTH CAROLINA\* 10/5 W 27-17 PITTSBURGH\* 10/12 W 19-9 10/26 L 10-13 DUKE\* 11/2 L 27-34 at Boston College\* 11/9 W 42-24 at Miami\* 11/16 L 24-27 (OT) MARYLAND\*

at Virginia

Sun Bowl (El Paso, Texas) 12/31 L 12-42 UCLA <sup>1</sup>Played in Atlanta, Ga.

#### 2014 (7-6, 3-5)

Coach: Frank Beamer 8/30 W 34-9 WILLIAM & MARY 9/6 W 35-21 at Ohio State 9/13 L 21-28 EAST CAROLINA 9/20 I 24-27 GEORGIA TECH1 9/27 W 35-17 WESTERN MICHIGAN 10/4 W 34-17 at North Carolina\* 10/16 L 16-21 at Pittsburgh\* 10/23 L 6-30 MIAMI\* 11/1 L 31-33 BOSTON COLLEGE\* 11/15 W 17-16 at Duke\* 11/22 L 3-6 (2OT) at Wake Forest\* 11/28 W 24-20 VIRGINIA\* Military Bowl (Annapolis, Md.) 12/27 W 33-17 Cincinnati

#### 2015 (7-6, 4-4)

Coach: Frank Beamer 9/7 L 24-42 OHIO STATE FURMAN 9/12 W 42-3 9/19 W 51-24 at Purdue 9/26 L 28-35 at Fast Carolina 10/3 L 13-17


PITTSBURGH\* 10/9 W 28-13 NC STATE\* 10/17 L 20-30 at Miami\* 10/24 L 43-45 (4OT) DUKE\*

at Boston College\* 10/31 W 26-10 11/12 W 23-21 at Georgia Tech\*

11/21 L 27-30 (OT) NORTH CAROLINA\* 11/28 W 23-20 at Virginia\* Independence Bowl (Shreveport, La.)

12/26 W 55-52 Tulsa

\*Denotes Conference Games



## **COACHING RECORDS**

H.M. McEver §

C.R. Williams

Jack Ingersell

L.W. Reiss

A.B. Morrison, Jr.

O.E. Neale

(Listed in order of number of victories)

Name S	easons	W	L	т	Pct.	Years	Name Seas	sons	W	L	т	Pct.	Years
Frank Beamer	29	238	121	2	.662	1987-15	C.A. Lueder	1	5	1	0	.833	1903
Bill Dooley	9	†64	37	1	.632	1978-86	Charles Firth	1	5	2	0	.714	1897
Jerry Claiborne	10	61	39	2	.608	1961-70	John C. O'Conner	1	5	3	0	.625	1904
Frank Moseley	10	54	42	4	.560	1951-60	R.M. Brown	1	5	4	0	.556	1908
H.B. Redd	9	43	37	8	.534	1932-40	J.A. Massie	1	4	1	0	.800	1894
Branch Bocock	6	34	14	2	.680	1909-10	James Morrison	1	4	1	0	.800	1899
						1912-15	Stanley Sutton	1	4	6	0	.400	1920
Ben Cubbage	5	30	12	6	.688	1921-25	J.L. Ingles	1	3	2	0	.600	1898
Andy Gustafson	4	22	13	1	.625	1926-29	R.R. Brown	1	3	2	1	.583	1902
Jimmy Sharpe	4	21	22	1	.489	1974-77	Dr. Davis	1	3	3	1	.500	1900
Charles Bernier	3	18	6	1	.740	1917-19	E.A. Smyth	2	1	3	0	.250	1892-93
C.P. Miles	2	14	3	2	.737	1905-06	Robert McNeish	3	1	25	3	.086	1948-50
James Kitts	3	13	13	3	.500	1941							
						1946-47	† Includes a forfeit	by Ten	nple dui	ring the	198	6 season	
Charlie Coffey	3	12	20	1	.379	1971-73	§ Shared head coa	ching c	luties w	ith S.D	). Tils	on in 194	12 when
A.C. Jones	2	9	4	1	.679	1895-96	team finished 7-2-1	'					

FRANK BEAMER **ACCUMULATED** 238 WINS IN 29 SEASONS WITH THE HOKIES.

.528

.528

.778

.778

.857

.778

1942, '45

1930-31

1907

1916

1901

1911

153



## THE HOKIES VS. ALL OPPONENTS

## ALL-TIME RECORD: 719\*-457-46 (1,222 GAMES, 122 SEASONS)

										,					
	Times	Series	Last N	/leeting					Times	Series	Last	Meeting			
	Met	Began	Year	Score	W	L	T		Met	Began	Year	Score	W	L	T
Air Force	2	1984	2002	20-13	1	1	0	Dartmouth	1	1926	1926	0-21	0	1	
Akron	5	1989	2000	52-23	5	0	0	Davidson	14	1903	1960	7-9	10	3	1
Alabama	13	1932	2013	10-35	1	12	0	Duke	23	1937	2015	43-45(4ot)	14	9	0
Alabama-Birmingham	3	1997	1999	31-10	3	0	0								
Alleghany Institute	1	1896	1896	20-0	1	0	0	East Carolina	20	1956	2015	28-35	13	7	0
Appalachian State	4	1979	2011	66-13	4	0	0	East Tennessee State	2	1980	1986	37-10	2	0	0
Arkansas State	4	1994	2011	26-7	4	0	0	Emory & Henry	6	1893	1938	33-0	5	1	0
Army	6	1905	1962	12-20	1	5	0								
Auburn	5	1924	2004	13-16	1	3	1	Florida	2	1934	1985	18-35	0	2	0
Austin Peay	1	2012	2012	42-7	1	0	0	Florida A&M	1	2004	2004	62-0	1	0	0
-								Florida State	36	1955	2012	22-28	12	23	1
Bellevue	1	1898	1898	29-0	1	0	0	Furman	6	1939	2015	42-3	6	0	0
Belmont Athletic Club	1	1918	1918	30-0	1	0	0								
Boise State	1	2010	2010	30-33	0	1	0	Gallaudet	1	1905	1905	56-0	1	0	0
Boston College	24	1993	2015	26-10	16	8	0	George Washington	19	1907	1966	49-0	11	8	0
Bowling Green	3	1990	2012	37-0	3	0	0	Georgetown	8	1901	1941	3-0	4	4	0
Bucknell	1	1906	1906	0-10	0	1	0	Georgia	3	1931	2006	24-31	1	2	0
Buffalo	2	1969	1970	31-14	2	0	0	Georgia Tech	13	1990	2015	23-21	9	4	0
								Guilford	1	1898	1898	17-0	1	0	0
California	1	2003	2003	49-52	0	1	0								
Camp Humphreys	1	1918	1918	33-6	1	0	0	Hampden-Sydney	24	1896	1937	31-0	24	0	0
Catawba	3	1940	1942	28-14	3	0	0	Houston	5	1971	1975	34-28	1	3	1
Catholic University	1	1922	1922	73-0	1	0	0								
Central Florida	3	2000	2003	49-28	3	0	0	Indiana	1	1993	1993	45-20	1	0	0
Central Michigan	1	2010	2010	45-21	1	0	0								
Centre	5	1920	1940	10-6	2	3	0	James Madison	7	1980	2010	16-21	6	1	0
Chattanooga	1	1927	1927	13-14	0	1	0								
Cincinnati	11	1946	2014	33-17	6	5	0	Kansas	1	2008	2008	21-24	0	1	0
Citadel	2	1952	1953	22-0	2	0	0	Kansas State	2	1967	1968	19-34	1	1	0
Clemson	33	1900	2012	17-38	12	20	1	Kent State	3	1975	2006	23-0	2	1	0
Colgate	2	1927	1928	14-35	1	1	0	Kentucky	19	1926	1987	7-14	6	11	2
Connecticut	2	2001	2003	47-13	2	0	0	King College	6	1897	1931	33-0	6	0	0
Cornell	1	1915	1915	0-45	0	1	0								
Cumberland	1	1905	1905	12-0	1	0	0								



	Times	Series	Lac	t Mooting			
	Met	Began	Year	t Meeting Score	w	L	т
Liborty	0	2016	2016	Score	vv	-	
<b>Liberty</b> LSU	2			7-48	1	1	0
	7	2002	2007		-		
Louisville	-	1979	2006	35-24	5	2	0
Lynchburg College	1	1925	1925	10-0	1	0	0
Marshall	12	1913	2013	29-21 (3ot)	10	2	0
Maryland	31	1919	2013	24-27 (ot)	15	16	0
Maryland-Baltimore	4	1897	1911	12-0	2	2	0
Maryville College	1	1896	1896	52-0	1	0	0
Medical College of Va.	1	1912	1912	0-10	0	1	0
Memphis State	6	1970	1985	31-10	3	3	0
Miami, Fla.	32	1953	2015	20-30	13	20	0
Miami, Ohio	1	1997	1997	17-24	0	1	0
Michigan	1	2012	2012	20-23 (ot)	0	1	0
Mississippi	2	1913	1969	17-34	1	1	0
Morris-Harvey	3	1911	1921	54-7	3	0	0
Nashville	1	1904	1904	32-0	1	0	0
Navy	10	1903	1995	14-0	3	7	0
Nebraska	3	1996	2009	16-15	2	1	0
North Carolina	37	1895	2015	27-30(ot)	20	12	6
North Carolina (club tea	ım) 1	1918	1918	18-7	1	0	0
North Carolina State	49	1900	2015	28-13	27	18	4
Northeastern	1	2006	2006	38-0	1	0	0
Notre Dame	0	2016	2016				
Ohio	4	1971	2007	28-7	4	0	0
Ohio State	2	2014	2015	24-42	1	1	0
Oklahoma	1	1991	1991	17-27	0	1	0
Oklahoma State	2	1971	1972	34-32	1	1	0
Pennsylvania	2	1929	1955	33-0	1	1	0
Pittsburgh	15	1993	2015	13-17	8	7	0
Princeton	3	1908	1912	0-31	0	3	0
Purdue	1	2015	2015	51-24	1	0	0
Quantico Marines	2	1949	1950	21-61	0	2	0
Randolph-Macon	4	1893	1939	26-0	3	1	0
Rhode Island	1	1980	1980	34-7	1	0	0
Richmond	51	1897	1986	17-10	37	10	4
Roanoke College	28	1894	1937	27-7	26	0	2
Roanoke YMCA	1	1895	1895	16-2	1	0	0
Rutgers	15	1920	2012	13-10(	ot) 12	3	0

	Times	Series	Last	Meeting			
	Met	Began	Year	Score	W	L	т
Saint Albans	9	1893	1903	29-0	8	1	0
SMU	3	1972	1974	25-28	1	2	0
South Carolina	20	1905	1991	21-28	7	11	2
Southern California	1	2004	2004	13-24	0	1	0
Southern Mississippi	9	1958	2006	36-6	5	4	0
Southwestern Louisiana	1	1996	1996	47-16	1	0	0
Stanford	1	2011	2011	12-40	0	1	0
Syracuse	17	1964	2003	51-7	8	9	0
Tampa	2	1964	1967	13-3	2	0	0
Temple	17	1934	2003	24-23 (ot)	14	3	0
Tennessee	8	1896	2009	37-14	3	5	0
Texas	1	1995	1995	28-10	1	0	0
Texas A&M	4	1976	2003	35-19	2	2	0
Third Corps Area	1	1923	1923	17-21	0	1	0
Tulane	9	1956	1989	30-13	5	4	0
Tulsa	5	1970	2015	55-52	2	3	0
UCLA	1	2013	2013	12-42	0	1	0
Vanderbilt	9	1930	1989	18-0	6	3	0
Villanova	5	1957	1970	34-7	5	0	0
Virginia	97	1895	2015	23-20	55	37	5
VMI	79	1894	1984	54-7	49	25	5
VPI Stars	1	1913	1913	20-12	1	0	0
Wake Forest	37	1916	2014	3-6 (2ot)	24	12	1
Washington & Lee	48	1895	1953	32-12	23	20	5
Waynesburg	1	1954	1954	20-6	1	0	0
West Texas State	2	1958	1959	26-21	2	0	0
West Virginia Wesleyan	1	1914	1914	0-13	0	1	0
West Virginia	51	1912	2005	34-17	22	28	1
Western Carolina	1	2013	2013	45-3	1	0	0
Western Kentucky	1	2008	2008	27-13	1	0	0
Western Maryland	2	1910	1912	44-0	2	0	0
Western Michigan	4	2001	2014	35-17	4	0	0
William & Mary	63	1904	2014	34-9	41	18	4
Yale	2	1911	1916	0-19	0	2	0

\*Includes a forfeit by Temple during the 1986 season that is not recognized by the NCAA. 2016 opponents in **bold** 



HISTORY



## TECH VS. TEAMS IN THE AP POLL

	VT						VT						VT				
Date	Rank	Opponent	Rank	W/L	Score	Date	Rank	Opponent	Rank	W/L	Score	Date	Rank	Opponent	Rank		Score
10/26/46		N.C. State	12	hW	14-6	10/14/89	-	Florida State	19	hL	7-41	11/27/04	11	Virginia	16	hW	24-10
10/18/47		Army	7	hL	19-21	11/11/89	-	Virginia	18	aL	25-32	12/4/04	10	Miami	9	aW	16-10
10/23/48		Duke	16	nL	0-7	9/29/90	-	Florida State	2	aL	28-39	1/3/05	9	Auburn	3	nL	13-16
10/30/48	-	Army	5	aL	7-49	11/10/90	-	Georgia Tech	7	aL	3-6	9/24/05	4	Georgia Tech	15	hW	51-7
10/4/52	-	Virginia	16	nL	0-42	11/24/90	-	Virginia	17	hW	38-13	10/27/05	3	Boston College		hW	30-10
10/11/52		Alabama	18	aL	0-33	9/28/91	-	Oklahoma	6	aL	17-27	11/5/05	3	Miami	5	hL	7-27
11/07/53		West Virginia	7	nL	7-12	10/12/91	-	Florida State	1	nL	20-33	1/2/06	12	Louisville	15	nW	35-24
9/29/56	-	N.C. State	20	nW	35-6	11/16/91	-	East Carolina	14	hL	17-24	9/30/06	11	Georgia Tech	24	hL	27-38
11/3/56	15	Clemson	13	aL	6-21	11/23/91	-	Virginia	20	aL	0-38	10/26/06	-	Clemson	10	hW	24-7
11/16/57		N.C. State	19	nL	0-12	10/17/92	-	N.C. State	21	hT	13-13	11/18/06	19	Wake Forest	14	aW	27-6
11/28/57	-	VMI	17	nL	6-14	10/24/92	-	Miami	1	hL	23-43	9/8/07	9	LSU	2	aL	7-48
10/1/60	-	Clemson	7	aL	7-13	11/7/92	-	Syracuse	10	aL	9-28	10/6/07	15	Clemson	22	aW	41-23
10/24/64		Florida State	10	hW	20-11	9/18/93	-	Miami	3	aL	2-21	10/25/07	8	Boston College		hL	10-14
12/10/66	-	Miami	9	nL	7-14	10/2/93	-	West Virginia	25	aL	13-14	11/24/07	8	Virginia	16	aW	33-21
9/21/68	-	Alabama	7	nL	7-14	11/20/93	25	Virginia	23	aW	20-17	12/1/07	6	Boston College		nW	30-16
10/18/68	-	Miami	12	aL	8-13	12/31/93	22	Indiana	21	nW	45-20	1/3/08	5	Kansas	8	nL	21-24
11/2/68	-	Florida State	18	aW	40-22	10/29/94	13	Miami	6	aL	3-24	10/25/08	-	Florida State	24	aL	20-30
9/20/69	-	Alabama	15	hL	13-17	11/19/94	14	Virginia	16	hL	23-45	11/6/08	-	Maryland	23	hW	23-13
11/13/71	-	Houston	18	aL	29-56	9/23/95	-	Miami	17	hW	13-7	12/6/08	-	Boston College	18	nW	30-12
9/23/72	-	Florida State	17	aL	15-27	11/4/95	-	Syracuse	20	hW	31-7	1/1/09	21	Cincinnati	12	nW	20-7
10/14/72	-	Oklahoma Stat	e 19	hW	34-32	11/18/95	20	Virginia	13	aW	36-29	9/5/09	7	Alabama	5	nL	24-34
11/18/72	-	Alabama	2	aL	13-52	12/31/95	13	Texas	9	nW	28-10	9/19/09	13	Nebraska	19	hW	16-15
10/12/73	-	Houston	14	aL	27-54	11/16/96	21	Miami	18	aW	21-7	9/26/09	11	Miami	9	hW	31-7
10/27/73	-	Alabama	2	aL	6-77	11/23/96	17	West Virginia	23	hW	31-14	10/17/09	4	Georgia Tech	19	aL	23-28
9/11/76	-	Texas A&M	14	aL	0-19	11/29/96	17	Virginia	20	hW	26-9	9/6/10	10	Boise State	3	nL	30-33
9/17/77	-	Texas A&M	7	hL	6-27	12/31/96	10	Nebraska	6	nL	21-41	10/2/10	-	NC State	23	aW	41-30
10/29/77	-	Kentucky	7	aL	0-32	10/25/97	19	West Virginia	21	aL	17-30	11/20/10	14	Miami	24	aW	31-17
11/5/77	-	Florida State	15	hL	21-23	1/1/98	-	North Carolina	7	nL	3-42	12/4/10	12	Florida State	20	nW	44-33
10/28/78	-	Alabama	3	aL	0-35	10/31/98	20	West Virginia	21	hW	27-13	1/3/11	12	Stanford	5	nL	12-40
9/29/79	-	Florida State	12	hL	10-17	11/28/98	20	Virginia	16	hL	32-36	10/1/11	11	Clemson	13	hL	3-23
10/27/79	-	Alabama	1	aL	7-31	10/2/99	8	Virginia	24	aW	31-7	11/10/11	10	Georgia Tech	20	aW	37-36
11/8/80	-	Florida State	3	aL	7-31	10/16/99	4	Syracuse	16	hW	62-0	11/26/11	6	Virginia	24	aW	38-0
1/2/81	-	Miami	20	nL	10-20	11/13/99	2	Miami	19	hW	43-10	12/3/11	5	Clemson	21	nL	10-38
11/14/81	-	Miami	12	aL	14-21	11/26/99	2	Boston College		hW	38-14	1/3/12	17	Michigan (ot)	13	nL	20-23
9/18/82	-	Miami	15	hL	8-14	1/4/00	2	Florida State	1	nL	29-46	10/20/12	-	Clemson	14	aL	17-38
10/16/82	-	West Virginia	13	hL	6-16	11/4/00	2	Miami	3	aL	21-41	11/8/12	-	Florida State	8	hL	22-28
10/15/83		West Virginia	4	aL	0-13	1/1/01	6	Clemson	16	nW	41-20	8/31/13	-	Alabama	1	nL	10-35
10/26/85	-	Florida	2	aL	18-35	12/1/01	14	Miami	1	hL	24-26	11/9/13	-	Miami	14	aW	42-24
12/31/86	-	N.C. State	18	nW	25-24	1/1/02	15	Florida State	24	nL	17-30	12/31/13	-	UCLA	17	nL	12-42
9/12/87	-	Clemson	10	hL	10-22	9/1/02	16	LSU	14	hW	26-8	9/30/14	-	Ohio State	8	aW	35-21
11/14/87	-	Miami	3	aL	13-27	9/12/02	11	Marshall	16	hW	47-21	11/15/14	-	Duke	19	aW	17-16
9/3/88	-	Clemson	4	aL	7-40	9/21/02	7	Texas A&M	19	aW	13-3	9/7/15	-	Ohio State	1	hL	24-42
10/1/88	-	West Virginia	7	hL	10-22	12/7/02	18	Miami	1	aL	45-56	10/24/15	-	Duke (4ot)	23	hL	43-45
10/8/88	-	South Carolina		hL	24-26	11/1/03	10	Miami	2	hW	31-7	11/21/15	-	North Carolina (	ot) 12	hL	27-30
11/12/88	-	Florida State	5	aL	14-41	11/8/03	5	Pittsburgh	25	aL	28-31				Т	otals	51-86-1
9/16/89	-	Clemson	7	hL	7-27	8/28/04	-	Southern Cal	1	nL	13-24						

10/2/04

Virginia Tech's first ranking in the AP poll Oct. 4. 1954 - #19

West Virginia

Longest consecutive-poll streak

84 - Jan. 5, 1999 (final postseason) through Nov. 23, 2003

**Highest preseason ranking** 

#7 - 2005 season

10/7/89

Highest regular season ranking

#2 - During the 1999 and 2000 seasons

**Highest final ranking** 

#2 - after the 1999 season

First game against a ranked opponent

Oct. 26, 1946 vs. #12 N.C. State - W, 14-6 at Blacksburg

First game between two ranked teams

Nov. 3, 1956 - #15 Virginia Tech vs. #13 Clemson -

L, 21-6 at Clemson, S.C.

Highest ranked opponent defeated

West Virginia

#2 Miami on Nov. 1, 2003 - W, 31-7 at Blacksburg

Virginia Tech has faced #1 nine times

Oct. 27, 1979 vs. Alabama - L, 31-7 at Tuscaloosa, Ala.

Oct. 12. 1991 vs. Florida State - L. 33-20 at Orlando. Fla.

19-13

Oct. 24, 1992 vs. Miami - L, 43-23 at Blacksburg

Jan. 4. 2000 vs. Florida State - L. 46-29 at New Orleans, La.

Dec. 1, 2001 vs. Miami - L, 26-24 at Blacksburg


Dec. 7, 2002 vs. Miami - L, 56-45 at Miami, Fla.

Aug. 28, 2004 vs. Southern Cal - L, 24-13 at Landover, Md.

Aug. 31, 2013 vs. Alabama - L, 10-35 at Atlanta, Ga.

Sep. 7, 2015 vs. Ohio State - L, 24-42 at Blacksburg





## LANE STADIUM RECORDS

## **TOP PERFORMANCES (1965-2015)**

**Best Record:** 7-0, 1996 Worst Record: 0-3-1, 1969

Most Points Scored: Tech - 77 vs. Akron, 1995; Opponent - 49, Houston, 1974

Highest Combined Score: 104 pts., 77-27 win against Akron, 1995 Lowest Combined Score: 3 pts., 3-0 win against Villanova, 1967

Longest Run from Scrimmage: Tech - 86 yds., tb J.C. Coleman vs. Duke, 2012;

Opponent - 89 yds., rb Wes McFadden of Clemson, 1987

**Longest Pass Completion:** 

Tech - 91 yds., qb Steve Casey to wb Sidney Snell vs. VMI, 1979;

Opponent - 97 yards, qb Tim Hasselbeck to wr Dedrick Dewalt, Boston College, 1999

Longest Interception Return: Tech - 98 yds., ilb Jamel Smith vs. Rutgers, 1998; Opponent - 99 yds., db Marcus Mauney of West Virginia, 1974

Longest Kickoff Return: Tech - 99 yds., Eddie Hunter vs. South Carolina, 1986; Opponent - 100 yds., Jimmy Stewart of Tulsa, 1976

Longest Punt Return: Tech - 95 yds., Frank Loria vs. Miami (Fla.), 1967;

Opponent - 88 yds., Larry Carter of Kentucky, 1978

Longest Field Goal: Tech - 61 yds., Wayne Latimer vs. Florida State, 1975; Opponent - 56 yds., Kenny Stadlin of Virginia, 1984

#### Most Yards Rushing by an Individual:

Tech - 253, Darren Evans vs. Maryland, 2008; Opponent - 241, Josh Harris of Wake Forest, 2010

Most Yards Rushing by a Team: Tech - 467, vs. William & Mary, 1985; Opponent - 441, Kentucky, 1974

Fewest Yards Rushing by a Team: Tech - minus 1, vs. Syracuse, 1987;

Opponent - minus 28, Arkansas St., 1997

Most Yards Passing by an Individual: Tech - 527, Don Strock vs. Houston, 1972;

Opponent - 498, Scott Milanovich of Maryland, 1993

Most Yards Passing by a Team: Tech - 527, vs. Houston, 1972;

Opponent - 498, Maryland, 1993

Fewest Yards Passing by a Team: Tech - 11, vs. Richmond, 1975;

Opponent - 15, Kentucky, 1974

Most Passing Attempts by an Individual: Tech - 53, Sean Glennon vs. Georgia

Tech, 2006 and Don Strock vs. Houston, 1972;

Opponent - 54, Dean May of Louisville, 1983

Most Passing Attempts by a Team: Tech - 54, vs. Georgia Tech, 2006;

Opponent - 57, Appalachian State, 1982 and Maryland, 1993

#### Most Pass Completions by an Individual:

Tech - 34, Don Strock vs. Houston, 1972;

Opponent - 31, Byron Leftwich of Marshall, 2002

Most Pass Completions by a Team: Tech - 34, vs. Houston, 1972;

Opponent - 36, Marshall, 2002

#### Most Pass Receptions by an Individual:

Tech - 13, Nick Cullen vs. Southern Miss, 1990;

Opponent - 13, Ron Sellers of Florida State, 1966 and Andre Callender of Boston College, 2007

#### Most Yards on Pass Receptions by an Individual:

Tech - 194, Antonio Freeman vs. Temple, 1993;

Opponent - 180, Herman Moore of Virginia, 1990

#### Most Total Offense by an Individual:

Tech - 516 yds., Don Strock vs. Houston, 1972;

Opponent - 516 yds., Scott Milanovich of Maryland, 1993

Most Total Offense by a Team: Tech - 641 yds., vs. Maryland, 1993;

Opponent - 649 yds., Maryland, 1993

#### **Most Combined Total Offense:**

1,290 yds., Tech (641 yds.) vs. Maryland (649 yds.), 1993

#### Most Touchdowns by a Team:

Tech - 11, vs. Akron, 1995; Opponent - 7, Houston, 1974

#### Most Points Scored by an Individual:

Tech – 26, fb George Constantinides vs. Richmond, 1967;

Opponent - 24, rb Mike Dingle of South Carolina, 1990

#### Most Rushing Touchdowns by an Individual:

Tech - 4, five times (most recent: tb Ryan Williams vs. NC State, 2009);

Opponent - 3, three times (most recent: rb Terrell Willis of Rutgers, 1993)

#### Most Rushing Touchdowns by a Team:

Tech - 8, vs. Akron, 1995; Opponent - 5, Kentucky, 1974

#### Most Touchdown Passes by an Individual:

Tech - 4, three times (most recent: Bryan Randall vs. Florida A&M, 2004)

Opponent - 4, four times (most recent: Thomas Sirk of Duke, 2015)

Most Touchdown Passes by a Team: Tech - 5, vs. Temple, 1993;

Opponent - 4, six times (most recent: Duke, 2015)

Most Touchdown Receptions by an Individual:

Tech - 3, three times(most recent: Bucky Hodges vs. Duke, 2015) Opponent - 3, two times (most recent: Larry Fitzgerald of Pittsburgh, 2002)

#### Most Field Goals Made by an Individual:

Tech - 6, Mickey Thomas vs. Vanderbilt, 1989;

Opponent - 5, Rafael Garcia of Virginia, 1994

#### Most Points Kicking by an Individual:

Tech - 18, Mickey Thomas vs. Vanderbilt, 1989;

Opponent - 18, Rafael Garcia of Virginia, 1994

Most Interceptions by an Individual:

Tech - 3, eight times (most recent: cb Kendall Fuller vs. Duke, 2013);

Opponent - 3, Aaron Beasley of West Virginia, 1994

#### Most Interceptions by a Team:

Tech - 6, vs. Rutgers, 1998;

Opponent - 5, Virginia, 1992 & 1994

#### Most Interception Yardage by an Individual:

Tech - 182, fs Ashley Lee vs. Vanderbilt, 1983;

Opponent - 99, db Marcus Mauney of West Virginia, 1974

#### Most Interception Yardage by a Team:

Tech - 182, vs. Vanderbilt, 1983;

Opponent - 107, by East Carolina, 1991

#### Most Punts by an Individual:

Tech - 12, two times (most recent: Gene Fisher vs. Miami, 1967);

Opponent - 13, Bill Rudison of Akron, 1989 and Matt Schulte of Ohio, 2007

#### Most Punt Returns by an Individual:

Tech - 10, two times (most recent: Bo Campbell vs. Akron, 1989);

Opponent - 7, Rahsaan Vanterpool of West Virginia, 1994

#### Most Punt Returns by a Team:

Tech - 10, two times (most recent: vs. Akron, 1989);

Opponent - 8, Houston, 1974

#### Most Punt Return Yardage by an Individual:

Tech - 164, Antonio Freeman vs. Pittsburgh, 1994;

Opponent - 127, Larry Carter of Kentucky, 1978

#### Most Punt Return Yardage by a Team:

Tech - 164, vs. Pittsburgh, 1994;

Opponent - 127, Kentucky, 1978

#### Most Kickoff Returns by an Individual:

Tech - 6, Marcus Mickel vs. Clemson, 1989;

Opponent - 6, four times (most recent: Tyrone Walker of Western Michigan, 2004)

#### Most Kickoff Returns by a Team:

Tech - 8, vs. Houston, 1974 and vs. Virginia, 1994;

Opponent - 9, George Washington, 1966 and Maryland, 1993

#### Most Kickoff Return Yardage by an Individual:

Tech - 214, Marcus Mickel vs. Clemson, 1989;

Opponent - 142, Phil Mosser of William & Mary, 1971

Most Kickoff Return Yardage by a Team: Tech - 245, vs. South Carolina, 1973;

Opponent - 189, Rutgers, 1993

#### **Most First Downs:**

Tech - 35, vs. Wake Forest, 2010; Opponent - 34, William & Mary, 1971

Fewest First Downs: Tech - 3, vs. Miami (Fla.), 1967;

Opponent - 5, Virginia, 2006 and Ohio, 2007

Most Fumbles: Tech - 11, vs. Tulsa, 1976; Opponent - 8, Richmond, 1975

Most Fumbles Lost: Tech - 5 vs. Tulsa, 1976;

Opponent - 5, two times (most recent: Clemson, 1985)

Most Combined Fumbles: 17, Tech (11) vs. Tulsa (6), 1976

Most Combined Fumbles Lost: 10, Tech (5) vs. Tulsa (5), 1976

Most Yards Penalized: Tech - 163 vs. Wake Forest, 1983; Opponent - 160, Miami (Fla.), 1992

Largest Crowd: 66,233, 40 times (most recent: vs. North Carolina, 2011)†

Smallest Crowd: 10,000, vs. VMI, 1977

†capacity of Lane Stadium was reduced to 65,632 in 2012



## TECH'S BOWL HISTORY



#### 1947 SUN BOWL

EL PASO, TEXAS (10,000) **JANUARY 1, 1947** CINCINNATI VIRGINIA TECH

TEAM STATISTICS	UC	VT
First Downs	16	13
Rushing Yards	369	34
Passing Yards	94	85
Total Offense	463	119
Passes	5-19-3	4-15-2
Punting Average	19	41
Fumbles	0	0
Penalty Yards	85	29

#### **SCORE BY QUARTER**

Cincinnati 12 18 Virginia Tech 0

#### **SCORING**

CIN (3rd) - Harold Johnson 13 run (kick failed) CIN (3rd) - Hugo Sabato 1 run (kick failed) VT (4th) - Ralph Beard 3 run (kick failed) CIN (4th) - Don McMillan 3 run (kick failed)

#### **GAME SUMMARY**

The University of Cincinnati Bearcats scored three second-half touchdowns to defeat Virginia Tech 18-6 at Kidd Field. The game, played in freezing conditions, marked Tech's first bowl appearance and the first bowl game in which a football team from the commonwealth of Virginia had participated. The Hokies trailed 12-0 before scoring their lone touchdown on a 3-yard run by Ralph Beard on fourth-and-goal. A Cincinnati interception, though, set up a 3-yard touchdown run by Don McMillan to put the game away for the Bearcats.



TEAM STATISTICS	UM	VT
First Downs	11	7
Rushing Yards	55	36
Passing Yards	108	75
Total Offense	163	111
Passes	10-28-0	6-16-1
Punts-Average	8-30.1	11-39.3
Fumbles Lost	1	2
Penalties-Yards	7-80	6-57

#### **SCORE BY QUARTER**

Miami 14 Virginia Tech 0

#### **SCORING**

VT (7:34 - 1st) - Francisco 1 run (Utin kick) UM (4:20 - 3rd) - Mira 7 pass from Miller (Harris kick) UM (8:05 - 4th) - McGee 1 run (Harris kick)

#### STATISTICAL LEADERS

Rushing: UM - McGee, 12-36

VT - Francisco, 21-55

UM - Miller, 9-26-0-99 Passing:

VT - Stafford, 4-13-1-59 UM - Cox, 5-77 Receiving:

VT - Cupp, 1-35

#### **GAME SUMMARY**

The Miami Hurricanes, getting its second wind from a third-quarter roughing the kicker penalty, rebounded for two touchdowns in the second half to register a come-from-behind 14-7 win over Virginia Tech at Memorial Stadium. The Hokies took a 7-0 lead on a 2-yard run by Tommy Francisco, but couldn't hold it, squandering two other scoring opportunities in the first half. A third-quarter touchdown pass from Miami quarterback Bill Miller to Joe Mira tied the game and a fourth-quarter touchdown run by Doug McGee turned out to be the game winner.



TEAM STATISTICS	UM	VT
First Downs	7	14
Rushes-Yards	46-185	60-330
Passing Yards	141	2
Passes	12-28-1	1-7-2
Punts-Average	5-37.4	7-40.8
Fumbles-Lost	3-2	5-3
Penalties-Yards	4-30	12-120

#### **SCORE BY QUARTER**

Virginia Tech Ω 0 17 Mississippi 0 14 7 13 34

VT (14:23 - 1st) - Edwards 58 run (Simcsak kick) VT (12:43 - 1st) - Smoot 7 run (Simcsak kick)

VT (1:49 - 1st) - FG Simcsak 29

UM (14:30 - 2nd) - Shows 21 pass from Manning (Brown kick)

UM (4:28 - 2nd) - Felts 23 pass from Manning

(Brown kick)

UM (14:41 - 3rd) - Hindman 79 run (Brown kick) UM (11:54 - 4th) - Bailey 70 interception return

(Brown kick)

UM (9:09 - 4th) - FG Brown 46 UM (0:00 - 4th) - FG Brown 26

#### STATISTICAL LEADERS

Rushing: Ole Miss - Hindman, 15-121

VT - Edwards, 12-119

Ole Miss - Manning, Passing:


12-28-1-141

VT - Humphries, 1-3-1-2 Receiving: Ole Miss - Shows, 6-70

VT - Crigger, 1-2

#### **GAME SUMMARY**

Virginia Tech built a 17-0 first-quarter lead, but Ole Miss guarterback Archie Manning sparked a Rebel comeback, lifting Ole Miss to a 34-17 win at Memorial Stadium. Ken Edwards scored on a 58-yard run for Tech, Terry Smoot added a 7-yard touchdown run, and Jack Simcsak added a 29-yard field goal to give the Hokies the early edge. But Manning threw two touchdown passes in the second quarter and the Rebels outscored the Hokies 20-0 in the second half to notch the win.



**JANUARY 2, 1981** 

MIAMI 20 VIRGINIA TECH 10

TEAM STATISTICS	UM	VT
First Downs	19	7
Rushes-Yards	40-157	50-180
Passing Yards	179	119
Total Offense	336	299
Passes	11-22-1	9-24-2
Punts-Average	5-37.0	6-38.1
Fumbles-Lost	4-1	3-0
Penalties-Yards	6-66	7-72

#### **SCORE BY QUARTER**

Miami 3 20 Virginia Tech 0 0 10

#### **SCORING**

UM (12:37 - 1st) - Brodsky 15 pass from Kelly (Miller kick)

UM (13:47 - 2nd) - Hobbs 12 run (Miller kick)

VT (0:29 - 2nd) - FG Laury 42

VT (8:52 - 3rd) - Lawrence 1 run (Laury kick)

UM (0:29 - 3rd) - FG Miller 31 UM (6:27 - 4th) - FG Miller 31

#### STATISTICAL LEADERS

Rushing: UM - Roan, 16-86

VT - Lawrence, 27-134

Passing: UM - Kelly, 11-22-1-179

VT - Casey, 9-23-1-119

UM - Brodsky, 4-80 Receiving: VT - Purdham, 2-56

#### **GAME SUMMARY**

Miami jumped out to a 14-0 lead and held on to defeat the Hokies 20-10 at Atlanta-Fulton County Stadium. The Hokies cut a 14-0 deficit to 14-10 on a 1-yard touchdown run by Cyrus Lawrence in the third quarter, but got no closer, as Miami added field goals late in the third quarter and midway through the fourth quarter to seal the game. Lawrence rushed for 134 yards and Ashley Lee had 15 tackles in defeat for Tech.



#### 1984 INDEPENDENCE BOWL

#### VIRGINIA TECH 7 AIR FORCE 23

TEAM STATISTICS	VT	AF
First Downs	17	15
Rushes-Yards	42-207	55-221
Passing Yards	102	49
Total Offense	309	270
Passes	11-26-2	6-7-0
Punts-Average	4-40.0	6-42.5
Fumbles-Lost	2-2	2-0
Penalties-Yards	11-112	4-30

#### **SCORE BY QUARTER**

Virginia Tech 0 Air Force 3 0 13 23

#### **SCORING**

AF (6:05 - 1st) - FG Maetos 35

VT (1:42 - 1st) - Williams 3 run (Wade kick) AF (8:50 - 2nd) - Simmons 3 run (Maetos kick) AF (6:00 - 4th) - Brown 2 run (Maetos kick) AF (2:08 - 4th) - Weiss 13 run (kick failed)

#### STATISTICAL LEADERS

VT - Hunter, 12-75 Rushing:

AF - Weiss, 29-93

Passing: VT - Greenwood, 5-8-0-52

AF - Weiss, 6-7-0-49

VT - Rider, 4-45 Receiving:

AF - Simmons, 2-7

#### **GAME SUMMARY**

Quarterback Bart Weiss got Air Force's wishbone attack going in the second half and led the Falcons to a 23-7 victory over Virginia Tech at Independence Stadium. Tech took a 7-3 lead in the first quarter on a 10-play, 72-yard drive that ended with a 3-yard touchdown run by Maurice Williams, but the game changed midway through the second quarter when the Falcons forced and recovered a fumble at the Tech 3. Halfback Jody Simmons took a pitchout to the left and put Air Force ahead for good. The turnover was one of four for the Hokies, as Air Force used its ground attack to control the clock. The Falcons rushed for 221 yards.



#### 1986 PEACH BOWL

ATLANTA, GEORGIA (53,668) **DECEMBER 31, 1986** 

#### VIRGINIA TECH 25 NC STATE 24

TEAM STATISTICS	VT	NCSU
First Downs	29	16
Rushes-Yards	60-287	37-132
Passing Yards	200	155
Total Offense	487	287
Passes	20-30-2	12-19-0
Return Yards	14	15
Punts-Average	2-34.0	5-42.0
Fumbles-Lost	1-1	2-2
Penalties-Yards	5-51	3-25

#### **SCORE BY QUARTER**

Virginia Tech 10 0 6 9 25 N.C. State 7 14 0 3 24

#### **SCORING**

VT (11:04 - 1st) - Hunter 1 run (Kinzer kick) NCSU (6:41 - 1st) - Bulluck recover blocked punt

in end zone (Cofer kick)

VT (1:06 - 1st) - FG Kinzer 46

NCSU (8:55 - 2nd) - Worthen 25 pass from

Kramer (Cofer kick)

NCSU (4:31 - 2nd) - Britt 5 pass from Kramer

(Cofer kick)

VT (0:33 - 3rd) - Williams 1 run (pass failed) VT (9:36 - 4th) - Johnson 6 pass from Chapman

(run failed)

NCSU (7:12 - 4th) - FG Cofer 33 VT (0:00 - 4th) - FG Kinzer 40

#### STATISTICAL LEADERS

Rushing: VT - Hunter, 22-113

NCSU - Crite, 14-101

Passing: VT - Chapman, 20-30-2-200


NCSU - Kramer, 12-19-0-155

VT - Johnson, 6-54 Receiving:

NCSU - Worthen, 5-70

#### **GAME SUMMARY**

Virginia Tech earned its first bowl victory in dramatic fashion when Chris Kinzer hit a 40-yard field goal as time expired to give the Hokies a 25-24 comeback win over North Carolina State at Atlanta-Fulton County Stadium. The Hokies rallied from a 21-10 deficit, converting two NC State second-half turnovers into touchdowns to take a 22-21 lead. The Wolfpack regained the lead on a field goal by Mike Cofer with 7:12 remaining, but the Hokies drove to the NC State 23 in the final two minutes to set up Kinzer's game winner.



AMER

HISTORY



## 2016 FOOTBALL MEDIA GU

## TECH'S BOWL HISTORY



<b>TEAM STATISTICS</b>	VT	IU
First Downs	17	11
Rushes-Yards	48-125	31-20
Passing Yards	193	276
Total Offense	318	296
Passes	20-30-2	12-19-0
Return Yards	71	168
Punts-Average	8-39.1	7-38.4
Fumbles-Lost	2-1	2-2
Penalties-Yards	8-84	7-55

#### **SCORE BY QUARTER**

Virginia Tech	7	21	0	17	45
Indiana	7	6	0	7	20

#### SCORING

IU (05:36 - 1st) - Thomas Lewis 75 pass from John Paci (Bill Manoloulos kick)

VT (00:09 - 1st) - Dwayne Thomas 13 pass from Maurice DeShazo (Ryan Williams kick)

VT (11:14 - 2nd) - Joe Swarm 6 rush (Ryan Williams kick)

IU (08:47 - 2nd) - Bill Manoloulos 26 FG

IU (05:25 - 2nd) - Bill Manoloulos 40 FG

VT (00:23 - 2nd) - Lawrence Lewis 20 fumble return (Ryan Williams kick)

VT (00:00 - 2nd) - Antonio Banks 80 blocked FG return (Ryan Williams kick)

VT (09:37 - 4th) - Antonio Freeman 42 pass from Maurice DeShazo (Ryan Williams kick)

VT (09:21 - 4th) - Tommy Edwards 5 rush (Ryan Williams kick)

VT (06:00 - 4th) - Ryan Williams 42 FG IU (04:26 - 4th) - Thomas Lewis 42 pass from Chris Dittoe (Bill Manoloulos kick)

#### STATISTICAL LEADERS

VT - Thomas, 24-65 Rushing:

IU - Thurman, 1-37

Passing: VT - DeShazo, 19-33-2-193

IU - Paci, 10-22-1-171

VT - Freeman, 5-66 Receiving: IU - Lewis, 6-177

#### **GAME SUMMARY**

Virginia Tech scored two touchdowns in the final 35 seconds of the first half to spark an unforgettable 45-20 victory over Indiana at Independence Stadium. The Hokies' Lawrence Lewis returned a fumble 20 yards for a touchdown to give Tech a 21-13 lead with less than 35 seconds to go in the first half. Indiana got to the Tech 42 on the ensuing possession and lined up to try a field goal, but the Hokies blocked it and Antonio Banks returned it 80 yards for a touchdown. That gave the Hokies a 28-13 halftime lead and they never looked back. Tech quarterback Maurice DeShazo threw two touchdown passes in the win.



20

#### **1994 GATOR BOWL**

GAINESVILLE, FLORIDA (62,000) **DECEMBER 30, 1994** 

#### VIRGINIA TECH 23 **TENNESSEE** 45

TEAM STATISTICS	VT	UT
First Downs	22	18
Rushes-Yards	43-189	47-245
Passing Yards	237	250
Total Offense	426	495
Passes	23-38-2	16-23-0
Return Yards	128	178
Punts-Average	5-43.4	5-43.6
Fumbles-Lost	5-1	0-0
Penalties-Yards	3-25	7-58

#### **SCORE BY QUARTER**

Virginia Tech	0	10	6	7	23
Tennessee	1	2	0	10	45

#### **SCORING**

UT (11:41 - 1st) - James Stewart 1 rush (John Becksvoort kick)

UT (01:08 - 1st) - Marcus Nash 36 pass from Peyton Manning (John Becksvoort kick)

UT (13:23 - 2nd) - Jay Graham 1 rush (John Becksvoort kick)

VT (05:17 - 2nd) - Dwayne Thomas 1 rush (Ryan Williams kick)

UT (03:22 - 2nd) - James Stewart 1 rush (John Becksvoort kick)

UT (02:13 - 2nd) - Kendrick Jones 19 pass from James Stewart (John Becksvoort kick)

VT (00:03 - 2nd) - Ryan Williams 28 FG

VT (07:03 - 3rd) - Maurice DeShazo 7 rush (Ryan

Williams kick failed)

Fourth Quarter

UT (13:17 - 4th) - James Stewart 5 rush (John

Becksvoort kick)

UT (09:41 - 4th) - John Becksvoort 19 FG VT (04:13 - 4th) - Bryan Still 9 pass from Jim Druckenmiller (Ryan Williams kick)

#### STATISTICAL LEADERS

Rushing: VT - Thomas, 19-102

UT - Stewart, 22-85

Passing: VT - DeShazo, 17-30-2-140

UT – Manning, 12-19-0-189

Receiving: VT - Still, 5-79 UT - Kent, 6-116

#### **GAME SUMMARY**

Quick-striking Tennessee got off to a big early lead and went on to defeat Virginia Tech 45-23 at Ben Hill Griffin Stadium on the University of Florida campus. Tech backed itself into a corner early, throwing an interception on the game's second play. The Volunteers kept the Hokies there with a variety of big plays that resulted in a 35-10 halftime advantage. Overall, Tennessee had seven plays of 20 or more yards and a total of 495 yards of offense. James Stewart had three rushing touchdowns for the Volunteers, while Peyton Manning threw a touchdown pass. Tech's Dwayne Thomas paced the Hokies with 102 yards rushing and a score.

### 1995 SUGAR BOWL

LOUISIANA SUPERDOME (70,283) **DECEMBER 31, 1995** 

,	VIRGINIA TECH	28
	TEXAS	10

TEAM STATISTICS	VT	UT
First Downs	20	15
Rushes-Yards	32-105	33-78
Passing Yards	266	148
Total Offense	371	226
Passes	18-34-1	14-37-3
Return Yards	142	86
Punts-Average	8-37.4	9-40.0
Fumbles-Lost	4-2	2-1
Penalties-Yards	11-99	9-91

#### **SCORE BY QUARTER**

Virginia Tech	0	7	7	14	28
Texas	7	3	Ο	Ο	10

#### **SCORING**

UT (04:32 - 1st) - Pat Fitzgerald 4 pass from James Brown (Phil Dawson kick)

UT (13:19 - 2nd) - Phil Dawson 52 FG

VT (02:34 - 2nd) - Bryan Still 60 punt return (Atle Larsen kick)

VT (02:32 - 3rd) - Marcus Parker 2 rush (Atle Larsen kick)

VT (12:28 - 4th)- Bryan Still 54 pass from Jim

Druckenmiller (Atle Larsen kick) VT (05:06 - 3rd) - Jim Baron 20 fumble return (Atle

Larsen kick)

#### STATISTICAL LEADERS

Rushing: VT - Thomas, 15-62

UT - Williams, 12-62

VT - Druckenmiller, 18-34-1-266 Passing:

UT - Brown, 14-36-3-148

Receiving: VT - Still, 6-119

UT - Adams, 6-92

#### **GAME SUMMARY**

Virginia Tech scored one of the most stirring victories in the university's athletics history when it came from behind to defeat Texas 28-10 at the Superdome. Tech spotted the favored Longhorns a 10-0 lead and then race back behind the play of flanker Bryan Still, who returned a punt 60 yards for a Tech touchdown with 2:34 left in the first half, caught a 27-yard pass from quarterback Jim Druckenmiller at the Texas 2-yard line to set up a touchdown run by Marcus Parker that put the Hokies ahead 14-10, and got behind the Texas defenders to haul in a 54-yard touchdown pass from Druckenmiller. That play spelled doom for the Longhorns and helped earn Still the game's MVP award.









#### 1996 ORANGE BOWL

MIAMI, FLORIDA (51,212) **DECEMBER 31, 1996** VIRGINIA TECH 21 NEBRASKA

<b>TEAM STATISTICS</b>	VT	NEB
First Downs	22	25
Rushes-Yards	39-193	49-279
Passing Yards	214	136
Total Offense	407	415
Passes	16-33-0	11-22-0
Return Yards	142	86
Punts-Average	5-34.2	2-44.5
Fumbles-Lost	1-1	1-0
Penalties-Yards	5-89	3-16

#### **SCORE BY QUARTER**

7 7 Virginia Tech 7 0 21 Nebraska 0 17 14 10 41

#### **SCORING**

VT (03:14 - 1st) - Marcus Parker 19 pass from Jim Druckenmiller (Shayne Graham kick)

NEB (13:25 - 2nd) - Kris Brown 25 FG

NEB (09:14 - 2nd) - Scott Frost 5 rush (Kris Brown kick)

NEB (03:36 - 2nd) - Jason Peter 31 fumble return (Kris Brown kick)

VT (00:19 - 2nd) - Shawn Scales 6 pass from Jim Druckenmiller (Shayne Graham kick)

NEB (09:54 - 3rd) - Damon Benning 33 rush (Kris Brown kick)

VT (04:58 - 3rd) - Cornelius White 33 pass from Jim Druckenmiller (Shayne Graham kick)

NEB (00:20 - 3rd) - Damon Benning 6 rush (Kris Brown kick)

NEB (07:52 - 4th) - Kris Brown 37 FG

NEB (03:26 - 4th) - Scott Frost 22 rush (Kris Brown kick)

#### STATISTICAL LEADERS

Rushing: VT - Oxendine, 20-150

NEB - Benning, 15-95

Passing: VT - Druckenmiller, 16-33-0-214

NEB - Frost, 11-22-0-136 Receiving: VT - Jennings, 4-58

NEB - Wiggins, 3-36

#### **GAME SUMMARY**

Virginia Tech's second venture into Bowl Alliance territory wasn't as successful as the first, as the Hokies fell 41-21 to power-packed Nebraska at Pro Player Stadium. Nebraska out-gained Tech by just seven yards, 415 to 408, and managed to lead by only three points with less than one minute remaining in the third quarter. In the end, it was the Nebraska depth that wore down the Hokies. Tech guarterback Jim Druckenmiller threw three touchdown passes and Ken Oxendine rushed for 150 yards on 20 carries in the loss.



#### 1998 GATOR BOWL

JACKSONVILLE, FLORIDA (54,116) **JANUARY 1, 1998** 

### NORTH CAROLINA 42 VIRGINIA TECH

TEAM STATISTICS	UNC	VT
First Downs	18	14
Rushes-Yards	37-109	40-95
Passing Yards	318	90
Total Offense	427	185
Passes	18-29-0	13-25-0
Return Yards	142	86
Punts-Average	3-40.3	6-30.8
Fumbles-Lost	0-0	6-3
Penalties-Yards	7-76	2-20

#### **SCORE BY QUARTER**

North Carolina 16 6 6 14 42 Virginia Tech 0 0 3 0 3

#### **SCORING**

UNC (09:15 - 1st) - McGee 29 FG

UNC (06:07 - 1st) - Barnes 62 pass from Keldorf (McGee kick)

UNC (01:03 - 1st) - Bly 6 punt return (McGee kick failed)

UNC (14:53 - 2nd) - G. Ellis 0 fumble return (Keldorf

pass failed) UNC (09:43 - 3rd) - Linton 1 rush (McGee kick failed)

VT (04:37 - 3rd) - Shayne Graham 40 FG UNC (14:55 - 4th) - Barnes 14 pass from Keldorf

(McGee kick)

UNC (05:01 - 4th) - Carrick 4 pass from Keldorf (McGee kick)

#### STATISTICAL LEADERS

Rushing: UNC - Linton, 20-68 VT - Oxendine, 10-39

Passing: UNC - Keldorf, 17-28-0-290

VT - Clark, 9-17-0-66

Receiving: UNC - Linton, 6-81 VT - Harrison, 4-21

#### **GAME SUMMARY**

Highly rated North Carolina outplayed Virginia Tech in every phase of the game to score a 42-3 victory at Alltel Stadium. The Tar Heels threw for 318 yards and ground out 124 more yards on the ground. Tech, meanwhile, was held to 185 yards, its lowest total of the season. The Hokies never could get their offense on track, losing three of their six fumbles. Tech's only points came on a 40-yard field goal by Shayne Graham late in the third quarter.



VIRGINIA TECH HOKIES

## 1998 MUSIC CITY BOWL

NASHVILLE, TENNESSEE (41.600) **DECEMBER 29, 1998** VIRGINIA TECH 38

TEAM STATISTICS	VT	UA
First Downs	14	15
Rushes-Yards	43-207	32-50
Passing Yards	71	224
Total Offense	278	274
Passes	7-14-1	19-35-3
Return Yards	122	70
Punts-Average	3-41.0	6-29.0
Fumbles-Lost	0-0	2-1
Penalties-Yards	5-31	10-94

ALABAMA

#### **SCORE BY QUARTER**

Virginia Tech 7 3 14 14 38 Alabama 0 7 0 0

#### **SCORING**

VT (12:25 - 1st) - Al Clark 43 rush (Shayne Graham

UA (09:13 - 2nd) - Michael Vaughn 5 pass from Andrew Zow (Ryan Pflugner kick)

VT (06:41 - 2nd) - Shayne Graham 44 FG

VT (08:16 - 3rd) - Lamont Pegues 1 rush (Shayne Graham kick)

VT (05:08 3rd) - Shyrone Stith 4 rush (Shayne Graham kick)

VT (13:31 - 4th) - Lamont Pegues 1 rush (Shayne Graham kick)

VT (07:33 - 4th) - Anthony Midget 27 interception return (Shayne Graham kick)

#### STATISTICAL LEADERS

Rushing: VT - Stith, 10-71

UA - Alexander, 21-55

Passing: VT - Clark, 7-14-1-71

UA - Zow, 19-35-3-224 VT - Harrison, 2-11 Receiving:

UA - Alexander, 8-87

#### **GAME SUMMARY**

A sellout crowd of 41,600 who braved a freezing rain and a wind chill that dipped to 14 degrees watched as Virginia Tech beat Alabama 38-7 in the inaugural Music City Bowl at Vanderbilt Stadium. Quarterback Al Clark got Tech off to a quick start with a 43-yard touchdown run on the fourth play of the game. In the second half, Corey Moore forced an interception that led to a 1-yard touchdown run by Lamont Pegues and then he blocked a punt that set up a 4-yard touchdown by Shyrone Stith. Anthony Midget's interception return for a touchdown sealed the Hokies' first win over the Tide.





## TECH'S BOWL HISTORY



#### **2000 SUGAR BOWL**

NEW ORLEANS, LOUISIANA (79,280) **JANUARY 4, 2000** 

#### VIRGINIA TECH 29 FLORIDA STATE 46

<b>TEAM STATISTICS</b>	VT	FSU
First Downs	24	15
Rushes-Yards	52-278	23-30
Passing Yards	225	329
Total Offense	503	359
Passes	15-29-0	20-34-1
Return Yards	222	157
Punts-Average	6-29.3	7-44.3
Fumbles-Lost	3-3	2-0
Penalties-Yards	6-65	7-59

#### **SCORE BY QUARTER**

Virginia Tech 7 15 0 29 Florida State 0 18 14 14 46

#### SCORING

FSU (03:22 - 1st) - P. Warrick 64 pass from C. Weinke (S. Janikowski kick)

FSU (02:14 - 1st) - J. Chaney 6 blocked punt return (S. Janikowski kick)

VT (00:30 - 1st) - Andre Davis 49 pass from Michael Vick (Shayne Graham kick)

FSU (13:45 - 2nd) - R. Dugans 63 pass from C. Weinke (S. Janikowski kick)

FSU (11:40 - 2nd) - P. Warrick 59 punt return (S. Janikowski kick)

VT (00:37 - 2nd) - Michael Vick 3 rush (Shayne Graham kick)

VT (07:54 - 3rd) - Shayne Graham 23 FG

VT (05:57 - 3rd) - Andre Kendrick 29 rush (Michael Vick pass failed)

VT (02:13 - 3rd) - Andre Kendrick 6 rush (Michael Vick pass failed)

FSU (12:59 - 4th) - R. Dugans 14 pass from C. Weinke (P. Warrick pass)

FSU (10:26 - 4th) - S. Janikowski 32 FG FSU (07:42 - 4th) - P. Warrick 43 pass from C. Weinke (S. Janikowski kick)

#### STATISTICAL LEADERS

Rushing: VT - Vick, 23-97

> FSU - Chaney, 4-43 VT - Vick, 15-29-0-225

Passing: FSU - Weinke, 20-34-1-329

VT - Davis, 7-108 Receiving:

FSU - Warrick, 6-163

#### **GAME SUMMARY**

In a breathtaking game, Tech rallied from a 21-point first-half deficit to take the lead from Florida State going into the fourth quarter. But the Hokies simply couldn't overcome their mistakes nor the big plays of the Seminoles, and as a result, FSU walked off the field with a 46-29 Sugar Bowl victory and the national title at the Superdome. The Hokies trailed 28-7, but took a 29-28 lead on Michael Vick's 3-yard touchdown run with 37 seconds left in the third. The Seminoles scored two touchdowns in the fourth quarter, though, to pull away. Vick finished with 323 of the Hokies' 503 yards of total offense.



#### 2001 GATOR BOWL

JACKSONVILLE, FLORIDA (68,741) **JANUARY 1, 2001** 

#### CLEMSON 20 VIRGINIA TECH 41

TEAM STATISTICS	CU	VT
First Downs	21	19
Rushes-Yards	35-88	47-211
Passing Yards	243	205
Total Offense	331	416
Passes	21-44-2	10-18-1
Return Yards	94	127
Punts-Average	5-38.4	2-32.0
Fumbles-Lost	2-0	2-2
Penalties-Yards	7-50	2-20

#### **SCORE BY QUARTER**

Clemson 0 10 3 20 Virginia Tech 7 13 41

#### **SCORING**

VT (13:23 - 1st) - Jarrett Ferguson 23 pass from Michael Vick (Carter Warley kick) VT (01:08 - 1st) - Michael Vick 6 rush (Carter

Warley kick)

CU (13:34 - 2nd) - Travis Zachery 23 pass from Woodrow Dantzler (Aaron Hunt kick)

CU (05:45 - 2nd) - Aaron Hunt 28 FG VT (02:26 - 2nd) - Lee Suggs 3 rush (Carter Warley kick)

VT (12:19 - 3rd) - Lee Suggs 1 rush (Carter Warley kick failed)

CU (07:19 - 3rd) - Aaron Hunt 26 FG

VT (05:14 - 3rd) - Jarrett Ferguson 5 rush (Carter Warley kick)

CU (07:19 - 4th) - Rod Gardner 14 pass from Willie Simmons (Aaron Hunt kick)

VT (03:41 - 4th) - Lee Suggs 5 rush (Carter Warley

#### STATISTICAL LEADERS

CU - Dantzler, 18-81 Rushing:

VT - Suggs, 20-73

CU - Dantzler, 15-32-1-180 Passing:

VT - Vick, 10-18-1-205

Receiving: CU - Gardner, 7-94

VT - Wynn, 2-27

#### **GAME SUMMARY**

Thanks to big plays from a Michael Vick-led offense and a strong defensive performance, Virginia Tech rolled past Clemson 41-20 at Alltel Stadium. Vick threw a touchdown pass and ran for a score and Lee Suggs scored three touchdowns to lead the way. Defensively, the Hokies held Clemson to just 88 yards rushing and recorded six sacks and two interceptions in a dominating performance.



#### 2002 GATOR BOWL

JACKSONVILLE, FLORIDA **JANUARY 1, 2002** 

VIRGINIA TECH 17 FLORIDA STATE 30

TEAM STATISTICS	VT	FSU
First Downs	16	19
Rushes-Yards	40-43	39-104
Passing Yards	269	326
Total Offense	312	430
Passes	15-29-2	12-25-1
Return Yards	150	71
Punts-Average	7-29.9	4-40.5
Fumbles-Lost	2-1	1-1
Penalties-Yards	4-30	4-25

#### **SCORE BY QUARTER**

Virginia Tech 3 0 14 0 17 Florida State 30 0 10 3 17

#### **SCORING**

VT (10:56 - 1st) - Carter Warley 36 FG

FSU (06:32 - 2nd) - Chris Rix 1 rush (Xavier Beitia FSU (01:26 - 2nd) - Xavier Beitia 50 FG

VT (10:02 - 3rd) - Kevin Jones 5 rush (Carter

Warley kick) FSU (01:42 - 3rd) - Xavier Beitia 47 FG

VT (00:40 - 3rd) - Andre Davis 55 pass from Grant

Noel (Carter Warley kick)

FSU (14:48 - 4th) - Javon Walker 77 pass from

Chris Rix (Xavier Beitia kick)

FSU (10:13 - 4th) - Xavier Beitia 35 FG FSU (02:14 - 4th) - Javon Walker 23 pass from

Chris Rix (Xavier Beitia kick) 3:08

#### STATISTICAL LEADERS

Rushing: VT - Jones, 23-55

FSU - Jones, 23-120

VT - Noel, 15-27-0-269 Passing:

FSU - Rix, 12-25-1-326

Receiving: VT - Davis, 5-158

FSU - Walker, 4-195

#### **GAME SUMMARY**

Despite 158 yards receiving from André Davis in the final game of his career, Virginia Tech couldn't hold off the big-play capabilities of Florida State, falling to the Seminoles 30-17 at Alltel Stadium. A 55-yard touchdown pass from Tech quarterback Grant Noel to Davis with 40 seconds left in the third quarter gave the Hokies a 17-13 lead. The Seminoles, though, scored on passing plays of 77 and 23 yards in the fourth quarter to pull away. Noel threw for 269 yards in the loss.











#### 2002 SAN FRANCISCO BOWL

SAN FRANCISCO, CALIFORNIA (25,966)

DECEMBER 31, 2002

## AIR FORCE 13 VIRGINIA TECH 20

TEAM STATISTICS	AF	VT
First Downs	17	21
Rushes-yds.	53-227	40-101
Passing yds.	91	177
Total off.	318	278
Passes	4-19-2	18-23-0
Return yds.	82	82
Punts-avg.	3-30.7	3-40.0
Fumbles-lost	1-0	2-1
Penalties-yds.	7-73	3-25

#### **SCORE BY QUARTER**

Air Force 10 0 0 3 13 Virginia Tech 7 3 7 3 20

#### **SCORING**

AF (12:00 re 1st) - Matt Ward 15 rush (Joey Ashcroft kick)

AF (07:36 re 1st) - Joey Ashcroft 45 FG VT (02:26 re 1st) - Lee Suggs 16 rush (Carter

VT (00:33 re 2nd) - Carter Warley 23 FG VT (04:55 re 3rd) - Lee Suggs 1 rush (Carter Warley kick)

AF (09:58 re 4th) - Joey Ashcroft 21 FG VT (04:11 re 4th) - Carter Warley 37 FG

#### STATISTICAL LEADERS

Rushing: AF - Butler, 17-75

VT - Suggs, 19-70

Passing: AF - Harridge, 4-19-2-91

VT - Randall, 18-23-0-177

Receiving: AF - Park, 1-47

VT - Wilford, 5-50

#### **GAME SUMMARY**

The Virginia Tech Hokies rallied from a 10-point deficit to take the lead in the second half and Ronyell Whitaker made a big defensive play in the waning seconds as the Hokies rang in the New Year with a 20-13 win over Air Force in the inaugural Diamond Walnut San Francisco Bowl at Pac Bell Park, home of Major League Baseball's San Francisco Giants. Whitaker knocked away a certain touchdown pass to preserve the Hokies' win. Lee Suggs led Tech's offense with two touchdown runs.

## 2003 INSIGHT BOWL



TEAM STATISTICS	CAL	VT
First Downs	27	27
Rushes-Yards	41-136	26-153
Passing Yards	394	398
Total Offense	530	551
Passes	27-35-0	24-34-0
Return Yards	85	209
Punts-Average	4-39.8	2-41.0
Fumbles-Lost	1-0	0-0
Penalties-Yards	4-25	6-40

#### **SCORE BY QUARTER**

 California
 7
 14
 21
 10
 52

 Virginia Tech
 21
 7
 0
 21
 49

#### **SCORING**

CAL (09:56 - 1st) - A. Rodgers 1 rush (T. Fredrickson kick)

VT (07:18 - 1st) - Bryan Randall 2 rush (Carter Warley kick)

VT (02:44 - 1st) - Keith Willis 3 pass from Bryan

Randall (Carter Warley kick) VT (00:50 - 1st) - Marcus Vick 36 pass from Bryan

Randall (Carter Warley kick)

CAL (09:10 - 2nd) - C. Lyman 33 pass from Rodgers (Fredrickson kick)

VT (05:16 - 2nd) - Kevin Jones 11 rush (Carter Warley kick)

CAL (00:30 - 2nd) - JJ Arrington 13 pass from

Rodgers (Fredrickson kick)

CAL (10:16 - 3rd) - C. Manderino 3 rush (Fredrickson kick)

CAL (05:59 - 3rd) - A. Echemandu 9 rush (Fredrickson kick)

CAL (00:48 - 3rd) - Rodgers 8 rush (Fredrickson kick) VT (13:35 - 4th) - Keith Willis 22 pass from Bryan Randall (Brandon Pace kick)

CAL (06:26 - 4th) - V. Strang 13 rush (Fredrickson kick)

VT (04:28 - 4th) - Chris Shreve 28 pass from Bryan Randall (Brandon Pace kick)

VT (03:11 - 4th) - DeAngelo Hall 52 punt return (Brandon Pace kick)

CAL (00:00 - 4th) - Fredrickson 35 FG

#### STATISTICAL LEADERS

Rushing: Cal – Arrington, 11-37

VT - Jones, 16-153

Passing: Cal – Rodgers, 27-35-0-394 VT – Randall, 24-34-0-398

Receiving: Cal - Toler, 6-84

VT - Wilford, 8-110

#### **GAME SUMMARY**

Cal kicker Tyler Fredrickson, who came into the game having made just 14 of 29 field-goal attempts all season, drilled a 35-yarder at the final horn to lift California past the Hokies 52-49 at Bank One Ballpark, home of Major League Baseball's Arizona Diamondbacks. Tech quarterback Bryan Randall threw for 398 yards and four touchdowns and DeAngelo Hall returned a punt for a touchdown, but the Hokies allowed 530 yards of offense and couldn't stop the Bears on their final drive.



VIRGINIA TECH HOKIES

#### 2005 SUGAR BOWL

NEW ORLEANS, LOUISIANA (77,349) JANUARY 3, 2005

VIRGINIA TECH 13 AUBURN 16

TEAM STATISTICS	VT	AU
First Downs	19	14
Rushes-Yards	22-76	43-110
Passing Yards	299	189
Total Offense	375	299
Passes	21-38-2	11-16-1
Return Yards	71	75
Punts-Average	5-35.2	4-43.0
Fumbles-Lost	0-0	1-1
Penalties-Yards	7-57	4-35

#### **SCORE BY QUARTER**

Virginia Tech 0 0 0 13 13 Auburn 6 3 7 0 16

#### **SCORING**

AU (08:44 - 1st) - John Vaughn 23 FG AU (01:10 - 1st) - John Vaughn 19 FG AU (01:50 - 2nd) - John Vaughn 24 FG

AU (10:39 - 3rd) - D. Aromashodu 5 pass from

Jason Campbell (John Vaughn kick)

VT (06:58 - 4th) - Josh Morgan 29 pass from Bryan

Randall (Bryan Randall pass failed)

VT (02:01 - 4th) - Josh Morgan 80 pass from Bryan Randall (Brandon Pace kick)

#### STATISTICAL LEADERS

Rushing: VT - Randall, 9-45

AU - Brown, 14-68

Passing: VT - Randall, 21-38-2-299

AU - Campbell, 11-16-1-189

Receiving: VT - Hyman, 5-71

AU - Taylor, 5-87

#### **GAME SUMMARY**

The Virginia Tech Hokies took the Auburn Tigers to the final two minutes of the game, but could not pull off the upset, falling to the Tigers 16-13 at the Superdome. Trailing 16-6 with 2:13 showing on the clock, Tech cut into the lead when quarterback Bryan Randall hit Josh Morgan for an 80-yard touchdown strike to bring Tech within three points with 2:01 remaining. Auburn, though, recovered Tech's onsides kick and ran out the clock to register the win. Randall accounted for 344 yards of offense in the loss.



## 2016 FOOTBALL MEDIA GU

## TECH'S BOWL HISTORY



#### **2006 GATOR BOWL**

JACKSONVILLE, FLORIDA (63,780) **JANUARY 2, 2006** 

#### LOUISVILLE 24 VIRGINIA TECH 35

TEAM STATISTICS	LOU	VT
First Downs	20	21
Rushes-Yards	30-127	48-187
Passing Yards	216	203
Total Offense	343	390
Passes	15-37-3	11-21-0
Return Yards	158	170
Punts-Average	4-46.3	6-50.0
Fumbles-Lost	1-1	2-0
Penalties-Yards	5-49	7-93

#### SCORE BY QUARTER

Louisville	14	3	0	7	24
Virginia Tech	3	7	3	22	35

#### SCORING

LOU (10:57 - 1st) - Mario Urrutia 11 pass from H. Cantwell (Art Carmody kick)

VT (06:04 - 1st) - Brandon Pace 36 FG LOU (02:53 - 1st) - Joshua Tinch 39 pass from Cantwell (Carmody kick)

VT (05:06 - 2nd) - Justin Harper 33 pass from Marcus Vick (Brandon Pace kick)

LOU (02:32 - 2nd) - Carmody 35 FG

VT (03:12 - 3rd) - Brandon Pace 28 FG LOU (13:37 - 4th) - Gary Barnidge 29 pass from Cantwell (Carmody kick)

VT (13:04 - 4th) - Cedric Humes 24 rush (Josh Morgan pass)

VT (06:09 - 4th) - Jeff King 5 pass from Marcus Vick (Brandon Pace kick)

VT (05:04 - 4th) - James Anderson 39 interception return (Brandon Pace kick)

#### STATISTICAL LEADERS

Rushing: LOU - Bush, 16-94

VT - Humes, 22-113

Passing: LOU - Cantwell, 15-37-3-216

VT - Vick, 11-21-0-203

LOU - Urrutia, 6-95 Receiving:

VT - King, 3-27

#### **GAME SUMMARY**

The Virginia Tech Hokies twice rallied from 11-point deficits and scored 22 unanswered points in the fourth quarter to knock off Louisville 35-24 at Alltel Stadium. Tech trailed 24-13 in the fourth quarter, but a Cedric Humes touchdown run and a two-point conversion cut the deficit to 24-21. Then following a Louisville turnover, Tech's Marcus Vick threw a touchdown pass to Jeff King that enabled the Hokies to take the lead. James Anderson's interception return for a score sealed the win for Tech. Humes rushed for 113 yards and the touchdown in the win.



#### 2006 CHICK-FIL-A BOWL

ATLANTA, GEORGIA (75,406) **DECEMBER 30, 2006** 

GEORGIA 31 VIRGINIA TECH 24

UGA	VT
9	9
31-71	26-42
129	147
200	189
9-21-1	14-27-3
125	158
7-37.7	4-48.8
1-0	1-1
4-31	8-78
	9 31-71 129 200 9-21-1 125 7-37.7

#### **SCORE BY QUARTER**

Georgia	3	0	10	18	31
Virginia Tech	0	21	0	3	24

#### **SCORING**

UGA (10:49 - 1st) - Brandon Coutu 39 FG VT (14:07 - 2nd) - Branden Ore 1 rush (Brandon Pace kick)

VT (06:45 - 2nd) - Branden Ore 1 rush (Brandon Pace kick)

VT (04:36 - 2nd) - Sam Wheeler 53 pass from

Eddie Royal (Brandon Pace kick) UGA (06:10 - 3rd) - Brandon Coutu 51 FG

UGA (01:52 - 3rd) - Martrez Milner 6 pass from M. Stafford (Brandon Coutu kick)

UGA (12:39 - 4th) - Kregg Lumpkin 3 rush (Martrez

Milner pass)

UGA (10:42 - 4th) - Brandon Coutu 28 FG UGA (07:30 - 4th) - B. Southerland 1 rush

(Brandon Coutu kick)

VT (03:41 - 4th) - Brandon Pace 28 FG

#### STATISTICAL LEADERS

Rushing: UGA - Lumpkin, 12-39

VT - Ore, 20-42

Passing: UGA - Stafford, 9-21-1-129

VT - Glennon, 13-26-3-94

Receiving: UGA - Milner, 3-49

VT - Ore, 4-11

#### **GAME SUMMARY**

Virginia Tech jumped out to a 21-3 halftime lead, but the Hokies' second-half turnovers proved costly, as Georgia scored 28 unanswered points in the final 30 minutes to knock off Tech 31-24 at the Georgia Dome. The Hokies jumped out to the 18-point halftime lead thanks to two 1-yard touchdown runs by tailback Branden Ore and a 53-yard pass from receiver Eddie Royal to tight end Sam Wheeler on a trick play. But Tech turned the ball over four times in the second half and three of those turnovers led to 18 Georgia points. The Hokies finished with just 189 yards of offense.



#### **2008 ORANGE BOWL**

MIAMI GARDENS, FLORIDA (74,111) **JANUARY 3, 2008** 

KANSAS 24 VIRGINIA TECH 21

TEAM STATISTICS	KU	VT
First Downs	19	20
Rushes-Yards	36-95	42-135
Passing Yards	249	171
Total Offense	344	306
Passes	21-38-1	14-31-3
Return Yards	160	222
Punts-Average	5-50.0	5-38.6
Fumbles-Lost	1-0	0-0
Penalties-Yards	5-70	4-27

#### **SCORE BY QUARTER**

Kansas	7	10	0	7	24
Virginia Tech	0	7	7	7	21

#### **SCORING**

KU (05:15 - 1st) - Talib, Aqib 60 interception return (Webb, Scott kick)

KU (12:00 - 2nd) - Webb, Scott 32 FG

KU (07:03 - 2nd) - Henry, Marcus 13 pass from Reesing, Todd (Webb, Scott kick)

VT (01:24 - 2nd) - Branden Ore 1 rush (Jud Dunlevy kick)

VT (11:35 - 3rd) - Justin Harper 84 punt return (Jud Dunlevy kick)

KU (10:57 - 4th) - Reesing, Todd 2 rush (Webb,

VT (03:00 - 4th) - Justin Harper 20 pass from Sean Glennon (Jud Dunlevy kick)

#### STATISTICAL LEADERS

KU - McAnderson, 15-75 Rushing:

VT - Ore, 23-116

Passing: KU - Reesing, 20-37-1-227

VT - Glennon, 13-28-2-160

Receiving: KU - Fields, 7-101

VT - Harper, 4-64

#### **GAME SUMMARY**

The Virginia Tech Hokies trimmed a 17-point first-half deficit to three points in the second half, but couldn't quite get over the hump, falling to the Kansas Jayhawks 24-21 at Dolphin Stadium. Tech turned the ball over three times and those three turnovers led to 17 Kansas points. The Hokies also had a field goal blocked, allowed a first down on a fake punt that ultimately led to a score, and gave up five sacks. Justin Harper paced Tech with a touchdown reception and a punt return for a touchdown in the loss.









### CINCINNATI VIRGINIA TECH 20

<b>TEAM STATISTICS</b>	CIN	VT
First Downs	14	23
Rushes-Yards	21-71	55-258
Passing Yards	239	140
Total Offense	310	398
Passes	16-33-4	13-23-1
Return Yards	128	38
Punts-Average	4-45.8	5-38.0
Fumbles-Lost	2-0	3-0
Penalties-Yards	3-30	3-17

#### **SCORE BY QUARTER**

Cincinnati	7	0	0	0	7
Virginia Tech	0	10	3	7	20

#### **SCORING**

CIN (13:08 - 1st) - Mardy Gilyard 15 pass from Tony Pike (Jake Rogers kick)

VT (13:00 - 2nd) - Tyrod Taylor 17 rush (Dustin

Keys kick)

VT (00:00 - 2nd) - Dustin Keys 43 FG VT (08:32 - 3rd) - Dustin Keys 35 FG

VT (11:29 - 4th) - Darren Evans 6 rush (Dustin Keys kick)

#### STATISTICAL LEADERS

Rushing: CIN - Ramsey, 4-34

VT - Evans, 28-153

Passing: CIN - Pike, 16-33-4-239

VT - Taylor, 13-22-1-140

CIN - Gilyard, 7-158 Receiving:

VT - Coale, 3-52

#### **GAME SUMMARY**

Virginia Tech got a 100-yard rushing performance from Darren Evans and Tech's defense intercepted four passes, as the Hokies shook off an early Cincinnati touchdown and dominated the Bearcats the rest of the way en route to a 20-7 victory at Dolphin Stadium. The Hokies gave up an early score, but didn't allow another point. Evans ground out 153 yards on 28 carries for his fourth 100-yard rushing performance of the year. His 6-yard touchdown run with 11:29 to go iced the game for the Hokies.



#### VIRGINIA TECH 37 TENNESSEE 14

TEAM STATISTICS	VT	TENN
First Downs	19	14
Rushes-Yards	48-229	31-5
Passing Yards	209	235
Total Offense	438	240
Passes	10-17-1	15-26-1
Return Yards	108	163
Punts-Average	3-41.7	6-42.7
Fumbles-Lost	0-0	2-1
Penalties-Yards	5-30	4-28

#### **SCORE BY QUARTER**

Virginia Tech	7	10	7	13	37
Tennessee	0	14	0	0	14

#### **SCORING**

VT (06:56 - 1st) - Ryan Williams 1 rush (Matt Waldron kick)

VT (11:56 - 2nd) - Ryan Williams 3 rush (Matt

Waldron kick) UT (06:43 - 2nd) - M. Hardesty 4 rush (Devin

Mathis kick)

UT (00:18 - 2nd) - Denarius Moore 2 pass from J.

Crompton (Devin Mathis kick)

VT (00:00 - 2nd) - Matt Waldron 21 FG VT (08:42 - 3rd) - Tyrod Taylor 1 rush (Matt

Waldron kick)

VT (13:33 - 4th) - Matt Waldron 46 FG VT (05:14 - 4th) - David Wilson 3 rush (Matt

Waldron kick)

VT (02:38 - 4th) - Matt Waldron 22 FG

#### STATISTICAL LEADERS

VT - Williams, 25-117 Rushing: UT - Hardesty, 18-39

VT - Taylor, 10-17-1-209 Passing: UT - Crompton, 15-26-1-235

Receiving: VT - Boykin, 4-120

UT - Jones, 5-70

#### **GAME SUMMARY**

The Hokies dominated the final 30 minutes by using Ryan Williams' rushing and yet another powerful second-half defensive performance to roll past Tennessee 37-14 at the Georgia Dome. Tech's defense did not allow a point in the second half for the fifth straight game and allowed just 112 yards of offense in the final 30 minutes - 43 of that coming in Vols' final drive with the outcome well in hand. The defense also recorded six sacks. Williams rushed for 117 yards and two touchdowns, breaking Tech's single-season rushing record of 1,647 yards set by former tailback Kevin Jones in 2003. Williams finished the season with 1,655 yards.



VIRGINIA TECH HOKIES

#### **2011 ORANGE BOWL**

MIAMI GARDENS, FLORIDA (65.453) January 3, 2011

STANFORD 40 VIRGINIA TECH 12

TEAM STATISTICS	STAN	VT
First Downs	19	16
Rushes-Yards	31-247	34-66
Passing Yards	287	222
Total Offense	534	288
Passes	18-23-1	16-33-1
Return Yards	103	118
Punts-Average	3-46.0	8-43.5
Fumbles-Lost	2-1	0-0
Penalties-Yards	6-49	4-28

#### **SCORE BY QUARTER**

Stanford 6 13 14 40 Virginia Tech 2 10 0 0 12

#### **SCORING**

STAN (06:16 - 1st) - J. Stewart 60 rush (N.

Whitaker kick)

VT (00:59 - 1st) - Team Safety

VT (10:22 - 2nd) - David Wilson 11 pass from

Tyrod Taylor (Chris Hazley kick)

STAN (06:32 - 2nd) - Z. Ertz 25 pass from A. Luck

(N. Whitaker kick failed)

VT (00:03 - 2nd) - Chris Hazley 37 FG STAN (08:47 - 3rd) - O. Marecic 1 rush (N.

Whitaker kick failed)

STAN (05:49 - 3rd) - C. Fleener 41 pass from A.

Luck (N. Whitaker kick)

STAN (12:28 - 4th) - C. Fleener 58 pass from A.

Luck, (N. Whitaker kick)

STAN (06:05 - 4th) - C. Fleener 38 pass from A.

Luck (N. Whitaker kick)

#### STATISTICAL LEADERS

Rushing: STAN - Taylor, 13-114

VT - Evans, 12-37

STAN - Luck, 18-23-1-287 Passing:

VT - Taylor, 16-31-1-222

STAN - Fleener, 6-173 Receiving:

VT - Coale, 7-92

#### **GAME SUMMARY**

Stanford scored touchdowns on its first four possessions of the second half to break open a close game and down the Hokies 40-12 at Sun Life Stadium. The Cardinal finished with 534 yards of total offense. Tech's lone touchdown came on an 11-yard pass from Tyrod Taylor to David Wilson. Taylor paced the Hokies with 222 yards passing, but was sacked eight times.



## **7/ 2016 FOOTBALL** MEDIA GI

## TECH'S BOWL HISTORY



<b>TEAM STATISTICS</b>	MICH	VT
First Downs	12	22
Rushes-Yards	30-56	48-163
Passing Yards	128	214
Total Offense	184	377
Passes	10-22-1	19-28-1
Return Yards	60	115
Punts-Average	5-36.2	1-36.0
Fumbles-Lost	2-0	1-1
Penalties-Yards	4-26	7-68

VIRGINIA TECH 20

#### **SCORE BY QUARTER**

7 3 Michigan 0 10 3 23 Virginia Tech 20

#### **SCORING**

VT (07:04 - 1st) - Justin Myer 37 FG VT (14:10 - 2nd) - Justin Myer 43 FG MICH (00:49 - 2nd) - J. Hemingway 45 pass from D. Robinson (B. Gibbons kick) MICH (00:00 - 2nd) - B. Gibbons 24 FG MICH (09:43 - 3rd) - J. Hemingway 18 pass from

Robinson, D. (B. Gibbons kick)

VT (04:48 - 3rd) - Justin Myer 36 FG

VT (10:22 - 4th) - Logan Thomas 1 rush (Marcus Davis pass)

MICH (04:00 - 4th) - B. Gibbons 39 FG VT (00:02 - 4th) - Justin Myer 25 FG MICH (15:00 OT) - B. Gibbons 37 FG

#### STATISTICAL LEADERS

MICH - Toussaint, 13-30 Rushing:

VT - Wilson, 24-82

Passing: MICH - Robinson, 9-21-1-117

VT - Thomas, 19-28-1-214

Receiving: MICH - Hemingway, 2-63

VT - Coale, 8-117

#### **GAME SUMMARY**

Michigan kicker Brendan Gibbons booted a game-winning 37-yard field goal in overtime, as the Wolverines knocked off Virginia Tech 23-20 in a wild Sugar Bowl at the Superdome. Tech lost the coin flip in overtime and Michigan decided to play defense first. On third-and-5 from the Michigan 20, Tech quarterback Logan Thomas appeared to have thrown a touchdown pass to receiver Danny Coale in the corner of the end zone. Officials originally ruled the play a touchdown, but reviewed it, and then reversed the call, saying Coale didn't maintain control of the ball. Tech's defense only gave up 184 yards in the game, but turnovers and penalties kept the Wolverines in the game.



#### 2012 RUSSELL ATHLETIC BOWL

ORLANDO, FLORIDA (48,127) **DECEMBER 28, 2012** 

RUTGERS 10 VIRGINIA TECH 13 (OT)

TEAM STATISTICS	RU	VT
First Downs	14	12
Rushes-Yards	39-67	32-3
Passing Yards	129	193
Total Offense	196	196
Passes	17-40-1	15-40-1
Return Yards	105	135
Punts-Average	10-36.3	11-42.2
Fumbles-Lost	2-1	5-1
Penalties-Yards	4-35	14-95

#### **SCORE BY QUARTER**

0 10 Rutaers 10 Virginia Tech 13 10

#### **SCORING**

RU (14:43 - 1st) - Khaseem Greene 0 fumble return (Nick Borgese kick) RU (02:38 - 1st) - Nick Borgese 36 FG VT (12:14 - 4th) - Cody Journell 25 FG VT (10:56 - 4th) - Corey Fuller 21 pass from Logan Thomas (Cody Journell kick) VT (15:00 OT) - Cody Journell 22 FG

#### STATISTICAL LEADERS

RU - Huggins, 18-48 Rushing: VT - Scales, 12-14 RU - Nova, 17-40-1-129 Passing: VT - Thomas, 15-39-2-193

RU - Coleman, 4-55 Receiving: VT - Coleman, 5-39

#### **GAME SUMMARY**

Virginia Tech kicker Cody Journell drilled a 22-yard field goal in overtime, and Rutgers kicker Nick Borgese misfired from 42-yards out on the Scarlets Knights' possession, enabling the Hokies to rally for a 13-10 overtime victory at the Florida Citrus Bowl. Tech entered the fourth quarter down 10-0, but a 25-yard field goal from Journell cut the Rutgers lead to 10-3 with 12:14 left in the game. Then, moments later, cornerback Antone Exum intercepted a pass and returned it 32 yards to the Rutgers 21. That put the Hokies in perfect field position with 11:11 remaining and they tied the game on a 21-yard touchdown pass from quarterback Logan Thomas to Corey Fuller. Tech's defense held Rutgers' offense without a touchdown and allowed just 196 yards.



#### 2013 SUN BOWL

EL PASO, TEXAS (47,912) **DECEMBER 31, 2013** 

VIRGINIA TECH 12 UCLA 42

TEAM STATISTICS	VT	UCLA
First Downs	17	22
Rushes-Yards	38-143	36-197
Passing Yards	176	255
Total Offense	319	452
Passes	15-36-2	17-28-0
Return Yards	65	109
Punts-Average	9-41.2	6-43.5
Fumbles-Lost	1-0	3-1
Penalties-Yards	13-109	8-75

#### **SCORE BY QUARTER**

Virginia Tech 2 12 **UCLA** 42 0 28

#### **SCORING**

UCLA (13:26 - 1st) - Brett Hundley 7 rush (Kaim Fairbairn kick)

VT (08:14 - 1st) - J.C. Coleman 1 rush (Michael Branthover kick)

UCLA (09:17 - 2nd) - Brett Hundley 86 rush (Kaim Fairbairn kick)

VT (03:53 - 3rd) - Michael Branthover 22 FG UCLA (14:20 - 4th) - Paul Perkins 5 rush (Kaim Fairbairn kick)

UCLA (13:22 - 4th) - Myles Jack 24 interception return (Kaim Fairbairn kick)

VT (09:38 - 4th) - Team safety

UCLA (07:31re 4th) - Thomas Duarte 8 pass from

Brett Hundley (Kaim Fairbairn kick)

UCLA(05:49 - 4th) - Shaquell Evans 59 pass from

Brett Hundley (Kaim Fairbairn kick)

#### STATISTICAL LEADERS

VT - Thomas, 3-49 Rushing: UCLA - Hundley, 10-161 Passing: VT - Leal, 12-25-2-130

> UCLA - Hundley, 16-27-0-226 VT - Stanford, 3-34

Receiving: UCLA - Evans, 4-92

#### **GAME SUMMARY**

Virginia Tech saw quarterback Logan Thomas go down with an injury in the second quarter and the Hokies never recovered, falling 42-12 to UCLA at Sun Bowl Stadium. Thomas did not return in the game. The Hokies cut a 14-7 deficit to 14-10 on a field goal in the third quarter, but got no closer. UCLA quarterback Brett Hundley threw two fourth-quarter touchdown passes and ran for two scores in the first half to pace the Bruins attack.









#### **2014 MILITARY BOWL**

ANNAPOLIS, MARYLAND (34,277) **DECEMBER 27, 2014** 

#### VIRGINIA TECH 33 CINCINNATI

TEAM STATISTICS	CIN	VT
First Downs	19	18
Rushes-Yards	33-144	44-210
Passing Yards	345	124
Total Offense	489	334
Passes	18-37-2	15-25-1
Return Yards	139	157
Punts-Average	5-42.2	5-39.2
Fumbles-Lost	1-1	2-0
Penalties-Yards	7-73	4-35

#### **SCORE BY QUARTER**

Virginia Tech 6 14 6 33 Cincinnati 0 7 17

#### **SCORING**

CINC (05:47 - 1st) - Chris Moore 31 pass from Gunner Kiel (Andrew Gantz kick)

VT (03:51 - 1st) - J.C. Coleman 1 rush (Joey Slye kick)

VT (12:55 - 2nd) - Joey Slye 45 FG

CINC (00:36 - 2nd) - Andrew Gantz 25 FG

VT (00:00 - 2nd) - Joey Slye 49 FG

VT (11:05 - 3rd) - Ryan Malleck 1 pass from

Michael Brewer (Joey Slye kick)

VT (09:16 - 3rd) - Greg Stroman 12 fumble return (Joey Slye kick)

VT (13:20 - 4th) - Joey Slye 38 FG

CINC (10:35 - 4th) - Chris Moore 43 pass from M.

Colosimo (Andrew Gantz kick)

VT (08:52 - 4th) - Joey Slye 33 FG

#### STATISTICAL LEADERS

CINC - Colosimo, 4-54 Rushing: VT - Coleman, 25-157

CINC - Kiel, 14-26-2-244 Passing:

VT - Brewer, 14-24-1-94 CINC - Washington, 5-100 Receiving:

VT - Ford, 3-44

#### **GAME SUMMARY**

J.C. Coleman set a Virginia Tech bowl record for rushing yards and Joey Slye booted four field goals as the Hokies wrapped up the 2014 season with a 33-17 win over the University of Cincinnati at Navy-Marine Corps Memorial Stadium. Coleman was named MVP after running for 157 yards and a touchdown on 25 carries. The 157 yards set a new Tech bowl record for yards, surpassing Kevin Jones and Darren Evans, who each ran for 153 yards in a game. Slye's four field goals tied the school record for made field goals in a bowl game. Justin Myer hit four field goals in the 2012 Sugar Bowl against Michigan. Tech's defense allowed 489 yards of UC offense, but had two interceptions and clamped down in big situations to thwart drives.



#### 2015 INDEPENDENCE BOWL

SHREVEPORT, LOUISIANA (31.289) **DECEMBER 26, 2015** 

#### TULSA 52 VIRGINIA TECH 55

TEAM STATISTICS	TLS	VT
First Downs	27	30
Rushes-Yards	39-189	43-254
Passing Yards	374	344
Total Offense	563	598
Passes	27-44-0	23-38-1
Return Yards	66	263
Punts-Average	7-45.3	4-40.3
Fumbles-Lost	1-0	1-1
Penalties-Yards	6-44	5-40

#### **SCORE BY QUARTER**

Tulsa 21 10 6 15 52 Virginia Tech 24 21 3 55

#### **SCORING**

TLS (14:14 - 1st) - D. Brewer 48 rush (R. Jones

VT (12:53 - 1st) - Travon McMillian 51 rush (Joey Slye kick)

TLS (11:54 - 1st) - Z. Langer 2 rush (Jones kick) VT (11:42 - 1st) - Isaiah Ford 75 pass from Michael Brewer (Slye kick)

VT (09:53 - 1st) - Joey Slye 27 FG

VT (05:28 - 1st) - Sam Rogers 14 rush (Slye kick) TLS (02:19 - 1st) - B. Louie 9 pass from D. Evans (Innes kick)

VT (13:09 - 2nd) - Bucky Hodges 16 rush (Slye kick) VT (09:09 - 2nd) - Travon McMillian 1 rush (Slye

VT (07:11 - 2nd) - Greg Stroman 67 punt return (Slye kick)

TLS (02:26 - 2nd) - R. Jones 29 FG

TLS (00:20 - 2nd) - D. Brewer 10 rush (Jones kick) VT (07:38 - 3rd) - Trey Edmunds 1 rush (Slye kick) TLS (04:11 - 3rd) - D. Evans 9 rush (Jones kick failed)

VT (11:09 - 4th) - Joey Slye 41 FG

VIRGINIA TECH HOKIES

TLS (07:35 - 4th) - J. Atkinson 21 pass from D. Evans (K. Garrett pass)

TLS (03:47 - 4th) K. Garrett 36 pass from D. Evans (Jones kick)

#### STATISTICAL LEADERS

Rushing: TLS - Brewer, 14-105

VT - McMillian, 16-82

Passing: TLS - Evans, 27-44-0-374 VT - Brewer, 23-37-1-344

TLS - Atkinson, 11-139 Receiving:

VT - Ford, 12-227

#### **GAME SUMMARY**

Virginia Tech made the final game for its head coach a memorable one, beating Tulsa 55-52 at Independence Stadium. The win marked the final one for Frank Beamer, who decided in November to retire at the conclusion of the season after 29 seasons as the Hokies' head coach. Tech's players doused Beamer as he walked across the field to shake the hands of Tulsa coach Philip Montgomery. The Hokies led 55-37 with 11 minutes remaining and held on, getting a sack from Dadi Nicolas on Tulsa's final drive to seal the game. Tech receiver Isaiah Ford caught 12 passes for 227 yards, both bowl records for the Hokies, and Travon McMillian rushed for two of the Hokies' five touchdowns in the win



## 2016 FOOTBALL MEDIA GUIDE


## HOKIES IN THE NFL

These former Hokies either are/were members of a National Football League team or a United States Football League (USFL) team, appearing in at least one game, or dressing on the active roster for a majority of the year, with the listed squad: (The players in **bold** were active as of June 27, 2016)

Xavier Adibi Tennessee Titans Minnesota Vikings Houston Texans
James Anderson Atlanta Falcons Tennessee Titans Chicago Bears Carolina Panthers
Antonio BanksMinnesota Vikings
Ken Barefoot Washington Redskins
Chad Beasley Cleveland Browns
Tom Beasley
Nick Becton Chicago Bears
New Orleans Saints San Diego Chargers
San Diego Chargers
San Diego Chargers  Cory Bird Indianapolis Colts
San Diego Chargers  Cory Bird Indianapolis Colts  Andy Bowling Atlanta Falcons  Jarrett Boykin Buffalo Bills Carolina Panthers
San Diego Chargers  Cory Bird Indianapolis Colts  Andy Bowling Atlanta Falcons  Jarrett Boykin Buffalo Bills Carolina Panthers Green Bay Packers  Gene Breen Los Angeles Rams Green Bay Packers
San Diego Chargers  Cory Bird Indianapolis Colts  Andy Bowling Atlanta Falcons  Jarrett Boykin Buffalo Bills Carolina Panthers Green Bay Packers  Gene Breen Los Angeles Rams Green Bay Packers Pittsburgh Steelers

Robert Brown Green Bay Packers
Roger BrownNew England Patriots New York Giants
Phil Bryant
John Burke San Diego Chargers New York Jets New England Patriots
Rashad Carmichael Philadelphia Eagles Houston Texans
Keion Carpenter Atlanta Falcons Buffalo Bills
Al Chamblee Tampa Bay Buccaneers
Kam Chancellor Seattle Seahawks
Ike CharltonNew York Giants Jacksonville Jaguars Seattle Seahawks
Eugene Chung Indianapolis Colts Jacksonville Jaguars New England Patriots
David Clowney Carolina Panthers New York Jets
Billy Conaty Dallas Cowboys Buffalo Bills
John CowneWashington Redskins
Ray Crittenden San Diego Chargers New England Patriots

André DavisHouston Texans Buffalo Bills New England Patriots Cleveland Browns
Anthony Davis St. Louis Rams Tampa Bay Buccaneers
Jim Davis Jacksonville Jaguars
Gennaro DiNapoli Dallas Cowboys Tennessee Titans Oakland Raiders
Tyronne Drakeford Washington Redskins New Orleans Saints San Francisco 49ers
Jim Druckenmiller San Francisco 49ers
Doug Easlick Miami Dolphins
Bill EllenbogenNew York Giants
Chris Ellis Buffalo Bills
John Engelberger Denver Broncos San Francisco 49ers
Darren Evans Tennessee Titans Indianapolis Colts
Antone Exum, Jr Minnesota Vikings
Mike Faulkner New York Jets
Mickey Fitzgerald New York Giants Atlanta Falcons
Brandon Flowers San Diego Chargers Kansas City Chiefs
Antonio FreemanGreen Bay Packers Philadelphia Eagles





VIRGINIA TECH HOKIES ///

Corey Fuller Detroit Lions Kendall Fuller Washington Redskins Kyle Fuller Chicago Bears Vincent Fuller Houston Oilers Chicago Bears Vincent Fuller Houston Oilers Chicago Bears Vincent Fuller Houston Oilers Chicago Bears James Gayle Washington Redskins Laurence Gibson Atlanta Falcons Dallas Cowboys Shayne Graham New Orleans Saints Cleveland Browns Houston Texans Baltimore Ravens Milmail Dolphins New York Graham New Orleans Saints Cleveland Browns Houston Texans Baltimore Ravens Milmail Dolphins New England Patriots New York Graham Shayne Graham New Orleans Saints Clicininati Bengals Carolina Pathers Buffalo Bills John Granby Denver Broncos Torrian Gray Minnesota Vikings Enc Green Arizona Cardinals Cody Grimm Tampa Bay Buccaneers Jay Hagood New York Jets Denver Broncos Coakland Raiders Atlanta Falcons Dallas Cowboys  Billy Hardee Baltimore Ravens New Pork Bants Denver Broncos Arizona Cardinals Victor "Macho" Harris Washington Redskins Philadelphia Eagles Vadely Harvey Buffalo Bills Vadely Harvey Buffalo Bills Vaudhy Harvey Buffalo Bills Vayerly Jackson Indianapolis Colts Washington Redskins New York Jets Vashington Redskins New York Grants New York Jets Vashington Redskins New York Grants Vaudhy Harvey Washington Redskins New York Jets Vaudhy Harvey Buffalo Bills Vaudhy Harvey Buffalo Bills Valle Montgomery Will Montgomery Wil			
Corey Fuller	•	Justin Hamilton Washington Redskins	Matt Lehr New Orleans Saints
Detroit Lions   Chicago Bears   Justin Harper   Baltimore Ravens   Justin Harper   Baltimore Ravens   Justin Harper   Detroit Lions   Tennessee Titans   Detroit Lions   Detr	Miami Dolphins	Cleveland Browns	, ,
New York Jets	Corey Fuller Detroit Lions	Billy Hardee Baltimore Stars	
Arzona Cardinals   Arzona Card	Corcy Funct		Ballac Cowboys
Vincent Fuller. Detroit Lions Tennessee Titans  Will Furrer Houston Oilers Chicago Bears James Gayle Washington Redskins Dallas Cowboys  Shayne Graham New Orleans Saints Cleveland Browns Houston Toxans Baltimore Ravens Miami Dolphins New England Patriots New York Jets  Eddie Hunter Tampa Bay Buccaneers Buffalo Bills New York Giants Carolina Panthers Washington Redskins New York Giants Wandey Harvey. Buffalo Bills Michael Hawkes Carolina Panthers Vaughn Hebron Denver Broncos Philadelphia Eagles  Vaughn Hebron Denver Broncos Philadelphia Eagles Vaughn Hebron Denver Broncos Philadelphia Eagles Vaughn Hebron Denver Broncos Philadelphia Eagles Vaughn Hebron Denver Broncos Philadelphia Eagles Vall Montgomery. Chicago Bears New York Jets Vall Montgomery. Chicago Bears Vall Montgomery. Chicago Bears New York Jets Vall Montgomery. Colicator New Jets Washingt	Kendall FullerWashington Redskins		· · · · · · · · · · · · · · · · · · ·
Victor "Macho" Harris. Washington Redskins Philadelphia Eagles Chicago Bears Laurence Gibson Atlanta Falcons Dallas Cowboys Shayne Graham New Orleans Saints Cleveland Browns Houston Texans Baltimore Ravens New York Jets Carolina Parthers Warerly Jackson. Indianapolis Colts New York Jets Doug McDougald. New England Patriots New England Patriots New England Patriots New England Patriots New Fork Jets Carolina Panthers Wather Shayne Graham New Orleans Saints Cleveland Browns Houston Texans Baltimore Ravens New York Jets Carolina Panthers Warerly Jackson. Denver Broncos Washington Redskins New Fork Jets Waverly Jackson. Indianapolis Colts Washington Redskins New Fork Jets Waverly Jackson. Indianapolis Colts Washington Redskins Syan Malleck. New York Gaints Altanta Falcons Doug McDougald. New England Patriots New England Patriots New England Patriots New York Jets Washington Redskins New York Jets Washington Redskins New York Jets Washington Redskins New England Patriots New York Jets Washington Redskins New York Jets Washington Redskins New England Patriots New York Jets Will Montgomery. Chicago Bears Washington Redskins New Orleans Saints New York Jets Waverly Jackson. Indianapolis Colts Washington Redskins New York Jets Washington Redskins New Fork Jets Washington Redskins New England Patriots New York Jets Washington Redskins New York Jets Washington Redskins New England Patriots New York Jets Washington Redskins New Fork Jets Washington Redskins New York Jets Washington Redskins New Fork Jets Washington Redskins New York Jets  Doug McDougald. New England Patriots Will Montgomery. Chicago Bears Washington Redskins New York Jets  Orloago Bears Washington Redskins New York Jets  Carolina Pathers New York Jets  Dok Jones. Phoenix Cardinals Cleveland Browns Cleveland Browns Detroit Lions Dok Morgan New Orleans Saints New York Jets  Doug McDougald. New England Patriots New Indianapol	Kyle Fuller Chicago Bears	Justin Harper Baltimore Ravens	
Will Furrer Houston Oilers Chicago Bears James Gayle Washington Redskins Laurence Gibson Attanta Falcons Dallas Cowboys Shayne Graham New Orleans Saints Cleveland Browns Houston Texans Baltimore Ravens Miami Dolphins New England Patriotts New York Giants Cincinnati Bengals Carolina Panthers Buffalo Bills John Granby Denver Broncos Buffalo Bills John Granby Denver Broncos Buffalo Bills (Arroin Panthers Vaughn Hebron Detroit Lions Baltimore Stars Surface) New York Jets Cody Grimm Tampa Bay Buccaneers Detroit Lions Cleveland Browns Buffalo Bills Steve Johnson New England Patriots New York Jets Detroit Lions Gleveland Browns Baltimore Stars Detroit Lions Cleveland Browns Baltimore Stars Steve Johnson New England Patriots New England Patriots Detroit Lions Gleveland Browns Baltimore Stars Detroit Lions Cleveland Browns Baltimore Stars Detroit Lions Detr			Kenny Lewis New York Jets
Will Furrer		•	Down Mallack New York Claste
Chicago Bears James Gayle Washington Redskins Laurence Gibson Atlanta Falcons Dallas Cowboys Shayne Graham New Orleans Saints Cleveland Browns Houston Texans Baltimore Ravens Mismali Dolphins New England Patriots New York Giants Clicroinnait Bengals Carolina Panthers Buffalo Bills John Granby Denver Broncos Torrian Gray Minnesota Vikings Eric Green Arizona Cardinals Cody Grimm Tampa Bay Buccaneers Dallas Cowboys  Jay Hagood New York Jets DeAngelo Hall Washington Redskins Ogakland Raiders Atlanta Falcons Michael Hawkes Carolina Panthers Vaughn Hebron Denver Broncos Philadelphia Eagles Philadelphia Eagles Anthony Midget Tampa Bay Buccaneers Washington Redskins New England Patriots New Fork Jets Washington Redskins New York Jets Vayrely Jackson Indianapolis Colts Washington Redskins Bryan Jennings San Diego Chargers Mike Johnson Detroit Lions Buffalo Bills Dock Jones Phoenix Cardinals Cleveland Browns Joe Jones Indianapolis Colts De Jones Indianapolis Colts Dadi Nicolas Kansas City Chiefs Buzz Nutter Baltimore Colts Philadelphia Eagles Don Oakes Boston (N.E.) Patriots Don Oakes Boston (N.E.) Patriots Don Oakes Boston (N.E.) Patriots Detroit Lions Tony Paige Miami Dolphins Oakland Raiders Atlanta Falcons Atlanta Falcons Atlanta Falcons	Tennessee Titans	Philadelphia Eagles	Ryan Malleck New York Glants
Michael Hawkes   Carolina Panthers		Waddey Harvey Buffalo Bills	
Laurence Gibson Atlanta Falcons Dallas Cowboys  Shayne Graham New Orleans Saints Cleveland Browns Houston Texans Baltimore Ravens Miami Dolphins New York Giants Cincinnati Bengals Carolina Panthers Buffalo Bills John Granby Denver Broncos Torrian Gray. Minnesota Vikings Eric Green Arizona Cardinals Cody Grimm Tampa Bay Buccaneers Cody Grimm Tampa Bay Buccaneers  Cody Grimm Tampa Bay Buccaneers  Alanta Falcons  Vaughn Hebron Denver Broncos Philadelphia Eagles Anthony Midget. Tampa Bay Buccaneers Washington Redskins New York Jets Washington Redskins New York Jets Waverly Jackson Indianapolis Colts Washington Redskins Carolina Panthers Buffalo Bills Bryan Jennings San Diego Chargers Cleveland Browns Baltimore Stars Steve Johnson. New England Patriots Cleveland Browns Baltimore Stars Cleveland Browns Cleveland Browns Baltimore Stars Cleveland Browns Cleveland Browns Cleveland Browns Baltimore Stars Cleveland Browns Cleveland Browns Cleveland Browns Cleveland Browns Cleveland Browns Baltimore Stars Cleveland Browns	-	Michael Hawkes Carolina Panthers	
Authony Midget. Tampa Bay Buccaneers Dallas Cowboys Dallas Cowboys Dallas Cowboys Dallas Cowboys Dallas Cowboys Dallas Cowboys Shayne Graham New Orleans Saints Cleveland Browns Houston Texans Baltimore Ravens Miami Dolphins New England Patriots New York Giants Cincinnati Bengals Carolina Panthers Buffalo Bills Dahn Granby Denver Broncos Torrian Gray. Minnesota Vikings Eric Green Arizona Cardinals Cody Grimm Tampa Bay Buccaneers Dakand Raiders Jayron Hosley New York Giants Cleveland Browns Houston Texans New York Jets Waverly Jackson Indianapolis Colts Wywerly Jackson Indianapolis Colts Wyshoen Jarrett Washington Redskins Bryan Jennings San Diego Chargers Cleveland Browns Baltimore Rats Bay Micolas Cleveland Browns Baltimore Stars Cleveland Browns Cleveland Browns Cleveland Browns Cleveland Browns Cleveland Browns Cleveland Browns Baltimore Colts Cleveland Browns Cleveland Browns Cleveland Browns Cleveland Browns Cleveland Browns Doe Jones Joe Jones Joe Jones Detroit Lions Oakland Raiders Atlanta Falcons Dave Kadela Carolina Panthers Dave Kadela Carolina Panthers Corey Moore Will Montgomery Will Montgomery Will Montgomery Will Montgomery Will Montgomery Washington Redskins New York Jets Carolina Panthers Washington Redskins New York Jets Carolina Panthers Dave Kadela Carolina Panthers Corey Moore Miami Dolphins Cleveland Browns Cleveland Browns Buffalo Bills Dadi Nicolas Washington Redskins Corey Moore Mami Dolphins Corey Moore Manthers Washington Redskins Corey Moore Maint Dolphins Corey Moore Mam	James Gayle Washington Redskins		Doug McDougald New England Patriots
Dallas Cowboys Shayne Graham New Orleans Saints Cleveland Browns Houston Texans Baltimore Ravens New York Giants Cincinnat Bengals Carolina Panthers Buffalo Bills John Granby Denver Broncos Torrian Gray. Minnesota Vikings Cody Grimm Tampa Bay Buccaneers Cody Grimm Tampa Bay Buccaneers Oakland Raiders Atlanta Falcons Carolina Panthers Dadia Mortgomery. Chicago Bears Denver Broncos Mashington Redskins New York Jets Washington Redskins New Orleans Saints Carolina Panthers New York Giants New York Jets Washington Redskins New Orleans Saints Kyshoen Jarrett Washington Redskins Bryan Jennings San Diego Chargers Cieveland Browns Baltimore Stars Mike Johnson. Detroit Lions Cleveland Browns Baltimore Stars  Dadi Nicolas. Kansas City Chiefs Buzz Nutter Butter Butte		•	
Shayne Graham New Orleans Saints Cleveland Browns Houston Texans Baltimore Ravens New York Giants Cincinnati Bengals Carolina Panthers Buffalo Bills John Granby Denver Broncos Torrian Gray. Minnesota Vikings Etic Green Arizona Cardinals Cody Grimm Tampa Bay Buccaneers Jay Hagood New York Jets  DeAngelo Hall Washington Redskins Oakland Raiders Atlanta Falcons  Jayron Hosley New York Giants Eddie Hunter. Tampa Bay Buccaneers New York Jets Carolina Panthers New York Jets Waverly Jackson Indianapolis Colts Waverly Jackson Indianapolis Colts Waverly Jackson Indianapolis Colts Washington Redskins New York Jets Carolina Panthers Washington Redskins San Francisco 49ers Corey Moore Miami Dolphins Cleveland Browns Buffalo Bills Steve Johnson. New England Patriots Cleveland Browns Baltimore Stars Dosh Morgan New Orleans Saints Cleveland Browns Buffalo Bills Corey Moore Miami Dolphins Cleveland Browns Buttroor Stars Dadi Nicolas Kansas City Chiefs Buzz Nutter Butzer Buzz Nutter Butzer Buzz Nutter Butzer Buzz Nutter Buzz Nutter Butzer Butze		Philadelphia Eagles	Anthony Midget Tampa Bay Buccaneers
Shayne Graham New Orleans Saints Cleveland Browns Houston Texans Baltimore Ravens Miami Dolphins New Fork Giants Cincinnati Bengals Carolina Panthers Buffalo Bills John Granby Denver Broncos Torrian Gray Minnesota Vikings Eric Green Arizona Cardinals Cody Grimm Tampa Bay Buccaneers Cody Grimm Tampa Bay Buccaneers Jake Grove Miami Dolphins Oakland Raiders Atlanta Falcons  DeAngelo Hall Washington Redskins Cleveland Browns Oakland Raiders Atlanta Falcons  Eddie Hunter Tampa Bay Buccaneers New York Jets Washington Redskins New York Jets Waverly Jackson Indianapolis Colts Kyshoen Jarrett Washington Redskins New York Jets Waverly Jackson Indianapolis Colts Washington Redskins New York Jets  Date Hunter Tampa Bay Buccaneers New York Jets Carolina Panthers Washington Redskins New York Jets  Date Hunter Tampa Bay Buccaneers New York Jets Carolina Panthers New York Jets New York Jets Carolina Panthers New York Jets Carolina Panthers New York Jets New York Jets Carolina Panthers New York Jets Carolina Panthers New York Jets New York Jets Carolina Panthers New York Jets Corey Moore Miami Dolphins Corey Moore Miami Dolphins Corey Moore Miami Dolphins New York Jets Corey Moore Miami Dolphins Corey Moore Miami Dolphins New York Jets Dati Nicolas New York Jets Corey Moore Miami Dolphins Corey Moore Miami Dolphins New York Jets New Yo		Jayron HosleyNew York Giants	
Cleveland Browns Houston Texans Baltimore Ravens New England Patriots New York Giants Cincinnati Bengals Carolina Panthers Buffalo Bills John Granby Denver Broncos Torrian Gray Minnesota Vikings Eric Green Arizona Cardinals Cody Grimm Tampa Bay Buccaneers Oakland Raiders Atlanta Falcons  Cleveland Browns Alew York Jets Waverly Jackson Indianapolis Colts Kyshoen Jarrett Washington Redskins New Fork Jets Kyshoen Jarrett Washington Redskins New York Jets Carolina Panthers Buffalo Bills Bryan Jennings San Diego Chargers Mike Johnson. Detroit Lions Cleveland Browns Baltimore Stars Cleveland Browns Cleveland Browns Cleveland Browns Cleveland Browns Buffalo Bills Steve Johnson. New England Patriots Cleveland Browns Don Oakes Baltimore Colts Corey Moore Minamicolophins Corey M		Eddie House Trans Dev Dorses	
Houston Texans Baltimore Ravens Miami Dolphins New England Patriots New York Giants Cincinnati Bengals Carolina Panthers Buffalo Bills John Granby Denver Broncos Torrian Gray. John Granby Torrian Gray. John Granby John Minnesota Vikings Eric Green. Arizona Cardinals Cody Grimm Tampa Bay Buccaneers Jake Grove. Miami Dolphins Oakland Raiders Atlanta Falcons Atlanta Falcons Atlanta Falcons Atlanta Falcons Maverly Jackson Indianapolis Colts Kyshoen Jarrett . Washington Redskins Kyshoen Jarrett . Washington Redskins Kyshoen Jarrett . Washington Redskins Chicago Bears Washington Redskins Chicago Bears Washington Redskins Chicago Bears Washington Redskins Coleveland Browns Buffalo Bills  Atlanta Falcons Corey Moore Maimi Dolphins Buffalo Bills  Corey Moore Maimi Dolphins Buffalo Bills  Atlanta Falcons Buffalo Bills  Corey Moore Maimi Dolphins Buffalo Bills  Dadi Nicolas  Kansas City Chiefs  Buzz Nutter Buz		1 7	
Baltimore Ravens Miami Dolphins New England Patriots New York Giants Cincinnati Bengals Carolina Panthers Buffalo Bills John Granby Denver Broncos Torrian Gray.  Cody Grimm Tampa Bay Buccaneers Oakland Raiders Oakland Raiders Atlanta Falcons  Dave Kadela  Dave Kadela  Carolina Pantes Buffalo Bills  Dosh Morgan  New Orleans Saints Chicago Bears Washington Redskins Corey Moore  Corey Moore  Miami Dolphins Corey Moore  Miami Dolphins Corey Moore  Miami Dolphins Corey Moore  Miami Dolphins Dadi Nicolas  San Francisco 49ers  Corey Moore  Miami Dolphins Buffalo Bills  Dadi Nicolas  Mixel Johnson  New England Patriots Buzz Nutter  Dadi Nicolas  Mixel Johnson  New Sork Jets  Dadi Nicolas  Miami Dolphins Corey Moore  Miami Dolphins Buffalo Bills  Dadi Nicolas  Miami Dolphins Buffalo Bills  Dadi Nicolas  New York Jets  Dadi Nicolas  New Sorty  Dadi Nicolas  New Sorty  Dadi Nicolas  New Sorty  Dadi Nicolas  New Sorty Chiefs  Buzz Nutter  Dadi Nicolas  New Jork Jets  Dadi Nicolas  New Sorty Chiefs  Buzz Nutter  Dadi Nicolas  New York Jets  Dadi Nicolas  New Corey Moore  Miami Dolphins  Dadi Nicolas  New Sorty Chiefs  Buzz Nutter  Dadi Nicolas  New York Jets  Dave Kadela  Carolina Panthers  Atlanta Falcons  Datrioit Lions  Tony Paige  Tony Paige  Tony Paige  Tony Paige  New York Jets  Tony Paige  Daterioit Lions  Tony Paige  Daterioit Lions  New York Jets  Tony Paige  Daterioit Lions  Tony Paige  Daterioit Lions  Tony Paige  Daterioit Lions  Tony Paige  Daterioit Lions  Tony Paige  Dateriot Lions  Tony Pai		New Tork Jets	
Miami Dolphins New England Patriots New York Giants Cincinnati Bengals Carolina Panthers Buffalo Bills John Granby Denver Broncos Torrian Gray. Minnesota Vikings Cody Grimm Tampa Bay Buccaneers Jake Grove. Miami Dolphins Oakland Raiders Oakland Raiders Atlanta Falcons  Mise Johnson. Servan Jarrett . Washington Redskins Myshoen Jarrett . Washington Redskins San Francisco 49ers Corey Moore. Miami Dolphins Cleveland Browns Buffalo Bills Mike Johnson. Detroit Lions Cleveland Browns Baltimore Stars  Cleveland Patriots Cleveland Browns Date Nicolas  Kansas City Chiefs  Dauz Nutter Date Nicolas  Kansas City Chiefs  Dauz Nutter  Date Nicolas  Kansas City Chiefs  Dauz Nutter  Date Nicolas  New Orleans Saints Chicago Bears Cleveland Browns Date Nicolas  New Folkies  San Francisco 49ers  Corey Moore  Miami Dolphins  Dauz Nutter  Date Nicolas  New Folkies  Daure Niew Indianapolis Colts  Dave Kadela  Carolina Panthers  Atlanta Falcons  Atlanta Falcons  Atlanta Falcons		Waverly Jackson Indianapolis Colts	Caronna Fantners
New England Patriots New York Giants Cincinnati Bengals Carolina Panthers Buffalo Bills John Granby Denver Broncos Torrian Gray. Minnesota Vikings Eric Green Arizona Cardinals Cody Grimm Tampa Bay Buccaneers Jake Grove. Miami Dolphins Oakland Raiders Atlanta Falcons  DeAngelo Hall Washington Redskins  New York Giants Bryan Jennings San Diego Chargers Cleveland Browns Bultimore Stars Cleveland Browns Bultimore Stars Cleveland Browns Cleveland Browns Bultimore Stars Cleveland Browns Cleveland Patriots Buffalo Bills Corey Moore Miami Dolphins Buffalo Bills Dadi Nicolas Kansas City Chiefs Buzz Nutter Baltimore Colts Dave Kadela Carolina Panthers Atlanta Falcons Corey Moore Miami Dolphins Buffalo Bills Dadi Nicolas Kansas City Chiefs Buzz Nutter Baltimore Colts Dave Ken Oxendine Atlanta Falcons Tony Paige Miami Dolphins Tony Paige Miami Dolphins Tony Paige Miami Dolphins Detroit Lions New York Jets Dave Kadela Carolina Panthers Atlanta Falcons		vvaveriy Jacksoff	Josh Morgan New Orleans Saints
New York Giants Cincinnati Bengals Carolina Panthers Buffalo Bills John Granby Denver Broncos Torrian Gray Minnesota Vikings Eric Green Arizona Cardinals Cody Grimm Tampa Bay Buccaneers Oakland Raiders Atlanta Falcons DeAngelo Hall Mashington Redskins Carolina Panthers Buffalo Bills Bryan Jennings San Diego Chargers Can Detroit Lions Cleveland Browns Baltimore Stars Cleveland Browns Baltimore Stars  Corey Moore Miami Dolphins Corey Moore Miami Dolphins Buffalo Bills  Kansas City Chiefs  Buzz Nutter Baltimore Colts Philadelphia Eagles  Don Oakes Boston (N.E.) Patriots Philadelphia Eagles  Ken Oxendine Atlanta Falcons  New York Jets  Tony Paige Miami Dolphins Tony Paige Miami Dolphins Detroit Lions Detroit Li		Kyshoen Jarrett Washington Redskins	
Cincinnati Bengals Carolina Panthers Buffalo Bills Mike Johnson. Detroit Lions Cleveland Browns Baltimore Stars  Torrian Gray. Minnesota Vikings Eric Green. Arizona Cardinals Corey Moore. Miami Dolphins Buffalo Bills  Steve Johnson. New England Patriots  Steve Johnson. New England Patriots Cleveland Browns Corey Moore. Miami Dolphins Buffalo Bills  Dadi Nicolas. Kansas City Chiefs Buzz Nutter Baltimore Colts Prittsburgh Steelers Cleveland Browns Corey Moore. Miami Dolphins Buzz Nutter Baltimore Colts Prittsburgh Steelers Cleveland Browns Corey Moore. Miami Dolphins Corey Moore. Miami Dolphins Buzz Nutter Baltimore Colts Poor Oakes Boston (N.E.) Patriots Philadelphia Eagles Corey Moore. Miami Dolphins Buzz Nutter Buzz Nutter Baltimore Colts Cleveland Browns Corey Moore  Miami Dolphins Buzz Nutter Baltimore Colts Cleveland Browns Corey Moore  Miami Dolphins Buzz Nutter Baltimore Colts Cleveland Browns Corey Moore  Miami Dolphins Buzz Nutter Baltimore Colts Cleveland Browns Corey Moore  Miami Dolphins Buzz Nutter Baltimore Colts Cleveland Browns Corey Moore  Miami Dolphins Buzz Nutter Baltimore Colts Cleveland Browns Corey Moore  Miami Dolphins Corey Moore  Miami Dolphins Corey Moore  Neansac City Chiefs  Buzz Nutter Baltimore Colts Cleveland Browns Corey Moore  Neansac City Chiefs  Buzz Nutter Baltimore Colts Cleveland Browns Corey Moore  Neansac City Chiefs  Buzz Nutter Baltimore Colts  Fittsburgh Steelers  Don Oakes Buzz Nutter Baltimore Colts  Buzz N	g .	<b>,</b>	· ·
Carolina Panthers Buffalo Bills John Granby Denver Broncos John Granby Denver Broncos  Torrian Gray Minnesota Vikings Eric Green Arizona Cardinals Coteveland Browns Baltimore Stars  Steve Johnson New England Patriots  Cleveland Browns Butralo Bills  Dadi Nicolas  Miami Dolphins Buzz Nutter Buz		Bryan Jennings San Diego Chargers	
John Granby Denver Broncos  Cleveland Browns Baltimore Stars  Dadi Nicolas Kansas City Chiefs  Buzz Nutter Baltimore Colts  Pittsburgh Steelers  Cleveland Browns  Cleveland Browns  Cleveland Browns  Cleveland Browns  Cleveland Browns  Don Oakes Boston (N.E.) Patriots  Philadelphia Eagles  Joe Jones Chicago Bears  Detroit Lions  Jay Hagood New York Jets  DeAngelo Hall Washington Redskins  Oakland Raiders  Atlanta Falcons  Dave Kadela Carolina Panthers  Atlanta Falcons  Cleveland Browns  Don Oakes Boston (N.E.) Patriots  Philadelphia Eagles  Ken Oxendine Atlanta Falcons  Detroit Lions  Tony Paige Miami Dolphins  Detroit Lions  Detroit Lions  Detroit Lions  Detroit Lions  Dave Kadela Carolina Panthers  Atlanta Falcons  Atlanta Falcons	•	, 0	
John Granby Denver Broncos Baltimore Stars  Torrian Gray Minnesota Vikings Steve Johnson New England Patriots  Eric Green Arizona Cardinals Cody Grimm Tampa Bay Buccaneers  Jake Grove Miami Dolphins Oakland Raiders Jay Hagood New York Jets  DeAngelo Hall Washington Redskins Oakland Raiders Atlanta Falcons  Baltimore Stars  Dadi Nicolas Kansas City Chiefs  Buzz Nutter Baltimore Colts  Pittsburgh Steelers Cleveland Browns  Don Oakes Boston (N.E.) Patriots Philadelphia Eagles  Ken Oxendine Atlanta Falcons  Tampa Bay Buccaneers  Detroit Lions  Tampa Bay Buccaneers  Dave Kadela Carolina Panthers Atlanta Falcons	Buffalo Bills	Mike Johnson Detroit Lions	Corey Moore Miami Dolphins
Torrian Gray		Cleveland Browns	Buffalo Bills
Torrian Gray. Minnesota Vikings Eric Green	John Granby Denver Broncos	Baltimore Stars	
Eric Green Arizona Cardinals Cody Grimm Tampa Bay Buccaneers Joe Jones Indianapolis Colts  Jake Grove Miami Dolphins Oakland Raiders Jay Hagood New York Jets  DeAngelo Hall Washington Redskins Oakland Raiders Atlanta Falcons  Dok Jones Phoenix Cardinals Cleveland Browns Don Oakes Boston (N.E.) Patriots Philadelphia Eagles  Kevin Jones Chicago Bears Detroit Lions Detroit Lions Tampa Bay Buccaneers Oakland Raiders Atlanta Falcons Dave Kadela Carolina Panthers Atlanta Falcons			Dadi NicolasKansas City Chiefs
Eric Green Arizona Cardinals Cleveland Browns  Cody Grimm Tampa Bay Buccaneers  Joe Jones Indianapolis Colts  Jake Grove Miami Dolphins Oakland Raiders  Jay Hagood New York Jets  DeAngelo Hall Washington Redskins Oakland Raiders Atlanta Falcons  Dor Oakes Boston (N.E.) Patriots Philadelphia Eagles  Kevin Jones Chicago Bears Detroit Lions  Tony Paige Miami Dolphins Dever Lions  Tampa Bay Buccaneers  New York Jets  Dave Kadela Carolina Panthers Atlanta Falcons	Torrian GrayMinnesota Vikings	Steve JohnsonNew England Patriots	D. N D. II.
Cody Grimm . Tampa Bay Buccaneers Joe Jones . Indianapolis Colts  Jake Grove . Miami Dolphins Oakland Raiders Jay Hagood . New York Jets  DeAngelo Hall Washington Redskins Oakland Raiders Atlanta Falcons	Frie Conne	In the Indiana Phanaire Counting In	
Cody Grimm Tampa Bay Buccaneers  Joe Jones	Eric Green Arizona Cardinais		Pittsburgh Steelers
Jake Grove. Miami Dolphins Oakland Raiders Day Hagood. New York Jets  DeAngelo Hall Washington Redskins Oakland Raiders Atlanta Falcons Oakland Raiders Atlanta Falcons Oakland Raiders Atlanta Falcons Oakland Raiders Atlanta Falcons Oave Kadela Double Jones Indianapolis Colts Chicago Bears Detroit Lions Tony Paige Miami Dolphins Detroit Lions Detroit Lions Detroit Lions New York Jets Oave Kadela Carolina Panthers Atlanta Falcons	Cody Grimm Tompo Boy Bucconcoro	Cleveland Browns	Don Ookoo Roston (N.E.) Patriota
Jake Grove. Miami Dolphins Oakland Raiders Oakland Raiders Detroit Lions  Jay Hagood New York Jets  Victor Jones Detroit Lions  DeAngelo Hall Washington Redskins Oakland Raiders Atlanta Falcons  Dave Kadela Carolina Panthers Atlanta Falcons  Ken Oxendine Atlanta Falcons  Tony Paige Miami Dolphins Detroit Lions Detroit Lions New York Jets Atlanta Falcons	Cody Griffin rampa bay buccaneers	loe lones Indiananolis Colts	
Oakland Raiders  Superiorit Lions  Jay Hagood  New York Jets  Victor Jones  Detroit Lions  Victor Jones  Detroit Lions  Tony Paige  Miami Dolphins  Detroit Lions  Detroit Lions  Detroit Lions  Tony Paige  New York Jets  Detroit Lions  Detroit Lions  Detroit Lions  Detroit Lions  Detroit Lions  Tampa Bay Buccaneers  Oakland Raiders  Atlanta Falcons  Dave Kadela  Carolina Panthers  Atlanta Falcons	lake Grove Miami Dolphins	Joe Jones Indianapolis Cons	i illiadolpilia Lagios
Jay Hagood New York Jets  Victor Jones Detroit Lions  Victor Jones Detroit Lions  DeAngelo Hall Washington Redskins Oakland Raiders Atlanta Falcons Oave Kadela Carolina Panthers Atlanta Falcons Atlanta Falcons		Kevin Iones Chicago Bears	Ken Oxendine Atlanta Falcons
Victor Jones		· · · · · · · · · · · · · · · · · · ·	Tion Gronding Time Time Time Time Time Time Time Time
Victor Jones	Jay Hagood New York Jets		Tony Paige Miami Dolphins
Oakland Raiders Atlanta Falcons Dave Kadela		Victor Jones Detroit Lions	
Atlanta Falcons Dave Kadela Carolina Panthers  Atlanta Falcons	DeAngelo Hall Washington Redskins		New York Jets
Atlanta Falcons	Oakland Raiders		
	Atlanta Falcons		
Ricky Hail Denver Broncos Jett King Arizona Cardinais	Ricky Hall Denver Broncos	Jeff King Arizona Cardinals	





## 2016 FOOTBALL MEDIA GUIDE

## HOKIES IN THE NFL

Vinston Painter Miami Dolphins Cleveland Browns Denver Broncos
Jesse Penn Dallas Cowboys
Willie Pile Dallas Cowboys Kansas City Chiefs
Carlton Powell Atlanta Falcons
George Preas Baltimore Colts
Pierson Prioleau New Orleans Saints Jacksonville Jaguars Washington Redskins Buffalo Bills San Francisco 49ers
David Pugh Indianapolis Colts
Jim Pyne Philadelphia Eagles Cleveland Browns Detroit Lions Tampa Bay Buccaneers
Rick Razzano Cincinnati Bengals
Bill RennerGreen Bay Packers
Jimmy Richards New York Jets
George Roberts Atlanta Falcons San Diego Chargers Miami Dolphins
Aaron Rouse New York Giants Green Bay Packers
Eddie Royal Chicago Bears San Diego Chargers Denver Broncos
Damien Russell San Francisco 49ers

Ricky Scales Houston Oiler
Shawn Scales Pittsburgh Steeler San Francisco 49er
Bob Schweickert New York Jet
Mike ShawPittsburgh Maulers (USFL
Dave Smigelsky Washington Redskin Atlanta Falcon
Andre Smith
Bruce SmithWashington Redskin Buffalo Bill
Derek Smith
Gary Smith Cincinnati Bengal
Nick Sorensen Cleveland Brown Jacksonville Jaguar St. Louis Ram
Bryan Still Atlanta Falcon San Diego Charger
Shyrone Stith Indianapolis Colt Jacksonville Jaguar
Don Strock
Lee Suggs
Darryl Tapp Detroit Lion Washington Redskin Philadelphia Eagle Seattle Seahawk
Ben Taylor

Tyrod Taylor Buffalo Bills  Baltimore Ravens
Logan Thomas New York Giants Arizona Cardinals
Mark Udinski Pittsburgh Maulers (USFL)
Dwight Vick Baltimore Ravens
Marcus Vick Miami Dolphins
Michael Vick New York Jets Philadelphia Eagles Atlanta Falcons
David Wang St. Louis Rams
Ed Wang Oakland Raiders Buffalo Bills
T.J. Washington Carolina Panthers
Todd Washington Houston Texans Tampa Bay Buccaneers
Ronyell WhitakerMinnesota Vikings Tampa Bay Buccaneers
Garnell Wilds Carolina Panthers Washington Redskins
Ernest Wilford Jacksonville Jaguars Miami Dolphins
Chase WilliamsOakland Raiders
Jimmy Williams Atlanta Falcons
Ryan Williams Dallas Cowboys Arizona Cardinals
David WilsonNew York Giants
Jason Worilds Pittsburgh Steelers











## STAFF

## HOKIES

## REVIEW

## HOKIES IN THE NFL DRAFT

		_				_
<b>Year</b> 1937	Player Herman "Foots" Dickers		Round 7	Pick 3	Overall 63	Team Chicago Cardinals
1944	John Maskas	T	14	11	142	Boston *
1948	Frank Ballard	G	15		95	Buffalo (AAFC)
1951	Sterling Wingo	В	28	9	337	L.A. Rams
1953 1954	Madison "Buzz" Nutter Tom Hughes	· C	12 25	3 11	136 300	Washington Cleveland
1955	George Preas	G	5	2	51	Baltimore
1955	Johnny Dean	В	7	9	82	San Francisco
1955	Howie Wright	В	21	1	242	Chicago Cardinals
1955	Jim Locke	T	27	2	315	Baltimore
1955 1957	Tom Petty Bob Wolfenden	E B	30 13	2	351 147	Washington L.A. Rams
1957	Hilmer Olson	C	16	10	191	Detroit
1957	Tom Dalzell	Т	22	11	264	Chicago Bears
1958	Russ Moon	Т	24	4	281	Chicago Bears
1959	Jim Burks	T	26	2	302	Philadelphia
1960 1961	Carroll Dale Don Oakes	E	8	2 14	26 42	L.A. Rams # Philadelphia ‡
1961	Mike Zeno	Ġ	16	4	214	L.A. Rams @
1961	Bernie Vishneski	Т	16	11	221	N.Y. Giants
1963		Т	15	14	210	Green Bay ^
1964	Jake Adams	E	13	9	177	St. Louis §
1965 1965	Bob Schweickert Sonny Utz	B FB	3	1 5	29 75	San Francisco † Dallas ‡‡
1967	Andy Bowling	LB	4	25	105	St. Louis
1967	Tommy Francisco	HB	14	6	347	Denver
1967	Donnie Bruce	G	16	16	409	Oakland
1968	Ken Barefoot	TE	5	2	113	Washington
1968 1969	Jim Richards Jim "Waddey" Harvey	DB T	8	18	210 183	N.Y. Jets Buffalo
1969	Rick Piland	G	13	24	335	Kansas City
1970		RB	6	4	134	Buffalo
1971	Jack Simcsak	Р	17	9	425	Denver
1973	Don Strock	QB	5	7	111	Miami
1975	Ricky Scales	WR	13	15	327	Houston
1975 1976	Ken Lambert Phil Rogers	DB RB	16 7	12 21	402 203	Houston St. Louis
1977	Tom Beasley	DT	3	4	60	Pittsburgh
1980	Doug McDougald	DE	5	14	124	New England
1980	Kenny Lewis	RB	5	15	125	Oakland
1982	Robert Brown	LB	4	15	98	Green Bay
1984 1984	Mike Johnson Tony Paige	LB FB	1	9	supplemental 149	Cleveland N.Y. Jets
1985	Bruce Smith	DE	1	1	149	Buffalo
1985	Jesse Penn	LB	2	16	44	Dallas
1985	Ashley Lee	DB	8	5	201	Atlanta
1985	Joe Jones	TE	10	18	270	Dallas
1985 1987	Al Young †† Eddie Hunter	DB RB	11	19 1	299 196	N.Y. Giants N.Y. Jets
1987	Curtis Taliaferro	LB	8	13	208	Atlanta
1988	Steve Johnson	TE	6	17	154	New England
1988		DB	12	1	306	Atlanta
1988	Victor Jones	LB	12	5	310	Tampa Bay
1990		LB	8	19	212 215	Cleveland Green Bay
1990 1991	Roger Brown Al Chamblee	DB LB	8 12	22 8	314	Tampa Bay
1992	Eugene Chung	OT	1	13	13	New England
1992	Will Furrer	QB	4	23	107	Chicago
1992	Damien Russell	DB	6	11	151	San Francisco
1992	William Boatwright	G	7	19	187	Philadelphia
1992 1994	John Granby Tyronne Drakeford	DB CB	12 2	26 33	334 62	Denver San Francisco
1994	John Burke	TE	4	18	121	New England
1994	Jim Pyne	С	7	6	200	Tampa Bay
1995	Antonio Freeman	WR	3	26	90	Green Bay
1995	Ken Brown	LB	4	26	124	Denver
1996 1996	Bryan Still J.C. Price	WR DT	2	11 27	41 88	San Diego Carolina
1997	Jim Druckenmiller	QB	1	26	26	San Francisco
1997	Torrian Gray	S	2	19	49	Minnesota
1997	Antonio Banks	CB	4	17	113	Minnesota
1997	Cornell Brown	DE	6	31	194	Baltimore
1998	Todd Washington	С	4	12	104	Tampa Bay
1998 1998	Gennaro DiNapoli Ken Oxendine	G FB	4 7	17 12	109 201	Oakland Atlanta
1998		RB	7	13	201	Cincinnati
1999	Pierson Prioleau	S	4	15	110	San Francisco
1999	Derek Smith	OT	5	32	165	Washington
2000	John Engelberger	DT	2	4	35	San Francisco

<b>Year</b> 2000	Player Ike Charlton	Pos. CB	Round 2	Pick 21	Overall 52	<b>Team</b> Seattle
	Corey Moore	LB	3	27	89	Buffalo
	Anthony Midget	CB	5	5	134	Atlanta
2000	Shyrone Stith	RB	7	37	243	Jacksonville
2001	Michael Vick	QB	1	1	1	Atlanta
2001	Cory Bird	S	3	29	91	Indianapolis
2001	Matt Lehr	OG	5	6	137	Dallas
2002	André Davis	WR	2	15	47	Cleveland
2002	Ben Taylor	LB	4	13	111	Cleveland
2002	Kevin McCadam	SS	5	13	148	Atlanta
2002	David Pugh	DT	6	10	182	Indianapolis
2002	Bob Slowikowski	TE	6	39	211	Dallas
	Chad Beasley	DT	7	7	218	Minnesota
2002	Derrius Monroe Jarrett Ferguson	DE FB	7	13 40	224	New Orleans Buffalo
		RB	4	18	251 115	Cleveland
	Lee Suggs Willie Pile	FS	7	38	252	Kansas City
	DeAngelo Hall	DB	1	8	8	Atlanta
2004	Kevin Jones	RB	1	30	30	Detroit
	Jake Grove	C	2	13	45	Oakland
2004	Ernest Wilford	WR	4	24	120	Jacksonville
2004	Nathaniel Adibi	DE	5	13	145	Pittsburgh
2005	Eric Green	DB	3	11	75	Arizona
2005	Vincent Fuller	S	4	7	108	Tennessee
2005	Jon Dunn	OT	6	7	217	Cleveland
2006	Jimmy Williams	DB	2	5	37	Atlanta
2006	Darryl Tapp	DE	2	31	63	Seattle
	James Anderson	LB	3	24	88	Carolina
	Jeff King	TE	5	23	155	Carolina
	Jonathan Lewis	DT	6	8	177	Arizona
	Justin Hamilton	DB	7 7	14 19	222	Cleveland
2006	Jimmy Martin Will Montgomery	OT OL	7	26	227 234	San Diego Carolina
2006	Cedric Humes	RB	7	32	240	Pittsburgh
	Aaron Rouse	S	3	26	89	Green Bay
2007	David Clowney	WR	5	20	157	Green Bay
2007	Brandon Frye	OT	5	26	163	Houston
2008	Duane Brown	OT	1	26	26	Houston
2008	Brandon Flowers	DB	2	4	35	Kansas City
2008	Eddie Royal	WR	2	11	42	Denver
2008	Chris Ellis	DE	3	9	72	Buffalo
2008	Xavier Adibi	LB	4	19	118	Houston
	Carlton Powell	DT	5	13	148	Denver
2008	Josh Morgan	WR	6	8	174	San Francisco
	Justin Harper	WR	7	8	215	Baltimore
	Victor "Macho" Harris	DB	5	21	157	Philadelphia
	Jason Worilds	DE FS	2 5	20	52	Pittsburgh
2010	Kam Chancellor Ed Wang	OT	5	9	133 140	Seattle Buffalo
2010	Brent Bowden	Р	6	3	172	Tampa Bay
2010	Cody Grimm	LB	7	4	211	Tampa Bay
2011	Ryan Williams	RB	2	6	38	Arizona
2011	Rashad Carmichael	CB	4	30	127	Houston
2011	Tyrod Taylor	QB	6	15	180	Baltimore
2012	David Wilson	RB	1	32	32	N.Y. Giants
	Jayron Hosley	CB	3	31	94	N.Y. Giants
2012	Danny Coale	WR	5	17	152	Dallas
2013	Corey Fuller	WR	6	3	171	Detroit
2013	Vinston Painter	OT	6	5	173	Denver
2014	Kyle Fuller	CB	1	1	14	Chicago
2014	Logan Thomas	QB	4	20	120	Arizona
2014	Antone Exum	S	6	6	182	Minnesota
2015	Kyshoen Jarrett	DB	6	5	181	Washington
2015	Laurence Gibson	OT	7	26	243	Dallas
2016 2016	Kendall Fuller Dadi Nicolas	CB	3	21 28	84 203	Washington Kansas City
2010	Dadi NicoldS	DE	O	20	203	Kansas City

Maskas was also drafted by the Buffalo franchise of the All-America Football Conference (AAFC) in the 10th round with the 74th overall pick in 1947.

Dale was also drafted by the Oakland franchise of the AFL in 1960.

<sup>‡</sup> Oakes was also drafted by the Boston franchise of the AFL in the 21st round of the 1961 draft.

<sup>@</sup> Zeno was also drafted by the Boston franchise of the AFL in the fourth round of the 1961 draft.

A Breen was also drafted by the San Diego franchise of the AFL in the 16th round of the 1963 draft.

<sup>§</sup> Adams was also drafted by the Kansas City franchise of the AFL in the 12th round of the 1964 draft.

<sup>†</sup> Schweickert was also drafted by the New York Jets of the AFL in the fourth round of the 1965 draft. ‡ Utz was also drafted by the New York Jets of the AFL in the 13th round of the 1965 draft.

the Young only played basketball at Virginia Tech.



# SUPER BOWL AND PRO BOWL HOKIES

### TECH PLAYERS IN THE SUPER BOWL

I LOII I LAIL	NO IN THE C	OI EN DOWE
Game	Player, Pos.	Team
Super Bowl I (1)	Carroll Dale, WR	Green Bay Packers *
Super Bowl II (2)	Carroll Dale, WR	Green Bay Packers *
Super Bowl III (3)	Jim Richards, S	New York Jets *
Super Bowl VIII (8)	Carroll Dale, WR	Minnesota Vikings
Super Bowl XIII (13)	Tom Beasley, DT	Pittsburgh Steelers *
Super Bowl XIV (14)	Tom Beasley, DT	Pittsburgh Steelers *
Super Bowl XVI (16)	Rick Razzano, LB	Cincinnati Bengals
Super Bowl XVII (17)	Don Strock, QB	Miami Dolphins
Super Bowl XIX (19)	Don Strock, QB	Miami Dolphins
Super Bowl XXV (25)	Roger Brown, CB	New York Giants *
	Bruce Smith, DE	Buffalo Bills
Super Bowl XXVI (26)	Bruce Smith, DE	Buffalo Bills
Super Bowl XXVII (27)	Bruce Smith, DE	Buffalo Bills
Super Bowl XXVIII (28)	Bruce Smith, DE	Buffalo Bills
Super Bowl XXIX (29)	Tyronne Drakeford, CB	San Francisco 49ers *
Super Bowl XXXI (31)	John Burke, TE	New England Patriots
	Antonio Freeman, WR	Green Bay Packers *
Super Bowl XXXII (32)	Antonio Freeman, WR	Green Bay Packers *
	Vaughn Hebron, RB	Denver Broncos *
Super Bowl XXXIII (33)	Vaughn Hebron, RB	Denver Broncos *
	Ken Oxendine, RB	Atlanta Falcons
Super Bowl XXXV (35)	Cornell Brown, LB	Baltimore Ravens *
Super Bowl XXXVI (36)	Nick Sorensen, S	St. Louis Rams
Super Bowl XXXVII (37)	Todd Washington, OL	Tampa Bay Buccaneers *
Super Bowl XLIII (43)	Eric Green, CB	Arizona Cardinals (IA)
Super Bowl XLIV (44)	Pierson Prioleau, S	New Orleans Saints *
Super Bowl XLV (45)	Chris Ellis, DE	Pittsburgh Steelers (IA)
	Jason Worilds, OLB	Pittsburgh Steelers (IA)
Super Bowl VLVII (47)	Tyrod Taylor, QB	Baltimore Ravens *
Super Bowl XLVIII (48)	Kam Chancellor, S	Seattle Seahawks *
	Vinston Painter, OT	Denver Broncos (IA)
Super Bowl XLIX (49)	Kam Chancellor, S	Seattle Seahawks

(IA) - inactive for the game

### HOKIES IN THE PRO BOWL

	HOWIFO		IIILIKU	DOWL
	Name	Pos.	Team	Year
	Duane Brown	OT	Houston	2012 (All-Pro - 1st)
		OT	Houston	2013
		OT	Houston	2014
	Kam Chancellor	S	Seattle	2011
		S	Seattle	2013 (All-Pro - 2nd)
		S	Seattle	2014 (All-Pro - 2nd)
		S	Seattle	2015
	Carroll Dale	WR	Green Bay	1968
			Green Bay	1969
			Green Bay	1970
	Brandon Flowers	CB	Kansas City	2013
	Antonio Freeman	WR	Green Bay	1998 (All-Pro - 1st)
	Shayne Graham	PK	Cincinnati	2005 (All-Pro - 2nd)
	DeAngelo Hall	CB	Atlanta	2005
			Atlanta	2006
			Washington	2010
	Mike Johnson	LB	Cleveland	1989
			Cleveland	1990
	Buzz Nutter	С	Pittsburgh	1962
	Don Oakes	T	Boston	1968
	Bruce Smith	DE	Buffalo	1987 (All-Pro - 1st)
			Buffalo	1988 (All-Pro - 1st)
			Buffalo	1989 (All-Pro - 2nd)
			Buffalo	1990 (All-Pro - 1st)
			Buffalo	1992 (All-Pro - 1st)
			Buffalo	1993 (All-Pro - 1st)
			Buffalo	1994 (All-Pro - 1st)
			Buffalo	1995 (All-Pro - 1st)
			Buffalo	1996 (All-Pro - 1st)
			Buffalo	1997 (All-Pro - 1st)
			Buffalo	1998 (All-Pro - 2nd)
	Tyrod Taylor	QB	Buffalo	2015
	Michael Vick	QB	Atlanta	†2002
			Atlanta	2004
			Atlanta	2005
			Philadelphia	2010



<sup>\*</sup> Super Bowl champion



## 2016 FOOTBALL MEDIA GU



## INDEPENDENCE BOWL WIN CAPS BEAMER'S UNPARALLELED CAREER

The Virginia Tech football team set 10 school bowl records in its 55-52 win over Tulsa in the Independence Bowl the day after Christmas, but the game will be remembered for much more than numbers or even the victory itself.

The game marked the final one for Frank Beamer, Hokie Nation's beloved and longtime football coach.

In early November, Beamer announced his plans to retire following the conclusion of the 2015 campaign. The bowl win wrapped up a 29-year tenure in which he long ago established himself as the school's all-time winningest coach. It also capped a coaching career that began in the early 1970s.

"When you're not sure it's the right thing, that's when you're not at peace," Beamer said at the news conference in which he announced his decision. "I do feel like it's the right thing to do and it's the right thing for Virginia Tech. I think it's the right time for me."

As many know, Beamer's tenure at Tech got off to a slow start. He inherited NCAA sanctions that limited the number of scholarships that were available and the Hokies went 24-42-2 in his first six seasons while he tried to guide the program through those sanctions. Many fans called for his ouster, but Dave Braine, Tech's AD at the time, made the bold decision to keep him.

Beamer certainly validated Braine's decision. He finished his career with 280 coaching victories, the final of which came at the same Shreveport, Louisiana stadium where he and the Hokies started their current streak of 23 consecutive bowl appearances. He departed with 238 coaching victories at Tech, including 11 bowl wins.

Before he arrived in Blacksburg, Tech had notched just one 10-win season. He enjoyed 13 seasons with 10 wins or more. The Hokies won 59 percent of their games from 1892 to 1986. They won 76 percent with Beamer from 1993-2011.

Beamer guided the Hokies to four ACC titles (2004, 2007, 2008 and 2010), five ACC Coastal Division crowns, three BIG EAST Conference titles, two "major" bowl victories, six BCS appearances and a trip to the 2000 national championship game. He earned five conference Coach of the Year honors (three in the BIG EAST, two in the ACC), and in 1999, he received eight national Coach of the Year awards.

Beamer only considered leaving Blacksburg on one occasion. In 2000, he accepted the North Carolina position, but got cold feet after coming back home and backed out. The decision resulted in a long-term contract at Tech - and served to endear him to the Tech faithful.

"I've thought about it," Beamer said of his legacy. "As I look at it now, I don't look at it as, 'OK, I don't have this or I don't have that or I'm not going to do this.' I look at it as that I was fortunate to stay 29 years in one place and that place is something that means a lot to my family and me. I've had several people in my family get their degrees from Virginia Tech. I think more in terms of how lucky can a guy be in that you've been able to do this for 29 years. You know as well as I do that staying one place in the coaching business is not an easy thing to do."

Beamer's decision to retire reverberated throughout the college football landscape, as coaches nationally and former players congratulated him on his decision. He departs with more coaching victories than Tom Osborne, Lou Holtz, Bo Schembechler, Steve Spurrier, and Woody Hayes.

But most remember him for the man whom he is rather than the coach he was.

"Coach Beamer has been so much more than a football coach to me," former player and current Washington Redskin DeAngelo Hall said. "Everybody always asked me when I first got into the league, 'Why did you go to Virginia Tech over some of these other schools?' It's that personal connection, that personal touch that those coaches just created with me and a lot of other players that they were able to recruit and get to come to Blacksburg.

"But Coach Beamer has been so much more than a football coach to me and a lot of other guys. We still talk to him to this day."


"I have admired Frank Beamer for years and years and years, and to have the opportunity to work alongside him as an ACC coach has been a privilege," Clemson coach Dabo Swinney said.

Beamer departs the profession with a slew of accolades. He's already been inducted into the Virginia Tech Sports Hall of Fame. The Football Bowl Association honored him with its Champion's Award. The College Football Hall of Fame has displays for coaches who have changed the game and Beamer is in it for his innovative work with special teams.

Now he begins the next chapter of his life, which includes spending time with wife Cheryl, watching son Shane coach at Georgia, chasing grandchildren, and lowering his golf handicap. It also includes speaking engagements, as organizations and businesses alike want to learn how a farm boy became such a success story.

He will miss the daily interactions with his assistants, and more importantly, his players, most of whom cherish their four or five years playing under him. But he has no regrets.

"No, no, not at all," Beamer said. "I feel very thankful that I was able to stay in this place and be here for 29 years. I have no regrets. I did it for a long time and I was ready to move on and feel good. I look forward to the future."












# VIRGINIA TECH HOKIES FRANK BEAMER INTRODUCTORY

Virginia Tech fans are still beaming about their New Peach Bowl victory over N.C. State. But if such postseason success is to continue, it will be up to Frank Beamer.

Two days before Christmas, Beamer, 40, was named Tech's successor to head football coach Bill Dooley. And from the look of his credentials, it could be a prized gift for the Hokies.

- Chris Colston, Hokie Huddler, Jan. 6, 1987 issue

**NEWS CONFERENCE** 





## FRANK BEAMER'S FIRST PRACTICE

"The players have treated me fairly. I'm a big person on trust, and I think you build relationships over time and not just on a few practices. I hope our relationship will grow tighter and tighter as time goes on."

- Frank Beamer, Hokie Huddler, April 21, 1987 issue



## ACCEPTANCE OF THE 1993 INDEPENDENCE BOWL INVITATION

The Hokies thrashed the Orangemen 45-24 before a season-high crowd of 44,722 at Lane Stadium. The win also gave Frank Beamer his most wins—seven—as head coach at his alma mater.

More importantly, Independence Bowl Chairman Mike McCarthy extended the Hokies an invitation to play in Shreveport on Dec. 31. The team accepted in a meeting held at 4:30 p.m.

- Chris Colston, Hokie Huddler, Nov. 15, 1993 issue

## 2016 FOOTBALL MEDIA GUIDE

### 1995 SUGAR BOWL VICTORY OVER TEXAS


The Hokies closed their finest season in their 103-year football history with an improbable 10-game winning streak that came on the heels of an ugly 0-2 start. Despite that streak and a co-BIG EAST championship, many questioned whether Tech, 2-8-1 just four years ago, belonged in a major bowl. There should be no questions after Sunday's dominant defensive performance.

-David Teel, The Daily Press, Jan. 1, 1996

"FRANK BEAMER HAS BEEN ONE OF THE ICONS, IN MY MIND, IN THIS ERA OF COACHING. HE HAS A FANTASTIC RECORD AT VIRGINIA TECH AND BEEN THERE A LONG. LONG TIME. HE'S ONE OF THE GREAT GUYS IN OUR PROFESSION. I'VE ALWAYS ADMIRED HIM AS A COACH. BUT ALSO THE PROFESSIONAL CHARACTER THAT HE ALWAYS CARRIES HIMSELF WITH AND THE WAY HE TREATS OTHER PEOPLE."

- ALABAMA HEAD COACH NICK SABAN

"FRANK BEAMER IS. HAS BEEN AND WILL REMAIN A BEACON OF LIGHT FOR COLLEGE FOOTBALL. NOT ONLY A GREAT CAREER AT VIRGINIA TECH, BUT MOST IMPORTANTLY, A TREMENDOUS LEADER AND MODEL FOR THE YOUNG MEN IN HIS PROGRAM AND HIS PERSONAL FAMILY. HE HAS GUIDED SO MANY TO BECOME SUCCESSFUL IN LIFE THROUGH A VALUE SYSTEM MUCH NEEDED TO TODAY'S SOCIETY. A SINCERE AND CARING FAMILY MAN. FRANK HAS BROUGHT THAT FEELING TO THE ENTIRETY OF HIS UNIVERSITY." - KANSAS STATE HEAD COACH BILL SNYDER



## **COLLEGE GAMEDAY VISITS FOR** THE FIRST TIME

Tech fans certainly got excited over the arrival of Chris Fowler, Kirk Herbstreit and the infamous Lee Corso - the trio who made up College Gameday. Between 12,000-13,000 fans packed the press box side of Lane Stadium just to yell and scream and be on television.

- Jimmy Robertson, Hokie Huddler, Oct. 22, 1999 issue





effort and a great season.

- Jimmy Robertson, Hokie Huddler, Jan. 12, 2000 issue

in the national championship game. He congratulated Tech on a stellar

VIRGINIA TECH HOKIES





## 1999 COACH OF THE YEAR AWARDS

This season was a season of firsts for Tech's 53-year-old head coach. He was named Region I Coach of the Year as voted on by the American Football Coaches Association. He's speaking at the prestigious Heisman Trophy Award dinner next week. He became one of just a handful of coaches nationwide ever to lead a team to an unbeaten regular season. And then there's this little matter of playing for the national title.

- Jimmy Robertson, Hokie Huddler, Dec. 10, 1999 issue



## FRANK BEAMER TURNS DOWN NORTH CAROLINA TO STAY IN BLACKSBURG

"It was certainly nothing against North Carolina. Everything and everyone was very gracious, and I appreciate it. But when you get away a little bit, you realize how special this place is and the relationships that we have at this place. And the excitement and the fans that we have at this place ... there's just so many things. I know the grass looks greener sometimes. But when you sit back and look, you can see how green the grass is here."

—Frank Beamer, hokiesports.com the newspaper, Dec. 8, 2000 issue



## 2016 FOOTBALL MEDIA GUIDE



### TECH RETIRES FRANK BEAMER'S NO. 25 JERSEY

"I'm certainly not the athlete the rest of those guys hanging up there are. But this place has been special ... for me. It's been a dream to be in this position. It's a real honor for me."

-Frank Beamer, hokiesports the newspaper, Sept. 20, 2002 issue

"I REMEMBER HIM SITTING ON MY COUCH, THE SMILE HE HAD ON HIS FACE, THE ENTHUSIASM AND HIM REALLY IMPRESSING MY MOM WITH HIS DELIVERY. THAT WAS SPECIAL BECAUSE HE MADE HER SMILE AND MADE ME BELIEVE THAT HE WANTED ME IN THAT MOMENT, AND FOR HIM TO TAKE HIS TIME TO COME DOWN THERE WAS REALLY A SPECIAL MOMENT." - FORMER VIRGINIA TECH QB

2004 ACC COACH OF THE YEAR HONOR

It came as little surprise that, the week after the Miami game, Tech coach Frank Beamer earned the ACC's Coach of the Year honor. It also came as little surprise that he received SI.com's national Coach of the Year honor. He deserved it. But while the awards reflect on him, they also reflect on his staff. Truthfully, they did their best coaching job this season.

- Jimmy Robertson, hokiesports the newspaper, Dec. 17, 2004 issue.

"WHEN PEOPLE THINK OF HOKIE FOOTBALL, THEY THINK OF FRANK BEAMER. IT WAS AN HONOR TO HAVE COMPETED AGAINST YOU AND I WANT TO WISH YOU AND YOUR WIFE, CHERYL, AND YOUR CHILDREN AND GRANDCHILDREN ALL THE BEST DURING YOUR NEXT ADVENTURE. CONGRATULATIONS."

- FORMER BOSTON COLLEGE AND N.Y. GIANTS HEAD COACH TOM COUGHLIN



MICHAEL VICK









# FRANK BEAMER NOTCHES FIRST WIN OVER BOBBY BOWDEN

Shortly before the final seconds ticked off, a few of Tech's players dumped a cooler filled with water over Beamer, and while Tech's longtime head coach downplayed the victory over the Seminoles from a personal standpoint, his smiles on the sideline at the end of the game spoke to the contrary.

- Jimmy Robertson, hokiesports the newspaper, Nov. 12, 2007 issue

# 2009 ORANGE BOWL VICTORY OVER CINCINNATI

The Orange Bowl championship trophy is likely the biggest—and heaviest—that Virginia Tech has ever won. It took two managers and a pushcart to get the massive trophy and glass bowl into the lobby of head coach Frank Beamer's office—and that's after the real oranges were replaced with hollow plastic replicas.

—Bill Roth, Inside Hokie Sports, January, 2009 issue





# 2009 CHICK-FIL-A BOWL VICTORY OVER TENNESSEE

New Year's Eve in Atlanta features the annual ritual of dropping an oversized replica of a peach to commemorate the New Year. This year, the ritual also featured the Virginia Tech football team dropping the hammer on Tennessee.

Behind a punishing defense and the typical running of Ryan Williams, the Hokies closed 2009 by caging ol' Smokey and knocking the Volunteers off Rocky Top in a 37-14 rout in the Chick-fil-A Bowl at the Georgia Dome.

- Jimmy Robertson, Inside Hokie Sports, January, 2010 issue

# HOKIES' 2010 ACC TITLE WIN OVER FLORIDA STATE

Beamer's 24th team pulled off one of the great turnarounds we've ever seen. The 2010 Virginia Tech Hokies were the first team in NCAA history to lose their first two ball games and then win 11 straight. It had never happened before.

-Bill Roth, Inside Hokie Sports, December, 2010 issue





# 2016 FOOTBALL MEDIA GUI



# **HOKIES' 2014 WIN AT** OHIO STATE

"I still remember going to Nebraska and winning and going to Texas A&M and winning. That's been a few years back. But this is good. I think those things go in cycles a little bit. When you play good teams like we play, you've got about a 50-50 shot of winning, and when you go on the road, it probably goes down a little bit. I think this is a big, big win for the status of our program."

-Frank Beamer, hokiesports.com, Sept. 7, 2014


# FRANK BEAMER **ANNOUNCES PLANS TO RETIRE**

"Beamer is fond of saying that he is fortunate and grateful. And he undoubtedly is. We all are, in fact. We all got to be a part of it. We all got to actually experience it - me, for just a short time, which will fortunately allow me to be a bridge when I talk of the Beamer way. For many of you, for much longer, which will only strengthen your conviction when you speak, as well."

> -Jon Laaser, Inside Hokie Sports, December, 2015 issue







# HOKIES BEAT VIRGINIA 23-20 IN FRANK BEAMER'S FINAL REGULAR-SEASON GAME

"That game showed everything we've tried to do at Virginia Tech. Relentless—I love that word—we got down and found a way to come back. We got it at the end. We did some good things in the kicking game, getting field position. The defense played great, and the offense made plays. Everything that we talk about—hanging in there, don't give in, play your best when it counts—that kind of came through today."

—Frank Beamer, hokiesports.com, Nov. 28, 2015

# HOKIES WIN INDEPENDENCE BOWL OVER TULSA IN FINAL GAME OF FRANK BEAMER'S CAREER

"I've got a lot to look forward to. My grandkids, I've got a wonderful wife — I'm not sure she's all for it, but we're going to spend a lot of time together now — and then I've got some things that I'm interested in doing in the future. The next challenge, I look forward to it. I realize how fortunate I've been to have lasted this long at Virginia Tech. All I am is grateful and looking forward to taking the next step."

- Frank Beamer, hokiesports.com, Dec. 27, 2015





**ACCOMPLISHMENTS** 

Frank Beamer, the first Tech alumnus to guide the Hokies' football program since the 1940s, won more games at Tech than any other head football coach. Prior to Beamer, no other grid coach in Virginia Tech history had served more than 10 seasons as head coach. Beamer was also the most-tenured active FBS head coach, having been at his current school consecutively longer than any other coach in the nation at the time of his retirement.

With season's last victorv the Independence Bowl, head coach Frank Beamer led the Hokies to 23 straight bowl games, making him one of four coaches all-time in college football history to accomplish that.



# UNDER THE DIRECTION OF COACH BEAMER AND HIS STAFF, THE HOKIES ...

- played for the national championship for the first time in school
- become the only school to go to bowl games each of the last 23 seasons (longest active streak per NCAA).
- become one of only six programs in college football history to go to a bowl in at least 20 straight years, Nebraska (35), Michigan (33), Florida State (24), Alabama (25), Tech (23; active) and Florida (22).
- earned seven conference titles and eight "major" bowl bids in a 23year span.
- become one of only four teams in the history of the Division I level to produce 10 or more wins eight seasons or more in a row.
- compiled a school-record streak in the Associated Press Top 25 Poll at 84 consecutive weeks.
- posted 11 wins in a season for the first time.
- registered the program's first back-to-back 11-win seasons.
- produced the school's first 11-0 regular-season record in football.
- won Sugar Bowl and Orange Bowl titles.
- won four Atlantic Coast Conference titles.
- won an ACC Championship in their first season of competition.
- played in five ACC Championship games.
- produced the ACC Coach of the Year and Player of the Year during their inaugural ACC season.
- become the first team in BIG EAST history to win all the league's major awards in the same season.
- earned the highest national rankings in school football history, including five top-10 finishes and back-to-back top-six finishes.

- won more games (238) than under any other coaching staff in school
- been to five times as many bowl games (23) than under any other
- won more bowl games (11) than under any other coaching staff.
- posted 23 straight seasons of seven or more wins for the first time in school history.
- had 244 of their last 271 games televised (90 percent).
- compiled a 174-70 record in televised games since the start of the 1995 season.
- blocked more kicks in the 1990s than any other Division I-A team.
- become one of only eight FBS schools ever to lead the nation in both scoring offense and defense in the same season.
- had at least one player from every defensive position score a touchdown.
- produced a No. 1 pick in the National Football League draft.
- had 95 players taken in the NFL Draft and more than 200 players sign with NFL teams.
- had two players who entered the program as walk-ons drafted in the top four rounds of the NFL draft.
- had 19 different players earn AP All-America honors over the past 18
- had players win 16 major conference individual awards in the past 18 years, including three in 2011.









# FRANK BEAMER'S COACHING 'FOREST' BLACKSBURG AND BEYOND

Some head coaches have developed trees with multiple branches. A virtual forest of current collegiate and professional coaches have either played for, or coached with Frank Beamer, including many who have done both. Here is a look at some of the most notable members of the sprawling coaching fraternity spawned by Beamer.

#### **TONY BALL**

Former LSU assistant

Virginia Tech (coach - 1998-2005)

#### **SHANE BEAMER**

Georgia special teams coordinator/tight ends coach Virginia Tech (player – 1995-99), (coach – 2011-2015)

#### MALCOLM BLACKEN

Washington (NFL) Dir. of Player Development; 13-year NFL coach Virginia Tech (player – 1984-88)

#### **CORNELL BROWN**

Norfolk State, co-defensive coordinator; seven-year NFL player Virginia Tech (player – 1993-96),

(coach - 2006-07; 2011-15)

## **IKE CHARLTON**

Ottawa Redblacks (CFL) defensive backs coach; four-year NFL player Virginia Tech (player – 1997-99)

## **EUGENE CHUNG**

Philadelphia Eagles, assistant offensive line/tight ends/run game coach Virginia Tech (player – 1987-91)

## **MICHAEL CLARK**

Bridgewater head coach (22nd season)

Murray State (coach - 1980-85); Virginia Tech (1988-92)

## **BRIAN CRIST**

Youngstown State wide receivers coach; won FCS title at UMass Virginia Tech (coach – 1994-95)

## **BUD FOSTER**

Virginia Tech defensive coordinator; 37th season with Beamer in 2015 Murray State (player – 1977-80), (coach – 1981-86);

Virginia Tech (1987-present)

## TODD GRANTHAM

Louisville defensive coordinator; 11-year NFL assistant coach

Virginia Tech (coach - 1990-95)

## **JOHN GRAVES**

Washington State assistant football strength and conditioning coach Virginia Tech (player 2007-10), (coach 2012-13)

## KEITH GRAY

Philadelphia Eagles assistant strength and conditioning coach; five-year NFL coach Virginia Tech (player – 1991-94)

## **TORRIAN GRAY**

Florida secondary coach; Virginia Tech defensive secondary coach; three-year NFL player

Virginia Tech (player - 1992-96), (coach - 2006-15)

## JEFF GRIMES

LSU offensive line coach; former assistant at Auburn, BYU, Boise State Virginia Tech (coach – 2013)

## **CHAD GRIMM**

Washington (NFL) defensive quality control coach; seven-year NFL coach Virginia Tech (player – 2003-06)

#### **USTIN HARPER**

Virginia State wide receivers coach; three-year NFL player

Virginia Tech (player - 2004-07)

#### **STEVE MARSHALL**

N.Y. Jets offensive line coach; nine-year NFL coach Murray State (coach – 1985-86); Virginia Tech (1987-1992)

#### ANTHONY MIDGET

Houston Texans defensive backs coach; former assistant at Penn State Virginia Tech (player – 1996-99), (coach – 2007)

## **JAMES MILLER**

Reinhardt University offensive line coach

Virginia Tech (player - 2000-04), (coach - 2006-07)

#### **AARON MOOREHEAD**

Texas A&M wide receivers coach; five-year NFL player

Virginia Tech (coach - 2013-14)

# **CURT NEWSOME**

Emory & Henry head coach; won FCS national title at James Madison Virginia Tech (coach – 2006-12)

## MIKE O'CAIN

East Tennessee State offensive coordinator; former N.C. State head coach Murray State (coach – 1981-84); Virginia Tech (2006-12)

## J.C. PRICE

Marshall defensive tackles coach; drafted by Panthers in 1996 Virginia Tech (player – 1992-95); coach (1997-98, 2002-03)

## BRENT PR

Penn State asst. head coach/co-defensive coordinator/linebackers coach Virginia Tech (coach – 1995-98)

## **KEVIN SHERMAN**

Pitt wide receivers coach; 25-year coaching veteran

Virginia Tech (coach - 2006-12)

## **GREG SHOCKLEY**

Christopher Newport University quarterbacks/special teams coach Virginia Tech (player – 1997-99), (coach – 2000-02)

## NICK SORENSEN

Seattle Seahawks asst. special teams/asst. defensive backs;

10-year NFL playing career

Virginia Tech (player - 1997-2000)

## **LORENZO WARD**

Fresno State associate head coach/defensive coordinator

Virginia Tech (coach - 1999-2005)

## **TODD WASHINGTON**

Ravens asst. offensive line coach; eight-year NFL playing career Virginia Tech (player – 1994-97)

# **CHARLEY WILES**

Virginia Tech defensive line coach; 26th season with Beamer in 2015 Murray State (player – 1983-86); Virginia Tech (coach – 1987-88; 1996-present)

## **RON ZOOK**

Packers special teams coach; former Florida & Illinois head coach Murray State (asst. coach – 1978-80); Virginia Tech (coach – 1987)



# **BEAMER WAY AND** BEAMER LOCKER ROOM

# TECH HONORS BEAMER FOR TRANSFORMATIONAL CAREER

The school renames a street and the team's locker room after the retired football coach

Frank Beamer gave 29 years of his professional career to Virginia Tech, leading the football program to unprecedented heights and attracting national attention to the university.

In return, the university has recognized Beamer in numerous ways for his accomplishments, first renaming a campus street after him and later approving a renaming of the football team's locker room after him.

In August of 2015, the Virginia Tech Board of Visitors renamed Spring Road, the street that runs adjacent to Lane Stadium, to Beamer Way in appreciation of Beamer's years of service and extraordinary contributions to university life.

"Frank Beamer is the winningest football coach in Virginia Tech history and Cheryl [Beamer's wife] has been by his side supporting him and their family the entire way," Tech President Timothy Sands said when he made the announcement on Aug. 6, 2015, at the Hokies' first team meeting before the start of fall practice. "He has served as a figure of strength, excellence and compassion on campus and we wanted to honor Frank and Cheryl this way by renaming Spring Road to Beamer Way."

After 29 seasons as the head coach, Beamer retired at the conclusion of the 2015 season following the Hokies' win over Tulsa in the Independence Bowl. He finished his career with 280 victories, including 238 at Tech. He also won 11 bowl games and guided the Hokies to 23 straight bowl appearances.

This past spring, in March of 2016, the Board of Visitors decided more recognition of Beamer was warranted. The group approved the renaming of the football program's Team United Locker Room to The Frank Beamer Locker Room to honor Beamer for his years of service and contributions to the university and the game of football.

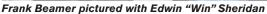
The locker room, which resides next to the team's indoor practice facility and outdoor practice field, was built four years ago after a generous donation from Beamer friends and longtime contributors Brian Callaghan (Class of 1993), Win Sheridan (Class of 1994), Jeff Veatch (Class of 1993) and Ted Hanson (Class of 1991). The quartet owns Apex Systems, Inc., in Richmond and their donation facilitated the construction of the facility, which now bears Beamer's name.

BEAMER WAY




















# UNIVERSITY AND MEDIA INFORMATION





# **ABOUT VIRGINIA TECH**





Dedicated to its motto, Ut Prosim (That I May Serve), Virginia Tech takes a hands-on, minds-on approach to education, preparing scholars to be leaders in their fields and communities. Since its founding as a land-grant college in 1872, Virginia Tech has grown to an enrollment of about 31,000.

With a strong presence in the National Capitol Region, Roanoke, and on the main campus in Blacksburg, Virginia, as well as an international campus in Europe, Virginia Tech offers the widest range of degree choices in Virginia and is the state's leading research institution. Tech offers approximately 240 undergraduate and graduate degree programs and \$494 million in research expenditures each year. The university's undergraduate colleges are: College of Agriculture and Life Sciences; College of Architecture and Urban Studies; College of Engineering; College of Liberal Arts and Human Sciences; College of Natural Resources and Environment; College of Science; and the Pamplin College of Business. At the postgraduate level is the Graduate School, the Virginia-Maryland College of Veterinary Medicine, Pamplin College of Business and The Virginia Tech Carilion School of Medicine, a publicprivate partnership with Carilion Clinic in Roanoke.

Through newly defined Destination Areas, Tech scholars seek to address complex global challenges. First, we look outside Virginia Tech and into the future for difficult problems of national and global importance. Then, we invest resources to build and support world-class groups of faculty that transcend our disciplinary strengths. Destination Areas create the agile and vibrant environment that makes Virginia Tech the "destination" for the people and resources we need to make a difference. Taking students to the next level by helping them solve realworld problems, Tech professors have a reputation for imagining the next great thing - from blind-driver cars to energy-conscious homes and then making it happen. Faculty members and students, including undergraduates, are involved in research projects in fields ranging from biotechnology to urban planning.


Arts@VirginiaTech represents the university's commitment to the presence and practice of the arts on campus. Arts@VirginiaTech encompasses creative practice and interdisciplinary learning, engagement and discovery through the arts.

The desire to serve is deeply ingrained in Virginia Tech's learning, discovery and engagement. More than a motto, Ut Prosim is a value system that guides students' decisions and helps mold them into responsible citizens of the world.










# AT A GLANCE

- Located in Blacksburg, Virginia
- Nine colleges and graduate school
- 90 bachelor's degree programs
- 150 master's and doctoral degree programs
- 32,000 full-time students
- 16:1 student-faculty ratio
- Main campus includes more than 135 buildings, 2,600 acres, and an airport
- Computing and communications complex for worldwide information access
- Ranked 39th in university research in the United States
- Has adjacent corporate research center

# INTERESTING FACTS & FIGURES

Virginia Tech is consistently recognized for its value and the quality of its programs. These rankings represent a few of the broader measures of excellence that the university garners.

- In March 2016, U.S. News & World Report again ranked Virginia Tech's graduate engineering program among the nation's best (21).
- U.S. News also ranked Tech's master of information technology degree program No. 2 in the nation.
- U.S. News rankings of undergraduate programs placed Virginia Tech at 26th overall among public universities and 70th among all national universities. Money and Forbes both ranked the university among the top 25 public institutions in the nation.
- The part-time M.B.A. program in the Washington, D.C., metropolitan area climbed 30 places to No. 16 in the nation, according to U.S. News & World Report.
- In 2016, Kiplinger's Personal Finance magazine again ranked Virginia Tech among the best values in public education (27).\*
- The National Science Foundation ranked Virginia Tech 39th in research and the No. 1 research university in Virginia.\*
- Virginia Tech was one of the top 10 best values for humanities majors, according to PayScale.com.
- In 2015, Princeton Review ranked Tech at No. 2 Happiest Students; No. 3 Best Campus Food; No. 4 Best Quality of Life, Their Students Love These Colleges, Town-Gown Relations are Great; No. 8 Lots of Race/ Class Interaction; and No. 18 Best-Run Colleges.
- The Active Times named Virginia Tech the fittest college in America.
- Virginia Tech's undergraduate architecture school was ranked No. 2 and its graduate architecture program No. 9 by DesignIntelligence.



Joseph G. Tront, PhD., professor of electrical and computer engineering in the College of Engineering at Virginia Tech, is the university's faculty chairman of athletics.





# 2016 FOOTBALL MEDIA GUIDE



# TIM SANDS \*\* @VTSandsman UNIVERSITY PRESIDENT



Timothy D. Sands is the 16th president of Virginia Polytechnic Institute and State University, joining the university in June of 2014. A scientist, educator and inventor, he has dedicated much of his career to advancing the impact of research and innovation in public education. As president, he engaged the university community in a visionary plan to advance Virginia Tech's role as a global land grant institution, confronting the Commonwealth's, the country's and the world's most challenging problems.

The initiative, called "Beyond Boundaries", seeks to define Virginia Tech's role a generation into the future, and align the educational experience with the needs and opportunities that will be created by changing world economies and the evolving landscape of higher education.

In collaboration with the provost and academic leadership, he has championed the development of signature Destination Areas, thematic focus areas that leverage the university's signature strengths to attract talent and generate creative energy that extends across the disciplines. The development of these areas involves reimagining Virginia Tech's Blacksburg residential campus, catalyzing the economic development of the Blacksburg-Roanoke region with a growing health science and technology center of excellence and developing the experiential learning and research potential in the National Capital Region, He prioritizes building new and enhancing existing partnerships and collaborations to use resources and expertise in a focused and efficient way across the country and the globe.

He also launched and led *InclusiveVT*, an initiative to provide leadership, collaboration, guidance, and resources to support and accelerate the implementation of inclusion and diversity goals throughout the university

InclusiveVT supports the imperative of inclusion and diversity as key components of a university ecosystem rich in opportunities for experiential learning, cross-disciplinary engagement and the development of cultural awareness and empathy.

President Sands' vision for Virginia Tech embraces the university's heritage of service and community, and its motto, Ut Prosim (That I May Serve). Virginia Tech students will graduate with disciplinary mastery, technology literacy, cultural competency, resilience, empathy for others and the passions and strengths needed for a life and career of impactful service to humanity.

Before coming to Virginia Tech, President Sands served as executive vice president for academic affairs and provost of Purdue University in West Lafayette, Indiana. He was acting president during the summer and fall of 2012, before Mitchell E. Daniels became the 12th president of Purdue.

He earned a bachelor's degree with highest honors in engineering physics and a master's degree and doctorate in materials science from the University of California, Berkeley. He joined the Purdue faculty in 2002 as the Basil S. Turner Professor of Engineering in the schools of materials engineering and electrical and computer engineering. Prior to becoming provost, he served as the Mary Jo and Robert L. Kirk Director of the Birck Nanotechnology Center in Purdue's Discovery Park.

From 1993 to 2002, President Sands was a professor of materials science and engineering at the University of California, Berkeley, and before that, he performed research and directed research groups at Bell Communications Research (Bellcore) in Red Bank, New Jersey. Throughout his career, he has participated in and led research teams and academic programs that have been characterized by open collaboration across a wide array of disciplines.

He has published more than 250 refereed papers and conference proceedings and has been granted 20 patents in electronic and optoelectronic materials and devices. His recent research efforts have been directed toward the design and development of novel nanocomposite materials for environmentally friendly and cost-effective solid-state lighting, direct conversion of heat to electrical power and thermoelectric refrigeration. He is a fellow of the Institute of Electrical and Electronics Engineers (IEEE), the Materials Research Society (MRS) and the National Academy of Inventors (NAI). He was recently appointed to Governor McAuliffe's Council on Youth Entrepreneurship.

President Sands is joined at Virginia Tech by his wife, Dr. Laura Sands, a professor of gerontology in the Department of Human Development at Virginia Tech. All four of their children graduated from Purdue and are proud members of the Virginia Tech community. Follow President Sands on Twitter at @VTSandsman.





# VIRGINIA TECH HOKIES

# WHIT BABCOCK \*\* @WhitBabcock

# DIRECTOR OF ATHLETICS



Whit Babcock is in his third year as Virginia Tech's Director of Athletics after being formally announced as Tech's AD on Jan. 24, 2014. The Harrisonburg, Virginia native came back to the state following stints at Cincinnati, Missouri, West Virginia and Auburn.

"It [the position] was appealing to me primarily because of two reasons – fit and opportunity," Babcock said at the news conference announcing his hiring. "My Virginia heritage – I'm a fifth-generation Virginian – certainly helps with fit and understanding the culture, and coming home is a big component.

"But it's more than that. It's also the opportunity to compete against the best and to join a championship-caliber program that is and will continue to be a leader in the ACC athletically and academically."

Babcock continues making his mark on all facets of the athletics department, from fan engagement to facilities to fundraising and coaching hires.

The 2015-16 academic year turned into a busy one for him, as he made three key coaching hires and oversaw the revamping of the Hokie Club, the athletics department's fundraising arm. Babcock's biggest hire came when he brought in Justin Fuente as the new football coach to succeed legendary Frank Beamer, who retired after the 2015 season following 29 years as the head coach of the Hokies. Fuente came to Tech after four seasons at Memphis, where he turned around a struggling program, guiding the school to 19 wins in his final two seasons there.

Babcock also tabbed Kenny Brooks to lead the Virginia Tech women's basketball program. Brooks joined the Hokies after registering 337 wins

at James Madison, where he led the Dukes to 11 consecutive postseason appearances, including six NCAA tournament berths. Babcock also tabbed John Sung to lead the women's lacrosse program after starting a program from scratch at Winthrop and proceeded to guide the Eagles to back-to-back NCAA appearances before coming to Blacksburg.

Babcock's penchant for attracting some of the nation's top coaching talent to Virginia Tech paid dividends for the Hokies in 2015-16 as men's basketball coach Buzz Williams led Tech to a 20-win season and an NIT berth in just his second season in Blacksburg. Tech registered a six-game ACC winning streak and rejuvenated the raucous atmosphere at Cassell Coliseum. Williams joined the Hokies in 2014 after a six-year stint at Marquette where he posted 139 victories and five NCAA berths.

On the fundraising front, Babcock and his staff teamed with the staff of the Hokie Club to launch a big initiative. After more than a year's worth of research, they introduced the "Hokie Scholarship Fund." The program is designed to increase funding for scholarships by requiring football and men's basketball season ticket holders in certain designated locations to meet minimum perseat gift contributions. These contributions will provide revenue to meet the rising costs of tuition for the school's more than 550 scholarship student-athletes.

Babcock's professional background is mostly in fundraising and marketing, and he believes that success in these areas begins with developing relationships.

"People have to trust you, and you have to paint a vision for them and show them how they can make an impact," he said. "The reason we want to treat all of our fans well is because they are all important. There's an old adage in our business that everyone's first gift is their smallest. If you do things right, it moves on up the line. So we'll look forward to engaging everybody and focus on that point of creating memorable experiences when they come in contact with us."

The 2015-16 academic year also saw Babcock and his staff secure corporate donations for upcoming facilities projects. Carilion Clinic committed \$5 million that will be used for scholarships and improvements to Cassell Coliseum, and Union Bank committed \$3.5 million toward improvements to English Field, the Hokies' baseball home.

In addition, Babcock unveiled future projects that include improvements to the department's academic center and student-athlete development areas, Rector Field House, Tech Softball Park, and Burrows-Burleson Tennis Center. These plans follow the completion of the new \$21.3 million indoor practice facility behind the Jamerson Athletics Center, a facility that opened in the summer of 2015. This facility is being used by the football program and also the men's and women's soccer, baseball, softball and lacrosse programs.

The Hokies have continued to enjoy success both in the playing venues and in the classroom during Babcock's brief tenure. In the 2015-16 academic year, Virginia Tech won ACC championships in the sports of men's outdoor track and field and wrestling – the school's 21st and 22nd ACC team titles since joining the league. In that same year, eight teams qualified for NCAA postseason competition, with the track and field and swimming and diving programs also sending several individuals to the NCAA Championships. During the 2014-15 academic year, the Hokies won two ACC titles and seven teams qualified for NCAA competition.

Academically, 53 percent of Tech's student-athletes maintained a cumulative grade-point average 3.0 or better at the conclusion of the 2016 spring semester. The average team cumulative GPA was 3.09, and 15 teams maintained a 3.0 cumulative GPA or better.

All of this builds on what Babcock and his staff accomplished during the first two years of his tenure. In year No. 2, they launched two big campaigns, with the announcement of the 110% Hokie Campaign and the Twenty4You initiative. Babcock recognized Tech's student-athletes giving 110 percent, so the 110% Hokie Campaign called for donors to do the same by increasing their annual contributions by 10 percent to help offset Tech's commitment in paying the cost-of-attendance "gap" for its student-athletes.

Continued on page 190

# 2016 FOOTBALL MEDIA GU

## From page 189

The Twenty4You initiative implemented 24 ideas to improve the fan experience at Tech's venues for 2015-16. Babcock and his staff plan on updating and continuing this initiative to better serve Hokie Nation on game

A new mission statement and core values for the athletics department were also launched under Babcock's direction. The mission statement and the core values - integrity, service, honor, excellence, and strong together - represent the foundation of the department and every decision made. In addition, he unveiled the "Pylons of Promise," a landmark document that sets forth the university's and the athletics department's commitment to student-athletes during their times at Virginia Tech. This document served as Virginia Tech's response to the changes in the NCAA governance landscape. The Pylons of Promise is based on the ideals emblazoned on the eight pylons at the Virginia Tech War Memorial Court.

Babcock arrived in Blacksburg following two and a half years as the Director of Athletics at the University of Cincinnati and five years at the University of Missouri, where he served as the Executive Associate Director of Athletics. His background in fundraising, marketing, promotions, ticket sales, licensing, and multimedia partnerships were key attributes in support of his hiring. In his introductory press conference, Babcock cited three guiding principles for his vision for the athletics department's future: commitment to comprehensive excellence, centering the department's focus on the student-athlete experience, and engaging the community.

During his two-year stint as the AD at Cincinnati, Babcock initiated a new administrative structure within the department and proposed a comprehensive vision and capital campaign for athletics facility enhancement, which included

an \$86-million renovation and expansion to Nippert Stadium, the school's football stadium. He also set forth a scholarship enhancement plan for Olympic sports, crafted a three-year strategic plan for all facets of the program, hired head coaches in football, baseball, men's track and field, lacrosse, volleyball and women's soccer, and implemented numerous external relations strategies to connect and engage with Bearcats' alumni, donors, fans, and students.

Babcock's last full season at Cincinnati (2012-13) was successful one for the Bearcats that saw the football team win its fourth conference championship in five seasons and the men's basketball squad earned a spot in the NCAA Tournament for the third straight year.

Academically, Cincinnati transitioned from an academic calendar of guarters to semesters, and the Bearcats had a departmental GPA of 3.028. Overall 11 of 17 teams achieved a GPA of 3.0 or higher.

Over the past five years, both while at Cincinnati and Virginia Tech, Babcock has been active on the local and national speaking circuits. He has presented before the National Association of Collegiate Directors of Athletics (NACDA), National Association of Collegiate Women Athletics Administrators (NACWAA) and the 1-A Athletic Directors Association annual institute. He is a past president of the National Association of Athletic Development Directors (NAADD).

Prior to his time at Cincinnati, Babcock's 22-year career path included stops at Missouri, West Virginia, Auburn and James Madison.

A student-athlete himself, Babcock lettered four seasons in baseball at James Madison University and served as team captain his senior year. He earned his bachelor's degree from JMU in 1992. In 1996, he received his master's in sports management from West Virginia University.

He and his wife, Kelly, have three sons: Andrew, Brett and Eli.

# REE REED-FRANCOIS GERF (ancois)



# DEPUTY ATHLETICS DIRECTOR

Desiree Reed-Francois fills a critical role for Virginia Tech Director of Athletics Whit Babcock, overseeing the football program and the day-to-day operations of the external team, which includes ticketing services, marketing and promotions, HokieVision, strategic communications, graphic design/publications, corporate development, and IMG, as well as having oversight of sports medicine.

Reed-Francois followed Babcock to Tech in May of 2014 after serving as Babcock's Senior Associate Athletics Director and Senior Woman Administrator at the University of Cincinnati. She served as the interim AD at Cincinnati for five months after Babcock left to take the same position at Tech, making her the first Hispanic female (interim) AD at the FBS level.

"She earned my trust and respect at Cincinnati and did an outstanding job leading and enhancing all of the external units of the department along with successfully collaborating with our coaches, staff and university administration,' Babcock said in announcing her hire. "Desiree believes in creating 'memorable experiences' for our fans, students, donors and alumni and will bring tremendous energy, organization, creativity and work ethic to the department. She will help move Virginia Tech forward and will be an asset to our program and overall vision."

Coming to Tech as the Executive Associate Athletics Director and Senior Woman Administrator, Reed-Francois received a promotion to Deputy Athletics Director in June of 2016. A 2009 graduate of the Division I Athletics Director Institute, she is among an elite group of Power Five female administrators who have ascended to the role of Deputy AD.

She is also among an even more exclusive group of women who oversee the day-to-day operations of a nationally prominent FBS football program. Along with Babcock, she played a pivotal role in the hiring of head coach Justin Fuente to succeed Frank Beamer.

"I lean on her for advice and counsel often and she is an executive leader of our department in her own right," Babcock said. "She has my trust and respect. She does a wonderful job for the Hokies.

"Thanks to her steadfast approach and commitment, we have developed a very collaborative culture in athletics and an enhanced commitment to excellence across the board. She has made a very positive impact on our department and our student-athletes, while strengthening our relationships on campus and across the country. We are very fortunate that Desiree is leading so many aspects of our

"I am humbled by the trust and responsibility that Whit has placed in me," Reed-Francois said. "But this is truly a team effort and I'm grateful for the many talented individuals who have all been part of the positive momentum that we are collectively building. Whit has been a tremendous mentor and example for us all. I appreciate his continued leadership and his support of our work as we seek to uphold and exceed the very high standards of Virginia Tech."

As a former NCAA Division I student-athlete herself - she was a member of the UCLA rowing team - Reed-Francois brings a unique perspective to her post and has been a staunch advocate of making the student-athlete and fan experience at Virginia Tech even better. She and her respective units have listened to feedback from coaches, students, ticket-holders, donors and many other groups to more effectively and authentically engage a wide array of Virginia Tech stakeholders. Their efforts have recently been recognized for national awards by the National Association of Collegiate Directors of Athletics (NACDA) and Information Display and Entertainment Association (IDEA).


Prior to coming to Virginia Tech, Reed-Francois oversaw the football, women's basketball and volleyball programs at Cincinnati in addition to the sports communications, marketing and promotions and video services and production departments. She also led the department's strategic planning initiatives and assisted in management of external partnerships.

During her more than 17 years in intercollegiate athletics administration, Reed-Francois has occupied positions at the University of California, San Jose State, Santa Clara, Fresno State and the University of San

Francisco. Prior to that, she held numerous positions of progressive leadership, including working as a legal associate for the Oakland Raiders and serving in a similar position with the NFL's Management Council.

A 1994 graduate of UCLA, Reed-Francois earned a Juris Doctorate from the University of Arizona College of Law. She is a member of the California Bar, taught law classes at Tennessee and Santa Clara University and is involved on the national level, serving as a Division I-A Fellow and presenting at the NACDA Mentoring Institute and the NACWAA, NACMA, NACDA and CoSIDA annual meetings.

Reed-Francois lives in Blacksburg with her husband, Joshua, and son, Jackson.











# ATHLETICS EXECUTIVE STAFF \_\_\_\_\_



Whit Babcock
Director of Athletics



Desiree
Reed-Francois
Deputy Director of
Athletics/SWA



John Ballein Senior Associate Athletics Director for Internal Operations & Sports Performance



**Tom Gabbard** Senior Associate Athletics Director for Facilities & Operations



Reyna Gilbert-Lowry Associate Athletics Director for Student-Athlete Development



Chris Helms
Senior Associate Athletics
Director for Administration &
Sports Programs



Bill Lansden
Senior Associate Athletics
Director for Development &
Executive Director, Hokie Club



**Tim Parker**Senior Associate Athletics
Director for Compliance
& Governance



Lisa Rudd
Senior Associate Athletics
Director for Finance &
Administration



Carmela Smith
Assistant to the Athletics
Director

# HOKIEVISION

Led by Megan Caligiuri, senior director of visual and broadcast communications, the HokieVision staff is on the cutting edge of entertainment both online and in games. The full-time staff of six, plus scholarship student workers, has worked together to put out top-notch work that highlights the best of Virginia Tech Athletics.

The stadium video display, which was installed in 2013, replaced a 13-year-old structure in the north end zone of Lane Stadium. Complete with a new Daktronics line array sound system, this true high-definition video board measures 45-by-95 feet with a display that takes up approximately 4,275 square feet to make it one of the largest video boards in an on-campus stadium.

A production studio with state-of-the-art equipment was built in Merryman Athletic Center for the use of the staff to run the video board in Lane Stadium, plus the two boards in Cassell Coliseum. From this master control room, HokieVision has the ability to produce network quality broadcasts that air on ESPN3 and hokiesports.com.

The video staff can use the LED display and the accompanying for on-field presentations, graduation ceremonies and other stadium events.





Megan Caligiuri
Senior Director,
Visual and
Broadcast
Communications



**Scott Bradshaw** Associate Director, Engineering



Christopher Bullard
Associate Director,
Creative Services and
Digital Programming



Jed Castro
Associate Director,
Production and Big
Screens/Entertainment



Nolan Nichols
Assistant Director,
Production



Daniel Sabatino
Broadcast
Production
Specialist



Brian Walls
Associate Director,
Production and
Broadcast Operations





# IMG SPORTS MARKETING

IMG College, a national leader in the collegiate sports marketing industry, is in its 20th year as the exclusive worldwide multi-media and advertising rights holder for Virginia Tech Athletics through its 2010 acquisition of ISP Sports.

In this partnership with the athletics program, Virginia Tech IMG Sports Marketing develops, produces and sells an extensive range of sports marketing opportunities for Tech. Radio play-by-play and coaches shows, television coaches shows and other related programming, Lane Stadium and Cassell Coliseum venue signage, video board and promotions, along with print and Internet advertising are available.

During its very successful partnership with Virginia Tech, IMG College has developed the Virginia Tech IMG Sports Network into the largest collegiate sports radio network in Virginia. Broadcast coverage includes the commonwealth of Virginia, as well as portions of Maryland, North Carolina, Tennessee, Kentucky, Washington, D.C., and West Virginia.

The network's television coverage of Tech athletics is centered around Virginia Tech Sports Today, a Sunday morning magazine show aired on a network of affiliates throughout the region, including



See the game again! With Hokie Playback, Tech fans can see the re-broadcast of Virginia Tech football games.



Sundays 1:00 p.m. Wednesdays Noon

VIRGINIA TECH **IMG** SPORTS MARKETING STAFF



**Brandon Forbis** General Manager



Tom Fraticelli Associate General Manager



Kyler Pilling Sam Schauf Senior Account Senior Account Executive Executive



Laura Bauer Partner Services Coordinator

@vthokiefootball

WDBJ-7 in Roanoke and Comcast SportsNet in the mid-Atlantic region. The 30-minute show features an action-packed, magazine-style format. With its superior production, animation and videography, it has the look and feel of a national sports telecast. Virginia Tech Sports Today airs from mid-August until mid-March.

IMG College also offers Hokie Playback, a weekly re-broadcast of Virginia Tech football games.

Other advertising and marketing opportunities managed by Virginia Tech IMG Sports Marketing include the stateof-the-art videoscreens ("HokieVision") in both Lane Stadium and Cassell Coliseum, venue signage, ribbon board LED advertising and promotion, pre-game hospitality events and a wide array of print and digital opportunities across all sports.

The company provides a wide variety of sponsorship opportunities for Tech supporters at every level, through not only football and basketball but every other Virginia Tech varsity sport as well.

So, whether your interest is in radio or television media, print, promotions, signage, video board, event impact or digital ... Virginia Tech IMG Sports Marketing is your corporate connection to Virginia Tech athletics.

# VIRGINIA TECH SPORTS TODAY

Virginia Tech Sports Today can be seen every Sunday on a network of television stations throughout the mid-Atlantic region and Southeastern U.S.

# **SUNDAYS**

Roanoke	WDBJ 7	11:30 a.m.
Roanoke	MY 19	6:00 p.m.
Bristol	WCYB 5	9:30 a.m.
Harrisonburg	WHSV 3	Noon
Norfolk	WAVY 10	Noon
Richmond	WRIC 8	Noon
CSN Washington		10:30 a.m.
Re-airs Saturda		

**EVERY** MONDAY AT 7 P.M.



# VIRGINIA TECH

Abingdon	WFHG-FM	92.9 FM
Blacksburg	WBRW-FM	105.3 FM
Blackstone		93.5 FM
Bluefield, WV	WHKX-FM	106.3 FM
Bristol		92.9 FM
Charlottesville	WKAV-AM	1400 AM
Clifton Forge	WJVR-FM	101.9 FM
Clinchco	WDIC-AM	1430 AM
Clintwood	WDIC-FM	92.1 FM
Danville/Gretna	WMNA-FM	106.3 FM
Galax	WWWJ-AM	1360 AM
Harrisonburg	WSIG-FM	96.9 FM
Lebanon		1380 AM
Lynchburg	WLNI-FM	105.9 FM
Marion	WOLD-FM	102.5 FM
Martinsville	WMVA-AM	1450 AM
Morningside, MD	WJFK-AM	1580 AM
New Bern, NC	WWNB-FM	103.9 FM
New Bern, NC	WWNB-AM	1400 AM
Norfolk	WNIS-AM	790 AM
Onley		103.3 FM
Onley	WESR-AM	1330 AM
Richmond	WRNL	910 AM
Richmond		96.1 FM
Richmond (alternate)	WRVA	1140 AM
Roanoke	WSNV-FM	93.5 FM
Staunton	WTON-AM	1240 AM
Tazewell	WHQX-FM	107.7 FM
Warsaw		107.5 FM
Washington, DC	WJFK-FM	106.7 FM
Washington, DC (alternate).	WNEW-FM	99.1 FM
White Stone	WIGO-FM	104.9 FM
Wytheville	WXBX-FM	95.3 FM

Stations & airtimes subject to change. Check www.hokiesports.com for latest listings.

LISTEN ONLINE: Virginia Tech IMG Sports

broadcasts are on HokiesXtra & TuneIn.

## LISTEN ON YOUR MOBILE DEVICE OR

**TABLET:** Virginia Tech IMG Sports Network radio broadcasts, including games, talk shows, press conferences and daily interviews are available through the Hokies' mobile app, HokiesXtra. The app is free to download from the iPhone App Store or Android Market.

**LISTEN ON SATELLITE RADIO:** Virginia Tech football games can be heard each week on SiriusXM Satellite Radio, ACC on XM 193 & 194.















# **T** IMG SPORTS NETWORK



@LazeVT

JON LAASER (pronounced "laser") enters his second season as "The Voice of the Hokies" in 2016. In that role, Laaser serves as the lead announcer for Virginia Tech football and men's basketball across the Virginia Tech IMG Sports Network. Additionally, he is the host of the weekly Tech Talk Live! radio program and Virginia Tech Sports Today television show. The 37-year old also pens the "Behind the Mic" column for Inside Hokie Sports magazine and frequently serves as an emcee, public speaker and ambassador for Virginia Tech. The Chaska, Minnesota native boasts a wide range of football, basketball and baseball announcing experience throughout his 15-year broadcasting career. Officially named to his current position on June 23, 2015, he joined Virginia Tech after spending four

years working as a television and radio broadcaster for VCU basketball. His broadcasting journey originally brought him to Virginia in 2009 as one of the founding staff members of the Richmond Flying Squirrels, the Double-A affiliate of the San Francisco Giants. He served six seasons (2010-2015) as "The Voice of the Squirrels" and during that time garnered regional college basketball television assignments which included partnering with analyst John Feinstein on Comcast Sportsnet Washington.

Recognized by his peers as one of the top young play-by-play talents in the country, longtime FOX Sports and Cincinnati Reds broadcaster Thom Brennaman was one of several prominent sports figures who endorsed Laaser along with "Voice of the Minnesota Vikings" Paul Allen and San Francisco Giants general manager Bobby Evans.

Working for Hampton Roads Sports Network in 2014-15, Laaser served as lead play-by-play broadcaster for college, high school football and basketball telecasts featuring schools throughout Virginia. He was also "The Voice of the Buccaneers" for the football and basketball programs of Charleston Southern from 2008-09, in addition to baseball broadcasting duties with the Myrtle Beach Pelicans, which at the time was the Class A Advanced Affiliate of the Atlanta Braves.

His extensive minor league baseball background also includes stints with the Altoona Curve (Pirates AA affiliate), Yakima Bears (Diamondbacks short-season A affiliate), St. Paul Saints (independent) and St. Cloud River Bats (Northwoods League). Laaser's professional career began in Minnesota with stints working for KFAN Radio in Minneapolis and KXSS Radio in St. Cloud as well with the NFL's Minnesota Vikings. Laaser is a graduate of Brown College in the Twin Cities.



@MikeBurnopVT

MIKE BURNOP, Virginia Tech's Hall of Fame network analyst received a multi-year contract extension prior to the 2015 football season and enters his 34th season in the Hokies' football booth. Burnop, a former star tight end for the Hokies, still holds the Virginia Tech record for receptions in a season by a tight end with 46. In addition to his broadcasting duties, Burnop owns New River Office Supply; a business operating in Blacksburg, Pearisburg and Salem, Va.

In addition to his role as analyst, Burnop handles all post-game interviews from Tech's locker room. His versatility at the mic is nearly unparalleled in collegiate athletics as he also serves as the analyst for Tech men's basketball broadcasts. He is one of just a few announcers

nationwide that provide analysis for both sports. Burnop is prominent member of the Blacksburg community, frequently lending his time and talents to philanthropic causes throughout the area.



@AAllegretta

ANDREW ALLEGRETTA is in his sixth season as the Director of Broadcast Operations for Digital Media and Olympic Sports. He serves as the sideline reporter and pre/post-game host for football broadcasts on the Virginia Tech IMG Sports Network. He also serves as the play-by-play broadcaster for Virginia Tech's women's basketball and baseball teams. In addition, he anchors coverage of Tech Olympic sports on HokiesXtra and hokiesports.com. Allegretta is also a contributor to men's basketball radio broadcasts and Virginia Tech Sports Today, the network's weekly regional television program. A native of Yarmouth, Maine, Allegretta graduated from Syracuse University with a degree in broadcast journalism.

# WHAT IS A HOKIE?

That's a frequently asked question in Virginia Tech athletics, and the answer leads all the way back to 1896 when Virginia Agricultural and Mechanical College changed its name to Virginia Polytechnic Institute. With the change came the necessity for writing a new cheer, and a contest for that purpose was held by the student body. Senior O.M. Stull won first prize for his "Hokie" yell which is still used today. Later, when asked if "Hokie" had any special meaning, Stull explained the word was solely the product of his imagination and was used only as an attention-getter for his yell. It soon became a nickname for all Virginia Tech teams and those people loyal to Tech athletics. The official school colors - Chicago maroon and burnt orange - also were introduced in 1896. They were chosen because they made a "unique combination" not worn elsewhere at the time.



# VIRGINIA TECH IMG SPORTS MARKETING

250 South Main St., Suite 224 Blacksburg, VA 24060 Phone: (540) 961-7604 E-mail: hokipoki@vt.edu



# TATHLETICS COMMUNICATIONS

Media interested in Tech athletics, be it interview or press credential request, encouraged to contact the Athletics Communications Office.

Hokie coaches and athletes work closely with the Communications staff in servicing media requests. Please, don't hesitate to give us a call.

All interview requests for Virginia Tech coaches, student-athletes and administrators should be directed to an appropriate member of the Athletics Communications staff.

The Athletics Communications Office is located on the fourth floor of the Jamerson Athletic Center, which is connected to Cassell Coliseum and the Merryman Athletic Center. The office is next to the Bowman Room.

All media members coming to campus

during the week need to stop by the Visitor and Undergraduate Admissions Center at 925 Prices Fork Road to obtain a parking pass.

Media will be responsible for paying any fines they incur while on campus.

#### THE PRESS BOX

The press box at Lane Stadium/Worsham Field comprises seven levels. Newspaper, radio and television reporters work on the fifth level.

The media area of the press box is accessible via elevators Nos. 4 & 5, which are located on the west side, in the south tower.

Admission to the press box is by credential only. Smoking is not allowed in the stands or in any enclosed area of Lane Stadium, including the press box and rest rooms.



**PETE MORIS** Associate A.D., **Strategic Communications** morisvt@vt.edu 540.231.9965 Education: Loras College ('93) Hometown: Mt. Hope, Wis.



**Director, Engagement** & Analytics a.goode@vt.edu 540.231.8823 Education: High Point ('03); Marshall (MA '05) Hometown: Meadow Bridge, W. Va.

**APRIL GOODE** 



JIMMY ROBERTSON **Director of Content Creation** irob@vt.edu 540.231.4134 Education: Roanoke College, ('94) Hometown: Christiansburg, Va.



**BILL DYER Associate Director, Strategic Communications** wdyer@vt.edu 540.231.8852



Education: James Madison ('84) Hometown: Danville, Va.



MARC MULLEN Associate Director, **Strategic Communications** marcm@vt.edu 540.231.1894 Education: Bloomsburg ('98) Duquesne (MA '01)



Hometown: North Catasauqua, Pa.



**KELSEY APPLETON Associate Director,** Strategic/Social Communications kelsey89@vt.edu 540.231.2228 Education: Virginia Tech ('13) Hometown: College Station, Texas



**PETER LONG Assistant Director, Strategic Communications** lpeter@vt.edu 540.231.6726 Education: St. John's ('14) Nevada (16)

Hometown: Point Pleasant, N.J.

# JUST VIRGINIA TECH. PLEASE

While the full name of the school is Virginia Polytechnic Institute and State University, the school is commonly referred to as "Virginia Tech." Founded in 1872, as Virginia Agricultural and Mechanical College, the university changed its named to Virginia Polytechnic Institute in 1896. Fans of the athletics department, as well as media covering the Hokies, shortened the name to VPI, but it eventually became Virginia Tech. The "State University" was added in 1970 to bring the official title to what it is today.

Those covering Hokie athletics are asked to refer to the university as simply "Virginia Tech." Virginia Tech University, VPI and SU, VPI&SU, "Vah Tech," VT or VA Tech are not recognized names and should not be used.

**MAILING ADDRESS** 

Blacksburg, VA 24061

Virginia Tech Athletics Communications

**DAMIAN SALAS** 

dsalas@vt.edu

540.231.8816

**Senior Director and** 

Education: Virginia Tech

Hometown: Poquoson, Va.

460 Jamerson Athletic Center (0502)

**PHONE & FAX** (540) 231-6726 - Phone (540) 231-6984 - Fax



**ANNE PANELLA** Assistant Athletics Director, **Graphic and Web Design** apanella@vt.edu 540.231.7684 Education: Virginia Tech ('74); South Carolina (MLIS '11) Hometown: Pembroke, Va.



**DAVE KNACHEL** Director. **Photography and Design** dknachel@vt.edu 540.231.1838 Education: Virginia Tech Hometown: Christiansburg, Va.



**JOHN SOURS** Assistant Director, **Graphic and Web Design** isours@vt.edu 540.231.6329 Education: South Florida ('79) Hometown: Roanoke, Va.



**DONNA SMITH Administrative Assistant** sidsec@vt.edu 540.231.6726 Education: Christiansburg High School ('91) Hometown: Floyd, Va.













# MEDIA INFORMATION

# REAL-TIME TRANSMISSION

The "real-time" transmission of digital images, audio and data, including live game play-by-play and statistics, of any home game or any Tech-sponsored media event is the exclusive property of Virginia Tech and/or its rights holder(s). "Real-time" is defined as "live continual coverage or description of an event."

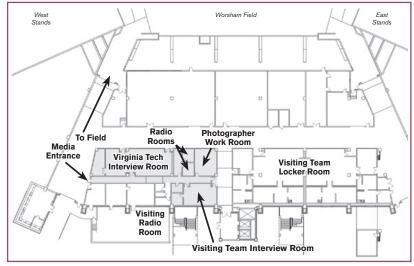
Media members blogging or using Twitter from the press box are subject to all of Virginia Tech's real-time policies.

The Atlantic Coast Conference has adapted an Internet Real-Time Policy. Virginia Tech adheres to this policy.

# RIGHTS RESTRICTION

Virginia Tech is and shall be the sole owner of any and all copyrights, intellectual property rights and proprietary rights for images, sounds and data arising from or during Virginia Tech home athletics contests and Tech-sponsored media events.

The use of photographs, video and/or audio for purposes other than traditional news coverage is forbidden. No redistribution is permitted.



JUNE OBLINGER SHOTT MEDIA CENTER

# GETTING TO CAMPUS

The campus is located in Blacksburg, Va., about 40 miles southwest of Roanoke, Va. To reach the campus from Interstate 81, take Exit 118-B (Christiansburg) onto U.S. Route 460 West. Follow the 460 Blacksburg Bypass and turn right onto Rt. 314.

# BY AIR

Roanoke Regional Airport in Roanoke, Va., is served by major domestic airlines. Limousine services provide transportation between the airport and campus. Private planes may land at the Virginia Tech Airport, on campus.

# GAME DAY MEDIA PARKING (MEDIA PARKING PASS


# REQUIRED)

Media parking will be assigned in this location (M1).

# VISITOR PARKING PERMITS

## (NON-GAME DAYS)

Visitor parking permits are available at the Visitor Center on 965 Prices Fork Road, Monday-Friday 7:30 a.m.-6 p.m., Saturday 8:30 a.m.-2:30 p.m., and Sunday 1 p.m.-5 p.m. Visitor permits must be signed and dated by an authorized official and displayed 7 a.m.-5 p.m., Monday through Friday, unless otherwise noted by a sign.



S



# HELMETS OF THE HOKIES

There have been many incarnations of Hokie helmets - utilizing different facemasks, chin straps and stripes - but these are the basic looks of Virginia Tech football helmets since 1992.



# STAFF

# HOKIES

# **HEAD IMPACT RESEARCH**

# VIRGINIA TECH LEADING THE WAY IN HEAD IMPACT RESEARCH

In 2003, Virginia Tech was the first school to use the HIT System to monitor head impacts experienced by its football players. The HIT System consists of a sensor array that integrates into existing football helmets. This device measures head acceleration for every impact that players experience during each game and practice in which they participate. After each impact is recorded, data is sent to a computer on the sideline for real-time feedback.

While researchers have used the HIT System to better understand the biomechanics of concussion and head impact exposure in football, the athletics training and medical staff have used the system as another tool improve concussion identification in athletes. Virginia Tech is participating in a new, landmark \$30 million national effort sponsored by the National Collegiate Athletic Association and the U.S. Department of Defense to combat concussions among college athletes and active service military personnel.

The initiative funds the most comprehensive study of concussion and head impact exposure ever conducted. It will enroll an estimated 25,000 male and female NCAA student-athletes during a three-year study period. Virginia Tech is focusing on athletes participating in various sports, including football, women's soccer, men's soccer, and women's lacrosse.

The 2016 football season will be the 14th year that Virginia Tech has collected head impact data from its players. To date, more than 200,000 head impacts have been collected and analyzed. The head acceleration data collected at Virginia Tech using the HIT System has allowed researchers to quantify the head impact exposure that collegiate football players experience.

In addition, these data have produced valuable insight to the head accelerations associated with concussion. Beginning in 2013, the sports medicine staff started a new study looking at different biomarker

levels found in the blood of its athletes. These levels are measured before and after the season, as well as in the unlikely event of a concussion being diagnosed. Researchers are looking for correlations between the force that each of these athletes sustain over the course of a season (through using the HIT System) and the changes they find in the levels of these specific biomarkers.

Knowing the location, severity, and frequency of head impacts experienced during a season of collegiate football, Virginia Tech researchers developed the STAR, an acronym for the Summation of Tests for the Analysis of Risk, Evaluation System. This system evaluates the ability of football helmets to reduce the probability of concussion, and disseminates the results to the public so that consumers can make informed decisions when purchasing helmets.

The STAR Evaluation System involves a series of 20 drop tests consisting of different impact locations and energies that represents impacts experienced by collegiate football players. Each drop test is weighted based on how often a player experiences that impact scenario throughout a season of play. For each test, risk of concussion is determined based on the head acceleration produced by each helmet.

An overall predicted incidence of concussion is calculated for each helmet for the given impact exposure to assess helmet performance. This is the first tool to assess helmet performance and make the results available to the public, allowing consumers to make informed decisions when purchasing a new helmet.

Led by Dr. Stefan Duma, this work has resulted in a paradigm shift in the way consumers purchase helmets, as well as how helmets are designed. Duma's work and data has been featured nationally on ESPN and NBC, as well as in the New York Times and other nationally recognized media outlets.



As part of his research, biomedical engineering professor Stefan Duma tests football helmets to reduce the risk of concussions to players.





Virginia Tech's **OFFICIAL WEBSITE** is your one-stop source for information about Hokie varsity sports

# KEEPING UP WITH THE

HOKIES

ACCESS ALL OF THESE CONNECTIONS AT **hokie**sports.com



# A MONTHLY MAGAZINE

for continuing coverage of the Hokies' varsity sports

HOKIES tra All Virginia Tech Athletics radio broadcasts and television programs broadcasts and television programs are available exclusively online via are available exclusively online via HokiesXtra, on hokiesports.com.

Exciting **VIDEOS** of all aspects of Tech sports and Hokie Nation!



@VT\_Football @hokiesports



hokiesports



@vthokiefootball



**HokiesFB** 



quick updates about athletics at Virginia Tech

# STAFF

# HOKIES

Blacksburg, Va.

# FUTURE FOOTBALL SCHEDULES

Sept. 2	vs. West Virginia	FedExField, Landover, Md.
Sept. 9	Delaware	Blacksburg, Va.
Sept. 16	at East Carolina	Greenville, N.C.
Sept. 23	Old Dominion	Blacksburg, Va.
Home ACC	Duke	Blacksburg, Va.
	North Carolina	Blacksburg, Va.
	Pittsburgh	Blacksburg, Va.
	Clemson	Blacksburg, Va.
Away ACC	at Georgia Tech	Atlanta, Ga.
	at Miami	Miami Gardens, Fla.
	at Virginia	Charlottesville, Va.
	at Paston Callage	Chaptrut Hill Mass

# 2022

TBD	
at Old Dominion	Norfolk, Va.
East Carolina	Blacksburg, Va.
West Virginia	Blacksburg, Va.
Georgia Tech	Blacksburg, Va.
Miami	Blacksburg, Va.
Virginia	Blacksburg, Va.
Boston College	Blacksburg, Va.
at Duke	Durham, N.C.
at North Carolina	Chapel Hill, N.C.
at Pittsburgh	Pittsburgh, Pa.
at NC State	Raleigh, N.C.
	at Old Dominion East Carolina West Virginia Georgia Tech Miami Virginia Boston College at Duke at North Carolina at Pittsburgh

# 2024

LULT		
Aug. 31	at Old Dominion	Norfolk, Va
Sept. 7	East Carolina	Blacksburg, Va
Sept. 14	at Wisconsin	Madison, Wis
Sept. 21	Rutgers	Blacksburg, Va
Home ACC	Georgia Tech	Blacksburg, Va
	Miami	Blacksburg, Va
	Virginia	Blacksburg, Va
	Boston College	Blacksburg, Va
Away ACC	at Duke	Durham, N.C
	at North Carolina	Chapel Hill, N.C
	at Pittsburgh	Pittsburgh, Pa
	at Clemson	Clemson, S.C.

# 2018

Sept. 1	William & Mary	Blacksburg, Va.
Sept. 15	East Carolina	Blacksburg, Va.
Sept. 22	at Old Dominion	Norfolk, Va.
Oct. 13	Notre Dame	Blacksburg, Va.
Home ACC	Georgia Tech	Blacksburg, Va.
	Miami	Blacksburg, Va.
	Virginia	Blacksburg, Va.
	Boston College	Blacksburg, Va.
Away ACC	at Duke	Durham, N.C.
	at North Carolina	Chapel Hill, N.C.
	at Pittsburgh	Pittsburgh, Pa.
	at Florida State	Tallahassee Fla

# 2023

Sept. 2	Old Dominion	Blacksburg, Va.
Sept. 9	Purdue	Blacksburg, Va.
Sept. 16	at Rutgers	Piscataway, N.J.
Sept. 23	at East Carolina	Greenville, N.C.
Home ACC	Duke	Blacksburg, Va.
	North Carolina	Blacksburg, Va.
	Pittsburgh	Blacksburg, Va.
	Florida State	Blacksburg, Va.
Away ACC	at Georgia Tech	Atlanta, Ga.
	at Miami	Miami Gardens, Fla.
	at Virginia	Charlottesville, Va.
	at Boston College	Chestnut Hill, Mass.

## 2025

Aug. 30	Old Dominion	Blacksburg, Va.
Sept. 6	at Penn State	State College, Pa.
Sept. 13	Wisconsin	Blacksburg, Va.
Sept. 20	at East Carolina	Greenville, N.C.
0000		

# 2026

Sept. 19	at Maryland	College Park, Mo

# Sept. 18

<b>ZUZO</b>		
Sept. 16	at Maryland	College Park, M

Maryland

# 2029

## Maryland Blacksburg, Va.

# 2019

Aug. 31	Furman	Blacksburg, Va.
Sept. 7	Old Dominion	Blacksburg, Va.
Sept. 21	at East Carolina	Greenville, N.C.
Nov. 2	at Notre Dame	Notre Dame, Ind.
Home ACC	Duke	Blacksburg, Va.
	North Carolina	Blacksburg, Va.
	Pittsburgh	Blacksburg, Va.
	Wake Forest	Blacksburg, Va.
Away ACC	at Georgia Tech	Atlanta, Ga.
	at Miami	Miami Gardens, Fla.
	at Virginia	Charlottesville, Va.
	at Boston College	Chestnut Hill, Mass.

# 2020

	Sept. 5	Liberty	Blacksburg, Va.
	Sept. 12	Penn State	Blacksburg, Va.
	Sept. 19	at Michigan	Ann Arbor, Mich.
	Sept. 26	East Carolina	Blacksburg, Va.
	Home ACC	Georgia Tech	Blacksburg, Va.
		Miami	Blacksburg, Va.
		Virginia	Blacksburg, Va.
		Boston College	Blacksburg, Va.
	Away ACC	at Duke	Durham, N.C.
		at North Carolina	Chapel Hill, N.C.
		at Pittsburgh	Pittsburgh, Pa.
		at Louisville	Louisville, Kv.

# 2021

<b>404</b>		
Sept. 4	Richmond	Blacksburg, Va.
Sept. 11	Michigan	Blacksburg, Va.
Sept. 18	at West Virginia	Morgantown, W.Va.
Oct. 9	Notre Dame	Blacksburg, Va.
Home ACC	Duke	Blacksburg, Va.
	North Carolina	Blacksburg, Va.
	Pittsburgh	Blacksburg, Va.
	Syracuse	Blacksburg, Va.
Away ACC	at Georgia Tech	Atlanta, Ga.
	at Miami	Miami Gardens, Fla.
	at Virginia	Charlottesville, Va.
	at Boston College	Chestnut Hill, Mass.

As of June 2016. Schedules are subject to change.



Virginia Tech will serve as host to Notre Dame at Lane Stadium in 2018.







At VIRGINIA TECH, a former military institute with its background in the sciences, students are encouraged to Invent the Future! As a broad-based research university with a large undergraduate than 90 undergraduate majors. The school is also a research powerhouse, and engagement with more recognized for its value and the quality of its programs, our

# This is VIRGINATECH







# U.S. NEWS & WORLD REPORT (Sept. 2015)

#8 College of Engineering
#27 Pamplin College of Business

QS WORLD UNIVERSITY RANKINGS (Sept. 2015) Top 10 percent among 3,500

of world's best universities

# **PRINCETON REVIEW**

Best Campus Food — #1 in 2014, 2010 and 2008

- Virginia Tech has ranked in the Top 4 of the Princeton Review for nine consecutive years
- First Lady Michelle Obama called Virginia Tech Dining Services "the best campus food you'll ever eat" in her 2012 commencement address
- 48,000 pounds of produce harvested at Virginia Tech Dining Services Farm in 2015

# PRINCETON REVIEW Best Colleges Guide (Aug. 2015)

- #2 Happiest Students #4 Best Quality of Life
- **#3** Best Campus Food #4 Their Students Love These Colleges

# **USA TODAY COLLEGE (Aug. 2015)**

#1 Natural Resources & Conservation Program

# VIRGINATECH

LIBERTY SEPT. 3 VT\_FOOTBALL

HOKIESPORTS F

VTHOKIEFOOTBALL

HOKIESFB 🔼

**VS. TENNESSEE** 

SEPT. 10 | PILOT FLYING J BATTLE AT BRISTOL BRISTOL MOTOR SPEEDWAY

vs. BOSTON COLLEGE

SEPT. 17 | WHITE EFFECT | MILITARY APPRECIATION

**VS EAST CAROLINA** 

SEPT. 24 | ORANGE EFFECT | HOMECOMING

AT NORTH CAROLINA
OCT. 8

AT SYRACUSE OCT. 15

VS. MIAMI

OCT. 20 | MAROON EFFECT

PITTSBURGH

AT DUKE

VS. GEORGIA TECH

AT NOTRE DAME

VS. VIRGINIA NOV. 26

ACC CHAMPIONSHIP

DEC. 3 | CHARLOTTE, N.C.

