VIRGINIA TECH 2015 FOOTBALL

Liesp

22 CONSECUTIVE BOWLS 4 ACC TITLES STRAIGHT COMMONWEALTH CUP WINS 273 CAREER VICTORIES • FRANK BEAMER • COLLEGE FOOTBALL'S WINNINGEST ACTIVE COACH









ONE OF ONLY 10 FBS COACHES WITH 200+ WINS AT ONE SCHOOL



327

INTS FORCED -MOST IN POWER 5 SINCE 1996







249 LOU

HOLTZ

FRAN

BEAME

HEAD COACH

273-138-4 (.663) • 34 SEASONS OVERALL

231-115-2 (.667) • 28 SEASONS AT TECH

105-23 (.820)

HOME RECORD SINCE 1995

SEASONS WITH 10+ WINS

VIRGINIA TECH'S

BO SCHEMBECHLER

M



100

PERCENT GRADUATION RATE **OF SENIORS SINCE 2012**

22 CONSECUTIVE **BOWL BERTHS** LONGEST ACTIVE FBS STREAK*

*AS RECOGNIZED BY THE NCAA





ACC TITLES IN 12 SEASONS NO TEAM HAS MORE **OVER THAT SPAN**

106 VICTORIES MOST OF ANY ACC SCHOOL SINCE 2004

CAROLINA

226



2015 VIRGINIA TECH FOOTBALL

ACC

2015 SCHEDULE

- Sept. 7 OHIO STATE (Monday, ESPN) ORANGE EFFECT **12 FURMAN**

 - HALL OF FAME/WHITE EFFECT/MILITARY APPRECIATION 19 at Purdue 26 at East Carolina
- Oct. 3 PITTSBURGH 9 NC STATE (Friday, ESPN) 17 at Miami 24 DUKE HOMECOMING/MAROON EFFECT
 - 31 at Boston College
- Nov. 12 at Georgia Tech (Thursday, ESPN) **21 NORTH CAROLINA** 28 at Virginia
- Dec. 5 ACC Championship Atlantic vs. Coastal Champions (Charlotte, N.C.)

ON THE COVERS:

Front cover: The Hokies will kick off 2015 with their exciting grand entrance on to Worsham Field. Featured on the inside front cover is Virginia Tech head coach Frank Beamer, the winningest active coach in college football.

The inside back cover introduces Tech's vast indoor practice facility, completed just this summer, adjacent to the Hokies' outdoor Steve Johnson Practice Field, and just outside the Tech locker room.

The 2015 schedule and a highlight of the 2016 schedule, the Battle at Bristol, are featured on the outside back cover.

CONTENTS & CREDITS

2015 OUTLOOK

Schedule 1	, OBC
Rosters	6
2015 Outlook	8
Depth Chart	15
Letterwinners/Returning Starters	15

MEET THE FOOTBALL STAFF

Frank Beamer	18
Coaching Staff2	2, 33
Associate Athletics Director John Ballein	33
Football Support	34
Videography	34
Sharon McCloskey	35

MEET THE HOKIES

Spring Football Award Winners	. 36
Pronunciation Guide	
Player Profiles	
Helmets of the Beamer Era	. 79
2015 Recruiting Class	. 80
Walk-ons at Virginia Tech	. 83

STUDENT SERVICES

Academic Support Services	
Student-Athlete Development	
The Athletic Performance Team	
Strength & Conditioning	
Sport Psychology	91
Sports Nutrition	
Sports Medicine	92
Head Impact Research	94

2014 SEASON REVIEW

Tech in the 2014 NCAA Rankings	95
Season in Review	96
2014 Start Chart	96
Game-by-Game Box Scores	97
2014 Military Bowl	100
2014 Superlatives	101
2014 Statistics	102

HISTORY & THE RECORD BOOK

Scoring	106
Tech's NCAA Marks	
Rushing	
Passing	110
Receiving	
Total Offense	
Interceptions	113
Punt Returns	
Kickoff Returns	
Punting & Place-kickers	116
Team Defense	
Individual Records	118
Team Records	119
Season Records	120
Miscellaneous Records	
Last Time/Longest Yards	122
Lettermen Since 1932	123
Hokie All-Americans	128
Tech's National Award Winners	131
Retired Numbers & Jerseys	132
Year-by-Year Scores	
Tech Coaching Records	137

Editors - Bryan Johnston, Pete Moris Graphic Design: Publication - John Sours Covers - Stacey Wells Photography Director - Dave Knachel Production Manager - Anne Panella

Contributors - Associate Vice-President for University Relations Larry Hincker, Jimmy Robertson, Bryson Jones, Anne Panella, Dave Smith and STATS, LLC. Clark Ruhland contributed the helmet art on page 79.

Printing - Worth Higgins & Associates of Richmond, Va.

Record vs. All Opponents	138
Tech and the AP Rankings	139
BeamerBall	140
Blocked Kicks Under Beamer	142
Tech's Defense Under Foster	143
Tech's Bowl History	144
Tech's Bowl Timeline	
Football Team Awards	148
Football Locker Room	148
Steve Johnson Practice Fields	149
Lane Stadium/Stadium Records1	50, 153
Dave Smith, 40 Years of Service	152
Pride and Joy	154
-	

HOKIES IN THE NFL

Hokies in the NFL1	56
Tech Players in the NFL Draft1	59
Super Bowl/Pro Bowl Hokies1	60

THE ACC & OPPONENTS

Conference Directory	162
Hokie Football Honors in the ACC	162
ACC Standings and All-ACC	163
2015 Composite Schedule	164
2015-2016 Bowl Information	165
Opponents' Quick Facts & Media Info	166
Series vs. 2015 Opponents	167
Future Schedules	168

UNIVERSITY & MEDIA INFORMATION

The University170
President Timothy D. Sands172
Director of Athletics Whit Babcock173
Athletics Staff Directory174
Athletics Executive Staff176
Athletic Fund (Hokie Club)176
NCAA Compliance177
HokieVision178
IMG College
Football Radio Affiliates179
Virginia Tech IMG Sports Network180
Lu Merritt Retirement 180
What's a Hokie?180
Athletics Communications181
Information for Media Covering Football 182
Maps, Directions and Parking182
Keeping Up With the Hokies183
Battle at Bristol 184

Photo Credits - Many of the pictures on the covers of this year's Virginia Tech Football Media Guide were taken by Dave Knachel, photography director for the Athletics Department. NFL photos on the cover and throughout the guide were taken by various photographers and provided by NFL teams.

Knachel provided most of the photographs inside the book with assistance from Lauren Rakes. Other photographic contributors include Brooke Leonard, Grant Pearrell, Brittany Tatum, Michael Shroyer, Whitney Davis, Sarah Wright, Laura Wolff, Ivan Morozov, Woody Veasey, Gene Dalton, John Cook, Jack Gaking and Wayne Scarberry of The Roanoke Times, Bill Setliff, Jim Baninger, Jim Hudelson, David Silverman, Tom Wolf, Robert L. Smith, Damian Salas, Tyler Henderson, Scott Cunningham, Dan Grogan, J.C. Ridley, Frank DiBrango, Lee Coleman, Harry Scull, Jr., Pro Football Hall of Fame, NFL Communications, Jennifer Bolling of Picsee Studio, Fallon Kreye Photography, Metzger Studios and the photographers of Virginia Tech Visual Communications.

Virginia Tech does not discriminate against employees, students, or applicants on the basis of age, color, disability, gender, national origin, political affiliation, race, religion, sexual orientation, genetic information, veteran status, or any other basis protected by law.

Anyone having questions concerning discrimination or accessibility should contact the Office of Equity and Access in Human Resources, North End Center, Suite 2300 (0138), 300 Turner Street NW, Blacksburg, VA 24061, (540) 231-9331.

TECH QUICK FACTS

Location: Blacksburg, Va. Founded: 1872 Enrollment: 31,000+ full-time students President: Dr. Timothy D. Sands Director of Athletics: Whit Babcock Faculty Athletics Representative: Dr. Joseph G. Tront Associate Athletics Director, Ticketing Services: Sandy Smith Office Phone: (540) 231-6731

Nickname: Hokies Colors: Chicago maroon and burnt orange Conference: Atlantic Coast (Coastal Division) Football Began: 1892 All-Time Football Record: 712-451-46 (121 seasons) Stadium: Lane Stadium/Worsham Field Capacity: 65,632 Turf: natural grass (Patriot Bermuda) Head Coach: Frank Beamer

(Virginia Tech, '69)

HORT

Beamer's Record at Tech: 231-115-2 (28 years) Beamer's Overall Record: 273-138-4 (34 years) Hokies' 2014 Record: 7-6 (Military Bowl Champs) Conference Record: 3-5 Offensive System: Multiple Defensive System: 4-2-5 Tech Athletics on the Internet: www.hokiesports.com Tech Football on Twitter: @VT_Football Letterwinners (Ret/Lost): 50/18 Starters (Ret/Lost): 16/6



OUTLOOK

2015 VIRGINIA TECH ROSTERS

No.	Name	vl	Pos.	Ht.	Wt.	CI.	Hometown	High School
36	Adonis Alexander	-	ROV	6-3	192	Fr.	Charlotte, N.C.	Independence
81	Kevin Asante	1	WR	6-0	184	r-Sr.	Charlotte, N.C.	Mallard Creek
12	Erikk Banks	-	CB	5-9	171	r-So.	Coeburn, Va.	Eastside
60	Woody Baron	2	DT	6-1	265	Jr.	Nashville, Tenn.	Brentwood Academy
39	Elisha Boyd	-	CB	6-0	175	r-Fr.	Newport News, Va.	Heritage
39	Jaylen Bradshaw	-	WR	6-0	174	r-Fr.	Chesapeake, Va.	Oscar Smith
22	Michael Brainard	-	WR	6-1	190	r-Sr.	Clifton, Va.	Paul VI
12	Michael Brewer ⁵	1	QB	6-0	200	r-Sr.	Lake Travis, Texas	Lake Travis
82	Xavier Burke ¹	-	TE	6-3	265	Fr.	Lawrenceville, Va.	Brunswick
15	Joel Caleb	1	WR	6-2	200	r-Jr.	Midlothian, Va.	Clover Hill
86	C.J. Carroll	-	WR	5-7	162	r-Fr.	Olney, Md.	Our Lady of Good Cousel
61	Kyle Chung	-	OL	6-3	286	r-So.	Ponte Vedra Beach, Fla.	Ponte Vedra
76	Austin Clark	-	OL	6-6	293	Fr.	Lexington, Va.	Rockbridge County
19	Chuck Clark	2	CB	6-0	208	Jr.	Suffolk, Va.	King's Fork
40	Deon Clarke	1	LB	6-2	213	Sr.	Richmond, Va.	L.C. Bird
16	Jack Click ¹	-	QB	6-4	215	Fr.	Glen Allen, Va.	Deep Run
89	Kalvin Cline	1	TE	6-4	240	r-So.	Boca Raton, Fla.	Pine Crest
4	J.C. Coleman	3	ТВ	5-7	194	Sr.	Chesapeake, Va.	Oscar Smith
72	Augie Conte	2	OL	6-6	295	r-Jr.	Richmond, Va.	Blessed Sacrament Huguenot
59	Eddie D'Antuono	2	LS	6-6	267	r-Jr.	Alexandria, Va.	Bishop Ireton
43	Seth Dooley	1	DE	6-5	248	r-So.	Salem, Va.	Glenvar
13	, Chris Durkin	-	QB	6-4	235	r-Fr.	Poland, Ohio	Ursuline
48	Josh Eberly	-	LB	5-7	219	r-Jr.	Broadway, Va.	Broadway
22	, Terrell Edmunds	-	ROV	6-2	191	r-Fr.	Danville, Va.	Dan River
14	Trey Edmunds	2	ТВ	6-1	221	r-Jr.	Danville, Va.	Dan River
4	Ken Ekanem	2	DE	6-3	249	r-Jr.	Centreville, Va.	Centreville
31	Brandon Facyson	1	CB	6-2	189	r-So.	Newnan, Ga.	Northgate
29	Holland Fisher ¹	-	OLB	6-1	197	r-Fr.	Richmond, Va.	Midlothian
1	Isaiah Ford	1	WR	6-1	174	So.	Jacksonville, Fla.	Trinity Christian
26	Desmond Frye	2	FS	6-2	198	r-Jr.	Chester, Va.	Thomas Dale
11	Kendall Fuller	2	CB	6-0	190	Jr.	Baltimore, Md.	Our Lady Of Good Counsel
38	Johnathan Galante ³	-	OLB	5-11	205	r-So.	Blacksburg, Va.	Christiansburg
64	Eric Gallo	1	OL	6-2	298	So.	Richboro, Pa.	Council Rock South
97	Laird Gardner	-	DE	6-1	227	Sr.	Monroe Township, N.J.	Monroe Township
23	Der'Woun Greene	2	FS	5-10	187	r-Jr.	Portsmouth, Va.	Woodrow Wilson
77	Wade Hansen ⁴	1	OL	6-5	282	r-Sr.	Troy, N.Y.	Tamarac
93	Jeremy Haynes	-	DE	6-3	226	r-Jr.	South County, Va.	South County
87	Matt Hill	-	TE	6-5	224	r-Fr.	Salem, Va.	Salem
7	Bucky Hodges	1	TE	6-6	244	r-So.	Virginia Beach, Va.	Salem
56	Sean Huelskamp	1	LB	6-1	216	r-So.	Centreville, Va.	Chantilly
27	A.J. Hughes	3	Р	6-1	209	Sr.	Terre Haute, Ind.	Terre Haute North Vigo
16	Greg Jones	1	FS	6-2	202	r-Jr.	Lorton, Va.	Lake Braddock
8	Melvin Keihn	1	DE	6-1	209	So.	Towson, Md.	Gilman School
80	Demitri Knowles	3	WR	6-1	182	r-Sr.	Freeport, Bahamas	Liberty Christian (Va.) Academy
30	Mitchell Ludwig	2	Р	5-11	202	Jr.	Abingdon, Va.	Abingdon
44	Carson Lydon	-	LB	6-2	243	Fr.	Tarpon Springs, Fla.	East Lake
92	Luther Maddy	3	DT	6-1	293	r-Sr.	Delray Beach, Fla.	Atlantic
88	Ryan Malleck	3	TE	6-5	242	r-Sr.	Point Pleasant, N.J.	Point Pleasant Borough
96	Corey Marshall	3	DT	6-2	262	r-Sr.	North Dinwiddie, Va.	Dinwiddie
28	Shai McKenzie	1	TB	5-11	221	So.	Washington, Pa.	Washington
71	Jonathan McLaughlin ¹	2	OL	6-5	306	Jr.	Mauldin, S.C.	Mauldin
34	Travon McMillian	-	ТВ	6-0	200	r-Fr.	Woodbridge, Va.	C.D. Hylton
83	Charley Meyer	2	WR	6-1	211	r-Jr.	Richmond, Va.	Benedictine
99	Vinny Mihota	-	DE	6-5	264	r-Fr.	Fredericksburg, Va.	Massaponax
18	Raymon Minor	-	LB	6-2	225	r-Fr.	Ashland, Va.	Benedictine
66	Billy Ray Mitchell	-	OL	6-3	279	r-Fr.	Westwood, N.J.	Paramus Catholic
63	Andrew Moras	-	OL	6-0	240	r-Fr.	Ridgewood, N.J.	Ridgewood
50	Jamieon Moss	1	LB	6-1	211	r-So.	Elizabeth City, N.C.	Northeastern
9	Brenden Motley	1	QB	6-4	214	r-Jr.	Christiansburg, Va.	Christiansburg
54	Andrew Motuapuaka	1	LB	6-0	231	r-So.	Virginia Beach, Va.	Salem
20	Deon Newsome	1	WR	5-11	186	r-So.	Hampton, Va.	Hampton
90	Dadi L'homme Nicolas	3	DE	6-4	231	r-Sr.	Delray Beach, Fla.	Atlantic
69	Yoshuah Nijman ¹	-	OL	6-7	277	Fr.	Maplewood, N.J.	Columbia
67	Parker Osterloh	-	OL	6-8	327	r-So.	Williamsburg, Va.	Warhill
17	Shawn Payne	-	CB	6-2	181	r-Fr.	Chesterfield, Va.	L.C. Bird
32	Steven Peoples 1	-	FB	5-9	211	Fr.	Galax, Va.	Galax

No.	Name	vl	Pos.	Ht.	Wt.	CI.	Hometown	High School
58	Colt Pettit	-	OL	6-3	266	r-Fr.	Deshler, Ohio	Patrick Henry
74	Braxton Pfaff	-	OL	6-5	309	r-Fr.	Lynchburg, Va.	Liberty Christian Academy
5	Cam Phillips	1	WR	6-1	190	So.	Laurel, Md.	DeMatha
38	David Prince	-	WR	6-1	180	r-So.	Roanoke, Va.	Patrick Henry
21	C.J. Reavis	1	FS	6-1	207	So.	Chester, Va.	Thomas Dale
52	Darius Redman	1	OT	6-4	271	r-Sr.	Washington, D.C.	H.D. Woodson
48	D.J. Reid 1	-	ТВ	6-0	226	r-Fr.	Chester, Va.	Thomas Dale
6	Mook Reynolds	-	CB	6-0	168	Fr.	Greensboro, N.C.	Northern Guilford
2	Donovan Riley	3	ROV	5-11	207	Sr.	Baltimore, Md.	Baltimore Poly
45	Sam Rogers	2	FB	5-10	222	Jr.	Mechanicsville, Va.	Hanover
2	Michael Santamaria	-	PK	5-9	159	r-Fr.	Athens, Ga.	Athens Academy
24	Anthony Shegog	1	ROV	6-2	207	r-So.	Stafford, Va.	North Stafford
46	Joey Slye	1	PK	5-10	216	So.	Stafford, Va.	North Stafford
75	Alston Smith	1	OL	6-2	279	r-Jr.	Virginia Beach, Va.	Cox
79	Tyrell Smith ²	-	OL	6-4	285	Fr.	North Brunswick, N.J.	Don Bosco Prep
91	Steve Sobczak	-	DT	6-2	310	r-Fr.	Milford, Va.	Massaponax
3	Greg Stroman	1	CB	6-0	164	So.	Bristow, Va.	Stonewall Jackson
65	Colton Taylor	-	LS	6-0	221	r-So.	Salem, Va.	Salem
35	Quinton Taylor	-	OLB	6-1	208	r-Jr.	Chester, Va.	Thomas Dale
57	Wyatt Teller	1	OL	6-6	301	r-So.	Bealeton, Va.	Liberty
37	Ronny Vandyke	2	OLB	6-4	219	r-Sr.	Lorton, Va.	South County
98	Ricky Walker	1	DT	6-3	286	So.	Hampton, Va.	Bethel
55	Jack Willenbrock	1	OL	6-3	243	r-Jr.	Glenmoore, Pa.	Downingtown East
62	Andrew Williams	-	OL	6-0	267	r-So.	Daleville, Va.	Lord Botetourt
27	Curtis Williams	-	CB	5-10	170	r-So.	Amelia, Va.	Amelia County
42	Marshawn Williams	1	ТВ	5-11	229	So.	Hampton, Va.	Phoebus
95	Nigel Williams	2	DT	6-2	291	r-Jr.	Richmond, Va.	Benedictine
35	Carson Wise	-	PK	5-9	157	r-Fr.	Blacksburg, Va.	Blacksburg
25	Jerome Wright	1	FB	6-2	225	Jr.	Richmond, Va.	Highland Springs
53	Trent Young	-	LB	5-10	213	r-Fr.	Richmond, Va.	Douglas Freeman

¹ Also attended Fork Union Military Academy (Va.)

² Also attended Cushing Academy (Mass.)

- ³Also attended Bluefield College
- ⁴ Also attended Rensselaer Polytechnic Institute
- ⁵ Also attended Texas Tech University



2015 NUMERICAL ROSTER 18Raymon Minor19Chuck Clark

Isaiah Ford WR
Donovan Riley ROV
Michael Santamaria PK
Greg Stroman CB
J.C. Coleman TB
Ken EkanemDE
Cam Phillips WR
Mook Reynolds CB
Bucky Hodges TE
Melvin KeihnDE
Brenden Motley QB
Kendall FullerCB
Erikk BanksCB
Michael Brewer QB
Chris Durkin QB
Trey EdmundsTB
Joel Caleb WR
Greg Jones FS
Jack Click QB
Shawn PayneCB

VIRGINIA TECH'S 2015 RECRUITING CLASS

Name	Pos.	Ht.	Wt.	Hometown	High School
Jahque Alleyne	S	6-1	180	Virginia Beach, Va.	Ocean Lakes
Mike Arnold	OL	6-5	280	Winter Haven, Fla.	Winter Haven
Chris Cunningham	TE	6-3	225	Jacksonville, Fla.	Atlantic Coast
Tremaine Edmunds	LB	6-4	220	Danville, Va.	Dan River
Coleman Fox	ATH	5-11	190	Salem, Va.	Salem
Darius Fullwood	DE	6-4	240	College Park, Md.	Our Lady of Good Counsel
Houshun Gaines	DE	6-4	220	Rocky Mount, N.C.	Nash Central
Trevon Hill	DE	6-4	220	Virginia Beach, Va.	Salem
Zachariah Hoyt	OL	6-3	291	Salem, Va.	Salem
DuWayne Johnson	CB	6-1	160	Washington, D.C.	H.D. Woodson
Dwayne Lawson	QB	6-6	207	Tampa, Fla.	Hillsborough
Harry Lewis	DL	6-2	260	Hampton, Va.	Phoebus
Deshawn McClease	ТВ	5-10	185	Chesapeake, Va.	Oscar Smith
D'Andre Plantin	OL	6-5	277	Norcross, Ga.	Norcross
Tim Settle	DT	6-3	315	Manassas, Va.	Stonewall Jackson
Eric Whitehead, Jr.	DT	6-1	300	Indianapolis, Ind.	Arsenal Tech
Adonis Williamson	S	6-1	190	Indianapolis, Ind.	Arsenal Tech

18	Raymon Minor LB	36	Adonis Alexander ROV
19	Chuck ClarkCB	37	Ronny VandykeOLB
20	Deon Newsome WR	38	David Prince WR
21	C.J. Reavis FS	38	Johnathan Galante ³ OLB
22	Michael Brainard WR	39	Elisha BoydCB
22	Terrell Edmunds ROV	39	Jaylen Bradshaw WR
23	Der'Woun Greene FS	40	Deon Clarke LB
24	Anthony Shegog ROV	42	Marshawn Williams TB
25	Jerome Wright FB	43	Seth DooleyDE
26	Desmond Frye FS	44	Carson Lydon LB
27	A.J. Hughes P	45	Sam Rogers FB
27	Curtis Williams CB	46	Joey SlyePK
28	Shai McKenzieTB	48	D.J. ReidTB
29	Holland FisherOLB	48	Josh EberlyLB
30	Mitchell LudwigP	50	Jamieon Moss LB
31	Brandon FacysonCB	52	Darius RedmanOT
32	Steven Peoples FB	53	Trent YoungLB
34	Travon McMillian TB	54	Andrew Motuapuaka LB
35	Carson WisePK	55	Jack WillenbrockOL
35	Quinton TaylorOLB	56	Sean Huelskamp LB

57	Wyatt TellerOL
58	Colt PettitOL
59	Eddie D'Antuono LS
60	Woody BaronDT
61	Kyle ChungOL
62	Andrew WilliamsOL
63	Andrew MorasOL
64	Eric GalloOL
65	Colton Taylor LS
66	Billy Ray MitchellOL
67	Parker OsterlohOL
69	Yoshuah NijmanOL
71	Jonathan McLaughlin OL
72	Augie ConteOL
74	Braxton Pfaff OL
75	Alston Smith OL
76	Austin Clark OL
77	Wade Hansen OL
79	Tyrell Smith ·····OL
80	Demitri Knowles WR

High School Ocean Lakes Winter Haven Atlantic Coast Dan River
Salem
Our Lady of Good Counsel
Nash Central
Salem
Salem
H.D. Woodson
Hillsborough
Phoebus
Oscar Smith
Norcross
Stonewall Jackson
Arsenal Tech
Arsenal Tech

81	Kevin Asante WR
82	Xavier Burke TE
83	Charley Meyer WR
86	C.J. Carroll WR
87	Matt HillTE
88	Ryan MalleckTE
89	Kalvin Cline TE
90	Dadi L'homme Nicolas DE
91	Steve SobczakDT
92	Luther MaddyDT
93	Jeremy HaynesDE
95	Nigel WilliamsDT
96	Corey Marshall DT
97	Laird GardnerDE
98	Ricky Walker DT
99	Vinny MihotaDE

7

OFFENSIVE LINE

HEADLINES

Key losses: David Wang, Caleb Farris, Laurence Gibson

Key returnees: tackle Jonathan McLaughlin, guard Wyatt Teller, guard Augie Conte

McLaughlin, Teller and Conte combined to start 25 games last season, with Conte starting 10 (nine at right guard). McLaughlin started the first nine, but missed the rest of the season with an ankle injury.

Point of Interest: Offensive line coach Stacy Searels moved McLaughlin to left tackle this spring and played the first unit (McLaughlin, Teller, Conte, Eric Gallo and Wade Hansen) together the entire spring.

Player to Watch: Eric Gallo, the least experienced of the offensive linemen, played just 14 plays last season. But he drew rave reviews for his work in spring practice and solidified the center spot. The staff expects big things from him this season.

OVERVIEW

The best part about this spring for the offensive line was that none of the first-teamers switched positions. Searels did not move guys around, instead focusing on keeping everyone at the same spot and letting the group develop cohesion. It paid off, too. Fans witnessed that when the Hokies scored touchdowns throughout the spring scrimmages and on four trips into the red zone during the Maroon-Orange game, including three on short touchdown runs in which the offensive line opened holes.

"We didn't move guys around because we really made our switches before spring ball," Searels said. "We had a void at center, but Eric Gallo filled that void, which allowed me to be solid at the center position. Wyatt and Augie both had played, and at times, played at a high level last year, so I didn't have to move them around.

"The movement came when we moved Jon to left tackle. Jon went out last year [because of an ankle injury], and Wade [Hansen] stepped in and played right tackle, so it was easier for him to do that, and Jon had some experience at left tackle. So I thought that would be the best. The continuity of that group was good."

RETURNERS

No.	Name	Class	Pos.
76	Austin Clark	Fr.	RT
72	Augie Conte	r-Jr.	RG
64	Eric Gallo	So.	С
77	Wade Hansen	r-Sr.	RT
71	Jonathan McLaughlin	Jr.	LT
66	Billy Ray Mitchell	r-Fr.	LT
63	Andrew Moras	r-Fr.	С
69	Yosuah Nijman	Fr.	LT
67	Parker Osterloh	r-So.	LG
58	Colt Pettit	r-Fr.	С
74	Braxton Pfaff	r-Fr.	RG
52	Darius Redman	r-Sr.	RT
75	Alston Smith	r-Jr.	RG
79	Tyrell Smith	Fr.	С
57	Wyatt Teller	r-So.	LG
62	Andrew Williams	r-So.	LG
	NEWCOME	ERS	
	Name	Class	Pos.

Name		Class	Pos.
Mike Aı	rnold	Fr.	OL
Zechari	ah Hoyt	Fr.	OL
D'Andre	e Plantin	Fr.	OL

Gallo and Hansen are the two relative newcomers, though Hansen started three games at right tackle after McLaughlin went down with the injury. Hansen, a walk-on who transferred from Rensselaer Polytechnic Institute, a Division III school in New York, earned a scholarship for his work this spring.

The questions with the offensive line center on the backups. Searels juggled guys around to get a better evaluation of the group, which makes sense. Of the backups, only former tight end Darius Redman is a senior.

"We've got to find some depth," he said. "The question is: who is going to be the next center, and who is going to be the sixth guy to play? If someone twists an ankle, who is going in next? Is it Parker Osterloh? Is it Darius Redman? Is it Yosuah Nijman? Is it Braxton Pfaff? Who is the next guy? That hasn't been established yet."

COACH SEARELS ON THE OFFENSIVE LINE:

What I like about it is that we've got enough people that, if you're not performing day in and day out, somebody else is going to take your spot. If you come out and have a bad day, you're going to be on the second group the next day.



RECEIVERS & TIGHT ENDS

OVERVIEW

The tight end position may be the strongest part of the 2015 squad, as the Hokies go three deep at this spot – Malleck, Hodges and Kalvin Cline – and lose very little with any of the three in the game.

Malleck, the senior leader, does all the little things to help a team win, while Hodges provides the big plays. Cline received a medical hardship waiver because of a knee injury last year, but showed his talent with a 26-catch, 321-yard season as a true freshman in 2013.

Hodges, though, is the key to the offense. A freshman All-American a year ago, he possesses an array of skills, and the staff worked on using him in multiple ways this spring.

COACH **STINESPRING** ON THE **TIGHT ENDS**:

We've got a lot of talent and a lot of competition going on at our position, and I like that. I think we're in a better position than we've been in quite some time. We've got a lot of versatility, with guys being able to do multiple things. That's a valuable commodity to have.

"He handled it well because it's exciting to him," tight ends coach Bryan Stinespring said. "It keeps him motivated to continue to learn and continue to be a valuable part. It's not an easy venture. He understands that.

HEADLINES

Key losses: Willie Byrn

Key returnees: tight end Ryan Malleck, tight end Bucky Hodges, receiver Isaiah Ford, receiver Cam Phillips

Ford and Phillips were true freshman a year ago and combined to catch 96 passes for 1,207 yards and nine touchdowns. Hodges, a redshirt freshman a year ago, caught 45 passes for 526 yards and seven touchdowns.

Point of Interest: Hodges broke the school record for receiving yards and touchdown receptions by a tight end in a single season at Tech. The staff plans on using him in a variety of ways this season to take advantage of his talents.

Player to Watch: Joel Caleb was a top recruit in the 2012 recruiting class, but has struggled to find a role. He started his career at receiver before being moved to tailback, but is now back and receiver and hoping to contribute to a depth-shy unit.



"He had an outstanding year last year, but there were some plays that he left on the field, too. We want him to recognize things and want him to play faster. There are times when they [the tight ends] have to play exceptionally fast, and there are times when they've got to know to balance it out with patience to set up routes. And you only do that by doing it over and over again."

At receiver, Ford and Phillips lead the way, but will they get some help? That is the question. None of the backups are proven.

The lone senior of the group is Demitri Knowles, who caught 45 passes two seasons ago. Last year, though, Knowles caught just three. He played better this past spring, and Tech receivers coach Zohn Burden thinks Knowles can return to his 2013 form.

"Demitri is improving," Burden said. "He's a fast kid. He's being more physical in the run game, so that is going to allow the pass game to get open, and he's a guy that can run by you. He's doing that out there. He's made some big plays. He's coming along."

Kevin Asante and Caleb got a lot of work this past spring, and Burden liked their approach. They're a microcosm of the unit. There is some talent, but a lot of unknowns.

RETURNERS					
No.	Name	Class	Pos.		
81	Kevin Asante	r-Sr.	WR		
39	Jaylen Bradshaw	r-Fr.	WR		
22	Michael Brainard	r-Sr.	WR		
82	Xavier Burke	Fr.	TE		
15	Joel Caleb	r-Jr.	WR		
86	C.J. Carroll	r-Fr.	WR		
89	Kalvin Cline	r-So.	TE		
1	Isaiah Ford	So.	WR		
87	Matt Hill	r-Fr.	TE		
7	Bucky Hodges	r-So.	TE		
80	Demitri Knowles	r-Sr.	WR		
88	Ryan Malleck	r-Sr.	TE		
83	Charley Meyer	r-Jr.	WR		
20	Deon Newsome	r-So.	WR		
5	Cam Phillips	So.	WR		
38	David Prince	r-So.	WR		

NEWCOMER

Name	Class	Ρ
Chris Cunningham	Fr.	

COACH BURDEN ON THE RECEIVERS:

I'm confident in about eight or nine guys right now. You hope to get it to 10 or 11. I like the way they've been working. We just want to be more consistent. You want all those guys to feel like they have a role.

os.

TE

QUARTERBACKS AND RUNNING BACKS

HEADLINES

Key losses: none

Key returnees: quarterback Michael Brewer, tailback J.C. Coleman, tailback Trey Edmunds, fullback Sam Rogers

Brewer threw for nearly 2,700 yards in his first season at Tech, but is being challenged by **Brenden Motley** for the starting position. The offensive backfield rushed for nearly 2,000 yards last season, but no back rushed for more than 533. **Marshawn Williams** was on his way to a nice freshman season (475 yards) before tearing an ACL. His status for the 2015 campaign is unclear.

Points of Interest: Injuries decimated the tailback spot in 2014, but Coleman saved the Hokies down the stretch. He carried the ball just 26 times in the first nine games, but in the final four games – three of which were Tech wins – he rushed for at least 95 yards in all four and was the MVP of the Military Bowl after a 157-yard performance.

Player to Watch: Travon McMillian, a redshirt freshman, got a lot of work in spring practice and showed speed and an ability to make defenders miss. He also has good hands, and coaches expect to use him in a number of different ways to get him on the field.

OVERVIEW

A year ago, Brewer only had a month to learn coordinator Scot Loeffler's complex system, and his results on the field were mixed, as he threw 18 touchdowns, but 15 interceptions. He only threw two interceptions this spring, though, and was named the offense's most improved player.

"But a lot of that [last year's performance] had to do with having complete knowledge both inside and out," Loeffler said. "You're making a decision in 1.7 seconds, with a lot of people running at you trying to kill you, and you have to be on. The margin of error is minimal. The overall knowledge has made him a better player."

COACH LOEFFLER ON THE QUARTERBACKS:

There has been a huge emphasis on protecting the football. If there was something we didn't do well last year, particularly at the beginning of the year, it was protecting the ball. We had way too many interceptions. There are a lot of excuses and a lot of reasons, but we're to the point now that both guys have been in the system, and there are no more excuses. There is no reason not to know what we're supposed to do, and they've embraced it. Brenden Motley came out of spring practice right on Brewer's heels. Like Brewer, Motley exhibited better decision-making skills and better accuracy because of increased knowledge of the scheme. But Loeffler wants to see a little more consistency with him.

"At times, he does exactly what we need him to do, and at times, he takes a step back, and then the next day, he looks great," Loeffler said. "Overall, consistency is going to be the key for him."

Behind the quarterbacks, Tech appears to be in great shape. The Hokies didn't have Williams (knee) or Shai McKenzie (suspended indefinitely) in spring practice, but Coleman, Edmunds and McMillian all played well.

"If the season started today, J.C. would be the starter," running backs coach Shane Beamer said. "In our minds, depending on Shai's situation and Marshawn's health, there is a next group, and that's Trey, Travon, Marshawn and Shai.

"We'll keep the competition going through the summer and into August. J.C. knows he has to keep competing and has to have a great summer because those guys are coming for the starting spot. I've told them they need to be working to be the starter."

At fullback, Rogers missed the spring with a fractured elbow, but should be back and continue to help the offense in a number of ways. Behind him, Steven Peoples, a freshman walk-on, was one of the big surprises of spring practice.

"He needs to stay attached to Sam Rogers' hip," Beamer said. "Whatever Sam does, he needs to be doing as well."

RETURNERS

No.	Name	Class	Pos.
12	Michael Brewer	r-Sr.	QB
16	Jack Click	Fr.	QB
4	J.C. Coleman	Sr.	ТВ
13	Chris Durkin	r-Fr.	QB
14	Trey Edmunds	r-Jr.	ТВ
28	Shai McKenzie	So.	ТВ
34	Travon McMillian	r-Fr.	ТВ
9	Brenden Motley	r-Jr.	QB
32	Steven Peoples	Fr.	FB
48	D.J. Reid	r-Fr.	ТВ
42	Marshawn Williams	So.	ТВ
25	Jerome Wright	Jr.	FB

NEWCOMERS

Name	Class	Pos.
Dwayne Lawson	Fr.	QB
Deshawn McClease	Fr.	ТВ

COACH BEAMER ON THE RUNNING BACKS:

We're excited about the depth we have at the running back position. Everyone returns from last year, and those guys are a year older with more experience and then we were able to add some new guys to the mix. We're extremely excited about the potential of this group and the work ethic they bring to the position.



DEFENSIVE LINE

HEADLINES

Key losses: none

Key returnees: tackle Luther Maddy, end Dadi L'homme Nicolas, end Ken Ekanem, and tackle Corey Marshall

The Hokies return all four starters on the defensive front, and they've combined for 74 career starts. All four have earned All-ACC honors at some point in their careers.

Point of Interest: Luther Maddy started the first four games of last season, but a torn meniscus in his right knee required surgery and put an end to his season. He received a medical hardship waiver to return for a fifth year and will be the leader along the defensive line.

Player to Watch: Tech's coaches projected Vinny Mihota to be a defensive tackle, but they gave him some reps at end during spring practice, and the redshirt freshman performed well enough to work himself into the mix. They expect Mihota's versatility will help the Hokies at multiple spots this season.

OVERVIEW

Maddy (knee), Marshall (ankle) and Ekanem (shoulder) all missed spring practice because of injuries, but that allowed defensive line coach Charley Wiles to work a lot of young players, and Wiles feels this may be his deepest group since he arrived in Blacksburg in 1996.

"You hate to have injuries, but they were a good thing in a way," Wiles said. "We kept all those guys out, didn't get them hurt, and we were able to rep a lot of young guys that we're going to depend on. From that standpoint, it was good. We should be at full go."

Wiles went into spring practice concerned about depth at the defensive end spot. Nicolas certainly did his thing this spring, as he ranks among the ACC's best, but Wiles wanted to see someone emerge with Ekanem out. That turned out to be Seth Dooley, a redshirt sophomore who started playing up to his immense potential.

Also, another end started to emerge toward the end of spring practice – Vinny Mihota. The redshirt freshman spent the first couple of weeks this spring at defensive tackle before Wiles started getting him some work at end.

POWER 5 LEADERS MOST INTS FORCED, 1996-PRESENT

1. 327 Virginia Tech

- 2. 317 Ohio State
- 3. 311 USC
- 4. 308 Florida
- 5. 301 Oregon

hokiesports.com



"Vinny's within that top eight [of defensive linemen]," Wiles said at the conclusion of spring practice. "If we started practice today, Vinny and Seth would be the backup defensive ends with Ken and Dadi."

The tackle spots are a bit more settled. Woody Baron and Nigel Williams worked with the first team all spring because of the injuries to Maddy and Marshall. Ricky Walker and Steve Sobczak worked mostly with the second units in the spring, thus giving Wiles potentially seven tackles, depending on where Mihota ends up.

COACH WILES ON THE DEFENSIVE LINE:

With our two-deep right now, I think we've got a chance to be pretty good. But we've got to stay hungry and stay humble and keep working hard and always assume that somebody is trying to get your job. If we keep that kind of work ethic, then we've got a shot.

RETURNERS

No.	Name	Class	Pos.
60	Woody Baron	Jr.	DT
43	Seth Dooley	r-So.	DE
4	Ken Ekanem	r-Jr.	DE
97	Laird Gardner	Sr.	DE
93	Jeremy Haynes	r-Jr.	DE
8	Melvin Keihn	So.	DE
92	Luther Maddy	r-Sr.	DT
96	Corey Marshall	r-Sr.	DT
99	Vinny Mihota	r-Fr.	DT/DE
90	Dadi L'homme Nicolas	r-Sr.	DE
91	Steve Sobczak	r-Fr.	DT
98	Ricky Walker	So.	DT
95	Nigel Williams	r-Jr.	DT

NEWCOMERS

Name	Class	Pos.
Darius Fullwood	Fr.	DE
Houshun Gaines	Fr.	DE
Trevon Hill	Fr.	DE
Tim Settle	Fr.	DL
Eric Whitehead, Jr.	Fr.	DL

LINEBACKERS

HEADLINES

Key losses: mike linebacker Chase Williams, whip linebacker Derek Di Nardo

Key returnees: backer Deon Clarke, mike linebacker Andrew Motuapuaka

Clarke started all 13 games last season, and he finished second on the team with 74 tackles. He also finished third on the team with 11 tackles for a loss.

Point of Interest: Motuapuaka started four games in place of Williams, who injured his knee late in the season. In those four games, he recorded at least 10 tackles in each of the four, and he finished the season with 54 tackles in just 12 games.

Player to Watch: Jamieon Moss played in all 13 games in 2014, but nearly all of that action came on special teams. He played well in spring practice, as defensive coordinator Bud Foster called him one of the defense's most improved players.

OVERVIEW

Tech's starters at the two inside linebacker spots appear to be set with the return of Clarke, who started all 13 games a season ago, and Motuapuaka, who made a name for himself in Williams' absence. Both played well in spring practice.

"Both Andrew and Deon had really, really good springs," Foster said. "I thought Andrew steadily improved. He could have been one of our award winners when it was all said and done. He had that kind of spring. He just improved in all areas.

"Deon was one of our award winners [Frank O. Moseley Award as the player on defense who

RETURNERS

			-
No.	Name	Class	Pos.
40	Deon Clarke	Sr.	OLB
48	Josh Eberly	r-Jr.	OLB
29	Holland Fisher	r-Fr.	OLB
38	Johnathan Galante	r-So.	OLB
56	Sean Huelskamp	r-So.	ILB
44	Carson Lydon	Fr.	ILB
18	Raymon Minor	r-Fr.	ILB
50	Jamieon Moss	r-So.	ILB
54	Andrew Motuapuaka	r-So.	ILB
35	Quinton Taylor	r-Jr.	OLB
24	Anthony Shegog	r-So.	OLB
37	Ronny Vandyke	r-Sr.	OLB
53	Trent Young	r-Fr.	ILB

NEWCOMER

Pos.

Name	Class
Tremaine Edmunds	Fr.



exhibited the most hustle during the offseason and spring workouts]. He had a really good offseason and a really good spring. I'm counting on big things from him – from both of those guys, really – but particularly Deon because this will be his senior season."

Unproven players, however, stand behind these two on the depth chart. At backer, the situation isn't quite as unsettling because Moss showed improvement, and Raymon Minor showed flashes of his immense potential this past spring.

COACH FOSTER ON THE INSIDE LINEBACKERS:

I think we're solid with our starters in Deon [Clarke] and Andrew [Motuapuaka], but there is a drop-off behind those two guys. I don't think talent is the issue, but certainly we lack experience behind those guys. We're going to need for those guys to grow up quickly and be consistent because you're only a play away from being the guy.

Coming out of spring practice, two freshmen – true freshman Carson Lydon and redshirt freshman Trent Young – were behind Motuapuaka at mike linebacker. Lydon, a touted recruit, enrolled in January and struggled some this spring.

A player to watch at mike linebacker, though, is Sean Huelskamp, who tore his ACL last fall in the Ohio State game and missed the rest of the season. He worked in some individual drills, but saw no scrimmage work in spring practice. Foster liked what he saw last season and hopes to see Huelskamp work his way into the mix.

At whip linebacker, Ronny Vandyke is looking to go out on a good note after spending much of the past two seasons dealing with injuries. He's the only proven player at the position.

"Ronny has improved, and the one thing about it, he is a big kid that can run," whip linebackers coach Cornell Brown said. "So that helps him out a lot. He has a lot of size, and he creates a tough window for quarterbacks to fit the ball in. He did a good job this spring, and he went against some good guys in Bucky [Hodges] and [Ryan] Malleck."

With only two seniors among this group, the future looks bright. But for Foster and Brown, the future is always now.

COACH BROWN ON THE WHIP LINEBACKERS:

At the end of the day, you want to be a successful team, and how do you fit in making this team successful? Everybody wants to be the starter. Everybody wants to be the headline guy. But for a team to be successful, you've got to have role players, and we have some good role players at this position. When your opportunity comes, you have to be ready to excel.

DEFENSIVE SECONDARY

Defensive backs coach Torrian Gray has been juggling a lot of players at different positions to find the right combinations. Fuller (wrist), Facyson and Greg Stroman (hamstring) all missed parts or all of spring practice, forcing Gray to put untested players in tough situations. But the one constant has been Clark, who wowed everyone with a tremendous spring.

"He had as good of a spring as anybody I can recall since I've been here," Gray said. "I'm talking about my defensive backs. He's been that sound and that solid and that consistent. He had a big-time spring."

Stroman returned to the lineup toward the end of spring practice, and Gray expects Fuller to return at full strength in August and hopes Facyson does, giving the Hokies a solid trio at cornerback. That would allow Gray to move Clark to either nickel back or free safety. Or he could keep Clark at cornerback and move someone else.

The pressing concerns are filling those free safety and rover spots. A depth chart started to emerge by the end of spring practice. C.J. Reavis, who played in 12 games as a true freshman a

HEADLINES


Key losses: Kyshoen Jarrett, Detrick Bonner

Key returnees: cornerback Kendall Fuller, cornerback Chuck Clark

Virginia Tech has the reputation of being "DBU – Defensive Backs University," but the Hokies only intercepted 12 passes a year ago, including nine by the defensive backs. Bonner led the way with three interceptions, while Fuller and **Donovan Riley** had two each.

Point of Interest: Jarrett and Bonner depart after a combined 81 career starts. Of the candidates for the starting rover and free safeties positions, none have started a game at either of those spots. Riley, who played free safety this spring, started seven games as a cornerback last season.

Player to Watch: Chuck Clark was the defensive MVP this spring and has established himself as the unit's most versatile player. Clark played cornerback in spring practice, but may end up being the Hokies' nickel back or moved to safety, pending the return of **Brandon Facyson** (broken leg). He quietly finished third on the team in tackles last year.



year ago, solidified the rover spot, with Terrell Edmunds behind him. Desmond Frye was the No. 1 free safety coming out of spring practice, with Donovan Riley behind him, but that situation is fluid heading into the season.

"I anticipate C.J. continuing to get better and being a dynamic guy at the rover spot moving forward," Gray said. "At free safety, we've had Donovan Riley and Desmond Frye rotating there.

"We've got to have a plan with the pieces of the puzzle. It may still be Chuck Clark, or we may have another guy and Chuck will be the nickel. We have different scenarios that we're going to play with, and all of it is contingent on whether we get Brandon back healthy."

Gray expects freshman Adonis Alexander and Mook Reynolds to see action this season. Reynolds may be in the mix at the nickel spot, with Alexander helping as a backup at cornerback and on special teams.

COACH GRAY ON THE SECONDARY:

Injuries build depth – and we've had some injuries. You find out a lot more about some other guys. I think it will make us a stronger unit moving forward. You don't call it [the injuries] a blessing because you don't want guys to get injured, but in some respects, we're fortunate because I think it's going to make us stronger moving forward.

RETURNERS

No.

36 12

19

22

26

23

16

17

21

6

2

3

27

Name

Adonis Alexander

Terrell Edmunds

Der'Woun Greene

Desmond Frye

Erikk Banks

Chuck Clark

Greg Jones

C.J. Reavis

Shawn Payne

Mook Reynolds

Donovan Riley

Greg Stroman

Curtis Williams

DuWayne Johnson

Adonis Williamson

Name Jahque Alleyne

NEWCOMERS

Class Pos.

CB

CB

CB

FS

DB

CB

СВ

FS

CB

CB

FS CB

FS

ROV

ROV

ROV

Fr.

Jr.

r-So.

r-Fr.

r-Jr.

r-Jr.

r-Jr.

r-Fr

So.

Fr.

Sr.

So.

r-So.

Class Pos.

Fr.

Fr.

Fr.

ACC

edia

SPECIAL TEAMS

HEADLINES


Key losses: none

Key Returnees: punter A.J. Hughes, kicker Joey Slye, snapper Eddie D'Antuono, punt returner Greg Stroman, kick returner Demitri Knowles

Slye became the first freshman to open the season as Tech's starting kicker since the 2000 season, and he fared well, hitting 20 of 28 attempts on the season. He made 20 of 24 inside of 50 yards, solidifying the spot.

Point of Interest: Hughes handled every punt last season for the Hokies, but averaged a career-worst 39.9 yards per punt. Following the season, he underwent back surgery and missed all of spring practice. The coaches hope he returns to the form he exhibited as a sophomore when he averaged 44.1 yards per punt.

Player to Watch: Travon McMillian returned kicks in the annual Maroon-Orange spring game, and head coach Frank Beamer hinted that the redshirt freshman may be the top candidate for the kickoff return position this upcoming season.



where it needs to be. If he gets that down, I could see him being a factor. I always like it when we've got competition."

At placekicker, Slye returns, but will be pushed by Carson Wise and Michael Santamaria. All three will battle for the kickoff job, too.

In the return game, Beamer expects the Hokies to be better in 2015. Greg Stroman returns after a freshman year in which he averaged 6.9 yards per return, and he returned one 88 yards for a touchdown in the spring game.

"He wants to be back there," Beamer said. "He wants to take the ball and go, and that's what you want back there. I would hope that that part of the game would continue to improve.

Beamer said he liked what he saw out of Travon McMillian, who was among a group of candidates for the kickoff return job. J.C. Coleman and Trey

Edmunds were in that group, along with fullback Steven Peoples.

The Hokies need to improve in this area – they ranked 100th nationally last season with a 19.5 average. Beamer, though, wants to see improvement in every area on special teams and for the obvious reason.

"It's the quickest way to win a game," he said.

COACH **FRANK BEAMER** ON THE **SPECIAL TEAMS**: We're really fortunate that we've got a lot of good kickers. The competition is really good.

OVERVIEW

Head coach Frank Beamer oversees many of the Hokies' special teams units and wants to see improved play in all phases this upcoming season. He expects to get Hughes back, but established a contingency plan during spring practice by having Mitchell Ludwig handle the punting.

"Ludwig had a good spring, and he's a very capable punter," Beamer said. "I really expect competition between he and A.J. next fall. He needs to be more consistent in putting the ball

RETURNERS					
Name	Class	Pos.			
Eddie D'Antuono	r-Jr.	LS			
Mitchell Ludwig	Jr.	P/PK			
Michael Santamaria	r-Fr.	PK			
Joey Slye	So.	PK			
Colton Taylor	r-So.	LS			
Carson Wise	r-Fr.	PK			
	Name Eddie D'Antuono Mitchell Ludwig Michael Santamaria Joey Slye Colton Taylor	NameClassEddie D'Antuonor-Jr.Mitchell LudwigJr.Michael Santamariar-Fr.Joey SlyeSo.Colton Taylorr-So.			

POWER 5 LEADERS MOST TAKEAWAYS, 1996-PRESENT

1. 556 USC

- 2. 538 Florida State
- 3. 528 Oregon
- 4. 527 Virginia Tech
- 5. 513 Florida

POWER 5 LEADERS MOST SACKS, 1996-PRESENT

- 1. 723.0 Virginia Tech
- 2. 696.0 USC
- 3. 678.0 Florida State
- 4. 647.0 Ohio State
- 5. 639.0 Nebraska

MOST 10-WINS SEASONS POWER 5, 1995-PRESENT

1. 15 Ohio State

2. 13 Virginia Tech 3. 12 Oklahoma

DEPTH CHART (as of June 1; preseason depth chart is subject to change)

Offense (Pro-Set/Multiple)

Olit	SUPE	(FIO-Set/Huitiple)				Dele
SE	1	Isaiah Ford	6-1	180	So.	DE
	81	Kevin Asante	6-0	189	r-Sr.	
TE	88	Ryan Malleck	6-5	245	r-Sr. AND	DT
	7	Bucky Hodges	6-6	249	r-So.	
LT	71	Jonathan McLaughlin	6-5	310	Jr.	DT
	69	Yosuah Nijman	6-7	265	Fr.	
LG	57	Wyatt Teller	6-6	295	r-So.	DE
	67	Parker Osterloh	6-8	343	r-So.	
С	64	Eric Gallo	6-2	293	So.	LB
	79	Tyrell Smith	6-4	280	Fr.	
RG	72	Augie Conte	6-6	297	r-Jr.	LB
	75	Alston Smith	6-2	294	r-Jr.	
RT	77	Wade Hansen	6-5	300	r-Sr.	OLB
	52	Darius Redman	6-4	285	r-Sr.	
ΤВ	4	J.C. Coleman	5-7	190	Sr.	ROV
	14	Trey Edmunds	6-1	225	r-Jr.	
FB	45	Sam Rogers	5-10	220	Jr.	CB
	32	Steven Peoples	5-9	214	Fr.	
QB	12	Michael Brewer	6-0	200	r-Sr.	FS
	9	Brenden Motley	6-4	228	r-Jr.	
FL	5	Cam Phillips	6-1	196	So.	CB
	80	Demitri Knowles	6-1	177	r-Sr.	

Defense (4-2-5)

Dere	ense	(4-2-5)			
DE	90	Dadi L'homme Nicolas	6-4	231	r-Sr.
	99	Vinny Mihota	6-5	270	r-Fr.
DT	96	Corey Marshall	6-2	262	r-Sr.
	60	Woody Baron	6-1	265	Jr.
DT	92	Luther Maddy	6-1	293	r-Sr.
	95	Nigel Williams	6-2	288	r-Jr.
DE	4	Ken Ekanem	6-3	243	r-Jr.
	43	Seth Dooley	6-5	242	r-So.
LB	54	Andrew Motuapuaka	6-0	223	r-So.
	44	Carson Lydon	6-2	241	Fr.
LB	40	Deon Clarke	6-2	213	Sr.
	50	Jamieon Moss	6-1	211	r-So.
OLB	37	Ronny Vandyke	6-3	215	r-Sr.
	29	Holland Fisher	6-1	180	r-Fr.
ROV	21	C.J. Reavis	6-1	205	So.
	22	Terrell Edmunds	6-2	195	r-Fr.
СВ	19	Chuck Clark	6-0	206	Jr.
	31	Brandon Facyson	6-2	191	r-So.
FS	26	Desmond Frye	6-2	196	r-Jr.
	2	Donovan Riley	5-11	210	Sr.
СВ	11	Kendall Fuller	6-0	197	Jr.
	3	Greg Stroman	6-0	160	So.

Specialists

Specialists	i				
Р	27	A.J. Hughes	6-1	195	Sr.
	30	Mitchell Ludwig	5-11	194	Jr.
FG/PAT	46	Joey Slye	5-10	221	So.
	35	Carson Wise	5-9	160	r-Fr.
Punt Snap	59	Eddie D'Antuono	6-6	267	r-Jr.
	65	Colton Taylor	6-0	221	r-So.
FG/PAT Snap	59	Eddie D'Antuono	6-6	265	r-So.
	65	Colton Taylor	6-0	221	r-So.FG/
PAT Hold	86	C.J. Carroll	5-7	163	r-Fr.
	27	A.J. Hughes	6-1	195	Sr.
КО	30	Mitchell Ludwig	5-11	194	Jr. OR
	46	Joey Slye	5-10	221	So.
KR	34	Travon McMillian	6-0	194	r-Fr.
	4	J.C. Coleman	5-7	190	Sr.
PR	3	Greg Stroman	6-0	160	So.
	6	Mook Reynolds	6-0	172	Fr.

LETTERWINNERS AND RETURNING STARTERS FOR 2015

LETTERWINNERS/STARTERS RETURNING (50/16)⁺

OFFENSE (25/8)

		2014	Career
Pos	Name	Starts	Starts
WR	Isaiah Ford	11	11
WR	Demitri Knowles	0	10
WR	Charley Meyer	0	3
WR	Deon Newsome	0	0
WR	Cam Phillips	9	9
TE	^Kalvin Cline	0	7
TE	Bucky Hodges	11	11
TE	Ryan Malleck	12	19
TE	^Darius Redman	0	1
ТВ	Joel Caleb	0	1
ТВ	J.C. Coleman	2	9
ТВ	Trey Edmunds	0	10
ТВ	Shai McKenzie	0	0
ТВ	Marshawn Williams	8	8
FB	Sam Rogers	6	8
FB/TB	^Jerome Wright	0	0
QB	Michael Brewer	13	13
QB	Brenden Motley	0	0
OT/OG	Augie Conte	10	10
OT	Wade Hansen	3	3
OG	^Alston Smith	0	0
OG	Wyatt Teller	6	6
OT	Jonathan McLaughlin	9	22
С	Eric Gallo	0	0
С	^Jack Willenbrock	0	0

DEFENSE (25/8)

		2014	Career
Pos.	Name	Starts	Starts
DE	Seth Dooley	0	0
DE	Ken Ekanem	13	13
DE	Melvin Keihn	0	0
DE	Dadi Nicolas	13	14
DT	Woody Baron	2	2
DT	^Luther Maddy	4	33
DT	Corey Marshall	10	15
DT	Ricky Walker	0	0
DT	Nigel Williams	11	11
ILB	Drew Burns	0	0
ILB	Deon Clarke	13	13
ILB	Sean Huelskamp	0	0
ILB	Jamieon Moss	0	0
ILB	Andrew Motuapuaka	4	4
OLB	Ronny Vandyke	0	2
CB/NB	Chuck Clark	12	14
CB	^Brandon Facyson	3	12
CB	Kendall Fuller	13	25
CB/NB	Donovan Riley	7	7
CB	Greg Stroman	1	1
ROV	Greg Jones	0	0
FS	^Desmond Frye	0	0
FS	Der'woun Greene	1	1
FS	C.J. Reavis	0	0
FS	Anthony Shegog	0	0

SPECIALISTS (4/3)

		2014	Career
Pos.	Name	Starts	Starts
Р	A.J. Hughes	13	39
РК	Joey Slye	13	13
KO	Mitchell Ludwig	6	14
SN	Eddie D'Antuono	13	26

. . . .

LETTERWINNERS/STARTERS LOST (18/6)⁺

...

OFFENSE (11/3)

		2014	Career	
Pos.	Name	Starts	Starts	
WR	Willie Byrn	3	10	
WR	Joshua Stanford	1	15	
WR	^Carlis Parker	0	1	
ТВ	Daniel Dyer	0	0	
FB	Greg Gadell	0	0	
FB	Griffin Hite	0	0	
QB	Mark Leal	0	0	
OG	Caleb Farris	11	29	
OT	Laurence Gibson	13	19	
OG	Ross Ward	0	0	
С	*David Wang	13	36	
DEFENSE	(7/3)			
		2014	Career	
Pos.	Name	Starts	Starts	
DE	Dewayne Alford	0	0	
ILB	Chase Williams	9	10	
ILB	Dahman McKinnon	0	0	
OLB	Derek Di Nardo	4	4	
OLB	Josh Trimble	0	5	
ROV	Kyshoen Jarrett	12	34	
FS	Detrick Bonner	13	43	
SPECIALISTS (2/0)				
		2014	Career	

		2014	Career	
Pos.	Name	Starts	Starts	
PK	Michael Branthover	2	16	
SN	Joe St. Germain	0	18	

2014 starters listed in **bold**

⁺ specialists not included in total starters

^ a previous letterwinner who did not letter in 2014

* started 10 games at OG in 2012

FRANK BEAMER'S COACHING "FOREST" BLACKSBURG & BEYOND

Some head coaches have developed trees with multiple branches. A virtual forest of current collegiate and professional coaches have either played for, or coached with Frank Beamer, including many who have done both. Here is a look at some of the most notable members of the sprawling coaching fraternity spawned by Beamer.

TONY BALL

LSU wide receivers coach Virginia Tech (coach - 1998-2005)

SHANE BEAMER Virginia Tech associate head coach/running backs Virginia Tech (player - 1995-99), (coach - 2011-present)

MALCOLM BLACKEN Washington (NFL) Dir. of Player Development; 13-year NFL coach Virginia Tech (player – 1984-88)

CORNELL BROWN Virginia Tech outside LBs/asst. def. line coach; seven-year NFL player Virginia Tech (player - 1993-96), (coach - 2006-07; 2011-present)

RICKEY BUSTLE North Carolina A&T offensive coordinator/quarterbacks coach Virginia Tech (coach – 1987-93; 1995-2001)

IKE CHARLTON Ottawa Redblacks (CFL) defensive backs coach; four-year NFL player Virginia Tech (player – 1997-99)

EUGENE CHUNG Kansas City Chiefs asst. offensive line coach; six-year NFL coach Virginia Tech (player - 1987-91)

MICHAEL CLARK Bridgewater head coach (21st season) Murray State (coach - 1980-85); Virginia Tech (1988-92) BRIAN CRIST Youngstown State wide receivers coach; won FCS title at UMass Virginia Tech (coach – 1994-95)

BUD FOSTER Virginia Tech defensive coordinator; 37th season with Beamer in 2015 Murray State (player – 1977-80), (coach – 1981-86); Virginia Tech (1987-present)

MARCUS GILDERSLEEVE Austin Peay wide receivers coach; former Nebraska-Omaha asst. Virginia Tech (player – 1995-99)

TODD GRANTHAM Louisville defensive coordinator; 11-year NFL assistant coach Virginia Tech (coach - 1990-95)

JOHN GRAVES Washington State assistant football strength and conditioning coach Virginia Tech (player 2007-10), (coach 2012-<u>13)</u>

KEITH GRAY Eagles asst. strength & conditioning coach; four-year NFL coach Virginia Tech (player – 1991-94)

TORRIAN GRAY Virginia Tech defensive secondary coach; three-year NFL player Virginia Tech (player - 1992-96), (coach - 2006-present)

JEFF GRIMES LSU offensive line coach; former assistant at Auburn, BYU, Boise State Virginia Tech (coach – 2013)

CHAD GRIMM Washington (NFL) defensive quality control coach; six-year NFL coach Virginia Tech (player – 2003-06)

JUSTIN HARPER

Virginia State wide receivers coach; three-year NFL player Virginia Tech (player – 2004-07)

KEITH JONES Navy secondary coach - entering 15th season with Midshipmen Murray State (coach - 1981-86); Virginia Tech (1987-93)

STEVE MARSHALL N.Y. Jets offensive line coach; eight-year NFL coach Murray State (coach – 1985-86); Virginia Tech (1987-1992)

ANTHONY MIDGET Texans defensive backs coach; former assistant at Penn State Virginia Tech (player - 1996-99), (coach - 2007)

JAMES MILLER Reinhardt University offensive line coach Virginia Tech (player - 2000-04), (coach - 2006-07)

AARON MOOREHEAD Texas A&M wide receivers coach; five-year NFL player Virginia Tech (coach - 2013-14)

CURT NEWSOME Emory & Henry head coach; won FCS national title at James Madison Virginia Tech (coach – 2006-12)

MIKE O'CAIN East Tennessee State offensive coordinator; former N.C. State head coach Murray State (coach - 1981-84); Virginia Tech (2006-12)

J.C. PRICE Marshall defensive tackles coach; drafted by Panthers in 1996 Virginia Tech (player - 1992-95); coach (1997-98, 2002-03) BRENT PRY Penn State asst. head coach/co-defensive coordinator/linebackers coach Virginia Tech (coach - 1995-98)

KEVIN SHERMAN Pitt wide receivers coach; 24-year coaching veteran Virginia Tech (coach - 2006-12)

GREG SHOCKLEY Christopher Newport University quarterbacks/special teams coach Virginia Tech (player – 1997-99), (coach – 2000-02)

NICK SORENSEN Seahawks assistant – special teams; 10-year NFL playing career Virginia Tech (player – 1997-2000)

LORENZO WARD South Carolina co-defensive coordinator; former NFL assistant Virginia Tech (coach - 1999-2005)

TODD WASHINGTON Ravens asst. offensive line coach; eighth-year NFL playing career Virginia Tech (player - 1994-97)

CHARLEY WILES Virginia Tech defensive line coach; 26th season with Beamer in 2015 Murray State (player - 1983-86); Virginia Tech (coach -1987-88; 1996-present)

RON ZOOK

Packers special teams coach; former Florida & Illinois head coach Murray State (asst. coach - 1978-80); Virginia Tech (coach - 1987)

HEAD COACH FRANK BEAMER

COACH HAS LED HOKIES TO 22 CONSECUTIVE BOWL APPEARANCES

When Frank Beamer accepted the job as head football coach at his alma mater in 1987, his goal was for the Virginia Tech football program to reach a consistent level of excellence. The Hokies have come a long way since then, and, along the way, Beamer has become one of the most respected and successful coaches on the college football scene. Now in his 29th campaign in Blacksburg, Beamer is the winningest active coach in the FBS with 273 career wins.

Last year, Tech handed eventual national champion Ohio State its lone loss and capped its 22nd-straight winning season with a victory over Cincinnati in the Military Bowl.

Under Beamer, Tech football has enjoyed unprecedented success with 22 consecutive bowl appearances, four ACC titles, five ACC Coastal Division crowns, three BIG EAST Conference titles, six BCS appearances, two "major" bowl victories and a trip to the national championship game. Under his guidance, the Hokies have finished in the Top 20 in 16 of the past 22 seasons, including four top-10 finishes during the past 11 years.

The Hokies couldn't have asked for anyone better to guide their football program into the ACC. In 2004 – Tech's first season in the league – Beamer and his staff led a young team picked to finish sixth in the league to an ACC title and a BCS Bowl. That team also won the league's 2004 Fall Sportsmanship Award for football, yet another tribute to the program Beamer and his staff have built. A year later, the Hokies produced an 11-2 record, won the ACC Coastal Division title, earned a spot in the inaugural league championship contest and appeared in a bowl game. Beamer was named the ACC Coach of the Year both seasons.

After the 2006 squad went 10-3 with a bowl appearance, Beamer's 2007 Tech team won the conference title and played Kansas in the Orange

Bowl. Beamer was named the 2007 Southeast Coach of the Year by *Sports Unlimited* and was a finalist for both the Paul "Bear" Bryant and Eddie Robinson Coach of the Year awards. The Hokies went 11-3 and finished ninth in the final national polls.

The 2008 season may have been Beamer's finest effort as he took one of the youngest teams in his tenure, played one of the toughest schedules and, despite several setbacks and disappointing losses, led the Hokies to an ACC title and a 20-7 win over Cincinnati in the Orange Bowl. In 2009, the Hokies kept rolling, winning 10 games including an impressive victory over Tennessee in the Chick-fil-A Bowl.

In 2010, after an unexpected 0-2 start, he led Tech to 11 wins, an ACC title and a berth in the Orange Bowl to cap off another impressive season. He was also named the winner of the inaugural Joseph V. Paterno Coach of the Year Award, recognizing Beamer for his team's performance on the field, in the classroom and in the community.

In 2011, Beamer led the Hokies to 11 wins and an appearance in the ACC championship game after capturing another Coastal Division crown. The Hokies finished with an 11-3 overall mark, including a berth in the Sugar Bowl against Michigan, Tech's eighth "major" bowl game appearance. In 2012, the Hokies won their final three games, including a victory over Rutgers in the Russell Athletic Bowl, to finish with their 20thstraight winning season and in 2013, Beamer led Tech to a berth in the Sun Bowl after the Hokies won eight games in the regular season.

Beamer, who was the consensus National Coach of the Year in 1999, is the active leader among Division I FBS coaches in victories with 273 wins over 34 seasons as a head coach. Now in his 29th year at the Tech helm, his overall record with the Hokies stands at 231-115-2. He became Tech's winningest football coach during the 1997 campaign. Counting six years as head coach at Murray State prior to joining the Hokies, Beamer's overall record is 273-138-4.

A spot in the Sugar Bowl to play top-ranked Florida State for the national championship focused widespread attention on Virginia Tech and its football program following the 1999 season. Although the Hokies fell short in their bid for the national title, they proved that they belong among the top teams in the college ranks.

For his part in the Hokies' magical 1999 season, Beamer earned eight national coach of the year awards. He was named the Bobby Dodd Coach of the Year, the GTE Coach of the Year, the Eddie Robinson Coach of the Year, the Paul 'Bear' Bryant Coach of the Year, The Associated Press Coach of the Year, the Walter Camp Football Foundation/ Street & Smith's Coach of the Year, the Maxwell Football Club Coach of the Year and the Woody Hayes Coach of the Year. He also was named the BIG EAST Conference Coach of the Year for the third time.

Tech won the BIG EAST title in 1995 and 1999 and shared it in '96. Beamer was voted BIG EAST Coach of the Year by the league's coaches each of those seasons.

There have been plenty of other accolades for the Hokies' coach. Prior to the 2005 season, a Seattle Times poll of more than 40 coaches voted Frank Beamer as the current head coach for whom they had the most respect. When BIG EAST Conference football celebrated its first 10 years of existence in 2000, Beamer was voted the Coach of the Decade by the league's media. In 1997, he was inducted into The Virginia Tech Sports Hall of Fame.

The rise of the Tech football program has made Beamer a man in demand. It has opened doors

STAFF

Outlook

PERSONAL

Hometown: Hillsville, Va. Wife: former Cheryl Oakley Children: Shane, Casey

EDUCATION

High School: Hillsville High School (1965) College: Virginia Tech (1969) Postgraduate: Radford University (1972)

PLAYING EXPERIENCE

Virginia Tech (1966-68)

COACHING EXPERIENCE

CUACHIN	IG EXPERIENCE
1972	Graduate Assistant, Maryland
1973-76	Assistant Coach, The Citadel
1977-78	Defensive Coordinator, The Citadel
1979-80	Defensive Coordinator, Murray State
1981-86	Head Coach, Murray State
	1981 (8-3)
	1982 (4-7)
	1983 (7-4)
	1984 (9-2)
	1985 (7-3-1)
	1986 (7-4-1) Ohio Valley co-champion
Record a	t Murray State: 42-23-2 (six years)
1987-	Hand Conch Virginia Tach
1987-	Head Coach, Virginia Tech 1987 (2-9)
	1988 (3-8)
	1989 (6-4-1)
	1990 (6-5)
	1991 (5-6)
	1992 (2-8-1)
	1993 (9-3) Independence Bowl champion
	1994 (8-4) Gator Bowl
	1995 (10-2) BIG EAST champion, Sugar Bowl champion
	1996 (10-2) BIG EAST co-champion, Orange Bowl
	1997 (7-5) Gator Bowl
	1998 (9-3) Music City Bowl champion
	1999 (11-1) BIG EAST champion, Sugar Bowl
	2000 (11-1) Gator Bowl champion
	2001 (8-4) Gator Bowl
	2002 (10-4) San Francisco Bowl champion
	2003 (8-6) Insight Bowl

2004 (10-3) ACC champion, Sugar Bowl 2005 (11-2) ACC Coastal champion, Gator Bowl champion 2006 (10-3) Chick-fil-A Bowl 2007 (11-3) ACC champion, Orange Bowl 2008 (10-4) ACC champion, Orange Bowl champion 2009 (10-3) Chick-fil-A Bowl champion 2010 (11-3) ACC champion, Orange Bowl 2011 (11-3) ACC Coastal champion, Sugar Bowl 2012 (7-6) Russell Athletic Bowl champion 2013 (8-5) Sun Bowl 2014 (7-6) Military Bowl champion Record at Virginia Tech: 231-115-2 (28 years) Overall head coaching record: 273-138-4 (34 years) **BOWL/PLAYOFF EXPERIENCE** Player 1966 Liberty (Virginia Tech vs. Miami) 1968 Liberty (Virginia Tech vs. Mississippi) Coach 1979 Division I-AA Playoffs (Murray State, semifinals) 1993 Independence (vs. Indiana) 1994 Gator (vs. Tennessee) 1995 Sugar (vs. Texas) 1996 Orange (vs. Nebraska) 1997 Gator (vs. North Carolina) 1998 Music City (vs. Alabama) 1999 Sugar (vs. Florida State [national championship]) 2000 Gator (vs. Clemson) 2001 Gator (vs. Florida State) 2002 San Francisco (vs. Air Force) 2003 Insight (vs. California) 2004 Sugar (vs. Auburn) 2005 Gator (vs. Louisville) 2006 Chick-fil-A (vs. Georgia) 2007 Orange (vs. Kansas) 2008 Orange (vs. Cincinnati) 2009 Chick-fil-A vs. Tennessee) 2010 Orange (vs. Stanford) 2011 Sugar (vs. Michigan) 2012 Russell Athletic (vs. Rutgers) 2013 Sun (vs. UCLA) 2014 Military (vs. Cincinnati)

to places he may never have dreamed of as a youngster growing up in Southwest Virginia.

In September 2000, Beamer was invited to the White House where he joined a select group that stood in the Rose Garden behind then-President Bill Clinton as he made remarks on the Conservation and Reinvestment Act. Beamer was one of the keynote speakers at the American Football Coaches Association Convention in 2000; and, in April 2001, he joined former Prime Minister of Great Britain Lady Margaret Thatcher as one of the featured speakers at SUCCESS 2001, one of the nation's most popular business seminars.

In April 2004, Beamer was presented with a Humanitarian Award by the National Conference for Community and Justice for his contributions to fostering justice, equity and community in the Roanoke Valley. An avid NASCAR fan, Beamer has been the official starter for races at Bristol Motor Speedway and Richmond International Raceway.

In 1990, Beamer received a new contract and a substantial pay raise. He refused the raise, however, until a time that all classified and faculty employees of the university could have the same opportunity for pay raises. Most state salaries had been frozen at the time. When offered a pay increase in 2006, he did not sign the agreement until his assistant coaches were taken care of first.

Another indication of Beamer's love for the university came on the night he was inducted into The Virginia Tech Sports Hall of Fame. He called it the biggest honor of his entire career. With the induction, he became the first active coach at the university to be honored in that fashion.

The 68-year-old Beamer, the first alumnus to guide the Hokies since the 1940s, took over the Tech reins from Bill Dooley in January 1987. He began work a few days after the Hokies had beaten North Carolina State in the Peach Bowl. It took a while for him to get the Hokies moving in the right direction because the football program was hit with NCAA sanctions at the time.

But everything came together in the 1990s. The Techmen finished 9-3 in 1993 after beating Indiana, 45-20, in a wild Independence Bowl game. Tech followed up with an 8-4 season in 1994, losing to Tennessee, 45-23, in the Gator Bowl.

The Tech teams in 1995 and 1996 were among

the best in school history. The 1995 team swept the BIG EAST Conference championship outright, and the 1996 club tied for the title with Syracuse and Miami.

The 1995 team was 9-2 during the regular season and then came up with a stirring 28-10 victory over Texas in the Sugar Bowl. The 1996 team went 10-1 during the regular season and lost to powerful Nebraska, 41-21, in the Orange Bowl after giving the Cornhuskers a fierce battle for three quarters.

The Hokies fell to 7-5 in 1997 and were beaten badly by North Carolina in the Gator Bowl, 42-3. But they came right back with a 9-3 mark in 1998 that included an impressive 38-7 victory over Alabama in the inaugural Music City Bowl in Nashville, Tenn.

The two winningest seasons in school history followed in 1999 and 2000 with the Hokies posting back-to-back 11-1 records. Tech registered its first-ever 11-0 regular-season record in '99 before losing its national championship battle with FSU.

In 2000, the Hokies' only blemish was a loss at Miami in the ninth game of the season. Both seasons, Tech climbed as high as No. 2 in The

STABILITY AT THE TOP EQUALS SUCCESS


One of the keys to the continuing success of Virginia Tech football has been the stability of the program. That stability begins at the top with head coach Frank Beamer, whose 28 years at the Hokie helm have helped the program develop a sense of the stability and consistency currently enjoyed by just a handful of other Division I-A schools. None of the 127 FBS head football coaches has been at their current schools consecutively longer than Beamer, who enters his 29th season at the helm of the Hokies.

COACHING EXCELLENCE

Virginia Tech defensive coordinator Bud Foster won the prestigious Broyles Award as the nation's top assistant coach following the 2006 season. Foster was a finalist for the award in 1999, 2001 and 2005. He was also named the No. 1 defensive coordinator in Division I-A by rivals.com prior to the 2005 season.

THE HIGHEST COMPLIMENT

In a Seattle Times poll of more than 40 Division I-A head football coaches prior to the 2005 season, Virginia Tech's Frank Beamer was picked as the most respected coach among current I-A head coaches.



Coach Frank Beamer reads to youngsters to promote the power of reading and literacy across the commonwealth of Virginia through Herma's Readers, a non-profit organization he formed as a tribute to his late mother, Herma Beamer.



NCAA LEADERS ACTIVE CAREER COACHING WINS

Minimum five years as FBS head coach; record at four-year colleges only

Coach	School	Years	Won	Lost	Tied
1. Frank Beamer	Virginia Tech	34	273	138	4
2. Steve Spurrier	South Carolina	25	226	85	2
3. Brian Kelly	Notre Dame	24	216	77	2
4. Dennis Franchione	Texas State	29	210	117	2
5. Bill Snyder	Kansas State	34	187	87	1
6. Gary Pinkel	Missouri	24	186	102	3



Associated Press poll, finishing No. 2 in '99 and No. 6 in 2000. The Hokies climbed as high as No. 5 in the 2001 AP poll and finished 18th. In 2002, Tech was ranked as high as No. 3 in the AP poll after posting consecutive wins over nationally ranked LSU (14th), Marshall (16th) and Texas A&M (19th). The Hokies' youthful team finished the season ranked 18th.

During the 2003 season, the Hokies ended No. 2 Miami's 39-game regular-season winning streak with a 31-7 victory. The 'Canes were the highest-ranked opponent Tech had ever beaten on the gridiron. The Hokies climbed as high as No. 3 in the polls before falling victim to inconsistent play during the final month of the season. Still, Tech earned eight wins for the 10th time in 11 seasons.

The 2004 season saw the Hokies bounce back to win their last eight games of the regular season, including victories against three nationally ranked teams – No. 6 West Virginia, No. 16 Virginia and No. 9 Miami.

Beamer's early Tech teams also registered many exciting victories. One of the most impressive came in 1990 when the Hokies capped the year with a 38-13 victory over archrival Virginia. During the 1989 season, Tech knocked off ninth-ranked West Virginia, 12-10, in Morgantown.

During his undergraduate days at Tech, Beamer started three years as a cornerback and played on the Hokies' 1966 and 1968 Liberty Bowl teams.

He received a B.S. in distributive education from Tech in 1969 and a master's in guidance from Radford in 1972. Then came the start of the Beamer coaching career.

He began as an assistant at Radford High School from 1969 through 1971. Then, after one season as a graduate assistant at the University of Maryland, he went to The Citadel where he worked five seasons under Bobby Ross and one year under Art Baker. His last two years at The Citadel, Beamer was the defensive coordinator. In 1979, he went to Murray State as the defensive coordinator under Mike Gottfried. He was named head coach at MSU in 1981 and went on to compile a six-year record of 42-23-2.

The Tech coach was born in Mt. Airy, North Carolina, and grew up in Hillsville, Virginia. At Hillsville High, he earned 11 varsity letters as a three-sport athlete in football, basketball and baseball.

Beamer is married to the former Cheryl Oakley of Richmond, Virginia. They have two children, Shane, a former member of his dad's football team at Tech and now the associate head coach at Virginia Tech; and daughter Casey, a 2003 graduate of Tech. He has two granddaughters, Sutton and Olivia, and a grandson, Hunter, children of Shane and his wife, Emily. He also has a grandson, Hudson, son of Casey and her husband, Canaan.

ACCOMPLISHMENTS

Frank Beamer, the first Tech alumnus to guide the Hokies' football program since the 1940s, has won more games at Tech than any other head football coach. Prior to Beamer, no other grid coach in Virginia Tech history had served more than 10 seasons as head coach. Beamer is also the most-tenured active FBS head coach, having been at his current school consecutively longer than any other coach in the nation.

With last season's visit to the Military Bowl, head coach Frank Beamer has led the Hokies to 22 straight bowl games, making him one of four coaches all-time in college football history to accomplish that.

NATIONAL COACH OF THE YEAR

Coach Frank Beamer was tabbed the consensus national football coach of the year for 1999 after leading the Hokies to an 11-0 regular season and a berth in the national championship game.

UNDER THE DIRECTION OF COACH BEAMER AND HIS STAFF, THE HOKIES HAVE ...

- played for the national championship for the first time in school history.
- become one of only two Division I schools to go to bowl games each of the last 22 seasons (longest active streak per NCAA).
- become one of only six programs in college football *history* to go to a bowl in at least 20 straight years, Nebraska (35), Michigan (33), Florida State (33), Alabama (25), Florida (22) and Tech (22; active).
- earned seven conference titles and eight "major" bowl bids in a 22-year span.
- become one only four teams in the history of the Division I level to produce 10 or more wins eight seasons or more in a row.
- compiled a school-record streak in the Associated Press Top 25 Poll at 84 consecutive weeks.
- posted 11 wins in a season for the first time.
- registered the program's first back-to-back 11-win seasons.
- produced the school's first 11-0 regular-season record in football.
- won Sugar Bowl and Orange Bowl titles.
- won four Atlantic Coast Conference titles.
- won an ACC Championship in their first season of competition.
- played in five ACC Championship games.
- produced the ACC Coach of the Year and Player of the Year during their inaugural ACC season.
- become the first team in BIG EAST history to win all the league's major awards in the same season.
- earned the highest national rankings in school football history, including five top 10 finishes and back-to-back top six finishes.



- won more games (231) than under any other coaching staff in school history.
- been to five times as many bowl games (22) than under any other staff.
- won more bowl games (10) than under any other coaching staff.
- posted 22 straight seasons of seven or more wins for the first time in school history.
- had 210 of their last 243 games televised (86.4%).
- compiled a 156-62 record in televised games since the start of the 1995 season.
- blocked more kicks in the 1990s than any other Division I-A team.
- become one of only eight FBS schools ever to lead the nation in both scoring offense and defense in the same season.
- had at least one player from every defensive position score a touchdown.
- produced a No. 1 pick in the National Football League draft.
- had 93 players taken in the NFL Draft and more than 185 players sign with NFL teams.
- had two players who entered the program as walk-ons drafted in the top four rounds of the NFL draft.
- had 19 different players earn AP All-America honors over the past 17 seasons.
- had players win 16 major conference individual awards in the past 17 years, including three in 2011.

FOR INFORMATION ON BEAMERBALL SEE PAGES 140-142

NOTABLE PLAYERS COACHED

Scot Loeffler

Logan Thomas, Cardinals

- Tom Brady (Michigan), Patriots; Four-time Super Bowl Champion
- Tim Tebow (Florida), Broncos; Eagles; Heisman Trophy Winner, All-American
- Chad Henne (Michigan), Jaguars

Shane Beamer

- David Wilson, Giants; All-American, ACC Player of the Year
- Anthony Dixon (Mississippi State), 49ers, Bills; All-SEC
- Antonio Allen (South Carolina), Jets; All-SEC
- Captain Munnerlyn (South Carolina), Panthers, Vikings; All-SEC
- Spencer Lanning (South Carolina), Browns

Zohn Burden

- Antonio Vaughan (Old Dominion), All-Conference USA
- Tre Gray (Richmond), FCS All-American
- Larry Pinkard (Old Dominion)
- Nick Mayers (Old Dominion); FCS All-American

Stacy Searels

- Laurence Gibson, Cowboys
- Trey Hopkins (Texas), Bengals; All-Big 12
- Donald Hawkins (Texas), Cowboys, Dolphins; All-Big 12
- Stephen Peterman (LSU), Cowboys, Lions
- Ben Wilkerson (LSU), Bengals, Falcons; 2004 Rimington Award Winner, All-American
- Andrew Whitworth (LSU), Bengals; All-American, Pro Bowler, All-Pro

Bryan Stinespring

- Duane Brown, Texans; All-Pro, Pro Bowler
- Jake Grove, Raiders, Dolphins; 2003 Rimington Award Winner, All-American
- Blake DeChristopher, 2011 Jacobs Blocking Trophy Winner
- Will Montgomery, Panthers, Jets, Redskins, Broncos, Bears; All-ACC

TECH OFFENSE

"The 2015 season is an incredible opportunity for our team and our offensive unit. We must as an offense handle what we call the 'no talent issues' to have success this fall. Great leadership, playing relentless, being disciplined, handling pressure, playing tough, understanding our assignments, playing smart and finishing are all areas that we must be tremendous in. All of the traits listed above do not require 'talent' to excel in those areas. There must be a tremendous urgency Sunday through Friday to practice every rep as if we are playing in the ACC Championship. This unit will have a chance to help our team win if we handle the 'no talent issues', and prepare like champions on a daily basis."

Scot Loeffler

Offensive Coordinator and Quarterbacks Coach





Tim Tebow

Tom Brady

STAFF

SCOT LOEFFLER

OFFENSIVE COORDINATOR AND QUARTERBACKS COACH

THE COACH LOEFFLER FILE

PERSONAL

Hometown: Barberton, Ohio Wife: former Amie Roland Children: Luke, Alexis, Mary Elizabeth

EDUCATION

High School: Barberton High School College: Michigan (1998)

PLAYING EXPERIENCE Michigan (1993-96)

COACHING EXPERIENCE

1996-97	Michigan (student assistant)
1998-99	Michigan (graduate assistant)
2000-01	Central Michigan (quarterbacks)
2002-07	Michigan (quarterbacks)
2008	Detroit Lions (quarterbacks)
2009-10	Florida (quarterbacks)
2011	Temple (offensive coordinator/ quarterbacks)
2012	Auburn (offensive coordinator/ quarterbacks)
2013-15	Virginia Tech (off. coordinator/ quarterbacks)

BOWL EXPERIENCE

- Player
- 1993 Hall of Fame (Michigan vs. NC State)
- 1994 Holiday (Michigan vs. Colorado State)
- 1995 Alamo (Michigan vs. Texas A&M)
- 1996 Outback (Michigan vs. Alabama)

Coach

- 1997 Rose (Michigan vs. Washington State) *national championship team*
 1998 Citrus (Michigan vs. Arkansas)
- 1999 Orange (Michigan vs. Alabama)
- 2002 Outback (Michigan vs. Florida)
- 2003 Rose (Michigan vs. Southern Cal)
- 2004 Rose (Michigan vs. Texas)
- 2005 Alamo (Michigan vs. Nebraska)
- 2006 Rose (Michigan vs. Southern Cal) 2007 Capital One (Michigan vs. Florida)
- 2009 Sugar (Florida vs. Cincinnati)
- 2010 Outback (Florida vs. Penn State)
- 2011 New Mexico (Temple vs. Wyoming)
- 2013 Sun (vs. UCLA)
- 2014 Military (vs. Cincinnati)

Scot Loeffler, in his third year as Virginia Tech's offensive coordinator, brings 17 years of coaching experience on the collegiate and NFL levels to the Hokies' staff. Loeffler, who served as offensive coordinator and quarterbacks coach at Auburn in 2012 and in the same role at Temple in 2011, has tutored seven college quarterbacks who went on to play in the NFL: Tom Brady, Tim Tebow, Brian Griese, Chad Henne, Drew Henson, John Navarre and Logan Thomas.

In Loeffler's first year in Blacksburg, Thomas finished off a stellar career by breaking career records for passing yards, attempts, touchdown passes and rushing touchdowns by a quarterback and a young wide receiving trio became the first group of receivers in program history to each record 40 or more receptions in a season. Thomas was drafted in the fourth round of the 2014 NFL Draft by Arizona. In 2014, Michael Brewer set new school records for completions and and attempts, throwing for 2,692 yards.

At Auburn, his pro-style offense produced a 1,000-yard rusher in Tre Mason, who started six games after mid-season. Under Loeffler, Mason became the first non-QB to lead Auburn in total offense for a season since Bo Jackson in 1985.

At Temple, Loeffler guided the 9-4 Owls' offense that was seventh nationally in rushing averaging 256.5 yards per game and 39th nationally in scoring (30.6 ppg). Running back Bernard Pierce was sixth nationally in rushing, averaging 123.4 yards a game.

Loeffler spent the 2009 and 2010 seasons at Florida as the quarterbacks coach. He led a Florida quarterback unit that led the nation in pass efficiency (167.3) in 2009, after they passed for 3,305 yards for 28 touchdowns with just five interceptions. In his first season at Florida, the Gators ranked second in the SEC in passing offense with an average of 236.1 yards per game. Loeffler guided Tim Tebow in his final season at Florida, during which he passed for 2,895 yards and 21 touchdowns, finishing his senior year with a passing efficiency of 164.17. Tebow left Florida with five NCAA, 14 SEC and 28 UF records.

@CoachLefty_

Loeffler spent the 2008 season with the NFL's Detroit Lions, where he guided a quarterback unit that threw for 2,960 yards.

For six seasons (2002-07), Loeffler coached the quarterbacks at Michigan, his alma mater, including second-round NFL draft pick Chad Henne, who became the first true freshman quarterback to lead his team to a Big Ten title and start in a BCS bowl game. Henne set school marks in career passing yards (9,715), touchdowns (87), completions (828) and attempts (1,387). Loeffler also helped develop John Navarre into Michigan's first All-Big Ten first-team quarterback since 1997. The quarterbacks he coached at Michigan have gone on to play in 337 regular-season NFL games, including 310 starts and five Super Bowl rings as pros.

Loeffler served as Central Michigan's quarterback coach for two seasons in 2000-01.

A quarterback for the Wolverines from 1993-96, Loeffler received his bachelor's degree in 1996. As a student and graduate assistant coach at Michigan, he worked with two future NFL quarterbacks in Tom Brady and Brian Griese and was part of the Wolverines' 1997 undefeated national championship season.

Loeffler, a native of Barberton, Ohio, and his wife, Amie, have three children, son Luke and daughters Alexis and Mary Elizabeth.

ASSOCIATE HEAD COACH AND RUNNING BACKS COACH

THE COACH BEAMER FILE

PERSONAL

Hometown: Blacksburg, Va. Wife: former Emily Gladney Children: Sutton, Olivia, Hunter

EDUCATION

High School: Blacksburg High School College: Virginia Tech (1999) Postgraduate: Tennessee (2003)

PLAYING EXPERIENCE

Virginia Tech (1995-99)

COACHING EXPERIENCE

2000	Georgia Tech (graduate assistant)
2001-03	Tennessee (graduate assistant)
2004-05	Mississippi State (cornerbacks)
2006	Mississippi State (running backs/
	recruiting coordinator)
2007	South Carolina (outside
	linebackers/
	co-special teams coordinator)
2008	South Carolina (cornerbacks)
2009-10	South Carolina (Spurs/strong
	safeties/special teams/
	recruiting coordinator)
2011-15	Virginia Tech (associate head
	coach/running backs)

BOWL/PLAYOFF EXPERIENCE Player

Playe	r
1995	Sugar (vs. Texas)
1996	Orange (vs. Nebraska)
1997	Gator (vs. North Carolina)
1998	Music City (vs. Alabama)
1999	Sugar (vs. Florida State)
Coacl	1
2000	Peach (Georgia Tech vs. LSU)
2001	Citrus (Tennessee vs. Michigan)
2002	Peach (Tennessee vs. Maryland)
2003	Peach (Tennessee vs. Clemson)

- 2008 Outback (S. Carolina vs. Iowa)
- 2009 Papajohns.com (S. Carolina vs. UConn)
- 2010 Chick-fil-A (S. Carolina vs.
- Florida State)
- 2011 Sugar (vs. Michigan)
- 2012 Russell Athletic (vs. Rutgers)2013 Sun (vs. UCLA)
- 2014 Military (vs. Cincinnati)

Former Virginia Tech receiver and long snapper Shane Beamer is in his fifth season on the Hokies' coaching staff as the associate head coach and running backs coach after spending four seasons at the University of South Carolina.

In his first year back in Blacksburg, he provided mentorship to David Wilson, who broke the school's single-season rushing record and was named both an AP All-American and the ACC's Player of the Year and went on to be taken in the first round of the NFL Draft by the New York Giants. In 2013, his group of running backs didn't fumble the ball in 350 combined attempts, marking the first time under head coach Frank Beamer's tenure that feat has happened. His 2014 group suffered through several injuries that hampered production, but J.C. Coleman stepped up late in the season and earned Military Bowl MVP honors, a game in which Shane Beamer served as the acting head coach while his father Frank watched from the press box following throat surgery.

Beamer coached several spots for the Gamecocks, including the spurs and strong safeties, as well as serving as the special teams coordinator in both 2009 and 2010. Beamer was also Carolina's recruiting coordinator, duties he took on following the conclusion of the 2008 regular season.

In 2009, Beamer's special team units recorded five blocked kicks, tying for the SEC lead and tying for the eighth-highest total in the nation. Beamer helped coach a defense that ranked third in the SEC and 15th in the country in total defense and second in the league and eighth in the land in passing defense.

Beamer's first class as the recruiting coordinator (2009) was ranked the nation's 12th-best class by both Rivals.com and Scout.com and the 2010 and 2011 recruiting classes were again ranked among the nation's top 25. Beamer was nominated for the 2009 Frank Broyles Assistant Coach of the Year award following the season.

Beamer joined the South Carolina staff in

2007, coaching the outside linebackers and serving as the co-coordinator of special teams in his first season in Columbia. He worked with the cornerbacks in his second campaign. That 2008 unit was one of the most productive on the field as they were part of a defensive squad that finished the regular season ranked second in the nation in pass defense and 13th in total defense.

@CoachSBeamer

Beamer went to South Carolina after spending the previous three seasons at Mississippi State University. He was hired by Sylvester Croom in January 2004 to coach the Bulldog cornerbacks under defensive coordinator Ellis Johnson. Beamer went to Mississippi State from the University of Tennessee, where he spent three seasons as a graduate assistant helping with the cornerbacks, coaching the place-kickers, punters and long snappers and assisting in all special teams areas.

He also oversaw game opponent scouting while at UT and earned a master's degree in sport science in December 2003.

Prior to joining the staff at Tennessee, Beamer worked one season (2000) as a graduate assistant at Georgia Tech, helping with the Yellow Jacket quarterbacks and wide receivers.

Beamer earned his bachelor's degree from Virginia Tech in 1999 and was the Hokies' starting long snapper for three seasons. He also contributed as a wide receiver. He played on four bowl teams and three Big East Conference championship squads.

He concluded his college playing career by helping the 1999 Hokies to a No. 2 final regularseason ranking and a berth in the national championship game played against Florida State in the Sugar Bowl.

Born in Charleston, South Carolina, Beamer is the son of longtime Virginia Tech head football coach Frank Beamer. He is married to the former Emily Gladney, a Starkville, Mississippi, native. The couple has two daughters, Sutton and Olivia, and a son, Hunter. ZOHN **BURDEN**

WIDE RECEIVERS COACH

Zohn Burden is in his first season as the wide receivers coach for the Hokies. Burden, a Virginia native and Virginia Military Institute graduate, joins Virginia Tech from Old Dominion University, serving the past three years as the passing game coordinator.

Burden twice coached for Old Dominion, from 2012-14 (passing game coordinator/ receivers) and from 2007-10 (defensive backs). Burden also spent one year as wide receivers coach at the University of Richmond.

THE COACH BURDEN FILE

PERSONAL

Hometown: Virginia Beach, Va. Children: Zaria, Zamir, Langston

EDUCATION

High School: Salem High School College: VMI (2006)

PLAYING EXPERIENCE VMI (2002-05)

COACHING EXPERIENCE

2006	Fork Union (receivers/defensive
	backs)
2007-10	Old Dominion (defensive backs)
2011	Richmond (receivers)
2012-14	Old Dominion (passing game
	coordinator/receivers)
2015	Virginia Tech (wide receivers)

BOWL/PLAYOFF EXPERIENCE

Coach

2011 FCS Playoffs (ODU, second round)

In December 2014, Burden finished his third year of his second stint on the Old Dominion University coaching staff. Burden coached the Monarch defensive backs for four years before leaving in 2011.

Burden coached Antonio Vaughan to firstteam All-Conference USA honors in 2014 and Zach Pascal to Conference USA honorable mention accolades. Vaughan led the league with 1,019 receiving yards and finished sixth in the league with 63 receptions. Vaughan's 12 touchdowns were tied for fourth in the country.

Vaughan became the third receiver in six years to have a 1,000-yard receiving season and he also recorded a single-season career best with 63 catches. Pascal put up single-season career bests in catches, yards and touchdowns.

In 2013, ODU finished in the top-10 in the FBS in scoring offense with 42.3 points per game, seventh in total offense at 519 yards per game, and sixth in passing offense at 359.4 per game.

The Monarchs had four wide receivers that had 40 or more receptions and five more who had 15 or more catches during the year.

In 2012, the Monarchs led the FCS in scoring offense with 45.15 points per game, passing offense at 393.85 and total offense with 548.23 yards per game. Burden's wide receiving crew accounted for 347.7 receiving yards per game, led by first-team All-CAA selection Nick Mayers, who led the team with 94.8 per game and finished tied for second in the nation with 16 TD receptions.

In total, four ODU receivers finished the season with 55 or more receptions, while the receivers accounted for 41 of the 44 touchdown passes thrown by Taylor Heinicke.

CoachBurdenVT

Burden returned to the Monarchs after spending the 2011 season coaching the wide receivers at the University of Richmond. Among those under Burden's watch included All-CAA first-team selection Tre Gray.

Originally joining the start-up Old Dominion program in 2007, Burden helped to build the Monarch program from the ground up. On the sidelines coaching the defensive backs, he helped Old Dominion capture a 9-2 overall record in their first season of play in 2009 and a 8-3 mark in 2010 as the Monarchs became the winningest start-up program in FCS history.

Prior to coming to Old Dominion, Burden spent a season as an assistant at Fork Union Military Academy where he worked with the wide receivers and defensive backs, while also serving as the passing game coordinator and recruiting liaison.

Burden earned his undergraduate degree in psychology in 2006 from Virginia Military Institute, where he played wide receiver for the Keydets. His name is still listed among the Big South's all-time leaders in receptions and receiving yards. The three-time all-conference honoree also held the school record with a reception in 34 consecutive games.

A native of Virginia Beach, Virginia, Burden has three children: Zaria, Zamir and Langston.

STACY SEARELS OFFENSIVE LINE COACH

THE COACH SEARELS FILE

PERSONAL

Hometown: Trion, Ga. Wife: former Patricia Hale Children: Taylor, Savannah

EDUCATION

High School: Trion High School College: Auburn University (1990) Postgraduate: Auburn University (1995)

PLAYING EXPERIENCE

Auburn (1984-87) San Diego Chargers (1988-89) Miami Dophins (1990) New York/New Jersey Knights [WLAF] (1991)

COACHING EXPERIENCE

1992-93	Auburn (graduate assistant)
1994-00	Appalachian State (offensive line)
2001-02	Cincinnati (offensive line)
2003-06	LSU (offensive line)
2007-09	Georgia (offensive line)
2010	Georgia (offfensive line/running
	game coordinator)
2011-12	Texas (offensive line)
2013	Texas (asst. head coach/
	offensive line)
2014-15	Virginia Tech (offensive line)

se) nal playoffs)

BOWL/PLAYOFF EXPERIENCE

Player	f in the second s
1983	Sugar (Auburn vs. Michigan)
1984	Liberty (Auburn vs. Arkansas)
1985	Cotton (Auburn vs. Texas A&M)
1986	Citrus (Auburn vs. Southern Cal)
1987	Sugar (Auburn vs. Syracuse)
2000	NFL Playoffs (AFC divisional play
Coach	l i i i i i i i i i i i i i i i i i i i
1994	Division I-AA Playoffs
	(ASU, quarterfinals)
1995	Division I-AA Playoffs
	(ASU, guarterfinals)
1998	Division I-AA Playoffs

1550	Division i AA i luyons
	(ASU, quarterfinals)
1999	Division I-AA Playoffs
	(ASU, first round)
2000	Division I-AA Playoffs (ASU, semifinals)
2001	Motor City (Cincinnati vs. Toledo)
2002	New Orleans (Cincinnati
	vs. North Texas)
2003	Sugar (LSU vs. Oklahoma)
	national championship team
2004	Capital One (LSU vs. Iowa)
2005	Peach (LSU vs. Miami)
2006	Sugar (LSU vs. Notre Dame)
2007	Sugar (Georgia vs. Hawaii)
2008	Capital One (Georgia
	vs. Michigan State)
2009	Independence (Georgia
	vs. Texas A&M)
2010	Liberty (Georgia vs. UCF)
2011	Holiday (Texas vs. Cal)
2012	Alamo (Texas vs. Oregon State)
2013	Alamo (Texas vs. Oregon)

lamo (Texas vs. Oregon) 2014 Military (vs. Cincinnati)



Stacy Searels, the former offensive line coach at Texas, Georgia and LSU, and an All-America offensive lineman as a player at Auburn, was named the offensive line coach at Virginia Tech in January 2014 and is in his second season with the Hokies. Just prior to the 2012 Alamo Bowl, Searels was promoted to assistant head coach for the Longhorns.

His first year in Blacksburg saw the line make a marked improvement late in the season as the running game took off. Laurence Gibson was taken in the seventh round of the 2015 NFL Draft following a successful senior season.

In 2013, his final season in Austin, Searels' line enabled the Longhorns to finish 36th in the country in rushing offense and 17th in sacks allowed per game. Trey Hopkins was named firstteam All-Big 12 while Donald Hawkins secured a spot on the second team. In 2012, the offensive line, which was without a senior starter, allowed the opposition to post just 4.1 tackles for loss per game, which ranked tied for third in the country.

During his first season at Texas, Searels helped the Longhorns rank 21st nationally and third in the Big 12 with 210.4 rushing yards per game.

Searels joined the Longhorns after coaching the offensive line at Georgia for four seasons (2007-10). He added the duties of running game coordinator in 2009. During his time there, the Bulldogs ranked in the top 25 in the nation in fewest sacks allowed three times, including ranking sixth and leading the SEC in 2009 with just 12.

Searels arrived at Georgia in January 2007, after serving four years coaching the offensive line at LSU from 2003-06. During that time, the Tigers won a National Championship (2003), an SEC Championship (2003), and two SEC West titles (2003 and 2005), while compiling a 44-8 record.

Searels made a habit of producing All-America linemen for LSU. He coached two first-team AllAmericans in Stephen Peterman and Rimington Award winner Ben Wilkerson and a second-team All-America selection in Andrew Whitworth. Five of his Tigers' linemen earned spots on NFL rosters.

Searels joined the staff at LSU after a two-year stint as offensive line coach at Cincinnati. Prior to joining Cincinnati, Searels served as an assistant coach at Appalachian State from 1994-2000, helping the I-AA Mountaineers to five playoff appearances and a pair of Southern Conference titles. While at Appalachian State, Searels was presented with the NCAA Award of Valor, recognizing him for his act of courage following a head-on collision involving a van carrying members of the Mountaineers' football team and support staff on Sept. 30, 2000.

Searels got his start in coaching as a graduate assistant at Auburn in 1992, working with a Tigers squad that posted a perfect 11-0 mark in 1993.

A three-year starter on the offensive line at Auburn, Searels earned first-team All-America honors from both The Associated Press and Football News as a senior in 1987. He blocked for Heisman Trophy winner Bo Jackson in 1985 and All-American Brent Fullwood in 1986 before becoming a fourth-round draft pick by the San Diego Chargers in 1988. He played two seasons with the Chargers before moving to the Miami Dolphins in 1990, where they made the playoffs that season. He ended his professional career in 1991 with the New York/New Jersey Knights of the World League of American Football.

A native of Trion, Georgia, Searels graduated from Auburn with a degree in marketing and transportation in 1990. He added a master's degree in higher education administration from Auburn in 1995.

Searels is married to the former Patricia Hale, and they have two daughters: Taylor and Savannah.

STAFF

RECRUITING COORDINATOR AND TIGHT ENDS COACH

THE COACH STINESPRING FILE

PERSONAL

Hometown: Clifton Forge, Va. Wife: former Shelley Franklin Children: Daniel, Caroline, Olivia, Ella

EDUCATION

High School: Clifton Forge High School College: James Madison University (1986) Postgraduate: Virginia Tech (1992)

COACHING EXPERIENCE

	1986-88	Lexington High School
	1989	Patrick Henry High School
	1990-91	Virginia Tech (graduate assistant
	1992	Virginia Tech
		(director of sports programs)
	1993	Virginia Tech (tight ends/
		assistant offensive line)
	1994-97	Virginia Tech (tight ends/
		assistant offensive line/
		recruiting coordinator)
	1998-00	Virginia Tech (offensive line/
		recruiting coordinator)
	2001	Virginia Tech (assistant head
		coach/OL/recruiting)
	2002-05	Virginia Tech (offensive
		coordinator/offensive line)
	2006-10	Virginia Tech (offensive
		coordinator/tight ends)
	2011-12	Virginia Tech (offensive
		coordinator/tight ends/tackles)
	2013-15	
		coordinator/tight ends)
l	BOWL EX	(PERIENCE
	Coach	
		ndependence (vs. Indiana)

1993 1994 1995 1996 1997 1998 1999 2000 2001 2002 2003 2004 2005 2006 2007 2008 2009 2010 2010	Independence (vs. Indiana) Gator (vs. Tennessee) Sugar (vs. Texas) Orange (vs. Nebraska) Gator (vs. North Carolina) Music City (vs. Alabama) Sugar (vs. Florida State) Gator (vs. Clemson) Gator (vs. California) Sugar (vs. Auburn) Gator (vs. Louisville) Chick-fil-A (vs. Georgia) Orange (vs. Cincinnati) Chick-fil-A (vs. Tennessee) Orange (vs. Stanford) Sugar (vs. Michigan)
2010	Orange (vs. Stanford)
2012 2013	Russell Athletic (vs. Rutgers) Sun (vs. UCLA)
2014	Military (vs. Cincinnati)

Bryan Stinespring, an integral member of the Virginia Tech staff as both a coach and recruiter, is in his third season as recruiting coordinator at Virginia Tech while also overseeing the tight ends.

Stinespring was Tech's offensive coordinator from December 2001 through the end of the 2012 season.

The 2015 season marks Stinespring's 23rd year as a full-time coach on Frank Beamer's staff at Tech. In 2006, he returned to coaching the tight ends after eight seasons as the offensive line coach.

Last season, redshirt freshman Bucky Hodges flourished under Stinespring's tutelage, setting a new school record for touchdown catches in a season by a tight end. The tight end combination of Hodges and Ryan Malleck combined to catch 69 passes for 721 yards and nine touchdowns.

During his time as the offensive line coach, one of Stinespring's star pupils, center Jake Grove, won the 2003 Rimington Trophy and became the university's third unanimous All-American. He was the first center taken in the 2004 NFL Draft.

In 2011, junior tailback David Wilson broke the school's single-season rushing record en route to ACC Player of the Year honors and becoming an NFL first-round draft pick. His offense also featured the top two receivers in school history and Jacobs Blocking Trophy recipient Blake DeChristopher at tackle.

In 2010, Stinespring's offense flourished and was led by ACC Player of the Year Tyrod Taylor who guarterbacked the Hokies to an ACC title. In 2009, Ryan Williams led a rushing offense that ranked 14th in the country; and, in 2007, Stinespring had four players from his offense taken in the NFL Draft, including offensive tackle Duane Brown in the first round. In 2005, three of his linemen were named to the All-ACC team with two of them earning first-team honors.

Stinespring took over the offensive line duties in the spring of 1998 and helped mold Tech's young line into a unit that showed steady improvement during the '98 season. Two members of that line - tackle Derek Smith and guard Dwight Vick - went on to sign with NFL teams.

@BryanStiney

In 1999 and 2000, the offensive line helped clear the way as the Hokies set new BIG EAST rushing marks in back-to-back seasons. Center Keith Short, guard Matt Lehr and tackle Dave Kadela all earned second-team All-BIG EAST honors in '99. Lehr repeated as a second-team pick in 2000, while Kadela moved to first team. In 2002, tackle Anthony Davis earned all-conference honors as the offensive front cleared the way for record-setting tailbacks Lee Suggs and Kevin Jones, who combined for over 2,100 yards.

Prior to taking over the O-line duties, Stinespring coached Tech's tight ends and assisted with the offensive line for five seasons. He was the Hokies' recruiting coordinator for eight years (1994-2001) and continues to be instrumental in helping attract top high school talent to campus. In 2001, he served as Tech's assistant head coach along with his other duties.

Stinespring initially joined the Tech staff in 1990 as a graduate assistant coach and spent two seasons in that capacity helping with the offensive line. After serving as the director of sports programs in 1992, he was elevated to a full-time coaching position prior to the 1993 season.

A native of Clifton Forge, Virginia, Stinespring was a walk-on player for James Madison University in the early 1980s. He is married to the former Shelley Franklin of Richmond, Virginia. Bryan and Shelley have a son, Daniel, twin daughters, Caroline and Olivia, and another daughter, Ella.

27

NOTABLE PLAYERS COACHED

Bud Foster

- Xavier Adibi, Texans, Vikings, Titans; All-American
- Ben Taylor, Browns, Packers; All-American
- Vince Hall, All-American
- Bruce Taylor, All-ACC

Cornell Brown

- Chris Ellis, Bills; All-ACC
- Remi Ayodele (Frankfurt), Saints, Vikings; Super Bowl Champion
- Jason Worilds, Steelers; All-ACC
- Carlton Powell, Falcons; All-ACC

Torrian Grav

- Kam Chancellor, Seahawks; All-ACC, Super Bowl Champion, Pro Bowler, All-Pro
- Kyle Fuller, Bears; All-American, First-Round Draft Pick
- Jayron Hosley, Giants; All-American
- Brandon Flowers, Chiefs, Chargers; All-American, Pro Bowler
- Macho Harris, Eagles, Redskins; All-American
- Roc Carmichael, Texans, Eagles; All-ACC
- Nathan Vasher (Chicago Bears), Pro Bowler
- Mike Brown (Chicago Bears), Pro Bowler

Charley Wiles


- Darryl Tapp, Seahawks, Eagles, Lions; All-American
- Corey Moore, Bills, Dolphins; 1999 Lombardi and Nagurski Award Winner; All-American
- Jason Worilds, Steelers; All-ACC
- John Engelberger, 49ers, Broncos; All-American
- David Pugh, Colts; All-American
- Chad Beasley, Browns; All-Big East

TECH DEFENSE

"Our basic philosophy is that we want to be an aggressive, attacking-style defense that can adjust to all the different offenses, but at the same time, we want to dictate to the offense and not have them dictate to us what we're doing. We can pressure you in different ways; we can give you front-four pressure, we can give you blitz pressure and we can give you coverage pressure. I think that's what makes us unique more so than any other program in the country."

Bud Foster

Defensive Coordinator and Inside Linebackers Coach





Kam Chancellor

Jason Worilds

BUD FOSTER DEFENSIVE COORDINATOR AND INSIDE LINEBACKERS COACH

THE COACH FOSTER FILE

PERSONAL

Hometown: Nokomis, Ill. Wife: former Jacqueline Travis Children: Amy, Grant, Hillary

EDUCATION

High School: Nokomis High School College: Murray State University (1981)

PLAYING EXPERIENCE

Murray State (1977-80)

COACHING EXPERIENCE

1981-82	Murray State (graduate assistant)
1983-85	Murray State (outside linebackers)
1986	Murray State (linebackers/
	special teams)
1987	Virginia Tech (inside linebackers)
1988-92	Virginia Tech (outside linebackers)
1993	Virginia Tech (linebackers/
	special teams)
1994	Virginia Tech (inside backers/
	special teams)
1995	Virginia Tech (co-defensive
	coordinator/inside linebackers)
1996-15	Virginia Tech (defensive
	coordinator/inside linebackers)

BOWL/PLAYOFF EXPERIENCE Player **Division I-AA Playoffs** 1979 (Murray State, semifinals) Coach 1986 Division I-AA Playoffs (Murray State, quarterfinals) 1993 Independence (vs. Indiana) 1994 Gator (vs. Tennessee) 1995 Sugar (vs. Texas) 1996 Orange (vs. Nebraska) 1997 Gator (vs. North Carolina) 1998 Music City (vs. Alabama) 1999 Sugar (vs. Florida State) 2000 Gator (vs. Clemson) Gator (vs. Florida State) 2001 2002 San Francisco (vs. Air Force) 2003 Insight (vs. California) 2004 Sugar (vs. Auburn) 2005 Gator (vs. Louisville) 2006 Chick-fil-A (vs. Georgia) 2007 Orange (vs. Kansas) 2008 Orange (vs. Cincinnati) 2009 Chick-fil-A (vs. Tennessee) 2010 Orange (vs. Stanford) 2011 Sugar (vs. Michigan) 2012 Russell Athletic (vs. Rutgers) 2013 Sun (vs. UCLA) 2014 Military (vs. Cincinnati)

Regarded as one of the top defensive minds in the game, Bud Foster is in his 29th season at Virginia Tech. The 2006 Broyles Award winner has helped mold nationally ranked defenses on a yearly basis during his 20 years as a coordinator.

Foster, who was a finalist three previous times (1999, 2001, 2005) for the award given to the nation's top assistant football coach, has gained a well-deserved reputation as one of the nation's most respected defensive coaches. Over the past three seasons Tech leads all FBS programs, permitting opponents to convert at a mere 29.0 percent rate on third downs.

Foster's 2014 squad was young, but led by All-American Kendall Fuller as the group finished the season strong. The 2013 unit was one of his best team units, finishing fourth in the country in total defense and finishing in the top 15 of six other major team categories. A pair of All-Americans and the league's defensive rookie of the year helped lead a unit that placed eight players on one of the two All-ACC teams.

After an off year by Foster's standards in 2010, the Hokies roared back to form in 2011 despite starting nine freshmen or sophomores for most of the season after injuries claimed three starters for the year. His defense finished seventh in the country in scoring defense and 10th in total defense. The 2012 squad finished the season strong, placing 14th in pass efficiency defense and 18th in total defense.

In 2008, despite losing seven starters to NFL camps from the 2007 team, his young and inexperienced group finished seventh in the nation in total defense and in the top 20 of five other categories. In 2009, his group rounded into form late and finished 12th in the country in total defense and was led by All-American Cody Grimm. His young group led the nation in 2010 in turnover margin and tied for second in the country in passes intercepted (23) with All-American Jayron Hosley leading the way as the Hokies claimed another ACC title.

The 2007 group was also among the nation's elite, featuring a pair of first-team All-Americans in Brandon Flowers and Xavier Adibi, along with six all-conference selections.

The 2006 squad led the nation in total defense for the second straight year. The unit

also led the nation in passing and scoring defense. The 2005 group led the country in total defense and ranked among the top three teams in three other categories. It produced two first-team All-Americans along with four all-conference players. Tech's 2004 defense ranked in the top five nationally in total defense, pass defense, scoring defense, interceptions and turnovers gained.

@coachfostervt

After helping Tech to the national championship game in 1999, Foster was recognized as the 2000 Division I-A Defensive Coordinator of the Year by American Football Coach magazine. Tech's 1999 defensive unit led Division I-A in scoring defense and ranked third in two other categories.

Following numerous seasons, Foster has been pursued by big-time programs for their defensive coordinator position, but he has opted to continue his long-standing football association with Beamer. That association dates back to 1979 when Foster was a strong safety and defensive end at Murray State and Beamer was the defensive coordinator. Foster began his coaching career as a graduate assistant at MSU in 1981, Beamer's first season as the head coach.

Since coming to Tech in 1987, Foster has worn several coaching hats. He coached the inside linebackers for one year in 1987, then tutored the outside linebackers for the next five seasons. Foster assumed responsibility for both sets of linebackers prior to the 1993 season and also took over special teams coaching that year. The following year, he coached the inside linebackers and special teams. Foster assumed the position of co-defensive coordinator in 1995 and took over as the sole defensive coordinator in '96. The inside linebackers continue to be his primary responsibility.

A 1981 graduate of Murray State, Foster was an outstanding strong safety and outside linebacker from 1977 to 1980. After two years as a graduate assistant at his alma mater, Foster was elevated to a full-time staff position. The Nokomis, Illinois, native coached outside linebackers for three seasons before taking over the inside and outside linebackers in 1986. He also served as MSU's recruiting coordinator and worked with special teams.

Foster and his wife Jacqueline have three children: Amy Porter, Grant and Hillary. Daughter Amy has a daughter, Jaiden Olivia.

For more information on Virginia Tech's defense under Bud Foster, see page 143

CORNELL BROWN

OUTSIDE LINEBACKERS AND ASSISTANT DEFENSIVE ENDS COACH



THE COACH BROWN FILE

PERSONAL

Hometown: Lynchburg, Va. Child: Enzo

EDUCATION

High School: E.C. Glass High School College: Virginia Tech (1997) Postgraduate: Virginia Tech (2007)

PLAYING EXPERIENCE

Virginia Tech (1993-96) Baltimore Ravens (1997-2004)

COACHING EXPERIENCE

2005Cologne [NFL-E] (linebackers)2006-07Frankfurt [NFL-E] (defensive line)2006-07Virginia Tech (graduate assistant)2008-10Calgary [CFL] (defensive line)2011-15Virginia Tech (outside linebackers)

BOWL/PLAYOFF EXPERIENCE Player

- 1993 Independence (vs. Indiana)
 1994 Gator (vs. Tennessee)
 1995 Sugar (vs. Texas)
 1996 Orange (vs. Nebraska)
 2000 Super Bowl XXXV (Baltimore vs. NYG)
 2001 NFL Playoffs (AFC semifinals)
 2003 NFL Playoffs (AFC semifinals)
 Coach
- 2006 NFL-Europe World Bowl champions
 2007 NFL-Europe World Bowl
 2008 CFL Grey Cup champions
 2009 CFL Playoffs (conference semifinals)
 2010 CFL Playoffs (conference semifinals)
 2011 Sugar (vs. Michigan)
 2012 Russell Athletic (vs. Rutgers)
 2013 Sun (vs. UCLA)
 2014 Military (vs. Cincinnati)

Former Virginia Tech All-American and Tech Sports Hall of Fame member Cornell Brown is in his fifth season on the Hokies' coaching staff, working with the outside linebackers and helping out with the defensive ends.

Last season, in limited action, Derek Di Nardo quietly had a stondout season, recording 30 tackles, including three sacks, two fumble recoveries and an interception.

In 2014, Josh Trimble started five games at outside linebacker and recorded 20 tackles and a sack for a defense that finished fourth nationally in total defense and in the top 15 of six other major team categories.

Brown joined the coaching ranks in 2005 as a coaching assistant working with linebackers for the Cologne Centurions in the NFL-Europe League. Brown became a full time defensive line coach for the Frankfurt Galaxy the following year and helped the team to back-to-back World Bowl appearances, winning the league title in 2006. While coaching the defensive line, he helped develop free-agent tackle Remi Ayodele of the Super Bowl Champion New Orleans Saints.

NFL-Europe's schedule allowed Brown to also work as a graduate assistant coach at Virginia Tech during the Hokies' 2006 and 2007 seasons. He helped develop defensive units that led the nation in total defense and scoring defense in '06 and were ranked third and fourth, respectively, in those categories in 2007. He had a helping hand in developing draft choices Chris Ellis, Carlton Powell and Jason Worilds.

Brown attended Virginia Tech and played defensive end from 1993 through 1996, helping the Hokies to a bowl game each season.

Brown became the first Virginia Tech football player to gain consensus All-America honors as a junior when he was named to five first teams in 1995. Brown was a first-team A-A pick by AP, UPI, the Football Writers Association, The Sporting News and Football News. He finished the year with 103 total tackles, including a BIG EASTleading 14 sacks.

He was selected National Defensive Player of the Year by Football News and was one of five finalists for the Defensive Player of the Year.

In 1996, Brown missed three games, but still earned first-team honors from Walter Camp and second-team recognition from AP. He posted eight sacks, five other tackles behind the line, 19 quarterback hurries and 58 total tackles during the '96 season.

Brown had his Tech jersey retired on Nov. 20, 2002, during the West Virginia game. He was also inducted into the Virginia Sports Hall of Fame in April of 2013.

A sixth-round draft pick of the Baltimore Ravens, the Lynchburg, Virginia, native played seven seasons in the NFL and was a member of the Ravens' Super Bowl XXXV championship team.

Brown has a son, Enzo.

STAFF

@togray14

TORRIAN GRAY

DEFENSIVE SECONDARY COACH/ PASSING GAME COORDINATOR

THE COACH GRAY FILE

PERSONAL

Hometown: Lakeland, Fla. Children: Tori, Lexi

EDUCATION

High School: Kathleen High School College: Virginia Tech (1996)

PLAYING EXPERIENCE

Virginia Tech (1992-96) Minnesota Vikings (1997-1999)

COACHING EXPERIENCE

ks)
s)
r)
5)

BOWL/PLAYOFF EXPERIENCE Player

- 1993 Independence (vs. Indiana)
- 1994 Gator (vs. Tennessee)
- 1995 Sugar (vs. Texas)
- 1996 Orange (vs. Nebraska)
- 1997 NFL Playoffs (NFC Wild Card)
- 1998 NFL Playoffs
- (NFC Wild Championship) 1999 NFL Playoffs (NFC semifinals)

Coach

- 2001 Division I-AA Playoffs (Maine, quarterfinals)
 2005 NFL Playoffs (NFC semifinals)
 2006 Chick-fil-A (vs. Georgia)
 2007 Orange (vs. Kansas)
 2008 Orange (vs. Cincinnati)
 2009 Chick-fil-A (vs. Tennessee)
 2010 Orange (vs. Stanford)
 2011 Sugar (vs. Michigan)
 2012 Russell Athletic (vs. Rutgers)
 2013 Sun (vs. UCLA)
 2014 Military (vs. Cincinnati)
- 2014 Military (vs. Cincinnati)

Former Virginia Tech defensive standout and NFL product Torrian Gray, who is in his 10th season as the Hokies' defensive secondary coach and third season as the passing game coordinator, has made a big impact on Tech's defense.

In 2014, he mentored Kendall Fuller, who earned All-America honors, and the Hokies featured one of the nation's stingiest pass defenses.

Gray relied on a pair of true freshman for most of the 2013 season as his seniors were sidelined with injuries. The duo of Fuller and Brandon Facyson combined for 11 interceptions and finished first and second, respectively, in the ACC Defensive Rookie of the Year voting. Despite missing almost all of the final five games, Kyle Fuller was named a second-team All-American and helped lead a group that finished fifth nationally in pass efficiency defense, sixth in interceptions and eighth in passing defense. Kyle Fuller was the 14th overall pick in the 2014 NFL Draft by the Chicago Bears and Antone Exum was selected in the sixth round by Minnesota.

In 2011, all four members of his secondary made the All-ACC squad. That secondary helped Tech finish 14th in the country in pass efficiency defense and tied for 18th nationally in passes intercepted. In 2012, the secondary helped pace a defense that finished 14th in pass efficiency defense once again and 24th in passing defense.

In 2010, the defense – led by first-team All-American Jayron Hosley – finished tied for second in the country in passes intercepted. Hosley led the nation with nine picks and combined with Rashad Carmichael for 13 total interceptions, the most in the nation for a cornerback combo. Carmichael went on to be drafted by the Houston Texans in 2011 and Hosley was taken by the New York Giants in the third round of the 2012 Draft.

His 2009 group finished 11th in the country in pass defense and eighth in pass efficiency defense and was led by eventual NFL Pro Bowler Kam Chancellor. In 2008, led by All-American Victor Harris, Gray's secondary was ranked among the nation's leaders in pass defense (129.1 ypg) and interceptions (20).

In 2007, Gray oversaw a pass efficiency defense ranked fifth in the country, led by three All-ACC performers in Harris, Brandon Flowers and D.J. Parker. Flowers thrived under Gray, earning All-America honors for the second time, including firstteam honors en route to becoming a second-round pick in the NFL Draft. In 2006, Gray led a secondary that ranked as the nation's No. 1 pass defense and the No. 2 team in pass efficiency defense.

Prior to coming to Blacksburg, Gray spent the previous two seasons as assistant defensive backs coach with the NFL's Chicago Bears. During the 2005 season, the Bears ranked fifth in the NFL in passing defense and finished tied for second in interceptions (24) as Nathan Vasher and Mike Brown were both elected to the Pro Bowl.

Gray began his coaching career at the University of Maine, serving as defensive backs coach for two seasons (2000-01). Gray spent the 2002 and 2003 seasons as defensive backs coach at the University of Connecticut.

During his playing career at Virginia Tech (1992-96), Gray helped the Hokies to four consecutive bowls for the first time in school history. He played on 97 percent of the Hokies' defensive plays over his last three seasons, starting at rover in 1994 and '95, and handling the starting free safety duties in 1996.

Gray was named All-BIG EAST all three seasons and helped Tech to conference championships his last two years. He shared the team lead in interceptions in both 1993 and 1994 and was named the Hokies' Outstanding Defensive Back in 1996. Gray earned a bachelor's degree in consumer studies from Tech.

He was drafted in the second round of the 1997 NFL Draft (49th overall) by the Minnesota Vikings. He started five games as a rookie, including two playoff contests. He contributed as a starter in the nickel package and as a special teams player before retiring in the spring of 2000 due to a knee injury. The Vikings advanced to the playoffs in each of his three seasons.

A native of Lakeland, Florida, Gray has two daughters: Tori and Lexi.

31

CHARLEY WILES

DEFENSIVE LINE COACH/ RUNNING GAME COORDINATOR

THE COACH WILES FILE

PERSONAL

Hometown: DeLand, Fla. Wife: former Andrea Wilder Children: Kendell, Eric

EDUCATION

High School: DeLand High School College: Murray State University (1987) Postgraduate: Virginia Tech (1989)

PLAYING EXPERIENCE

Murray State (1983-86)

COACHING EXPERIENCE

1987-88	Virginia Tech (graduate assistant)
1989	East Tennessee State
	(offensive line)
1990-91	Murray State (defensive ends)
1992	Murray State (running backs)
1993-95	Murray State (linebackers)
1995	Murray State (co-def. coordinator)
1996-12	Virginia Tech (defensive line)
2013-15	Virginia Tech (defensive line/
	running game coordinator)

BOWL/PLAYOFF EXPERIENCE Player

1986 Division I-AA Playoffs (Murray State)

Coach

2001 2002 2003 2004 2005 2006 2007 2008	San Francisco (vs. Air Force) Insight (vs. California) Sugar (vs. Auburn) Gator (vs. Louisville) Chick-fil-A (vs. Georgia) Orange (vs. Kansas) Orange (vs. Cincinnati) Chick-fil-A (vs. Tennessee) Orange (vs. Stanford)
2011	Sugar (vs. Michigan)
2012	Russell Athletic (vs. Rutgers)
2013	Sun (vs. UCLA)
2014	Military (vs. Cincinnati)

Charley Wiles, a former All-America player for Frank Beamer at Murray State, has produced five All-Americans of his own since joining Beamer's Virginia Tech staff as defensive line coach in 1996. In 2013, he added the title of running game coordinator for a defense that has been stout against the rush, finishing in the top 40 nationally the past four seasons.

Last season, his line helped contribute 26 sacks as the Hokies finished third nationally in both sacks and tackles for loss. In 2012, he started four underclassmen for the most part along the line, and that group played a big part in finishing 19th in the country in sacks per game and tied for ninth in tackles for loss per game. In 2013, tackle Derrick Hopkins earned All-America honors and helped lead a group that finished 10th nationally in rushing defense and seventh in sacks.

In 1999, Corey Moore won the Mike Fox/ Bronko Nagurski Award as the nation's best defensive player and the Lombardi Award as the best lineman. He also became Tech's second unanimous All-American and was chosen the BIG EAST Defensive Player of the Year two consecutive years. Brown was a two-time All-America pick, taking consensus honors as a junior in 1995 when he was named the National Defensive Player of the Year by Football News and the BIG EAST Defensive Player of the Year.

In 2005, Wiles helped mold end Darryl Tapp into a first-team All-America selection, a firstteam All-ACC selection, and a Hendricks and Lott Awards finalist. Tapp now plays on Sundays for the Detroit Lions.

Wiles also coached John Engelberger, who was named to the second team on The Associated Press All-America team, and tackle David Pugh, who was a third-team All-America pick by The Sporting News. In 2008, end Chris Ellis and tackle Carlton Powell were both taken in the NFL Draft. In 2009, Jason Worilds flourished under his guidance and was drafted in the second round by the Pittsburgh Steelers. Two other players also signed NFL free agent deals.

In all, 26 of Wiles' players have won allconference honors, including Tapp, who was a first-team All-ACC pick during each of the Hokies' first two seasons in the league. In 2013, all four starting linemen made one of the two All-ACC squads and five linemen were honored last season.

@coachwiles

During the 1999 season, Wiles coached a veteran line which he helped mold into what The Sporting News rated as the best Division I-A defensive line in the college ranks prior to the season. That line helped the Hokies finish first in the nation in scoring defense and third in rushing defense and total defense. Tech's 2001 defensive line was rated as the fourth-best in Division I-A by The Sporting News.

Wiles is on his second tour of duty at Tech. He originally joined Beamer's Tech staff as a graduate assistant in 1987 and worked in that capacity for two years. Wiles first had a playercoach relationship with Beamer, when Beamer was the head man at Murray State. Wiles won Kodak Division I-AA All-America honors as an offensive lineman in 1986.

When he left Tech after the 1988 season, Wiles spent a year on the staff at East Tennessee State. He then returned to Murray State for a six-year coaching tenure, winding up as the Racers' co-defensive coordinator. In 1995, he helped coach the Racers to an 11-0 regularseason mark and a berth in the NCAA Division I-AA playoffs. Wiles also served as MSU's recruiting coordinator, helping land many of the Racers' top players.

When Wiles rejoined Beamer at Tech in 1996, he fulfilled a goal he had set during his first stint in Blacksburg. The Hokies have competed in bowl games during each season since he rejoined the staff.

A native of DeLand, Florida, and a three-sport star at DeLand High School, Wiles is married to the former Andrea Wilder of Booneville, Indiana. They have a daughter, Kendell, and a son, Eric.

DR. JOHN BALLEIN

ASSOCIATE ATHLETICS DIRECTOR FOR FOOTBALL OPERATIONS

The Virginia Tech athletics department could choose no better person to head up football operations than associate athletics director for football operations Dr. John Ballein, whose rich history with the university makes him the perfect person for the job. Ballein, who received his doctorate of education from Virginia Tech in 2006 and worked on Coach Frank Beamer's first Virginia Tech staff in 1987 as a graduate assistant coach, handles all administrative and operational duties dealing with the football program and is considered Coach Beamer's right-hand man.

Ballein served as departmental recruiting coordinator prior to being promoted to assistant director of athletics for football operations in 1996 and, in 2000, received another promotion to his current position for his excellent work throughout the years with Tech football.

A native of Bentleyville, Pennsylvania, Ballein's accomplishments as a multifaceted athlete at Bentworth High School in football, baseball and wrestling, led to his 2013 induction into the Pennsylvania Sports Hall of Fame (Washington-Greene Chapter). Ballein excelled at football where he starred on the defensive side of the ball, setting several Bearcats records, including singlegame tackles, single-season tackles and most points earned on defense for tackles, assists and interceptions. Ballein was named Bentworth's Outstanding Defensive Player, and was a Tri-County all-star and the winner of the Paul Silver All-Around Athlete of the Year award in 1979.

Ballein went on to play linebacker at Indiana University of Pennsylvania, where he graduated with a degree in health and physical education in 1983. He later earned his master's in education from Old Dominion University in 1987. In 1983-84, Ballein served as a teacher and a football coach at Woodrow Wilson High School in Portsmouth, Virginia, and then at Western Branch High in Chesapeake, Virginia, in 1985-86.

What makes Ballein so important is the rapport he has with all the players. His office, adjacent to Coach Beamer's, is a preferred hangout for the players, and he is one of the most beloved and respected members of the staff.

"It can be intimidating making the transition from high school to college," said former Hokie



cornerback and 2014 first-round NFL Draft pick Kyle Fuller. "But something my brother [Vincent] told me stuck with me. He said that if I had any issues, whether it was football-related, academics, private life or if I simply just needed somebody to talk to, find John Ballein. I promise you that I was in his office more than once. The players respect John because they know he cares, and that he wants what's best for them as people. My brother Kendall is still in the program, and now that I'm gone, I told him that if he had any concerns at all, find John Ballein!"

Ballein is married to the former Stephanie Green, a Hokie basketball player in her undergraduate days, now the senior woman administrator/associate athletics director at Radford University. They have two daughters, Jordan Gray and Jalyn Ann.



The 2015 Virginia Tech football staff (front row, I-r): Shane Beamer, Cornell Brown, Scot Loeffler, Frank Beamer, Bud Foster, Torrian Gray, Mike Gentry; (second row, I-r) Bryan Stinespring, Erik Lewis, Greg Nosal, Stacy Searels, Zohn Burden, Charley Wiles; (back row, I-r) Thomas Guerry, Max Warner, Jarrett Ferguson, Justin King, Drew Terrell, Joe Perri and Chuck Cantor.

STAFF

FOOTBALL SUPPORT STAFF



BRUCE GARNES DEPUTY DIRECTOR OF FOOTBALL OPERATIONS

Bruce Garnes, a 1994 graduate of Virginia Tech, is in his 17th year assisting with operations for the Hokies' football

office and his fourth as deputy director. For 16 years, he has served as the liaison between the academic community and football and has helped the Hokies with their recruiting efforts. Garnes also assists Dr. John Ballein, the associate athletics director for football operations, with Tech's coaching clinics.

A native of Martinsville, Virginia, Garnes graduated from Tech with a bachelor's degree in sport management. He received a master's at Tech in counseling education in 1996.

A 1989 graduate of Magna Vista High School in Ridgeway, Virginia, Garnes, 44, was married to the former Ashleigh Waddle in 2014 and enjoys golf, jogging and watching all Virginia Tech athletic teams compete.

GRADUATE ASSISTANT COACHES







VIDEOGRAPHY

AN EDGE IN PREPARATION





Greg Nosal







Max Warner Quality Control, Offense



Joe Perri Quality Control, Defense

Diana Clark

Executive Secretary To Coach Beamer



Dave Gittings Team Chaplain



Lisa Marie Administrative Assistant



Tom Booth Director, Coaching



Kristie Verniel

Administrative

Assistant

Tyler Terry Video Coordinator

equipped with computers, so that each member of the staff can instantaneously pull up footage of any scenario. In addition to the video provided in the meeting rooms, the players and coaches also have access to video of practice, teaching tapes and opponent games via iPads, which allows them to study video anytime and anywhere.

"The greatest teaching tool is the ability to show someone what they're doing, right or wrong," head coach Frank Beamer said. "With our video equipment, we can do that guickly. The ease with which we can do these things and the way we can put certain plays and scenarios together makes us more efficient in preparing for games on Saturday."



Video and Technology



To help prepare athletes for game day, the video office equips Hokie football players and coaches with everything required to scout opponents and to improve personal performance.

Virginia Tech's XOS Technology, a system also utilized by NFL teams, gives the coaching staff a wealth of information at its disposal in a matter of seconds. The department gathers video of Tech practices and games in addition to opponent footage and labels every play in terms of down,

distance, formation, protection and end result. This information is matched with video and then entered into a computer database accessible to coaches and players at any time.

Every meeting room is equipped with highdefinition laptops and projectors to provide the best quality video for the team. Each meeting room is connected to the computer database, giving coaches and players 24-hour, easy access to information. All of the coaches' offices are also

FOOTBALL SUPPORT STAFF

CHUCK CANTOR is in his second year as the director for player personnel for Virginia Tech football program as he oversees all aspects of the football recruiting process from official and unofficial visits to academic eligibility of prospects to social media and camps.

Cantor came to Virginia Tech following a year at Temple University as the coordinator of external operations/ on-campus recruiting coordinator. While there, he helped coordinate all prospect visits, helped oversee communication



processes, kept up with prospect academic eligibility and coordinated the advance identification of potential student-athletes for the Owls.

Cantor worked at LIU-C.W. Post as the receivers coach in 2013, and prior to that, he worked as an offensive graduate assistant at Middle Tennessee State in 2012. From 2008-11. he worked with current Georgia head coach Mark Richt as an assistant athletic recruiting coordinator. While at Georgia. Cantor spearheaded the day-to-day recruiting coordination and was an integral part of the recruiting efforts that landed Georgia's "Dream Team" recruiting class of 2011 considered by many to be the top recruiting class in the country. He also played a big role in coordinating parts of the Mark Richt Football Camp. In 2007, Cantor served as a recruiting assistant at Rutgers under then-head coach Greg Schiano for a year. Prior to that, he worked at his alma mater - Florida State - as a graduate assistant.

Cantor, a native of New Hyde Park, New York, graduated from Florida State University in 2006 with a degree in social science education and sport management and earned his master's from Florida State in 2011 (sport management).

THOMAS GUERRY is in his second

year as the director of high school relations for the Virginia Tech football program as he is tasked with enhancing Tech's recruiting efforts by taking the lead on communicating with high school football coaches, assisting with official and unofficial visits and working on increasing the social media presence of Virginia Tech football.

Guerry came to Tech from Georgia, where he worked for the University of Georgia Athletic Association starting in 2010 as an assistant to the director of football operations. In that capacity, he coordinated itineraries, practice schedules and documents for coaches and support staff, and

also served as a football operations liaison for athletic department staff during away games. Guerry also assisted with recruiting visits, was responsible for updating MarkRicht.com on a daily basis, and assisted with character education and

the UGA Football Mentor Program.

In 2011, Guerry was promoted to football recruiting assistant and served in that position for three years. In that capacity, he helped coordinate all official and unofficial recruiting visits, events and camps, managed recruiting travel expenses and compliance documentation, as well as maintained an online recruiting database of more than 5,000 recruits. He worked closely with the UGA Athletic Association administration to ensure full compliance with NCAA rules and regulations, and he also helped manage more than 70 game-day recruiting hosts and student workers. Guerry was responsible for assessing academic performance of recruits based on NCAA, SEC and UGA academic standards.

A native of Madison, Mississippi, Guerry graduated from Mississippi State University in 2008 with a degree in business administration and earned his master's from Mississippi State in 2010 (M.B.A. with a minor in sport administration).

ERIK LEWIS is in his second year as the assistant director of equipment services for football. It is his responsibility to oversee all the equipment needs for Virginia Tech's football program.

Prior to joining the Virginia Tech staff in 2014, Lewis spent 10 years in the equipment room at East Carolina University. He worked for two years as an assistant director and then spent the final eight years as the director of athletics equipment.

He oversaw all equipment and apparel acquisition for ECU's 19 sport programs, and he played a key role facilitating and maintaining the department's relationship with Nike.

Before landing the job at ECU, Lewis was a student at Marshall and worked as a student manager in the equipment room all four years.

Lewis graduated from Marshall University in 2002 with a degree in sports management and marketing. He earned Athletic Equipment Managers Association certification in June of 2003 and was named the organization's District III Equipment Manager of the Year in 2013. His department was also recognized in 2008 as Conference USA's Equipment Staff of the Year.

A native of Hurricane, West Virginia, Lewis is married to the former Shannon St. George, and they are the parents of two daughters, Gwen and Merryn.

POWER 5 LEADERS THIRD-DOWN DEFENSE, **1996-PRESENT**

312 Florida State 1 2. 31.5 Virginia Tech 3. 32.0 TCU 4. 32.5 Oklahoma 5. 32.9 Nebraska





STAFF





SHARON MCCLOSKEY, longtime senior associate AD and senior woman administrator, retired in June of 2015 after more than 30 years of working in the Tech athletics department.

McCloskey's impact on Tech's football program was immeasurable. She started her career at Tech in 1984 as the football receptionist and eventually became the first woman in college athletics to hold the position of recruiting coordinator at the Division I level.

As the recruiting coordinator, she proved to be an innovator, changing schedules for official recruiting visits to make academics the focal point of the visit. She arranged for prospects to meet with professors, department heads and key figures during their trips to campus.

McCloskey was promoted several times during her career, and she even served as the interim AD for several months after then-AD Dave Braine left for Georgia Tech. She received admiration from Hokie Nation for twice beating cancer, and for her career accomplishments and her perseverance, she was inducted into the Virginia Tech Sports Hall of Fame in 2012.

McCloskey will remain in the area during retirement and help with the running of the Hokies' Monogram Club, a group of former letterwinners at Tech.

2015 SPRING FOOTBALL AWARDS

PAUL TORGERSEN AWARD

(the top up and comer during spring practice) Offense: Eric Gallo Defense: Mook Reynolds

PRESIDENT'S AWARD

(players who demonstrate the most outstanding leadership during the offseason program and spring workouts) Offense: Jonathan McLaughlin Defense: Dadi Nicolas

DR. RICHARD BULLOCK AWARD

(players who show the most improvement during spring workouts) Offense: Michael Brewer Defense: Vinny Mihota

FRANK O. MOSELEY AWARD

(players who exhibit the most hustle during offseason and spring workouts) Offense: Steven Peoples Defense: Deon Clarke

COACHES AWARD

(players who had an exceptional spring) Offense: Isaiah Ford Defense: Seth Dooley

DON WILLIAMS TEAM UNITED AWARD

(players who put the team first during spring workouts) Offense: J.C. Coleman Defense: Woody Baron

GEORGE PREAS AWARD

(most valuable performers of spring practice) Offense: Ryan Malleck Defense: Chuck Clark

MEET THE HOKIES

.81.

Ridde

K

0)

ACC

PLAYER PROFILES

ADONIS ALEXANDER ROVER 6-3 • 193 • FR. CHARLOTTE, N.C. INDEPENDENCE H.S.

2014-15 ... Earned Iror

2014-15: Enrolled at Tech in January after graduating high school early ... Earned Iron Hokie honors in spring max testing ... Posted a 41-inch vertical jump to go along with a 375-pound squat and a 315-pound power clean.

High School: Played football at Independence High for Coach Joe Evans ... A first-team all-state selection by The Associated Press ... Named to the Charlotte Observer's All-Mecklenburg second-team football squad as a junior and the third-team as a senior ... Finished with 105 tackles and two interceptions as a senior ... Was an all-conference safety as both a junior and senior ... Rated as the No. 28 player in the state of North Carolina by Rivals ... Listed as the No. 65 safety in the country and the No. 27 player in the state of North Carolina by 247Sports ... Ranked as the No. 107 safety in the country and the No. 48 player in the state by ESPN Recruiting Nation ... Rated as the No. 84 safety in the country by Scout.

Personal: Adonis K. Alexander ... Born 11/7/96 in Charlotte, NC ... Son of Debra Alexander and Harry Seymour ... Has two younger brothers ... Majoring in business.




2014-15: Continued to work with the scout team ... Did not see any varsity action ... Posted a 290-pound bench press in spring max testing.

2013-14: Joined the team in the middle of the season and took a redshirt year while working with the scout team as a wide receiver ... Was moved to cornerback for spring practice ... Posted a 305-pound front squat in spring max testing.

High School: Lettered four times for Coach Matthew Hamilton at Eastside High ... Was named the Cumberland District Player of the Year in

football as a senior, earning first-team all-district honors ... Earned secondteam All-Group A all-state honors at linebacker ... Also earned all-district and all-region honors as a running back ... Played basketball for three seasons and ran track ... Won the district title in the 4X1, 4X4, 110 hurdles and long jump ... Graduated fourth in his senior class ... Earned the Gene Pappy Thompson Award ... A member of the National Honor Society.

Personal: Erikk De'Ron Banks ... Born 3/13/95 in Charleston, SC ... Son of Omar Banks and Desire Banks ... Has a younger brother, Justin ... Majoring in building construction.



2014-15: Played in 12 games, making two starts ... Was in on 181 plays at tackle and six specials teams plays ... Had seven tackles, including half a sack and 1.5 tackles for loss ... Recorded two quarterback hurries ... Was in on 15 defensive plays, while also seeing action on special teams against William & Mary ... Had one hurry while in at tackle at Ohio State ... Saw action on defense against East Carolina ... Made a tackle his first career start against Georgia Tech ... Was in on a sack against Western Michigan ... Did not travel for the North Carolina game after re-aggravating a sprained ankle, suffered in practice ... Saw limited action at tackle at Pitt ... Was in at tackle against Miami and Boston College ... Had a tackle while in on defense at Duke ... Was in on seven defensive plays at Wake Forest ... Saw action on 16 plays on defense against Virginia ... Was in for nine snaps on defense against Cincinnati in the Military Bowl ... Posted a 500-pound squat and a 315-pound power clean in spring max testing ... Earned the Don Williams Team United Award as the player who put team first in spring practice.

2013-14: Played in all 13 games ... Was in on 129 plays at defensive tackle, adding 70 special teams plays ... Had eight tackles and added four hurries in his debut season ... Assisted on a tackle while in on 18 defensive snaps in his collegiate debut against Alabama ... Was in on defense against Western Carolina ... Made a tackle while in at tackle at East Carolina ... Had one tackle while in on defense against Marshall ... Was in at tackle at Georgia Tech ... Made two tackles while in on defense and special teams against North Carolina ... Made a tackle while in on defense and special teams against Pittsburgh ... Was in on defense and special teams against buke and at Boston College ... Had a hurry in the win at Miami ... Made two tackles while in on defense and special teams against Maryland ...

NAMES

NAIVIES
JAHQUE ALLEYNE jah-KAY Allen
Kevin ASANTE uh-SAHN-tay
MICHAEL BRAINARD BRAY-nerd
ZOHN Burden (coach) ZONN
Augie CONTE CON-tee
Eddie D'ANTUONO dan-TWAHN-oh
Ken EKANEM ee-CAN-um
Brandon FACYSON . FAY-sun (rhymes with Jason)
HOUSHUN Gaines HOW-shun
Johnathan GALANTE guh-LAHN-tay

PRONUNCIATION GUIDE

DER'WOUN Greene DARE-ee-on
TREVON Hill TRAY-von
Sean HUELSKAMP HULES-camp
DuWAYNE Johnson Dwayne
Melvin KEIHN CANE
Scot LOEFFLER (coach) LEFF-ler
Carson LYDON LY-dun
SHAI McKenzie SHY
RAYMON MinorRAY-mahn
JAMIEON Moss JAY-mee-on

Andrew MOTUAPUAKA . mo-TOO-uh-poo-WAH-kuh
DADI L'HOMME Nicolaslike Daddy; Lum
YOSUAH NIJMAN YOSH-u-ah NYJ-man
Parker OSTERLOH OH-ster-low
Colt PETTIT PEH-tit
Braxton PFAFF FAFF
C.J. REAVIS REE-vis
Anthony SHEGOG shih-GOG
Steve SOBCZAK SOB-check

ELISHA BOYD

CORNERBACK 6-0 • 175 • R-FR. EWPORT NEWS, VA. **HERITAGE H.S.**

2014-15: Joined the team for spring practice.

KEVIN ASANTE

jump at the conference meet.

WIDE RECEIVER • 6-0 • 189 • R-SR. CHARLOTTE, N.C. • MALLARD CREEK H.S.

> High School: Lettered three times for Coach George Massenburg at Heritage High ... Helped his team to a regional runner-up finish ... Team captain ... Won the team's academic award ... Blocked a punt against Kecoughtan High ... Also ran track, running the 100- and 200-meters ... Finished third in the conference in the 100 and made an appearance in the regionals ... Captain his junior and senior seasons.

> Personal: Elisha Ramone Boyd ... Born 4/28/96 in Newport News, VA ... Son of Tulsa Boyd ... Has four siblings ... Majoring in architecture.

2014-15: Played in seven games ... Logged 64 plays, 13 on offense and 33 on special teams ... Was in on seven offensive plays against William & Mary ... Saw action on special teams against East Carolina and Georgia Tech ... Was in at receiver and on special teams against Western Michigan and at North Carolina ... Saw action on special teams at Duke and in the Military Bowl against Cincinnati ... Posted a 300-pound bench press in spring max testing.

2013-14: Was not with the program.

2012-13: Played in 10 games, making one start ... Had two receptions for 18 yards ... Also had a 17-yard kickoff return ... Had a tackle on special teams and recovered a fumble ... Was in on 89 plays, including 43 snaps at receiver and 46 special teams plays ... Saw time on special teams against Austin Peay and at Pittsburgh ... Was in on seven special teams plays against both Bowling Green and Cincinnati ... Was in on 10 offensive snaps while also contributing a tackle and a fumble recovery on special teams at North Carolina ... Contributed on special teams against Duke and at Clemson ... Was in on 10 snaps at wide receiver, while also

Saw action on defense and special teams at Virginia ... Had a quarterback hurry in the Sun Bowl ... Earned Iron Hokie honors in summer max testing ... Missed the spring after undergoing right ankle surgery after the bowl game.

2012-13: Signed with Tech in 2012, but deferred his enrollment until January of 2013 ... Joined the team in January and went through spring workouts ... Worked at tackle during spring practices ... Contributed three tackles in the spring game.

High School: A two-time first-team all-state selection by the Tennessee Sports Writers Association for Coach Ralph Potter ... A finalist for Tennessee Mr. Football as a senior after recording 40 tackles, including 15 for a loss, and eight sacks despite being slowed with a knee injury ... Named to the All-Midstate first team by The Tennessean following his senior season ... A Division II-AA Mr. Football Lineman finalist following both his junior and senior seasons ... Tallied 50 tackles, including 31 for loss and 17 sacks as a junior ... Ranked as the No. 40 strongside defensive end in the country and the No. 17 player in his state by 247Sports ... Listed as the No. 19 prospect in Tennessee by Rivals ... Ranked as the No. 20 player in the state in Tennessee by SuperPrep ... Ranked as the No. 55 defensive end in the country, the No. 226 player in his region and the No. 14 player in the state by ESPN Recruiting Nation ... Listed as the No. 91 defensive end in the country by Scout.

Personal: William Dennis Baron ... Born 8/8/93 in Chicago ... Son of William Laboy and Jessica Baron ... Has an older brother and a younger brother ... The nephew of former Tech defensive tackle Jim Baron ... Majoring in Spanish.

Tackles	G	UT	AT	Tot.	Loss	Sacks
2013	13	4	4	8	0- 0	0-0
2014	12	1	6	7	1.0- 1	.5- 1
Career	25	5	10	15	1.0- 1	.5- 1

hokiesports.com

39

playing nine plays on special teams against Florida State ... Caught a 17-

yard pass in first career start at Boston College ... Saw time on special

teams in the Russell Athletic Bowl victory over Rutgers ... Topped the

receivers with a 4.36 clocking in the 40 during off-season testing ... Had

Turned in a 4.38 timing in the 40 during off-season testing ... Caught a

37-yard touchdown pass during one of the Hokies' spring scrimmages.

Charlotte Observer ... First-team All-Mecklenburg County ... An all-

conference pick in I-MECK 4A ... Had 41 catches for 1,036 yards and 15

touchdowns his senior year ... Also ran track, placing second in the high

development with a concentration in child and adolescent development.

Personal: Kevin Tuffour Asante ... Born 10/28/92 in Brooklyn, NY ... Son of Betty Abrafi and Michael Asante ... Majoring in human

2011-12: Was redshirted ... Worked at the split end position ...

High School: A standout wide receiver for Coach Michael Palmieri at Mallard Creek High ... A second-team All-Observer selection by The

five catches for 68 yard in the first spring scrimmage.



MICHAEL BRAINARD

WIDE RECEIVER • 6-0 • 189 • R-SR. CLIFTON, VA. • PAUL VI H.S.

2014-15: Did not see any varsity action ... Worked with the scout team as a wide receiver ... Earned Hokie honors in the weight room for his results in spring max testing ... Posted a 325-pound bench press and a 34.5-inch vertical jump.

2013-14: Did not see any varsity action ... Continued to work with the scout team as a wide receiver ... Posted a 300-pound bench press and a 35.5-inch vertical jump in fall scout team max testing.

2012-13: Joined the team for spring 2013 practice after earning a spot on the team thru walk-on tryouts ... Worked at flanker during

spring drills ... Posted a 9-yard reception for the White team during the spring game.

High School: Lettered twice for Coach Nick Metrokotsas at Paul VI Catholic High ... Also played lacrosse for four years ... Was team captain his senior season.

Personal: Michael Forsythe Brainard II ... Born 2/25/1993 in Irvine, CA ... Son of Michael and JoAnn Brainard ... Majoring in management with a concentration in human resource management.



2014-15: Was redshirted while working on the scout team ... Posted a 265-pound bench press and a 355-pound squat in spring max testing.

High School: Played for Coach Richard Morgan at Oscar Smith High ... A first-team 6A all-state selection by VirginiaPreps at wide receiver ... A 2013 American Family Insurance First-Team All-USA Virginia Football selection ... A first-team All-Tidewater selection by The Virginian-Pilot in Norfolk ... Led South Hampton Roads' public school players in receiving during the regular season and finished with 65 catches for 1,102 yards and 18 touchdowns ... Helped lead Oscar Smith to the state title game ... The Conference 2 Tri-Offensive Player of the Year ... A first-team All-757 selection by Recruit757. com ... Had 35 catches and 10 touchdowns as a junior ... Ranked as the No. 20 player in the state of Virginia by The Roanoke Times ... Rated the No. 7 player in South Hampton Roads by The Virginian-Pilot ... Listed as the No. 88 wide receiver in the nation and the No. 20 prospect in Virginia by Rivals ... Ranked as the No. 147 wide receiver in the country and the No. 36 player in his state by 247Sports ... Ranked as the No. 130 wide receiver in the country, the No. 121 player in his region and the No. 29 player in the state by ESPN Recruiting Nation.

Personal: Jaylen D. Bradshaw ... Born July 31, 1996 in Jacksonville, FL ... Son of Tracey Bradshaw ... Has an older brother and a younger sister ... Majoring in management.



2014-15: Enrolled in January after a semester of prep school ... Posted a 335-pound bench press and a 500-pound squat in spring max testing.

Fork Union: Signed with Virginia Tech in 2014, but spent a semester at Fork Union ... Enrolled at Tech in January ... Rated the No. 7 Prep School Recruit in the country by the 247Sports Composite Rankings ... Listed as the No. 1 prep tight end and the No. 3 prep player in Virginia by 247Sports.

High School: Played for Coach Harold Williams at Brunswick High ... A Semper Fidelis All-America Game selection ... Caught a touchdown pass in that game ... A first-team 2A all-state selection by VirginiaPreps at defensive end ... The defensive player of the year, as named by VirginiaPreps ... A firstteam All-Conference 37 selection at defensive end ... A first-team Tri-Rivers District selection ... Helped lead his team to the state title game ... Finished the season with 95 tackles, including 18 for loss and 10 sacks, along with 20 quarterback hurries and four pass breakups ... Ranked as the No. 33 player in the state of Virginia by The Roanoke Times as a senior ... Listed as the No. 20 tight end in the country and the No. 18 prospect in Virginia by Rivals ... Ranked as the No. 21 tight end in the country and the No. 20 player in his state by 247Sports ... Listed as the No. 59 tight end in the country by Scout ... Ranked as the No. 10 tight end-Y in the country, the No. 49 player in his region and the No. 15 player in the state by ESPN Recruiting Nation.

Personal: Xavier A. Burke ... Born 10/24/95 in Petersburg, VA ... Son of Davie and Valerie Burke ... Has a younger sister ... Majoring in marketing management.

MICHAEL BREWER

QUARTERBACK • 6-0 • 200 • R-SR. LAKE TRAVIS, TEXAS • LAKE TRAVIS H.S./TEXAS TECH UNIV.

2014-15: Started all 13 games ... Logged 937 snaps at quarterback ... Was 262-for-441 on the season for 2,692 yards and 18 touchdowns ... The completions and attempts are both new school records ... Threw 15 interceptions ... Had two rushing touchdowns ... Caught two passes for 35 yards ... Was 23 of 30 with 251 passing yards and two touchdowns in his Virginia Tech debut against William & Mary ... Threw for 199 yards and two touchdowns on 23 of 36 passing in the win at Ohio State ... Set a school record with 56 pass attempts, throwing for 298 yards and three touchdowns against East Carolina ... Went 28 for 39 with 297 passing yards, and also scored a touchdown on a fumble recovery against Georgia Tech ... Threw for 178 yards and two touchdowns, going 14 for 32 against Western Michigan ... Was 18 for 27, throwing for 186 yards and a touchdown at North Carolina ... Threw for 265 yards and a touchdown at Pitt ... Was 13 for 20 with 80 passing yards against Miami ... Connected on 31 of 48 passes against Boston College, throwing for 345 yards and two touchdowns, while also scoring a touchdown of his own ... Threw for 138 yards and two touchdowns, connecting on 12 of 23 passes at Duke ... Was 15 of 28 with 126 passing yards at Wake Forest ... Threw for 235 yards and two touchdowns on 15 of 33 passing, including a game-winning 9-yard pass to Bucky Hodges to knock off Virginia ... Completed 14 passes for 94 yards and a touchdown in Tech's Military Bowl win over Cincinnati ... Also caught a 30-yard pass and rushed for 17 yards in that game ... Earned the Dr. Richard Bullock Award for the most improvement in spring practice.

2013-14: Played in four games at Texas Tech University, going 7 of 10 for 65 yards ... Had a touchdown pass without throwing an interception with a 70.0 completion percentage ... Entered as a backup in the first quarter and rushed twice for 9 yards during Tech's 37-23 upset victory over No. 14 Arizona State in the National University Holiday Bowl at Qualcomm Stadium in San Diego ... Entered as backup in fourth quarter at Texas, going 7 of 8 for 65 yards with an 11-yard touchdown ... Made his season debut as a backup in fourth quarter at Kansas ... Missed opening four games of the year due to injury.

2012-13: An Academic All-Big 12 second-team selection ... Played in nine games and went 34 of 48 for 375 passing yards with four touchdowns and zero interceptions with a 70.8 completion percentage ... Played in all three non-conference games and the bowl game while making an appearance in five Big 12 games, including three at home (Oklahoma, West Virginia and Kansas) ... Also rushed nine times for 20 yards ... Made career debut in season opener going 10 of 13 for 122 yards

with two passing touchdowns against Northwestern State ... Became the first Red Raider in over 18 years to pass for two touchdowns in career debut ... Went 5 of 6 for 54 yards with one touchdown pass in half a quarter of work against No. 24 Oklahoma State ... Went 4 of 5 with 68 yards (long 36) against No. 14 Oklahoma ... Entered in the third quarter in a backup role and finished the game 6 of 10 for 37 yards passing against New Mexico ... Went 7 of 11 for 72 yards (long 24) at Texas State ... Threw a 13-yard touchdown against Minnesota in the Meineke Car Care Bowl of Texas at Reliant Stadium ... Enrolled at Virginia Tech in May of 2014 after graduating from TTU.

2011-12: Redshirt season.

High School: Attended Lake Travis High School for Coach Chad Morris ... A three-star prospect by Rivals and ranked as the No. 43 best player (12th ranked dual-threat quarterback) in Texas ... A member of Texas Football Top 300 ... PrepStar Top 150 Dream Team ... Ranked No. 54 on SuperPrep Texas 120 ... Was part of four consecutive state championship teams at Lake Travis High School ... As a senior he threw for 2,865 yards despite missing games due to an injury ... Named all-state as a senior ... Averaged 220 yards per game and tossed 26 touchdown passes ... As a junior, threw for 4,437 yards along with 41 touchdown passes ... Rushed for 593 yards as a junior and 743 yards his senior season ... Only lost one game as a starting quarterback.

Personal: Robert Michael Brewer ... Born 11/13/92 in Austin, Texas ... Son of Robert and Laura Brewer ... Has a younger sister, Katie, and a younger brother, Charlie ... Father played quarterback at Texas, grandfather, Charlie, played quarterback at Texas, uncle, played quarterback at Texas, great uncle, Robert, played quarterback at Texas Tech and great uncle, George, played running back at Oklahoma ... Graduated from Texas Tech with a degree in personal financial planning ... Majoring in curriculum and instruction at Virginia Tech.

Passing	G	Att-	Comp	Pct.	Yds.	TD	Int
2012 (TTU)	9	48-	34	70.8	375	4	0
2013 (TTU)	4	10-	7	70.0	65	1	0
2014	13	441-	262	59.4	2692	18	15
Career	26	499-	303	60.7	3132	23	15
Rushing	G	No.	Yds.	Avg.	TD	LG	
Rushing 2012 (TTU)	G 9	No. 9	Yds. 20	Avg. 2.2	TD 0	LG 12	
-	-			-			
2012 (TTU)	9	9	20	2.2	0	12	
2012 (TTU) 2013 (TTU)	9 4	9 6	20 -13	2.2 -2.2	0	12 11	





2014-15: Played in 12 games ... Logged 171 plays, 67 on offense and 117 on special teams ... Had 22 carries for 96 yards on the season ... Caught six passes for 61 yards ... Saw action at tailback and on special teams, running the ball five times for 19 yards against William & Mary ... Was in on special teams at Ohio State ... Saw action at tailback and on special teams against East Carolina ... Caught a 7-yard pass while in at tailback against Georgia Tech ... Ran the ball four times for 45 yards and had a 13-yard catch against Western Michigan ... Was in at tailback and on special teams at North Carolina, running the ball six times for 20 yards ... Ran the ball seven times for 25 yards and caught two passes for 25 yards at Pitt ... Caught a 13-yard pass against Miami ... Was in on 13 special teams plays against Boston College ... Saw action at tailback and on special teams in at tailback and on special teams in at tailback and on special teams in the wins over Virginia and Cincinnati ... Made the move to receiver during spring practice.


2013-14: Played in 11 games, making one start ... Made the move from receiver to tailback early in fall camp ... Was in on 87 plays, logging 50 on offense and 37 on special teams ... Ran the ball eight times for 41 yards on the year ... Scored a touchdown on a 13-yard run, finishing the game with 36 yards on six rushes against Western Carolina ... Was in on special teams and offense at Georgia Tech and against North Carolina ... Caught a 3-yard pass in his first career start against Pittsburgh ... Was in at tailback and on special teams against Duke ... Was in on seven special teams plays at Boston College ... Saw action on special teams and offense in the win at Miami ... Was in on special teams in the Sun Bowl ... Had the lone touchdown in the Spring Game, a 27-yard run in the first quarter.

2012-13: Worked at wide receiver while taking a redshirt year ... Caught a 24-yard touchdown pass during the team's second spring scrimmage ... Had two receptions for 12 yards in the final scrimmage of the spring.

High School: An ESPNU 150 member for Coach Sean O'Hare at Clover Hill High ... A SuperPrep and PrepStar All-American ... A member of the PrepStar Dream Team ... A National Underclassmen Combine East Regional Honorable Mention All-America selection ... Played in the U.S. Army All-American Bowl ... A second-team Group AAA all-state selection at quarterback by the Virginia High School Coaches Association ... A first-team All-Met selection at defensive back by The Richmond Times-Dispatch ... Played six different positions ... As a guarterback, rushed for 747 yards and 12 touchdowns and threw for 846 yards and seven touchdowns ... Season was shortened by a knee injury ... A member of the National Underclassmen Combine preseason East Regional Second-Team All-American Team ... Passed for 1,343 yards and 20 touchdowns and also picked up 843 yards and scored eight more times with his feet as a junior ... Ranked as the No. 52 overall player in the country and the No. 5 "athlete" in the country by PrepStar ... Listed as the No. 84 overall prospect in the country, the No. 7 "athlete" in the country and the No. 3 prospect in Virginia by Rivals ... Rated the No. 2 prospect in Virginia by The Roanoke Times ... Ranked as the No. 4 player in the state of Virginia by SuperPrep ... Ranked as the No. 160 player in the country overall, the No. 21 wide receiver in the country and the No. 4 player in his state by 247Sports ... Listed as the No. 204 overall player in the country and the No. 31 wide receiver in the country by Scout ... Ranked as the No. 83 overall prospect in the country, the No. 9 "athlete" in the country, the No. 10 player in his region and the No. 1 player in the state by ESPN Recruiting Nation ... Ranked as the No. 40 overall prospect in the country and the No. 4 "athlete" in the country by Tom Lemming on MaxPreps.

Personal: Joel Xavier Caleb ... Born 2/21/94 in Richmond, VA ... Son of Keven Caleb and Annette Bailey ... Has three older brothers and an older sister ... One older brother, Brandon, played football at Oklahoma ... Majoring in human development.

Rushing 2013 2014 Career	G 11 13 24	No. 8 22 30	Yds. 41 96 137	Avg. 5.1 4.4 4.6	TD 1 0 1	LG 13 33 33
Receiving	G	No.	Yds.	Avg.	TD	LG
Receiving 2013	G 11	No. 2	Yds. 1	Avg. 0.5	TD 0	LG 3
	-			-		



2014-15: Redshirted while working on the scout team ... Earned Hokie honors in the weight room after squatting 370 pounds and posting a 4.69 40-yard dash in spring max testing.

High School: Lettered three times for Coach Bob Milloy at Our Lady of Good Counsel ... A high school teammate of Hokie cornerback Kendall Fuller ... A three-time All-WCAC selection ... Helped lead his team to two conference championships ... Selected to the Maryland Crab Bowl all-star game.

Personal: Christopher John Carroll ... Born 7/25/95 in Stamford, CT ... Son of Rich and Dori Carroll ... Has five siblings: Lexi, McKenzie, Ryan, Jason and Shane ... Sister, Lexi, was a gymnast at Penn State ... Enrolled in university studies.



2014-15: Missed the first four games after having preseason shoulder surgery ... First game dressing was for the Western Michigan game ... Was in on three plays on offense at North Carolina ... Dressed but didn't see the field for the final six games ... Missed the Military Bowl with an injury ... Had a second shoulder in January.

2013-14: Redshirted while working with the scout team on the offensive line ... Bench pressed 325 pounds and posted a 27.5-inch vertical jump in fall scout team max testing ... Had surgery to repair a torn left labrum and missed most of the spring session.

High School: Played for Coach Mike Loyd at Ponte Vedra High ... Ranked as the No. 23 tight end-Y in the country, the No. 460 player in his region and the No. 168 player in the state by ESPN Recruiting Nation ... Rated the No. 29 tight end in the country and the No. 100 player in Florida by 247Sports ... Listed as the No. 49 tight end in the country by Scout ... Was a selection to the Times-Union's Super 24 team ... Also played lacrosse.

Personal: Kyle Eugene Chung ... Born 1/6/95 in Falmouth, MA ... Son of QB hurry at Wake Forest ... Had six tackles and two break ups in the win over Eugene and Liza Chung ... Father was an All-American offensive lineman at Virginia ... Had five tackles and a key interception in Tech's Military Bowl win Virginia Tech and an NFL player who now coaches in the NFL with the Kansas over Cincinnati ... A member of the 2014 All-ACC Academic Football Team ... City Chiefs ... Has a younger brother ... Majoring in human development. A Super Iron Hokie in the weight room ... Benched 330 pounds and posted a 37.5-inch vertical jump in spring max testing ... Earned the George Preas Award as the defense most valuable performer of spring practice.

AUSTIN

GLARK

OFFENSIVE LINE

LEXINGTON, VA.

CHUCK GLARK **DEFENSIVE BACK** 6-0 • 206 • JR. SUFFOLK, VA. **KING'S FORK H.S.**

ROCKBRIDGE COUNTY H.S.

2014-15: Enrolled at Virginia Tech in January after graduating early

High School: Played for Coaches Justin Akers and Jason White at

Rockbridge County High ... Named to the PrepStar Dream Team ... A member

of the Top 247 by 247Sports and the Rivals Top 250 ... A first-team all-state

selection by VirginiaPreps while named a second-team all-state selection by

the VHSL ... Graded out at 95 percent for his senior season with 35 pancake

blocks ... Was named first-team all-state as a junior by VirginiaPreps ... As

both a junior and senior, was the Blue Ridge District and Conference 31

offensive lineman of the year ... A first-team all-district and all-conference

selection his final two seasons ... Ranked as the No. 12 player in the state of

Virginia by The Roanoke Times ... Listed as the No. 128 overall player in the

country by PrepStar ... Rated as the No. 124 player in the country, the No. 3

player in the state of Virginia and the No. 8 offensive tackle in the country by

Rivals ... Listed as the No. 180 player nationally, the No. 20 offensive tackle

in the country and the No. 7 player in the state of Virginia by 247Sports ...

Ranked as the No. 39 offensive tackle in the country, the No. 40 player in

his region and the No. 14 player in the state by ESPN Recruiting Nation ...

Rated as the No. 41 offensive tackle and the No. 6 offensive tackle in the

Personal: Jonathon Austin Clark ... Born 12/17/96 ... Son of Steven and

2014-15: Played in all 13 games, making 11 starts ... Was in on 930

plays, logging 840 on defense and 90 on special teams ... Finished third

on the team with 73 tackles, including 8.5 for loss and 1.5 sacks ... Had an

interception, 11 pass breakups and six quarterback hurries ... Made three

tackles while in on defense and special teams in the season opener against William & Mary ... Got the start at Ohio State and led the Hokies with 11 tackles ... Had three tackles, two break ups and two hurries against East

Carolina ... Made four tackles, including one for loss, against Georgia Tech

... Had four tackles and a hurry against Western Michigan ... Had a tackle, a hurry and broke up a pass at North Carolina ... Led the Hokies with nine tackles, also adding two pass break ups, at Pitt ... Had nine tackles against Miami ... Made seven tackles against Boston College... Had four tackles and two break ups at Duke ... Made seven tackles, adding two break ups and a

Kimberlie Clark ... Has a younger brother ... Majoring in management.

from high school ... Posted a 505-pound squat and a 405-pound push jerk in

spring max testing.

East by Scout.

6-6 • 300 • FR.

2013-14: Played in 12 games, making two starts ... Was in on 145 plays on defense, adding action on 154 special teams plays to total 299 plays ... Made 22 tackles in his debut season ... Made four tackles while in on 13 special teams plays in his collegiate debut against Alabama ... Made two tackles while in on defense and special teams against Western Carolina ... Added two tackles while in on 12 special teams plays at East Carolina ... Was in on 12 special teams plays in the triple overtime win over Marshall ... Made a tackle while in at corner and on special teams at Georgia Tech ... Was in on special teams and defense in the win over North Carolina ... Made three tackles while in on special teams against Pittsburgh ... Earned his first career start against Duke, finishing the game with three tackles ... Saw action on special teams at Boston College ... Did not travel for the Miami game due to a sprained ankle ... Made two tackles while in on special teams against Maryland ... Had two tackles during action on defense and special teams at Virginia ... Got the start in the Sun Bowl, seeing action on 58 snaps ... Recorded three tackles in the game ... Earned Super Iron Hokie honors in spring max testing ... Posted a personal-best 320-pound bench press.

High School: Played for former Hokie football player Joe Jones at King's Fork High ... Listed as the No. 29 prospect in Virginia by Rivals ... Rated the No. 21 prospect in Virginia by The Roanoke Times ... Ranked as the No. 22 player in Virginia in SuperPrep's preseason issue ... Ranked as the No. 26 cornerback in the country and the No. 14 player in his state by 247Sports ... Listed as the No. 62 cornerback in the country by Scout ... Ranked as the No. 68 safety in the country, the No. 145 player in his region and the No. 34 player in the state by ESPN Recruiting Nation ... A second-team Group AAA all-state selection by Virginia Preps ... A first-team All-Eastern Region selection at defensive back ... The Southeastern District Defensive Player of the Year both his junior and senior seasons ... A first-team All-Tidewater selection by The Virginian Pilot as a senior after picking off four passes, returning three of them for touchdowns ... A two-time All-Tidewater firstteam selection ... A first-team all-district defensive back and second-team running back ... First-team All-757 ... Had 57 tackles as a senior ... Returned six punts for 188 yards and a touchdown his senior year ... Recorded 58 tackles and recovered five fumbles as a junior ... Rushed for 788 yards and six touchdowns as a running back his junior season ... Also played basketball and ran track.

Personal: Charles Edward Clark, Jr. ... Born 4/19/95 in Philadelphia, PA ... Son of Charles, Sr., and Lashonda Clark ... Has an older brother and two younger sisters ... Majoring in human development.

Tackles	G	UT	AT	Tot.	Loss		Sacks	
2013	12	8	14	22	0-	0	0-	0
2014	13	50	23	73	8.5-	21	1.5-	9
Career	25	58	37	95	8.5-	21	1.5-	9
Interceptions	G	No.	Yds.	Avg.	TD	LG	PBU	
Interceptions 2013	G 12	No. 0	Yds. 0	Avg. 0.0	TD 0	LG -	PBU 0	
				-				

POWER 5 LEADERS FEWEST YPG ALLOWED, **1996-PRESENT**

		Alabama Virginia Tech
3.	303.5	Ohio State
4.	307.8	Florida
5.	308.4	TCU

POWER 5 LEADERS PPG ALLOWED.

	50 F	KESERT
1.	16.6	Ohio State
2.	16.7	Alabama
3.	16.9	Virginia Tech

4. 18.1 LSU

5. 18.2 Florida

DEON CLARKE

LINEBACKER • 6-2 • 213 • SR. RICHMOND, VA. • L.C. BIRD H.S.

2014-15: Started all 13 games ... Was in on 934 plays, 871 at linebacker and 63 on special teams ... Finished second on the team with 74 tackles, including 11.0 for loss and 5.0 sacks ... Had an interception, a forced fumble and a fumble recovery ... Also had 11 quarterback hurries and a pass breakup ... Made his first career start in the opener against William & Mary and finished with three tackles, including one for a 2-yard loss ... Made 10 tackles, including a sack for a 9-yard loss, and added a break up and two hurries in the win at Ohio State ... Earned Walter Camp National Defensive Player and ACC Linebacker of the Week honors after his performance against Ohio State ... Had three tackles, two sacks and a hurry against East Carolina ... Made four tackles and recovered a fumble against Georgia Tech ... Had three tackles against Western Michigan ... Made four tackles and added a hurry at North Carolina ... Had five tackles at Pitt ... Made eight tackles against Miami ... Had eight tackles, including a sack for a 13-yard loss, against Boston College ... Made his first career interception, adding seven tackles and a hurry at Duke ... Had three tackles and two QB hurries at Wake Forest ... Made five tackles and added a hurry against Virginia ... Led the team with 11 tackles in the win over Cincinnati in the Military Bowl ... His key sack of UC quarterback Gunner Kiel forced a fumble that was returned for a Tech touchdown ... Earned the Frank O. Moseley Award for the most hustle in spring practice.

2013-14: Played in nine games ... Was on 107 plays, 33 on defense and 74 on special teams ... Made 11 tackles on the year and added a hurry ... Saw action at linebacker in the season opener against Alabama ... Helped on four tackles, including one for loss against Western Carolina ... Made a tackle while in on special teams at East Carolina ... Was in on 14 special teams plays in the triple overtime win over Marshall ... Made a tackle and had a hurry while in at linebacker and on special teams at Georgia Tech ... Made a tackle in the win over North Carolina ... Helped on a pair of tackles while in on special teams against Pittsburgh ... Made two tackles while in on 10 special teams plays at Boston College ... Missed the final four games of the regular season due to suspension ... Saw action on special teams in the Sun Bowl ... Earned the Paul Torgersen Award (the top up and comer) during spring practice for the defense.

2012-13: Appeared in the first three games of the season ... Was in on 23 plays, nine coming on defense and 14 more on special teams ... Saw action on special teams in the win over Georgia Tech ... Appeared on nine snaps on defense as well as special teams against Austin Peay ... Was in on special teams at Pittsburgh ... Missed the rest of the season

... Had quarterback hurries in two of the three spring scrimmages ... Led the White team in the spring game with nine tackles, including one for a loss.

High School: A member of the PrepStar Dream Team and All-America squad for Coach David Bedwell at L.C. Bird High ... A first-team Group AAA all-state selection by the Virginia High School Coaches Association ... A second-team Group AAA all-state selection at linebacker by VirginiaPreps ... A first-team All-Met selection at linebacker by The Richmond Times-Dispatch as a senior ... A four-year starter on defense ... Picked up 98 tackles as a senior, including 19 tackles for loss and 14 sacks ... Was named Dominion District player of the year and was a repeat first-team All-Metro pick ... Recorded 98 tackles, including 19 for a loss, and 14 sacks in his junior season ... Also caused three fumbles and recovered two as a junior ... A three-time first-team All-Dominion District and All-Central Region selection ... Was the Dominion District defensive player of the year as a junior ... Ranked as the No. 134 overall player in the country and the No. 13 outside linebacker in the country by PrepStar ... Ranked as the No. 187 player in the country overall, the No. 20 outside linebacker in the country and the No. 5 player in his state by 247Sports ... Listed as the No. 162 overall prospect in the country, the No. 13 outside linebacker in the country and the No. 6 prospect in Virginia by Rivals ... Rated the No. 14 prospect in Virginia by The Roanoke Times ... Ranked as the No. 15 player in the state of Virginia by SuperPrep ... Listed as the No. 68 middle linebacker in the country by Scout ... Ranked as the No. 69 outside linebacker in the country, the No. 76 player in his region and the No. 14 player in the state by ESPN Recruiting Nation.

Personal: Deontae Antoine Clarke ... Born 8/31/92 in Richmond, VA ... Son of Keith and Deborah Dixon ... Has three older brothers ... Majoring in human development.

Tackles	G	UT	AT	Tot.	Loss		Sacks
2012	3	0	1	1	0.5- 1		0-0
2013	9	4	7	11	0.5- 2		0-0
2014	13	30	44	74	11.0- 64		5.0-40
Career	25	34	52	86	12.0- 67		5.0-40
Interceptio	ns G	No.	Yds.	Avg.	TD	LG	PBU
2012	3	0	0	0.0	0	-	0
2013	9	0	0	0.0	0	-	0
2014	13	1	0	0.0	0	-	1
		1	0		0		1



2014-15: Joined the team in January after a semester at Fork Union, playing for Coach John Shuman ... Posted a 255-pound bench press in spring max testing.

High School: Played four years at Deep Run for Coach Dave Davis ... Team captain ... Named all-conference ... Passed for over 1,900 yards with 11 touchdowns his senior season ... Holds the record for the most singleseason passing yards at Deep Run ... Also played baseball, earning all-district honors.

Personal: John Harrison Click III ... Born 11/15/95 in Richmond, VA ... Son of John Jr. and Amy Click ... Both parents went to Virginia Tech ... Has one sibling, Taylor ... Majoring in business.



2014-15: Balanced his football duties with his Virginia Tech Corps of Cadets duties ... Played in two games ... Was in on 58 plays on offense and nine special teams plays ... Missed the William & Mary, Ohio State and East Carolina games due to a knee injury ... Returned against Georgia Tech and caught a 3-yard pass while in on 20 snaps at tight end ... Was in on 38 plays on offense against Western Michigan ... Missed the rest of the season with a knee injury ... Was granted a medical hardship waiver ... Posted a 335-pound bench press in spring max testing.

2013-14: Played in 12 games, making seven starts ... Logged 617 snaps on offense and three plays on special teams ... Caught 26 passes for 321 yards and two touchdowns in his debut season ... The 26 receptions are tied for the second-most by a Tech tight end in a season under head coach Frank Beamer ... Was scheduled to redshirt, but was bumped to the dressed squad for the second game ... Caught four passes for 46 yards in his collegiate debut against Western Carolina ... Caught a 4-yard pass against East Carolina ... Had two catches for 20 yards against Marshall ... Made his first start at tight end, catching three passes for 28 yards at Georgia Tech ... Had one catch in the win over North Carolina ... Scored his first career touchdown on a 27-yard pass from Logan Thomas, finishing the win over Pittsburgh with 65 yards on four receptions ... Caught two passes for 30 yards against Duke ... Caught three passes for 36 yards, scoring a touchdown at Boston College ... Brought in two passes for 8 yards in the win at Miami ... Made the start at tight end and caught two passes for 34 yards against Maryland ... Started at Virginia and caught a 12-yard pass in the win ... Started in the Sun Bowl and had a big 37-yard reception that set up Tech's first touchdown, but had to leave the game with an injury ... Was limited in spring ball with a left knee injury that required minor surgery on following the session.

High School: Played for Coach Jim Pletcher at Pine Crest School ... Committed to the Hokies after signing day, thus did not sign an NLI ... Played just one year of high school football ... Was named all-district as a defensive end ... Caught 19 passes for 411 yards and nine touchdowns, helping lead his team to a 9-2 record his senior year ... Was a standout at basketball for Pine Crest, lettering five times ... Was all-county and all-state, helping lead Pine Crest to a state title.

Personal: Kalvin Deschatelet Cline ... Born 1/29/94 in Ft. Lauderdale, FL ... Son of Mike and Francine Cline ... Father played football at Arkansas State and was drafted by the Green Bay Packers ... Has an older sibling, Khandis and a younger sibling, Kevin ... Majoring in human development.

Receiving	G	No.	Yds.	Avg.	TD	LG
2013	12	26	321	12.3	2	37
2014	2	1	3	3.0	0	3
Career	14	27	324	12.0	2	37

AUGIE CONTE OFFENSIVE LINE 6-6 • 297 • R-JR.

B-6 • 297 • R-JR. RICHMOND, VA. BLESSED SACRAMENT HUGUENOT H.S.

2014-15: Played in all 13 games, starting 10 ... Started nine games at right guard and one at right tackle ... Was in on 817 plays, 755 on offense and 62 on special teams ... Made the first start of his career at right guard against William & Mary and was in on all 69 offensive snaps ... Had six knockdowns while in for every offensive play at Ohio State ... Was in on 89 plays on offense and also contributed on special teams against East Carolina ... Logged 70 plays at right guard while also contributing on special teams against Georgia Tech ... Totaled seven knockdowns while in on 64 snaps against Western Michigan ... Had five knockdowns while in on 72 snaps at North Carolina ... Logged 66 plays on offense, while also contributing on special teams at Pitt ... Was in on 38 plays against Miami ... Had four knockdowns while logging 38 offensive snaps against Boston College ... Saw limited action on offense, while also contributing on special teams at Duke ... Had three knockdowns while in one 34 offensive snaps at Wake Forest ... Was in on 46 plays on offense at both guard and tackle while also contributing on special teams against Virginia ... Moved out to right tackle and made the start there in Tech's Military Bowl win over Cincinnati, playing 61 snaps on offense at either tackle or guard ... Earned Super Iron Hokie honors in spring max testing ... Benched 440 pounds to go along with a 575-pound squat, a 390-pound clean and a 405-pound push jerk.

2013-14: Played in five games ... Logged 31 plays, 13 on offense and 18 on special teams ... Was in on 13 offensive snaps against Western Carolina ... Was in on six special teams plays in the win at Miami ... Was in on special teams against Maryland, at Virginia and in the Sun Bowl ... Earned Super Iron Hokie honors in summer max testing after posting personal bests in the bench press (430), front squat (435) and push jerk (380) ... Recorded a teambest 380-pound push jerk in the spring, as well ... Set a new Tech offensive tackle record with a 380-pound power clean en route to Super Iron Hokie honors ... Earned the Dr. Richard Bullock Award (player who showed the most improvement during spring workouts) for the offense at the end of the spring session.

2012-13: Worked at offensive tackle while taking a redshirt year ... Recorded a 370-pound bench press, a 395-pound front squat and a 340-pound jerk to earn Hokie level honors in fall scout team testing ... Improved to the Super Iron Hokies level during off-season testing with a 410-pound bench, a 525-pound low box squat and a 370-pound jerk ... Spent most of his time at right tackle during the spring.

High School: A member of the PrepStar All-Atlantic Region squad for Coach Mike Henderson at Blessed Sacrament Huguenot High ... A first-team Virginia Independent Schools Division IV all-state selection as an offensive lineman his junior and senior seasons ... Also a first-team allstate selection as a defensive lineman as a senior ... A first-team All-Met selection at offensive tackle by The Richmond Times-Dispatch as a senior

J.C. COLEMAN

TAILBACK • 5-7 • 190 • SR. CHESAPEAKE, VA. • OSCAR SMITH H.S.

2014-15: Played in all 13 games, making two starts ... Logged 248 plays, 188 at tailback and 60 on special teams ... Had a strong final four games to finish as the team's leading rusher ... Carried the ball 107 times for 533 yards and three touchdowns ... Made the start against William & Mary, finishing the game with 20 yards and a touchdown on 10 rushes ... Saw action at tailback and on special teams at Ohio State, running the ball three times for 16 yards ... Returned one kickoff for 15 yards against East Carolina ... Saw action at tailback as well as on special teams against Georgia Tech and Western Michigan ... Ran the ball seven times for 25 yards and a touchdown at North Carolina ... Had three rushes for 4 yards at Pitt ... Returned a kickoff while in on seven special teams plays against Miami ... Had a 44-yard kickoff return against Boston College ... Ran the ball 20 times for 95 yards at Duke ... Had 98 yards on 18 rushes at Wake Forest ... Ran for 118 yards on 18 carries in the win over Virginia ... Was named MVP of the Military Bowl after rushing for a Tech bowl record 157 yards and a touchdown against Cincinnati ... Transitioned to indoor track in the winter, helping the men's squad win an ACC Indoor Track & Field title ... Finished fifth in the men's 60m at the ACC Championships with a 6.89 in the finals to earn All-ACC honors ... Earned Iron Hokie honors in spring max testing ... Posted a 37-inch vertical jump and a 4.48 40-yard dash ... Earned the Don Williams Team United Award as the player who put team first in spring practice.

2013-14: Played in 10 games, starting one ... Was in on 289 plays, 262 coming at tailback and 27 on special teams ... Ran the ball 84 times for 284 yards and a touchdown, also catching 11 passes for 79 yards ... Did not dress for the opener against Alabama recovering from an ankle injury ... Ran for 38 yards on seven carries against Western Carolina ... Re-injured his ankle during the Western Carolina game and did not dress against East Carolina or Marshall ... Saw limited action on offense at Georgia Tech ... Ran for 26 yards on eight carries in the win over North Carolina ... Totaled 25 yards on six rushes in the win over Pittsburgh ... Ran for 28 yards on 10 carries, also grabbing three passes for 17 yards against Duke ... Caught two passes for 11 yards at Boston College ... Ran the ball 22 times for 77 yards in the win at Miami ... Ran the ball five times for 13 yards against Maryland ... Rushed for 57 yards on 14 carries in the win at Virginia ... Got the start in the Sun Bowl, rushing nine times for 22 yards with a touchdown ... Also caught three passes for 29 yards in the game ... Earned Super Iron Hokie honors in summer max testing ... Posted personal bests in the bench press (340), front squat (420) and power clean (275) ... Set a new tailback front squat record with a 455-pound effort in spring max testing en route to Super Iron Hokie honors ... Earned the Frank O. Moseley Award (player who exhibits the most hustle during offseason and spring workouts) for the offense at the end of the spring session.

2012-13: Played in all 13 games, making six starts ... Saw action on 463 plays, including 391 at tailback and 72 more on special teams ... Was second on the team in carries (109) and rushing yards (492) and scored

two touchdowns ... Also caught 21 passes for 132 yards and a score ... Ran for 25 yards on four carries in the season-opening win over Georgia Tech ... Rushed six times for 29 yards in first career start against Austin Peay ... Appeared on nine offensive snaps, while also returning three kickoffs for 69 yards at Pittsburgh ... Recorded four rushes for 45 yards against Bowling Green ... Ran the ball seven times to total 32 yards, while also returning two kickoffs for 37 yards ... Notched the team's first 100-yard rushing game of the season when he ran for 183 yards, including an 86-yard break against Duke ... Returned three kickoffs and ran the ball 12 times at Clemson ... Ran the ball five times for 23 yards at Miami ... Carried the ball 16 times for a total of 41 yards, also returning one kickoff for 34 yards against Florida State ... Tallied 48 yards rushing on 12 carries, also adding a 14-yard reception at Boston College ... Ran the ball 13 times for 36 yards against Virginia ... Caught five passes for 39 yards, also returning three kickoffs for 61 yards against Rutgers in the Russell Athletic Bowl ... Earned the President's Award during the spring as the offensive player who demonstrated the most outstanding leadership ... Caught three passes in the spring game.

2011-12: Did not sign NLI as he graduated from high school early and enrolled at Virginia Tech in January, 2012 ... Went through offseason workouts with the team ... Earned Iron Hokie honors and ran a 4.48 in the 40 ... Had four carries for 37 yards, including a 23-yard touchdown run during the team's final spring scrimmage.

High School: A SuperPrep and PrepStar All-American ... A National Underclassmen Combine East Regional First-Team All-America selection ... Rushed for 1,488 yards and 20 touchdowns as a senior despite missing three games with an ankle injury ... Led his team to the Group AAA Division 6 state title his senior season ... A two-time first-team All-Tidewater selection by The Virginian Pilot ... Named The Chesapeake Sports Club Player of the Year ... A first-team All-Southeastern District selection at tailback his senior season ... A member of the National Underclassmen Combine preseason East Regional First-Team ... Rushed for 1,402 yards and 21 touchdowns as a junior ... Finished his career with 4,416 yards rushing ... Scored 326 points in his career - fifth all time in the South Hampton Roads area ... Listed as the No. 101 overall prospect in the country, the No. 3 all-purpose back in the country and the No. 5 prospect in Virginia by Rivals ... Rated the No. 6 prospect in Virginia by The Roanoke Times ... Ranked as the No. 7 player in the state of Virginia by SuperPrep ... Ranked as the No. 10 all-purpose back in the country and the No. 10 player in his state by 247Sports ... Ranked as the No. 25 tailback in the country by Tom Lemming on MaxPreps ... Listed as the No. 32 running back in the country by Scout ... Ranked as the No. 24 running back in the country, the No. 49 player in his region and the No. 9 player in the state by ESPN Recruiting Nation.

Personal: Joel David Coleman ... Goes by "J.C." ... Born 1/13/94 in Norfolk, VA ... Son of Mychelle and Joel Coleman ... Graduated with a degree in psychology. stats continued on next page

Outlook

Re

History

Pros

(honorable mention as a junior) ... Cleared the way for the Knights' run-first offense, which carried the ball for more than 2,300 yards his senior year ... BSH running backs went to his side about 80 percent of the time ... Had 49 tackles on defense ... Listed as the No. 54 offensive tackle in the country and the No. 14 prospect in Virginia by Rivals ... Ranked as the No. 64 offensive tackle in the country and the No. 26 player in his state by 247Sports ... Rated the No. 36 prospect in Virginia by The Roanoke Times ... Ranked as the No. 113 offensive tackle in the country by Scout ... Ranked as the No. 142 offensive tackle in the country, the No. 172 player in his region and the No. 37 player in the state by ESPN Recruiting Nation.

Personal: Joseph August Conte ... Born 6/12/93 in Richmond, VA ... Son of Tony and Mary Alice Conte ... Father played lacrosse at Hampden-Sydney ... Grandfather attended Virginia Tech ... Majoring in consumer studies.



2014-15: Played in all 13 games, handling every long and short snap on the season ... Logged 145 plays at long snapper ... Handled the snapping duties against William & Mary ... Was in on 12 plays as the primary snapper at Ohio State and against East Carolina ... Logged eight special teams plays against Georgia Tech ... Was in on 12 special teams plays against Western Michigan ... Was in as the snapper on 14 plays at North Carolina ... Was the snapper on 11 special teams plays, including all three of Joey Slye's field goals ... Logged seven plays against Miami and 13 against Boston College ... Was in on 11 special teams plays and made a tackle in the win at Duke ... Logged 11 plays on special teams at Wake Forest ... Was in on 13 plays in the win over Virginia ... Was in for 12 snaps on special teams against Cincinnati in the Military Bowl ... Posted a 325-pound bench press and a 380-pound squat in spring max testing.

2013-14: Played in all 13 games ... Took over the primary snapping duties and logged 119 plays ... Was in on 13 special teams plays in the season opener against Alabama ... Saw action snapping three times against Western Carolina ... Was in on five special teams plays at East Carolina ... Was on to snap six times against Marshall and at Georgia Tech ... Handled the snapping duties on 12 special teams plays in the win over North Carolina ... Made a career-high two tackles while in on 12 special teams plays against

Rushing	G	No.	Yds.	Avg.	TD	LG
2012	13	109	492	4.5	2	86
2013	10	84	299	3.4	1	13
2014	13	107	533	5.0	3	38
Career	36	300	1309	4.4	6	86
Receiving	G	No.	Yds.	Avg.	TD	LG
2012	13	21	132	6.3	1	24
2013	10	11	79	7.2	0	13
2014	13	4	-1	-0.3	0	0
Career	36	36	210	5.8	1	24
K.O.R.	G	No.	Yds.	Avg.	TD	LG
2012	13	19	410	21.6	0	34
2013	10	2	46	23.0	0	28
2014	13	4	91	22.8	0	44
Career	36	25	547	21.9	0	44
Garcer	50				0	

Pittsburgh ... Was in to snap seven times against Duke ... Was in on eight special teams plays, snapping for both of Cody Journell's 56- and 47-yard field goals at Boston College ... Had one tackle while in on 11 plays, including five PAT attempts, in the win at Miami ... Logged 15 special teams plays against Maryland and nine more at Virginia ... Saw action on 12 plays in the Sun Bowl ... Recovered a fumble on a muffed punt in the bowl game which led to a Tech field goal.

2012-13: Dressed for nearly every game as the back-up long snapper, but ended up redshirting ... Put on some weight during the winter ... Saw work at both snapping spots during the spring.

High School: Lettered four times for Coach Tony Verducci at Bishop Ireton High ... A first-team all-state selection by the VISAA his senior year after making the second team as a junior.

Personal: Stephen Edward D'Antuono, Jr. ... Born 3/4/94 in Alexandria, VA ... Son of Steve and Cathy D'Antuono ... His grandfather, father and uncle played college football ... Has two older sisters ... Majoring in finance.



2014-15: Played in all 13 games ... Logged 282 plays, 100 at end and 182 on special teams ... Made two tackles while in on defense and special teams against William & Mary ... Finished the Ohio State game with a pair of tackles while in on defense and special teams ... Was in on defense and special teams against East Carolina and Georgia Tech ... Saw action on 10 plays at defensive end, while also contributing on special teams against Western Michigan ... Made a tackle while in at end and on special teams at North Carolina ... Was in at defensive end for six plays, and also logged 15 special teams plays at Pitt ... Saw action on 13 plays at end and 18 plays on special teams against Miami ... Was in briefly on defense and also contributed on 19 plays on special teams against Boston College ... Was in on 19 special teams plays at Duke ... Saw brief action on defense and was in on 15 special teams plays at Wake Forest ... Was in on 16 plays at end and on special teams against Virginia ... Posted a 530-pound squat in spring max testing ... Earned the Coaches Award for an exceptional spring practice session.

2013-14: Was redshirted while working with the scout team as a defensive end ... Earned Iron Hokie honors in summer max testing ... Posted a 365-pound bench press in the summer max testing.

2012-13: Signed with Tech in 2012, but deferred his enrollment until January of 2013 ... Joined the team in January and went through spring workouts ... Worked at defensive end during spring practice ... Posted a quarterback sack in his first spring scrimmage.

High School: A member of the PrepStar All-Atlantic Region squad for Coach Kevin Clifford at Glenvar High ... A second-team Group A allstate selection at linebacker by VirginiaPreps ... A first-team All-Timesland selection by The Roanoke Times as a linebacker ... Led Glenvar to its second playoff berth since 1992 with 93 solo tackles, including 22 tackles for loss and four sacks ... Named first-team All-Three Rivers District and All-Region C ... Led his team in rushing with 782 yards and 11 touchdowns ... Registered 90 tackles, including 28.5 for a loss, his junior season ... Also had 8.5 sacks as a junior ...Listed as the No. 28 prospect in Virginia by Rivals ... Rated the No. 27 prospect in Virginia by The Roanoke Times ... Ranked as the No. 26 player in the state of Virginia by SuperPrep ... Ranked as the No. 69 weakside defensive end in the country and the No. 36 player in his state by 247Sports Listed as the No. 2014 defensive and in the country by Scout

... Listed as the No. 204 defensive end in the country by Scout ... Ranked as the No. 118 defensive end in the country, the No. 132 player in his region and the No. 24 player in the state by ESPN Recruiting Nation.

Personal: Seth Hunter Dooley ... Born 12/19/92 in Roanoke, VA ... Son of Hugh and Monique Dooley ... Has two older brothers ... Majoring in human development.



2014-15: Traveled with the squad, but was redshirted ... Posted a 325-pound bench press and a 31-inch vertical jump in spring max testing ... Missed the last portion of spring practice with a left (non-throwing) shoulder injury.

High School: Played for Coach Larry Kempe at Ursuline High ... An Offense-Defense All-America Game selection ... Threw for more than 500 yards and rushed for more than 500 yards despite battling turf toe part of his senior season ... Passed for 887 yards and six touchdowns and ran for 722 yards and seven scores as a junior ... Listed as the No. 16 pro-style quarterback in the nation and the No. 20 prospect in Ohio by Rivals ... Ranked as the No. 19 pro-style quarterback in the country and the No. 15 player in his state by 247Sports.

Personal: Christopher Durkin, Jr. ... Born 2/15/95 in Youngstown, OH ... Son of Chris Durkin, Sr., and Doreen Durkin ... His stepmom is Rachelle Durkin ... Has two younger sisters, Hailey and Madison ... Majoring in business.



2014-15: Was redshirted while working at corner on the scout team ... Posted a 365-pound squat and a 37.5-inch vertical jump in spring max testing ... Moved to rover in the Spring.

High School: Played for Coach Ferrell Edmunds at Dan River High ... A second-team Class 2A all-state selection by VirginiaPreps at running back his senior season ... Also a Class 2A West All-Region first-team selection as a running back ... The Offensive Back of the Year in the Courthouse Conference 37 ... An All-Conference 37 first-team selection his senior year ... Had 171 carries, rushing for 1,753 yards and 25 TDs while catching nine passes for 111 yards and a TD ... Had a career-high 344 yards and five touchdowns in a 32-28 victory at Martinsville ... Had 53 tackles, including two for loss and two interceptions ... Scored 29 total touchdowns his final season ... A second-team Group A Division 2 all-state pick as a junior at defensive back ... Ranked as the No. 24 player in the state of Virginia by The Roanoke Times ... Ranked as the No. 42 safety in the country, the No. 74 player in his region and the No. 19 player in the state by ESPN Recruiting Nation.

Personal: FeDerius Terrell Edmunds ... Born 1/20/97 in Danville, VA ... Son of Ferrell, Jr., and Felecia Edmunds ... Father was an NFL Pro Bowl tight end ... His older brother, Trey, plays foootball for the Hokies, as does his younger brother, Tremaine ... Skipped a grade of school when he was younger ... Majoring in multimedia journalism.



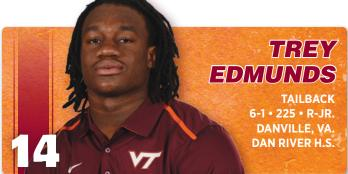
2014-15: Did not see any varsity action ... Posted a 515-pound squat and a 340-pound push jerk in spring max testing.

2013-14: Did not dress for any games ... Continued to work with the scout team as a linebacker ... Posted a 310-pound bench press and a 30-inch vertical jump in fall scout team max testing.

2012-13: Worked at both inside linebacker positions ... Recorded a 300-pound bench press, a 505-pound low box squat and a 320-pound push jerk in off-season team testing ... Was in on two tackles and forced a fumble during the second spring scrimmage ... Contributed six tackles for the White team in the spring game.

High School: Lettered three times for Coach Brad Lutz at Broadway High ... The state defensive player of the year as a senior who also earned all-state, all-region and all-district honors ... Region Player of the Year as a senior and a two-time district Player of the Year ... Lettered three times in baseball ... The Valley District and region Player of the Year as a senior who earned first-team all-state honors.

Personal: Joshua Daniel Eberly ... Born 10/14/93 in Harrisonburg, VA ... Son of Charles and Sonya Eberly ... Has three siblings ... Majoring in animal and poultry sciences with a concentration in production-business.



2014-15: Played in seven games ... Logged 57 plays at tailback and 38 on special teams ... Ran 21 times for 97 yards on the season ... Saw limited action on offense and also contributed on 11 special teams plays in the opener against William & Mary ... Was in on offense at tailback and on special teams in the win at Ohio State ... Was in on special teams against East Carolina ... Ran the ball twice for 10 yards and also made two tackles while seeing action at tailback and on special teams against Georgia Tech ... Finished the Western Michigan game with 22 yards on three rushes, while also working on special teams ... Ran the ball 12 times for 54 yards at North Carolina before suffering a fractured right clavicle ... Dressed for the Wake Forest and Virginia games, but did not see the field ... Returned to the field for the Military Bowl, playing 13 snaps on offense ... Carried the ball four times for 11 yards in that game ... Earned Iron Hokie honors in spring max testing ... Squatted 430 pounds, a new personal best.

2013-14: An honorable mention freshman All-American by College Football News ... Played in 12 games, starting 10 ... Was in on 516 plays at tailback in his debut season ... Led the team with 675 yards on 166 rushes, scoring 10 times on the ground ... Added two more touchdowns as part of his 17 receptions for 155 yards ... Scored his first career touchdown on a 77-yard run, finishing the game with 132 yards on 20 carries, also adding

a 6-yard reception in his collegiate debut against Alabama ... Scored two touchdowns, finishing the Western Carolina game with 68 yards on 15 carries ... Ran the ball 21 times for 42 yards at East Carolina ... Rushed 22 times for 110 yards in the triple overtime win over Marshall ... Carried the ball 14 times for 29 yards, scoring a touchdown against North Carolina ... Totaled 13 yards on nine rushes in the win over Pittsburgh ... Ran the ball 12 times for 44 yards against Duke ... Scored on the ground and in the air, catching four passes for 42 yards and running six times for 10 yards at Boston College ... Scored four rushing touchdowns in the win at Miami, rushing 14 times for 72 yards ... Ran the ball 16 times for 61 yards and a touchdown against Maryland ... Scored the Hokies' only touchdown on his only catch of the day, a 26-yard pass from Logan Thomas, finishing the game with 93 yards on 11 rushes at Virginia ... Suffered a broken left tibia in the Virginia game, undergoing surgery on Dec. 1 ... Missed all of spring practice.

2012-13: Worked at tailback while taking a redshirt year ... Used the off-season program to improve his strength and speed ... Ran 4.37 in the 40 and had a 375-pound front squat ... Rushed for 82 yards and a pair of touchdowns, including one of 50 yards, in the Hokies' final spring scrimmage ... Was honored as one of the top hustlers of off-season and spring workouts.

High School: A Parade All-American as a running back for Coach Ferrell Edmunds at Dan River High ... A SuperPrep and PrepStar All-American ... Named the Group A Offensive Player of the Year by VirginiaPreps ... Also a first-team Group A all-state selection at running back by VirginiaPreps ... Named the 2011 Danville Register & Bee All-Metro football offensive player of the year ... Rushed for 2,596 yards and 33 touchdowns on 283 carries, accounting for 61.5 percent of Dan River's offense ... Recorded 143 tackles (59 solo) and two sacks as a senior ... Also had four interceptions (two returned for touchdowns), two forced fumbles and a fumble recovery as a senior ... Rushed for 1,324 yards on 169 carries as a junior, scoring 13 touchdowns ... Recorded 124 tackles, 8.5 sacks and four forced fumbles as a junior ... Won a 200-meter dash state title in track and scored over 1,000 career points for his basketball team ... Listed as the No. 217 overall prospect in the country, the No. 16 outside linebacker and the No. 9 prospect in Virginia by Rivals ... Ranked as the No. 17 outside linebacker in the country by PrepStar ... Rated the No. 8 prospect in Virginia by The Roanoke Times ... Ranked as the No. 6 player in the state of Virginia by SuperPrep ... Ranked as the No. 40 outside linebacker in the country and the No. 11 player in his state by 247Sports ... Listed as the No. 42 middle linebacker in the country by Scout ... Ranked as the No. 68 "athlete" in the country, the No. 83 player in his region and the No. 17 player in the state by ESPN Recruiting Nation.

Personal: Ferrell Edmunds III ... Goes by "Trey" ... Born 12/30/94 in Danville, VA ... Son of Ferrell, Jr., and Felecia Edmunds ... Father was an NFL Pro Bowl tight end ... Younger brothers, Terrell and Tremaine, also play football for the Hokies ... Majoring in multimedia journalism.

Rushing	G	No.	Yds.	Avg.	TD	LG
2013	12	166	675	4.1	10	77
2014	7	21	97	4.6	0	26
Career	19	187	772	4.1	10	77
Receiving	G	No.	Yds.	Avg.	TD	LG
Receiving 2013	G 12	No. 17	Yds. 155	Avg. 9.1	TD 2	LG 26
	-			-		
2013	12	17	155	9.1	2	26



2014-15: A third-team All-ACC selection by ACSMA ... A second-team all-state selection by The Roanoke Times ... Started all 13 games ... Logged 846 plays, 722 at end and 124 on special teams ... Finished the season with

hokiesports.com

53 tackles, including 14.5 for loss and a team-high 9.5 sacks ... Made the first start of his career against William & Mary, assisting on three tackles, including one for loss ... Had three tackles and a hurry in the win at Ohio State ... Made six tackles, including 3.5 for loss, and added two hurries against East Carolina ... Made a tackle against both Georgia Tech and Western Michigan ... Had six tackles, including three sacks for a loss of 20 yards, also forcing a fumble at North Carolina ... Was named the ACC Defensive Lineman of the Week after his performance at North Carolina ... Made three tackles against Boston College ... Had four tackles at Duke ... Made seven tackles, 2.5 for a loss of 13 yards, also adding three QB hurries, at Wake Forest ... Had three tackles, two sacks for a 20-yard loss and two hurries in the win at Virginia ... Recorded seven tackles and a sack against Cincinnati in the Military Bowl ... Had off season shoulder injury and missed spring practice.

2013-14: Played in 11 games ... Was in on 76 plays, 69 on special teams and seven more on defense, making three tackles on the year ... Saw action on special teams in the season opener against Alabama ... Appeared on defense and special teams, helping on a pair of tackles against Western Carolina ... Was in on special teams at Georgia Tech and against North Carolina ... Made a tackle while in on special teams against Pittsburgh ... Saw action on defense and special teams against Duke ... Was in on special teams against Duke ... Was in on special teams at Boston College and Miami ... Saw action on special teams against Maryland, at Virginia and in the Sun Bowl.

2012-13: Worked at defensive end while taking a redshirt year ... Recorded a 320-pound bench press, a 350-pound front squat and a 270-pound push jerk in fall scout team testing ... Registered three tackles for loss, including a sack, during the first spring scrimmage ... Added a sack in the final scrimmage and added three tackles during the spring game.

High School: A SuperPrep and PrepStar All-American for Coach Chris Haddock at Centreville High ... A National Underclassmen Combine East Regional Second-Team All-America selection ... Named the Group AAA Defensive Player of the Year by VirginiaPreps ... Also a first-team Group AAA all-state selection at defensive line by VirginiaPreps ... The Co-Defensive Player of the Year and a first-team all-state selection at the Group AAA level by the Virginia High School Coaches Association ... The Northern Region Player of the Year ... A two-time All-Met selection by The Washington Post ... Made the first team his senior year as a defensive lineman ... Led Centreville to the Virginia Group AAA Division 6 title game ... Racked up 72 tackles his senior year, including 18 sacks, to go along with 32 quarterback pressures ... Also caught eight touchdown passes ... Had a 4.5-sack performance in the state semifinals against Hermitage ... Tore his ACL and meniscus in the state title game and underwent surgery in late December 2011 ... A member of the National Underclassmen Combine preseason East Regional Second-Team All-American Team ... Ranked as the No. 197 player in the country overall, the No. 13 weakside defensive end in the country and the No. 7 player in his state by 247Sports ... Listed as the No. 209 overall prospect in the country, the No. 15 outside linebacker in the country and the No. 8 prospect in Virginia by Rivals ... Ranked as the No. 18 outside linebacker in the country by PrepStar ... Rated the No. 4 prospect in Virginia by The Roanoke Times ... Ranked as the No. 2 player in the state of Virginia by SuperPrep ... Listed as the No. 23 defensive end in the country by Scout ... Ranked as the No. 17 outside linebacker in the country, the No. 27 player in his region and the No. 5 player in the state by ESPN Recruiting Nation ... Ranked as the No. 196 overall prospect in the country and the No. 19 defensive end in the country by Tom Lemming on MaxPreps ... Listed as the No. 202 player in the country and the No. 25 defensive end in the country by Scout.

Personal: Kenneth Ime Ekanem ... Born 4/8/94 in Centreville, VA ... Son of Ime and Mary Ekanem ... Has an older brother and an older sister ... Majoring in management with a concentration in entrepreneurship, innovation and technology management.

Tackles	G	UT	AT	Tot.	Loss	Sacks
2013	11	1	2	3	0- 0	0-0
2014	13	26	27	53	14.5-83	9.5-72
Career	24	27	29	56	14.5-83	9.5-72



2014-15: Played in and started three games ... Was in on 103 plays on defense and seven special teams plays ... Made the start at corner against William & Mary, finishing the game with three tackles and two pass break ups ... Had two break ups and two tackles in the win at Ohio State ... Made a tackle and broke up a pass against East Carolina ... Dressed for the Georgia Tech game, but did not play ... Re-aggravated a shin injury suffered in the spring and missed the last nine games ... Suffered a broken leg in practice in December and had surgery ... Was granted a medical hardship waiver.

2013-14: A third-team All-ACC selection by ACSMA ... A first-team Freshman All-American by 247Sports ... A second-team freshman All-American by College Football News ... Played in 12 games, starting nine ... Was in on 706 plays, 612 at corner and 96 on special teams ... Had 27 tackles, five interceptions and eight pass break ups in his first season ... Made the start at corner in his collegiate debut, finishing the opener against Alabama with a tackle ... Had an interception and two tackles against Western Carolina ... Made two interceptions and added two tackles at East Carolina ... Had two tackles in the triple overtime win over Marshall ... Made three tackles, also forcing a fumble and intercepting a pass at Georgia Tech ... Had four tackles and a break up in the win over North Carolina ... Broke up a pass and added three tackles in the win over Pittsburgh ... Missed the Duke game due to a concussion ... Returned but saw limited action on defense and special teams at Boston College ... Made three tackles, including one for loss, at Miami ... Had an interception and made three tackles against Maryland ... Made two tackles at Virginia ... Had two tackles and a pass break up in the Sun Bowl against UCLA ... Earned Iron Hokie honors in summer max testing ... Sat out the spring with a stress reaction in his left leg ... Had a bone graft procedure to aid the healing process after spring concluded.

2012-13: Did not sign an NLI as he graduated from high school early and enrolled at Virginia Tech in January 2013 ... Went through off-season workouts with the team ... Was named the top defensive newcomer during spring practice ... Contributed four tackles and two pass breakups in the team's first spring scrimmage ... Intercepted a pass and added another breakup in scrimmage two, while posting a pair tackles and a break-up in the final scrimmage ... Was in on three tackles and broke up a pass in the spring game.

High School: Named 2012 All-Region 4B-AAAAA first team at cornerback ... Named to the 2012 Newnan Times-Herald All-County Team as a receiver ... Led Northgate High as a senior with 31 receptions for 439 yards and four touchdowns ... Finished with 27 tackles ... Added six pass break-ups and caused a fumble ... Played both ways as a junior, earning all-county honors at receiver (18 catches, 294 yards, 4 TDs) and all-region honors at defensive back (47 tackles, 3 interceptions) ... Listed as the No. 54 cornerback in the country and the No. 55 prospect in Georgia by Rivals ... Ranked as the No. 39 cornerback in the country and the No. 40 player in his state by 247Sports ... Listed as the No. 99 safety in the country by Scout ... Ranked as the No. 26 cornerback in the country, the No. 183 player in his region and the No. 39 player in the state by ESPN Recruiting Nation ... A member of the National Honor Society and Beta Club.

Personal: Brandon Lamar Facyson ... Born 9/8/94 in Jacksonville, FL ... Son of Karen Riggins-Taylor and Frederick Facyson ... His mother and stepfather were principals in Dubai ... Cousin is former North Carolina quarterback Oscar Davenport ... Majoring in biological sciences with a goal of becoming a heart surgeon.

Tackles	G	UT	AT	Tot.	Los	s S	Sacks
2013	12	20	7	27	2.0-	8	0-0
2014	3	5	1	6	0-	0	0-0
Career	15	25	8	33	2.0-	8	0- 0
Interception	ns G	No.	Yds.	Avg.	TD	LG	PBU
2013	12	5	0	0.0	0	-	8
2014	3	0	0	0.0	0	-	5
Career	15	5	0	0.0	0	-	13
	-						




2014-15: Was redshirted ... Had a personal-best 310-pound bench in scout team maxing ... Posted a 36-inch vertical jump and a 355-pound squat.

Fork Union: Signed with Virginia Tech in 2013, but spent a year at Fork Union ... Was rated the No. 1 prep player in the country and the No. 1 safety in the country by 247Sports.

High School: Played for Coach Tom Hall at Manchester High ... A member of the ESPN 150, ranked 98th ... An Under Armour All-America Game selection ... Participated in the Gridiron Kings and The Opening ... A preseason SuperPrep All-American ... Had 72 tackles, including 11 for a loss and five sacks, with five forced fumbles and one interception in an injuryshortened senior season ... Recorded 93 tackles, including 11 for a loss, and four sacks as a junior ... Also caught 10 passes for 207 yards and three touchdowns as a tight end his junior season ... Listed as the No. 3 outside linebacker in the country by Scout ... Rated as the No. 83 overall player in the country, the No. 10 safety in the country and the No. 7 prospect in Virginia by Rivals ... Ranked as the No. 160 player in the country by PrepStar ... Rated the No. 8 prospect in Virginia by The Roanoke Times ... Ranked as the No. 9 player in Virginia in SuperPrep's preseason issue ... Ranked as the No. 36 overall player in the country, the No. 4 outside linebacker in the country and the No. 3 player in his state by 247Sports ... Ranked as the No. 8 safety in the country, the No. 16 player in his region and the No. 7 player in the state by ESPN Recruiting Nation.

Personal: Holland Tyrone Fisher, Jr. ... Born 10/12/94 in Lancaster, VA ... Son of Melissa Fisher and Holland Fisher, Sr. ... Has an older brother and a younger brother ... Majoring in human nutrition, foods and exercise.



2014-15: An honorable mention All-ACC selection by ACSMA and the coaches ... A second-team all-state selection by The Roanoke Times ... Played in all 13 games, making 11 starts ... Caught a pass in all 13 games ... Was in on 884 plays at receiver ... On the season, had a team-leading 56 receptions for 709 yards and six touchdowns, both team highs ... Caught four passes for 43 yards and a touchdown in his collegiate debut against William & Mary ... Caught two passes for 26 yards in the win at Ohio

State ... Scored two touchdowns against East Carolina, finishing the game making seven catches for 77 yards ... Became the first receiver to surpass 100 yards this season, finishing the Georgia Tech game with 114 on eight catches ... Went for 37 yards and a touchdown on three catches against Western Michigan ... Caught four passes for 69 yards at North Carolina ... Caught four passes for 58 yards at Pitt ... Surpassed the record for catches by a true freshman at Tech (30) ... Had two catches for 23 yards, including a 14-yard touchdown grab against Miami ... Led the way with 75 yards on seven catches against Boston College ... Caught four passes for 48 yards, including a 10-yard touchdown reception at Duke ... Had five receptions for 37 yards at Wake Forest ... Caught three passes for 58 yards against Virginia. ... Had three receptions for 44 yards in the Military Bowl win over Cincinnati ... Also completed a 30-yard pass to quarterback Michael Brewer ... Earned the Coaches Award for an exceptional spring practice session.

High School: Played for Coach Verlon Dorminey at Trinity Catholic ... A first-team Class 3A all-state selection as a wide receiver his senior season ... Named first-team All-First Coast by The Jacksonville Times-Union after his senior season ... Had 717 yards receiving and 12 touchdowns as a senior ... Also rushed for 201 yards and four touchdowns and passed for a touchdown ... A member of the Times-Union Super 24 Team ... Rated as the No. 54 player in the state of Florida by the Orlando Sentinel ... Listed as the No. 67 wide receiver in the nation and the No. 68 prospect in Florida by Rivals ... Ranked as the No. 196 player in the country, the No. 30 wide receiver in the country and the No. 25 player in his state by 247Sports ... Also played basketball, averaging 37 points per game as a senior ... Scored 59 points in one game ... Was named first-team All-First Coast and scored over 1,500 career points.

Personal: Isaiah Alexander Ford ... Born 2/9/96 in Jacksonville, FL ... Son of Aaron Ford and Jocelyn Grissett ... Has two older siblings: Delvron and Jamell ... Enrolled in university studies.

Receiving	G	No.	Yds.	Avg.	TD	LG	
2014	13	56	709	12.7	6	33	



2014-15: Played in two games ... Made two tackles while in on six defensive plays against William & Mary ... Saw action on special teams and made two tackles in the win at Ohio State ... Had season-ending surgery on his left shoulder on Sept. 16 ... Was granted a medical hardship waiver ... Earned Iron Hokie honors in spring max testing ... Squatted 400 pounds and posted a 35.5-inch vertical jump.

2013-14: Played in all 13 games ... Was in on 128 plays, 30 on defense and 98 on special teams, making seven tackles ... Made two tackles while in on defense and special teams in the season opener against Alabama ... Worked on defense and special teams, making two tackles, against Western Carolina ... Made a tackle while in on special teams at East Carolina ... Saw action on special teams at Georgia Tech ... Made a tackle while in at rover and on special teams against North Carolina ... Was in on 10 special teams plays in the win over Pittsburgh ... Saw action on special teams against Duke ... Was in on 12 special teams plays at Boston College ... Appeared on special teams in the win at Miami and against Maryland ... Was in on a tackle while on special teams at Virginia ... Saw action on 10 special teams plays in the Sun Bowl ... Earned the Dr. Richard Bullock Award (player who showed the most improvement during spring workouts) for the defense at the end of the spring session.

2012-13: Played in all 13 games, mostly on special teams ... Also worked at free safety ... Saw action on 108 special teams plays and 36 defensive snaps, totaling 144 plays ... Had five tackles and a pass break-up ... Played 13 snaps

on defense, while also appearing on special teams against Austin Peay ... Saw time on special teams at Pittsburgh ... Had a tackle and a break-up while seeing time on special teams and defense against Bowling Green ... Appeared on special teams against Cincinnati ... Helped on a tackle while in on 11 special teams plays at North Carolina ... Saw action at both safety and on special teams against Duke ... Contributed on 10 special teams plays at Clemson ... Was in on 11 special teams plays at Miami ... Played six snaps at safety against Florida State, while also contributing on special teams ... Was in on 12 special teams plays at Boston College ... Had one tackle while in on 12 special teams against Rutgers in the Russell Athletic Bowl ... Moved to rover during spring practice ... Was in on four tackles, including one for loss during the first spring scrimmage.

High School: A National Underclassmen Combine East Regional First-Team All-America selection for Coach Kevin Tucker at Thomas Dale High ... A first-team All-Met selection at defensive back by The Richmond Times-Dispatch as a senior ... Finished with 91 tackles (46 solo) and three interceptions his senior season, returning two for touchdowns in the same game ... Also caught 16 passes as a receiver for 420 yards his senior year ... Was the Central District's defensive player of the year ... A first-team All-Central District choice both as a receiver and a defensive back ... A secondteam All-Central Region selection as both a wide receiver and defensive back ... A member of the National Underclassmen Combine preseason East Regional Second-Team All-American Team ... Registered 510 yards receiving and six touchdowns his junior season as a receiver ... Collected 50 tackles and had three interceptions from his safety position as a junior ... Ranked as the No. 23 safety in the country and the No. 14 player in his state by 247Sports ... Listed as the No. 21 prospect in Virginia by Rivals ... Rated the No. 18 prospect in Virginia by The Roanoke Times ... Ranked as the No. 21 player in the state of Virginia by SuperPrep ... Listed as the No. 93 wide receiver in the country by Scout ... Ranked as the No. 116 wide receiver in the country, the No. 113 player in his region and the No. 23 player in the state by ESPN Recruiting Nation.

Personal: Desmond Tyler Frye ... Born 3/30/94 in Newark, DE ... Son of Clinton and Allison Frye ... Has two older sisters and an older brother ... One of his older sisters (Alyssa) played basketball at the College of Charleston ... Majoring in consumer studies.

Tackles	G	UT	AT	Tot.	Loss	Sacks
2012	13	3	2	5	0- 0	0-0
2013	13	3	5	8	0- 0	0-0
2014	2	2	0	2	0- 0	0-0
Career	28	8	7	15	0- 0	0-0



2014-15: A Walter Camp, Football Writers of America, USA Today and Fox Sports second-team All-America selection ... Named a third-team All-America by The Associated Press and Athlon ... A first-team All-ACC selection by ACSMA and the coaches ... Named the state Division I defensive player of the year by The Roanoke Times ... A first-team all-state selection by The Roanoke Times ... A first-team all-state selection by The Roanoke Times ... A first-team all-state selection by The Roanoke Times ... Had 54 tackles, including 4.5 for loss and two sacks ... Recorded two interceptions, 15 pass breakups and a forced fumble ... Helped lead the Hokies with five tackles, also adding a sack and a break up in the opener against William & Mary ... Broke up two passes and made five tackles in the win at Ohio State ... Had four break ups and made two tackles against East Carolina ... Finished the Georgia Tech game making two tackles and breaking up two passes ... Had three tackles and break up against Western Michigan ... Returned an interception 47 yards for

a touchdown, and added four tackles and two break ups at North Carolina ... Was named ACC Defensive Back of the Week for his performance at North Carolina ... Made five tackles and broke up a pass at Pitt ... Had five tackles against Miami and Boston College ... Made two tackles in the win at Duke ... Had five tackles and a break up at Wake Forest ... Made seven tackles in the win over Virginia ... Had an interception and four tackles in Tech's Military Bowl win over Cincinnati ... Had offseason wrist surgery for a fracture he played with most of the season.

2013-14: A second-team All-ACC selection by both the coaches and ACSMA ... The league's defensive rookie of the year by both groups ... A first-team Freshman All-American by the FWAA, Sporting News, 247Sports and College Football News ... Played in all 13 games, making 12 starts ... Was in on 851 plays, 757 at corner and 94 more on special teams ... Intercepted six passes and made 58 tackles in his first season ... Made the start at corner in his collegiate debut, finishing the opener against Alabama with four tackles ... Broke up the pass that led to a Detrick Bonner interception and touchdown, while also adding a pair of tackles and a hurry against Western Carolina ... Made five tackles and broke up a pass at East Carolina ... Added an interception to his seven tackles against Marshall ... Made it back-to-back games with an interception, while also making three tackles at Georgia Tech ... Broke up a pass and made five tackles in the win over North Carolina ... Had three tackles, a break up and a hurry in the win over Pittsburgh ... Made three interceptions, adding three tackles and a break up against Duke ...

Earned ACC co-Defensive Back of the Week honors for his play against Duke ... Had six tackles at Boston College ... Totaled three tackles in the win at Miami ... Made eight tackles, also forcing and recovering a fumble against Maryland ... Had an interception and four break ups, while helping lead the team with eight tackles at Virginia ... Named ACC Defensive Back for his play against Virginia ... Had two tackles in the Sun Bowl ... Earned the Don Williams TEAM UNITED Award (player who puts the team first during spring workouts) for the defense at the end of the spring session.

High School: Played for Coach Bob Milloy at Our Lady of Good Counsel ... A PARADE First-Team All-American as an athlete ... A U.S. Army All-America Game selection ... A second-team All-American by MaxPreps ... The Gatorade State Player of the Year in Maryland ... The U.S. Army All-American Defensive Player of the Year ... Listed as the No. 9 overall prospect in the country, the No. 2 cornerback in the nation and the No. 1 prospect in Maryland by Rivals ... Ranked as the No. 21 player in the country by PrepStar ... Ranked as the No. 1 player in the area of Maryland/D.C./Delaware/West Virginia in SuperPrep's preseason issue ... Ranked as the No. 31 player in the country, the No. 3 cornerback in the country and the No. 2 player in his state by 247Sports ... Listed as the No. 3 cornerback in the country by Scout ... Ranked as the No. 5 cornerback in the country, the No. 3 player in his region and the No. 1 player in the state by ESPN Recruiting Nation ... Rated as the No. 55 overall player in the country and the No. 3 cornerback by MaxPreps ... A member of the ESPN150, ranked 18th ... Participated in the Gridiron Kings and The Opening ... A preseason SuperPrep All-American ... The All-Met Offensive Player of the Year, as named by The Washington Post ... Had 44 receptions for 695 yards and seven touchdowns, including three in the WCAC championship game against rival DeMatha ... First-team All-WCAC ... Had three interceptions, eight pass breakups and 28 tackles, including a sack, as teams shied away from his side most of the season ... An All-Met selection at defensive back as a junior.

Personal: Kendall Christopher Fuller ... Born 2/13/95 in Baltimore, MD ... Son of Vincent Fuller and Nina Dorsey-Fuller ... Has three older brothers, all of whom played football for Tech – Vincent, Corey and Kyle ... Vincent played seven years in the NFL for the Tennessee Titans and Detroit Lions ... Corey is with the Detroit Lions and Kyle was drafted in the first round of the 2014 NFL Draft by the Chicago Bears ... Cousin of former Hokie football player Damien Russell ... Majoring in finance.

Tackles	G	UT	AT	Tot.	Loss	5	Sacks
2013	13	38	20	58	2.5- 7		0.5- 3
2014	13	32	22	54	4.5- 18		2.0-11
Career	26	70	42	112	7.0-25		2.5-14
Interceptio	ons G	No.	Yds.	Avg.	TD	LG	PBU
2013	13	6	1	0.2	0	3	11
2014	13	2	47	23.5	1	47	15
Career	26	8	48	6.0	1	47	26
2014 Career Interceptio 2013 2014	13 26 ons G 13 13	32 70 No. 6 2	22 42 Yds. 1 47	54 112 Avg. 0.2 23.5	4.5- 18 7.0- 25 TD 0 1	LG 3 47	2.0-12 2.5-14 PB 1 1



2014-15: Did not dress for any games, taking a redshirt ... Worked with the scout team ... A Super Iron Hokie in the weight room ... Benched 375 pounds, squatted 440 pounds and posted a 36-inch vertical jump in spring max testing.

2013-14: Joined the Hokies in spring of 2014 as a walk-on after transferring from Bluefield College ... Went through spring practice as an outside linebacker and free safety.

Bluefield: Played the 2013 season for Coach Stacy Hairston at Bluefield (WV) College ... Started all season, averaging 9.2 tackles per game ... Had four sacks and forced three fumbles ... Played on every special teams unit.

High School: Lettered three times for Coach Tim Cromer at Christiansburg High ... An all-district selection at defensive end ... Helped lead team to a Virginia Group AA state runner-up finish ... Played quarterback, linebacker, defensive end, offensive guard and kicked during his high school career ... Also played basketball for Coach Shawn Good, a former Tech basketball player ... Team won the Virginia Group AA state title in 2012.

Personal: Johnathan Isaac Galante ... Born 5/27/94 in Birmingham, AL ... Son of Joe and Stephanie Galante ... Both parents went to Virginia Tech ... Has a younger sister, Isabel ... Majoring in finance with a concentration in financial planning.



2014-15: Played in three games ... Logged 14 plays on offense ... Made his collegiate debut, playing seven offensive plays against William & Mary ... Saw four snaps against Western Michigan ... Was in on three plays on offense at North Carolina ... Posted a 365-pound bench press in spring max testing ... Also squatted 420 pounds ... Earned the Paul Torgersen Award for the top newcomer in spring practice.

High School: Played for Coach Vince Bedesem at Council Rock South High ... A Semper Fidelis All-America Game selection ... A Pennsylvania Class AAAA all-state selection to the first team following his senior season ... Earned first-team All-SOL National Conference as an interior offensive and defensive lineman ... Ranked as the No. 8 center in the country and the No. 26 player in his state by 247Sports ... Rated as the No. 38 player in the state of Pennsylvania by Rivals ... Ranked as the No. 30 offensive guard in the country, the No. 65 player in his region and the No. 12 player in the state by ESPN Recruiting Nation.

Personal: Eric Francis Gallo ... Born 10/18/95 in Philadelphia, PA ... Son of Pat and Patty Gallo ... Has an older brother, a younger brother and a younger sister ... Majoring in business.




2014-15: Continued to work with the scout team, but did not dress for any games ... Posted a 365-pound bench press and a 515-pound squat in spring max testing.

2013-14: Joined the team in spring 2014 as a walk-on after two vears on campus.

High School: Played for Coach Christopher Beagan at Monroe

Township High ... Played two years of varsity football at defensive end, defensive tackle and offensive tackle.

Personal: Laird Corey Kenley Gardner ... Born 8/3/93 in Orange, NJ ... Son of Lily and Lonsdale Gardner ... Has two older brothers, Lenneal and Lorwin, and a younger sister, Leandra ... Majoring in economics.



2014-15: Played in seven games, making one start ... Was in on 27 plays on defense and 44 on special teams ... Made one tackle while in on defense and special teams against William & Mary ... Saw action on defense in the win at Ohio State ... Was in on special teams against East Carolina and Georgia Tech ... Made his first career start and finished with a tackle against Western Michigan ... Saw action on special teams at North Carolina ... Made a tackle while in on special teams at Pitt ... Was in on special teams against Virginia ... Had a big game against Cincinnati in the Military Bowl, averaging 36.5 yards on kickoff returns.

2013-14: Played in all 13 games ... Was in on 225 plays, 128 on defense and 97 on special teams ... Made eight tackles and broke up a pass during his debut season ... Saw action on defense and special teams, returning two kicks for 39 yards, in the season opener against Alabama ... Was in on defense as well as special teams against Western Carolina and at East Carolina ... Saw action on special teams against Marshall and at Georgia Tech ... Made a tackle while in on special teams against Pittsburgh ... Saw action on special teams against Duke and at Boston College ... Was in on 14 plays on defense and 11 special teams plays, making one tackle, at Miami ... Made four tackles and broke up a pass while in on 43 plays on defense and

four special teams plays against Maryland ... Made a tackle while in on 60 defensive plays, also contributing on special teams, at Virginia ... Got three plays on defense and three more on special teams in the Sun Bowl.

2012-13: Got a brief look at wide receiver before switching to cornerback during a redshirt season ... Gained some much-needed weight during the off-season program and turned in a 35-inch vertical jump ... Moved to free safety for the spring ... Intercepted a pass and had four tackles during the first scrimmage ... Returned an interception 98 yards for a touchdown during the spring game ... Also contributed five tackles for the winning White team.

High School: A member of the PrepStar All-Atlantic Region squad for Coach Curtis Williams at Woodrow Wilson High ... A two-time first-team All-Eastern District choice as a defensive back ... As a senior, passed for 1,035 yards and eight touchdowns ... Also had 395 rushing yards and four scores ... On defense, recorded 32 tackles, four forced fumbles and had three fumble recoveries ... Listed as the No. 24 safety in the country and the No. 13 prospect in Virginia by Rivals ... Ranked as the No. 38 "athlete" in the country and the No. 17 player in his state by 247Sports ... Rated the No. 25 prospect in Virginia by The Roanoke Times ... Ranked as the No. 25 player in the state of Virginia by SuperPrep ... Listed as the No. 114 safety in the country by Scout ... Ranked as the No. 60 "athlete" in the country, the No. 79 player in his region and the No. 15 player in the state by ESPN Recruiting Nation.

Personal: Der'Woun T. Greene ... Born 6/13/94 in Portsmouth, VA ... Son of Derwood Greene and Latasha Sallee-Brown ... Has three younger brothers and two younger sisters ... Majoring in multimedia journalism.

Tackles	G	UT	AT	Tot.	Loss	Sacks
2013	13	5	3	8	0- 0	0- 0
2014	9	1	3	4	0- 0	0- 0
Career	22	6	6	12	0- 0	0-0

HOKIES

WADE HANSEN

OFFENSIVE LINE • 6-5 • 300 • R-SR. TROY, N.Y. • TAMARAC H.S./R.P.I.

2014-15: Played in all 13 games, making three starts ... Logged 430 plays, 349 on offense and 81 on special teams ... Was in on offense and special teams in the opener against William & Mary ... Saw action on special teams at Ohio State and against East Carolina ... Saw action on special teams against Georgia Tech ... Was in on nine offensive snaps and 11 special teams plays against Western Michigan ... Logged three snaps on offense and 11 special teams plays at Pitt ... Saw action on six special teams plays at Pitt ... Saw action on six special teams plays at Pitt ... Saw action on six special teams plays against Miami ... Was in on 61 offensive snaps, while also contributing on special teams against Boston College ... Made the first start of his career at Duke ... Had four knockdowns while in on all 70 snaps on offense at Wake Forest ... Had four knockdowns while in on 48 snaps on offense against Virginia, starting at right tackle ... Came off the bench against Cincinnati in the Military Bowl, but still played 60 snaps on offense

2013-14: Sat out the year per NCAA rules after transferring from Rensselaer Polytechnic Institute ... Year served as his redshirt season ... Posted a 305-pound bench press and a 275-pound push jerk in fall scout team max testing.

RPI: Played in eight games as a sophomore ... Recorded 45 tackles, including 21 unassisted ... Had a team-high 9.5 tackles for a loss and 6.5 sacks ... Named the team's Defensive Player of the Week (9/22) ... An All-Liberty League Defensive Second-team selection ... Played nine games as a freshman ... Had 25 tackles, including 13 unassisted ... Posted 5.0 tackles for loss ... Recorded half a sack and a quarterback hurry ... Won the team's Rookie of the Year Award.

High School: Played four years of football for Coach Erik Roadcap at Tamarac High ... A three-year starter (defensive end, tackle) and two-year captain ... Named all-conference first-team defensive end and offensive line in 2010 ... Named to The Times Union All-Area offensive line ... Named to The Troy Record All-Area squad ... A scholar-athlete ... Named second-team all-conference in 2009 ... A two-year basketball starter and captain ... Named to the Rensselaer Tip-Off Tournament All-Tournament Team ... Won the Leadership Award for physical education, athletics and academics.

Personal: Wade Edward Hansen ... Born 9/8/93 in Loudonville, NY ... Son of Craig and Pauline Hansen ... Has a younger sister, Hailey ... Majoring in history.



2014-15: Played in six games ... Logged 44 special teams plays ... Was in on special teams against William & Mary ... Saw action on special teams in the win at Ohio State ... Was in on special teams against East Carolina and Georgia Tech ... Contributed on special teams at Pitt ... Was in on five special teams plays against Miami and four plays against Boston College ... Was on the punt return team in the Military Bowl against Cincinnati ... Posted a 450-pound squat in spring max testing.

2013-14: Did not dress for any games ... Continued to work with the scout team as a defensive end ... Posted a 300-pound bench press and a 275-pound power clean in fall scout team max testing.

2012-13: Worked at defensive end while being redshirted ... Recorded a 285-pound bench press, a 295-pound front squat and a 225-pound push jerk in fall scout team testing ... Contributed a tackle for loss in the first spring scrimmage.

High School: Lettered three times for Coach Gerry Pannoni at South County High ... A two-time All-Patriot District player (second team as a junior DE, first team as a senior DE) ... Was also second-team all-district his senior year as a tight end ... A second-team All-Northern Region his senior year ... Had 11 sacks, five forced fumbles and scored a touchdown from his defensive end spot ... Led his team to a Group AAA, Division 5 state runnerup placement ... Also played basketball for two years.

Personal: Jeremy Lee Haynes ... Born 10/4/93 in Woodbridge, VA ... Son of Maria and Earl Haynes ... Has two older siblings ... Majoring in business information technology with a concentration in computer-based decision support systems.



2014-15: Took a redshirt year while working with the scout team ... Was moved to tight end during the season and the move stuck.

High School: Played quarterback at Salem High for Coach Stephen Magenbauer ... Lettered three times ... Was all-district and all-region as a senior, leading Salem to the state semifinals ... Threw for 1,768 yards and 16 touchdowns ... Was all-district as a junior, throwing for 1,109 yards and 11 touchdowns ... Also played basketball for three seasons ... Was first-team alldistrict and second-team all-region as a senior in helping lead the Spartans to a state title ... Was MVP of the championship, scoring 20 points and grabbing 11 rebounds in the final ... Was second-team all-district as a junior.

Personal: Matthew Edward Hill ... Born 10/28/94 in Galax, VA ... Son of James and Rhonda Hill ... Father attended Virginia Tech ... Has an older sister, Amanda ... Majoring in accounting and information systems.



2014-15: A third-team All-ACC selection by ACSMA ... A freshman All-American, as selected by USA Today ... A first-team all-state selection by The Roanoke Times ... Played in all 13 games, making 10 starts ... Logged 678 plays, 612 on offense and 66 on special teams ... Recorded 45 receptions on the season, the most ever for a freshman tight end at Tech ... Receptions totaled 526 yards and six touchdowns ... Also scored a touchdown on special teams ... Caught six passes for 38 yards and a touchdown in his collegiate debut against William & Mary ... Scored a touchdown in his first career start, finishing the Ohio State win with two catches for 21 yards ... Made two receptions for 53 yards against East Carolina ... Helped the Hokies convert a two-point conversion after the Michael Brewer touchdown, also adding a 4-yard reception against Georgia Tech ... Went for 88 yards and touchdown on four catches against Western Michigan ... Caught two passes for 30 yards, including a 26-yard touchdown grab at North Carolina ... Had 55 yards on three receptions at Pitt ... Caught four passes for 27 yards against Miami ... Had 44 yards on five receptions, including a 7-yard touchdown grab, against Boston College... Scored the eventual game-winning touchdown on a 15-yard reception to start the fourth quarter, finishing the game at Duke with six catches for 57 yards ... Had four receptions for 39 yards at Wake Forest ... Became the single-season leader for catches by a tight end under Beamer as his four grabs surpassed the previous mark of 38 ... Scored the game-winning touchdown against Virginia on a 9-yard pass from Michael Brewer and recovered a blocked punt in the end zone in the second quarter ... Had three catches against Cincinnati in the Military Bowl ... Squatted 450 pounds in spring max testing.

2013-14: Redshirted while working with the scout team as both a quarterback and tight end ... Bench pressed 315 pounds and posted a 365-pound front squat in fall scout team max testing ... Improved those numbers in spring testing, posting a 325-pound bench press, a 400-pound front squat, a 315-pound power clean and a 300-pound push jerk ... Made the permanent move to tight end for the spring ... Earned the Coaches Award for the offense for his exceptional spring session.

High School: Played for Coach Robert Jackson at Salem High ... Listed as the No. 171 overall player in the country, the No. 10 pro-style quarterback in the country and the No. 10 prospect in Virginia by Rivals ... Ranked as the No. 179 overall player in the country by PrepStar ... Rated the No. 4 prospect in Virginia by The Roanoke Times ... Ranked as the No. 5 player in Virginia in SuperPrep's preseason issue ... Ranked as the No. 114 overall player in the country, the No. 4 dual-threat quarterback in the country and the No. 7 player in his state by 247Sports ... Listed as the No. 43 quarterback in the country by Scout ... Ranked as the No. 15 dual-threat quarterback in the country, the No. 40 player in his region and the No. 14 player in the state by ESPN Recruiting Nation ... Rated as the No. 72 overall player in the country and the No. 5 combo quarterback by MaxPreps ... A member of the ESPN300, ranked 277th ... Participated in the Offense-Defense All-America

hokiesports.com

Bowl ... A preseason SuperPrep All-American ... A first-team All-Eastern Region selection as an "athlete" ... A second-team All-Tidewater selection by The Virginian Pilot as a senior ... A first-team All-Beach District selection as an "athlete" and second-team selection at quarterback his senior year ... Second-team All-757 ... Completed 126 of 206 for 2,214 yards, with 18 touchdowns and six interceptions his senior season ... Also rushed for more than 505 yards and 11 touchdowns as a senior ... Completed 64 percent of his passes for 2,142 yards and 26 touchdowns, with six interceptions as a junior ... Ran for 434 yards and nine touchdowns his junior season.

Personal: Temuchin Hodges ... Goes by "Bucky" ... Born 8/8/95 in Virginia Beach, VA ... Son of Temuchin Hodges and Kimberly Thompson ... Has an older brother and a younger sister ... Majoring in human development.

Rushing	G	No.	Yds.	Avg.	TD	LG				
2014	13	7	20	2.9	0	5				
Receiving	G	No.	Yds.	Avg.	TD	LG				
2014	13	45	526	11.7	7	50				
2014 13 45 520 11.7 7 50										



2014-15: Was in on 10 special teams plays ... Had a tackle while in on special teams against William & Mary ... Made a tackle in the Ohio State game, but suffered a season-ending ACL tear in his right knee ... Was limited in the spring.

2013-14: Joined the team in the fall as an invited walk-on ... Was redshirted as he worked with the scout team as a linebacker ... Posted a 285-pound bench press and a 400-pound front squat in fall scout team max testing.

High School: Lettered three times for Coach Mike Lalli at Chantilly ... A first-team All-Group AAA selection by Virginia Preps and the Virginia High School Coaches' Association and the Concorde District Defensive Player of the Year. ... A second-team All-Met selection by The Washington Post as a senior ... Named all-region ... Rated the No. 91 player in the state of Virginia by The Roanoke Times ... Had more than 600 yards receiving as a tight end his final season ... Also accounted for 140 tackles as a senior, close to 40 of them for loss ... Also lettered in basketball three times.

Personal: Sean Patrick Huelskamp ... Born 2/20/95 in Fairfax, VA ... Son of Ken and Colleen Huelskamp ... Brother, Trey, played football at Davidson ... Majoring in finance.



2014-15: Played in 10 games ... Logged 76 special teams plays ... Saw action on 10 special teams plays against William & Mary ... Was in on special teams in the win at Ohio State and against Western Michigan ... Saw action on 11 special teams plays at Pitt and against Miami ... Was in on 14 special teams plays against Boston College ... Saw action on 10 special teams plays at Duke ... Was in on special teams at Wake Forest ... Saw action on five special

Outlook

A.J. HUGHES

PUNTER • 6-1 • 195 • SR. TERRE HAUTE, IND. • TERRE HAUTE NORTH VIGO H.S.

2014-15: Played in all 13 games ... Was in on 135 plays as the primary punter ... Battled through back pain much of the season, resulting in a lower average ... Kicked 83 times for an average of 39.9 yards per punt ... Had 22 kicks downed inside the 20-yard line and 20 punts fair caught ... Had 13 punts of 50 yards or longer ... Punted three times for a 46.3-yard average in the opener against William & Mary ... Averaged 44.7 yards on six punts in the win at Ohio State ... Punted eight times for a 40.8 yard average against East Carolina, landing two inside the 20 ... Punted three times, placing two inside the 20 against Georgia Tech ... Landed three of his five punts inside the 20 against Western Michigan ... Punted seven times for a 40.0-yard average, landing four inside the 20 at North Carolina ... Averaged 41.7 yards on seven punts at Pitt ... Punted seven times for a 44.0 average against Miami ... Averaged 43.9 yards per punt with a 60-yard long against Boston College ... Threw a 10-yard pass on a fake punt play, and kicked off eight times for a 35.4-yard average at Duke ... Punted nine times, landing two inside the 20 at Wake Forest ... Landed three of his eight punts inside the 20 against Virginia ... Punted five times against Cincinnati ... Had back surgery in January to repair a slightly herniated disc.

2013-14: A second-team All-ACC selection by ACSMA and the coaches ... An honorable mention Sophomore All-American by College Football News ... Played in all 13 games, logging 80 plays ... Punted 78 times for an average of 44.1 yards, placing 24 inside the 20 with 24 punts of 50 yards or longer ... Landed three of 13 punts inside the 20, averaging 45.1 yards against Alabama ... Punted twice and averaged 43.0 yards against Western Carolina ... Punted five times, landing two inside the 20, averaging 44.0 yards at East Carolina ... Averaged 44.2 yards on five punts against Marshall ... Placed three of six punts inside the 20, averaging 42.7 yards at Georgia Tech ... Averaged 46.1 yards on eight punts in the win over North Carolina ... Set a new career high, averaging 52.8 yards on four punts in the win over Pittsburgh ... Punted three times for a 36.7 average against Duke ... Averaged 46.7 yards on three punts at Boston College ... Made a tackle and landed two of his five punts inside the 20 at Miami ... Punted 10 times, setting a new career long of 64 yards against Maryland ... Punted five times for a 44-yard average against Virginia ... Punted nine times in the Sun Bowl for a 41.2-yard average ... Had a long of 53 yards and a career-best five punts downed inside the 20-yard line.

2012-13: Played in all 13 games, serving as Tech's punter for the entire year ... Earned USA Today and ESPN.com all-bowl team honors ... Averaged 40.6 yards on 76 punts for the year ... Had a long of 53 yards with 22 inside the 20-yard line and 15 punts of 50 yards or longer ... Punted six times for a 36.2-yard average and one touchback in the opener against Georgia Tech ... Averaged 44.0 yards on five punts against Austin Peay ... Punted four times for a 40.8-yard average, placing two inside the 20 against Pittsburgh ... Punted six times for a 39.2-yard average against Bowling Green ... Had a 45.9-yard average with a touchback on seven punts against Cincinnati ... Landed one punt inside the 20, averaging 40.5 yards on four punts against Duke ... Punted five times, landing two inside the 20 at Miami ... Averaged 44.5 yards on six punts, landing three inside the 20 against Florida State ... Punted seven times, placing two inside the 20 at Boston College, also making a tackle ... Averaged 39.9 yards on nine punts, landing three inside the 20 against Virginia, adding one tackle. ... Made a tackle and put four punts inside the 20, averaging 42.2 yards on 11 punts in the win over Rutgers in the Russell Athletic Bowl ... Averaged 42.8 yards on nine punts with a long of 53 yards during spring scrimmages ... Punted six times for a 41.0 average in the spring game with a long of 50 yards.

High School: Lettered three times for Coach Chris Barrett at Terre Haute North Vigo High ... An AP all-state selection his senior year ... A Wabash Valley Coaches Association All-Star team member ... Ranked the No. 11 punter in the nation by Kohls Kicking ... Had a 74-yard punt his senior season and placed 50 percent of his punts inside the 20-yard line ... Played at the same high school as starting New York Giants punter Steve Weatherford, who was part of the Super Bowl Championship squad ... A multiple-time state qualifier in the pole vault on the indoor and outdoor track & field squad.

Personal: Joseph Andrew Hughes ... Goes by "A.J." ... Born 12/7/93 in Jasper, IN ... Son of Reed and Lynn Hughes ... Majoring in marketing management.

Punts	G	No.	Yds.	Avg.	Long	120
2012	13	79	3,204	40.6	57	22
2013	13	78	3,442	44.1	64	24
2014	13	83	3,314	39.9	50	22
Career	39	240	9,960	41.5	64	50
/						

teams plays against Virginia and four more against Cincinnati in the Military Bowl ... Earned Iron Hokie honors in spring max testing ... Posted a 340-pound bench press.

2013-14: Was not part of the team ... Rejoined the program in January 2014 ... Recorded a 355-pound bench press and a 330-pound front squat in spring max testing ... Practiced at free safety and rover in the spring.

2012-13: Dressed early on, but ended up taking a redshirt ... Recorded a 350-pound bench press, a 320-pound front squat and a 260-pound clean to

earn Iron Hokie honors during the off-season ... Was sidelined by a shoulder injury early in spring practices.

High School: Lettered twice for Coach Jim Poythress at Lake Braddock High ... A two-year starter who earned all-region honors his senior year ... Had eight interceptions ... Also played basketball, earning all-district honors.

Personal: Gregory Scott Jones ... Born 10/12/93 in Petersburg, VA ... Son of Karen and Scott Jones ... Grandfather played basketball at Virginia State University ... Has two sisters ... Majoring in human development.



2014-15: Played in all 13 games ... Logged 127 plays on special teams and five plays on defense ... Had two tackles on the season ... Was in on seven special teams play in the opener against William & Mary ... Saw action on special teams at Ohio State and against East Carolina ... Logged 11 plays on special teams against Georgia Tech ... Was in at defensive end as well as on special teams against Western Michigan ... Saw action on 14 special teams plays at North Carolina ... Was in on 11 special teams plays at Pitt ... Saw action on special teams against Boston College ... Was in on no play on defense and also contributed on special teams at Duke ... Saw action on 10 special teams plays at Wake Forest ... Was in on 13 plays on special teams against Virginia and five against Cincinnati in the Military Bowl ... Posted a 360-pound bench press and a 450-pound squat in spring max testing.

High School: Played for Coach Biff Poggi at the Gilman School ... An Under Armour All-America Game selection ... Named to the Baltimore Sun All-Metro first team his junior and senior seasons ... A two-time consensus all-state selection ... Had 85 tackles, including 16 for loss and nine sacks, and two forced fumbles as a senior ... Listed as the No. 226 overall prospect in the country, the No. 16 outside linebacker in the nation and the No. 4 prospect in Maryland by Rivals ... Ranked as the No. 20 weakside defensive end in the country and the No. 9 player in his state by 247Sports ... Listed as the No. 55 outside linebacker in the country by Scout ... Ranked as the No. 53 outside linebacker in the country, the No. 12 player in the state by ESPN Recruiting Nation ... Also played basketball, winning four state titles, and ran track.

Personal: Melvin Manneh Keihn ... Born 6/21/95 in Monrovia, Liberia ... Son of Bainda and Satta Keihn ... Father lives in the States, but his mother still lives in Liberia ... Left Liberia when he was 8 years old and hasn't been back ... Has two younger brothers and a younger sister in the States ... Enrolled in university studies.



2014-15: Played in seven games ... Logged 35 plays ... Kicked off twice and averaged 62.0 yards in the opener against William & Mary ... Kicked off three times against Georgia Tech, averaging 63.0 yards ... Kicked off seven times for an average of 63.4 yards against Western Michigan ... Kicked off seven times for a 60.1-yard average at North Carolina ... Averaged 61.3 yards on four kickoffs at Pitt ... Kicked off once against Miami ... Handled three of the five kickoffs against Boston College ... Kicked off seven times in the Military Bowl against Cincinnati. **2013-14:** Joined the team in the fall as an invited walk-on ... Played in 10 games, logging 39 plays ... Kicked off 39 times, averaging 61.5 yards per kick ... Kicked off three times for an average of 63.0 yards in the season opener against Alabama ... Averaged 62.6 yards on five kickoffs against Western Carolina ... Kicked off three times averaging 64.0 yards at East Carolina ... Averaged 65.0 yards on four kickoffs against Marshall ... Kicked off four times for an average of 63.5 yards at Georgia Tech ... Averaged 63.0 yards on five kickoffs against North Carolina ... Kicked off six times, averaging 63.5 per kick in the win over Pittsburgh ... Missed the Duke, Boston College and Miami games due to an injury to his kicking leg ... Returned for the Maryland game and kicked off four times, averaging 62.8 yards and also making a tackle ... Had three kickoffs at Virginia ... Kicked off twice in the Sun Bowl.

High School: A first-team all-state selection as a kicker by VirginiaPreps his senior season ... Averaged 42.5 yards per punt and dropped 48 percent of his punts inside the 20 yard line with just four touchbacks ... Was good on 11 field goals and also put 40 of his 46 kickoffs into the end zone for touchbacks ... Averaged 44 yards per punt as a junior while depositing over 70 percent of kickoffs into the end zone as a junior ... Converted 17 extra points as a junior and had seven field goals with a long of 49 yards ... Named first-team all-district and regional punter and second-team kicker ... A VirginiaPreps AA First-Team All-State punter and VirginiaPreps AA underclassmen firstteam all-state punter ... Set five school kicking and punting records and one state record submitted (single game six punts for 50.33 yard average) ... Connected on four field goals and 36 extra points as a sophomore ... A Prokicker.com All-American in 2011.

Personal: Mitchell Robert Ludwig ... Born 8/10/94 in Charleston, WV ... Son of Val and Matt Ludwig ... Has a younger sister, Ellie ... Majoring in consumer studies.



2014-15: Joined the program in January after graduating from high school early ... Posted a 455-pound squat and a 320-pound clean in spring max testing.

High School: A member of the All-Southeast Region Team by SuperPrep ... A Florida All-State Class 7A first-team selection as a senior ... The Pinellas County Defensive Player of Year as named by The Tampa Bay Times ... A first-team all-county selection ... In the Class 7A region final, tallied a season-high 18 tackles, an interception return for a touchdown and 37 yards rushing and another score in a 40-7 win over previously unbeaten Fort Myers ... Battled through injuries, but still finished with 93 tackles, three sacks, three blocked punts and two interceptions ... Scored seven touchdowns, two on defense ... Played at Raleigh's Cardinal Gibbons High as a sophomore before moving to Florida for his last two seasons ... Was a Tampa Bay Times first-team All-Pinellas County selection as a junior after recording 149 tackles, eight sacks and two interceptions to help the Eagles reach the state semifinals for the first time ... Was named third-team allstate that season ... Listed as the No. 81 outside linebacker in the country by 247Sports ... Ranked as the No. 39 outside linebacker in the country and the No. 107 player in the state by ESPN Recruiting Nation ... Rated as the No. 56 outside linebacker in the country and the No. 18 outside linebacker in the South by Scout.

Personal: Carson C. Lydon ... Born 10/17/96 in Raleigh, NC ... Son of Justin Lydon and Jen Lydon and Bill Bernecki ... Has an older sister ... Majoring in business.

DEMITRI KNOWLES

WIDE RECEIVER • 6-1 • 177 • R-SR. FREEPORT, BAHAMAS • LIBERTY CHRISTIAN (VA) ACADEMY

2014-15: Played in 11 games ... Logged 56 plays on offense and 30 on special teams ... Caught a 38-yard pass and returned a kickoff for 16 yards in the opener against William & Mary ... Returned one kickoff 20 yards in the win at Ohio State ... Was in on one offensive play against East Carolina ... Caught two passes for 17 yards and returned a kickoff 29 yards against Georgia Tech ... Returned three kickoffs for 53 yards while contributing at receiver and on special teams against Western Michigan ... Saw brief action at receiver at Pitt ... Returned two kickoffs for 40 yards against Miami ... Saw action on special teams, returning two kickoffs against Boston College ... Returned two kickoff 35 yards at Duke ... Returned three kickoffs while in on both special teams and offense against Virginia.

2013-14: An honorable mention Sophomore All-American by College Football News ... Played in all 13 games, making six starts ... Was in on 86 plays, 638 at receiver and 48 on special teams ... Caught 45 passes for 641 yards, scoring three touchdowns ... Returned 22 kickoffs for 480 yards, averaging 21.8 yards per return ... Made the start at receiver in the season opener against Alabama, while also returning four kickoffs for 57 yards ... Caught two passes for 20 yards against Western Carolina ... Grabbed a 30-yard touchdown pass as part of his 99 yards on eight catches at East Carolina ... Caught three passes for 21 yards against Marshall ... Totaled 67 yards on six receptions at Georgia Tech ... Scored Tech's first touchdown of the day on a 45-yard pass from Logan Thomas, finishing the North Carolina game with 57 yards on four catches ... Caught five passes for 79 yards in the win over Pittsburgh ... Returned two kickoffs for 41 yards, also catching four passes for 69 yards ... Caught two passes for 35 yards at Boston College ... Recovered a fumble in the end zone for a touchdown in the win at Miami ... Returned four kickoffs for 126 yards, including one for 88 yards, while also catching two passes for 43 yards against Maryland ... Caught four passes for 101 yards in the win over Virginia ... Had two catches for 22 yards in the Sun Bowl against UCLA.

2012-13: Played in all 13 games, making three starts ... Totaled over 410 plays, including 352 on offense and 62 on special teams ... Caught 19 passes for 240 yards and a touchdown ... Averaged 28.3 yards per kickoff return, 12th-best in the country ... Was in on just three offensive plays in the season opener against Georgia Tech, but hauled in a 42-yard pass to score his first career touchdown and put the Hokies ahead inside eight minutes to go in the OT thriller ... Ran the ball twice for a total of 21 yards against Austin Peay ... Returned three kicks for 77 yards against Cincinnati ... Scored a touchdown on a 93-yard kickoff return, also catching six passes

for 83 yards at North Carolina ... Was in on kickoff return against Duke and at Clemson ... Returned four kickoffs for 145 yards, with a 57-yard long at Miami ... Caught two passes for 43 yards against Florida State ... Returned three kickoffs for 108 yards, including a 75-yard long in his first career start at Boston College ... Caught four passes for 33 yards against Virginia ... Made the start at receiver in the overtime win over Rutgers in the Russell Athletic Bowl ... Grabbed a 63-yard pass during the team's first spring scrimmage ... Hauled in two passes for 64 yards and a touchdown in the second scrimmage ... Added a 16-yard TD catch in the final scrimmage ... Caught two passes for 41 yards during the spring game.

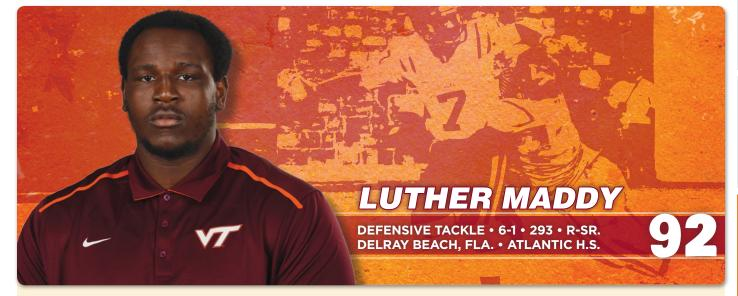
2011-12: Dressed for several games but didn't play, preserving a redshirt year ... Turned in a 40-inch vertical jump and a team-best 4.28 clocking in the 40 during off-season strength and conditioning tests ... Caught five passes for 104 yards and two touchdowns during spring scrimmages ... Also blocked a punt and scored a TD on a reverse.

High School: A speedy player for Coach Frank Rocco at Lynchburg Christian Academy in Lynchburg, VA ... Ranked the No. 27 player in Virginia by The Roanoke Times ... Ranked as the No. 33 player in the state on the Virginia 43 by SuperPrep ... Grew up in The Bahamas ... Was named secondteam all-state in Division I of the Virginia Independent Schools Athletic Association ... Had 25 receptions for 338 yards and six touchdowns ... Also a track star who was a VIS state champion in the 100m ... Rated the No. 1 sprinter in the Mid-Atlantic by MileStat ... Listed as the No. 183 wide receiver in the country by Scout.

Personal: Demitri Amahad Knowles ... Born 10/9/92 in The Bahamas ... Son of Keith and Jackie Knowles ... Will graduate this fall with a degree in apparel, housing and resources management with a concentration in consumer studies.

Receiving	G	No.	Yds.	Avg.	TD	LG
2012	13	19	240	12.6	1	42
2013	13	45	641	14.2	3	56
2014	12	3	55	18.3	0	38
Career	38	67	936	14.0	4	56
Kick Return	G	No.	Yds.	Avg.	TD	LG
Kick Return 2012	G 13	No. 21	Yds. 595	Avg. 28.5	TD 1	LG 94
	-			0		
2012	13	21	595	28.5	1	94
2012 2013	13 13	21 22	595 480	28.5 21.8	1 0	94 88

2015 VIRGINIA TECH FOOTBALL



2014-15: An honorable mention All-ACC selection by ACSMA and the coaches ... Started the first four games of the season, but underwent surgery on Sept. 23 to repair a torn meniscus in his right knee ... Logged 219 plays, 201 at tackle and 18 on special teams ... Had a tackle and two hurries in the season opener against William & Mary ... Made a tackle and added two hurries in the win at Ohio State ... Had five tackles and two hurries against East Carolina ... Made two tackles while in on 48 defensive plays against Georgia Tech, but was sidelined the rest of the season because of an injury suffered against East Carolina ... Had a second surgery during the season to repair the injury and was granted a medical hardship waiver ... Posted a personal best 450-pound bench press in spring max testing.

2013-14: A third-team All-ACC selection by ACSMA and the coaches ... Started all 13 games ... Was in for 672 plays, 664 at tackle and eight more on special teams ... Totaled 55 tackles, 13.5 for loss, 6.5 sacks and 16 hurries ... Finished the season opener against Alabama with four tackles, two for loss, and a sack ... Made three tackles and added a hurry against Western Carolina ... Had three QB hurries at East Carolina ... Made five tackles, including a sack, against Marshall ... Had five tackles and a hurry at Georgia Tech ... Made six tackles including a sack for a 5-yard loss in the win over North Carolina ... Added a break up and a hurry to his five-tackle outing against Pittsburgh ... Made eight tackles, including a sack, against Duke ... Had three tackles at Boston College ... Two of his three tackles were sacks in the win at Miami ... Made six tackles and added a hurry against Maryland ... Had two tackles and a hurry in the win at Virginia ... Recorded three tackles, two of which were for loss, in the Sun Bowl against UCLA ... Earned the President's Award (player who demonstrates the most outstanding leadership during the offseason program and spring workouts) for the defense at the end of the spring session.

2012-13: Played in all 13 games, making nine starts ... Totaled 464 plays on the year, including 461 defensive snaps and three special teams plays ... Recorded 35 tackles, including 6.5 for loss and 4.0 sacks ... Recovered a fumble ... Was in on 42 defensive snaps and made five tackles in the opener against Georgia Tech ... Saw action on 33 defensive snaps against Austin Peay ... Credited with two quarterback hurries and three tackles at Pittsburgh ... Had a hurry and three tackles against Bowling Green ... Sacked the quarterback twice for a 14-yard total loss against Duke ... Made it back-to-back games with a pair of sacks, this time totaling 16 yards in losses, as part of his five tackles at Clemson ... Had a QB hurry at Miami ... Made two tackles against Florida State ... Made two tackles and added two hurries at Boston College ... Recorded two hurries against

Virginia ... Had seven tackles and a hurry in the win over Rutgers in the Russell Athletic Bowl ... Improved his bench press to 400 pounds during the off-season, earning Iron Hokie recognition ... Collected three tackles for loss during the Hokies' spring scrimmage ... Shared the Coaches Award for the defensive player who had an exceptional spring with safety Detrick Bonner.

2011-12: Played in 13 games, starting seven at defensive tackle ... Played nearly 350 snaps on defense and three on special teams ... Had 19 tackles, including two tackles for loss and a sack, along with six hurries and a forced fumble on the season ... One of seven true freshmen to see action ... Had two assisted tackles against Appalachian State ... Saw action on 12 defensive snaps at ECU and was credited with a quarterback hurry ... Posted a solo tackle in the win over Arkansas State ... Assisted on two tackles on 16 defensive snaps at Marshall ... Picked up five plays on the D-line against Clemson, while also working on special teams ... Worked seven plays at defensive tackle in the win over Miami ... Made first career start and had a tackle for loss during 21 snaps at Wake Forest ... Posted two solo stops against BC ... Started at Duke and forced his first career fumble, while picking up four tackles ... Did not see action at Georgia Tech, but started against UNC and made a tackle in 58 snaps ... Started at Virginia and had two tackles, a sack and three hurries Tallied another start in the ACC Championship Game against Clemson and made two solo stops to along with a hurry ... Had two tackles in the Sugar Bowl against Michigan ... Was given the George Preas Award, given to the defensive MVP of spring practice.

High School: Played for Coach Chris Bean at Atlantic High ... Rated as the No. 130 defensive tackle in the country by ESPN.com/Scouts, Inc. ... Ranked the No. 32 player in the area by The Palm Beach Post ... Recorded 78 tackles and 13 sacks his senior year ... Named a Class 6A-5A-3A football second-team All-Palm Beach County selection by The Sun-Sentinel ... Named first-team all-area as a defensive lineman by The Palm Beach Post.

Personal: Luther Maddy ... Born 1/18/93 ... Son of Jumelle and Muraline Maddy ... Graduated with a degree in apparel, housing and resources with a concentration in residential property management ... Pursuing a second degree in consumer studies.

Tackles	G	UT	AT	Tot.	Loss	Sacks
2011	13	10	9	19	2.0- 5	1.0- 1
2012	13	15	20	35	6.5-37	4.0-30
2013	13	28	27	55	13.5- 64	6.5-47
2014	4	4	5	9	0.5- 1	0-0
Career	43	57	61	118	22.5-107	11.5-78

RYAN MALLECK

TIGHT END • 6-5 • 245 • R-SR. POINT PLEASANT, N.J. • POINT PLEASANT BOROUGH H.S.

2014-15: Played in and started 12 games ... Logged 820 plays, 705 at tight end and 115 on special teams ... Caught 24 passes for 195 yards and two scores ... Made the start at tight end and caught three passes for 40 yards against William & Mary ... Led the team with 64 yards on six catches in the win at Ohio State ... Was limited against East Carolina due to an ankle injury, but caught one pass for 6 yards in the game ... Dressed, but did not see the field, against Georgia Tech ... Was in on just seven plays on offense, seeing limited action after re-aggravating injury against Western Michigan ... Was in on 63 plays at tight end at North Carolina ... Caught three passes for 28 yards at Pitt ... Had two receptions against Miami ... Scored the first touchdown of his career on a 5-yard catch late in the fourth quarter against Boston College ... Was in on 66 plays on offense in the win at Duke ... Caught two passes for 15 yards at Wake Forest ... Was in on 76 plays in the win over Virginia ... Caught a 1-yard touchdown pass on Tech's opening drive of the second half in the win over Cincinnati in the Military Bowl ... Squatted 500 pounds in spring max testing ... Earned the George Preas Award as the offensive most valuable performer of spring practice.

2013-14: Sustained a left rotator cuff tear/labral tear during the preseason and missed the 2013 season ... Had surgery on Sept. 10, 2013 ... Was limited in spring practice.

2012-13: Played in all 13 games, making seven starts ... Played 576 plays, including 435 snaps at tight end and 141 special teams plays ... Caught 17 passes for 174 yards ... Made his first career start at tight end in the opener against Georgia Tech ... Caught a 25-yard pass against Austin Peay ... Caught two passes for 6 yards against Cincinnati ... Made two catches for 26 yards at North Carolina ... Hauled in a 30-yard pass on 40 offensive snaps against Duke ... Saw action on 63 plays at Clemson ... Caught four passes for 58 yards at Miami ... Was in on 47 offensive snaps, while also contributing on special teams against Florida State ... Caught two passes for 16 yards while in on 42 offensive snaps at Boston College ... Caught a 5-yard pass and saw action on special teams against Virginia ... Started at tight end in the win over Rutgers in the Russell Athletic Bowl ... Earned the Coaches Award for the offensive player who had an exceptional spring ... Had three catches

for 45 yards in the spring game, including a 30-yard touchdown grab.

2011-12: Played in all 14 games, mostly on special teams ... Played 40 snaps on offense and 117 on special teams ... One of seven true freshmen to see action ... Saw action on 21 offensive snaps against Appalachian State ... Saw action on three special teams plays at ECU ... Was in on three offensive plays and three plays on special teams in the win over Arkansas State ... Worked 15 total plays, including 12 on special teams at Marshall ... Saw action for 14 plays on special teams against Clemson and eight more in the win over Miami ... Played briefly on offense at Wake Forest, while seeing action on 11 special teams plays ... Worked 16 total plays, including five at tight end against BC ... Picked up six plays on coverage at Duke and seven more at Georgia Tech ... Added eight plays on special teams against UNC and Virginia ... Also worked five plays at tight end at UVa ... Tallied 17 plays on special teams in the ACC Championship Game against Clemson.

High School: An All-Northeast Region selection for Coach Sean Henry by PrepStar ... Ranked as the No. 16 player in the state on the New Jersey 35 by SuperPrep ... Ranked as the No. 22 player in the state of New Jersey by Rivals ... Rated as the No. 40 tight end in the country by ESPN. com/Scouts, Inc. ... Listed as the No. 48 tight end in the country by Scout ... Rated the No. 27 player in New Jersey in SuperPrep's preseason edition ... Selected to play in the Chesapeake Bowl ... Caught 36 passes for 652 yards and seven touchdowns as a senior ... Also had 63 tackles, including four sacks, 18 PBUs and three interceptions ... As a junior, caught 23 passes for 500 yards and three touchdowns and had four interceptions on defense, one of which he returned for a touchdown.

Personal: Ryan John Malleck ... Born 7/22/93 in Teaneck, NJ ... Son of Stephen and Karen Malleck ... Majoring in property management.

Receiving	G	No.	Yds.	Avg.	TD	LG	
2011	14	0	0	0.0	0	-	
2012	13	17	174	10.2	0	30	
2013			Was red	shirted			
2014	12	24	195	8.1	2	21	
Career	39	41	369	9.0	2	30	

A Constant of the second secon

2014-15: Played in five games, but missed the second half of the season due to injury ... Logged 85 plays at tailback ... Tallied 269 yards rushing and three touchdowns on 53 carries ... Ran the ball nine times for 106 yards and a touchdown in his collegiate debut against William & Mary ... Made it back-to-back games with a touchdown, scoring on a 2-yard run in the first quarter of the win at Ohio State ... Ran the ball seven times for 18 yards against East Carolina ... Had 51 yards on 12 rushes against Georgia Tech ... Ran the ball 18 times for 87 yards and a touchdown, but suffered a torn right ACL late in the game ... Had surgery to repair the knee in October ... Was suspended from the team during spring practice.

yards and 11 touchdowns ... Led the WPIAL in rushing with 2,689 yards as a junior ... Finished his career with 4,856 rushing yards ... Participated in Nike's The Opening ... Listed as the No. 25 running back in the nation and the No. 7 prospect in Pennsylvania by Rivals ... Ranked as the No. 245 player in the country, the No. 16 running back in the country and the No. 4 player in his state by 247Sports ... Listed as the No. 170 player in the country and the No. 18 running back in the country by Scout ... Ranked as the No. 53 running

team selection by ACSMA ... A second-team all-state selection by The Roanoke Times ... Played in 12 games, making nine starts ... Logged 621 plays, 608 at tackle and 13 on special teams ... Finished the season with 41 tackles, including 9.5 for loss and 2.5 sacks ... Also had an interception ... Made a tackle and had two hurries in the season opener against William & Mary ... Had four hurries in the win at Ohio State ... Missed the East Carolina game with an ankle injury ... Made six tackles and added a break up and a hurry against Georgia Tech ... Had five tackles and a hurry against Western Michigan ... Made three tackles and had four hurries at North Carolina ... Had three tackles, all for loss, and also returned an interception 7 yards at Pitt ... Had a tackle and a hurry against Miami ... Helped on four tackles and added a hurry against Boston College ... Made four tackles at Duke ... Had six tackles and three QB hurries at Wake Forest ... Had six tackles, two sacks and three hurries in the win over Virginia ... Recorded two tackles against Cincinnati in the Military Bowl ... Squatted 575 pounds in spring max testing. 2013-14: Missed the first two games of the season after leaving the

2014-15: A second-team All-ACC selection by the coaches and third-

team in the preseason for personal reasons ... Returned to practice the week of the East Carolina game ... Was redshirted while working at defensive end on the scout team ... Earned the George Preas Award as the most valuable performer of spring practice for the defense.

2012-13: Played in all 13 games, making four starts ... Was in on 440 plays, including 392 defensive snaps and 58 special teams plays ... Recorded 26 tackles on the season, including 3.0 for loss and 1.5 sacks ... Tallied seven tackles in the opener against Georgia Tech ... Had one hurry and two tackles against Cincinnati ... Was in on 37 defensive snaps at North Carolina ... Had a QB hurry and four tackles at Clemson ... Had a tackle and a hurry at Miami ... His only tackle was a sack for an 11-yard loss against Florida State ... Had three hurries, while also helping on two tackles at Boston College ... Broke up a pass and made three tackles in the win over Rutgers in the Russell Athletic Bowl ... An Iron Hokie during off-season testing, registering a personal best 360-pound clean ... Worked mainly at end during the spring ... Was bothered late by sore knees and held out of the spring game.

2011-12: Played in all 14 games, starting one at defensive tackle ... Totaled over 240 snaps on defense ... Had 13 tackles, including three sacks, and three quarterback hurries on the season ... One of seven true freshmen to see action ... Had a solo tackle and a quarterback hurry in the win over Appalachian State ... Had two solo tackles and first collegiate sack at ECU

2013-14: Enrolled in January, 2014 after graduating from high school early ... Went through spring practice with the Hokies in a limited role while still rehabbing the injured knee ... Was cleared for full activity at the end of spring practice.

High School: Lettered four times for Coach Mike Bosnic at Washington High ... Missed most of his senior season after tearing his right ACL in a Sept. 13 game at Charleroi ... On just 36 carries, rushed for 650

hokiesports.com

25 defensive snaps ... Worked 25 snaps at Wake Forest and had two tackles ... Had five tackles and a sack for four lost yards against BC ... Assisted on a tackle at Duke ... Saw brief action at defensive tackle at Georgia Tech and UNC ... Worked 14 snaps on defense at Virginia and 15 more in the ACC Championship Game against Clemson ... Added a QB hurry in the ACC Championship ... Had a sack in the Sugar Bowl against Michigan. High School: An All-America selection for Coach Billy Mills by SuperPrep and PrepStar ... Selected to the inaugural National Underclassmen Combine All-World Gridiron Classic ... His senior year, had 122 tackles,

... Worked 22 defensive snaps in the win over Arkansas State ... Played 16

snaps on the defensive line at Marshall ... Credited with a quarterback

hurry during five snaps against Clemson ... Picked up first career start at

defensive tackle in the win over Miami, while assisting on a tackle during

COREY MARSHALL

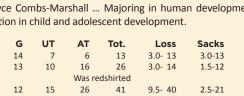
DEFENSIVE TACKLE • 6-2 • 262 • R-SR.

NORTH DINWIDDIE, VA. • DINWIDDIE H.S.

including 27 for loss and 13.5 sacks ... Also had 19 hurries and six forced fumbles ... A first-team all-state selection as a defensive lineman by the AP and VirginiaPreps ... A first-team All-Metro selection by The Richmond Times-Dispatch and the Central District defensive player of the year ... A preseason All-American by SuperPrep and PrepStar ... Had 112 tackles, including 21 for loss, as a junior, earning first-team All-Metro honors from The Richmond Times-Dispatch ... Earned second-team All-Metro honors in 2008 ... Rated the No. 5 prospect in Virginia by The Roanoke Times ... Ranked as the No. 5 player in the state on the Virginia 43 and the No. 24 defensive lineman in the country by SuperPrep ... Ranked as the No. 7 player in the state and the No. 21 strongside defensive end in the country by Rivals ... Listed as the No. 17 defensive end in the country by Scout ... Ranked as the No. 90 defensive tackle in the country by ESPN.com/Scouts, Inc. ... Rated the No. 28 defensive lineman in the country in SuperPrep's preseason edition.

Personal: Corey Parker Marshall ... Born 5/18/93 in Richmond, VA ... Son of Joyce Combs-Marshall ... Majoring in human development with a concentration in child and adolescent development.

Tackles	G	UT	AT	Tot.	Loss	Sacks		
2011	14	7	6	13	3.0- 13	3.0-13		
2012	13	10	16	26	3.0- 14	1.5-12		
2013	Was redshirted							
2014	12	15	26	41	9.5-40	2.5-21		
Career	39	32	48	80	15.5- 67	7.0-46		



back in the country, the No. 57 player in his region and the No. 9 player in the state by ESPN Recruiting Nation.

Personal: Shai Avian McKenzie ... Born 9/19/95 in Washington, PA ... Son of Sean McKenzie and Misty Nolder ... Has four siblings: Darnel, Sean, Sheniah and Gabby ... Majoring in human development.



2014-15: Started the first nine games of the year before suffering a season-ending injury ... Was in on 603 offensive snaps and 40 special teams plays ... Made the start at right tackle and tallied seven knockdowns in the opener against William & Mary ... Had five knockdowns and was in on every offensive snap at Ohio State ... Was in on 89 offensive plays against East Carolina ... Didn't miss a snap and had eight knockdowns against Georgia Tech ... Was in on 75 plays while also contributing on special teams against Western Carolina ... Had six knockdowns while in on 74 plays on offense at North Carolina ... Was in on all 72 offensive snaps at Pitt, finishing with three knockdowns ... Was in on all 63 plays on offense against Miami ... Saw action on 17 plays against Boston College before suffering a left ankle injury ... Posted a 400-pound squat in spring max testing ... Earned the President's Award for most outstanding leadership in spring practice.

2013-14: A second-team Freshman All-American by College Football News ... Started all 13 games ... Was in on 896 plays, 852 on offense and 44 on special teams ... Had 39 knockdown blocks ... Became the first true freshman to start the season opener at left tackle under Frank Beamer and was in on 60 offensive snaps against Alabama ... Logged 58 offensive snaps and the start at left tackle against Western Carolina ... Was in on all 77 snaps at East Carolina ... Didn't miss an offensive snap, logging 89 at left tackle against Marshall ... Didn't miss a snap, in on all 55 plays at left tackle at Georgia Tech ... Was in on 64 plays between offense and special teams in the win over North Carolina ... Didn't miss a snap at left tackle, while also contributing on special teams against Pittsburgh ... Made the start and was in on 87 offensive snaps against Duke ... Was in on 72 snaps at left tackle at Boston College ... Logged 79 snaps on offense while also contributing on special teams in the win at Miami ... Didn't miss a snap on offense, in on all 70 plays against Maryland ... Was in on 75 snaps at left tackle at Virginia ... Played all 77 offensive snaps in the Sun Bowl.

2012-13: Enrolled at Virginia Tech in January 2013 after spending a semester at Fork Union Military ... Went through off-season workouts with the team ... Worked at the left tackle position during spring drills ... Earned the Paul Torgersen Award as the top offensive newcomer of spring practice.

Prep School: Spent one semester playing for Coach John Shuman at Fork Union Military ... Rated as the No. 14 prep player in the country by Rivals ... Ranked the No. 27 prep player in the country, the No. 3 prep offensive tackle and the No. 19 prep player in Virginia by 247Sports.

High School: A Shrine Bowl of the Carolinas selection his senior year of high school ... Was listed as the No. 19 player in South Carolina by Rivals ... Was rated the No. 69 offensive tackle in the country by Scout ... Was ranked as the No. 96 offensive tackle in the country and the No. 24 player in his state by 247Sports ... Was rated as the No. 92 offensive tackle in the country, the No. 372 player in his region and the No. 28 player in the state by ESPN Recruiting Nation.

Personal: Jonathan Lamont McLaughlin, Jr. ... Born 10/27/93 in Greensboro, NC ... Son of Jonathan, Sr., and Connie McLaughlin ... Has a younger brother and an older sister ... Cousin of former Hokie players Orion

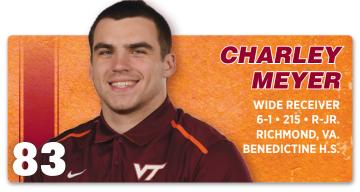
and Cam Martin ... Had perfect attendance for all 12 years of school ... Majoring in property management.



2014-15: Was redshirted ... Earned Super Iron Hokie honors in spring max testing ... Posted a 350-pound bench press, a 400-pound squat and a 36-inch vertical jump.

High School: Played for Coach Tony Lilly at C.D. Hylton High ... A firstteam 6A all-state selection by VirginiaPreps at quarterback as a senior ... The state's offensive player of the year ... A dangerous dual threat quarterback ... Completed 97 of 169 passes for 1,472 yards and 17 touchdowns while rushing for 1,537 yards and 20 scores on 166 attempts ... Totaled 3,009 yards and 37 touchdowns for his school ... An All-Met honorable mention selection by The Washington Post ... Ranked as the No. 14 player in the state of Virginia by The Roanoke Times ... Listed as the No. 30 "athlete" in the nation and the No. 16 prospect in Virginia by Rivals ... Rated as the No. 16 dual-threat quarterback in the country and the No. 18 player in his state by 247Sports ... Listed as the No. 208 player in the country and the No. 12 quarterback in the country by Scout ... Ranked as the No. 44 "athlete" in the country, the No. 41 player in his region and the No. 13 player in the state by ESPN Recruiting Nation.

Personal: Travon Delonté McMillian ... Born 2/5/96 in Woodbridge, VA ... Son of Yolanda McMillian-Vaughan and Howard Vaughan ... Has three younger sisters and an older brother ... Older brother, Charles, played at Shenandoah University ... Majoring in finance.



2014-15: Played in all 13 games ... Logged 94 special teams plays ... Was in on seven special teams plays in the opener against William & Mary ... Saw action on special teams in the win at Ohio State and against East Carolina ... Was in on special teams against Georgia Tech and Western Michigan ... Saw action on 12 special teams plays at North Carolina ... Was in on special teams at Pitt ... Saw action on special teams against Miami and Boston College ... Was in for one play on offense and five special teams plays at Duke ... Saw action on special teams at Wake Forest ... Was in on five special teams plays against Virginia and four against Cincinnati in the bowl game ... Earned Iron Hokie honors in spring max testing ... Posted personal bests in the bench press (310), squat (400) and clean (275).

2013-14: Played in 11 games, making three starts ... Was in on 139 plays, 86 at receiver and 53 on special teams ... Was slowed by a pulled hamstring in the preseason, which cost him time early on ... Was in on seven plays at receiver against Western Carolina ... Caught a 5-yard pass at Georgia Tech ... Saw action at receiver in the wins over North Carolina and Pittsburgh ... Was in on offense and special teams against Duke ... Made his first career

HOKIES

start at receiver, logging 15 snaps on offense at Boston College ... Was in on 11 offensive snaps and 11 special teams plays at Miami ... Made the start at receiver and was also in on special teams against Maryland ... Saw action at receiver and on special teams at Virginia ... Was in on both offense and special teams in the Sun Bowl ... Earned Iron Hokie honors in summer max testing.

2012-13: Worked at wide receiver while taking a redshirt year ... Coaches came close to playing him after a good preseason, but ended up letting him sit out the year to develop ... Recorded a 280-pound bench press, a 350-pound front squat, a 300-pound clean and a 255-pound push jerk in team testing ... Caught a 23-yard pass during the spring game ... Earned a Frank O. Moseley Award as one of the offensive players that showed the most hustle during the off-season and spring workouts.

High School: Lettered three times for Coach Greg Lilly at Benedictine ... A first-team All-VISAA all-state selection as a wide receiver as a senior ... Was second-team All-Metro ... Had 784 yards and seven touchdowns receiving ... Also had 45 yards rushing and three scores ... Named second-team all-state as a junior ... Also played lacrosse for two years.

Personal: Charles Murphy Meyer ... Born 9/21/93 in Richmond, VA ... Son of Charles Meyer and Eileen Murphy-Meyer ... Has a younger sister ... Majoring in public relations.



2014-15: Was redshirted ... Posted a 355-pound bench press and a 400-pound squat in spring max testing ... Worked at both defensive tackle and defensive end in the spring ... Earned the Dr. Richard Bullock Award for the most improvement in spring practice.

2013-14: Enrolled in January, 2014 after graduating from high school early ... Went through spring practice with the Hokies ... Started at defensive end, but was moved inside to tackle early on.

High School: Lettered four times at Massaponax High for Coach Eric Ludden ... Missed most of his senior season with a broken foot ... Was invited to the Offense-Defense All-American Bowl, but couldn't play due to injury ... Was ranked as the No. 29 player in the state of Virginia by The Roanoke Times ... Listed as the No. 27 strongside defensive end in the nation and the No. 19 prospect in Virginia by Rivals ... Ranked as the No. 14 strongside defensive end in the country and the No. 10 player in his state by 247Sports ... Listed as the No. 86 defensive end in the country by Scout ... Ranked as the No. 33 defensive end in the country, the No. 44 player in his region and the No. 13 player in the state by ESPN Recruiting Nation ... The district's defensive player of the year as a junior ... Named first-team all-area by The Fredericksburg Free Lance-Star and first-team all-state ...Threw the shot put and discus on the track team, advancing to regionals both years ... Played two years of ultimate frisbee as a forward, helping the team win the district title his sophomore year.

Personal: Vincent Jules Mihota ... Born 7/18/96 in Carmichaels, PA ... Son of John and Valerie Mihota ... His older brother, Anthony, was a starting center for Virginia's football team ... Has a younger brother, Louis ... Father was a Division III All-American at IUP and brother was an All-ACC selection ... Majoring in mathematics.



2014-15: Was redshirted ... Posted a 315-pound bench press, a 465-pound squat and a 33-inch vertical jump in spring max testing.

High School: Played for Coach Greg Lily at Benedictine ... A first-team all-state linebacker by the VISAA ... A second-team All-Metro selection by The Richmond Times-Dispatch as a linebacker following his senior season ... Had 54 total tackles, including 11 for loss and a sack, forced two fumbles and recovered a fumble ... Had 28 catches for 570 yards and five TDs ... As a junior, had 31 catches for 571 yards ... Before reclassifying at Benedictine, attended Patrick Henry for three years ... During his final year at Patrick Henry, had 21 catches for 203 yards and 11 total touchdowns ... Also played basketball ... Is one of three males in Patrick Henry history to score 1,000 points or more ... Ranked as the No. 13 player in the state of Virginia by The Roanoke Times ... Listed as the No. 20 "athlete" in the nation and the No. 10 prospect in Virginia by Rivals ... Ranked as the No. 29 athlete in the country and the No. 12 player in his state by 247Sports ... Listed as the No. 100 overall player in the country and the No. 7 outside linebacker by Scout ... Ranked as the No. 100 athlete in the country, the No. 138 player in his region and the No. 36 player in the state by ESPN Recruiting Nation ... Also played basketball.

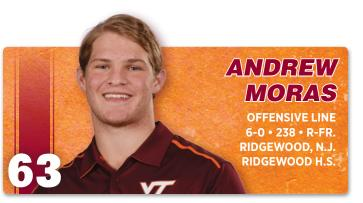
Personal: Raymon Leroy Minor ... Born 9/17/94 in Richmond, VA ... Son of Kimberly Lee and Sonny Minor ... Has a younger brother, Isaiah ... Majoring in communication studies.



2014-15: Was redshirted ... Posted a 320-pound bench press and a 485-pound squat in spring max testing.

High School: Played for Coach Chris Partridge at Paramus Catholic High ... An Offense-Defense All-America Game selection ... A 2013 All-New Jersey first-team selection ... Helped team roll up 4,258 yards of total offense en route to a second straight Non-Public, Group 4 state title ... A three-year starter ... Ranked as the No. 35 offensive guard in the country and the No. 17 player in his state by 247Sports ... Rated as the No. 34 player in the state of New Jersey by Rivals ... Ranked as the No. 52 offensive guard in the country, the No. 139 player in his region and the No. 28 player in the state by ESPN Recruiting Nation.

Personal: William Ray Mitchell ... Born 4/11/96 in Teaneck, NJ ... Son of Russell and Diane Mitchell ... Dad played football at Ole Miss in the early 1980s ... Has a younger brother ... Majoring in business.



2014-15: Was redshirted while working with the scout team ... Posted a 320-pound bench press and a 425-pound squat in spring max testing.

High School: Played football for Coach Torre Watson at Ridgewood High ... Selected first-team New Jersey Big North Conference (Freedom Division) and third-team all-county (Bergen County, NJ) as an offensive center his senior year ... Also wrestled, winning his district as a senior ... Took runner-up honors as a junior.

Personal: Andrew Michael Moras ... Born 5/22/96 in New York, NY ... Son of Albert and Beth Moras ... Mother holds the USA 50 km individual road race record for women age 50-54 ... Father was a first-team All-Ivy offensive tackle for Yale in the 1970s ... Has two siblings: Albert and Madison ... Majoring in business.



2014-15: Played in all 13 games ... Logged 121 special teams plays ... Had two tackles on the season ...Was in on seven special teams plays in the opener against William & Mary ... Saw action on special teams at Ohio State and against East Carolina ... Logged 10 plays on special teams against Georgia Tech ... Was in on 12 special teams plays against Western Michigan ... Saw action on 14 special teams plays at North Carolina ... Was in on 11 special teams plays at Pitt ... Saw action on eight special teams plays against Miami ... Made a tackle while in on special teams against Boston College ... Saw action on 12 special teams plays at Duke ... Was in on nine plays on special teams at Wake Forest ... Saw action on eight special teams plays against Virginia ... Saw action on 12 plays in the bowl game ... Posted a 325-pound bench press and a 445-pound squat in spring max testing.

2013-14: Was redshirted ... Worked on the scout team as a linebacker ... Posted a 300-pound bench press and a 34.5-inch vertical jump in fall scout team max testing.

High School: Played at Northeastern High for Coach Antonio Moore ... Ranked as the No. 88 outside linebacker in the country and the No. 34 player in his state by 247Sports ... Listed as the No. 88 outside linebacker in the country by Scout ... Ranked as the No. 68 outside linebacker in the country, the No. 309 player in his region and the No. 30 player in the state by ESPN Recruiting Nation ... A two-time, first-team all-area selection by The Daily Advance ... Had 135 tackles, including 12 for loss, as a senior ... Recorded 107 tackles, including eight for a loss, and three sacks his junior season.

Personal: Jamieon Alexander Moss ... Born 1/13/95 in Ruston, LA ... Son of Ernest Winston and Aline Moss ... Has three younger sisters ... Majoring in English.



2014-15: Played in four games ... Logged 23 plays at quarterback ... Saw the first action of his collegiate career at Duke and was in on six plays at quarterback, running the ball three times for 36 yards ... Threw a 17-yard pass on his only attempt, and ran the ball twice for 9 yards at Wake Forest ... Ran the ball eight times for 28 yards against Virginia before leaving the game with a foot injury ... Was in for two plays against Cincinnati in the Military Bowl ... Carried the ball once ... Posted a 32-inch vertical jump in spring max testing.

2013-14: Dressed for all 13 games as a back-up quarterback, but didn't see any game action ... Moved to the top of the depth chart midway through spring practice.

2012-13: Worked at quarterback while taking a redshirt year ... Recorded a 265-pound bench press, a 320-pound front squat and a 225-pound push jerk in fall scout team testing ... Suffered a torn meniscus in his left knee during the early stages of spring practice ... Did not participate in any scrimmages or the spring game.

High School: A member of the PrepStar All-Atlantic Region squad for Coach Tim Cromer at Christiansburg High ... A first-team Group AA all-state selection at defensive back by VirginiaPreps and a first-team utility selection by the Virginia High School Coaches Association ... A first-team All-Timesland selection by The Roanoke Times as a senior as a utility player ... Passed for 951 yards and 12 touchdowns his final year ... Ran for 646 yards and 13 scores with four alone coming in the Region IV Division 4 final ... Blocked a punt in state semifinal win at Broadway ... Had 17 tackles and forced a fumble in state final vs. Briar Woods ... Completed 50 of 93 passes for 982 yards and eight touchdowns as a junior ... Rushed for eight touchdowns as well his junior season ... Led Christiansburg to the Group AA Division 4 championship game appearance as a senior ... Also led the Blue Demons to the state semifinals as a junior ... Rated the No. 16 prospect in Virginia by The Roanoke Times ... Ranked as the No. 16 player in the state of Virginia by SuperPrep ... Ranked as the No. 50 "athlete" in the country and the No. 22 player in his state by 247Sports ... Listed as the No. 20 prospect in Virginia by Rivals ... Listed as the No. 80 guarterback in the country by Scout ... Ranked as the No. 105 "athlete" in the country, the No. 141 player in his region and the No. 26 player in the state by ESPN Recruiting Nation.

Personal: Brenden Curtis Motley ... Born 6/17/94 in Radford, VA ... Son of Andre and Brenda Motley ... Has an older sister, Daniella, who played basketball at Wofford ... The nephew of former Tech wide receiver Donald Wayne Snell ... Majoring in property management.

Passing	G	Att-	Comp	Pct.	Yds.	TD	Int
2013	1	0-	0	0.0	0	0	0
2014	4	3-	1	33.3	17	0	0
Career	26	499-	303	60.7	3132	23	15
Rushing	G	No.	Yds.	Avg.	TD	LG	
2013	1	0	0	0.0	0	-	
2014	4	14	72	5.1	0	24	
Career	5	14	72	5.1	0	24	



2014-15: Played in 12 games, making three starts ... Logged 418 plays, 325 at linebacker and 93 on special teams ... Tallied 54 tackles on the season, including four sacks and two sacks ... Also had a fumble recovery ... Was in on six defensive plays, assisting on one tackle, in the season opener against William & Mary ... Saw action on special teams against East Carolina and Georgia Tech ... Recovered a fumble on the opening kickoff of the Western Michigan game and returned it for a touchdown, also adding a tackle and a hurry in the game ... Made a tackle while in on special teams at North Carolina ... Had three tackles while seeing action at linebacker and on special teams against Pitt ... Made his first start against Miami and finished the game with 11 tackles ... Led the Hokies with 14 tackles against Boston College ... Made 10 tackles in the win at Duke ... Had 10 tackles, including two sacks, at Wake Forest ... Made two tackles while in on special teams against Virginia ... Had a tackle in the bowl game.

2013-14: Was redshirted ... Worked on the scout team as a linebacker ... Posted a 365-pound bench press, a 380-pound front squat and a 32.5-inch vertical jump in fall scout team max testing ... Suffered a fractured right scapula late in spring practice that required surgery.

High School: Played for Coach Robert Jackson at Salem High ... Listed as the No. 20 inside linebacker in the country and the No. 13 prospect in Virginia by Rivals ... Rated the No. 24 prospect in Virginia by The Roanoke Times ... Ranked as the No. 23 player in Virginia in SuperPrep's preseason issue ... Ranked as the No. 94 outside linebacker in the country and the No. 36 player in his state by 247Sports ... Listed as the No. 24 middle linebacker in the country by Scout ... Ranked as the No. 24 outside linebacker in the country, the No. 48 player in his region and the No. 15 player in the state by ESPN Recruiting Nation ... Selected to play in the Chesapeake Bowl ... A second-team Group AAA all-state selection by Virginia Preps ... A first-team All-Tidewater selection by The Virginian Pilot as a senior after posting 115 tackles, including 21 tackles for loss and eight sacks ... Also had three interceptions and five forced fumbles ... A first-team All-Eastern Region selection at linebacker ... A first-team All-Beach District selection at linebacker ... First-team All-757 ... A two-time All-Tidewater selection ... Had 97 tackles and three interceptions his junior year ... Also played basketball and threw the shot put and discus for the track team.

Personal: Andrew Warren Motuapuaka ... Born 6/29/95 in Auckland, New Zealand ... Son of Siaosi and Manu Motuapuaka, who are from Tonga and went to school in New Zealand ... Has a younger brother and younger sister ... Family migrated to the U.S. and his father joined the U.S. Army ... Enrolled in university studies.

Tackles	G	UT	AT	Tot.	Loss	Sacks
2014	12	27	27	54	4.0- 11	2.0- 8



WIDE RECEIVER 5-11 • 186 • R-SO. HAMPTON, VA. HAMPTON H.S.

2014-15: Played in 12 games ... Logged 229 plays, 81 on offense and 148 on special teams ... Carried the ball 19 times on the season for 93 yards ... Also had seven receptions for 19 yards ... Saw action on offense and special teams in the opener against William & Mary ... Ran the ball four times for 38 yards and returned two kickoffs for 43 yards at Ohio State ... Caught three passes for 13 yards against East Carolina ... Saw action at receiver and on special teams against Georgia Tech and Western Michigan ... Ran the ball twice and caught two passes for 20 total yards, also recovered a fumble at North Carolina ... Contributed on special teams and on offense, running the ball once for 5 yards and returning a kickoff for 9 yards, at Pitt ... Saw action at receiver and returned a kickoff 58 yards against Miami ... Was in at receiver and on special teams against Boston College ... Ran the ball twice for 13 yards at Duke ... Had 10 yards on five rushes at Wake Forest ... Ran the ball once for 8 yards and was also in on 10 special teams plays in the win over Virginia ... Was suspended for the Military Bowl against Cincinnati.

2013-14: Was redshirted ... Worked with the scout team as a wide receiver ... Posted a 300-pound bench press, a 365-pound front squat and a 37.5-inch vertical jump in fall max testing to earn Iron Hokie honors.

High School: Played for long-time coach Mike Smith at Hampton High ... Listed as the No. 28 prospect in Virginia by Rivals ... Ranked as the No. 509 overall player in the country by PrepStar ... Rated the No. 29 prospect in Virginia by The Roanoke Times ... Ranked as the No. 24 player in Virginia in SuperPrep's preseason issue ... Ranked as the No. 50 cornerback in the country and the No. 25 player in his state by 247Sports ... Listed as the No. 114 wide receiver in the country by Scout ... Ranked as the No. 120 "athlete" in the country, the No. 130 player in his region and the No. 32 player in the state by ESPN Recruiting Nation ... A first-team All-Eastern Region selection at defensive back and secondteam at guarterback ... A first-team All-Peninsula District selection at both guarterback and defensive back ... Named to the Daily Press All-Star Squad as a first-team guarterback after accounting for 2,168 yards (1,141 rushing, 1,027 passing) and 29 touchdowns ... First-team All-757 ... Caught 15 passes for 462 yards and three touchdowns as a receiver his junior year ... Also played running back and carried the ball 40 times for 287 yards and two touchdowns his junior season.

Personal: Deon Javelle Newsome ... Born 2/5/95 in Newport News, VA ... Son of Myron Newsome and Aisha Rogers ... Father played football at Tech ... Has two younger brothers and also has two stepsisters and a stepbrother ... Cousin of former Hokie player Tyrel Wilson ... Majoring in residential environments and design.

2014-15: A second-team All-ACC selection by ACSMA ... A firstteam all-state selection by The Roanoke Times ... Started all 13 games ... Logged 845 plays, 775 on defense and 70 on special teams ... Recorded 72 tackles on the season, including a team-high 18.5 for loss and nine sacks ... Also had 35 quarterback hurries, a fumble recovery and two blocked kicks ... Had four tackles, a sack and a hurry in the opener against William & Mary ... Made two sacks and hurried the QB five times in the win at Ohio State ... Named 247Sports National Defensive Player and ACC Defensive Lineman of the Week after his performance against Ohio State ... Made three tackles and added a hurry against East Carolina ... Had seven tackles, a sack and three hurries against Georgia Tech ... Made three tackles against Western Michigan ... Recovered a fumble and added three tackles and two hurries at North Carolina ... Blocked a field goal while in on special teams, and also added six tackles and a hurry on defense against Pitt ... Had four tackles and a hurry against Miami ... Made five tackles, including a sack, against Boston College ... Had nine tackles, including 2.5 sacks for a 25-yard loss, and five QB hurries in the win at Duke ... Was named ACC Defensive Lineman of the Week for his performance at Duke ... Had seven tackles and two hurries at Wake Forest ... Made nine tackles, including a sack for a 10-

yard loss, and added five QB hurries in the win over Virginia ... Recorded nine tackles and a tackle for loss in the Military Bowl win over Cincinnati ... Squatted 475 pounds in spring max testing ... Earned the President's Award for most outstanding leadership in spring practice.

2013-14: An honorable mention Sophomore All-American by College Football News ... Played in all 13 games, making one start ... Was in on 377 plays, with 313 coming on defense, 63 on special teams and one on offense ... Totaled 32 tackles, seven for loss, four sacks and 13 hurries ... Had a sack for a 10-yard loss as part of his three tackles in the season opener against Alabama ... Was in on one tackle and one QB hurry against Western Carolina ... Made three tackles, also adding two hurries, at East Carolina ... Added four tackles, a hurry and break up in the triple overtime win over Marshall ... Had one hurry while in on defense and special teams Georgia Tech ... Made a tackle and added two hurries in the win over North Carolina ... Had a career day against Pittsburgh, making three sacks for a 23-yard loss, as part of a seventackle outing ... Had an interception and made six tackles against Duke ... Made two tackles while in on defense and special teams at Boston College ... Had two hurries in the win at Miami ... Made a tackle while in on defense and special teams against Maryland ... Had a tackle and a break up at Virginia ... Tallied three tackles in the Sun Bowl against UCLA ... Broke the program's defensive end record with a 41-inch vertical jump in spring testing ... Also ran a 4.4 40-yard dash ... Earned the Coaches

Award for the defense for his exceptional spring session.

DADI L'HOMME

DEFENSIVE END • 6-4 • 236 • R-SR.

DELRAY BEACH, FLA. • ATLANTIC H.S.

NICOLAS

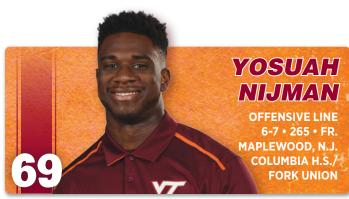
2012-13: Played in 10 games, seeing action on 123 defensive snaps and nine special teams plays ... Tallied 17 tackles for the year, including 3.5 for loss and 2.0 sacks ... Also had a forced fumble and fumble recovery ... Was in on three tackles, including 1.5 for loss against Austin Peay ... Had two tackles on seven defensive plays against Bowling Green ... Made two tackles while in on 14 defensive snaps at North Carolina ... Forced a fumble and had a sack for an 8-yard loss against Duke ... Made four tackles and had two QB hurries at Miami ... Had three tackles, including a sack for an 8-yard loss against Florida State ... Made a tackle and broke up a pass at Boston College ... Registered a tackle in the overtime win over Rutgers in the Russell Athletic Bowl ... Clocked at 4.5 in the 40 during off-season testing ... Forced a fumble and was in on four tackles, two behind the line during the first spring scrimmage ... Posted six tackles, three for losses, in the second scrimmage ... Was in on two more tackles for loss in the spring game ... Won the Richard Bullock Award as the most improved defensive player during spring workouts.

2011-12: Was redshirted while working at defensive end ... Made some strides in the strength and conditioning program ... Posted a 38-inch vertical jump and ran a 4.63 in the 40 ... Collected four tackles, three behind the line during one of the Hokies' spring scrimmages.

High School: Played for Coach Chris Bean at Atlantic High ... Rated as the No. 140 defensive end in the country by ESPN.com/Scouts, Inc. ... Ranked the No. 35 player in the area by The Palm Beach Post ... Played just one year of high school football ... Was primarily a basketball player prior to the 2010 season and his senior season at Atlantic ... Had 70 tackles, including 11 sacks, four forced fumbles and two pass break-ups his senior year ... An honorable mention all-area selection by The Palm Beach Post ... Played in the 18th annual Palm Beach County-Treasure Coast All-Star Game.

Personal: Dadi L'homme Nicolas ... Born 9/29/92 in Port-au-Prince, Haiti ... Son of Esperanta Estime ... Graduated with a degree in sociology ... Pursuing a second degree in consumer studies.

Tackles	G	UT	AT	Tot.	Loss	s	acks
2012	10	11	6	17	3.5- 18		2.0-16
2013	13	22	10	32	7.0-42		4.0-33
2014	13	33	39	72	18.5- 91	1	9.0-74
Career	36	66	55	121	29.0-151	1	5.0-123
Interception	ıs G	No.	Yds.	Avg.	TD	LG	PBU
2012	10	0 0	0	0.0	0	-	1
2013	13	1	0	0.0	0	-	4
2014	13	0	0	0.0	0	-	1
Career	36	i 1	0	0.0	0	-	6



2014-15: Enrolled in January after a semester at Fork Union ... Went through winter testing and spring practice ... Started spring practice as a defensive end, but made the move to offensive tackle ... Posted a 350-pound bench press, a 550-pound squat and a 36-inch vertical jump in spring max testing.

Fork Union: Signed with Virginia Tech in 2014, but spent a semester at Fork Union ... Enrolled at Tech in January ... Rated the No. 2 Top Prep School Recruit in the country by the 247Sports Composite Rankings, along with the No. 1 defensive tackle and the top prep player in Virginia ... Ranked as the No. 29 player in the state of Virginia by The Roanoke Times.

High School: A top-flight shot put competitor at Columbia High ... Played football for Columbia, starring on both sides of the ball ... Earned all-area honors from Worrall Media at Columbia ... Ran a 4.88 40-yard dash at the Nike Combine in high school ... Played in the Phil Simms North-South All-Star Game ... Named first-team all-state for Group 4 in the shot put ... A state champion for the Group 4 level in the shot put.

Personal: Yosuah H. Nijman ... Born 1/2/96 in Orange, NJ ... Son of Hesdy and Astra Nijman ... Has an older sister and a younger sister ... His parents are originally from Suriname, a country in South America ... Enrolled in university studies.



2014-15: Played in six games ... Logged 13 plays on offense and 10 on special teams ... Was in on seven offensive snaps against William & Mary ... Saw action on four plays on offense against Western Michigan ... Was in on three snaps on offense at North Carolina ... Was in on special teams at Duke ... Was in briefly at the end of the Military Bowl game ... Posted a 340-pound bench press and a 475-pound squat in spring max testing.

2013-14: Dressed for several games early on, but ended up redshirting while working with the scout team on the offensive line ... Bench pressed 320 pounds and posted a 315-pound power clean in fall scout team max testing.

2012-13: Did not sign an NLI as he graduated from high school early and enrolled at Virginia Tech in January, 2013 ... Went through off-season workouts with the team ... Got a look at both tackle spots during the spring.

High School: Named to the Daily Press All-Star Squad as a first-team offensive lineman ... A first-team All-Bay Rivers District selection ... Second-

team All-757 ... Ranked as the No. 548 overall player in the country by PrepStar ... Rated the No. 28 prospect in Virginia by The Roanoke Times ... Ranked as the No. 29 player in the state of Virginia in SuperPrep's preseason issue ... Ranked as the No. 46 offensive tackle in the country and the No. 27 player in his state by 247Sports ... Listed as the No. 48 offensive tackle in the country by Scout ... Ranked as the No. 116 offensive tackle in the country, the No. 168 player in his region and the No. 38 player in the state by ESPN Recruiting Nation ... Caught seven passes for 265 yards as a tight end his junior season.

Personal: Jeffrey Parker Osterloh ... Born 9/1/94 in St. Louis, MO ... Son of Jeff and Betsy Osterloh ... Has a younger brother ... Majoring in environmental science.



2014-15: Was redshirted ... Posted a 300-pound squat and a 32.5-inch vertical jump in scout max testing.

High School: Played for Coach David Bedwell at L.C. Bird High ... Helped lead his team to a state title as a senior ... Caught 22 passes for 331 yards and four touchdowns his final season ... Ranked as the No. 35 player in the state of Virginia by The Roanoke Times ... Ranked as the No. 110 safety in the country and the No. 40 player in his state by 247Sports ... Ranked as the No. 147 "athlete" in the country, the No. 205 player in his region and the No. 40 player in the state by ESPN Recruiting Nation.

Personal: Shawn Ryan Payne ...Born 6/17/96 in Killeen, TX (Fort Hood) ... Son of Christy Brown, who used to serve in the military ... Has a younger brother and sister ... Enrolled in university studies.



2014-15: Enrolled at Tech after a semester at Fork Union ... Went through winter workouts and spring practice ... Posted a 375-pound bench press and a 32-inch vertical jump in spring max testing ... Earned the Frank O. Moseley Award for the most hustle in spring practice.

High School: A record setter for Coach Mark Dixon at Galax High ... Ran for 3,078 yards and 44 touchdowns as a senior in 2013 ... Set a VHSL record with 502 rushing yards on 22 carries in a 54-7 victory over Graham ... Named the Timesland Offensive Player of the Year by The Roanoke Times.

Personal: Steven Tyrone Peoples ... Born 7/5/95 in Galax, VA ... Son of Tioronda Ravenell and Danny Peoples ... Majoring in human development.



2014-15: Redshirted ... Dressed for several game early on, but sustained an injury in practice the week of the Georgia Tech game ... Underwent season-ending surgery on his left shoulder ... Posted a 485-pound squat in spring max testing.

High School: Played for Coach Bill Inselmann at Patrick Henry High ... A first-team Associated Press Division VI All-Ohio team selection at defensive tackle as a senior ... The Co-Defensive Player of the Year in the state his senior season ... A first-team Division V all-Ohio selection as an offensive lineman as a junior ... Listed as the No. 60 prospect in Ohio by Rivals ... Ranked as the No. 38 offensive guard in the country and the No. 32 player in his state by 247Sports ... Listed as the No. 84 offensive guard in the country by Scout ... Ranked as the No. 25 offensive guard in the country, the No. 58 player in his region and the No. 17 player in the state by ESPN Recruiting Nation.

Personal: Colt Thomas Pettit ... Born 2/19/96 in Hamilton, OH ... Son of Gregg and Fawn Pettit ... Father played football at Kent State and Eastern Kentucky ... Has an older brother and has an older sister ... Brother, Cody, played football at Central Michigan ... Majoring in consumer studies.




2014-15: Was in on five offensive snaps against William & Mary ... Suffered a shoulder injury in practice prior to the North Carolina game ... Had surgery on his shoulder ... Was granted a medical hardship waiver ... Posted a 365-pound bench press and a 530-pound squat in spring max testing.

2013-14: Signed with the Hokies in 2013, but deferred his enrollment ... Enrolled at Tech in January 2014 and went through spring practices.

High School: Played at Liberty Christian Academy for Coach Frank Rocco ... A member of the ESPN300, ranked 254th ... Played in the Semper Fidelis All-American Bowl ... Selected to play in the Chesapeake Bowl ... A first-team all-state selection by Virginia Preps ... Led his team to two state titles ... Recruited by Cornell Brown.

Personal: Braxton Pfaff ... Born 9/22/94 in Lynchburg, VA ... Son of Darren and Fran Pfaff ... Has three younger brothers and a younger sister ... Majoring in human development.



2014-15: Played in all 13 games, making nine starts ... Was in on 717 plays, 681 at receiver and 36 on special teams ... Finished the season with 40 receptions for 498 yards and three touchdowns ... Caught two passes for 34 yards in the season opener against William & Mary ... Was the lone starting receiver at Ohio State ... Led the Hokies with 89 yards on seven catches and scored the first touchdown of his career against East Carolina ... Caught six passes for 79 yards against Georgia Tech ... Saw action at receiver and on special teams against Western Michigan ... Caught three passes for 47 yards, also adding a 29-yard rush at North Carolina ... Had seven receptions for 59 yards and a touchdown at Pitt ... Caught three passes for 22 yards against Miami ... Brought in three passes for 43 yards against Boston College ... Caught a 19-yard pass and ran the ball three time for 33 yards at Duke ... Had three receptions for 33 yards at Wake Forest ... Caught five passes for 73 yards, including a 36-yard touchdown reception in the third quarter against Virginia.

High School: Played football for Coach Elijah Brooks at DeMatha High ... An Offense-Defense All-America Game selection ... A first-team all-state selection who was named the state's offensive player of the year by the media ... A Maryland Consensus All-State selection ... Named the Prince George Gazette's Player of the Year ... An All-Met first-team selection by The Washington Post ... Caught 68 passes for 1,233 yards and 15 touchdowns as a senior and 34 passes for 632 yards and eight touchdowns as a junior ... Listed as the No. 43 wide receiver in the nation and the No. 7 prospect in Maryland by Rivals ... Ranked as the No. 48 wide receiver in the country and the No. 6 player in his state by 247Sports ... Also competed in the high jump in track.

Personal: Cameron Darnell Phillips ... Born on 12/16/95 in Charlotte, NC ... Son of Raymond Phillips and Toeleesar Nicholson ... Father played football at NC State ... Enrolled in university studies.

Rushing 2014	G 13	No. 5	Yds. 65	Avg. 13.0	TD 29	LG 0		
Receiving	G	No.	Yds.	Avg.	TD	LG		
2014	13	40	498	12.5	3	36		



2014-15: Continued to work with the scout team, but did not see any varsity action ... Competed on Tech's ACC champion indoor track team ... Hit a season-best mark in the long jump (22-06.15, 6.87m) at the Virginia Tech Challenge.

2013-14: Was redshirted ... Worked with the scout team as a wide receiver ... Posted a 270-pound front squat and a 32.5-inch vertical jump in fall max testing.

ROVER 6-0 • 205 • SO. CHESTER, VA. THOMAS DALE H.S.

GJ

REAVIS

on special teams ... Had eight tackles, including half a sack, on the season ... Also had a forced fumble and a blocked kick ... Was in on four defensive plays in the opener against William & Mary ... Saw brief action on defense in the win at Ohio State ... Was in on special teams against Georgia Tech ... Made a tackle while contributing on defense and special teams against

2014-15: Played in 12 games ... Logged 11 plays on defense and 105

on special teams ... Saw action on offense and special teams in the opener against William & Mary ... Was in at tight end and on special teams in the win at Ohio State ... Saw action on special teams against East Carolina and Georgia Tech ... Was in on six plays on offense against Western Michigan ... Saw brief action at tight end at North Carolina ... Was in on special teams against Miami, Boston College and Cincinnati ... Made the move to offensive line for the spring ... Bench pressed 375 pounds and squatted 495 pounds in spring max testing. **2013-14:** Played in all 13 games, making two starts ... Was in on 370 plays 186 at tight end and 184 on special teams

2014-15: Played in nine games ... Was in on 25 plays on offense and 37

plays, 186 at tight end and 184 on special teams ... Made three tackles while in on special teams ... Saw action at tight end and on special teams, making a tackle, in the season opener against Alabama ... Was in on special teams, and offense against Western Carolina ... Made a tackle on special teams, also seeing action at tight end, at East Carolina ... Was in on 16 special teams plays and 10 offensive snaps in the triple overtime win over Marshall ... Saw action at tight end and on special teams at Georgia Tech ... Was on the field for 20 special teams plays, while also seeing action at tight end in the win over North Carolina ... Contributed at tight end and on special teams against Pittsburgh ... Made his first career start against Duke ... Was in on 14 offensive snaps at tight end and 14 special teams plays at Boston College ... Logged 13 plays on offense and 15 special teams plays in the win at Miami ... Saw action on offense and made a tackle while in on special teams against Maryland ... Was in on 22 plays on offense and 12 on special teams at Virginia ... Forced into extended action in the Sun Bowl due to an injury and logged 54 total snaps (35 on offense).

WASHINGTON, D.C. • H.D. WOODSON H.S.

OFFENSIVE LINE • 6-4 • 285 • R-SR.

DARIUS REDMAN

2012-13: Played in five games, appearing on six offensive plays and 19 special teams plays ... Saw time on special teams in the season opener against Georgia Tech ... Was in on four offensive snaps against Austin Peay ... Appeared on special teams at Pittsburgh ... Saw limited action on offense against Bowling Green ... Contributed on special teams against Cincinnati ... Picked up two catches for 25 yards during the first spring scrimmage ... Caught a 9-yard pass during the spring game.

2011-12: Was redshirted and worked on the scout team ... Turned in the best 40 time among the tight ends (4.82) during spring testing ... Caught three passes for 49 yards during one spring scrimmage.

High School: An All-Atlantic Region selection by PrepStar ... A second-team All-Met selection by The Washington Post ... Caught 25 passes for 337 yards and five touchdowns his final year ... Also had five sacks and two blocked punts, one of which he returned for a score ... A preseason All-Atlantic Region selection as a tight end by PrepStar ... Caught 15 passes for 321 yards and three scores, including an 85-yarder, as a junior ... Ranked as the No. 17 player on the Mid-Atlantic 49 by SuperPrep ... Listed as the No. 65 tight end in the country by Scout ... Ranked as the No. 69 tight end in the country by Scout Scouts, Inc. ... Rated the No. 16 player in the DC/Delaware/Maryland/West Virginia area in SuperPrep's preseason edition.

Personal: Darius Walter Redman ... Born 5/9/93 in Washington, DC ... Son of Denise and Michael Redman ... Graduated with a degree in sociology ... Pursuing a second degree in theatre arts with a concentration in cinema.

High School: Played for Coach Jeff Johnson at Patrick Henry High ... Listed as the No. 69 "athlete" in the country and the No. 23 prospect in Virginia by Rivals ... Ranked as the No. 372 overall player in the country by PrepStar ... Rated the No. 25 prospect in Virginia by The Roanoke Times ... Ranked as the No. 27 player in Virginia in SuperPrep's preseason issue ... Ranked as the No. 35 "athlete" in the country and the No. 21 player in his state by 247Sports ... Listed as the No. 98 wide receiver in the country by Scout ... Ranked as the No. 68 "athlete" in the country, the No. 66 player in his region and the No. 21 player in the state by ESPN Recruiting Nation ... Selected to play in the Chesapeake Bowl ... A second-team All-Timesland selection at utility ... Threw for 764 yards and rushed for 772 yards as a quarterback his senior year ... Threw one touchdown his senior season, but led his team to an 8-2 regular-season record (lost in the first round of the playoffs) ... Completed 70 of 121 passes for 1,005 yards and nine touchdowns as a junior ... Rushed for 725 yards on 110 carries as well his junior season ... Was also all-state in track.

Personal: David Marcus Prince II ... Born 11/17/94 in Roanoke, VA ... Son of Monica Jones and stepfather Stark Jones ... Son of David Prince, Sr. ... Has one younger brother and two younger sisters ... Majoring in multimedia journalism.



Western Michigan ... Had a tackle while in on 14 special teams plays at North Carolina ... Made a tackle while in on special teams at Pitt ... Saw action on special teams against Miami and Boston College ... Made a tackle and recovered a fumble while in on special teams at Duke ... Had one tackle while in on special teams at Wake Forest ... Blocked a Virginia punt in the end zone that resulted in a Tech touchdown, and logged 16 special teams plays in the win ... Had three tackles in the Military Bowl win over Cincinnati ... Made the move to rover in the spring.

High School: Played football for Coach Kevin Tucker at Thomas Dale High ... An Offense-Defense All-America Game selection ... Participated in Nike's The Opening ... A 2013 American Family Insurance First-Team All-USA Virginia Football selection ... A second-team 6A all-state selection by VirginiaPreps at defensive back ... A first-team All-Metro selection by The Richmond Times-Dispatch as a defensive back ... Played safety, recording four interceptions and 12 pass break-ups ... Had 87 tackles, a sack, a fumble recovery and a forced fumble ... Named Conference 3 Defensive Player of the Year ... Ranked as the No. 15 player in the state of Virginia by The Roanoke Times ... Listed as the No. 26 safety in the nation and the No. 11 prospect in Virginia by Rivals ... Ranked as the No. 33 "athlete" in the country and the No. 14 player in his state by 247Sports ... Listed as the No. 38 safety in the country by Scout.

Personal: Cary Sidney Reavis II ... Born 11/27/95 in Chester, VA ... Son of Cary and Shawnequa Reavis ... Has a younger sister, Imani ... Majoring in communication studies.



2014-15: Was redshirted ... Posted a 320-pound bench press and a 365-pound squat in spring max testing.

Fork Union: Signed with Virginia Tech in 2013, but spent a year at Fork Union ... Ranked as the No. 4 prep athlete in the country, the No. 1 prep running back in the country and the No. 4 prep player in the state of Virginia by 247Sports.

High School: Played for Coach Kevin Tucker at Thomas Dale High ... Selected to play in the Chesapeake Bowl ... An honorable mention All-Metro selection at running back by The Richmond Times-Dispatch ... Rushed for 1,159 yards on 170 carries and scored 10 touchdowns his senior year ... Also caught 10 passes for 190 yards and a score ... Rushed for 1,072 yards on 140 carries and scored 10 touchdowns as a junior ... Listed as the No. 55 "athlete" in the country and the No. 16 prospect in Virginia by Rivals ... Rated the No. 22 prospect in Virginia by The Roanoke Times ... Ranked as the No. 28 player in Virginia in SuperPrep's preseason issue ... Ranked as the No. 234 overall player in the country, the No. 12 "athlete" in the country and the No. 11 player in his state by 247Sports.

Personal: Daniel Lee Reid, Jr. ... Born 10/12/94 in Virginia Beach, VA ... Son of Daniel and Wilma Reid ... Has two older sisters and two older brothers ... Enrolled in university studies.



2014-15: Enrolled in January after graduating from high school early ... Went through winter workouts and spring practice ... Posted a 300-pound squat in spring max testing ... Earned the Paul Torgersen Award for the top newcomer in spring practice.

High School: Led Northern Guilford to a state title as a senior ... A member of the 247Sports Top 247 ... Participated in Nike's The Opening ... A first-team selection to the 2014 NCPreps all-state team ... Named to the Carolina Gridiron Preseason All-Gridiron Team prior to his senior season ... Led Northern Guilford to the North Carolina Group 3AA state championship as a senior ... Tallied 65 tackles and an interception as a senior ... Also caught 54 passes for 1,230 yards and 13 touchdowns as a receiver his senior season ... Had 80 tackles, including 13 for a loss, and three sacks as a junior ... Caught 46 passes for 639 yards and 12 touchdowns his junior season ... Rated as the No. 39 cornerback in the country and the No. 11 player in the state of North Carolina by Rivals ... Listed as the No. 229 player nationally, the No. 29 cornerback in the country and the No. 8 player in the state of North Carolina by 247Sports ... Ranked as the No. 45 "athlete" in the country and the No. 17 player in the state by ESPN Recruiting Nation ... Listed as the No. 76 cornerback in the country and the No. 3 cornerback in North Carolina by Scout.

Personal: Jamon A. Reynolds ... Goes by "Mook" ... Born 3/27/97 in Greensboro, NC ... John and Dwana Reynolds ... Has an older brother and an older sister ... Majoring in business.



2014-15: Played in all 13 games, making six starts ... Was in on 766 plays, 577 on offense and 189 on special teams ... Ran the ball 32 times for 140 yards on the season ... Also caught 20 passes for 230 yards and a score ... Made the start at fullback and also saw action on special teams in the opener against William & Mary ... Caught five passes for 23 yards, including a 10-yard touchdown grab in the win at Ohio State ... Caught a 16-yard pass and also contributed on special teams against East Carolina ... Had two receptions for 17 yards against Georgia Tech ... Caught a 6-yard pass against Western Michigan ... Ran the ball twice for 4 yards and caught a 9-yard pass at North Carolina ... Had six rushes for 19 yards, also grabbing two passes for 13 yards at Pitt ... Had three receptions for 47 yards against Miami ... Caught four passes for 70 yards against Boston College ... Ran the ball once for 3 yards while in on 56 offensive plays at Duke ... Was in on 45 plays at fullback, running the ball twice for 4 yards at Wake Forest ... Ran the ball eight times for 39 yards, also catching a 16-yard pass while in on 61 snaps against Virginia ... Carried the ball four times for 18 yards and had a 19-yard reception against Cincinnati in the Military Bowl, but suffered a fractured left elbow ... Had surgery in January was limited in spring practice.

season, including a sack ... Also had two interceptions, two pass breakups, a forced fumble and a fumble recovery ... Made four tackles and recovered a fumble in the opener against William & Mary ... Returned an interception 63 yards for a score with 46 seconds left on the clock to help seal the win at Ohio State ... Made five tackles and added a break up against East Carolina ... Made nine tackles in his first career start against Georgia Tech ... Had eight tackles and a hurry against Western Michigan ... Led the team with eight tackles, including a sack for an 8-yard loss, at North Carolina ... Had a tackle and recovered a fumble at Pitt ... Made a tackle while in on defense and special teams against Miami ... Had two tackles against Boston College ... Made five tackles in the win at Duke ... Had a 12-yard interception return to go along with five tackles at Wake Forest ... Had a tackle and a break up in the win over Virginia ... Tallied four tackles in the bowl game against Cincinnati ... A Super Iron Hokie in the weight room Posted a 400-pound squat in spring max testing. 2013-14: Played in all 13 games ... Was in on 182 plays, 30 on defense

2014-15: Played in all 13 games, making seven starts ... Was in on 719

plays, 550 on defense and 169 on special teams ... Had 53 tackles on the

and 152 on special teams, making three tackles ... Made two tackles in the season opener against Alabama ... Saw action at corner and on special teams against Western Carolina ... Was in on nine special teams plays at East Carolina ... Saw action on special teams against Marshall and at Georgia Tech ... Was in on 12 special teams plays in the wins over North Carolina and Pittsburgh ... Saw action on special teams against Duke, at Boston College and at Miami ... Was in on 23 special teams plays against Maryland ... Saw action at corner and on special teams at Virginia ... Tallied a special teams tackle against UCLA in the Sun Bowl ... Earned Super Iron Hokie honors in summer max testing before the season after posting personal bests in the bench press (350), front squat (380) and power clean (275) ... Followed that up with Super Iron Hokie honors again in the spring after posting personal bests in the bench press (360) and front squat (400).

2012-13: Played in 12 games, appearing on 22 snaps on defense and over 90 special teams plays ... Played three special teams plays in the Georgia Tech game ... Played 13 snaps at cornerback against Austin Peay and had a solo tackle and an assist ... Saw action against Bowling Green, playing five snaps at cornerback and a limited number of special teams plays ... Was in on special teams at North Carolina ... Saw action on eight special teams plays against Duke and 10 at Clemson ... Recorded an interception and returned it for 5 yards against Florida State ... Was in on

2013-14: Joined the team as an invited walk-on for the fall camp and won the starting fullback job ... Played in all 13 games, making two starts ... Was in on 362 plays, 257 on offense and 105 on special teams ... Caught 12 passes for 78 yards, also running the ball five times for 9 yards ... Saw action on offense as well as special teams in the season opener against Alabama ... Made the start against Western Carolina at fullback and caught a 12-yard pass ... Was in on 26 snaps at fullback at East Carolina ... Caught a 5-yard pass and ran the ball once for 3 yards against Marshall ... Had an 8-yard reception at Georgia Tech ... Caught a 14-yard pass but saw limited action against North Carolina due to a sprained ankle ... Caught three passes for 7 yards, while also contributing on special teams against Pittsburgh ... Contributed on offense and special teams against Duke and at Boston College ... Caught a

hokiesports.com

71

All-Met defensive back as a senior ... Was a consensus all-state selection ... Caught 18 passes for 340 yards and five touchdowns as a receiver his senior year ... A first-team big school all-state selection as a defensive back following his senior season ... As a junior, had 46 tackles and six interceptions as a defensive back, and offensively, caught 43 passes for 900 yards and six touchdowns ... Also returned two punts for touchdowns as a junior ... Had 16 career interceptions and 14 career touchdowns ... Was a second-team Baltimore Sun All-Met player as a junior ... Listed as the No. 22 prospect in Maryland by Rivals ... Ranked as the No. 20 player in the Maryland/D.C. area by SuperPrep ... Ranked as the No. 78 safety in the country and the No. 24 player in his state by 247Sports ... Listed as the No. 142 safety in the country by Scout ... Ranked as the No. 58 safety in the country, the No. 142 player in his region and the No. 22 player in the state by ESPN Recruiting Nation. Personal: Donovan Riley ... Born 12/14/93 in Baltimore, MD ... Son of Reginald Riley and Leslie Byrd ... Has a younger sister ... Majoring in property

DONOVAN RILEY

12 special teams plays and on a defensive snap at Boston College ... Saw

action on 12 special teams plays against Virginia ... Helped on a tackle in

the overtime win over Rutgers in the Russell Athletic Bowl ... Turned in a

335-pound bench press and 365-pound front squat on the way the Super

Iron Hokie honors during the off-season program ... Had four tackles in the

first spring scrimmage ... Intercepted a pass and returned it 53 yards for a

Coach Roger Wrenn at Baltimore Polytechnic Institute ... Selected to play

in the Chesapeake Bowl for the South (all stars from Maryland, Virginia,

Washington, D.C. and West Virginia) against the North (all stars from

Delaware, New Jersey and Pennsylvania) ... Recorded 48 tackles (18 solo)

and five interceptions his senior season ... Was a first-team Baltimore Sun

High School: A member of the PrepStar All-Atlantic Region squad for

FREE SAFETY • 5-11 • 210 • SR.

touchdown in the spring game.

BALTIMORE, MD. • BALTIMORE POLY

Tackles	G	UT	AT	Tot.	Lo	ss	Sacks
2012	12	2	2	4	0-	0	0-0
2013	13	1	2	3	0-	0	0-0
2014	13	38	15	53	1.0-	8	1.0- 8
Career	38	41	19	60	1.0-	8	1.0- 8
Intercepti	ons G	No.	Yds.	Avg.	TD	LG	PBU
2012	12	1	5	5.0	0	5	0
2013	13	0	0	0.0	0	-	0
2014	13	2	75	37.5	1	63	2
Career	38	3	80	26.7	1	63	2

management.

pass for 18 yards in the win at Miami ... Was in on 16 offensive plays, catching two passes for 7 yards, also contributing on special teams against Maryland ... Completed a 9-yard pass to Logan Thomas, also carrying the ball once for 3 yards, in the win at Virginia ... Caught two passes for 7 yards against UCLA in the Sun Bowl ... Earned the President's Award (player who demonstrates the most outstanding leadership during the offseason program and spring workouts) for the offense at the end of the spring session.

High School: Lettered four times for Coach Joshua Just at Hanover High ... Played quarterback, receiver, running back, and multiple positions on defense ... Rushed for 1,178 yards and 18 touchdowns and threw for 1,006 yards and six touchdowns as a senior ... Also caught five passes for 90 yards ... Earned first-team all-state as a utility player as a senior ... A two-time first-team All-Metro selection by The Richmond Times-Dispatch ... Was also first-team all-district and all-region ... As a junior, was a firstteam all-district and second-team all-region tight end ... Was a first-team all-district and second-team All-Met quarterback selection as a sophomore and earned second-team all-district honors as a freshman ... Also played basketball, earning three letters, and lacrosse for a year.

Personal: Samuel Edward Rogers ... Born 4/12/95 in Mechanicsville, VA ... Son of Todd and Becky Rogers ... Brother, Ben, was an All-American center for Hampden-Sydney ... Majoring in human nutrition, foods and exercise.

Rushina	G	No.	Yds.	Avg.	TD	LG	
Rushing	G	NO.	rus.	Avg.	10	LG	
2013	13	5	9	1.8	0	3	
2014	13	32	140	4.4	0	17	
Career	26	37	149	4.0	0	17	
Receiving	G	No.	Yds.	Avg.	TD	LG	
2013	13	12	78	6.5	0	18	
2013 2014	13 13	12 20	78 230	6.5 11.5	0 1	18 26	



2014-15: Was redshirted ... Used the year to get stronger, improving in his bench press, squat and clean ... Squatted 335 pounds in spring max testing ... Kicked a 48-yard field goal in the spring game.

High School: Played for Coach Michael Gunn at Athens Academy ... A 2012 Chris Sailer Kicking Top 12/Event Elite honoree ... Participated in the inaugural FCA All-Star game, making field goals from 33 and 48 yards ... Seventy-eight percent of his kickoffs went for touchbacks as a senior ... Also saw time at quarterback, wide receiver, tailback and free safety ... As a senior, earned Region 8A All-Purpose Player of the Year honors for his performance ... As a junior, was 44 of 45 on extra points, 5 of 8 on field goals with a long of 46 ... A GACA all-state selection as a junior ... As a sophomore, was 13 of 13 on extra points and 7 of 9 on field goals with a long of 38 yards ... Named all-region and all-area as a sophomore and junior ... Ranked as the No. 14 kicker in the country and the No. 179 player in Georgia by 247Sports ... Ranked as the No. 53 kicker in the country, the No. 629 player in his region and the No. 130 player in the state by ESPN Recruiting Nation ... Rated as a 5-star recruit and ranked No. 13 nationally by Chris Sailer Kicking.

Personal: Michael Pablo Santamaria ... Born 6/11/95 in Atlanta ... Son of Pablo and Cyndye Santamaria ... Has a younger sister, Kendall ... Majoring in business.



2014-15: Played in six games, making one start ... Was in on 57 plays, 16 on defense and 41 on special teams ... Had three tackles on the season ... Saw action on defense against East Carolina ... Was in on special teams at Pitt and at Duke ... Was in on 10 plays on special teams at Wake Forest ... Made a tackle while in on 13 special teams plays against Virginia ... Got the start against Cincinnati in the Military Bowl, playing 12 snaps on defense and 12 on special teams.

2013-14: Was redshirted ... Worked with the scout team ... Posted a 35-inch vertical jump in fall scout team max testing.

High School: Played for Coach Joseph Mangano at North Stafford ... Rated the No. 16 prospect in Virginia by The Roanoke Times ... Ranked as the No. 18 player in Virginia in SuperPrep's preseason issue ... Ranked as the No. 68 safety in the country and the No. 31 player in his state by 247Sports ... Ranked as the No. 46 "athlete" in the country, the No. 55 player in his region and the No. 17 player in the state by ESPN Recruiting Nation ... Listed as the No. 62 safety in the country by Scout ... Committed to the Hokies on March 13, 2012 ... A first-team Group AAA all-state selection by Virginia Preps ... Named the All-Area Player of the Year by the Fredericksburg Free Lance-Star ... Scored 16 touchdowns his senior year, including two on defense and two on punt returns ... Compiled 1,111 yards of total offense, had 63 tackles, five forced fumbles, five fumble recoveries, two interceptions and blocked three extra point kicks ... Five of his eight rushing touchdowns covered 56 yards or more, including a 97-yard score against Potomac ... Had scoring touchdowns of 41 and 51 yards ... Earned first-team All-Commonwealth District and firstteam All-Northwest Region honors two years in a row.

Personal: Anthony Darnell Shegog ... Born 7/24/95 in San Diego, CA ... Son of Darnell and Theresea Shegog ... Father serves in the Navy, and the family lived in San Diego and Hawaii before moving to northern Virginia to be closer to the Pentagon ... Has an older sister and an older brother ... Sister, Chay, was an All-ACC basketball player at the University of North Carolina ... Majoring in communication studies.



2014-15: Played in all 13 games ... Logged 83 plays ... Was 20-for-28 on field goals with a long of 49 yards and was 33-for-34 on PATs ... Went 4 for 4 on PATS and added a pair of field goals in the season opener against William & Mary ... Went 5 for 5 on PATs and averaged 58.3 yards on six kickoffs to help the Hokies upset Ohio State on the road ... Kicked off four times for a 61.8-yard average, also going 3 for 3 on PATs against East Carolina ... Made three field goals, including one from 42 yards, and also kicked off

72

HOKIES

three times against Georgia Tech ... Made a 37-yarder in the first quarter and a 27-yarder in the fourth against Western Michigan, also adding three PATs ... Went 4 for 4 on PATs and added a pair of field goals at North Carolina ... Was 3 for 3, including a 42-yard field goal, and also made his only PAT attempt of the game at Pitt ... Was in on one play against Miami ... Made a 27-yard field goal and also kicked off twice against Boston College ... Put a 35-yard field goal through the uprights at the end of the third quarter and kicked off four times at Duke ... Made a 28-yard field goal in overtime, but was unable to convert on a 53-yard attempt in the second overtime at Wake Forest ... Put the Hokies on the board with a 22-yard field goal and made all three PATs, and also kicked off three times, against Virginia ... Set a new Military Bowl record by making all four field goals against Cincinnati ... Set a new Tech bowl record, and a new Military Bowl record, with a 49-yard field goal ... Was named to ESPN.com's all-bowl team ... A Super Iron Hokie in the weight room ... Posted a 355-pound bench press and a 335-pound front squat in spring max testing.

High School: Played at North Stafford High for Coach Joe Mangano ... Lettered four times ... Connected on four field goals as a senior, including a 46-yarder, and 80 percent of his kickoffs went for touchbacks ... Earned all-conference, all-region, all-state and all-area honors as a kicker and linebacker ... Named The Free Lance-Star's male high school athlete of the year ... In his only high school track season, finished all-state in both the shot put and discus, placing fifth and eighth in the events at the state meet, respectively ... Played soccer for three years, helping lead his team to a state title.

Personal: Joseph David Slye ... Born 4/10/96 in Albuquerque, NM ... Son of David and Laura Slye ... Older brother, A.J., passed away in February 2014, after a battle with leukemia ... Majoring in life sciences.



2014-15: Played in three games ... Logged 33 snaps on offense ... Was in on seven offensive snaps in the opener against William & Mary ... Logged 18 snaps against Western Michigan ... Was in briefly at the end of the Military Bowl game ... Posted a 405-pound bench press and a 530-pound squat in spring max testing.

2013-14: Played in all 13 games ... Was in on 75 plays, nine on offense, six on defense and 60 on special teams ... Was in on one tackle for loss ... Saw action on special teams in the season opener against Alabama ... Was in on one tackle against Western Carolina... Began working along the offensive line prior to the East Carolina game ... Was in on special teams at East Carolina, against Marshall and at Georgia Tech ... Saw his first action on offense while also contributing on special teams in the win over North Carolina ... Was in on special teams at Boston College and Miami ... Was in on special teams against Maryland, at Virginia and in the Sun Bowl.

2012-13: Worked at defensive tackle while redshirting ... Recorded a 395-pound bench press, a 385-pound front squat and a 270-pound push jerk in fall scout team testing ... Upped his bench press to 420 on the way to Iron Hokie status during the off-season ... Contributed sacks in each of the first two spring scrimmages ... Collected two tackles during the spring game.

High School: A member of the PrepStar All-Atlantic Region squad for Coach Bill Stachelski at Frank W. Cox High ... A second-team All-Eastern Region selection as a defensive lineman as a senior ... Also, a first-team All-Beach District choice as a senior ... Recorded 42 tackles, including 13 for loss and four sacks, along with two fumble recoveries as a senior ... Missed two games with an injury ... Tallied 30 tackles, including four for a loss and six sacks as a junior ... Listed as the No. 24 prospect in Virginia by Rivals ... Rated the No. 25 prospect in Virginia by The Roanoke Times ... Ranked as the No. 30 player in the state of Virginia by SuperPrep ... Ranked as the No. 88 defensive tackle in the country and the No. 34 player in his state by 247Sports ... Listed as the No. 117 defensive tackle in the country by Scout ... Ranked as the No. 91 defensive tackle in the country, the No. 158 player in his region and the No. 31 player in the state by ESPN Recruiting Nation.

Personal: Alston Bernard Smith ... Born 2/28/94 in Norfolk, VA ... Son of Bruce and Carmen Smith ... Father is a former Hokie defensive lineman and NFL Hall of Famer ... Majoring in property management.

States of the second se

2014-15: Enrolled at Tech in January after a semester at prep school ... Went through winter workouts and spring practice ... Posted a 355-pound bench press and a 405-pound squat in spring max testing.

Cushing Academy: Signed with Virginia Tech in 2014, but spent a semester at Cushing Academy in Massachusetts.

High School: A 2013 All-New Jersey second-team selection ... A firstteam all-state selection by the Star-Ledger following his senior season ... A second-team all-state choice by MSG Varsity as a senior ... Listed as the No. 27 prospect in New Jersey by Rivals coming out of high school ... Ranked as the No. 125 offensive tackle in the country and the No. 44 player in his state by 247Sports ... Listed as the No. 56 offensive guard in the country by Scout ... Ranked as the No. 84 offensive tackle in the country, the No. 140 player in his region and the No. 29 player in the state by ESPN Recruiting Nation.

Personal: Tyrell A. Smith ... Born 7/22/96 in New Brunswick, NJ ... Son of Fred Smith and Sandra Robinson ... Has a younger sister ... Majoring in economics.



2014-15: Was redshirted ... Posted a 485-pound squat and a 295-pound clean in spring max testing ... Came on strong toward the end of spring practice.

High School: Played for Coach Eric Ludden at Massaponax High ... An Offense-Defense All-America Game selection ... A second-team 5A allstate selection by VirginiaPreps as a defensive lineman his senior season ... Named first-team all-area by The Fredericksburg Free-Lance Star ... A 5A-North All-Region first-team selection ... Finished his senior season with 21 tackles for loss and recovered a pair of fumbles ... A key offensive lineman for a dominant option offense ... Named second-team all-area by The Fredericksburg Free Lance-Star as a junior ... Ranked as the No. 41 player in the state of Virginia by The Roanoke Times ... Listed as the No. 84 defensive tackle in the country and the No. 42 player in his state by 247Sports ... Rated as the No. 120 defensive tackle in the country, the No. 247 player in his region and the No. 47 player in the state by ESPN Recruiting Nation.

Personal: Steven John Sobczak, Jr. ... Born 4/8/96 in Newport News, VA ... Son of Steve and Yahsa Sobczak ... Father played football at JMU for two years before finishing his career at Newport News Apprentice ... Has an older sister, Roseann ... Majoring in communication studies.



2014-15: A second-team all-state selection by The Roanoke Times as a return specialist ... Played in all 13 games, starting one ... Saw most of his action as Tech's main punt returner ... Averaged 6.9 yards per return ... Had three tackles on defense ... Also had two rushes and caught a pass ... Logged 136 plays, 26 on defense, eight on offense and 136 on special teams ... Saw action on defense and special teams in the opener against William & Mary ... Returned two punts for 35 yards in the win at Ohio State ... Returned five punts for 40 yards against East Carolina ... Was in on one defensive play, and returned four punts against Georgia Tech ... Returned five punts for 58 yards and also saw action at corner against Western Michigan ... Was in on 14 special teams plays at North Carolina ... Returned three punts for 47 yards at Pitt ... Saw action on punt return against Miami and Boston College ... Made a tackle while in on special teams at Duke ... Returned a pair of kickoffs at Wake Forest ... Returned two punts and made a tackle while in on 13 special teams plays against Virginia ... Was all over the field in the Military Bowl win over Cincinnati, playing offense, defense and special teams ... Carried the ball twice, picking up 17 yards on one rush ... Caught a pass and recovered a fumble that he returned for a touchdown ... Had an 88-yard punt return for a touchdown in the spring game.

High School: Played football for Coach Mike Dougherty at Stonewall Jackson High ... An Offense-Defense All-America Game selection ... A first-team 6A all-state selection by VirginiaPreps at "athlete" as a senior ... The Conference 8 offensive player of the year as well ... An All-Met honorable mention selection by The Washington Post ... Rushed for 1,233 yards and 15 touchdowns on 133 carries while passing for 1,544 yards and 17 touchdowns on 92 of 167 passes ... Totaled 2,777 yards and 32 touchdowns ... Ranked as the No. 22 player in the state of Virginia by The Roanoke Times ... Ranked as the No. 127 athlete in the country and the No. 45 player in his state by 247Sports ... Listed as the No. 61 cornerback in the country by Scout ... Ranked as the No. 174 athlete in the country, the No. 228 player in his region and the No. 44 player in the state by ESPN Recruiting Nation ... Also ran track.

Personal: Gregory O'Neill Stroman, Jr. ... Born 3/8/96 in Warrenton, VA ... Greg, Sr., and Priscilla Stroman ... Has a younger brother, John, and a younger sister, Leyla ... Majoring in business.

Rushing	G	No.	Yds.	Avg.	TD	LG	
2014	13	2	4	2.0	0	17	
Receiving	G	No.	Yds.	Avg.	TD	LG	
2014	13	1	6	6.0	0	6	
Tackles 2014	G 13	UT 2	AT	Tot. 3	Loss 0-	Sac	ks 0- 0
Punt Return	G	No.	Yds.	Avg.	TD	LG	
2014	13	36	249	6.9	0	38	



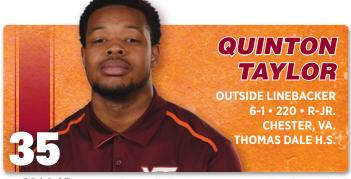
2014-15: Was the back-up long and short snapper, but did not appear in any games ... Posted a 275-pound bench press and a 445-pound squat in spring max testing.

2013-14: Dressed for several games late in the season, but didn't see any action on the field ... Set a new specialist record for the program with a 36.5-inch vertical jump in spring testing.

2012-13: An invited walk-on graduated high school early and enrolled at Virginia Tech in January 2013 ... Went through off-season workouts with the team.

High School: Lettered three times for Coach Stephen Magenbauer at Salem High School.

Personal: Colton Austin Taylor ... Born 4/3/94 in Salem, VA ... Son of Greg and Jackie Taylor ... Has an older sister ... Majoring in human development.



2014-15: Continued to worked with the scout team, but did not dress for any games ... Posted a 340-pound bench press and a 380-pound squat in spring max testing.

2013-14: Did not see any varsity action, but continued to work with the scout team as an outside linebacker ... Posted a 330-pound bench press, a 365-pound front squat and a 33.5-inch vertical jump in fall scout team max testing.

2012-13: Worked at defensive back while redshirting ... Recorded a 300-pound bench press, a 330-pound low box squat and a 250-pound clean in off-season testing ... Had two tackles in the final spring scrimmage and added a tackle during the spring game.

High School: Lettered four times for Coach Kevin Tucker at Thomas Dale High ... Was first-team all-district and All Tri-Cities ... A two-year starter at quarterback who led his team to the 2009 Group AAA, Division 6 Virginia state championship ... Had nearly 3,000 all-purpose yards and 26 touchdowns in his final two seasons.

Personal: Quinton Emanuel Taylor ... Born 12/16/93 in Fredericksburg, VA ... Son of David and Laura Taylor ... Has two older brothers ... Cousin, Cornell Urquhart, played football at Virginia Tech (1982-84) ... Majoring in accounting and information systems.



 WYATT

 UNDERSTORE

 OFFENSIVE LINE

 6-6 - 295 · R-SO.

 BEALETON, VA.

 LIBERTY H.S.

2014-15: A second-team all-state selection by The Roanoke Times ... Played in all 13 games, starting the last six games ... Logged 629 plays, 567 on offense and 62 on special teams ... Was in on 20 offensive snaps, while also contributing on special teams in the opener against William & Mary ... Saw action on special teams in the win at Ohio State and against East Carolina ... Was in on one offensive snap while also contributing on special teams against Georgia Tech ... Had four knockdowns while in on 41 offensive plays against Western Michigan ... Was in on 27 plays on offense, making four knockdowns, and also contributed on special teams at North Carolina ... Was in on 46 plays on offense at Pitt ... Logged 57 plays in his first offensive start against Miami ... Had 10 knockdowns while in on all 78 plays on offense against Boston College ... Didn't miss a snap at Duke and finished the game with 11 knockdowns ... Was in on all 70 snaps at Wake Forest ... Had nine

2014-15: Played in all 13 games ... Was in on nine plays on defense and 326 on special teams ... Had eight tackles and a forced fumble ... Saw action on defense and special teams in the opener against William & Mary ... Was in on 15 special teams plays in the win at Ohio State ... Made two tackles while in on special teams against East Carolina ... Had one tackle while in on special teams against Georgia Tech ... Forced a fumble on the opening kickoff that was returned for a touchdown and also saw action on defense against Western Michigan ... Made a tackle while in on special teams at North Carolina ... Was in on 22 special teams plays at Pitt ... Saw action on 24 plays on special teams against Miami ... Was in on 32 special teams plays against Boston College ... Made a tackle while in on 28 special teams plays at Duke ... Was in on 25 special teams plays at Wake Forest ... Made a tackle while in on 32 special teams plays against Virginia ... Had a tackle on special teams in the bowl game against Cincinnati ... A Super Iron Hokie in the weight room ... Posted a 355-pound bench press and a 380-pound front squat in spring max testing ... After spending most of the season inside, moved back outside to the whip position for the spring.

2013-14: Sustained a season-ending shoulder injury during the preseason after suffering a right labral tear in practice ... Had surgery on Oct. 1, 2013 ... Was limited in spring practice.

2012-13: Played in all 13 games, making two starts ... Was in on 391 plays, including 239 special teams plays and 152 defensive snaps ... Saw action on special teams in the opener against Georgia Tech ... Was in on 13 defensive snaps against Austin Peay ... Appeared on 10 special teams plays at Pittsburgh ... Had two tackles and a QB hurry against Bowling Green ... Notched two tackles while contributing on special teams and defense ... Made three tackles including one for loss at North Carolina ... Had three tackles against Duke ... Made two tackles at Clemson ... Had two tackles at Miami ... Saw limited action on defense but was in on 28 special teams plays against Florida State ... Made a tackle at Boston College ... Made five tackles in the win over Rutgers in the Russell Athletic Bowl ... Earned Super

Iron Hokie honors during off-season testing ... Had three tackles in each of the last two spring scrimmages.

RONNY VANDYKE

OUTSIDE LINEBACKER • 6-4 • 219 • R-SR.

LORTON, VA. • SOUTH COUNTY H.S.

2011-12: Was redshirted after missing key practice time in the preseason with an injury ... Worked at the rover position when he returned to practice ... Switched to whip for the spring Won the Paul Torgersen Award as the top defensive newcomer of spring practice

High School: An All-America selection for Coach Pete Bendorf by SuperPrep and PrepStar ... A first-team all-state selection at the Group AAA level by The Associated Press and a second-team all-state selection by The Washington Post ... Made 106 tackles, including 13 for loss, as a senior ... Intercepted three passes (returning two for touchdowns) and blocked three punts. ... A preseason All-American by SuperPrep and PrepStar ... Missed his entire junior season with a shoulder injury ... Rated the No. 7 safety in the country by Tom Lemming on MaxPreps ... Listed as the No. 21 safety in the country and the No. 8 player in the state by Rivals ... Rated the No. 11 player in the state of Virginia 43 and the No. 32 defensive back in the country by SuperPrep ... Listed as the No. 13 safety in the country by SuperPrep ... Listed as the No. 14 player in the state on the Virginia 43 and the No. 32 defensive back in the country by SuperPrep ... Listed as the No. 18 safety in the country by Scout ... Ranked as the No. 48 safety in the country by ESPN.com/Scouts, Inc. ... Rated the No. 42 defensive back in the country in SuperPrep's preseason edition.

Personal: Ronald K. Vandyke ... Born 11/3/92 in Fairfax, VA ... Son of Gifty Addy ... Younger brother, Devin, played for the Hokies ... Graduated with a degree in psychology ... Pursuing a second degree in human development.


Tackles	G	UT	AT	Tot.	Loss	Sacks
2012	13	17	4	21	2.0- 4	0-0
2013	0	0	0	0	0- 0	0-0
2014	13	5	3	8	0- 0	0-0
Career	26	22	7	29	2.0- 4	0-0

knockdowns while in on all 79 plays on offense against Virginia ... Was in on 69 snaps against Cincinnati in the Military Bowl ... Posted a 430-pound bench press and a 560-pound squat in spring max testing.

2013-14: Started as a defensive end, but moved to offensive tackle in the preseason ... Dressed for several games early in the season, but ended up redshirting while working with the scout team on the offensive line ... Bench pressed 405 pounds, squatted 410 pounds and posted a 27.5-inch vertical jump in fall scout team max testing to earn Iron Hokie honors ... Followed that up in the spring with a monster showing in the spring max testing ... Earned Super Iron Hokie honors after posting a 370-pound push jerk, a team-high 600-pound back squat, a team-high 385-pound power clean and a 420-pound bench press ... Moved to offensive guard in the spring.

High School: Played for Coach Chris Watts at Liberty High ... Listed as the No. 59 overall prospect in the country, the No. 6 strongside defensive end overall and the No. 8 prospect in Virginia by Rivals ... Rated the No. 11 prospect in Virginia by The Roanoke Times ... Ranked as the No. 10 player in Virginia in SuperPrep's preseason issue ... Ranked as the No. 110 overall player in the country, the No. 9 strongside defensive end in the country and the No. 6 player in his state by 247Sports ... Listed as the No. 28 defensive tackle in the country by Scout ... Ranked as the No. 35 defensive tackle in the country, the No. 60 player in his region and the No. 19 player in the state by ESPN Recruiting Nation ... A U.S. Army All-America Game selection ... A second-team 247Sports All-American ... A preseason SuperPrep All-American ... The state's defensive player of the year for the Group AA level, as voted on by the VHSCA ... A first-team Group AA all-state selection by both the VHSCA and Virginia Preps ... Totaled over 120 total tackles, including 11 sacks, and forced four fumbles ... Earned Defensive Player of the Year honors in Region II and the Evergreen District ... Recorded 85 tackles, including 27 for a loss, 9.5 sacks and four forced fumbles his junior year ... Also had three interceptions and five blocked kicks his junior year.

Personal: William Wyatt Teller ... Born 11/21/94 in Manassas, VA ... Son of Richard and Cheryl Teller ... Has an older brother and three older sisters ... Majoring in property management.



2014-15: Played in 11 games ... Logged 160 plays, 99 coming on defense and 61 on special teams ... Recorded nine tackles on the season, including one for a loss ... Was in on eight defensive plays against East Carolina ... Saw action on special teams against Georgia Tech ... Was in on 22 defensive plays while also contributing on special teams ... Saw action on nine plays on defense at North Carolina ... Helped on a sack while contributing on defense and special teams against Pitt ... Made two tackles while in on 13 plays on defense against Miami ... Had a tackle while in on defense and special teams action on defense and special teams against Pitt ... Made two tackles while in on 13 plays at Duke ... Saw action on defense and special teams at Wake Forest ... Made three tackles while contributing on defense and special teams against Virginia ... Had a tackle in the bowl game win over Cincinnati ... Posted a 375-pound bench press in spring max testing.

High School: Played for Coach Bubba Hooker at Bethel High ... A member of the ESPN300 ... A Semper Fidelis All-America Game selection ... A second-team 6A all-state selection by VirginiaPreps at offensive lineman ... A Newport News Daily Press All-Star two straight years ... Missed two games his senior season due to injury ... Recorded 73 tackles, including 15 for loss and 11 sacks, his final season ... A first-team All-757 selection by Recruit757.com ... Had 70 tackles and 11 sacks as a junior ... Ranked as the No. 10 player in the state of Virginia by The Roanoke Times ... Listed as the

No. 19 defensive tackle in the nation and the No. 9 prospect in Virginia by Rivals ... Ranked as the No. 25 defensive tackle in the country and the No. 11 player in his state by 247Sports ... Listed as the No. 38 defensive tackle in the country by Scout ... Ranked as the No. 299 overall player in the country, the No. 23 defensive tackle in the country, the No. 31 player in his region and the No. 11 player in the state by ESPN Recruiting Nation.

Personal: Richard Dano Walker, Jr. ... Born 4/18/96 in Newport News, VA ... Son of Richard Walker, Sr., and Asia Garcia ... Has an older brother, a younger brother and two younger sisters ... Majoring in business.

Tackles 2014	G 11	UT	AT 8	Tot. 9	Loss 1.0- 5	Sacks 0- 0	
	-		3				ACK
		9				NBRO	
		-					IVE LINE 7 • R-JR.
		6			DOWNI	GLENM NGTOWN E	ORE, PA. AST H.S.
-H		0	V7				


2014: Did not play in any games ... Posted a 375-pound bench press in spring max testing.

2013-14: Played in six games, logging 29 plays ... Made his collegiate debut on special teams against Duke ... Was in on special teams at Boston College and Miami ... Saw action on special teams against Maryland and at Virginia ... Was on the kickoff return team in the Sun Bowl.

2012-13: Worked on the offensive line while redshirting ... Recorded a 360-pound bench press and a 475-pound low box squat during off-season testing ... Was tried briefly at tight end during the spring before returning to center.

High School: A member of the PrepStar All-East Region squad for Coach Mike Matta at Downingtown East High ... A first-team choice to The Daily Local's all-area team as an offensive lineman his senior season ... Ranked as the No. 32 player in the state of Pennsylvania by SuperPrep ... Listed as the No. 73 offensive guard in the country by Scout ... Ranked as the No. 62 offensive guard in the country, the No. 106 player in his region and the No. 32 player in the state by ESPN Recruiting Nation ... Ranked as the No. 88 offensive guard in the country and the No. 52 player in his state by 247Sports.

Personal: Jack Stefan Willenbrock ... Born 2/10/94 in West Chester, PA ... Son of Pete and Stephanie Willenbrock ... Has a younger sister and an older brother ... Majoring in consumer studies.

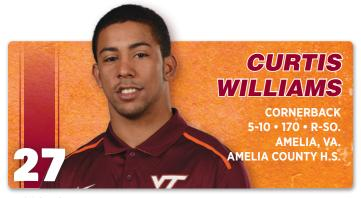


2014-15: Did not play in any games ... Posted a 445-pound bench press in spring max testing ... Also squatted 545 pounds in scout team max testing.

2013-14: Redshirted while working with the scout team on the offensive line ... Bench pressed 430 pounds and posted a 410-pound front squat in fall scout team max testing.

High School: Lettered four times for Coaches Jamie Harless and Tater Benson at Lord Botetourt High ... An honorable mention Group AA all-state selection by the VHSCA as a senior ... A first-team all-district selection, a first-team all-region selection and honorable mention All-Timesland as an offensive lineman ... Named second-team all-district as a defensive lineman ... Selected for the 2013 Southwest/Central All-Star Football Game ... Named first-team all-district as a tight end as a sophomore ... Made the district academic team ... Also played basketball.

Personal: Andrew Todd Williams ... Born 10/12/94 in Roanoke, VA ... Son of Terry and Candy Williams ... Father attended Virginia Tech ... Has a twin sister, Brooke ... Majoring in general engineering.



2014-15: Did not see any varsity action.

2013-14: Joined the team in the spring as a walk-on.

High School: Played football at Amelia County High ... Recorded 31 tackles, including a sack, and a forced fumble as a senior ... Also returned two punts for touchdowns.

Personal: Curtis Michael Williams ... Born 4/21/94 in West Palm Beach, FL ... Son of Lisa Williams ... Majoring in building construction and real estate.



2014-15: Played nine games, making eight starts ... Logged 205 plays at tailback ... Tallied 475 yards on 124 rushes, scoring four touchdowns ... Ran the ball 12 times for 41 yards in the opener against William & Mary ... Scored the first touchdown of his career on a 14-yard run in the first quarter of the Ohio State game ... Ran the ball 17 times for 74 yards against East Carolina ... Rushed for 36 yards on 10 carries, scoring a touchdown against Georgia Tech ... Ran for 114 yards on 14 rushes against Western Michigan ... Had 47 yards on 20 carries, including a touchdown in the opening minute of the game at North Carolina, but suffered a sprained left ankle late in the game ... Missed the game at Pitt due to the injury ... Ran the ball 21 time for 100 yards against Miami ... Had 32 yards on 13 carries, including an 8-yard touchdown run, against Boston College ... Had five rushes for 6 yards at Duke before leaving the game with a knee injury ... Tore his left ACL against Duke and underwent surgery in December ... Missed all of spring practice.

2013-14: Enrolled in January 2014 after graduating from high school early ... Went through spring practice ... Earned the Paul Torgersen Award (the top up and comer) during spring practice for the offense.

High School: Played his final season for Coach Jeremy Blunt at Phoebus High ... After rushing for 1,854 yards and 31 touchdowns his first three seasons at Hampton High, transferred to Phoebus for his senior season ... Rushed for 2,192 yards and 30 touchdowns (including eight in one game) on 265 carries, helping the Phantoms to a 10-2 record ... A first-team All-Group 4A South Region selection ... A Newport News Daily Press All-Star ... The player of the year, as selected by the newspaper ... The Conference

18/Ironclad Offensive Player of the Year ... A first-team selection, as well ... A first-team All-757 selection by Recruit757.com ... A second-team 4A allstate selection by VirginiaPreps at running back ... A 2013 American Family Insurance First-Team All-USA Virginia Football selection ... Ranked as the No. 17 player in the state of Virginia by The Roanoke Times ... Listed as the No. 29 running back in the nation and the No. 15 prospect in Virginia by Rivals ... Ranked as the No. 227 player in the country, the No. 15 running back in the country and the No. 8 player in his state by 247Sports ... Listed as the No. 64 running back in the country by Scout ... Also ran track for two years, winning a district title in the shot put.

Personal: Marshawn Williams ... Born Jan. 6, 1996, in Hampton, VA ... Son of Solomon Bassett and Tracey Williams ... Has two older brothers and an older sister ... Enrolled in university studies.

Rushing 2014	G 9	No. 124	Yds. 475	Avg. 3.8	TD 4	LG 42	
Receiving	G 9	No.	Yds. 18	Avg.	TD	LG 14	
2014	9	4	18	4.5	0	14	



2014-15: An honorable mention All-ACC selection by ACSMA ... Played in all 13 games, making 10 starts ... Logged 672 plays, 560 at tackle and 112 on special teams ... Had nine tackles, including one for a loss ... Made a tackle while in on 20 defensive plays, while also contributing on special teams in the season opener against William & Mary ... Made a tackle while contributing on both defense and special teams at Ohio State ... Made his first career start against East Carolina and finished the game with two tackles ... Had one tackle while contributing at tackle and one special teams ... Made a tackle while in on 22 defensive plays against Western Michigan ... Had three tackles and a hurry at North Carolina ... Sacked the guarterback for a 7-yard loss at Pitt ... Made five tackles against Miami ... Had five tackles, a sack and a hurry against Boston College ... Made two tackles and added a hurry at Duke ... Had two sacks and two hurries at Wake Forest ... Made five tackles and added two hurries in the win over Virginia ... Was on for 48 snaps on defense and 15 on special teams against Cincinnati in the Military Bowl.

2013-14: Played in all 13 games ... Was in on 201 plays, 140 on defense and 61 on special teams ... Made 14 tackles, including seven for loss and two sacks, with four hurries in his debut season ... Made three tackles, including a sack for a 6-yard loss in the season opener against Alabama ... Made a tackle for a 3-yard loss while in on defense and special teams against Western Carolina ... Had a tackle and two QB hurries at East Carolina ... Made two tackles while in on defense and special teams at Georgia Tech ... Made a tackle in the win over North Carolina ... Had one tackle for a 4-yard loss against Pittsburgh ... Made a tackle while in on defense and special teams against UCLA.

2012-13: Worked at defensive tackle while redshirting ... Recorded a 400-pound low box squat and a 300-pound push jerk in off-season testing ... Registered a sack and three tackles in the first spring scrimmage.

High School: A member of the PrepStar All-Atlantic Region squad for Coach Greg Lilly at Benedictine High ... A first-team Virginia Independent School Division I all-state selection as a defensive lineman following both his junior and senior seasons ... Also a first-team All VIS Division I choice as a tight end his senior year ... A first-team All-Met selection at tight end by The Richmond Times-Dispatch as a senior ... Was used as an H-back,

fullback and tight end in the running game ... Had 13 receptions for 169 yards and two scores ... On defense, had 57 tackles (34 solo), including 20.5 for loss and eight sacks ... Recorded 17.5 tackles for a loss and 6.5 sacks as a junior ... Also caught 15 passes for 236 yards from his tight end position as a junior ... Ranked as the No. 35 defensive tackle in the country and the No. 16 player in his state by 247Sports ... Listed as the No. 49 defensive tackle in the country and the No. 11 prospect in Virginia by The Roanoke Times ... Ranked as the No. 12 player in the state of Virginia by SuperPrep ... Listed as the No. 82 defensive tackle in the country by Scout.

Personal: Nigel L. Williams ... Born 12/20/93 in Richmond, VA ... Son of Lamar and Charlene Williams ... Has two younger brothers ... Majoring in applied economic management.

Tackles	G	UT	AT	Tot.	Loss	Sacks
2013	13	7	7	14	7.0-23	2.0- 9
2014	13	15	19	34	9.5-46	4.5-31
Career	26	22	26	48	16.5- 69	6.5-40



2014-15: Was redshirted ... Got stronger in the weight room ... Posted a 275-pound bench press and a 270-pound front squat in spring max testing.

High School: Played at Blacksburg High for Coach Dave Crist ... A first-team All-Timesland selection by The Roanoke Times as a senior ... Also earned first-team all-conference and second-team all-region honors ... Was a second-team all-state selection by VirginiaPreps as a senior ... Was first-team all-district and second-team all-region as a junior ... Was second-team all-district as a sophomore and first-team all-district as a freshman ... Was 32-for-40 on field goals for his high school career with a long of 55 yards ... Finished in the VHSL top 10 with 32 career field goals ... Also played soccer, helping lead the team to a state title his junior year.

Personal: Christopher Carson Wise ... Born 11/10/95 in Blacksburg, VA ... Son of Chris and Barbara Wise ... Mother went to Virginia Tech while father works on campus in the Office of Recreational Sports ... Father played football at Newberry College ... Has one younger brother ... Majoring in business.



2014-15: Was scheduled to redshirt, but was forced into action after several tailbacks suffered injuries ... Was in for 10 plays on offense ... Made

his season debut in the Miami game, rushing three times for 9 yards ... Ran the ball three times for 3 yards against Boston College ... Dressed for the Duke game, but did not play due to an injury ... Suffered a knee sprain and missed the rest of the season ... Dressed for the bowl game, but did not play ... Earned Iron Hokie honors in the weight room after benching 320 pounds and posting a 435-pound front squat in spring max testing.

2013-14: Played in 12 games ... Was in on 102 plays, 27 on offense and 75 on special teams ... Rushed seven times for 27 yards and caught three passes for 23 yards ... Caught a 4-yard pass, also contributing on special teams against Western Carolina ... Was in on special teams at East Carolina, against Marshall and at Georgia Tech ... Caught two passes for 19 yards in the win over North Carolina ... Carried the ball seven times for 27 yards in the Sun Bowl.

2012-13: Signed with Tech in 2012, but deferred his enrollment until January of 2013 ... Joined the team in January and went through off-season workouts ... Got work at fullback during spring practice ... Had a tackle on special teams in the spring game.

High School: A member of the PrepStar All-Atlantic Region squad ... Named the "Sleeper of the Year" in the state of Virginia by The Roanoke Times ... Ran for 607 yards and 15 touchdowns this season, with a 13.0-yard rushing average as a senior ... Had 37 tackles, two sacks and an interception on defense his senior season ... An honorable mention All-Met selection at running back by The Richmond Times-Dispatch as a senior ... A first-team All-Capital District selection his final season ... Listed as the No. 29 prospect in Virginia by Rivals ... Ranked as the No. 35 player in the state of Virginia by SuperPrep ... Ranked as the No. 41 running back in the country, the No. 93 player in his region and the No. 21 player in the state by ESPN Recruiting Nation.

Personal: Jerome Elex Wright ... Born 1/30/94 in Richmond, VA ... Son of Jerome Wright, Jr. and Sonya Wright ... Has a younger sister ... Majoring in human development.

Rushing	G	No.	Yds.	Avg.	TD	LG
2013	12	7	27	3.9	0	13
2014	2	6	12	2.0	0	5
Career	14	13	39	3.0	0	13
Receiving	G	No.	Yds.	Avg.	TD	LG
Receiving 2013	G 12	No. 3	Yds. 23	Avg. 7.7	TD 0	LG 16
	-			-		
2013	12	3	23	7.7	0	16



2014-15: Was redshirted ... Posted a 320-pound bench press and a 465-pound squat in spring max testing.

High School: Played at Douglas Freeman High for Coach Mike Henderson ... A second-team all-state selection ... Also made first-team All-Metro and first-team all-region ... The 5A South/Conference 11 Player of the Year ... Also played baseball for four seasons.

Personal: Cameron Trent Young Jr. ... Born 1/19/96 in Salem, VA ... Son of Cam and LeAnn Young ... Has one sibling, Merritt ... Father played football at Virginia Tech ... Majoring in business.

HELMETS OF THE BEAMER ERA

There have been many incarnations of Hokie helmets – utilizing different facemasks, chin straps and stripes – but these are the basic looks of Virginia Tech football helmets since 1992.



2015 RECRUITING CLASS

JAHQUE ALLEYNE

SAFETY • 6-1 • 180 • FR. VIRGINIA BEACH, VA. • OCEAN LAKES H.S.

High School: A second-team all-state selection at the Class 6A level for Coach Chris Scott at Ocean Lakes High by VirginiaPreps ... A first-team selection as a utility player to the All-Coastal Conference, and a second-team selection as a wide receiver ... Tallied 62 tackles and seven interceptions as a junior ... Ranked as the No. 19 player in the state of Virginia by The Roanoke Times ... Listed as the No. 23 safety in the nation and the No. 14 prospect in Virginia by Rivals ... Ranked as the No. 67 safety in the country and the No. 32 player in his state by 247Sports ... Rated as the No. 106 safety in the country, the No. 6 safety in the country, the No. 42 safety in the country, the No. 70 player in his region and the No. 22 player in the state by ESPN Recruiting Nation.

Personal: Jahque K. Alleyne ... Born 6/12/97 in Brooklyn, NY ... Carlo Davis and Ebony Theodis ... Has a four younger sisters and a younger brother ... Major is undecided.

MIKE ARNOLD

OFFENSIVE LINE • 6-5 • 280 • FR. WINTER HAVEN, FLA. • WINTER HAVEN H.S.

High School: A first-team Florida All-State Class 6A selection his senior season for Coach Charlie Tate at Winter Haven High by The Associated Press ... A first-team all-county selection as an offensive lineman his senior year by the Polk County Ledger ... Ranked as the No. 106 offensive tackle in the country and the No. 131 player in his state by 247Sports ... Listed as the No. 131 offensive tackles in the country and the No. 36 tackle in the South by Scout ... Ranked as the No. 74 offensive tackle in the country by ESPN Recruiting Nation ... Played two seasons at Landmark Christian for Coach Mark Burden.

Personal: Michael R. Arnold ... Born 10/26/95 in Lakeland, FL ... Son of Michael Arnold and Shelby Baxter ... Has three older brothers and a younger brother ... One of his brothers played at Kentucky Christian ... Grandfather played basketball for the Boston Celtics ... Contemplated major is business or management, with hopes of owning his own business.

CHRIS CUNNINGHAM

TIGHT END • 6-3 • 225 • FR. JACKSONVILLE, FLA. • ATLANTIC COAST H.S.

High School: A member of the All-Southeast Region Team for Coach Kevin Sullivan at Atlantic Coast High by SuperPrep ... A Super 24 selection by the Jacksonville Times-Union ... A first-team choice to the Times-Union's 2014 All-First Coast football team ... Led his team with 241 receiving yards and four touchdowns as a senior ... Played in the Florida Athletic Coaches Association North-South All-Star Classic in Orlando, Florida ... A first-team All-Gateway Conference selection as both a senior and a junior ... An honorable mention selection to the Times-Union's 2013 All-First Coast football team ... Ranked as the No. 11 tight-end-H in the country and the No. 104 player in his state by ESPN Recruiting Nation ... Ranked as the No. 53 tight end in the country by 247Sports ... Listed as the No. 45 tight end in the country by Scout ... Rated the No. 21 prospect in Jacksonville area by The Times-Union.

Personal: Christopher M. Cunningham, Jr. ... Born 5/28/97 in Jacksonville, FL ... Son of Chris Cunningham, Sr., and Marsha Cunningham ... Has a younger brother and an older sister and has an older stepsister and stepbrother ... Contemplated major is business or architecture.

TREMAINE EDMUNDS

LINEBACKER • 6-4 • 220 • FR. DANVILLE, VA. • DAN RIVER H.S.

High School: Played for Coach Ferrell Edmunds at Dan River High ... A member of the Rivals Top 250 ... A member of the All-Atlantic Region Team by SuperPrep ... Missed part of his senior season with an injury ... Still was named first-team all-state for the Class 2A level by both the VHSL and VirginiaPreps ... A 2014 American Family Insurance All-USA Virginia Football Team selection ... Named first-team All-Conference 37 as a senior as both a linebacker and tight end, earning Defensive Back of the Year honors ... Recorded 120 tackles his junior season with 17 tackles for a loss and four sacks ... Also had two interceptions, two blocked kicks, a forced fumble and a recovered fumble as he earned Conference 37 Defensive Back of the Year honors ... Ranked as the No. 16 player in the state of Virginia by The Roanoke Times ... Listed as the No. 236 overall player nationally, the No. 15 outside linebacker in the country and the No. 12 player in the state of Virginia by Rivals ... Rated as the No. 24 outside linebacker in the country and the No. 15 player in his state by 247Sports ... Listed as the No. 53 outside linebacker in the country and the No. 4 OLB in the East by Scout ... Ranked as the No. 41 outside linebacker in the country, the No. 82 player in his region and the No. 28 player in the state by ESPN Recruiting Nation ... Also a standout basketball player who earned all-state honors ... A 4x100 state champion in track.

Personal: Fe'Zahn Tremaine Edmunds ... Born in 5/2/98 in Danville, VA ... Son of Ferrell, Jr. and Felecia Edmunds ... Father played seven years in the NFL (Miami and Seattle) and was a two-time Pro Bowler ... His older brothers, Trey and Terrell, play football for the Hokies ... Contemplated major is communication.

COLEMAN FOX

ATHLETE • 5-11 • 190 • FR. SALEM, VA. • SALEM H.S.

High School: Played for Coach Stephen Magenbauer at Salem High ... A first-team all-state selection for the Class 4A level at running back by the VHSL and a second-team all-state selection by VirginiaPreps ... The Timesland Player of the Year as a senior, as chosen by The Roanoke Times ... Led his team to the VHSL championship game ... Finished the season with 1,500 yards rushing on 167 carries despite not playing offense in the final 2.5 games because of an ankle sprain ... Also had 24 catches for 393 yards and six scores ... Threw a touchdown pass in the first half of a win against Patrick Henry ... A second-team All-Timesland selection at running back as a junior ... Ran for 1,134 yards in the regular season as a junior, then added 685 more in four playoff games ... Ranked as the No. 53 running back in the country, the No. 68 player in his region and the No. 21 player in the state by ESPN Recruiting Nation ... Listed

as the No. 129 running back in the country and the No. 49 player in his state by 247Sports ... Rated as the No. 43 player in the state of Virginia by Rivals ... Ranked as the No. 36 player in the state of Virginia by The Roanoke Times ... Listed as the No. 127 running back in the country and the No. 12 running back in the East by Scout ... Also played lacrosse for a year.

Personal: Coleman J. Fox ... Born 1/12/97 in Salem, VA ... Son of Rich and Jennifer Fox ... Father played fullback for Virginia Tech from 1986-89, part of Frank Beamer's first teams in Blacksburg ... Has a younger brother ... Contemplated major is finance.

DARIUS FULLWOOD

DEFENSIVE END • 6-4 • 240 • FR. COLLEGE PARK, MD. • OUR LADY OF GOOD COUNSEL

High School: Played for Coach Kevin McFadden at Our Lady of Good Counsel ... A member of the All-Atlantic Region Team by SuperPrep ... Participated in the Semper Fidelis All-Star Game ... A 2014 American Family Insurance All-USA Maryland Football Team selection ... A second-team All-





Met selection at defensive line by The Washington Post ... As a junior, had 11 tackles, including 3.5 for loss and three sacks, before breaking his foot after four games ... Listed as the 22 strongside defensive end in the nation and the No. 8 prospect in Maryland by Rivals ... Ranked as the No. 30 weakside defensive end in the country and the No. 14 player in his state by 247Sports ... Listed as the No. 55 defensive in the country and the No. 12 defensive end in the East by Scout ... Ranked as the No. 43 defensive end in the country, the No. 55 player in his region and the No. 11 player in the state by ESPN Recruiting Nation.

Personal: Darius A. Fullwood ... Born 2/12/97 in Cheverly, MD ... Son of Daron Fullwood and Angela Jones ... Father played football for the U.S. Naval Academy ... One uncle played football for Army and another played football for Hampton University ... Contemplated major is business.

HOUSHUN GAINES

DEFENSIVE END • 6-4 • 220 • FR. **ROCKY MOUNT. N.C. • NASH CENTRAL H.S.**

High School: A member of the All-Atlantic Region Team by SuperPrep ... Had 78 tackles, including 15 for loss and 10 sacks, during his senior season at Nash Central ... Won the Tom Suiter Extra Effort Award ... Represented North Carolina in the Shrine Bowl of the Carolinas, an all-star game that features top seniors from North Carolina against their counterparts in South Carolina ... Tallied 85 tackles, including 21 for a loss and 11.5 sacks as a junior ... Listed as the 31 weakside defensive end in the nation and the No. 25 prospect in North Carolina by Rivals ... Rated as the No. 76 strongside defensive end in the country and the No. 47 player in his state by 247Sports ... Listed as the No. 85 defensive end in the country by Scout ... Ranked as the No. 66 defensive end in the country and the No. 24 player in the state by ESPN Recruiting Nation.

Personal: Houshun Z. Gaines ... Born on 5/2/97 in Rocky Mount, NC ... Son of Jeff Gaines and Tardra Hilliard ... Has two older brothers and two older sisters ... Contemplated majors are business or management, with plans of opening his own restaurant.

TREVON HILL

DEFENSIVE END • 6-4 • 220 • FR. VIRGINIA BEACH, VA. • SALEM H.S.

High School: Played for Coach Robert Jackson at Salem High in Virginia Beach ... A member of the 247Sports Top 247 ... As a junior, helped lead Salem High to the Group 5A South Region championship game ... Earned all-state and All-Tidewater honors as a junior after recording 23 sacks ... Listed as the No. 21 weakside defensive end in the nation and the No. 17 prospect in the state by Rivals ... Ranked as the No. 231 prospect in the country, the No. 4 weakside defensive end in the country and the No. 12 player in his state by 247Sports ... Listed as the No. 46 defensive end in the country and the No. 8 defensive in the East by Scout ... Ranked as the No. 30 defensive end in the country, the No. 39 player in his region and the No. 13 player in the state by ESPN Recruiting Nation ... Ranked as the No. 14 player in the state of Virginia by The Roanoke Times ... South Hampton Roads' No. 3 prospect in the Class of 2015 by The Virginian Pilot despite not playing a good portion of his senior season ... Suffered a torn ACL in the offseason.

hokiesports.com

ZACHARIAH HOYT

OFFENSIVE LINE • 6-3 • 291 • FR. SALEM, VA. • SALEM H.S.

High School: Played for Coach Stephen Magenbauer at Salem High ... A first-team all-state selection to the Class 4A team as a senior by both the VHSL and Virginia Preps ... A first-team All-Timesland choice as an offensive lineman by The Roanoke Times ... The WDBJ-7 Lineman of the Year ... Ranked the No. 22 center prospect nationally by 247Sports ... Ranked the No. 49 prospect overall in Virginia by 247Sports ... Rated as the No. 48 player in the state of Virginia by The Roanoke Times

Personal: Zachariah Jeffrey Knight Hoyt ... Born 12/10/96 in Peterborough, NH ... Son of Jeff and Lisa Hoyt ... Has four sisters and two brothers ... Major is undecided.

DUWAYNE JOHNSON

CORNERBACK • 6-1 • 160 • FR. WASHINGTON, D.C. • H.D. WOODSON H.S.

High School: A member of the All-Atlantic Region Team by SuperPrep ... A second-team All-Met selection at defensive back by The Washington Post ... A 2014 American Family Insurance All-USA Washington D.C. Football Team selection ... Named the publication's defensive player of the year ... Listed as the No. 55 cornerback in the nation and the No. 8 prospect in D.C. by Rivals ... Ranked as the No. 65 cornerback in the country and the No. 8 player in D.C. by 247Sports ... Listed as the No. 41 cornerback in the country by Scout ... Ranked as the No. 44 cornerback in the country, the No. 74 player in his region and the No. 6 player in D.C. by ESPN Recruiting Nation.

Personal: DuWayne Johnson ... Born 6/28/96 in Washington, DC ... Son of Tarshea Smith and Wayne Johnson ... Has a younger brother, an older brother and an older sister ... His older brother, Jerrard Hunter, plays receiver at Florida Atlantic ... Major is undecided.

DWAYNE LAWSON

QUARTERBACK • 6-6 • 207 • FR. TAMPA, FLA. • HILLSBOROUGH H.S.

High School: Played for Coach Earl Garcia at Hillsborough High ... A member of the ESPN 300 and the Rivals Top 250 ... A PrepStar All-American ... Participated in the Semper Fidelis All-American Bowl ... A Florida All-State Class 6A first-team selection as a senior ... A first-team all-county selection ... Threw for 2,444 yards and 21 touchdowns and added another 867 rushing yards and 17 scores during his senior season ... Led the Terriers to the Class 6A region quarterfinals ... A first-team selection to the Tampa Tribune's 2014 All-Hillsborough County Team ... A first-team selection to the 2014 Western Conference football team for the American Division ... Threw for 2,120 yards

2015 RECRUITING CLASS

and ran for another 1,068 and accounted for 31 touchdowns as a junior. ... Listed as the No. 175 overall player in the country, the No. 7 dual-threat quarterback in the nation and the No. 56 prospect in Florida by Rivals ... Rated as the No. 12 pro-style quarterback in the country and the No. 40 player in his state by 247Sports ... Listed as the No. 29 quarterback in the country by Scout ... Ranked as the No. 199 overall prospect in the country, the No. 5 dual-threat quarterback in the country and the No. 39 player in the state by ESPN Recruiting Nation ... Rated as the No. 224 overall player in the country by PrepStar ... State champion in the triple jump as both a junior and senior.

Personal: Dwayne R. Lawson ... Born 7/11/95 in Tampa, FL ... Son of Howard Lawson and Tiffany Bogg ... Has four sisters and two brothers ... Contemplated major is agribusiness.

HARRY LEWIS

DEFENSIVE LINE • 6-2 • 260 • FR. HAMPTON, VA. • PHOEBUS H.S.

High School: A member of the All-Atlantic Region Team by SuperPrep ... A first-team Daily Press All-Star as a senior ... Played in the adidas 757 All-Star football game ... Recorded 95 tackles, including 15 sacks, as a senior ... Had 60 tackles and 11 sacks as a junior ... Ranked as the No. 21 player in the state of Virginia by The Roanoke Times ... Listed as the No. 32 prospect in Virginia by Rivals ... Ranked as the No. 35 defensive tackle in the country and the No. 25 player in his state by 247Sports ... Listed as the No. 67 defensive tackle in the country by Scout ... Ranked as the No. 57 defensive tackle in the country and the No. 33 player in the state by ESPN Recruiting Nation.

Personal: Harry James Lewis III ... Born 12/6/95 in Hampton, VA ... Son of Harry Lewis, Jr., and Laticia Lewis ... Has a younger sister ... Contemplated majors are marketing and communications, with thoughts of possibly pursuing a career in broadcasting.

DESHAWN MCCLEASE

RUNNING BACK • 5-10 • 185 • FR. CHESAPEAKE, VA. • OSCAR SMITH H.S.

High School: A member of the All-Atlantic Region Team by SuperPrep ... A first-team all-state selection at the Class 6A level by the VHSL and VirginiaPreps ... A first-team All-Tidewater selection by The Virginian Pilot after rushing for a school-record 2,015 yards and scoring 29 touchdowns as a senior ... Ran for 718 yards in four playoff games ... Rushed for 1,558 yards and 28 touchdowns as a junior ... Finished his three-year varsity career with 5,025 rushing yards and 82 total touchdowns ... Ranked as the No. 16 player in the state of Virginia by The Roanoke Times ... Ranked as the No. 51 running back in the country and the No. 23 player in his state by 247Sports ... Listed as the No. 32 running back in the country and the No. 15 prospect in Virginia by Rivals ... Rated as the No. 89 running back in the country by Scout ... Ranked as the No. 45 running back in the country, the No. 52 player in his region and the No. 18 player in the state by ESPN Recruiting Nation ... Also ran track.

Personal: Deshawn D. McClease ... Born 7/16/96 in Norfolk, VA ... Son of Shawn Brown and Tiffany Brown ... Has two younger brothers and two younger sisters ... Contemplated major is business, with maybe a minor in communications.

D'ANDRE PLANTIN

OFFENSIVE LINE • 6-5 • 277 • FR. NORCROSS, GA. • NORCROSS H.S.

High School: Played for Coach Keith Maloof at Norcross High ... A first-team all-region team for 7-AAAAAA by the coaches as a senior ... A 2014 Gwinnett Daily Post All-County Football Team second-team selection ... Ranked as the No. 123 offensive tackle in the country and the No. 111 player in his state by 247Sports ... Listed as the No. 59 defensive tackle in the country by Scout ... Ranked as the No. 134 offensive tackle in the country by ESPN Recruiting Nation ... Also played basketball.

Personal: D'Andre D. Plantin ... Born 2/25/97 in Clemson, SC ... Son of Tony Plantin and Kiisha Gladden ... Father was a defensive tackle at Clemson

(Class of 1996) ... One grandfather played football at Clemson and another played at Nebraska ... Has two younger sisters ... Contemplated major is accounting.

TIM SETTLE

DEFENSIVE LINE • 6-3 • 300 • FR. MANASSAS, VA. • STONEWALL JACKSON H.S.

High School: Played for Coach Daryl Robinson at Stonewall Jackson High ... Named to the PrepStar Dream Team ... A member of the ESPN 300, the Rivals Top 250, the Scout Top 300 and the 247Sports Top 247... Selected to play in the Under Armour All-America Game ... Participated in Nike's The Opening ... A 2014 American Family Insurance All-USA Virginia Football Team selection ... A first-team All-Met selection at defensive line by The Washington Post his final two seasons ... A Class 6A North Region second-team defense selection ... Had 72 tackles, including 25 for loss and three sacks, two fumble recoveries and 10 pass deflections from his nose tackle position as a senior ... Ranked as the No. 19 overall player in the country, the No. 4 defensive tackle in the country, the No. 2 player in his region and the No. 2 player in the state by ESPN Recruiting Nation ... Rated as the No. 39 overall player in the country by PrepStar ... Listed as the No. 174 player nationally, the No. 17 defensive tackle in the country and the No. 10 prospect in Virginia by Rivals ... Rated the No. 6 prospect in Virginia by The Roanoke Times ... Ranked as the No. 162 overall player in the country, the No. 14 defensive tackle in the country and the No. 6 player in his state by 247Sports ... Listed as the No. 138 player nationally and the 15 defensive tackle in the country by Scout.

Personal: Timothy L. Settle, Jr. ... Born 7/11/97 in Philadelphia, PA ... Son of Tim, Sr., and Paula Settle ... Has an older brother, two younger brother and a younger sister ... Contemplated major is business or management.

ERIC WHITEHEAD, JR.

DEFENSIVE LINE • 6-1 • 300 • FR. INDIANAPOLIS, IND. • ARSENAL TECH

High School: Played for Coach Anthony Henderson at Arsenal Tech ... A member of the All-Midwest Region Team by SuperPrep ... An honorable mention all-state selection for the 6A level by The Associated Press as a senior ... Had 52 tackles as a junior, including 18 tackles for a loss and eight sacks ... Ranked as the No. 48 defensive tackle in the country and the No. 14 player in Indiana by 247Sports ... Listed as the No. 53 defensive tackle in the country and the No. 14 player in Indiana by Rivals ... Ranked as the No. 64 defensive tackle in the country and the No. 11 player in the state by ESPN Recruiting Nation ... Rated as the No. 91 defensive tackle in the country by Scout.

Personal: Eric Joseph Whitehead, Jr. ... Born 8/24/96 in Indianapolis, IN ... Son of Eric Whitehead, Sr., and Shuneek Green ... Has an older sister, a younger brother and two younger sisters ... Contemplated major is business.

ADONIS WILLIAMSON

SAFETY • 6-1 • 190 • FR. INDIANAPOLIS, IND. • ARSENAL TECH

High School: Played for Coach Anthony Henderson at Arsenal Tech ... A first-team all-state selection for the 6A level by The Associated Press his senior season ... A 2014 American Family Insurance All-USA Indiana Football Team selection ... Had 53 tackles and six interceptions his senior year, two of which he returned for touchdowns ... Also returned four kicks and three punts for touchdowns ... Also returned four kicks and three punts for touchdowns ... Call at the No. 64 cornerback in the country and the No. 10 player in Indiana by 247Sports ... Listed as the No. 62 cornerback in the country and the No. 32 cornerback in the country, the No. 38 player in his region and the No. 4 player in the state by ESPN Recruiting Nation ... Rated as the No. 1 cornerback in Indiana by Scout.

Personal: Adonis J. Williamson ... Born 7/9/97 in Indianapolis, IN ... Son of Ramone Denny and Lula Williamson ... Natural father is Andreco Williamson, who is deceased ... Has two older brothers and two older sisters ... Major is undecided.

WALK-ONS AT VIRGINIA TECH

From walk-on to NFL draftee. Sound improbable? Not at Virginia Tech, where it's happened numerous times.

Take John Engelberger for example. The San Francisco 49ers selected Engelberger as the 35th overall pick in the 2000 NFL Draft.

Engelberger, who arrived in Blacksburg as a walk-on in 1995, was following in the footsteps of tight end John Burke, who graduated from Tech's walk-on program as a fourth-round draft pick to the New England Patriots in 1994.

Nine years ago, Will Montgomery was taken by the Carolina Panthers in the seventh round and has started 71 regular season games over the past 10 seasons at center for the Panthers, New York Jets, Washington Redskins and Denver Broncos and now suits up in Chicago.

And in April of 2010, Cody Grimm completed his fairy tale story by being selected in the seventh round by Tampa Bay. He arrived at Tech as an undersized walk-on who played special teams for three years, earning a scholarship along the way for his hard work. But he had a breakout senior season, one in which he earned All-America honors and caught the eyes of NFL scouts in the end. He started several games at safety for the Bucs in his first three seasons, returning an interception for a touchdown.

Walk-on players are an important part of Virginia Tech football. With scholarship reductions, not all high school football players earn scholarships to compete in college. But that doesn't mean there isn't an opportunity for those individuals, especially at Virginia Tech, where walk-on athletes have a history of contributing.

The walk-ons at Virginia Tech are treated in the same first-class manner as the rest of the squad. Former walk-ons have eventually earned scholarships, earned starting positions, gained allconference and All-America honors and some eventually played pro football.

"The important thing for a walk-on is to know he's going to be given a chance," Tech head coach Frank Beamer said. "The way you track that is to look at programs around the country to see how many scholarships are given to walk-ons.

"We're one of the top two or three programs in the country in that category. So for a guy who's interested in walking on, there's not a better place than right here at Virginia Tech. We give people a chance and we treat them the same as everybody else."


Engelberger was a recruited walk-on, meaning he was invited to try out for the team. He arrived in Blacksburg in 1995 as a 6-foot-4, 210-pound tight end and got into the weight room, transforming his body into that of a bigtime college football player. After his redshirt year, he earned a scholarship for his tireless work ethic. Thanks to endless hours of work on the practice field and in the weight room, Engelberger finished his career as one of the best defensive ends in Tech history. His dedication to the game paid off as he played nine years in the NFL as a starting defensive end for the San Francisco 49ers and Denver Broncos.

Burke walked on in 1989 and eventually earned a starting position for the Hokies. He was a four-year letterman at Virginia Tech (1990-93) where he caught 21 passes for 303 yards and two touchdowns. Burke was drafted by the New England Patriots in 1994 and was a member of the Patriots' 1997 Super Bowl XXXI team. He also saw action with the New York Jets, the San Diego Chargers and the Oakland Raiders.

Burke, Engelberger, Grimm and Montgomery aren't the only Hokies to excel in the walk-on program. Tech had five walk-on players start or see playing time in the 1996 Orange Bowl against Nebraska. All five of those former walk-ons earned scholarships and paid big dividends for Tech in the 1996 season.

None of these players would have lived their dream and reached their potential if Virginia Tech hadn't extended the opportunity they were seeking. Their eventual success has become a cherished part of the Hokie football tradition and heritage.

"Our walk-on program is so successful for two reasons," said Dr. John Ballein, the associate athletics director for football operations, who directs the program. "First, our coaches work at it. When they're out on the road,



they're looking for players who can fit into our program. Secondly, we have a head coach in Coach Beamer who is loyal to each player in this program."

Tech's walk-on program has provided countless young men a chance to play collegiate football and prove that the evaluation and recruiting process is far from flawless. It allows a young man to mature physically, improve his football skills and contribute to the success of Virginia Tech football.

"No one really knows the difference between a walk-on and a scholarship player because each person is treated exactly the same," Ballein said. "Players know they have an opportunity to earn a scholarship and that they'll be in the best weight program in the country. Combine all those factors and you have the reason why Tech's walk-on program has been successful."

There are two types of walk-ons at Virginia Tech: the invited walk-on and the true walk-on. The invited walk-ons are players recruited by coaches to come into the Tech program. The true walk-ons are students already enrolled at Tech who try to earn a spot in the program. Tech has two workouts (one in the spring and one in the fall) for these players. From there, some are invited back to try and earn a spot on the team.


Hokie walk-ons not only get the chance to play in one of the best programs in the nation, they get a chance to play for one of the best coaches in college football as well.

"I think our walk-on program is successful because we work at it," Beamer said. "We work at recruiting guys who will have a chance to be a player in our program. We evaluate them very carefully. We only have so many spots for walk-ons now and so it is very important that we get kids who have a chance to earn a scholarship.

"I've always liked walk-ons because a lot of them have something to prove and they work harder and they go right by some scholarship guys as far as playing time."

The success of the Tech walk-on program continues to grow right along with the success of the football program. This year the Hokies will welcome another class of walk-ons who are anxious to prove they could be the next great walk-on story at Virginia Tech.







STUDENT SERVICES





STUDENT-ATHLETE ACADEMIC SUPPORT SERVICES PROVIDING TOOLS FOR ACADEMIC SUCCESS



Matt Mayotte Director



Kendrick Gholston Associate Director



Sarah Armstrong Associate Director (football)



Lory Byrd Assistant Director (football)



Assistant Director



Mike Swanhart Assistant Director



Nick Vaccaro Assistant Director



Robyn Jones Learning Specialist



Ryndee Ruch Tutor Coordinator



Jacob Roulston Intern



Terrie Repass Administrative Assistant

Student-Athlete Academic Support Services (SAASS) is committed to providing a comprehensive academic and personal development program with counseling and advising for student-athletes, offering academic counseling to ensure students receive a complete system of support consistent with university and NCAA policies.

Student-athletes have access to the department's spacious facilities, located in the West Side of Lane Stadium. Opened during the 2006-07 academic year, the SAASS suite, located in the Quillen Family Academic Center, features 17 private tutor rooms, a state-of-the-art classroom, a 36-station computer lab with printer access, a conference room, three quiet areas for reading and studying and a reference library. To accommodate the busy schedules of all of Tech's student-athletes, the SAASS office is open and available for students to access from 8 a.m., until 10 p.m., during the weekdays and from 6 p.m., to 10 p.m., on the weekends. The SAASS office offers a tutor program available to Tech's student-athletes in both individual and group settings. Tutor services are availble six days a week and the staff assures options for nearly every subject a student-athlete

could request assistance in. The collection of SAASS programs housed in Lane Stadium guarantees that all student-athletes achieve success during their time at Virginia Tech.

Tech's football student-athletes have always seen great success in the classroom much in part to the help of the SAASS office. Since 2001, over 94 percent of Hokie seniors have earned their degree, and the the football team has earned its highest scores ever in the Academic Progress Rate (APR) in each of the past reports. Tech has also graduated at least 70 percent of its football class in 12 of the past 14 years, with former Hokie standouts Danny Coale and Chris Drager earning Academic All-America honors following the 2011 season.

Among FBS schools, Tech is annually among the best in the number of graduated players on the current roster. Current Tech seniors Dadi Nicolas, Luther Maddy, Ronny Vandyke, J.C. Coleman, Darius Redman and Michael Brewer help highlight these impressive numbers as they enter their final season at Virginia Tech having already earned college degrees.

ACADEMIC SERVICES –

ATHLETIC TRANSITIONS

Freshman student-athletes – An optional course designed to ease the transition from high school to college.

ORIENTATION

Freshman and transfer student-athletes – SAASS schedules team and individual sessions to acclimate new students to Virginia Tech.

TUTORING

All student-athletes – Individual and group tutoring appointments are available on-site.

ACADEMIC PROGRESS

All student-athletes – Professors send academic progress reports to his/ her athletic advisors twice a semester.

SAASS COMPUTER LAB

All student-athletes – The lab features computer and printer access conveniently located in Lane Stadium.

ACADEMIC RECOGNITION

Qualified student-athletes – SAASS recognizes each student-athlete with a GPA of 3.0 and above at the end of each semester on the Athletic Director's Honor Roll.

STUDY HALL

Freshman student-athletes and upperclassmen with a GPA below the team requirement – Study Hall is mandatory for all freshmen, transfers and currently enrolled students with an overall GPA below 2.30.

ADVISING/COUNSELING

All student-athletes – SAASS works closely with each student's academic advisor within the college of their major.

ACADEMIC AND ATHLETIC ELIGIBILITY

All student-athletes – The department monitors each student-athlete's academic record to ensure that they are making progress toward their degree.

For more information, visit the website: saass.vt.edu

86

OFFICE OF STUDENT-ATHLETE DEVELOPMENT FOCUSING ON PERSONAL DEVELOPMENT

At Virginia Tech, student-athletes don't just play sports. With help from the Office of Student-Athlete Development, Hokie student-athletes work outside the athletic venue to develop into responsible adults who are assets to their communities.

Led by the Virginia Tech Student-Athlete Advisory Committee, Hokie student-athletes volunteered countless hours in the local community last year. In addition, almost 400 Virginia Tech student-athletes and support group members earned a 3.00 gradepoint average during one or both semesters, while achieving great success within athletics as well.

Inspired by the NCAA Student-Athlete Affairs commitment areas, the Office of Student-Athlete Development creates programs designed to enhance student-athletes in five areas: athletic excellence, academic excellence, personal and leadership development, community outreach and career development. In 2006, the program was recognized as a Division I-A "Program of Excellence" for establishing student welfare as the cornerstone of its operating principles.

STUDENT-ATHLETE **ADVISORY COMMITTEE**

The Student-Athlete Advisory Committee (SAAC) is a committee made up of student-athletes assembled to provide insight on the studentathlete experience. It also offers input on the rules, regulations and policies that affect studentathletes' lives on NCAA member institution campuses. Two members of each sports team serve on SAAC each academic year.

PERSONAL DEVELOPMENT

The Office of Student-Athlete Development aims to help student-athletes lead balanced lifestyles, encouraging emotional well-being, personal growth and decision-making skills. Each team is required to attend two personal development programs during the year to educate studentathletes.

CAREER DEVELOPMENT

Virginia Tech student-athletes go through their collegiate athletic experiences with the understanding that they will need to secure a job upon graduation. The Office of Student-Athlete Development works to enhance student-athlete career development by collaborating with the Virginia Tech Career Services Office. Student-athletes also receive assistance in learning about majors and minors, preparing for career fairs, and obtaining postgraduate scholarships and internships.

ACADEMIC EXCELLENCE

The Office of Student-Athlete Development is also responsible for nominating studentathletes for academic honors and awards. Athletes are nominated for on-campus, Atlantic Coast Conference and national awards. Studentathletes with a 3.0 GPA are rewarded and honored on the Athletic Director's Honor Roll. In 2014, 373 student-athletes and 125 members of support groups were named to this prestigious list, which was a large increase from the 395 who were honored during 2012.

COMMUNITY OUTREACH

Virginia Tech student-athletes are now involved more than ever in the local community. In conjunction with the mission of the Office of Student-Athlete Development and the Ut Prosim motto, student-athletes are encouraged to volunteer throughout their college experience.

In September of 2014, Augie Conte, Jonathan McLaughlin and Ken Ekanem attended the New River Valley United Way Kick Off Event. This event is held annually to let the community know that the organization is officially beginning their efforts to collect funds and serve their neighbors in need.

Over 20 football players have participated in one or more of the Herma's Readers reading days at local elementary schools. This program allows student-athletes to travel to elementary schools in Montgomery County to read to the students, encourage the importance of reading and a good education, and share with the students how they balance athletics and academics.

Ronny Vandyke has dedicated over 25 hours mentoring a small group of fifth graders at Kipps Elementary School. He goes on a bi-weekly basis to spend time talking to the students about the importance of decision making, focus, and serves as a support system for the young men.

In June, several members of the team attended the Adventure Club Summer Camp at Christiansburg Primary School for Sports Week. They worked with the elementary school campers on the basic moves and techniques of football, as well as the importance of teamwork.

Several student-athletes visited students at the New River Valley Juvenile Detention Home this past summer. As has been tradition in recent years, the team assisted the more than 9.000 students and their families move into the campus residence halls during move-in week in August through Hokie Helpers move-in campaign. Members of the team also visited veterans and bowled with them at the Armed Forces Retirement Home prior to competing in the 2014 Military Bowl.



Danny White Assistant Athletics Director for Student-Athlete Development



Natalie Forbes Coordinator, Student-Athlete Development



REYNA GILBERT-LOWRY ASSOCIATE ATHLETICS DIRECTOR FOR STUDENT-ATHLETE DEVELOPMENT

SERVICES

Responsibilities: Recently promoted to associate athletics director, Gilbert-Lowry develops programs geared to enhance student-athletes' personal development, career awareness and community service endeavors. This includes coordinating each team's philanthropic projects, working with the Student-Athlete Advisory Committee and nominating student-athletes for academic awards. Her staff plans the annual Athletics Director Honors Breakfast and the All Sports Banquet.

Joined VT Staff: 2008: eighth year. Prior to Virginia Tech: Before joining the Hokies, Gilbert-Lowry served as the compliance coordinator and CHAMPS/Life Skills coordinator at Nova Southeastern University in Ft. Lauderdale, Fla. In 2005, she was also the coordinator of athletic academic services. Prior to NSU, Gilbert-Lowry served as an academic advisor at the University of Central Florida.

Education: Northern Illinois University, 2001 (psychology), where she lettered four years on the women's gymnastics team and was named MVP her senior year; Ball State University, 2004, earning a master's in sport and exercise psychology, and a minor in counseling.

Personal: A native of Orlando, Fla., Gilbert-Lowry lives in Christiansburg with her husband, Spencer, and their daughter, Brooklyn.

ATHLETIC PERFORMANCE

ONE OF THE NATION'S TOP PROGRAMS HELPS STUDENT-ATHLETES GET BIGGER, FASTER AND STRONGER

Before the lights ever come on, before the players run out of the tunnel for the first game and before the first touchdown is ever scored, college football players work on getting themselves physically and mentally prepared for the rigors of a five-month season. Crucial to this process is the athletic performance program, which includes strength and conditioning, sports nutrition and sport psychology.

Thanks to the direction of Associate Athletics Director for Athletic Performance Mike Gentry, the Virginia Tech athletic performance program is among the best in the nation, helping to make the football program one of the best as well.

One of the main support centers of Tech football is the strength and conditioning program. The results of hard work by the staff and the studentathletes have paid huge dividends as the Hokies have pushed their streak to 22 consecutive bowl game appearances.

The Tech football strength program centers around four major lifts. The bench press and squat are lifts for building all-around strength; the push jerk and power clean help players develop explosive power. Gentry's program also includes conditioning and speed development, which the players do in the speed and agility room, Rector Field House, Tech's new indoor practice facility and on the Hokies' track facilities.

Each player has personal goals which he works to achieve. The team is broken down into four groups based on positions relevant to the players' body size. The players work to progress from Maroon, Orange, Hokie, Iron Hokie and Super Iron Hokie status to the Excalibur Award.

The Excalibur Award was created in 2000 in order to recognize the elite performers in a comprehensive battery of physical performance tests. These tests include: the previously mentioned weightlifting exercises, as well as 10- and 40-yard sprints, vertical jump, stand and reach flexibility test and the five-ten-five yard shuffle. All players are evaluated in this system during each evaluation period and ranked from superior to poor in each event. Players achieving a mean score of superior across all events earn the Excalibur Award.

Assisting Gentry in the weight rooms this year are seven full-time assistant strength and conditioning coaches. Former football players Jarrett Ferguson and Ryan Shuman serve as the senior director and director, respectively, of strength and conditioning for football.

DR. MIKE GENTRY Associate athletics director for athletic performance

Responsibilities: As associate athletics director for athletic performance, Gentry's duties include overseeing the strength and conditioning training of athletes in all 22 varsity sports at Virginia Tech, and he is directly involved in training the football team. Gentry also supervises the sports nutrition and sport psychology programs.

Joined VT Staff: 1987: 29th season.

Record at Virginia Tech: Gentry was inducted into the USA Strength and Conditioning Coaches Hall of Fame in 2010. He was named the secondannual Samson Strength & Conditioning Coach of the Year in the March 2005 issue of American Football Monthly.

In May 2003, Gentry was honored by the Collegiate Strength and Conditioning Coaches when he was named a Master Strength and Conditioning Coach. Gentry was one of only 36 coaches in the country to have received the CSCC's highest award when he was honored. In 1995 and 1996, Gentry was recognized by the National Strength and Conditioning Association as a finalist for the National Strength and Conditioning Professional of the Year.

Prior to Virginia Tech: Gentry worked as an assistant strength coach at UNC and as the head strength and conditioning coach at East Carolina University prior to coming to Virginia Tech in February 1987.

Education: Western Carolina, 1979 (physical education); UNC Chapel Hill, 1981 (master's degree); Virginia Tech, 1999 (doctorate; curriculum and instruction with emphasis in motor behavior).

Family: Gentry has a son, Roy Christopher (Bo), a former member of the Hokie football team from 2008-2011. Gentry is married to the former Wendy Ann Williams.



The football Mike Gentry and Ryan Shuman.

THE FOOTBALL PROGRAM BOASTS TOP-OF-THE-LINE FACILITIES AND TRAINING PROGRAMS

- The team trains in the 17,000-square foot training center on the first level of the Merryman Athletic Center. The weight room facility features free-weight equipment, a full line of Hammer Strength equipment, 12 platforms and a 6,000-square foot state-of-the-art speed and agility room.
- Tech also uses a 10-by-40-yard sand pit located outdoors and adjacent to the weight room for resistive running drills to improve speed. The Hokies also have the practice fields for use in running drills.
- Players can also train in a new, state-of-the-art weight room located on the second floor of Cassell Coliseum. The new weight room, opened in 2012, is a two-level, 7,800-square foot facility that cost \$1 million to build. It features 10 weight stations, a new sound system, televisions, a plyometrics and agility platform, new offices and the latest in weight room flooring. With the two facilities, the Hokies have more than 24,800-square feet of strength and conditioning training space.

SERVICES

strength staff for 2015: Jarrett Ferguson,

VIRGINIA TECH FOOTBALL STRENGTH & CONDITIONING RECORDS

POSITION	BENCH PRESS	FRONT SQUAT	BACK SQUAT	POWER CLEAN	PUSH JERK	VERTICAL JUMP	40 YD TIME
Tight Ends	D. Carter 420 '99	G. Boone 495 '08	G. Boone 620 '09	J. Kinzer 360 '05	J. Kinzer 366 '05	B. Hodges 38.5" '14	B. Hodges 4.46 '14
Offensive Tackles	N. Acree 505 '12	V. Painter 500 '12	B. Frye 705 '06	J. Martin 360 '03	B. DeChristopher 395 '09	W. Flowers 36" '96	V. Painter 4.74 '11
Offensive Guards	J. Redding 500 '99	T. Barfield 515 '12	W. Boatwright 755 '91	N. Marshman 391 '08	W. Montgomery 410 '05	D. Wang 35" '11	A. Lambo 4.75 '99
Centers	J. Grove 500 '03	D. Wang 450 '10	T. Washington 680 '97	J. Grove 376 '00	A. Miller 390 '12	J. Grove 35" '99	K. Short 4.81 '98
Quarterbacks	S. Glennon 375 '07	T. Taylor 410 '10	B. Randall 575 '02	T. Gresh 330 '13	B. Randall 331 '03	M. Vick 41" '00	M. Vick 4.25 '00
Fullbacks	W. Briggs 450 '01	K. Younger 500 '10	D. Easlick 640 '03	J. Allen 395 '05	W. Briggs 401 '01	J. Spence 40" '02	E. Jones 4.37 '86
Tailbacks	D. Evans 405 '10	J.C. Coleman 455 '14	C. Humes 590 '05	D. Wilson 351 '11	J. Oglesby 366 '11	K. Jones 41.5" '03	L. Suggs 4.27 '00
Wide Receivers	E. Royal 390 '06	D.J. Coles 475 '11	E. Wilford 555 '03	J. Boykin 354 '10	E. Wilford 346 '03	M. Davis 44" '11	E. Royal 4.22 '06
Defensive Tackles	D. Taylor 475 '09	D. Hopkins 505 '11	P. Moronta 700 '88	K. Robertson 405 '07	D. Taylor 410 '09	C. Marshall 38" '14	C. Bradley 4.64 '98
Defensive Ends	A. Chamblee 475 '89	T. Wilson 440 '12	D. Tapp 660 '04	J. Gayle 370 '13	J. Engelberger 401 '99	D. Nicolas 41" '14	C. Moore 4.38 '99
Inside Linebackers	J. Houseright 425 '01	P. Sturdivant 450 '08	R. Cockrell 670 '90	M. Muncey 360 '07	B. Rivers 380 '10	V. Robinson 40.5" '02	D. McKinnon 4.40 '14
Whip Linebackers	D. McGreevy 420 '08	D. McGreevy 400 '08	J. Anderson 555 '05	C. Grimm 326 '09	J. Anderson 370 '05	P. Summers 42" '98	A. Tweedy 4.33 '11
Rovers	C. Bird 400 '00	D. Porch 450 '08	C. Bird 575 '00	C. Bird 341 '00	C. Bird 390 '00	P. Prioleau 43.5" '97	P. Prioleau 4.39 '98
Cornerbacks	A. Banks 400 '96	A. Exum 440 '12	R. Whitaker 555 '02	A. Exum 341 '12	L. Austin 341 '01	L. Austin 42.5" '00	D. Hall 4.15 '03
Free Safeties	K. Chancellor 380 '09	K. Chancellor 450 '08	M. Daniels 550 '04	K. Chancellor 346 '09	K. McCadam 316 '00	R. Cooper 41.5" '08	D. Russell 4.23 '90
Specialists	C. Anders 400 '99	J. Eadie 400 '10	N. Schmitt 605 '04	N. Schmitt 360 '05	N. Schmitt 370 '05	C. Taylor 36.5" '14	V. Burns 4.35 '01

Bold type indicates records set in 2014/2015 school year testings; as of 6/1/15

SUPER IRON HOKIES

Malcolm Blacken 1988 Horatio Moronta 1989 Myron Richardson 1989 Karl Borden 1989,90 David Hackbirth 1989 Sean Lucas 1989 Frank Mooney 1989,90 Scott Rice 1990 Marvin Arrington 1990
Al Chamblee
Phil Bryant1991
William Boatwright1991
Jon Jeffries 1991
Kirk Gray1991
Chris Peduzzi1991,93,94
Jim Pyne
P.J. Preston
Hank Coleman1992,93
John Burke1992,93
Joe Swarm1992
George DelRicco 1992,93,94,95
Rafael Williams 1992,94,95
Jim Druckenmiller1993,94,95,96
Waverly Jackson 1994,95,96
Keith Gray 1994
Ken Oxendine1995,96,97
Jim Baron1995
Danny Wheel 1995,96,97
Antonio Banks 1995,96
Myron Newsome 1996
Cornelius White 1996
Billy Conaty1996
Torrian Gray1996
Steve Tate
Brian Edmonds1996
Ryan Smith1996,97,98

1	UNIES	
	Corv Bird	.1996,97,98,99,00
		i1997,98,99,00
		.1997,98,99,00,01
		.1997,98,99,00,01
		.1998,99,00,01,02
	Browning Wynn	
	Shyrone Stith	
	Ricky Hall	
	Chad Beasley	
	Jake Houseright	
	Ike Charlton	
	Jake Grove	
	Mike Davis	
	Larry Austin	
	Tee Butler	
	Dave Meyer	
	Michael Vick	
	André Davis	
	Lee Suggs	

Ernest Wilford	2000,01,02,03
Josh Spence	
Cols Colas	
Vegas Robinson	
Jason Lallis	
Brandon Manning.	
Bryan Randall	
Doug Easlick	
Mikal Baagee	
Ken Keister	
Kevin Jones	
James Anderson	
Richard Johnson	
Brandon Gore	
Will Montgomery .	
Jesse Allen	2003,04,05,06
Chris Clifton	
Justin Hamilton	
Nathaniel Adibi	
Darryl Tapp	
Nic Schmitt	
Cedric Humes	
Mike Imoh	
Jason Meyers	
Travis Conway	
John Kinzer	
Chris Burnette	
John Candelas	
Jeff King	
Omar Hashish	
Nick Leeson	
Jimmy Martin	
Brandon Frye	
Duane Brown	
Corey Gordon	
Danny McGrath	2005

BENCH PRESS	BACK SQUAT	POWER CLEAN
N. Acree 505, '12	W. Boatwright 755 '91	K. Robertson 405 '07
J. Grove 500 '03	N. Marshman 710 '06	J. Allen 395 '05
J. Redding 500 '99	B. Frye 705 '06	N. Marshman 391 '08
B. Frye 485 '06	P. Moronta 700 '89	D. Taylor 390 '08
S. Render 480 '06	M. Lehr 700 '00	A. Conte 390 '15
A. Chamblee 475 '89	C. Burnette 700 '04	W. Montgomery 390 '05
M. Udinski 475 '82	J. Redding 685 '99	L. Gibson 385 '14
D. Taylor 475 '09	T. Washington 680 '97	W. Teller 385 '14
W. Jackson 475 '96	R. Cockrell 670 '88	D. Perez 380 '07
V. Painter 465 '11	D. Tapp 660 '04	D. Wang 380 '11

Greg Boone2005,06,07,08,09
Devin Perez
Demetrius Taylor . 2005,06,07,08,09
Josh Morgan
Noland Burchette
Nick Marshman 2006,07,08
Jake Patten
Scott King2006,07
Dustin Pickle
Eddie Royal 2006
Ryan Shuman2006
, Carlton Weatherford
Kenny Younger2006,07,08,09,10
Kam Chancellor
Matt Davidson 2007,08
Josh Hyman2007
Zach Luckett
Dylan McGreevy2007,08
Dorian Porch2007,08,09
Barquell Rivers2007,08,09
Purnell Sturdivant2007,08
Blake DeChristopher 2008
Jonas Houseright 2008
Josh Oglesby2007,08,09,10
Jason Worilds2008
Mark Muncey2008
Tyrod Taylor
Kenny Jefferson 2009
Joey Phillips 2009,10,11,12
Danny Coale2009
Marcus Davis
Jeff Wardach2009
Mark Carter2010
Davon Morgan2010
Kwamaine Battle2010
James Gayle 2010, 11, 12, 13

PUSH JERK

Eddie Whitley	
Rashad Carmichael	
Vinston Painter	
Tyler Barfield	
David Wang	
Wiley Brown	2011
D.J. Coles	
Antone Exum	2011.12
Cris Hill	
Logan Thomas	2011
Martin Scales	
Nick Acree	2012
Brent Benedict	2012,13,14
Laurence Gibson	2012,13,14
Dahman McKinnon	2012
Augie Conte	. 2013, 14,15
Greg Gadell	2013
Brian Rody	2013
Nick Bush	
Kyshoen Jarrett	2013,14
Donovan Riley	2013,14,15
Ronny Vandyke	2013,14,15
Kyle Fuller	2013
J.C. Coleman	
Derek Di Nardo	2013,14
Wyatt Teller	
Chcuk Clark	2014,15
Ken Ekanem	
Jonathan Galnte	
Sam Rogers	
Brandon Facyson	
Travon McMillian	
Joey Slye	2015

40 YARD DASH

HOKIE FOOTBALL ALL-TIME WEIGHT ROOM RECORDS

D. Taylor 410 '09	M. Davis 44" '11	D. Hall 4.15 '03
W. Montgomery 410 '05	P. Prioleau 43.5" '97	K. Burnell 4.21 '02
C. Burnett 405 '05	L. Austin 42.5" '00	E. Royal 4.22 '06
A. Conte 405 '15	I. Charlton 42" '98	D. Russell 4.23 '90
W. Briggs 401 '01	P. Summers 42" '97	M. Vick 4.25 '00
J. Engelberger 401 '99	K. Jones 41.5" '03	R. Carmichael 4.26 '09
D. Wang 400, '11	J. Anderson 41.5" '04	L. Austin 4.26 '00
W. Teller 400 '15	G. Wilds 41.5" '02	L. Suggs 4.27 '00
B. DeChristopher 395 '09	A. Midget 41.5" '99	T. Drakeford 4.28 '92
C. Bird 390 '00	R. Cooper 41.5" '08	B. Dillard 4.28 '08
J. Engelberger 401 '99 D. Wang 400, '11 W. Teller 400 '15 B. DeChristopher 395 '09	K. Jones 41.5" '03 J. Anderson 41.5" '04 G. Wilds 41.5" '02 A. Midget 41.5" '99	R. Carmichael 4.26 '09 L. Austin 4.26 '00 L. Suggs 4.27 '00 T. Drakeford 4.28 '92

VERTICAL JUMP

Bold type indicates records set in 2014/2015 school year testings

ATHLETIC PERFORMANCE

CONTINUOUS IMPROVEMENT IS STANDARD FOR STRENGTH AND NUTRITION FACILITIES

Keeping Tech among the best in the nation in facilities and student-athlete care, the Athletic Performance department has make several upgrades over the past several years. The Nutrition Oasis has moved into a bigger space, now occupying the front two-thirds of the former football lounge area. The newly renovated Nutrition Oasis acts as a fueling station for athletes to "bookend" their training with pre-exercise and recovery fuel. fueling station for the football team has been constructed in the players' lounge, as well. By upgrading and quadrupling in size, these spaces offer smoothie bars, recovery beverages, fresh fruit, nuts, bagels and Gatorade products, as well as space for nutrition education and food demos.

The strength and conditioning department has also made improvements. Tech replaced the floors in the 17,000 square foot training center to match that of the W.A. and Mae Street Olympic Sports Complex that opened three years ago in Cassell Coliseum. Everlast UltraTile is the latest in weight room flooring and now covers the floor and weight rack areas of both of Tech's weight rooms. The Hokies now have more than 30,000 square feet of strength and conditioning space through the two performance centers and a 6,000 square foot agility room, which had a new Mondo turf floor installed to revamp the room and change the color and design as well.

EXCALIBUR AWARD WINNERS

James Gayle • defensive end • 2011 Jason Worilds • defensive end • 2007. 2008 Purnell Sturdivant • linebacker • 2007 Kenny Younger • fullback • 2007, 2008 John Kinzer • fullback • 2005 Chris Burnett • defensive tackle • 2004 Brandon Frye • offensive lineman • 2004, 2005, 2006 Jimmy Martin • offensive lineman • 2004 Will Montgomery • offensive lineman • 2004, 2005 Darryl Tapp • defensive end • 2004 James Anderson • linebacker • 2003, 2004, 2005 Cols Colas • defensive end • 2002 Vegas Robinson • linebacker • 2002 Josh Spence • fullback • 2002 Ernest Wilford • wide receiver • 2002, 2003 Larry Austin • defensive back • 2001 Jarrett Ferguson • fullback • 2000, 2001 Matt Lehr • offensive lineman • 2000 Browning Wynn • tight end • 2000











The Tech football team has access to some of the best athletic performance facilities in the country.

ATHLETIC PERFORMANCE

SPORT PSYCHOLOGY

The Virginia Tech Athletics Department contracts with the Thomas E. Cook Counseling Center to provide psychological services for its student-athletes through the Sport Psychology Office. Dr. Gary Bennett coordinates the sport psychology department, which offers psychological and performance enhancement services for student-athletes. The mission of the sport psychology office is to promote student-athlete learning and development. Consistent with the university's mission to "educate the whole person," the Sport Psychology Program promotes the academic, intellectual, social, emotional, athletic, and personal development of student-athletes.

On average, Bennett conducts over 50 individual sessions per week and meets weekly with teams as the need arises.

The response to the sport psychology program has been positive. The student-athletes are very receptive to the services offered by the doctors. The sport psychology office reaches out to student-athletes who may not have considered going to the counseling service that is offered to all students at Virginia Tech.

SPORTS NUTRITION

Eating healthy and making food functional for athletic performance are important aspects of a Virginia Tech student-athlete's life, and that's why the athletics department implemented the sports nutrition program in July of 2002. Jennie Zabinsky is the department's director of sports nutrition. She is assisted by Kelly Masteller, the sports nutrition coordinator, and Becky Lindberg, a graduate assistant.

The sports nutrition program offers a wide variety of services that aim to enhance the performance of each student-athlete. Services include individual assessments, team talks, body composition analysis using the Bod Pod, grocery store tours, supplement management and education, disordered eating counseling, travel meal arrangements, and football training table menu planning and management. Zabinsky works closely with coaches, team physicians, athletic trainers, strength coaches and the sport psychologist to address any performance concerns. She directs the nutrition and performance committee that meets monthly to discuss student-athletes of concern.

The sports nutrition staff manages two facilities, the Nutrition Oasis and Fueling Station, that provide athletes fuel in between workouts, classes and meals. Each facility provides recovery beverages, Gatorade products, smoothies, and a variety of high performance snack options as well as nutrition education resources.



DR. GARY BENNETT

SPORT PSYCHOLOGIST

Responsibilities: Bennett meets with student-athletes on an individual basis for personal counseling and to discuss the mental aspects of the game. He also works on team building, communication and performance enhancement. Bennett has taught and supervised pre-doctoral level interns.

Joined VT Athletics Staff: 2000 (full time since 2007); 16th year. Record at Virginia Tech: Bennett began working at Virginia Tech in 1995 at the Cook Counseling Center. Now, as the sport psychologist, he also serves on the committees for nutrition, performance and substance abuse; and the planning committee for the "Summit for Student-Athlete Success" events. He also works with various teams in the area of performance enhancement.

Education: Centre (Ky.) College, 1981, B.A. English, where he played baseball; University of Kentucky, 1988, master's in rehabilitation counseling; UK, 1995, Ph.D. in counseling psychology.

Of Note: Bennett is licensed as a clinical psychologist and has additional training in sport psychology. He is certified as a sport psychology consultant by the Association of Applied Sport Psychology and is a member of Division 47 (exercise and sport psychology) of the American Psychology Association.

Personal: Bennett lives in Blacksburg and enjoys playing golf and basketball, as well as hiking and skiing, in his spare time.

JENNIE ZABINSKY, MAEd, RD

SPORTS NUTRITIONIST



Nutrition Oasis and Fueling Stations, and supplement education. Joined VT Staff: 2011; fifth year.

At Virginia Tech: Zabinsky worked as the sports nutrition graduate assistant under former director Amy Freel, before being hired as director. She directs the nutrition and performance committee.

Education: Roanoke College, 2005 (B.A., in sociology) while competing in basketball for four years; Virginia Tech, 2009 (B.S., in human nutrition, foods and exercise: dietetics option); Virginia Tech, 2010 (dietetic internship); Virginia Tech, 2013 (master of arts in education).

Of Note: Zabinsky is in her fifth year as director. She is a member of the Collegiate and Professional Sports Dietitians Association (CPSDA) and Academy of Nutrition and Dietetics.

Family: A native of Centreville, Va., Zabinsky and her husband Sam live in Christiansburg. The couple welcomed twin boys, Kyle Eli and Kaleb James, into the world on May 20, 2015.

SPORTS MEDICINE

PROVIDING THE HOKIES WITH EXPERIENCED, PROFESSIONAL CARE

The Sports Medicine Department at Virginia Tech is constantly evolving to incorporate new ideas utilizing state-of-the-art resources for the betterment of all Hokie student-athletes. Under the leadership of Associate Athletics Director for Sports Medicine Mike Goforth, the department is constantly improving and developing new strategies to provide the most current and comprehensive care.

The team of certified athletic trainers, orthopaedic surgeons, Board Certified primary care physicians, chiropractors, physical therapists, acupuncturists, brace consultants, sport psychologists, nutritionists, massage therapists and orthotists are available on site to manage the health care needs of Tech athletes. The staff continually looks for ways to enhance the services provided for its athletes as evidenced by its participation in local and national projects pertaining to related topics such as concussion management, hypertension, platelet rich plasma, prevention of antibiotic resistant types of staph infection (MRSA), high ankle sprains and collegiate health care management strategies. Research is considered instrumental to the sports medicine department. The department has participated in several projects with the College of Engineering and the School of Education.

Following the 10th full year in the 4,300-square-foot Eddie Ferrell Memorial Training Room, the space was expanded in 2013 to create a facility that unites the training and medical staffs in a centralized area to care for the needs of all Virginia Tech student-athletes.

The new space converted the current training room into a functional rehabilitation space for preventative and post-injury care, adding doctors' offices adjacent to a new treatment area. There is top-of-the-line equipment and a unique style of architecture, developed by Glenn Reynolds, AIA and Larry Perry as the consulting engineer.

Tech now has more than 10,000 square feet dedicated to sports medicine, placing it in the top five percent nationally. The addition of the rehabilitaion area makes Tech the first school to install the new Pavi Gym Customized flooring and X-Lab Fitness Rack, while also adding numerous pieces of equipment to address strength, flexibility, proprioception and cardiovascular endurance. This space is directly joined with the new training area that is home to dozens of training tables, two cold tubs, whirlpools, an underwater treadmill and a Biodex System 3.

The training room now has offices for the staff, as well as a fully functional physician suite equipped with four state-of-the-art exam rooms, X-ray, diagnostic ultrasound and fluroscan equipment.

In addition, a training room has been constructed in Rector Field House to serve the football team when it practices indoors, and the Gordon Family Mobile Sports Medicine Unit is a portable training room that can be transported to various venues.

Athletes have many options to help prevent or protect them from injuries. The sports medicine staff takes great pride in treating athletes year-round. Special attention is paid to offseason activity. The staff will analyze past injury data from each participant and construct a preventative program that is followed over a nine-week period between the end of the season and the beginning of spring practice. This same procedure is followed during the summer.

A vital part of student-athlete medical services is access to the LewisGale Hospital at Montgomery's SWVA Center for Orthopaedics and various specialty services offered through HCA Southwest Virginia and its affiliated hospitals.

"We are privileged to have access to the finest physicians and services that HCA has at its disposal," Goforth said. "It is comforting knowing that our local hospital has the best care available in this region of the country for our student-athletes."

If physical therapy is needed, student-athletes can be seen in the Ferrell Training Room by one of several physical therapists who play a large role in the overall program developed to return an injured athlete to 100 percent. Team chiropractor, Dr. Greg Tilley, provides Tech athletes with specialized treatment for spine-related conditions and plays a huge role in performance enhancement through various chiropractic techniques.

"As certified athletic trainers, for us to have the resources we have is a tremendous asset," Goforth said. "The knowledge and skills that they bring are invaluable."



MIKE GOFORTH ASSOCIATE ATHLETICS DIRECTOR FOR SPORTS MEDICINE

Responsibilities: As associate athletics director for sports medicine, Goforth oversees healthcare needs of all student-athletes and organizes all trainers and doctors while supervising all other services Tech offers.

Joined VT Staff: 1998; 17th year.

Prior to Virginia Tech: Goforth came to Tech from the Hamilton Medical Center/Bradley Wellness Center in Dalton, Georgia, where he was the director of wellness and sports medicine. He has an extensive background in sports medicine, working at East Tennessee State University, William Fleming High School, Tusculum College, Greene County Sports Medicine/Industrial Cooperative and Pioneer Sports Medicine/Physical Therapy Clinic. He also has numerous opportunities to consult on program development throughout the country.

Education: East Tennessee State University, 1991, physical education; Virginia Tech, 1995, master's in sport management.

Of Note: Goforth was named Athletic Trainer of the Year for District 3 by the National Athletic Trainers' Association in 2014.

Family: Goforth and his wife, Tracy, a teacher at Blacksburg Middle School, have two sons – Ethan and Luke.

Team orthopaedic surgeons Dr. Tony McPherron, Dr. Bart Eastwood and Dr. James Farmer bring a wealth of experience and skill to assist when athletes need orthopaedic consultation for certain types of sports-related injuries. The surgeons bring a unique skill set and have an excellent bedside manner that ensures that athletes and parents alike are comfortable and confident whenever surgery may be indicated.

Over the past 16 years, Tech has developed the reputation for producing top-level certified athletic trainers. Graduates are now employed in positions across the country at various levels of the profession.

SERVICES

SPORTS MEDICINE

EXPANSION, IMPROVEMENTS BENEFIT ALL STUDENT-ATHLETES



The expanded sports medicine suite unites the training and medical staffs in a centralized area. The training room includes a functional rehabilitation space with doctors' offices adjacent to a new treatment area.



Gunnar Brolinson, D.O. Team Physician



David Dietter, ATC Athletic Trainer



Tony McPherron, D.O. Team Surgeon



Keith Doolan, ATC Athletic Trainer

SPORTS MEDICINE STAFF



Mark Rogers, D.O. Head Team Physician



Brett Griesemer, ATC Athletic Trainer



Bart Eastwood, D.O.



Johnson Curran Opto	metry Centers
Dr. Jose Rivero	Cardiologist
Dr. John Robertson	Dentist
Dr. Jay Bass	Dentist
Dr. Greg Beato	Team Physician
Dr. Brad McCrady	Team Physician
Dr. Michelle Napoli	Team Physician
Erin Gibson	. Physical Therapist
Chris Rogers	Physical Therapist
Jen McCrady	. Physical Therapist



James Farmer, M.D. Team Physician/Surgeon Team Physician/Surgeon

Dr. Greg Tilley

Team Chiropractor

.....Orthotist

Jordan Chang Physical Therapist Kelly Wilson Physical Therapist Andrew Queen Physical Therapist Matt Yost Physical Therapist Thomas Mitchell Physical Therapist Mario Travis Massage Therapist Aaron GreshamBrace Consultant

John Thacker.....Acupuncturist

Todd Gerl

93

SPORTS MEDICINE

VIRGINIA TECH LEADING THE WAY IN HEAD IMPACT RESEARCH

In 2003, Virginia Tech was the first school to use the HIT System to monitor head impacts experienced by its football players. The HIT System consists of a sensor array that integrates into existing football helmets. This device measures head acceleration for every impact that players experience during each game and practice that they participate in. After each impact is recorded, data is sent to a computer on the sideline for realtime feedback.

While researchers have used the HIT System to better understand the biomechanics of concussion and head impact exposure in football, the athletic training and medical staff have used the system as another tool improve concussion identification in athletes. Virginia Tech is participating in a new, landmark \$30 million national effort sponsored by the National Collegiate Athletic Association and the U.S. Department of Defense to combat concussions among college athletes and active service military personnel.

The initiative funds the most comprehensive study of concussion and head impact exposure ever conducted. It will enroll an estimated 25,000 male and female NCAA student-athletes during a three-year study period. Virginia Tech will focus on athletes participating in various sports, including football, women's soccer, men's soccer, and women's lacrosse.

The 2015 football season will be the 13th year that Virginia Tech has collected head impact data from its players. To date, well over 200,000 head impacts have been collected and analyzed. The head acceleration data collected at Virginia Tech using the HIT System has allowed researchers to quantify the head impact exposure that collegiate football players experience.

In addition, these data have produced valuable insight to the head accelerations associated with concussion.

Beginning in 2013, the sports medicine staff started a new study looking at different biomarker levels found in the blood of its athletes. These levels are measured before and after the season, as well as in the unlikely event of a concussion being diagnosed. Researchers are looking for correlations between the force each of these athletes sustain over the course of a season (through using the HIT System) and the changes they find in the levels of these specific biomarkers.


Knowing the location, severity, and frequency of head impacts experienced during a season of collegiate football, Virginia Tech researchers developed the STAR, an acronym for the Summation of Tests for the Analysis of Risk, Evaluation System. This system



As part of his research, biomedical engineering professor Stefan Duma tests football helmets to reduce the risk of concussions to players.

evaluates the ability of football helmets to reduce the probability of concussion, and disseminates the results to the public so that consumers can make informed decisions when purchasing helmets.

The STAR Evaluation System involves a series of 20 drop tests consisting of different impact locations and energies that represents impacts experienced by collegiate football players. Each drop test is weighted based on how often a player experiences that impact scenario throughout a season of play. For each test, risk of concussion is determined based on the head acceleration produced by each helmet. An overall predicted incidence of concussion is calculated for each helmet for the given impact exposure to assess helmet performance. This is the first tool to assess helmet performance and make the results available to the public, allowing consumers to make informed decisions when purchasing a new helmet. Led by Dr. Stefan Duma, this work has resulted in a paradigm shift in the way consumers purchase helmets, as well as how helmets are designed. Duma's work and data has been featured nationally on ESPN and NBC, as well as in the New York Times and other nationally recognized media outlets.



2014 REVIEW

TECH IN THE 2014 NCAA RANKINGS

TEAM STATISTICS (TOP 25 ONLY) Sacks Sacks Per Game 3. Virginia Tech
3. Virginia Tech 8.4 Pass Efficiency Defense 14. Virginia Tech 109.17
Scoring Defense Pts. Per Game 14. Virginia Tech 20.2
Total DefenseYds. Per Game21.Virginia Tech343.8
Pass DefenseYds. Per Game25.Virginia Tech199.0
INDIVIDUAL STATISTICS (TOP 45 ONLY) Blocked Kicks Number
8. DADI NICOLAS
Passes Defended PDs Per Game 14. KENDALL FULLER 1.3
Tackles For LossAvg.14.DADI NICOLAS14.
Fied Goals Per Game Avg. 17. JOEY SLYE
Sacks Avg. 25. KEN EKANEM
Completions Per Game Avg. 33. MICHAEL BREWER 20.15
Fumbles Recovered Number 43. DEREK DI NARDO2
Punt ReturnsAvg.45.GREG STROMAN

2014 SEASON IN REVIEW HOKIES EXTEND STREAK OF WINNING SEASONS TOPPED BY BOWL GAMES

Virginia Tech got its 2014 season started on a positive note, getting 251 yards passing from quarterback Michael Brewer and 106 yards rushing from tailback Shai McKenzie in a 34-9 victory over William & Mary to open the 50th season of football in Lane Stadium.

The Hokies won their home opener for the 25th time in Frank Beamer's 28 seasons.

Brewer completed 23 of 30 passes for 251 yards, with two touchdowns to lead Tech. He completed passes to nine different receivers, including touchdown passes of 13 yards to Isaiah Ford and 8 yards to Bucky Hodges – a pair of freshmen.

Freshman kicker Joey Slye kicked field goals of 20 and 27 yards for the Hokies. Freshmen scored all but six points for the Hokies.

Shai McKenzie was named the ACC Rookie of the Week after rushing for 106 yards on just nine carries (11.8 yards per carry) with a 39-yard touchdown and 12 broken tackles in the win.

A week later, Donovan Riley's 63-yard interception return for a touchdown with 46 seconds left sealed one of the biggest wins in school history, as Virginia Tech stunned No. 8 Ohio State 35-21 in front of 107,517 fans at Ohio Stadium – the largest crowd ever to watch a game at Ohio State.

The Buckeyes saw their 64-game home winning streak against non-conference competition come to an end. Ohio State had not lost a home game to an unranked non-conference opponent since 1982.

At No. 8, Ohio State marked the highest-ranked opponent that the Hokies have beaten on the road. Tech had beaten a No. 9-ranked team on the road or at neutral sites on three occasions, with the most recent win coming in 2004 over then-No. 9 Miami.

Senior Kyshoen Jarrett made two secondhalf interceptions, had five tackles and one pass breakup, earning him the FWAA/Bronko Nagurski National Defensive Player of the Week award.

Tech wasn't able to build on the momentum of the Ohio State win as East Carolina quarterback Shane Carden threw three touchdown passes and scored the game-winning touchdown on a 1-yard run with 16 seconds left to lift the Pirates past No. 17 Virginia Tech 28-21 at Lane Stadium the following week.

The Hokies then dropped their ACC opener as Georgia Tech kicker Harrison Butker hit a 24-yard field goal on the final play of the game to lift the Yellow Jackets past Virginia Tech 27-24 at Lane Stadium a week later.

Looking to bounce back, Marshawn Williams rushed for 119 yards and Virginia Tech's offense ran for a seasonhigh 308 yards, as the Hokies knocked off Western Michigan 35-17 in a Homecoming game at Lane Stadium on Sept. 27. The Hokies jumped out of the blocks early, scoring 8 seconds into the game when backup linebacker Andrew Motuapuaka returned a fumble by Western Michigan's Donald Celiscar on the opening kickoff 11 yards for a touchdown.

In search of back-to-back wins, the Hokies traveled to Chapel Hill, North Carolina, to face North Carolina on Oct. 4. Brewer threw a touchdown pass, Williams scored on a touchdown run and Virginia Tech's defense held North Carolina's offense at bay, as the Hokies downed the Tar Heels 34-17 in an ACC game played at Kenan Stadium.

The big play of the first half – and the game – came with roughly a minute left. The Tar Heels tried to mount a drive, getting to their own 45. But Tech's Kendall Fuller intercepted a Mitch Trubisky pass and returned it 47 yards for a touchdown to give the Hokies a 24-3 lead.

Tech couldn't make it three in a row as the Hokies fell 21-16 to the Pittsburgh Panthers in an ACC game Thursday night at Heinz Field. Tech cut into the lead when Brewer threw a 14-yard touchdown pass to Cam Phillips with 4:52 left that made it 21-16, but the Hokies couldn't score late as they lost their fourth straight game at the venue.

The losing streak reached two a week later when Miami tailback Duke Johnson ran for 249 yards and scored two touchdowns, and the Hurricanes used three second-quarter touchdowns to take control of the game in downing the Hokies 30-6 in an ACC contest played Thursday night at a sold-out Lane Stadium.

The Hokies' lone score came with 1:30 left in the game. On fourth-and-10 from the Miami 14, backup quarterback Mark Leal – inserted for the final series – threw a 14-yard touchdown pass to Ford.

The following week, Brewer threw for 345 yards, but Boston College quarterback Tyler Murphy made a big play in the final moments, and the Eagles outlasted the Hokies 33-31 in an ACC game at Lane Stadium.

Virginia Tech got back to its winning ways, rallying from a 16-7 deficit in the second half to knock off No. 19 Duke 17-16 in an ACC game played at Wallace-Wade Stadium. Tech's defense held Duke to 326 yards. The Hokies finished with four sacks of Anthony Boone, who completed just 18-of-40 for 181 yards, with two interceptions.

After a tough 6-3 double overtime loss to Wake Forest on the road, the Hokies returned home for their final game needing a win to extend their bowl streak to 22 seasons. All that was standing in their way was in-state rival Virginia.

Brewer's touchdown pass to Hodges with less than two minutes left helped the Hokies continue their recent mastery over Virginia, as they knocked off the Cavaliers 24-20 in the Commonwealth Clash held on a Friday night at Lane Stadium. The win extended Tech's winning streak over the Cavaliers to 11 straight in the series.

Fuller was the lone Hokie to earn first-team All-ACC honors. Dadi Nicolas and Corey Marshall were second-team selections while several others made the third team. Fuller was also named an All-American by both the Walter Camp Football Foundation and the Associated Press.

In a bowl once again, the Hokies prepared hard and it showed. J.C. Coleman set a new Virginia Tech bowl record for rushing yards and Slye booted four field goals as the Hokies wrapped up the 2014 season with a 33-17 win over the University of Cincinnati to claim the Military Bowl presented by Northrup Grumman at Navy-Marine Corps Memorial Stadium in Annapolis, Maryland. The win gave the Hokies their seventh win of the season and assured them of their 22nd straight winning season.

Coleman was named MVP after running for 157 yards and a touchdown on 25 carries. The 157 yards set a new Tech bowl record for yards, surpassing Kevin Jones and Darren Evans, who each ran for 153 yards in a game.

Offense	FL	LT	LG	С	RG	RT	TE	QB	FB	тв	SE
W&M	Stanford	Gibson	Wang	Farris	Conte	McLaughlin	Malleck	Brewer	Rogers	Coleman	Ford
Ohio State	Hodges (TE)	Gibson	Wang	Farris	Conte	McLaughlin	Malleck	Brewer	Rogers	M. Williams	Phillips
E. Carolina	Stanford	Gibson	Wang	Farris	Conte	McLaughlin	Malleck	Brewer	Rogers	M. Williams	Ford
Georgia Tech	Phillips	Gibson	Wang	Farris	Conte	McLaughlin	Hodges	Brewer	Byrn (WR)	M. Williams	Ford
Western Mich.	Phillips	Gibson	Wang	Farris	Conte	McLaughlin	Malleck	Brewer	Rogers	M. Williams	Hodges (TE
North Carolina	Phillips	Gibson	Wang	Farris	Conte	McLaughlin	Malleck	Brewer	Hodges (TE)	M. Williams	Ford
Pittsburgh	Phillips	Gibson	Wang	Farris	Conte	McLaughlin	Malleck	Brewer	Hodges (TE)	Rogers	Ford
Miami	Phillips	Gibson	Teller	Wang	Conte	McLaughlin	Malleck	Brewer	Hodges (TE)	M. Williams	Ford
Boston College	Stanford	Gibson	Teller	Wang	Conte	McLaughlin	Malleck	Brewer	Hodges (TE)	M. Williams	Ford
Duke	Phillips	Gibson	Teller	Wang	Farris	Hansen	Malleck	Brewer	Hodges (TE)	M. Williams	Ford
Wake Forest	Byrn	Gibson	Teller	Wang	Farris	Hansen	Malleck	Brewer	Rogers	Coleman	Ford
Virginia	Phillips	Gibson	Teller	Wang	Farris	Hansen	Malleck	Brewer	Hodges (TE)	Byrn (WR)	Ford
Cincinnati	Phillips	Gibson	Teller	Wang	Farris	Conte	Malleck	Brewer	Hodges (TE)	Byrn (WR)	Ford
Defense	DE	DT	DT	DE	ILB	ILB	WHIP	СВ	ROVER	FS	СВ
W&M	Nicolas	Marshall	Maddy	Ekanem	Clarke	C. Williams	Di Nardo	Fuller	Jarrett	Bonner	Facyson
Ohio State	Nicolas	Marshall	Maddy	Ekanem	Clarke	C. Williams	Clark (NB)	Fuller	Jarrett	Bonner	Facyson
E. Carolina	Nicolas	N. Williams	Maddy	Ekanem	Clarke	C. Williams	Clark (NB)	Fuller	Jarrett	Bonner	Facyson
Georgia Tech	Nicolas	Baron	Maddy	Ekanem	Clarke	C. Williams	Jarrett (NB)	Fuller	Riley	Bonner	Clark
Western Mich.	Nicolas	Baron	N. Williams	Ekanem	Clarke	C. Williams	Clark (NB)	Fuller	Greene	Bonner	Riley
North Carolina	Nicolas	Marshall	N. Williams	Ekanem	Clarke	C. Williams	Clark (NB)	Fuller	Jarrett	Bonner	Riley
Pittsburgh	Nicolas	Marshall	N. Williams	Ekanem	Clarke	C. Williams	Di Nardo	Fuller	Jarrett	Bonner	Clark
Miami	Nicolas	Marshall	N. Williams	Ekanem	Clarke	Motuapuaka	Riley (NB)	Fuller	Jarrett	Bonner	Clark
Boston College	Nicolas	Marshall	N. Williams	Ekanem	Clarke	Motuapuaka	Di Nardo	Fuller	Jarrett	Bonner	Clark
Duke	Nicolas	Marshall	N. Williams	Ekanem	Clarke	Motuapuaka	Riley (NB)	Fuller	Jarrett	Bonner	Clark
Wake Forest	Nicolas	Marshall	N. Williams	Ekanem	Clarke	Motuapuaka	Riley (NB)	Fuller	Jarrett	Bonner	Clark
	Nicolas	Marshall	N. Williams	Ekanem	Clarke	C. Williams	Di Nardo	Fuller	Jarrett	Bonner	Clark
Virginia	THEORED										

2014 STARTERS GAME BY GAME

2015 VIRGINIA TECH FOOTBALL

2014 GAME-BY-GAME

		1	

7,



GAME

Hokies Pull Away From Tribe in Opener



GAME

LANE STADIUM/WORSHAM FIELD • BLACKSBURG, VA. Aug. 30, 2014 • Attendance: 62,722

	am & Mary nia Tech	3 0 3 3 - 9 7 10 10 7 - 34					
VT WM VT VT VT VT VT VT	(7:36 re 1st) (4:00 re 1st) (14:50 re 2nd) (5:40 re 2nd) (0:38 re 2nd) (7:59 re 3rd) (4:18 re 3rd) (2:47 re 3rd) (13:40 re 4th)	- FG - FG - Hoo - FG - FG - FG - Mc	Carper Carper dges 8 Slye 20 Slye 2 Carper Kenzie	nter 30 nter 29 pass f) 7 nter 44 39 ru	5 9 from Bre	ewer (ye kick) Slye kick)
Team	n Stats	WM VT Individual Totals					Totals

Team Stats	WM	VT	
First downs	12	24	
Rushing yds.	28-76	42-222	
Passing yds.	117	266	
Return yds.	9	70	
Passes	9-23-0	24-31-1	
Punts-avg.	5-52.0	3-46.3	
Fumbles-lost	3-2	2-1	
Penalties-yds.	4-26	10-75	
Time of poss.	27:06	32:54	
Sacks by	0-0	4-36	

Rushing - WM, Abdul-Saboor 10-85, Anderson 3-20, Cooper 4-9, McBride 3-6, Dedmon 1-0, Team 1-(-7), Cluley 6-(-37); VT, McKenzie 9-106, Williams 12-41, Brewer 3-21, Coleman 10-20, Caleb 5-19, Stanford 1-12, Ford 1-3, Dyer 1-0. Passing — WM, Cluley 8-21-0-108, Brumbaugh 1-2-0-9; VT, Brewer 23-30-1-251, Leal 1-1-0-15. Receiving — WM, McBride 4-62, Reeves 2-12, Ballard 1-19, Dedmon 1-13, Anderson 1-11; VT, Hodges 6-38, Ford 4-43, Malleck 3-40, Byrn 3-49, Coleman 2-(-1), Phillips 2-34, Knowles 1-38,

Stanford 1-7, Gadell 1-15, Caleb 1-3.

Tech Pulls a Stunner GAM in the Horseshoe

OHIO STADIUM • COLUMBUS, OHIO Sept. 6, 2014 • Attendance: 107,517

Virginia Tech	14	7	0	14	_	35			
Ohio State	7	0	7	7	_	21			
VT (7:05 re 1st)	- Mo	- McKenzie 2 run (Slye kick)							
OSU (3:51 re 1st)	- Ba	rrett 2 r	un (N	luernbe	erger k	ick)			
VT (0:19 re 1st)	 Williams 14 run (Slye kick) 								
VT (0:52 re 2nd)	- Rogers 10 pass from Brewer (Slye kick)								
OSU (3:01 re 3rd)	- Thomas 53 pass from Barrett (Nuernberger kick)								
OSU (11:40 re 4th)	- Elliott 15 run (Nuernberger kick)					ick)			
VT (8:44 re 4th)	- Hodges 10 pass from Brewer (Slye kick)					(Slye kick)			
VT (0:46 re 4th)	- Ril	- Riley 63 interception return (Slye kick)							
Team Stats	VT	osi	ן נ	Indiv	vidual	Totals			
First downs	21	19	9	Rusł	ning —	VT, Newsome 4-38, Roger			
Rushing yds. 40)-121	40-10	8	1-1	7, Will	liams 12-20, Coleman 3-16			
			<u> </u>						

THSE GOWINS	21	19
Rushing yds.	40-121	40-108
Passing yds.	199	219
Return yds.	130	24
Passes	23-36-2	9-29-3
Punts-avg.	6-44.7	6-39.7
Fumbles-lost	1-0	1-0
Penalties-yds.	10-107	7-62
Time of poss.	33:30	26:30
Sacks by	7-54	2-24

otion return (Siye kick)
Individual Totals
Rushing — VT, Newsome 4-38, Rogers
1-17, Williams 12-20, Coleman 3-16,
Brewer 10-16, Hodges 2-8, McKenzie
7-7, Stanford 1-6, Ford 1-(-3); OSU,
Barrett 24-70, Elliott 8-32, Samuel 5-26,
Wilson 2-(-5), Team 1-(15).
Passing — VT, Brewer 23-36-2-199;
OSU, Barrett 9-29-3-219.
Receiving — VT, Malleck 6-64, Byrn
5-51, Rogers 5-23, Ford 2-26, Hodges
2-21, Stanford 2-14, Coleman 1-0; OSU,
Thomas 6-98, Smith 1-58, Wilson 1-40,
Smith 1-23.

Hokies Can't Overcome Slow Start Against Pirates



LANE STADIUM/WORSHAM FIELD • BLACKSBURG, VA. Sept. 13, 2014 • Attendance: 63,267

. ,						
East Carolina	21	0	0	7	_	28
Virginia Tech	0	7	0	14	_	21
ECU (12:17 re 1st)	- Wil	liams, E	3.4 p	ass fror	n Card	len (Harvey kick)
ECU (10:32 re 1st)	- Bro	wn 15 p	bass	from Ca	rden (Harvey kick)
ECU (2:44 re 1st)	- Jon	es 2 pa	ss fro	om Card	en (Ha	arvey kick)
VT (0:47 re 2nd)	- For	d 21 pa	ss fro	om Brev	ver (Sl	ye kick)
VT (6:31 re 4th)	- For	d 15 pa	ss fro	om Brev	ver (Sl	ye kick)
VT (1:20 re 4th)	- Phil	lips 18	pass	from Bi	rewer	(Slye kick)
ECU (0:16 re 4th)	- Car	den 1 r	un (F	larvey k	ick)	
Team Stats	ECU	V	r	Indiv	vidual	Totals
First downs	20	26	5	Rush	ing —	ECU, Allen 8-54, Ca
Rushing yds.	25-75	33-92	1	13,	Hunte	er 2-5, Scott 3-3; VT,
Passing yds.	427	298	3	17-	74, M	cKenzie 7-18, Newso

First downs	20	26	Rus
Rushing yds.	25-75	33-91	13
Passing yds.	427	298	17
Return yds.	9	40	Fo
Passes	23-47-0	30-56-2	Pas
Punts-avg.	8-47.1	8-40.8	V1
Fumbles-lost	1-1	0-0	Rec
Penalties-yds.	13-114	8-64	4-
Time of poss.	23:20	36:40	3-
Sacks by	3-24	4-30	V1
			Ne

Rushing — ECU, Allen 8-54, Carden 12-
13, Hunter 2-5, Scott 3-3; VT, Williams
17-74, McKenzie 7-18, Newsome 2-14,
Ford 1-5, Brewer 6-(-20).
Passing — ECU, Carden 23-47-0-427;
VT, Brewer 30-56-2-298.
Receiving — ECU, Worthy 6-224, Williams
4-77, Hardy 4-47, Brown 3-45, Jones
3-11, Williams 2-26, Allen 1-(-3);
VT, Phillips 7-89, Ford 7-77, Byrn 6-30,
Newsome 3-13, Hodges 2-53, Stanford
2-14, Rogers 1-16, Malleck 1-6,
Williams 1-0.



Team Stats

First downs

Rushing yds.

Passing yds.

Return yds.

Punts-avg.

Fumbles-lost

Penalties-yds.

Time of poss.

Sacks by

Passes



Georgia Tech Rallies Late

Geo	rgia Tech	3 7 0 17 — 27						
Virgi	inia Tech	3	10	0	11	_	24	
GT	(10:56 re 1st)	- FG	Butker	43				
VT	(6:42 re 1st)	- FG	Slye 32	2				
VT	(14:51 re 2nd)	- FG Slye 33						
VT	(7:04 re 2nd)	 Williams 6 run (Slye kick) 						
GT	(0:57 re 2nd)	- Thomas 2 run (Butker kick)						
GT	(11:22 re 4th)	- Da	vis 41 ir	nterce	ntion i	return	(Butker kick)	

GT	(11:22 re 4th)	- Davis 41 interception return (Butker kick)
VT	(8:03 re 4th)	- Brewer 21 run (Hodges reception from Brewer)
GT	(2:03 re 4th)	- Smelter 31 pass from Thomas (Butker kick)
GT	(0:00 re 4th)	- FG Butker 24

Individual Totals

VT

24

297

17

1-0

3-33.3

12-79

30:40

1-4

GT

19

125

41

1-1

8-60

29:20

1-8

4-46.8

44-250 33-127

7-18-0 28-39-3

Rushing — GT, Thomas 22-165, Laskey
17-80, Days 1-6, Zenon 2-3, Team 1-(-
2), Bostic 1-(-2); VT, McKenzie 12-51,
Williams 10-36, Brewer 4-29, Edmunds
2-10, Knowles 1-7, Coleman 2-(-1),
Newsome 2-(-5).
Passing — GT, Thomas 7-18-0-125;
Brewer 28-39-3-297.
Receiving — GT, Smelter 5-101, Hill 1-19
Laskey 1-5; VT, Ford 8-114, Byrn 7-56,
Phillips 6-79, Rogers 2-17, Knowles 2-17
Caleb 1-7, Hodges 1-4, Cline 1-3.

2014 GAME-BY-GAME

Freshmen Lead Hokies GAM to Homecoming Win



GAME

LANE STADIUM/WORSHAM FIELD • BLACKSBURG, VA. Sept. 27, 2014 • Attendance: 59,625

Weste	rn Michigan	7	3	0	7	_	17
Virgini	a Tech	18	0	14	3	_	35
VT	(14:52 re 1st)	- M	otuapua	ka 1	1 fumbl	e retu	rn (kick blocked)
VT	(13:26 re 1st)	- Te	am Safe	ty			
VT	(11:43 re 1st)	- FC	Slye 37				
WMU	(4:15 re 1st)	- Fr	anklin 1	rush	(Halder	nan k	ick)
VT	(0:49 re 1st)	- Ho	odges 29	pas	s from B	rewe	r (Slye kick)
WMU	(0:05 re 2nd)	- FC	6 Haldme	emar	n 36		
VT	(5:52 re 3rd)	- Fo	ord 7 pas	s fro	m Brew	er (Sly	/e kick)
VT	(0:09 re 3rd)	- M	cKenzie	4 rus	h (Slye	kick)	
WMU	(9:06 re 4th)	- Fr	anklin 1	rush	(Halder	nan k	ick)
VT	(3:50 re 4th)	- FC	6 Slye 27				
Team S	Stats V	VMU	۲V		Indiv	idual	Totals
First do	owns	10	26	5	Rush	ing —	WMU, Franklin 15-7
Rushin	iøvds. 2	4-19	47-308	3	lohi	nson '	1-3. Braverman 1-(-9)

First downs	10	26	
Rushing yds.	24-19	47-308	
Passing yds.	212	178	
Return yds.	42	58	
Passes	18-33-1	14-32-2	
Punts-avg.	8-44.6	5-38.4	
Fumbles-lost	1-1	0-0	
Penalties-yds.	7-85	9-69	
Time of poss.	25:14	34:46	
Sacks by	1-4	5-28	

-76 Johnson 1-3, Braverman 1-(-9), Team 1-(-25), Terrell 6-(-26); VT, Williams 14-119, McKenzie 18-87, Caleb 4-45, Brewer 5-24, Edmunds 3-22, Rogers 1-6, Hodges 1-4, Coleman 1-1. Passing — WMU, Terrell 18-32-1-212, Team 0-1-0-0; VT, Brewer 14-32-2-178. Receiving — WMU, Braverman 8-100, Boyden 4-7, Roberts 2-50, Henry 2-46, Johnson 1-11, Franklin 1-(-2); VT, Hodges 4-88, Ford 3-37, Byrn 3-21, Williams 2-19, Caleb 1-13, Coleman 1-0.

Pitt Trips Up Hokies At Heinz Field



HEINZ FIELD • PITTSBURGH, PA. Oct. 16, 2014 • Attendance: 43,125

Virgi	nia Tech	0	6	3	7	_	16		
Pitt		7	7	0	7	—	21		
Р	(6:32 re 1st) - Во	yd 53 pass	from	Voyti	k (Ble	witt	kick)	
VT	(8:44 re 2nd	d) - FG	Slye 42						
Р	(3:39 re 2nd	d) - Co	nner 15 ru	ısh (Bl	ewitt	kick)			
VT	(0:00 re 2nd	d) - FG	Slye 24						
VT	(11:32 re 3r	d) - FG	Slye 21						
P (13:07 re 4th) - Conner 13 rush (Blewitt kick)									
VT (4:52 re 4th) - Phillips 14 pass from Brewer (Slye kick)						kick)			
Team	n Stats	VT	Р		Indivi	dual 1	ota	ls	
First	downs	16	15		Rushi	ng —	VT, I	Rogers 6-19, Caleb 7-12,	
Rush	ing yds.	22-26	43-210		New	some	1-5,	Coleman 3-4, Hodges 1-1	
Passi	ng yds.	265	121		Brewer 4-(-15); P, Voytik 19-118,				
Retu	rn yds.	50	8		Conner 16-85, James 5-13, Team 3-(-6).				
Passe	es	26-45-0	11-18-1		Passing — VT, Brewer 26-45-0-265; P,				
Punt	s-avg.	7-41.7	7-41.6		Voytik 10-17-1-92, Boyd 1-1-0-29.				
Fuml	oles-lost	3-1	2-1		Receiv	/ing –	- VT	, Phillips 7-59, Ford 4-58,	
Pena	lties-yds.	8-45	7-70		Byrn	4-22,	Но	dges 3-55, Malleck 3-55,	
Time	of poss.	28:14	31:46		Mall	eck 3-	28,	Caleb 2-25, Rogers 2-13,	
Sacks	s by	2-17	3-22		Brew	er 1-5	5; P,	Boyd 6-86, Conner 2-10,	
					Ibrah	im 2-	(-4),	Voytik 1-29.	

REVIEW

Tech Picks Up Big ACC Road Win

KENAN STADIUM • CHAPEL HILL, N.C. Oct. 4. 2014 • Attendance: 60.000

UCL	Oct. 4, 2014 • Attenuance: 60,000								
Virg	inia Tech	14 10 0 10 - 34							
Nor	th Carolina	3	0	0	14	_	17		
VT	(14:16 re 1st)	- Wi	lliams 8	rush	i (Slye k	ick)			
NC	(11:38 re 1st)	- FG	Weiler	20					
VT	(5:59 re 1st)	- Ho	dges 26	5 pass	s from B	rewer	· (Slye kick)		
VT	(1:44 re 2nd)	- FG Slye 27							
VT	(1:01 re 2nd)	- Ful	ler 47 i	nterc	eption I	return	(Slye kick)		
NC	(13:19 re 4th)	- Ho	od 1 ru	sh (W	/eiler ki	ck)			
VT	(6:28 re 4th)	- FG Slye 22							
NC	(4:15 re 4th)	 Davis 9 pass from Williams (Weiler kick) 							
VT	(2:30 re 4th)) - Coleman 1 rush (Slye kick)							
Tear	n Stats	VT	UN	c	Indiv	vidual	Totals		
First	downs	20	1	6	Rusł	ning —	- VT, Edmunds 12		

icam stats	V I	ONC
First downs	20	16
Rushing yds.	57-171	29-125
Passing yds.	186	198
Return yds.	42	7
Passes	18-27-1	18-37-1
Punts-avg.	7-40.0	6-41.8
Fumbles-lost	0-0	4-2
Penalties-yds.	8-45	10-62
Time of poss.	41:03	18:57
Sacks by	5-33	3-22

2-54, Williams 20-47, Phillips 1-29, Coleman 7-25, Caleb 6-20, Newsome 2-10, Rogers 2-4, Hodges 1-1, Team 1-(-1), Brewer 5-(-18); NC, Williams 19-94, Trubisky 1-16, Logan 4-8, Morris 2-4, Hood 3-3. **Passing** — VT, Brewer 18-27-1-186; NC, Williams 17-33-0-187, Trubisky 1-4-1-11. Receiving - VT, Byrn 5-24, Ford 4-69, Phillips 3-47, Hodges 2-30, Newsome 2-10, Rogers 1-9, Edmunds 1-(-3); NC, Switzer 5-67, Hollins 4-28, Davis 3-54, Thorpe 2-4, Morris 1-15, Proehl 1-12,

Tabb 1-11, Washington 1-7.

GAME Hurricanes Roll Past **Turnover-Prone Hokies**

LANE STADIUM/WORSHAM FIELD • BLACKSBURG, VA.

Oct. 23, 2014 • Attendance: 64,007

Miar	ni	3	21	0	6	_	30		
Virgi	nia Tech	0	0	0	6	—	6		
UM UM UM	(0:03 re 2nd) (4:14 re 4th)	- Ed [,] - Joł - Joł - Ed [,]	wards 3	8 rush 4 rush 2 pass 88 rush	(Badg from (kick)	ley kic Kaaya failed)	, k) (Badgle	y kick)	
VT	(1:30 re 4th)	- Foi	rd 14 pa	ass fro	m Leal	(pass	failed)		

Team Stats	UM	VT
First downs	22	15
Rushing yds.	53-364	31-120
Passing yds.	92	142
Return yds.	15	5
Passes	7-16-0	18-28-0
Punts-avg.	5-39.0	7-44.0
Fumbles-lost	0-0	3-3
Penalties-yds.	4-28	4-40
Time of poss.	35:08	24:52
Sacks by	2-22	0-0

Individual Totals

Rushing — UM, Johnson 29-249, Edwards
20-115, Coley 1-2, Kaaya 1-0, Team
2-(-2); VT, Williams 21-100, Rogers 3-18,
Wright 3-9, Leal 1-7, Brewer 3-(-14).
Passing — UM, Kaaya 7-16-0-92; VT,
Brewer 13-20-0-80, Leal 5-8-0-62.
Receiving — UM, Johnson 2-37,
Dorsett 2-15, Edwards 1-25, Coley 1-13,
Lewis 1-2; VT, Hodges 4-27, Phillips 3-22,
Rogers 3-47, Malleck 2-8, Ford 2-23,
Byrn 1-3, Caleb 1-13, Williams 1-(-1),
Newsome 1-0.

2014 GAME-BY-GAME

Late Touchdown Lifts Eagles To Win At Lane Stadium



Virginia

VT

VA

VT

VA VA

VT

VA VT

Team Stats

First downs

Rushing vds.

Passing yds.

Return yds.

Punts-avg.

Fumbles-lost

Penalties-yds.

Time of poss.

Sacks by

Passes

Virginia Tech

(3:09 re 1st)

(0:09 re 1st)

(9:30 re 2nd) (7:30 re 2nd)

(4:41 re 2nd)

(0:15 re 3rd) (2:55 re 4th)

(1:48 re 4th)

LANE STADIUM/WORSHAM FIELD • BLACKSBURG, VA.
Nov. 1, 2014 • Attendance: 55,729

Bost	on College	0 14 9 10 — 33								
Virg	inia Tech	7	3	0	21	—	31			
VT	(11:51 re 1st)	- Willi	- Williams 8 rush (Slye kick)							
BC	(14:56 re 2nd)	- Calli	nan 8	pass	from M	urphy	(Launceford kick)			
VT	(12:45 re 2nd)	- FG S	- FG Slye 27							
BC	(8:10 re 2nd)	- Willi	is 68 r	ush (L	.auncef	ord kid	:k)			
BC	(7:52 re 3rd)	- Outlow 2 pass from Murphy (Launceford kick failed)								
BC	(5:36 re 3rd)	- FG L	- FG Launceford 19							
VT	(11:51 re 4th)	- Brev	ver 1	rush (Slye kic	k)				
VT	(7:12 re 4th)	- Hod	ges 7	pass f	rom Br	ewer (Slye kick)			
BC	(4:12 re 4th)	- FG H	lowell	44						
BC	(2:59 re 4th)	- Mur	phy 5	7 rush	ı (Launo	ceford	kick)			
VT	(0:28 re 4th)	- Mall	- Malleck 5 pass from Brewer (Slye kick)							
_	_									
Tear	n Stats	BC	v	Т	Indiv	Individual Totals				
First	downs	11 17 Rushing — BC, Murphy 18-122,								

First downs	11	17	
Rushing yds.	47-258	29-69	
Passing yds.	110	345	
Return yds.	22	35	
Passes	8-15-0	31-49-0	
Punts-avg.	7-38.3	7-43.9	.
Fumbles-lost	0-0	1-1	'
Penalties-yds.	3-20	6-40	Ι.
Time of poss.	31:56	28:04	'
Sacks by	3-18	3-25	
			1

Willis 6-79, Outlow 10-27, Alston 3-26, Hilliman 8-6, Team 2-(-2); VT, Williams 13-32, Di Nardo 1-30, Rogers 4-12, Wright 3-3, Brewer 7-(-4), Stanford 1-(-4). **Passing** — BC, Murphy 8-15-0-110; VT, Brewer 31-48-0-345. Receiving — BC, Alston 2-39, Bordner 2-26, Phillips 1-24, Dudeck 1-11,

Callinan 1-8, Outlow 1-2; VT, Ford 7-75, Byrn 6-68, Malleck 5-30, Hodges 5-44, Rogers 4-70, Phillips 3-43, Stanford 1-15.

Tech Rallies to Knock Off No. 19 Duke



WALLACE WADE STADIUM • DURHAM, N.C. Nov. 15, 2014 • Attendance: 30,107

_									
Virg	inia Tech	0	7	3	7	_	17		
Duk	e	10	0	6	0	—	16		
D	(11:57 re 1st)	- FG Martin 36							
D	(8:06 re 1st)	- Snead 2 rush (Martin kick)							
VT	(9:49 re 2nd)	- For	- Ford 10 pass from Brewer (Slye kick)						
D	(8:47 re 3rd)	- FG	Martin	48					
D	(3:49 re 3rd)	- FG Martin 24							
VT	(0:00 re 3rd)	- FG Slye 35							
VT	(12:47 re 4th)	- Hodges 15 pass from Brewer (Slye kick)							

Team Stats	VT	D
First downs	16	23
Rushing yds.	49-145	41-141
Passing yds.	148	185
Return yds.	42	6
Passes	13-24-1	19-41-2
Punts-avg.	8-35.4	5-40.0
Fumbles-lost	3-0	4-1
Penalties-yds.	7-75	8-50
Time of poss.	29:57	30:03
Sacks by	4-35	6-62

Individual Totals

Rushing — VT, Coleman 20-95, Motley 3-36, Phillips 3-33, Newsome 2-13, Williams 5-6, Rogers 1-3, Team 1-(-2), Brewer 14-(-39); D, Snead 9-54, Powell 11-34, Boone 14-34, Wilson 6-18, Sirk 1-1. Passing — VT, Brewer 12-23-1-138, Hughes 1-1-0-10; D, Boone 18-40-2-181, Sirk 1-1-0-4.

Receiving — VT, Hodges 6-57, Ford 4-48, Phillips 1-19, Stanford 1-14, Trimble 1-10; D, Crowder 6-73, Blakeney 5-44, McCaffrey 3-47, Powell 2-14, Schneider 1-3, Barnes 1-(-6), Reeves 1-10.



Nov. 28, 2014 • Attendance: 60,431

3

3

VA

15

35-38

8-36.3

1-0

9-75

29:40

2-6

276

2

18-38-1 15-35-1

10

7 7

- FG Slye 22

- FG Frye 40

- FG Frve 21

BB&T FIELD									
Nov. 22, 2014	+ • Attend	dance:	27,8	520					
Virginia Tech	0	0	0	0	3	0	—	3	
Wake Forest	0	0	0	0	3	3	—	6	
WF (OT-1)	- FG	Weaver	r 49						
VT (OT-1)	- FG	Slye 28							
WF (OT-2)	- FG	Weaver	r 39						
Team Stats	VT	w	F	Indiv	idual T	otals			
First downs	17	1	5	Rush	ing — \	VT, Cole	man 1	8-98,	
Rushing yds.	39-111	42-7	4	Nev	vsome	5-10, N	lotley	2-9, R	ogers 2-4,
Passing yds.	143	16	o	Phil	lips 1-3	, Brewe	er 11-(-	-13); \	NF, Scott
Return yds.	36	10	o	1-2	6, Wort	ham 10	-25, R	obinso	on 14-23,
Passes	16-29-1	18-32-	1	Wo	lford 17	'-0 .			
Punts-avg.	9-36.9	9-44.	7	Pass	ing — ∖	T, Brew	ver Bre	wer 1	5-28-1-
Fumbles-lost	2-2	0-0	o	128	, Motle	y 1-1-0	-17; W	'F,	
Penalties-yds.	4-25	4-4	3	Wo	lford 18	8-32-1-1	60.		
Time of poss.	26:26	33:34	4	Rece	iving –	- VT, Fo	rd 5-37	7, Hoc	lges 4-39,
Sacks by	7-40	5-40	0	Phil	lips 3-3	3, Mall	eck 2-1	L5, By	rn 1-23,
				Nev	vsome	1-(-4); \	NF, Sei	rigne	6-74,
				Jam	les 6-29	, Scott	5-54, (Crump	o 1-3.

Hokies Down Cavs to Gain Bowl Eligibility LANE STADIUM/WORSHAM FIELD • BLACKSBURG, VA.

20

24

7

7

- Hodges 0 blocked punt return (Slye kick)

- Swanson 20 pass from Lambert (Frye kick)

Individual Totals

Ford 1-(-5).

Motley 0-2-0-0.

Rushing — VA, Parks 21-70, Mizzell

18-118, Rogers 8-39, Motley 8-28,

Passing - VA, Lambert 15-32-1-211,

Receiving — VA, Severin 4-82, Mizzell

1-2, Jennings 3-1, Shepherd 3-0, Johns

3-(-15), Lambert 4-(-20); VT, Coleman

Brewer 3-11, Newsome 1-8, Team 1-(-1),

Johns 3-6-0-65; VT, Brewer 15-33-1-235,

4-74, Swanson 3-34, Johnson 2-36, Parks

2-13, Jennings 1-23, Wingo-Reeves 1-10,

Levrone 1-4; VT, Phillips 5-73, Hodges 3-61, Ford 3-58, Byrn 3-27, Rogers 1-16.

- Dean 3 interception return (Frye kick) - Phillips 36 pass from Brewer (Slve kick)

- Hodges 9 pass from Brewer (Slye kick)

VT

21

235

20

40-198

8-36.4

3-2

8-71

30:20

4-38

0

REVIEW

(
7		

2014 MILITARY BOWL

J.C. Coleman set a new Virginia Tech bowl record for rushing yards and Joey Slye booted four field goals as the Virginia Tech football squad wrapped up the 2014 season with a 33-17 win over the University of Cincinnati to claim the Military Bowl at Navy-Marine Corps Memorial Stadium. The win gave the Hokies their seventh win of the season and assured them of their 22nd straight winning season.

Cincinnati got off to a hot start offensively, moving up and down the field, but could only convert its 300 yards of first-half offense into 10 points. Leading 13-10, the Hokies got the ball first in the second half and went right down the field as Michael Brewer hit tight end Ryan Malleck from 1-yard out to give Tech a 20-10 lead.

With the Bearcats on the move, Tech's defense swung the momentum to its side for good as linebacker Deon Clarke came blitzing up the middle to sack Gunnar Kiel. The ball popped loose and was scooped up by defensive tackle Nigel Williams. Williams rumbled 26 yards, but fumbled the ball and freshman Greg Stroman picked it up, returning it to the goal line before being driven into the end zone for a wild score.

Coleman was named MVP after running for 157 yards and a touchdown on 25 carries. The 157 yards set a new Tech bowl record for yards, surpassing Kevin Jones and Darren Evans, who each ran for 153 yards in a game.

Tech's defense allowed 489 yards of UC offense, but intercepted Kiel twice and clamped down in big situations to thwart drives.

Slye's four field goals tied the school record for made field goals in a bowl game. Justin Meyer hit four field goals in the 2012 Sugar Bowl against Michigan.

J.C. Coleman set a new Virginia Tech bowl record

when he ran for 157 yards in Tech's win over

Cincinnati in the Military Bowl.



Hokies Roll Past Cincinnati to Claim Military Bowl Title

NAVY-MARINE CORPS MEMORIAL STADIUM • ANNAPOLIS, MD. Dec. 27, 2014 • Attendance: 34,277

Cincin	nati	7	3	0	7	_	17	
Virgin	ia Tech	7	6	14	6	-	33	
UC	(5:47 re 1st)	- Mo	- Moore 31 pass from Kiel (Gantz kick)					
VT	(3:51 re 1st)	- Col	emar	n 1 rur	n (Slye k	ick)		
VT	(12:55 re 2nd)	- FG	- FG Slye 45					
UC	(0:36 re 2nd)	- FG	Gant	z 25				
VT	(0:00 re 2nd)	- FG	Slye 4	49				
VT	(13:20 re 4th)	- FG	Slye 3	38				
UC	(10:35 re 4th)	- Mo	- Moore 43 pass from Colosimo (Gantz kick)					
VT	(8:52 re 4th)	- FG	- FG Slye 33					
_	_							
Team	Stats	UC		VT	Indi	vidual Tot	als	

Team Stats	UC	VT
First downs	19	18
Rushing yds.	33-144	44-210
Passing yds.	345	124
Return yds.	0	84
Passes	18-37-2	15-25-1
Punts-avg.	5-42.2	5-39.2
Fumbles-lost	1-1	2-0
Penalties-yds.	7-73	4-35
Time of poss.	29:04	30:56
Sacks by	3-27	2-12

Rushing - UC, Colosimo 4-54, Boone 10-49, Moore 9-22, Washington 4-13, Kiel 6-6; VT, Coleman 25-157, Rogers 4-18, Brewer 5-17, Edmunds 4-11, Hodges 2-6, Stroman 2-4, Motley 2-(-1), Team 1-(-2). Passing — UC, Kiel 14-26-2-244, Colosimo

3-10-0-70, Washington 1-1-0-31; VT, Brewer 14-24-1-94, Ford 1-1-0-30. Receiving — UC, Washington 5-100, Moore 4-103. Chisum 2-39. McKav 2-35. Morrison 2-13, Boone 1-25, Gladney 1-24, Moore 1-6; VT, Ford 3-44, Byrn 3-13, Hodges 3-9, Malleck 2-4, Rogers 1-19, Edmunds 1-(-2), Brewer 1-30, Stroman 1-6.

J.C. Coleman

2014 SUPERLATIVES

INDIVIDUAL GAME HIGHS

Rushes	25	J.C. Coleman vs Cincinnati (Dec 27, 2014)
Yards Rushing	157	J.C. Coleman vs Cincinnati (Dec 27, 2014)
TD Rushes	1	J.C. Coleman vs William and Mary (Aug 30, 2014) Shai McKenzie vs William and Mary (Aug 30, 2014) Shai McKenzie vs William and Mary (Aug 30, 2014) Marshawn Williams at Ohio State (Sep 06, 2014) Michael Brewer vs Georgia Tech (Sep 20, 2014) Marshawn Williams vs Georgia Tech (Sep 20, 2014) Shai McKenzie vs Western Michigan (Sep 27, 2014) J.C. Coleman at North Carolina (Oct 04, 2014) Marshawn Williams at North Carolina (Oct 04, 2014) Michael Brewer vs Boston College (Nov 01, 2014) Marshawn Williams vs Boston College (Nov 01, 2014) J.C. Coleman vs Cincinnati (Dec 27, 2014)
Long Rush	42	Marshawn Williams vs Western Michigan (Sep 27, 2014)
Pass attempts	56	Michael Brewer vs East Carolina (Sep 13, 2014)
Pass completions	31	Michael Brewer vs Boston College (Nov 01, 2014)
Yards Passing	345	Michael Brewer vs Boston College (Nov 01, 2014)
TD Passes	3	Michael Brewer vs East Carolina (Sep 13, 2014)
Long Pass	50	Michael Brewer vs Virginia (Nov 28, 2014)
Receptions	8	Isaiah Ford vs Georgia Tech (Sep 20, 2014)
Yards Receiving	114	Isaiah Ford vs Georgia Tech (Sep 20, 2014)
TD Receptions	2	Isaiah Ford vs East Carolina (Sep 13, 2014)
Long Reception	50	Bucky Hodges vs Virginia (Nov 28, 2014)
Field Goals	4	Joey Slye vs Cincinnati (Dec 27, 2014)
Long Field Goal	49	Joey Slye vs Cincinnati (Dec 27, 2014)
Punts	9	A.J. Hughes at Wake Forest (Nov 22, 2014)
Punting Avg	46.3	A.J. Hughes vs William and Mary (Aug 30, 2014)
Long Punt	60	A.J. Hughes vs Boston College (Nov 01, 2014)
Punts inside 20	4	A.J. Hughes at North Carolina (Oct 04, 2014)
Long Punt Return	38	Greg Stroman at Pitt (10/16/14)
Long Kickoff Retur	n 58	Deon Newsome vs Miami (Oct 23, 2014)
Tackles	17	Chase Williams vs Georgia Tech (Sep 20, 2014)
Sacks	3.0	Ken Ekanem at North Carolina (Oct 04, 2014)
Tackles For Loss	4.0	Ken Ekanem at North Carolina (Oct 04, 2014)
Interceptions	2	Kyshoen Jarrett at Ohio State (Sep 06, 2014)

TEAM GAME HIGHS

Rushes	57	at North Carolina (Oct 04, 2014)
Yards Rushing	308	vs Western Michigan (Sep 27, 2014)
Yards Per Rush	6.6	vs Western Michigan (Sep 27, 2014)
TD Rushes	2	vs William and Mary (Aug 30, 2014)
		at Ohio State (Sep 06, 2014)
		vs Georgia Tech (Sep 20, 2014)
		at North Carolina (Oct 04, 2014)
		vs Boston College (Nov 01, 2014)
Pass attempts	56	vs East Carolina (Sep 13, 2014)
Pass completions	31	vs Boston College (Nov 01, 2014)
Yards Passing	345	vs Boston College (Nov 01, 2014)
Yards Per Pass	8.6	vs William and Mary (Aug 30, 2014)
TD Passes	3	vs East Carolina (Sep 13, 2014)
Total Plays	89	vs East Carolina (Sep 13, 2014)
Total Offense	488	vs William and Mary (Aug 30, 2014)
Yards Per Play	6.7	vs William and Mary (Aug 30, 2014)
Points	35	at Ohio State (Sep 06, 2014)
		vs Western Michigan (Sep 27, 2014)
Sacks By	7	at Ohio State (Sep 06, 2014)
		at Wake Forest (Nov 22, 2014)
First Downs	26	vs East Carolina (Sep 13, 2014)
		vs Western Michigan (Sep 27, 2014)
Penalties	12	vs Georgia Tech (Sep 20, 2014)
Penalty Yards	107	at Ohio State (Sep 06, 2014)
Turnovers	3	at Ohio State (Sep 06, 2014)
		vs Georgia Tech (Sep 20, 2014)
		vs Miami (Oct 23, 2014)
		at Wake Forest (Nov 22, 2014)
		vs Virginia (Nov 28, 2014)

Interceptions By	3	at Ohio State (Sep 06, 2014)
Punts	9	at Wake Forest (Nov 22, 2014)
Punting Avg	46.3	vs William and Mary (Aug 30, 2014)
Long Punt	60	vs Boston College (Nov 01, 2014)
Punts inside 20	4	at North Carolina (Oct 04, 2014)
Long Punt Return	38	at Pitt (10/16/14)
OPPONENT	r ind	IVIDUAL GAME HIGHS
Rushes	29	Duke Johnson, vs Miami (Oct 23, 2014)
Yards Rushing	249	Duke Johnson, vs Miami (Oct 23, 2014)
TD Rushes	2	Jarvion Franklin, vs Western Michigan (Sep 27, 2014)
		James Conner, at Pitt (10/16/14)
		Gus Edwards, vs Miami (Oct 23, 2014)
Long Rush	68	Myles Willis, vs Boston College (Nov 01, 2014)
Pass attempts	47	Shane Carden, vs East Carolina (Sep 13, 2014)
Pass completions	23	Shane Carden, vs East Carolina (Sep 13, 2014)
Yards Passing	427	Shane Carden, vs East Carolina (Sep 13, 2014)
TD Passes	3	Shane Carden, vs East Carolina (Sep 13, 2014)
Long Pass	58	J.T. Barrett, at Ohio State (Sep 06, 2014)
Receptions	8	Daniel Braverman, vs Western Michigan (Sep 27, 2014)
Yards Receiving	224	Cam Worthy, vs East Carolina (Sep 13, 2014)
TD Receptions	2	Chris Moore, vs Cincinnati (Dec 27, 2014)
Long Reception	58	Devin Smith, at Ohio State (Sep 06, 2014)
Field Goals	3	John Carpenter, vs William and Mary (Aug 30, 2014)
		Ross Martin, at Duke (Nov 15, 2014)
Long Field Goal	49	Mike Weaver, at Wake Forest (Nov 22, 2014)
Punts	9	Alex Kinal, at Wake Forest (Nov 22, 2014)
Punting Avg	52.0	Hunter Windmuller, vs William and Mary (Aug 30, 2014)
Long Punt	63	Cameron Johnston, at Ohio State (Sep 06, 2014)
Punts inside 20	5	Ryan Winslow, at Pitt (10/16/14)
Long Punt Return	18	Sherman Alston, vs Boston College (Nov 01, 2014)
Long Kickoff Retur		Darius Jennings, vs Virginia (Nov 28, 2014)
Tackles	14	Brandon Williams vs East Carolina (Sep 13, 2014)
		Quin Blanding, vs Virginia (Nov 28, 2014)
Sacks	2.5	Marquel Lee, at Wake Forest (Nov 22, 2014)
Tackles For Loss	3.0	Jeremy Cash, at Duke (Nov 15, 2014)
	2	Marquel Lee, at Wake Forest (Nov 22, 2014)
Interceptions	2	Josh Hawkins, vs East Carolina (Sep 13, 2014)
OPPONEN	ΓΤΕΑ	M GAME HIGHS
Rushes	53	vs Miami (Oct 23, 2014)
Yards Rushing	364	vs Miami (Oct 23, 2014)
Yards Per Rush	6.9	vs Miami (Oct 23, 2014)
TD Rushes	3	vs Miami (Oct 23, 2014)
Pass attempts	47	vs East Carolina (Sep 13, 2014)
Pass completions	23	vs East Carolina (Sep 13, 2014)
Vende Dessine	427	La Fast Caralina (Cara 12, 2014)

00 204 4

Rushes	53	vs Miami (Oct 23, 2014)
Yards Rushing	364	vs Miami (Oct 23, 2014)
Yards Per Rush	6.9	vs Miami (Oct 23, 2014)
TD Rushes	3	vs Miami (Oct 23, 2014)
Pass attempts	47	vs East Carolina (Sep 13, 2014)
Pass completions	23	vs East Carolina (Sep 13, 2014)
Yards Passing	427	vs East Carolina (Sep 13, 2014)
Yards Per Pass	9.3	vs Cincinnati (Dec 27, 2014)
TD Passes	3	vs East Carolina (Sep 13, 2014)
Total Plays	82	at Duke (Nov 15, 2014)
Total Offense	502	vs East Carolina (Sep 13, 2014)
Yards Per Play	7.0	vs Cincinnati (Dec 27, 2014)
Points	33	vs Boston College (Nov 01, 2014)
Sacks By	6	at Duke (Nov 15, 2014)
First Downs	23	at Duke (Nov 15, 2014)
Penalties	13	vs East Carolina (Sep 13, 2014)
Penalty Yards	114	vs East Carolina (Sep 13, 2014)
Turnovers	3	at Ohio State (Sep 06, 2014)
		at North Carolina (Oct 04, 2014)
		at Duke (Nov 15, 2014)
		vs Cincinnati (Dec 27, 2014)
Interceptions By	3	vs Georgia Tech (Sep 20, 2014)
Punts	9	at Wake Forest (Nov 22, 2014)
Punting Avg	52.0	vs William and Mary (Aug 30, 2014)
Long Punt	63	at Ohio State (Sep 06, 2014)
Punts inside 20	5	at Pitt (10/16/14)

vs Boston College (Nov 01, 2014)

Long Punt Return

18

2014 STATISTICS

RECORD & RESUL	TS OVE	RALL	HON	1E	AWAY	NE	UTRAL	
All Games	7-	6-0	3-4-	-0	3-2-0		1-0-0	
Conference	3-	5-0	1-3-	-0	2-2-0		0-0-0	
Non-Conference	4-	1-0	2-1-	-0	1-0-0		1-0-0	
Date	Opponen	t			Score	A	ttend	
Aug 30, 2014	WILLIAM AI	ND MARY	۲ <i>۱</i>	N	34-9		62722	
Sep 06, 2014	at #8 Ohio S	State	١	N	35-21		107517	
Sep 13, 2014	EAST CARO	lina		L	21-28		63267	
* Sep 20, 2014	GEORGIA TI	ECH		L	24-27		62318	
Sep 27, 2014	WESTERN N	1 /	N	35-17		59625		
* Oct 04, 2014	at North Ca	١	N	34-17		60000		
* 10/16/14	at Pitt			L	16-21		43125	
* Oct 23, 2014	MIAMI			L	6-30		64007	
* Nov 01, 2014	BOSTON CC	LLEGE		L	31-33	55729		
* Nov 15, 2014	at #19 Duke	2	١	N	17-16		30107	
* Nov 22, 2014	at Wake For	rest	L (2	OT)	3-6		27820	
* Nov 28, 2014	VIRGINIA		١	N	24-20		60431	
Dec 27, 2014	vs Cincinnat	ti	١	N	33-17		34277	
* indicates conferer	nce game							
SCORE BY QUARTE	ERS	1st	2nd	3rd	4th	от	Total	
Virginia Tech		73	76	51	110	3	313	
Opponents		74	68	25	89	6	262	

VT

OPP


RUSHING	GP	Att	Gain	Loss	Net	Avg	TD	Long	Avg/G
J.C. Coleman	13	107	560	27	533	5.0	3	38	41.0
Marshawn Williams	9	124	509	34	475	3.8	4	42	52.8
Shai McKenzie	5	53	279	10	269	5.1	3	39	53.8
Sam Rogers	13	32	146	6	140	4.4	0	17	10.8
Trey Edmunds	7	21	97	0	97	4.6	0	26	13.9
Joel Caleb	13	22	98	2	96	4.4	0	33	7.4
Deon Newsome	12	19	102	9	93	4.9	0	24	7.8
Brenden Motley	4	14	75	3	72	5.1	0	24	18.0
Cam Phillips	13	5	65	0	65	13.0	0	29	5.0
Derek Di Nardo	13	1	30	0	30	30.0	0	30	2.3
Bucky Hodges	13	7	20	0	20	2.9	0	5	1.5
Joshua Stanford	7	3	18	4	14	4.7	0	12	2.0
Jerome Wright	2	6	12	0	12	2.0	0	5	6.0
Demitri Knowles	12	1	7	0	7	7.0	0	7	0.6
Mark Leal	3	1	7	0	7	7.0	0	7	2.3
Greg Stroman	13	2	17	13	4	2.0	0	17	0.3
Daniel Dyer	9	1	0	0	0	0.0	0	0	0.0
Isaiah Ford	13	4	8	8	0	0.0	0	5	0.0
Michael Brewer	13	80	281	286	-5	-0.1	2	31	-0.4
Team	12	4	0	6	-6	-1.5	0	0	-0.5
Total	13	507	2331	408	1923	3.8	12	42	147.9
Opponents	13	484	2435	553	1882	3.9	15	68	144.8

TEAM STATISTICS	V I	OPP										~				
SCORING	313	262			Ľ		-EN	ISIV	E LE	AD	EK					
Points Per Game	24.1	20.2														
Points Off Turnovers	78	71														
FIRST DOWNS	261	216				Ta	ackles	s	Sacks	Pas	s Def		Fumb	les	-Blke	d-
Rushing	105	95		GP	Solo	Ast	Total	TFL/Yds	No-Yards	Int-Yds	BU	PD	Rcv-Yds	FF	Kick	Saf
Passing	130	105	Kyshoen Jarrett	13	52	36	88	3.0-13	0.5-3	3-35	5			1		
Penalty	26	16	Deon Clarke	13	30	44	74	11.0-64	5.0-40	1-0	1	11	1-0	1		
RUSHING YARDAGE	1923	1882	Chuck Clark	13	50	23	73	8.5-21	1.5-9	1-13	11	6				
Yards gained rushing	2331	2435	Chase Williams	9	33	39	72	9.0-51	3.5-35		2	16		1		
Yards lost rushing	408	553	Detrick Bonner	13	41	31	72	6.5-41	3.5-22	1-0	4	2		1		
Rushing Attempts	507	484	Dadi Nicolas	13	33	39	72	18.5-91	9.0-74	10	1	35	1-0	-	2	
Average Per Rush	3.8	3.9	Kendall Fuller	13	32	22	54	4.5-18	2.0-11	2-47	15		1-0	•	-	
Average Per Game	147.9	144.8	Andrew Motuapuaka		27	27	54	4.0-11	2.0-11	2-47	15	1	1-11	•	•	•
TDs Rushing	12	15	Ken Ekanem	12	26	27	53	14.5-83	9.5-72	•	1	19	1-11	1	•	•
PASSING YARDAGE	2826	2587	Donovan Riley	13	20 38	15	53	14.5-83	9.5-72	2-75	2	19	1-0	1	•	•
Comp-Att-Int	271-456-15	183-384-12	,							2-75 1-7		23	1-0	T	•	·
Average Per Pass	6.2	6.7	Corey Marshall	12	15	26	41	9.5-40	2.5-21	1-7	1			•	•	•
Average Per Catch	10.4	14.1	Nigel Williams	13	15	19	34	9.5-46	4.5-31		•	10	1-29	•	•	•
Average Per Game	217.4	199.0	Derek Di Nardo	13	21	9	30	5.0-20	3.0-17	1-51	1	6	2-45	•	•	•
TDs Passing	19	13	Sam Rogers	13	3	8	11	•	•	•	•	•	•	•	•	•
TOTAL OFFENSE	4749	4469	Luther Maddy	4	4	5	9	0.5-1	•	•	•	7	•	•	•	•
Total Plays	963	868	Ricky Walker	11	1	8	9	1.0-5		•		•	•	•	•	•
Average Per Play	4.9	5.1	Ronny Vandyke	13	5	3	8		•	•		•	•	1	•	
Average Per Game	365.3	343.8	Dewayne Alford	13	5	3	8	1.5-1						1		
KICK RETURNS: #-Yards	36-702	46-937	C.J. Reavis	12	4	4	8	0.5-1						1	1	
PUNT RETURNS: #-Yards	45-315	29-89	Woody Baron	12	1	6	7	1.0-1	0.5-1			2				
INT RETURNS: #-Yards	12-228	15-94	Joel Caleb	13	3	3	6									
KICK RETURN AVERAGE	19.5	20.4	Brandon Facyson	3	5	1	6				5					
PUNT RETURN AVERAGE	7.0	3.1	Mitchell Ludwig	8		5	5									
INT RETURN AVERAGE	19.0	6.3	Seth Dooley	13	3	2	5									
FUMBLES-LOST	21-11	19-10	Der'Woun Greene	9	1	3	4									
PENALTIES-Yards	98-770	91-768	Trey Edmunds	7	2	2	4									
Average Per Game	59.2	59.1	Deon Newsome	12	2	2	4						1-0			
PUNTS-Yards	83-3314	83-3527	Greg Stroman	13	2	1	3				1		0-12			
Average Per Punt	39.9	42.5	Anthony Shegog	6	1	2	3									
Net punt average	37.9	38.2	Bucky Hodges	13	2	_	2	-		-	-					
KICKOFFS-Yards	64-3841	57-3578	Jamieon Moss	13	-	2	2			•						
Average Per Kick	60.0	62.8	Sean Huelskamp	2	1	1	2	•	•	•	•	•	•	•	•	•
Net kick average	39.5	41.7	Melvin Keihn	13	1	1	2	•	•	•	•	•	•	•	•	•
TIME OF POSSESSION/Game	31:25	28:35	Desmond Frye	2	2	1	2	•	•	•	•	•	•	•	•	•
3RD-DOWN Conversions	83/213	57/198	Joey Slye	2 13	2	2	2	•	•	•	•	•	•	•	•	•
3rd-Down Pct	39%	29%			•	2	2	•	•	•	•	•	•	•	•	•
4TH-DOWN Conversions	7/14	5/18	Michael Brewer	13		2	-	•	•	•	•	•	·	•	•	·
4th-Down Pct	50%	28%	Daniel Dyer	9	1	·	1	•	•	•	•	•	•	•	•	•
SACKS BY-Yards	48-352	34-279	Eddie D'Antuono	13	1	·	1	•	•	•	•	•		•	•	•
MISC YARDS	0	7	Dahman McKinnon	6	1	÷	1	•	•	•	•	•	1-0	•	•	•
TOUCHDOWNS SCORED	36	30	Augie Conte	13	•	1	1	•	•	•	•	•	•	•	•	•
FIELD GOALS-ATTEMPTS	20-28	18-32	Joshua Stanford	7	1	•	1	•		•		•	•	•	•	•
ON-SIDE KICKS	0-2	0-2	Marshawn Williams	9	1		1				•			•	•	•
RED-ZONE SCORES	(42-48) 88%	(30-42) 71%	Cam Phillips	13	1		1									•
RED-ZONE TOUCHDOWNS	(25-48) 52%	(18-42) 43%	Josh Trimble	13	1		1									•
PAT-ATTEMPTS	(33-34) 97%	(28-30) 93%	Team	12												1
ATTENDANCE	428099	268569	Total	13	468	424	892	109-516	48-352	12-228	50	139	10-97	9	3	1
Games/Avg Per Game	7/61157	5/53714	Opponents	13	519	532	1051	86.0-420	34-279	15-94	47	49	11-12	15	3	
Neutral Site Games	,	1/34277														

TEAM STATISTICS


PASSING	G	E	Effic	Cmp-/	Att-Int	Pct	Yds	TD	Lng	Avg/G	TOTAL OFFENSE	(
Michael Brewer	13		7.35	262-	441-15	59.4	2692	18	50	207.1	Michael Brewer	1
Mark Leal Brenden Motley	3 4		5.20 0.93		6-9-0 1-3-0	66.7 33.3	77 17	1 0	15 17	25.7 4.2	J.C. Coleman Marshawn Williams	1
A.J. Hughes	13		4.00		1-1-0	100.0	10	0	10	0.8	Shai McKenzie	1
Isaiah Ford	13		2.00		1-1-0	100.0	30	0	30	2.3	Sam Rogers	1
Sam Rogers	13		0.00		0-0-0	0.0	0	0	0	0.0	Trey Edmunds	
Team	12		0.00	271	0-1-0	0.0	0	0	0	0.0	Joel Caleb	1
Total Opponents	13 13		8.66 9.17		456-15 384-12	59.4 47.7	2826 2587	19 13	50 58	217.4 199.0	Deon Newsome	1
Opponents	12	10	9.17	103-	504-12	47.7	2367	15	20	199.0	Brenden Motley	
RECEIVING		G	No.	Yd	s	Avg	TD	Long	g	Avg/G	Mark Leal Cam Phillips	1
Isaiah Ford		13	56	70	٩	12.7	6	3	-	54.5	Isaiah Ford	1
Willie Byrn		13	47	38		8.3	0	4		29.8	Derek Di Nardo	1
Bucky Hodges		13	45	52		11.7	7	50	0	40.5	Bucky Hodges	1
Cam Phillips		13	40	49	8	12.4	3	30	6	38.3	Joshua Stanford	-
Ryan Malleck		12	24	19		8.1	2	2		16.2	Jerome Wright	:
Sam Rogers		13	20	23		11.5	1	20		17.7	A.J. Hughes	13
Joshua Stanford		7 12	7 7	6 1		9.1 2.7	0 0	1	5 9	9.1 1.6	Demitri Knowles	1
Deon Newsome Joel Caleb		12	6	6		10.2	0	1		4.7	Greg Stroman Team	13
Marshawn William	s	9	4	1		4.5	Ő	14		2.0	Total	13
J.C. Coleman	0	13	4	-		-0.2	0		0	-0.1	Opponents	13
Demitri Knowles		12	3	5	5	18.3	0	3	8	4.6	opponents	-
Michael Brewer		13	2	3		17.5	0	30		2.7	FIELD GOALS FGM	-FGA
Trey Edmunds		7	2		5	-2.5	0		0	-0.7	Joey Slye	20-28
Greg Gadell		6	1	1		15.0	0	1		2.5	JOCY SIVE	20 20
Josh Trimble Greg Stroman		13 13	1 1	1	0 6	10.0 6.0	0 0	1	0 6	0.8 0.5	FG SEQUENCE	
Kalvin Cline		13 2	1		ь 3	6.0 3.0	0		ь 3	0.5	William and Mary	
Total		13	271	282		10.4	19	5		217.4	Ohio State	
Opponent		13	183	258		14.1	13	5		199.0	East Carolina	
											Georgia Tech	(-
PUNT RETURNS			No.		Yds		Avg	TD		Long	Western Michigan	
Greg Stroman			36		249		6.9	0		38	North Carolina	
Kyshoen Jarrett			6		62	1	10.3	0		35	Pitt	
Kendall Fuller			2		2		1.0	0		5	Miami	
C.J. Reavis			1 0		2 0		2.0 0.0	0 1		0 0	Boston College Duke	
Bucky Hodges Total			45		315		7.0	1		38	Wake Forest	
Opponents			29		89		3.1	0		18	Virginia	
								-			Cincinnati	(45
INTERCEPTIONS			No.		Yds		Avg	TD		Long	Numbers in (parenthe	eses) in
Kyshoen Jarrett			3		35		11.7	0		26	DUNTING	No
Donovan Riley			2		75		37.5	1		63	PUNTING	No.
Kendall Fuller Deon Clarke			2 1		47 0	4	23.5 0.0	1 0		47 0	A.J. Hughes	83
Corey Marshall			1		7		7.0	0		7	KICKOFFC	Na
Detrick Bonner			1		0		0.0	0		0	KICKOFFS	No.
Derek Di Nardo			1		51	5	51.0	0		51	Mitchell Ludwig	34
Chuck Clark			1		13	1	13.0	0		13	Joey Slye	27
											Michael Branthover	3
KICK RETURNS			No.		Yds		Avg	TD		Long	Total	64 57
Demitri Knowles			15		270		18.0	0		29	Opponents	57
Deon Newsome			11		219		19.9	0		58	ALL PURPOSE	G
J.C. Coleman			4		91		22.8	0		44		13
Der'Woun Greene Dewavne Alford			2 1		73 17		36.5 17.0	0		46 17	Isaiah Ford J.C. Coleman	13
Joel Caleb			1		0	_	0.0	0		0	Cam Phillips	13
Greg Stroman			1		18	1	18.0	0		18	Bucky Hodges	13
Wade Hansen			1		14		14.0	0		14	Marshawn Williams	9
Total			36		702	1	19.5	0		58	Willie Byrn	13
Opponents			46		937	2	20.4	0		44	Sam Rogers	13
	~				V-l-			TD		1	Demitri Knowles	12
FUMBLE RETURN	2		No.		Yds		Avg	TD		Long	Deon Newsome	12
Nigel Williams			1		29		29.0	0		26	Greg Stroman	13 5
Derek Di Nardo			1 1		45		45.0	0 1		45	Shai McKenzie Ryan Malleck	5 12
A	l		0		11 12	-	11.0 0.0	1		11 12	Joel Caleb	13
Andrew Motuapua	ka		0		97	3	32.3	2		45	Kyshoen Jarrett	13
Greg Stroman	ka		3				4.0	0		7	Trey Edmunds	7
Greg Stroman Total	ka		3 3		12			0			Derek Di Nardo	13
Greg Stroman	ka				12			0				13
Greg Stroman Total Opponents			3		P/						Joshua Stanford	7
Greg Stroman Total	TD			Kick		Rcv	 Pass	DXP	Saf	Points	Joshua Stanford Donovan Riley	7 13
Greg Stroman Total Opponents SCORING Joey Slye	TD	2	3 FGs 0-28	Kick 33-34	Rush 0-0	Rcv	Pass 0-0	DXP	0	Points 93	Joshua Stanford Donovan Riley Der'Woun Greene	7 13 9
Greg Stroman Total Opponents SCORING Joey Slye Bucky Hodges	TD 0 8	2	3 FGs 0-28 0-0	Kick 33-34 0-0	Rush 0-0 0-0	Rcv 0 1	Pass 0-0 0-0	DXP 0 0	0 0	Points 93 50	Joshua Stanford Donovan Riley Der'Woun Greene Brenden Motley	7 13 9 4
Greg Stroman Total Opponents SCORING Joey Slye Bucky Hodges Isaiah Ford	TD 0 8 6	2	3 FGs 0-28 0-0 0-0	Kick 33-34 0-0 0-0	Rush 0-0 0-0 0-0	Rcv 0 1 0	Pass 0-0 0-0 0-0	DXP 0 0 0	0 0 0	Points 93 50 36	Joshua Stanford Donovan Riley Der'Woun Greene	7 13 9
Greg Stroman Total Opponents SCORING Joey Slye Bucky Hodges Isaiah Ford Marshawn William	TD 0 8 6 5 4	2	3 FGs 0-28 0-0 0-0 0-0 0-0	Kick 33-34 0-0 0-0 0-0	Rush 0-0 0-0 0-0 0-0 0-0	Rcv 0 1 0 0	Pass 0-0 0-0 0-0 0-0	DXP 0 0 0 0 0 0	0 0 0 0	Points 93 50 36 24	Joshua Stanford Donovan Riley Der'Woun Greene Brenden Motley Kendall Fuller	7 13 9 4 13
Greg Stroman Total Opponents SCORING Joey Slye Bucky Hodges Isaiah Ford Marshawn William Cam Phillips	TD 0 8 6 5 4 3	2	3 FGs 0-28 0-0 0-0 0-0 0-0 0-0	Kick 33-34 0-0 0-0 0-0 0-0	Rush 0-0 0-0 0-0 0-0 0-0 0-0	Rcv 0 1 0 0 0	Pass 0-0 0-0 0-0 0-0 0-0	DXP 0 0 0 0 0 0	0 0 0 0	Points 93 50 36 24 18	Joshua Stanford Donovan Riley Der'Woun Greene Brenden Motley Kendall Fuller Michael Brewer	7 13 9 4 13 13
Greg Stroman Total Opponents SCORING Joey Slye Bucky Hodges Isaiah Ford Marshawn William	TD 0 8 6 5 4	2	3 FGs 0-28 0-0 0-0 0-0 0-0	Kick 33-34 0-0 0-0 0-0	Rush 0-0 0-0 0-0 0-0 0-0	Rcv 0 1 0 0	Pass 0-0 0-0 0-0 0-0	DXP 0 0 0 0 0 0	0 0 0 0	Points 93 50 36 24	Joshua Stanford Donovan Riley Der'Woun Greene Brenden Motley Kendall Fuller Michael Brewer Dewayne Alford	7 13 9 4 13 13 13
Greg Stroman Total Opponents SCORING Joey Slye Bucky Hodges Isaiah Ford Marshawn William Cam Phillips Shai McKenzie	TD 0 8 6 5 4 3 3	2	3 FGs 0-28 0-0 0-0 0-0 0-0 0-0 0-0	Kick 33-34 0-0 0-0 0-0 0-0 0-0 0-0	Rush 0-0 0-0 0-0 0-0 0-0 0-0 0-0 0-0	Rcv 0 1 0 0 0 0 0	Pass 0-0 0-0 0-0 0-0 0-0 0-0 0-0	DXP 0 0 0 0 0 0 0 0 0 0 0 0 0 0 0 0 0 0 0	0 0 0 0 0	Points 93 50 36 24 18 18	Joshua Stanford Donovan Riley Der'Woun Greene Brenden Motley Kendall Fuller Michael Brewer Dewayne Alford Greg Gadell Wade Hansen Chuck Clark	7 13 9 4 13 13 13 6 13 13
Greg Stroman Total Opponents SCORING Joey Slye Bucky Hodges Isaiah Ford Marshawn William Cam Phillips Shai McKenzie J.C. Coleman Ryan Malleck Michael Brewer	TD 0 8 6 3 3 3 2 2 2	2	3 FGs 0-28 0-0 0-0 0-0 0-0 0-0 0-0 0-0 0-	Kick 33-34 0-0 0-0 0-0 0-0 0-0 0-0 0-0 0-0 0-0 0-	Rush 0-0 0-0 0-0 0-0 0-0 0-0 0-0 0-0 0-0 0-	Rcv 0 1 0 0 0 0 0 0 0 0 0 0 0	Pass 0-0 0-0 0-0 0-0 0-0 0-0 0-0 0-0 1-1	DXP 0 0 0 0 0 0 0 0 0 0 0 0 0	0 0 0 0 0 0 0 0	Points 93 50 36 24 18 18 18 18 12 12	Joshua Stanford Donovan Riley Der'Woun Greene Brenden Motley Kendall Fuller Michael Brewer Dewayne Alford Greg Gadell Wade Hansen Chuck Clark Jerome Wright	7 13 9 4 13 13 13 6 13 13 2
Greg Stroman Total Opponents SCORING Joey Slye Bucky Hodges Isaiah Ford Marshawn William Cam Phillips Shai McKenzie J.C. Coleman Ryan Malleck Michael Brewer Andrew Motuapua	TD 0 8 6 3 3 3 2 2 ka 1	2	3 FGs 0-28 0-0 0-0 0-0 0-0 0-0 0-0 0-0 0-	Kick 33-34 0-0 0-0 0-0 0-0 0-0 0-0 0-0 0-0 0-0 0-	Rush 0-0 0-0 0-0 0-0 0-0 0-0 0-0 0-0 0-0 0-	Rcv 0 1 0 0 0 0 0 0 0 0 0 0 0 0	Pass 0-0 0-0 0-0 0-0 0-0 0-0 0-0 0-0 1-1 0-0	DXP 0 0 0 0 0 0 0 0 0 0 0 0 0 0	0 0 0 0 0 0 0 0 0 0 0	Points 93 50 36 24 18 18 18 18 12 12 6	Joshua Stanford Donovan Riley Der'Woun Greene Brenden Motley Kendall Fuller Michael Brewer Dewayne Alford Greg Gadell Wade Hansen Chuck Clark Jerome Wright Josh Trimble	7 13 9 4 13 13 13 6 13 13 13 2 13
Greg Stroman Total Opponents SCORING Joey Slye Bucky Hodges Isaiah Ford Marshawn William Cam Phillips Shai McKenzie J.C. Coleman Ryan Malleck Michael Brewer Andrew Motuapua Sam Rogers	TD 0 8 6 3 3 2 2 ka 1 1	2	3 FGs 0-28 0-0 0-0 0-0 0-0 0-0 0-0 0-0 0-	Kick 33-34 0-0 0-0 0-0 0-0 0-0 0-0 0-0 0-0 0-0 0-	Rush 0-0 0-0 0-0 0-0 0-0 0-0 0-0 0-0 0-0 0-	Rcv 0 1 0 0 0 0 0 0 0 0 0 0 0 0 0	Pass 0-0 0-0 0-0 0-0 0-0 0-0 0-0 0-0 1-1 0-0 0-0	DXP 0 0 0 0 0 0 0 0 0 0 0 0 0 0	0 0 0 0 0 0 0 0 0 0 0 0	Points 93 50 36 24 18 18 18 18 12 12 6 6 6	Joshua Stanford Donovan Riley Der'Woun Greene Brenden Motley Kendall Fuller Michael Brewer Dewayne Alford Greg Gadell Wade Hansen Chuck Clark Jerome Wright Josh Trimble Mark Leal	7 13 9 4 13 13 13 6 13 13 2 13 3
Greg Stroman Total Opponents SCORING Joey Slye Bucky Hodges Isaiah Ford Marshawn William Cam Phillips Shai McKenzie J.C. Coleman Ryan Malleck Michael Brewer Andrew Motuapua Sam Rogers Greg Stroman	TD 0 8 6 3 3 2 2 2 ka 1 1 1 1	2	3 FGs 0-28 0-0 0-0 0-0 0-0 0-0 0-0 0-0 0-	Kick 33-34 0-0 0-0 0-0 0-0 0-0 0-0 0-0 0-0 0-0 0-	P/ Rush 0-0	Rcv 0 1 0 0 0 0 0 0 0 0 0 0 0 0 0 0 0	Pass 0-0 0-0 0-0 0-0 0-0 0-0 0-0 0-0 1-1 0-0 0-0	DXP 0 0 0 0 0 0 0 0 0 0 0 0 0 0 0 0	0 0 0 0 0 0 0 0 0 0 0 0 0	Points 93 50 36 24 18 18 18 12 12 2 6 6 6 6	Joshua Stanford Donovan Riley Der'Woun Greene Brenden Motley Kendall Fuller Michael Brewer Dewayne Alford Greg Gadell Wade Hansen Chuck Clark Jerome Wright Josh Trimble Mark Leal Corey Marshall	7 13 9 4 13 13 13 6 13 13 2 13 3 12
Greg Stroman Total Opponents SCORING Joey Slye Bucky Hodges Isaiah Ford Marshawn William Cam Phillips Shai McKenzie J.C. Coleman Ryan Malleck Michael Brewer Andrew Motuapua Sam Rogers Greg Stroman Kendall Fuller	TD 0 8 6 3 3 3 2 2 2 ka 1 1 1 1 1	2	3 FGs 0-28 0-0 0-0 0-0 0-0 0-0 0-0 0-0 0-	Kick 33-34 0-0 0-0 0-0 0-0 0-0 0-0 0-0 0-0 0-0 0-	P/ Rush 0-0 0-0 0-0 0-0 0-0 0-0 0-0 0-0 0-0 0-	Rcv 0 1 0 0 0 0 0 0 0 0 0 0 0 0 0 0 0 0	Pass 0-0 0-0 0-0 0-0 0-0 0-0 0-0 1-1 0-0 0-0	DXP 0 0 0 0 0 0 0 0 0 0 0 0 0 0 0 0 0 0 0	0 0 0 0 0 0 0 0 0 0 0 0 0 0 0	Points 93 50 24 18 18 12 12 6 6 6 6 6 6	Joshua Stanford Donovan Riley Der'Woun Greene Brenden Motley Kendall Fuller Michael Brewer Dewayne Alford Greg Gadell Wade Hansen Chuck Clark Jerome Wright Josh Trimble Mark Leal Corey Marshall Kalvin Cline	7 13 9 4 13 13 13 6 13 13 2 13 3 12 2
Greg Stroman Total Opponents SCORING Joey Slye Bucky Hodges Isaiah Ford Marshawn William Cam Phillips Shai McKenzie J.C. Coleman Ryan Malleck Michael Brewer Andrew Motuapua Sam Rogers Greg Stroman	TD 0 8 6 3 3 2 2 2 ka 1 1 1 1	2	3 FGs 0-28 0-0 0-0 0-0 0-0 0-0 0-0 0-0 0-	Kick 33-34 0-0 0-0 0-0 0-0 0-0 0-0 0-0 0-0 0-0 0-	P/ Rush 0-0	Rcv 0 1 0 0 0 0 0 0 0 0 0 0 0 0 0 0 0	Pass 0-0 0-0 0-0 0-0 0-0 0-0 0-0 0-0 1-1 0-0 0-0	DXP 0 0 0 0 0 0 0 0 0 0 0 0 0 0 0 0	0 0 0 0 0 0 0 0 0 0 0 0 0	Points 93 50 36 24 18 18 18 12 12 2 6 6 6 6	Joshua Stanford Donovan Riley Der'Woun Greene Brenden Motley Kendall Fuller Michael Brewer Dewayne Alford Greg Gadell Wade Hansen Chuck Clark Jerome Wright Josh Trimble Mark Leal Corey Marshall	7 13 9 4 13 13 13 6 13 13 2 13 3 12
Greg Stroman Total Opponents Joey Slye Bucky Hodges Isaiah Ford Marshawn William Cam Phillips Shai McKenzie J.C. Coleman Ryan Malleck Michael Brewer Andrew Motuapua Sam Rogers Greg Stroman Kendall Fuller Donovan Riley	TD 0 8 6 3 3 3 2 2 2 ka 1 1 1 1 1 1	2	3 FGs 0-28 0-0 0-0 0-0 0-0 0-0 0-0 0-0 0-	Kick 33-34 0-0 0-0 0-0 0-0 0-0 0-0 0-0 0-0 0-0 0-	P/ Rush 0-0	Rcv 0 1 0 0 0 0 0 0 0 0 0 0 0 0 0	Pass 0-0 0-0 0-0 0-0 0-0 0-0 0-0 1-1 0-0 0-0	DXP 0 0 0 0 0 0 0 0 0 0 0 0 0 0 0 0 0 0 0	0 0 0 0 0 0 0 0 0 0 0 0 0 0 0 0	Points 93 50 24 18 18 12 12 6 6 6 6 6 6 6 6 6	Joshua Stanford Donovan Riley Der'Woun Greene Brenden Motley Kendall Fuller Michael Brewer Dewayne Alford Greg Gadell Wade Hansen Chuck Clark Jerome Wright Josh Trimble Mark Leal Corey Marshall Kalvin Cline C.J. Reavis	7 13 9 4 13 13 13 6 13 13 2 13 3 12 2 12

OFFENSE	G	5 P	Plays	Rush	Pa	ass	Total	Avg/G	00
el Brewer	13	3	521	-5	26	92	2687	206.7	Ę
eman	13		107	533		0	533	41.0	0
awn Williams	; <u>(</u>) -	124	475 269		0 0	475	52.8 53.8	
cKenzie ogers	13		53 32	140		0	269 140	53.8 10.8	
Imunds	-		21	97		0	97	13.9	1.1
leb	13		22	96		0	96	7.4	
lewsome	12		19	93		0	93	7.8	
en Motley eal	4		17 10	72 7		17 77	89 84	22.2 28.0	
nillips	13		5	65		0	65	5.0	β
Ford	13		5	0		30	30	2.3	Ú,
Di Nardo	13	3	1	30		0	30	2.3	07
Hodges	13		7	20		0	20	1.5	
Stanford	2		3	14 12		0	14	2.0	
e Wright ghes	13		6 1	12		0 10	12 10	6.0 0.8	
i Knowles	12		1	7		0	7	0.6	
troman	13		2	4		0	4	0.3	
	12		5	-6	20	0	-6	-0.5	S
al Donents	13 13		963 868	1923 1882		26 87	4749 4469	365.3 343.8	Ū.
									ð
GOALS FG		Pct	01-19	20-29	30-39	40-49	50-99	Lg Blk	T
ye	20-28	71.4	0-0	10-10	6-8	4-6	0-4	49 2	
QUENCE		-	ia Tech			NENTS			
n and Mary		(2	20),(27)		(36),(29)				
tate Irolina			46 52			40,27 37			
a Tech	14	42),(33),			(43)	,30,(24)			S
n Michigan	(-		,53,(27)		(+3)	(36),24)			0 U
Carolina		(27),	43,(22)			(20)			15
		(42),(2	24),(21)			38			Services
College			-		1	(28)			Ň
College			(27),30 (35)	(36	() (,51,(48)	19),(44) .(24).40			
orest			(28),53		2,37,37,(
9			(22),51			,48,(21)			1
nati	(45	5),(49),(3	38),(33)			51,(25)			
ers in (parent	heses) ind	dicate fi	eld goal v	vas made	2.				
NG	No.	Yds	Avg	Long	тв	FC	120	Blkd	S
ghes	83	3314	39.9			20		13	1
-									REVIEV
FFS	No.	Yds	Avg			Retn	Net	YdLn	
ll Ludwig ve	34 27	2042 1626	60.1 60.2						
el Branthover		173	57.7	1					
al	64	3841	60.0			937	39.5	25	
onents	57	3578	62.8	20	2	702	41.7	23	
JRPOSE	G	Rush	Rec	PR	KOR	IR	Tot	Avg/G	>
Ford	13	0	709	0	() (0 709	54.5	Ō
eman	13	533	-1	0			0 623	47.9	St
nillips	13	65	498	0	C		0 563	43.3	Ĩ
Hodges	13	20	526	0	0		0 546	42.0	
awn Williams		475	18	0	(0 493	54.8	
Byrn ogers	13 13	0 140	388 230	0	0		0 388 0 370	29.8 28.5	
i Knowles	12	140	230	0	270		0 332	28.5	
lewsome	12	93	19	0	219		0 331	27.6	
troman	13	4	6	249	18		0 277	21.3	
cKenzie	5	269	0	0	(0 269	53.8	S
1alleck leb	12 13	0 96	195 61	0	0		0 195 0 157	16.2 12.1	2
n Jarrett	13	90	0	62	(7.5	
Imunds	7	97	-5	0	(0 92	13.1	
Di Nardo	13	30	0	0	0) 5	1 81	6.2	
Stanford	7	14	64	0	0		0 78	11.1	
an Riley oun Greene	13 9	0 0	0	0 0	0 73		5 75 0 73	5.8 8.1	1.1
n Motley	9 4	72	0	0	/3		0 73	8.1 18.0	
l Fuller	13	0	0	2	(3.8	
el Brewer	13	-5	35	0	C) (0 30	2.3	1.5
ne Alford	13	0	0	0	17		0 17	1.3	R
adell	6 12	0 0	15 0	0	0 14		0 15 0 14	2.5	\forall
Hansen Clark	13 13	0	0	0	14			1.1 1.0	
Wright	2	12	0	0	0		0 12	6.0	
imble	13	0	10	0	C) (0 10	0.8	
eal	3	7	0	0	0		0 7	2.3	
Marshall Cline	12 2	0 0	0 3	0 0	0		77 3	0.6 1.5	
avis	12	0	3 0	2	0		0 2	0.2	
-	12	-6	0	0	C		0 -6	-0.5	
al	13	1923	2826	315	702			461.1	
onents	13	1882	2587	89	937	7 94	4 5589	429.9	ledi
								100	\sum



HISTORY AND RECORDS

SCORING



TEAM SCORING RECORDS

MOST POIN	15 SCORED	
Game 77	vs. Akron (since 1950)	1995
99	vs. Emory & Henry (all-time)	1919
Season 474		2010
MOST TOUC	CHDOWNS	
Game 11	vs. Akron	1995
Season 61		2003
MOST POIN	TS BY KICKING	
Game 18	vs. Vanderbilt	1989
Season 116		2010
EXTRA POIN	NTS ATTEMPTED	
Como 10	VC VMI	1066

Game	10	vs. VMI 1966	
		vs. Akron 1995	
Season	61		

EXTRA POINTS MADE

Game	10	vs. VMI1966
Season	58	

MOST TWO-POINT CONVERSIONS

Game	4	vs. Richmond	1959
Season	7		1958

INDIVIDUAL SCORING

MOST PC	11112	SCORED
Game	36	tb Tommy Francisco vs. VMI 1966
Season	168	tb Lee Suggs2000
Career	371	pk Shayne Graham 1996-99

MOST TOUCHDOWNS

Game	6	tb Tommy Francisco vs. VM	I1966
Season	28	tb Lee Suggs	2000
Career	56	tb Lee Suggs	. 1999-02

MOST POINTS BY KICKING

Game	18	Mickey Thomas vs. Vanderbilt 1989
Season	116	Chris Hazley2010
Career	371	Shayne Graham 1996-99

	OINTS	ATTEMPTED	
Game	10	Jon Utin vs. VMI	1966
Season	57	Shayne Graham	1999
		Carter Warley	2000 & 2003
Career	195	Carter Warley	2000-03

EXTRA POINTS MADE

Game	10	Jon Utin vs. VMI1966		
Season	56	Shayne Graham1999		
		Carter Warley2000		
Career	190	Carter Warley 2000-03		
FIELD GOALS ATTEMPTED				
Game	6	Wayne Latimer vs. Florida St 1973		
		Mickey Thomas vs. Vanderbilt 1989		
		Atle Larsen vs. Miami1995		
Season	32	Shayne Graham1998		
Career	93	Shayne Graham 1996-99		

FIELD GOALS MADE

Game	6	Mickey Thomas vs.	/anderbilt1989
Season	23	Dustin Keys	2008
Career	68	Shayne Graham	1996-99

MOST CONSECUTIVE FIELD GOALS MADE


Season	21	Chris Hazley	2010
Career	22	Brandon Pace	. 2005-06

MOST CONSECUTIVE PAT KICKS MADE

100 Carter Warley 2000-02

CAREER SCORING LEADERS

Pos.	Name	Yrs. Played			FGs	ТР
k	Shayne Graham					
tb	Lee Suggs					
pk	Brandon Pace					
pk	Carter Warley					
pk	Ryan Williams	. 1991-94	0	137	39	254
pk	Chris Kinzer					
pk	Cody Journell	.2010-13	0	101	44	233
pk	Don Wade	. 1981-84	0	98	42	224
tb	Kevin Jones	.2001-03	35			210
tb	Branden Ore					
tb	Ryan Williams	.2009-10	32			192
rb	James Barber					
tb	Cyrus Lawrence	. 1979-82	30			180
rb	Roscoe Coles					
tb	Ken Oxendine	. 1994-97	27			162
tb	Tony Kennedy	. 1989-92	26	1		158
wr	André Davis	. 1998-01	26			156
tb	Maurice Williams	. 1983-86	25			150
tb	Dwayne Thomas	. 1992-95	25			150
tb	David Wilson					
pk	Wayne Latimer	. 1973-75	0	72	25	147
tb	Terry Smoot	. 1967-69	24			144
qb	Logan Thomas	.2010-13	24			144
se	Antonio Freeman					
qb	Tyrod Taylor	. 2007-10	23			138
pk	Mickey Thomas	. 1989-91	0		31	137
qb	Bob Schweickert					
tb	Tommy Francisco	. 1964-66	22	1		134
fb	Sonny Utz	. 1962-64	22			132
tb	Eddie Hunter					
th	Darren Evans	2009 10	22			122



YEAR-BY-YEAR SCORING LEADERS


Dickie Beard Jack Williams				
	5			30
				30
Dickie Beard	4	15		39
Don Divers	7			42
Leo Burke	7			42
Jimmy Lugar	8			48
Barry Frazee	3	13	1	34
Pat Henry	7	1		44
Alger Pugh	11			66
Terry Strock	7			42
Terry Strock	3			18
Warren Price	3			18
Bob Schweickert.	5			30
Sonny Utz	10			60
Sonny Utz	11			66
Tommy Francisco	14			84
Jon Utin	0	17	10	47
Jack Simcsak	0	24	9	51
Terry Smoot	12			72
	Don Divers Leo Burke Barny Frazee Pat Henry Alger Pugh Terry Strock Terry Strock Bob Schweickert. Sonny Utz Bobby Owens Tommy Francisco Jon Utin Jack Simcsak Perry Tiberio	Don Divers	Don Divers	Don Divers 7 Leo Burke 7 Jimmy Lugar 8 Barry Frazee 3 13 1 Pat Henry 7 1 Alger Pugh 11 Terry Strock 7 7 1 Alger Pugh 11 Terry Strock 7 7 1 Alger Pugh 10 Sonny Utz 10 Sonny Utz 11 Bobby Owens 7 7 Tommy Francisco 14 Jon Utin 0 17 10 Jack Simcsak 0 24 9 7 Perry Tiberio 12 Perry Tiberio 10 James Barber 9 9 10

Year			EPK/other		
1972	James Barber	13			78
1973	Wayne Latimer	0	22	13	61
1974	Bruce Arians	11	1		68
1975	Roscoe Coles	10			60
1976	Roscoe Coles	9	1		56
1977	David Lamie	8			48
1978	Kenny Lewis	10			60
1979	Cyrus Lawrence	9			54
1980	Cyrus Lawrence	8			48
	Sidney Snell	8			48
1981	Don Wade				
1982	Don Wade	0	14	9	41
1983	Don Wade	0	37	8	61
1984	Don Wade	0	24	12	60
1985	Maurice Williams	9			54
1986	Chris Kinzer	0	27	22	93
1987	Chris Kinzer	0	23	8	47
1988	Chris Kinzer	0	20	12	56
1989	Mickey Thomas	0	14	21	77
1990	Mickey Thomas	0	29	10	59
1991	Tony Kennedy				
1992	Ryan Williams	0		12	64

Year	Player	TDs	EPK/other	FGs TF	2
1993	Dwayne Thomas				
1994	Ryan Williams	0	27	1778	3
1995	Atle Larsen	0	33	1269	Э
1996	Ken Oxendine	13		78	3
1997	Shayne Graham	0	35	1992	2
1998	Shayne Graham	0	37	22103	3
1999	Shayne Graham	0	56	1710	7
2000	Lee Suggs	28		168	3
2001	Carter Warley	0		117	7
2002	Lee Suggs	24		144	4
2003	Kevin Jones	21		126	ŝ
2004	Brandon Pace	0	43	21106	ŝ
2005	Brandon Pace	0	51	19108	3
2006	Branden Ore	17			2
2007	Jud Dunlevy	0	45	2110	8
2008	Dustin Keys	0	32	23101	L
2009	Ryan Williams	22			2
2010	Chris Hazley	0	53	21116	5
2011	Cody Journell	0	43	1485	5
2012	Cody Journell	0	34	2094	1
2013	Trey Edmunds				
2014	Joey Slye	0	33	93	3

HIGHEST SCORING TEAMS

Year	Pts.	Avg.	Year	Pts.	Avg.
1999	455	41.4	2004	400	30.8
2000	443	40.3	2002	429	30.6
1993	400	36.4	1905	305	30.5
2003	460	35.4	1995	321	29.2
2010	474	33.9	1997	321	29.2
2005	440	33.8	2007	402	28.7
2001	359	32.6	2011	391	27.9
2009	414	31.8	1972	307	27.9
1996	349	31.7	1994	304	27.6
1998	343	31.2	1983	301	27.4



TECH IN THE NCAA RECORD BOOK

CURRENT INDIVIDUAL RECORD HOLDERS

GAME Most Yards on Interception Returns Ashley Lee, 182 vs. Vanderbilt, 1983

Highest Average Gain Per Interception Ashley Lee, 91.0 vs. Vanderbilt, 1983

Most Field Goals Made by a Freshman Mickey Thomas, 6 vs. Vanderbilt, 1989

SEASON

Most Games Scoring a Touchdown Lee Suggs, 14, 2002 (nationally tied)

CAREER Most Consecutive Games Scoring a Touchdown Lee Suggs, 27, 2001-2003

STATISTICAL CHAMPIONS

TEAM

Total Defense 2005 – 1. Virginia Tech, 247.6 ypg. 2006 – 1. Virginia Tech, 219.46 ypg.

Scoring Defense 1983 – 1. Virginia Tech, 8.3 ppg. 1999 – 1. Virginia Tech, 10.5 ppg. 2006 – 1. Virginia Tech, 11.0 ppg.

Rushing Defense 1982 – 1. Virginia Tech, 49.5 ypg. 1983 – 1. Virginia Tech, 69.4 ypg. 1995 – 1. Virginia Tech, 77.4 ypg. Pass Defense 2006 – 1. Virginia Tech, 128.23 ypg.

Scoring Offense 1999 – 1. Virginia Tech, 41.4 ppg.

Passing 1972 – 1. Virginia Tech, 304.4 ypg.

Punt Return Yards 2000 – 1. Virginia Tech, 18.23

Interceptions 2002 – 1. Virginia Tech, 24

Turnover Margin 2010 – 1. Virginia Tech, 1.36 pg (+19)

INDIVIDUAL **Total Offense** 1972 - 1. Don Strock, 288.2 ypg.

Passing 1972 – 1. Don Strock, 3,243 yds.

Scoring 2000 - 1. Lee Suggs, 15.27 ppg.

Field Goals 1986 - 1. Chris Kinzer, 2.0 pg.

Punt Returns 1991 – 1. Bo Campbell, 18.2 ypr.

Passing Efficiency 1999 – 1. Michael Vick, 180.4

Interceptions 2010 - 1. Jayron Hosley, .69 pg (9)

RUSHING



INDIVIDUAL RUSHING

MOSTR	USHE	5
Game	42	tb Cyrus Lawrence vs. Memphis St 1981
Season	325	tb Cyrus Lawrence 1981
Career	843	tb Cyrus Lawrence1979-82

MOST NET YARDS

Game	253	tb Darren Evans vs. Maryland200	08
Season 1	1709	tb David Wilson202	11
Career 3	3767	tb Cyrus Lawrence1979-8	82

MOST TOUCHDOWNS SCORED RUSHING

Game	6	tb Tommy Francisco vs. VMI	
Season	27	tb Lee Suggs	2000
Career	53	tb Lee Suggs	1999-02

HIGHEST YARDS-PER-CARRY AVERAGE

Season	6.3	tb André Kendrick.	
(min. 100) carrie	es)	
Career	5.76	tb David Wilson	2009-11
(min. 300) carrie	es)	

TEAM RUSHING

RUSHING ATTEMPTS					
Game Most:	87 vs. Wake Forest1975				
Fewest:	17 vs. Virginia1994				
Season Most:	7281975				

MOST NET YARDS GAINED RUSHING

Game	500	vs. Pittsburgh1993
Season	3076	

MOST TOUCHDOWNS SCORED RUSHING

Game	8	vs. Akron1995
Season	46	

MOST F	IRST	DOWNS RUSHING	
Game	25	vs. South Carolina	1974
Season	171		1970


SINGLE-SEASON 1,000-YARD RUSHERS

Name	Year	Carries	Yards
David Wilson	2011	290	1709
Ryan Williams	2009	293	1655
Kevin Jones	2003	281	1647
Cyrus Lawrence	1981	325	1403
Lee Suggs	2002	257	1325
Darren Evans	2008	287	1265
Cyrus Lawrence	1980	271	1221
Lee Suggs	2000	222	1207
Branden Ore	2006	241	1137
Dwayne Thomas	1993	214	1130
Roscoe Coles	1976	209	1119
Shyrone Stith	1999	226	1119
Roscoe Coles	1975	194	1045
Phil Rogers	1973	175	1036
Maurice Williams	1986	166	1029
Kenny Lewis	1978	184	1020

YEAR-BY-YEAR RUSHING LEADERS

Year	Player		Net Yds. TDs
1952	Don Welsh		
1953	Dickie Beard		
1954	Dickie Beard		
1955	Dickie Beard		
1956	Bobby Wolfenden.		
1957	Corbin Bailey		
1958	Pat Henry		
1959	Alger Pugh		
1960	Warren Price		
1961	Warren Price		
1962	Gerald Bobbitte		
1963	Bob Schweickert		
1964	Sonny Utz		
1965	Bobby Owens	146	526 7
1966	Tommy Francisco	203	753 13
1967	Terry Smoot	68	356 4
1968	Terry Smoot		
1969	Terry Smoot	246	940 11
1970	Perry Tiberio	184	764 8
1971	James Barber	93	501 9
1972	James Barber	186	624 13
1973	Phil Rogers	175	1036 1
1974	Phil Rogers	153	663 7
1975	Roscoe Coles	194	1045 10
1976	Roscoe Coles	209	1119 9
1977	Roscoe Coles		
1978	Kenny Lewis	184	1020 10
1979	Cyrus Lawrence	177	791 9
1980	Cyrus Lawrence	271	1221 8
1981	Cyrus Lawrence	325	1403 8
1982	Billy Hite	145	622 3
1983	Otis Copeland	158	7097

Year	Player	Carries	Net Yds.	TD
1984	Maurice Williams	149	574	6
1985	Maurice Williams	167	936	9
1986	Maurice Williams	166	1029	6
1987	Jon Jeffries	125	599	3
1988	Ralph Brown	140	514	4
1989	Vaughn Hebron	134	584	1
1990	Vaughn Hebron	133	640	3
1991	Tony Kennedy	143	684	10
1992	Vaughn Hebron	105	579	5
1993	Dwayne Thomas	214	1130	11
1994	Dwayne Thomas	142	655	5
1995	Dwayne Thomas	167	673	7
1996	Ken Oxendine	150	890	13
1997	Ken Oxendine	237	904	8
1998	Lamont Pegues	178	745	7
1999	Shyrone Stith	226	1119	13
2000	Lee Suggs	222	1207	27
2001	Kevin Jones	175	957	5
2002	Lee Suggs	257	1325	22
2003	Kevin Jones	281	1647	21
2004	Mike Imoh	158	720	6
2005	Cedric Humes	162	752	11
2006	Branden Ore	241	1137	16
2007	Branden Ore	276	992	9
2008	Darren Evans	287	1265	11
2009	Ryan Williams	293	1655	21
2010	Darren Evans	151	854	11
2011	David Wilson	290	1709	9
2012	Logan Thomas	174	524	9
2013	Trey Edmunds	166	675	10
2014	J.C. Coleman	107	533	3




100-YARD+ RUSHING GAMES

No.	Pos.	Player	Best		Year
16	tb	Cyrus Lawrence	. 202 vs.	Virginia	1981
15	tb	Kevin Jones	. 241 vs.	Pittsburgh	2003
14	rb	Roscoe Coles	. 214 vs.	Tulsa	1976
12	tb	David Wilson			
11	tb	Eddie Hunter			
11	tb	Ken Oxendine			
11	tb	Lee Suggs			
11	tb	Ryan Williams		-	
10	tb	Kenny Lewis			
9	rb-qb	Phil Rogers			
9	tb	Branden Ore			
8	tb	Terry Smoot			
8	tb tb	Maurice Williams			
8 7	hb	Shyrone Stith James Barber			
7	tb	Vaughn Hebron			
7	tb	Dwayne Thomas		•	
6	qb	Bob Schweickert		•	
6	fb	Mickey Fitzgerald			
6	qb	Tyrod Taylor			
5	tb	Cedric Humes		-	
5	tb	Darren Evans			
4	fb	Sonny Utz			
4	tb	Jon Jeffries	. 160 vs.	Cincinnati	1987
4	tb	Tony Kennedy	. 133 vs.	East Carolina	1991
4	tb	Lamont Pegues	. 166 vs.	Temple	1998
4	qb	Michael Vick	. 210 vs.	Boston College	2000
3	tb	Mike Imoh	. 243 vs.	North Carolina	2004
3	tb	Perry Tiberio			
3	tb	Tommy Francisco			
3	tb	J.C. Coleman			
2	hb	Alger Pugh			
2	fb	Ken Edwards			
2	fb	Paul Adams			
2 2	tb tb	Johnnie Edmonds Otis Copeland			
2	tb	Desmar Becton			
2	tb	Ralph Brown			
2	qb	Al Clark			
2	fb-tb	Marcus Parker			
2	tb	Keith Burnell			
2	qb	Bryan Randall		_	
2	qb	Logan Thomas	. 124 vs.	Miami	2012
2	tb	Trey Edmunds	. 132 vs.	Alabama	2013
2	tb	Marshawn Williams	. 119 vs.	Western Michigan	2014
1	hb	Dickie Longerbeam	. 164 vs.	Virginia	1965
1	qb	Bobby Owens	. 158 vs.	VMI	1965
1	qb	Tommy Stafford			
1	fb	George Constantinides	. 117 vs.	Richmond	1967
1	tb	Rich Matijevich			
1	fb	George Heath			
1	qb	David Lamie			
1	qb	Steve Casey			
1	qb fb	Mark Cox			
1 1	fb fb	Earnie Jones Phil Bryant			
1	tb	Tommy Edwards			
1	tb	André Kendrick			
1	qb	Marcus Vick			
1	tb	Shai McKenzie			
_					

THREE 100+ PERFORMANCES IN SAME GAME:

TWO 100+ PERFORMANCES IN SAME GAME:

Schweickert (204) & Utz (132) vs. Richmond	1963
Smoot (147) & Matijevich (119) vs. Wm. & Mary	1969
Tiberio (170) & Edwards (105) vs. Duke	1969
Barber (138) & Rogers (136) vs. Virginia	1973
Rogers (155) & Barber (124) vs. Florida State	1973
Coles (135) & Rogers (128) vs. Auburn	
Adams (113) & Coles (104) vs. Virginia	
Rogers (143) & Adams (109) vs. VMI	
Lewis (120) & Fitzgerald (112) vs. Wake Forest	
Lewis (161) & Fitzgerald (115) vs. Appalachian St	
Lewis (108) & Lawrence (103) vs. Wm. & Mary	1979
Lawrence (169) & Edmonds (105) vs. James Madison	
Hunter (160) & Becton (114) vs. VMI	



CAREER RUSHING LEADERS

Pos.	Name	Yrs. Played Ca	rries Tot	. Yds
tb	Cyrus Lawrence	1979-82	843	376
tb	Kevin Jones	2001-03	616	347
rb	Roscoe Coles	1974-77	656	3459
tb	Maurice Williams	1983-86	550	2983
tb	Branden Ore			
tb	Lee Suggs			
tb	Dwayne Thomas	1992-95	576	269
tb	David Wilson	2009-11	. 462	2662
tb	Ken Oxendine	1994-97	526	264
tb	Eddie Hunter	1983-86	466	2523
rb-qb	Phil Rogers	1973-75	528	2463
tb	Vaughn Hebron	1989-92	481	232
tb	Shyrone Stith	1996-99	448	229
tb	Tony Kennedy	1989-92	535	225
qb	Tyrod Taylor	2007-10	501	219
tb	Ryan Williams	2009-10	. 403	213
tb	Darren Evans	2008-10	. 438	211
tb	Terry Smoot	1967-69	510	211
rb	James Barber	1971-73	454	205
fb	Paul Adams	1972-76	470	198
tb	Kenny Lewis	1976-79	358	1928
tb	Cedric Humes	2002-05	373	180
qb	Bob Schweickert	1962-64	337	172
fb	Sonny Utz	1962-64	375	160
tb	Tommy Francisco	1964-66	366	155
qb	Bryan Randall	2001-04	409	1520
fb	Mickey Fitzgerald	1976-79	303	1449

M. Williams (165) & Hunter (159) vs. Wm. & Mary 1	1985
E. Jones (116) & M. Williams (102) vs. Vanderbilt	1985
M. Williams (159) & Hunter (125) vs. Syracuse 1	1986
M. Williams (143) & Hunter (130) vs. Virginia	1986
M. Williams (149) & Hunter (139) vs. Richmond 1	1986
Hebron (135) & Kennedy (114) vs. East Carolina 1	1989
Bryant (120) & Kennedy (114) vs. Akron 1	1991
Oxendine (135) & Clark (120) vs. Akron 1	1995
Clark (118) & Parker (101) vs. Rutgers	1997
Pegues (166) & Stith (117) vs. Temple 1	1998
Vick (210) & Suggs (145) vs. Boston College	2000
K. Jones (174) & Suggs (153) vs. Marshall	2002
Suggs (154) & K. Jones (144) vs. Boston College	2002
Suggs (197) & K. Jones (132) vs. Rutgers	2002
Ore (115) & Humes (113) vs. Virginia	2005
Humes (134) & Ore (104) vs. North Carolina	2005
Wilson (165) & R. Williams (164) vs. Marshall	2009
Evans (160) & T.Taylor (121) vs. NC State	2010

MOST IN SINGLE SEASON:

SEASONS WITH NO 100+ PERFORMANCES:

1957, '58, '60, '61, '72

PASSING

INDIVIDUAL PASSING

MOST PASSES ATTEMPTED			
Game	56	Michael Brewer vs. East Carolin	a 2014
Season	441	Michael Brewer	2014
Career	1248	Logan Thomas	2010-13

MOST PASSES COMPLETED

Game	34	Don Strock vs. Houston 1972
Season	262	Michael Brewer 2014
Career	693	Logan Thomas2010-13

MOST YARDS GAINED PASSING

Game	527	Don Strock vs. Houston	
Season	3243	Don Strock	1972
Career	9003	Logan Thomas	2010-13

MOST TOUCHDOWN PASSES THROWN

Game	5	Bryan Randall vs. Syracuse 2002
Season	24	Tyrod Taylor 2010
Career	53	Logan Thomas2010-13

MOST INTERCEPTIONS THROWN

Game	5	Don Strock vs. Kentucky 1971
		Steve Casey vs. Duke 1981
		Will Furrer vs. N.C. State
		Maurice DeShazo vs. Virginia 1994
Season	27	Don Strock 1972
Career	47	Don Strock 1970-72

HIGHEST YARDS-PER-GAME AVERAGE

Season	294.8	Don Strock 1972	
Career	207.2	Don Strock1970-72	

HIGHEST YARDS-PER-COMPLETION AVERAGE

Season	20.4	Michael Vick	1999
Career	14.4	Maurice DeShazo	.1991-94
(min. 200 co	npletio	ons)	

HIGHEST YARDS-PER-ATTEMPT AVERAGE

Season	12.1	Michael Vick 1999
(min. 150 at	tempts)	
Career	9.82	Michael Vick1999-00
(min. 200 at	tempts)	

HIGHEST COMPLETION PERCENTAGE

Season	.637	Bryan Randall2002
(min. 150 a	attempts)	
Career	.598	Marcus Vick 2003, 05
(min. 300 a	attempts)	
	.588	Bryan Randall2001-04
(min. 500 a	attempts)	

Michael Brewer

CAREER PASSING LEADERS

Name	Yrs. Played	Comp-Att.	TDs	Tot. Yds.
Logan Thomas	2010-13			9003
Tyrod Taylor	2007-10			
Bryan Randall	2001-04			6508
Don Strock	1970-72			6009
Will Furrer	1988-91			
Maurice DeShazo	1991-94			
Sean Glennon	2004-08			
Jim Druckenmiller	1993-96			4383
Steve Casey	1978-81			
Mark Cox	1981-85			
Michael Vick	1999-00			
Erik Chapman	1985-87			
Marcus Vick	2003,05			
Todd Greenwood	1982-85			
Michael Brewer		262-441		2692
Al Clark	1995-98			
Grant Noel	1999-02			
Bob Schweickert	1962-64			1725
David Lamie	1975-78			
Bruce Arians	1972-74		6	1270
Billy Holsclaw	1956-58			1262

TEAM PASSING MOST PASSES AT 56

Season

MOST PAS	SSES AT	TEMPTED	Season
Game	56	vs. East Carolina 2014	(min. 200 att
Season	456	2014	(11111. 200 att
			HIGHEST C
MOST PAS	SSES CO	OMPLETED	Season
Game	34	vs. Houston1972	(min. 200 att
Season	271	2014	
			MOST FIRS
MOST YAI	RDS GA	INED PASSING	Game
Game	527	vs. Houston1972	Season
Season	3348		
MOST TO	UCHDO	WN PASSES THROWN	
Game	5	vs. Temple 1993	YE
		vs. Syracuse 2002	

MOSTINI	ERCEP	IIONS I HROWN	
Game	7	vs. Florida State	1959
Season	28		1972

24 1993, 2004 & 2010

HIGHEST YARDS-PER-GAME AVERAGE Season

HIGHEST YARDS-PER-COMPLETION AVERAGE 18.61999 Season

(min. 100 completions)

HIGHEST YARDS-PER-ATTEMPT AVERAGE

9.62009 ttempts)

HIGHEST	COMPLE	TION PERCENTAGE
Season	.618	
(min. 200 a	attempts)	

ST DOWNS PASSING

AR-BY-YEAR PASSING LEADERS

Year	Player	Comp- Att	Yds.	TDs	Int.
1952	Johnny Dean	62-136	878 .	2	17
1953	Johnny Dean		314 .	0	6
1954	Billy Cranwell		316 .	7	6
1955	Billy Cranwell				
1956	Jimmy Lugar		556 .	6	8
1957	Billy Cranwell		391 .	0	2
1958	Billy Holsclaw	70-127	1013 .	9	7
1959	Frank Eastman		548 .	10	8
1960	Warren Price		386 .	7	7
1961	Warren Price		381 .	5	5
1962	Pete Cartwright				
1963	Bob Schweickert	62-116	687 .	6	8
1964	Bob Schweickert	52-109	833 .	9	3
1965	Bobby Owens	68-122	891 .	6	7
1966	Tommy Stafford				
1967	, Al Kincaid	64-132	556 .	3	6
1968	Al Kincaid		537 .	2	5
1969	Bob German				
1970	Gil Schwabe				
1971	Don Strock				
1972	Don Strock				
1973	Rick Popp				
1974	Bruce Arians				
1975	Phil Rogers				
1976	Mitcheal Barnes				
1977	David Lamie				
1978	Steve Casey				
1979	Steve Casey				
1980	Steve Casey				
1981	Steve Casey				
1982	Todd Greenwood				
1983	Mark Cox				
1984	Mark Cox				
1985	Todd Greenwood				
1986	Erik Chapman				
1987	Erik Chapman				
1988	Will Furrer				
1989	Will Furrer				
1990	Will Furrer				
1991	Will Furrer				
1992	Maurice DeShazo				
1993	Maurice DeShazo				
1994	Maurice DeShazo				
1995	Jim Druckenmiller				
1996	Jim Druckenmiller				
1997	Al Clark				
1998	Al Clark				
1999	Michael Vick				
2000	Michael Vick				
2001	Grant Noel				
2002	Bryan Randall				
2003	Bryan Randall				
2004	Brvan Randall				
2005	Marcus Vick				
2005	Sean Glennon				
2000	Sean Glennon				
2008	Tyrod Taylor				
2000	Tyrod Taylor				
2005	Tyrod Taylor				
2010	Logan Thomas				
2011	Logan Thomas				
2012	Logan Thomas				
2013	Michael Brewer				

HISTORY

RECEIVING

INDIVIDUAL RECORDS

Game	13	se Donald Snell vs. Cincinnati	1985
		se Nick Cullen vs. So. Miss	
Season	61	se Jarrett Boykin	2011
Career	184	se Jarrett Boykin	2008-11

MOST YARDS GAINED BY RECEIVING


Game	279	se Ernest Wilford vs. Syracuse	2002
Season	962	fl André Davis	1999
Career	2884	se Jarrett Boykin	. 2008-11

MOST TOUCHDOWN RECEPTIONS

Game	4	se Ernest Wilford vs. Syracuse	2002
Season	9	se Antonio Freeman	1993
		fl André Davis	1999
Career	22	se Antonio Freeman	. 1991-94

BEST AVERAGE PER CATCH

Season	27.5	fl André Davis1999)
(min. 30 c	atches)		
Career	20.1	wr Ricky Scales 1972-74	ł





CAREER RECEIVING LEADERS

Pos.	Name	Yrs. Played	Cgt.	TDs	Yds.
se	Jarrett Boykin				
fl	Danny Coale			8	
se	Ernest Wilford			11	
se	Josh Morgan				
se	Antonio Freeman				
fl					
wr	Ricky Scales				
se	Marcus Davis			13	
fl	André Davis				
se	Mike Giacolone			10	
se	Myron Richardson				
wr	Willie Byrn				
fl	Dyrell Roberts			6	
fl	David Clowney			6	
se	Donald Snell		92		
te					
wb	Sidney Snell			15	
te					
se	Justin Harper				
se	Josh Hyman			6	
se					
fl	Marcus Mickel		77		
fl	Bryan Still		74	11	
se-wb	Jimmy Quinn		72	4	
se	Nick Cullen		70	5	
wr	Donnie Reel			5	
se	Bo Campbell		68		
te	Ken Barefoot			8	
se	Carroll Dale		67	15	
se	Jermaine Holmes		67		
se	Ricky Hall		62	11	

YEAR-BY-YEAR **RECEIVING LEADERS**

Ma an	Discourse	C -+		TDs
Year 1952	Player Bob Luttrell	Cgt.	Yds.	
1952	Tom Petty			
1953	Tom Petty			
1954	Roger Simmons			
1955	Carroll Dale			
1950	Carroll Dale			
1958	Carroll Dale			
1958	Carroll Dale			
1960	Terry Strock			
1961	Terry Strock			
1962	Tommy Marvin			
1963	Tommy Marvin			
1964	Tommy Marvin			
1965	Gene Fisher			
1966	Ken Barefoot	22	 267	4
1967	Ken Barefoot	26	 225	2
1968	Danny Cupp			
1969	Terry Smoot	18	 161	1
1970	Jimmy Quinn			
1971	Mike Burnop			
1972	Ricky Scales			
1973	Ricky Scales			
1974	Ricky Scales			
1975	Steve Galloway			
1976	Moses Foster			
1977	Ellis Savage			
1978	Dennis Scott			
1979	Sidney Snell			
1980	Sidney Snell			
1981	Mike Giacolone			
1982	Mike Giacolone			
1983	Mike Shaw			
1984	Joe Jones			
1985	Donald Snell			
1986 1987	Donald Snell Steve Johnson			
1987	Myron Richardson			
1989	Myron Richardson			
1989	Marcus Mickel			
1991	Bo Campbell			
1992	Antonio Freeman			
1993	Antonio Freeman			
1994	Antonio Freeman			
1995	Bryan Still			
1996	Shawn Scales			
1997	Marcus Parker			
1998	Ricky Hall	37	 650	8
1999	André Davis	35	 962	9
2000	Emmett Johnson	34	 574	3
2001	André Davis	39	 623	7
2002	Ernest Wilford	51	 925	7
2003	Ernest Wilford	55	 886	3
2004	Eddie Royal	28	 470	3
2005	David Clowney	34	 619	3
2006	David Clowney			
2007	Josh Morgan	46	 552	5
2008	Danny Coale			
2009	Jarrett Boykin			
2010	Jarrett Boykin			
2011	Jarrett Boykin			
2012	Marcus Davis			
2013	Willie Byrn			
2014	Isaiah Ford	56	 /09	6



André Davis

HISTORY

Ernest Wilford

TOTAL **OFFENSE**

INDIVIDUAL RECORDS

MOSTP	MOST PLAYS						
Game	69	qb Marcus Vick vs. Florida State 2005					
Season	603	qb Logan Thomas	2012				
Career	1743	qb Logan Thomas	2010-13				

MOST YARDS

Game	516	qb Don Strock vs. Houston1972
Season	3500	qb Logan Thomas2012
Career	10362	qb Logan Thomas2010-13

MOST YARDS PER GAME

Season	288.2	qb Don Strock	
Career	220.5	qb Logan Thomas	
MOST		PER PLAY	
MUSIN	ARDS F	'ER PLAT	

Season	9.3	qb Michael Vick			
Career	8.14	gb Michael Vick			

TEAM RECORDS MOST PLAYS

PIOSTFL			
Game	98	vs. Cincinnati1985	
Season	995		

MOST Y	ARDS	
Game	675	vs. Pittsburgh1993
Season	5782	

MOST YARDS PER GAME

Season	451.8		
MOST YA	RDS F	PER PLAY	
Season	6.6		
			1
FIRST DO	WNS		10
Game	36	vs. UCF2003	12
Season	296		





Tyrod Taylor



Don Strock



Logan

Thomas

Michael Vick

YEAR-BY-YEAR TOTAL **OFFENSE LEADERS**

				N.S
	Year	Player	Plays	Yds.
	1952	Johnny Dean	208	914
	1953	Jack Williams	n/a	592
	1954	Dickie Beard		
1	1955	Billy Cranwell		
	1956	Jimmy Lugar		
	1957	Billy Cranwell		
	1958	Billy Holsclaw		
	1959	Alger Pugh		
	1960	Warren Price		
	1961 1962	Warren Price Bob Schweickert		
	1962	Bob Schweickert		
	1964	Bob Schweickert		
	1965	Bobby Owens		
	1966	Tommy Stafford	278	1193
	1967	Al Kincaid		
	1968	Terry Smoot		
	1969	Terry Smoot	246	940
	1970	Gil Schwabe	159	773
	1971	Don Strock	413	2404
	1972	Don Strock	480	3170
	1973	Phil Rogers	182	1221
	1974	Bruce Arians		
	1975	Phil Rogers		
	1976	Roscoe Coles		
	1977	David Lamie		
	1978	Kenny Lewis		
	1979 1980	Steve Casey Steve Casey		
	1980	Cyrus Lawrence		
	1981	Todd Greenwood		
	1983	Mark Cox		
	1984	Mark Cox		
	1985	Maurice Williams		
	1986	Erik Chapman	308	1583
	1987	Erik Chapman	323	1246
	1988	Will Furrer	337	1297
	1989	Will Furrer		
	1990	Will Furrer		
	1991	Will Furrer		
	1992	Maurice DeShazo		
	1993	Maurice DeShazo		
	1994 1995	Maurice DeShazo Jim Druckenmiller		
	1995	Jim Druckenmiller		
	1997	Al Clark		
	1998	Al Clark		
	1999	Michael Vick		
	2000	Michael Vick		
	2001	Grant Noel		
	2002	Bryan Randall	419	2641
	2003	Bryan Randall	327	2400
	2004	Bryan Randall	442	2775
	2005	Marcus Vick	436	2773
	2006	Sean Glennon		
	2007	Sean Glennon		
	2008	Tyrod Taylor		
	2009	Tyrod Taylor		
	2010	Tyrod Taylor		
	2011	Logan Thomas Logan Thomas		
	2012 2013	Logan Thomas		
	2013	Michael Brewer		
_				

CAREER TOTAL OFFENSE LEADERS

Pos.	Name	Yrs. Played	Plays	Tot. Yds.	Pos.
qb	Logan Thomas		1743		qb
qb	Tyrod Taylor		1366	9213	qb
qb	Bryan Randall		1242	8034	rb-q
qb	Maurice DeShazo		1026	6105	tb
qb	Don Strock	1970-72			qb
qb	Will Furrer	1988-91	1047	5782	tb
qb	Steve Casey				tb
qb	Sean Glennon				tb
qb	Jim Druckenmiller				qb
qb	Michael Vick	1999-00	525		qb
qb	Mark Cox	1981-85			tb
tb	Cyrus Lawrence				tb
tb	Kevin Jones		616		tb
rb	Roscoe Coles		658		tb
qb	Bob Schweickert		603		tb

	NJE LEA	DERS		
Pos.	Name	Yrs. Played	Plays	Tot. Yds.
qb	Marcus Vick		530	
qb	Al Clark			
rb-qb	Phil Rogers			
tb	Maurice Williams		550	
qb	Erik Chapman			
tb	Branden Ore		617	
tb	Lee Suggs		535	
tb	Dwayne Thomas		576	
qb	Michael Brewer			
qb	Todd Greenwood		604	
tb	Ken Oxendine		526	
tb	Eddie Hunter		471	2550
tb	Tony Kennedy			2336
tb				
tb				

INTERCEPTIONS



Gene Bunn

INDIVIDUAL RECORDS

MOST INTERCEPTIONS

Game	3	hb Ron Davidson vs. Florida St	1967
		s Lenny Smith vs. Wake Forest	1968
		hb John Bell vs. Florida St	1973
		hb John Bell vs. West Va	1974
		cb Paul Davis vs. Florida St	1979
		cb Derek Carter vs. VMI	1982
		olb Lorenzo Ferguson vs. Clemson	1998
		fs Keion Carpenter vs. Pittsburgh	1998
		cb Ike Charlton vs. West Va	1998
		cb/s Anthony Midget vs. Miami	1999
		fs Willie Pile vs. Syracuse	2000
		cb Garnell Wilds vs. Syracuse	2002
		cb Jayron Hosley vs. NC State	2010
		cb Kendall Fuller vs. Duke	2013
Season	9	hb Ron Davidson	1967
		cb Jayron Hosley	2010
Career	18	cb-fs Gene Bunn	. 1976-78

MOST YARDS GAINED ON INTERCEPTION RETURNS

Game *182	fs Ashley Lee vs. Vanderbilt	1983
Season 210	hb Johnny Watkins	1960
Career 351	fs Ashley Lee	. 1980-84

MOST TOUCHDOWNS ON INTERCEPTION RETURNS

Game	2	lb Don Divers vs. VMI	
		fs Ashley Lee vs. Vanderbilt	1983
Season	2	lb Don Divers	1954
		lb Mike Widger	1968
		fs Ashley Lee	1983
		cb Eric Green	2003
		cb Victor Harris	2008
Career	4	cb Victor Harris	2005-08
*NCAA re	ecord	1	

TEAM RECORDS

MOST INTERCEPTIONS

Game	6	vs. Florida State 1968
		vs. Rutgers
		vs. Rutgers
Season	27	

MOST YARDS ON INTERCEPTION RETURNS

Game	182	vs. Vanderbilt 1983
Season	594	

MOST INTERCEPTION TOUCHDOWN RETURNS

Game	2	vs. VMI	1954
		vs. Vanderbilt	1983
		vs. South Carolina	1988
		vs. Rutgers	1998
		vs. Boston College	2008
Season	5		2005 & 2007

CAREER INTERCEPTION LEADERS

Pos.	Name	Yrs. Played	Int.	TDs	Ret.Yds.
cb-s	Gene Bunn	1976-78		0	106
cb	Tyronne Drakeford	1990-93			144
cb	Victor Harris	2005-08	15		278
S	Willie Pile	1999-02			270
hb	Ron Davidson	1966-68	13	0	174
s	Lenny Smith	1968-70	13	0	120
lb	Mike Widger	1967-69	12		220
cb	John Granby	1987-91	12	0	98
cb	Jayron Hosley	2009-11	12	0	166
lb	Mike Johnson	1980-83			173
fs	Ashley Lee	1980-84	11		351
cb-fs	William Yarborough	1992-95	11	0	30
s-cb	John Bell	1972-74	10		155
cb	Billy Hardee	1973-75	10		
cb	Derek Carter	1981-84	10	0	77
S	Keion Carpenter	1995-98	10		244
cb	Brandon Flowers	2004-07	10		172
hb	Frank Beamer	1966-68	9		81
S	Carter Wiley	1984-87	9		143
S	Torrian Gray	1993-96	9		122
cb	Garnell Wilds	2000-03	9	0	32
cb	Jimmy Williams	2002-05	9		







Macho Harris

Long

YEAR-BY-YEAR INTERCEPTION LEADERS

Year	Player	Int.	Yds.	TDs
1952	Julian King			
1953	Don Booth			1
	Leo Burke			0
1954	Dickie Beard			1
	Leo Burke			0
1955	Leo Burke			0
1956	Jimmy Lugar	3	58	0
1957	Carroll Dale			0
1958	Ken Byrd	2	43	0
	Billy Holsclaw			0
1959	Alger Pugh	5	103	0
1960	Johnny Watkins	4	210	1
1961	Buddy Perry	4	45	0
1962	Gerald Bobbitte	5	51	0
1963	Mike Cahill	4	32	0
1964	Vic Kreiter	2	19	0
1965	Billy Edwards	2	12	0
	Jimmy Richards	2	0	0
	George Foussekis	2	0	0
1966	Frank Beamer	4	22	0
1967	Ron Davidson	9	149	0
1968	Mike Widger	7	203	2
1969	Tim Bosiack	4	36	0
	Lenny Smith	4	29	0
1969	Mike Widger	4	9	0
1970	Ronnie Holsinger	5	82	0
1971	Kent Henry	5	57	0
1972	Jerry Scharnus	5	31	0
1973	John Bell	5	84	1
1974	John Bell	5	71	0
1975	Billy Hardee	7	83	0
1976	Gene Bunn	7	23	0
1977	Gene Bunn	6	69	0
1978	Gene Bunn	5	14	0
1979	Jerome Pannell	4	39	0
	Matt Mead	4	36	0
	Paul Davis	4	27	0
1980	Mike Scharnus	2	59	1
	Paul Davis	2	14	0
	Rick Miley	2		0
1981	Mike Johnson	4	75	0
	Gillett Ford	4	73	1
1982	Derek Carter	5	18	0

		RCE	PHONE	EA	DE	RЭ	
s	Long	Year		nt.	Yds.		Long
		1983	Jake Clarke		44		
			Mike Johnson		13		
		1984	Ashley Lee	7	. 155	0	44
		1985	Carter Wiley		53		
		1986	Carter Wiley	3	15	0	15
			Billy Myers	3	9	0	9
	37	1987	six players with 1	1	90	1	90
	37	1988	John Granby	4	27	0	27
		1989	Roger Brown	3	55	1	55
			John Granby	3	53	0	44
	59		Randy Cockrell	3	14	0	9
	88	1990	Tyronne Drakeford	3	22	0	22
		1991	Tyronne Drakeford	5	1	0	1
		1992	Tyronne Drakeford	7	. 121	1	40
	11	1993	, Antonio Banks	3	22	0	21
			Torrian Gray	3	48	0	
	0	1994	Torrian Gray				
	0	1001	William Yarborough		0		
	22	1995	William Yarborough		14		
	75	1996	Antonio Banks		63		
	74	1997	Keion Carpenter		52		
		1998	Keion Carpenter				
	27	1550	Ike Charlton		81		
	5	1999	Anthony Midget		5		
	66	2000	Willie Pile		22		
		2000	Willie Pile		77		
0		2001	Garnell Wilds		8		
1		2002	Eric Green		8		
0	30	2003	Jimmy Williams				
0		2004	Aaron Rouse		52		
0	21	2005	Victor Harris		75		
0	32		Brandon Flowers		75 93		
0	8	2007	Victor Harris		93 61		
	35	2000					
0		2008	Victor Harris		. 142		
	13	2000	Stephan Virgil		94		
	44	2009	Rashad Carmichael		71		
	9	2010	Jayron Hosley		. 110		
	5	2011	Jayron Hosley		56		
	55	2012	Antone Exum		44		
	34	2013	Kendall Fuller		1		
0	18	2014	Kyshoen Jarrett	3	35	0	26

13		
	0	Ū
		1 CL
	0	
	0	
		ľά
	0	IO
	01	
		HIS
	0	
		OS
92		2

PUNT RETURNS

INDIVIDUAL RECORDS

MOST RE	I URIN:	>	
Game	10	John Ludlow vs. Virginia	1982
		Bo Campbell vs. Akron	1989
Season	51	John Ludlow	1982
Career	136	John Ludlow	1979-82

MOST YARDAGE ON RETURNS

Game	164	Antonio Freeman vs. Pitt	1994
Season	510	Ricky Hall	1999
Career	1296	Eddie Royal	2004-07

MOST TOUCHDOWNS ON RETURNS

Game	2	DeAngelo Hall vs. Syracuse.	2003
Season	3	Frank Loria	1966
		André Davis	2000
		DeAngelo Hall	2003
Career	5	DeAngelo Hall	2001-03

BEST RETURN AVERAGE

Season	22.0	André Davis	2000
(15 or mo	re retur	ns)	
Career	15.9	André Davis	1998-01

TEAM RECORDS

MO	CT	DET	'URN	C
INO	31	REI	URN	

Game	10	vs. VMI	1971
		vs. Virginia	1982
		vs. Clemson	1989
		vs. Clemson	1998
Season	53		1982

MOST YARDAGE ON RETURNS

Game	164	vs. Pittsburgh 1994
Season	711	
MOST TDS	ON	RETURNS
Season	3	


BEST RETURN AVERAGE

Season	18.2	(39 returns)	2000

HISTORY







DeAngelo Hall

YEAR-BY-YEAR PUNT RETURN I FADERS

PUP	NT RETUR	NL	.EADERS	Ď
Year	Player	No.	Yds. TDs	;
1952	Billy Anderson	23.		
1953	Billy Anderson	7.		
1954	Billy Anderson			
1955	Dave Ebert			
1956	Bobby Wolfenden			
1957	Corbin Bailey			
1958	Pat Henry	7.		
1959	Alger Pugh			
1960 1961	Bobby Watkins Terry Strock			
1961	Mike Cahill			
1962	Mike Cahill			
1964	Tommy Francisco			
1965	Frank Loria			
1966	Frank Loria			
1967	Frank Loria			
1968	Ron Davidson	25 .		
1969	Wayne Humphries	24.		
1970	Tim Bosiack	34 .		
1971	Jerry Scharnus			
1972	Jerry Scharnus			
1973	Billy Hardee			
1974	Billy Hardee			
1975	Billy Hardee			
1976	Greg Payne			
1977	Henry Bradley			
1978	Gene Bunn			
1979 1980	John Ludlow John Ludlow			
1980	John Ludlow			
1981	John Ludlow			
1983	Derek Carter			
1984	Billy Myers			
1985	Billy Myers			
1986	Billy Myers			
1987	Myron Richardson	16 .		
1988	Myron Richardson	25 .		
1989	Bo Campbell			
1990	Marcus Mickel			
1991	Bo Campbell			
1992	Bo Campbell			
1993	Antonio Freeman			
1994	Antonio Freeman			
1995	Larry Green			
1996 1997	Angelo Harrison Angelo Harrison			
1998	Angelo Harrison			
1999	Ricky Hall			
2000	André Davis			
2001	André Davis			
2002	DeAngelo Hall			
2003	DeAngelo Hall	33 .		
2004	Eddie Royal	25 .		
2005	Eddie Royal	32 .		
2006	Eddie Royal	23.		
2007	Eddie Royal	31.		
2008	Victor Harris			
2009	Jayron Hosley			
2010	Jayron Hosley			
2011	Jayron Hosley			
2012	Kyshoen Jarrett			
2013	Kyshoen Jarrett			
2014	Greg Stroman	30.		

CAREER PUNT RETURN LEADERS

Name	Yrs. Played	No.	Yds.	TDs	Avg.
Eddie Royal	2004-07	111	1296	3	11.7
André Davis	1998-01	55	872	4	15.9
DeAngelo Hall	2001-03	56	839	5	15.0
John Ludlow	1979-82	136	837	0	6.2
Jayron Hosley	2009-11	68	815	2	12.0
Frank Loria	1965-67	61	813	4	13.3
Billy Myers	1984-87	90	750	0	8.3
Angelo Harrison	1995-98	73	697	0	9.5
Antonio Freeman	1991-94	63	651	1	10.3
Bo Campbell	1989-92	67	587	0	8.8
Billy Anderson	1952-54	43	557	1	13.0
Ricky Hall	1998-99	41	534	1	13.0
Billy Hardee	1973-75	63	529	1	8.4

KICKOFF RETURNS

INDIVIDUAL RECORDS

MOST RET	URN	5	
Game	9	James Barber vs. Tulsa	1971
		Billy Hardee vs. Alabama	1973
Season	33	Billy Hardee	1973
Career	67	Jon Jeffries	1987-91

MOST YARDAGE ON RETURNS

Game	214	Marcus Mickel vs. Clemson	1989
Season	758	Billy Hardee	1973
Career	1577	Dyrell Roberts	2008-12

MOST TDS ON RETURNS

Season	2	David Wilson	2010
Career	2	Terry Strock	1959-61
		David Wilson	2009-11

BEST RETURN AVERAGE

Season	34.3	Tommy Francisco	1965
(10	or more	returns)	
Career	25.4	Mike Imoh	2002-05

TEAM RECORDS

MOST RETURNS						
Game	12	vs. Alabama 19	73			
Season	67		50			

MOST YARDAGE ON RETURNS

Game	245	vs. South Carolina 1973
Season	1431	

MOST TDS ON RETURNS					
Season	2				

BEST RETURN AVERAGE

Season	27.4	




Billy Hardee





1965

Jon Jeffries



CAREER KICKOFF RETURN LEADERS

Name	Yrs. Played	No.	Yds.	TDs	Avg.
Dyrell Roberts	2008-12	61	1577		25.9
Jon Jeffries	1987-91				21.6
Eddie Royal	2004-07			0	23.3
Demitri Knowles					23.2
David Wilson	2009-11	61		2	21.7
Bob Thomas	1981-84		1088	0	21.3
Marcus Mickel	1988-91	47		1	20.5
Eddie Hunter	1983-86				23.4
Mike Imoh	2002-05				25.4
Dickie Longerbeam	1965-68				24.8
Billy Hardee	1973-75				22.5
Tommy Francisco	1964-66				23.2
Rich Matijevich	1969-71				21.7
Richard Johnson	2001-04			0	21.5
Sonny Utz	1962-64			0	
, Larry Fallen					

YEAR-BY-YEAR KICKOFF RETURN LEADERS

Year	Player	No.	Yds.	TDs
1952	Don Booth	18	413	0
1953	Howie Wright			
1954	Billy Anderson			
1955	Dickie Beard	5	115	0
1956	Bobby Wolfenden	5	173	0
1957	Frank Eastman	5	60	0
1958	Jay Whitesell	5	192	1
1959	Alger Pugh	12	305	0
1960	Terry Strock	6	208	1
1961	Warren Price	13	273	0
1962	Sonny Utz	11	242	0
1963	Tommy Walker	7	259	1
1964	Tommy Francisco	15	301	0
1965	Dickie Longerbeam	12	404	1
1966	Tommy Francisco	9	145	0
1967	Dickie Longerbeam	14	317	0
1968	Ron Davidson	6	105	0
1969	Rich Matijevich	7	192	1
1970	Rich Matijevich	25	501	0
1971	Jimmy Quinn	14	324	0
1972	Don Testerman	11		0

Year	Player	No.	Yds.	TDs
1973	Billy Hardee	33	758	1
1974	Morris Blueford	15	305	0
1975	Roscoe Coles	14	312	0
1976	Ellis Savage	17	311	0
1977	Kenny Lewis			
1978	Larry Fallen			
1979	Billy Hite	8	156	0
1980	Sidney Snell			
1981	Bob Thomas	9	172	0
1982	Bob Thomas	22	487	0
1983	Eddie Hunter	7	162	0
1984	Bob Thomas	14	278	0
1985	Eddie Hunter	12	265	0
1986	Eddie Hunter	19	462	1
1987	Jon Jeffries	22	561	1
1988	Jon Jeffries	15	311	0
1989	Marcus Mickel	25	546	1
1990	Marcus Mickel	15	285	0
1991	Jon Jeffries	16	273	0
1992	Tony Kennedy	16	386	1
1993	Dwayne Thomas	14	305	0

Year	Player	No	Yds.	TDs
	,			
1994	Bryan Still			
1995	Dwayne Thomas	13	238	0
1996	Shawn Scales	12	312	0
1997	Ike Charlton	18	373	0
1998	Shyrone Stith	14	282	0
1999	Shyrone Stith	15	387	0
2000	André Kendrick	22	447	0
2001	Richard Johnson	12	267	0
2002	Richard Johnson	23	485	0
2003	Mike Imoh	18	549	1
2004	Eddie Royal	12	346	0
2005	Eddie Royal	14	293	0
2006	Eddie Royal	19	431	0
2007	Eddie Royal	14	316	0
2008	Dyrell Roberts	22	545	0
2009	Dyrell Roberts	18	574	1
2010	David Wilson	22	584	2
2011	David Wilson	22	415	0
2012	Demitri Knowles	21	595	1
2013	Demitri Knowles	22	480	0
2014	Demitri Knowles	15	270	0

PUNTING

MOST PUNTS

Game	14	Jack Simscak vs. Alabama	
Season	88	Gene Fisher	1967
		Brent Bowden	2007
Career	240	A.J. Hughes	2012-
MOST	YARD	S PUNTING	
C	FOC	A I II. share in Alabama	2012

Game	586	A.J. Hugnes vs. Alabama	2013
Season 3	742	Brent Bowden 2	2007
Career 9	960	A.J. Hughes2	012-

BEST PUNTING AVERAGE

Season	45.1	Jimmy Kibble	
Career	42.6	Nic Schmitt	
(min. 100	punts)		

PRINCIPAL PLACE-KICKERS

Season(s)	Player	EP	FG	TP
1920-21	J.G. (Rip) Wallace			
1922-24	Don Rutherford			
1925	Paul Robertson	4		10
1926-28	J.B. (Scotty) MacArthur			
1928-30	Bird Hooper	21		41
1931	Heinie Groth	3		3
1932	Gene Hite	8		8
1933	Ray Mills	5		5
1934	George Sodaro	5		5
1935	Herman (Foots) Dickerso			
1936	George Sodaro	6	1	9
1937	C.L. Shockey	6		6
1938	Frank Pierce	6		12
1939	Ward Boswell	5		5
1940-42	Roger McClure		9	74
1945-48	Ross M. Orr, Jr	35		35
1949	Ralph Beard	16		22
1950	Ronnie Raugh	5		5
1951				
1952	Don (Duckie) Welsh	14	1	29
1953-55	Dickie Beard	43	1	46
1955-57	Barry Frazee		2	38
1958-59	Chuck Stephens	17-27	2-4	23
1960-62	Aster (Cat) Sizemore	39-46	1-9	42
1962-64	Dickie Cranwell			
1965-67	Jon Utin	63-69	20-36	123
1968-70	Jack Simscak	59-64	21-48	122
1971-72	Dave Strock	50-56	22-42	116
1973-75	Wayne Latimer			
1976-78	Paul Engle			
1979-80	Dennis Laury			
1981-84	Don Wade			
1985	Tom Taricani	9-10	3-6	18
1985-88	Chris Kinzer			
1989-91	Mickey Thomas			
1991-94	Ryan Williams			
1994-95	Atle Larsen			
1996-99	Shayne Graham			
2000-03	Carter Warley			
2004-06	Brandon Pace			
2007	Jud Dunlevy			
2008	Dustin Keys			
2009	Matt Waldron			
2010	Chris Hazley			
2011-13	Cody Journell			
2014	Joey Slye	33-34	20-28	

CAREER PUNTING LEADERS

Name	Yrs. Kicked	No.	Yds.	Avg.
Nic Schmitt	2002-06	114	4862	42.6
Brent Bowden	2007-09	214	9022	42.2
George Roberts	1976-77	128	5345	41.8
Dave Smigelsky	1978-80	172	7065	41.1
Jimmy Kibble	1996-99	180	7372	41.0
Jack Williams	1951-53	157	6229	39.7
Vinnie Burns	2001-04	237	9387	39.6
Robbie Colley	1991-94	169	6676	39.5
Jack Simcsak	1968-70	210	8257	39.3
Andy Hromyak	1970-72	115	4513	39.2
David Cox	1982-85	173	6785	39.2
Bruce McDaniel	1972-75	171	6675	39.0
Bill Renner	1981-82	141	5492	39.0
Gene Fisher	1965-67	205	7840	38.2

(Minimum 100 punts)

Nic Schmitt

YEAR-BY-YEAR PUNTING LEADERS

Year	Player No. Punts Avg.	Year	Player No. Punts Avg.
1952	Jack Williams 66 40.7	/ 1983	David Cox 61 41.0
1953	Jack Williams 30 40.9	9 1984	David Cox 56 41.9
1954	Tom Petty 40 35.6	5 1985	David Cox 55 34.9
1955	Bobby Wolfenden 29 39.9	9 1986	Tony Romero 47 36.0
1956	Bobby Wolfenden 30	1987	Tony Romero 51 37.9
1957	Bobby Conner 25 34.8	3 1988	Kelly Fitzgerald 39 36.7
1958	Carroll Dale		Chris Baucia 77 37.5
1959	Carroll Dale	3 1990	Chris Baucia 66 38.5
1960	Terry Strock 47 37.2	1991	Jack Wiltshire 55 37.2
1961	Terry Strock	1992	Robbie Colley 57 38.1
1962	Jake Adams 25	1993	Robbie Colley 51 38.4
1963	Bob Schweickert 45 39.1	1994	Robbie Colley 57 42.1
1964	Bob Schweickert 42 37.7	, 1995	John Thomas
1965	Gene Fisher 49 40.6	1996	Jimmy Kibble
1966	Gene Fisher 68	1997	Jimmy Kibble 50 45.1
1967	Gene Fisher	1998	Jimmy Kibble
1968	Jack Simcsak	2000	Jimmy Kibble
1969	Jack Simcsak	2000	Vinnie Burns
1970	Jack Simcsak	2001	Vinnie Burns
1971	Andy Hromyak 57 39.3		Vinnie Burns
1972	Andy Hromyak 42 41.4		Vinnie Burns
1973	Bruce McDaniel 55 40.3	2005	Nic Schmitt 52 43.2
1974	Bruce McDaniel 53 39.6	2006	Nic Schmitt 61 42.2
1975	Bruce McDaniel 60 37.9	2007	Brent Bowden 88 42.5
1976	George Roberts 68 41.5	2008	Brent Bowden 69 40.4
1977	George Roberts 60 42.1		Brent Bowden 57 43.8
1978	Dave Smigelsky 58 41.0	2010	Brian Saunders 60 44.0
1979	Dave Smigelsky 58 42.3	3 2011	Michael Branthover 25 36.6
1980	Dave Smigelsky 53 39.8	3 2012	A.J. Hughes 79 40.6
1981	Bill Renner 62 39.5	5 2013	A.J. Hughes 78 44.1
1982	Bill Renner	5 2014	A.J. Hughes

2015 VIRGINIA TECH FOOTBALL

116

TEAM DEFENSE

GAME HIGHS & LOWS SINCE 1950 т

	GAME HIGHS & LOWS SINCE 1950					
TOTAL DEFENSE		west	Most			
Plays	37	by Richmond, 1963 West Virginia, 1966	100	by Wm. & Mary, 1971 Ohio,1971 &		
				Syracuse, 2002		
Yards Allowed	35	vs. Duke, 2005		vs. Alabama, 1973		
TDs			11	by Alabama, 1973		
RUSHING DEFENSE			=0			
Rushing Attempts		by East Carolina, 2011		by Wake Forest, 1971		
Yards Allowed	(-28)	vs. Tampa, 1967 Arkansas St., 1997	748	vs. Alabama, 1973		
TDs			9	by Alabama, 1973		
PASS DEFENSE						
Passing Attempts	2	by Clemson, 1956	67	by Clemson, 2007		
Completions	0	six times	38	by Clemson, 2007		
Yards Allowed	0	vs. Clemson, 1950 West Virginia, 1957	498	vs. Maryland, 1993		
TDs			6	by Vanderbilt, 1982		
PUNT RETURNS						
Returns	0	numerous times	9	by Syracuse, 1988		
Yards Allowed	(-13)	vs. East Carolina, 2011	187	vs. Maryland, 1950		
TDs			1	numerous times		
KICKOFF RETURNS						
Returns	0	five times	9	several times		
Yards Allowed	(-1)	vs. Wake Forest, 1979	226	vs. UNC, 2012		
TDs			1	numerous times		
FIRST DOWNS						
FDs Allowed		vs. Pennsylvania, 1955		vs. Wm. & Mary, 1971		
Rushing FDs Allowed		vs. Maryland, 2008		vs. Alabama, 1973		
Passing FDs Allowed	0	10 times	22	vs. East Carolina, 1992		
FDs by Penalty	0	numerous times	6	by Villanova, 1970		
FUMBLES						
Fumbles Caused				vs. Fla. State, 1958		
Fumbles Recovered			5	several times		

SEASON HIGHS & LOWS SINCE 1950

SEASON HIGHS & LOWS SINCE 1950					
TOTAL DEFENSE		west	Most		
Plays		in 1954 (9 games)	960	in 2007 (14 games)	
		in 1955 (10 games)			
		in 1997 (11 games)			
Yards Allowed		in 1954 (9 games)	5,136	in 1973 (11 games)	
	2,108	in 1957 (10 games)			
	2,401	in 1980 (11 games)			
Yards Per Game		in 1957 (10 games)	466.9	in 1973	
	218.3	in 1980 (11 games)			
Yards Per Play	3.30	in 1966 (10 games)	6.3	in 1973	
	3.34	in 1984 (11 games)			
RUSHING DEFENSE					
Rushing Attempts	363	in 1966 (10 games)	610	in 1973 (11 games)	
0	367	in 1983 (11 games)		,	
Yards Allowed		in 1982 (11 games)	3.453	in 1973	
Yards Per Game		in 1982 (11 games)		in 1973	
Yards Per Carry		in 1982 (11 games)		in 1973	
TDs Rushing		in 1968 (10 games)		in 1973	
100 110011118	-	in 1982 (11 games)			
PASS DEFENSE		11 1902 (11 games)			
Passing Attempts	109	in 1957 (10 games)	519	in 2007 (14 games)	
Fassing Attempts		in 1952 (11 games)	510	111 2007 (14 games)	
Completions		in 1957 (10 games)	277	in 2007 (14 games)	
completions		in 1957 (10 games)	277	111 2007 (14 games)	
Yards Allowed		in 1952 (11 games)	2 000	in 2002	
farus Alloweu			3,009	in 2003	
Vanda Dan Canaa		in 1952 (11 games)	251.0	··· 1002 /11	
Yards Per Game		in 1957 (10 games)	251.0	in 1993 (11 games)	
Vauda Dav Attaurant		in 1952 (11 games)	0.2	··· 1072 /11	
Yards Per Attempt		in 1957 (10 games)	8.3	in 1973 (11 games)	
		in 2001 (11 games)	46.0	. 4070	
Yards Per Completion		in 1962 (10 games)	16.0	in 1973	
		in 2006 (13 games)			
TDs Passing		in 1963 (10 games)		in 2003 & 2010	
	6	in 1975 & 1983 (11 games);	;		
		2006 (13 games)			
Completion Pct.		in 1957 (10 games)	60.2	in 2003 (13 games)	
	43.0	in 1980 (11 games)			
SCORING DEFENSE					
Points Allowed		in 1954 (9 games)		in 1950 (10 games)	
		in 1966 (10 games)	380	in 1973 (11 games)	
		in 1983 (11 games)			
Points Per Game	8.27	in 1983		in 1950 (10 games)	
			34.5	in 1973 (11 games)	
TDs	11	in 1954 (9 games)	52	in 1973	
		in 1966 (10 games)			
		in 1980, 1982 & 1983 (11 g	ames)		

TACKL	ING	RECO	RD	S SINCE 1	974
MOST TACKLES					
Game:	30 177			ntucky	
Season:	1//				
Carcor	624				
Career:	634		10		1974-77
MOST UNASSIS Game:	TED TA 21			hmond	1075
Game: Season:	21 102			nmona	
Career:	368				
			10		
MOST ASSISTE Game:	D TACK 15		vs Pichr	nond	1091
Game.	15			liami (Fla.)	
Season:	110				
Career:	266				
MOST QUARTE	DRACK	SACKS			
Game:	4		h vs. Du	ke	1983
				n. & Mary	
Season:	22				
Career:	46	dt Bruce Smit	:h		1981-84
MOST TACKLES		OSS (INCLUD	ES SACI	(S)	
Season:	31	dt Bruce Smit	:h		1983
Career:	71	dt Bruce Smit	:h		1981-84
1974 lb Rick Ra	zzano	165	1994	LEADERS	130
			1995	lb George DelRicco	
			1996	olb Brandon Semones	
			1997	ilb Steve Tate ilb Jamel Smith	
		102 86	1998 1999	ilb Jamel Smith	
			2000	ilb Ben Taylor	
,		146	2001	ilb Ben Taylor	
		148	2002	ilb Mikal Baaqee	
		135	2003	rov Michael Crawford	
			2004	ilb Mikal Baaqee	
			2005	ilb Vince Hall	
		104 177	2006 2007	ilb Vince Hall ilb Xavier Adibi	
		177 ta81	2007	ilb Purnell Sturdivant.	
		79	2008	olb Cody Grimm	
		s	2010	ilb Bruce Taylor	
		70	2011	fs Antone Exum	
		89	2012	ilb Jack Tyler	
	'		2013	ilb Jack Tyler	
1993 lb Ken Bro	own	113	2014	rov Kyshoen Jarrett	88
NT RETURNS (*					
eturns Allowed		in 1999 (11 ga		44 in 1966	(10 game
		. 0	-	40 in 1970	& 1988
	-			(11 gam	
ards Allowed		in 1999 (11 ga		529 in 1952	
ards Per Return D Returns	2.4	in 1986 (11 ga	mes)	14.5 in 1974 2 in 1970	
					(14 game
					(13 game
CKOFF RETURNS					
eturns Allowed		in 1961 (9 gan		63 in 2007	
		in 1968 (10 ga in 1978 (11 ga		in 2009	(13 game
ards Allowed		in 1978 (11 ga in 1961 (9 gan		1,461 in 2010	(14 game
a. a. 7 mowed		in 1953 (10 ga		1,701 112010	(1- Banne
		in 1975 (11 ga			
ards Per Return	15.3	in 1980 (11 ga	mes)	25.9 in 1968	
D. Dotume -				25.8 in 1970	
D Returns				1 numero	us season

Yards Per Return 15.3 in 1980 (11 games)

TD Returns **FIRST DOWNS**

111	in 1955 (10 games)
143	in 1980 (11 games)
40	in 1967 (10 games)
46	in 1982 (11 games)
20	in 1957 (10 games)
34	in 1952 (11 games)
2	in 1952 (11 games)
14	in 1992, 1997, 2000, 2010
6	in 2000 (11 games)
	143 40 46 20 34 2 14

6 in 2000 (11 games) *Does not include blocked punts.

HISTORY

1 numerous seasons

252 in 1971 (11 games)

151 in 1973 (11 games)

138 in 2007 (14 games)

27 in 2012 (13 games)

48 in 1975 (11 games)

29 in 1972 (11 games)

INDIVIDUAL RECORDS

HIGHEST TOTAL OFFENSE GAMES (BY TECH)

516 (527 pass, -11 rush)	. Don Strock vs. Houston	1972	
495 (504 pass, -9 rush)	. Bryan Randall vs. Syracuse	2002	
429 (391 pass, 38 rush)	. Logan Thomas vs. Boston College	2013	
408 (366 pass, 42 rush)	. Logan Thomas vs. Miami	2013	
390 (398 pass, -8 rush)	. Bryan Randall vs. California	2003	
386 (376 pass, 10 rush)	. Don Strock vs. Ohio U	1971	
386 (385 pass, 1 rush)	. Don Strock vs. Wake Forest	1972	

HIGHEST TOTAL OFFENSE GAMES (BY OPPONENT)

516 (498 pass, 18 rush)	Scott Milanovich of Maryland	1993
445 (448 pass, -3 rush)	Glenn Foley of Boston College	1993
428 (394 pass, 34 rush)	Todd Ellis of South Carolina	1986
396 (362 pass, 34 rush)		2010
392 (406 pass, -14 rush)	Byron Leftwich of Marshall	2002

HIGHEST PASSING GAMES (BY TECH)

527 (34 of 53)	Don Strock vs. Houston	1972
504 (23 of 35)	Bryan Randall vs. Syracuse	2002
398 (24 of 34)	Bryan Randall vs. California	2003
391 (24 of 41)	Logan Thomas vs. Boston College	2013
385 (25 of 47)	Don Strock vs. Wake Forest	1972
376 (19 of 31)	Don Strock vs. Ohio U	1971

HIGHEST PASSING GAMES (BY OPPONENT)

498 (29 of 52)	Scott Milanovich of Maryland	
448 (21 of 29)	Glenn Foley of Boston College	
427 (23 of 47)	Shane Carden of East Carolina	
407 (28 of 46)	David Priestley of Pittsburgh	
406 (31 of 49)	Byron Leftwich of Marshall	2002
403 (24 of 40)	Troy Nunes of Syracuse	

MOST PASSING ATTEMPTS (BY TECH)

56 (30 for 298)	Michael Brewer vs. East Carolina	
53 (34 for 527 yards)	Don Strock vs. Houston	
	Sean Glennon vs. Georgia Tech	
	Marcus Vick vs. Florida State	
	Will Furrer vs. Oklahoma	
	Logan Thomas vs. North Carolina	

MOST PASSING ATTEMPTS (BY OPPONENT)

66 (38 for 272 yards)	Cullen Harper of Clemson	2007
54 (28 for 269)	Dean May of Louisville	1983
53 (28 for 312)	Gary Pajcic of Florida State	1966
53 (22 for 272)	Todd Ellis of South Carolina	1988
52 (27 for 302)	Randy Joyce of Appalachian St	1981
52 (29 for 498)	Scott Milanovich of Maryland	1993
52 (25 for 285)	Matt Ryan of Boston College	2007
52 (33 for 305)	Matt Ryan of Boston College	2007

MOST PASSING COMPLETIONS (BY TECH)

	Don Strock vs. Houston Michael Brewer vs. Boston College	
	Michael Brewer vs. East Carolina	
29 (of 44, 349)	Don Strock vs. South Carolina	1972
27 (of 50, 268)	Will Furrer vs. Oklahoma	1991
27 (of 53, 339)	Sean Glennon vs. Georgia Tech	2006
26 (of 52, 335)	Marcus Vick vs. Florida State	2005
26 (of 49 for 354)	Logan Thomas vs. North Carolina	2012

MOST PASSING COMPLETIONS (BY OPPONENT)

38 (of 66, 272 yards)	. Cullen Harper of Clemson	2007
33 (of 52, 305)	. Matt Ryan of Boston College	2007
32 (of 46, 358)	. Matt Schaub of Virginia	2003
31 (of 49, 406)	. Byron Leftwich of Marshall	2002
30 (of 47, 350)	. Danny McCoin of Cincinnati	1986
30 (of 50, 332)	. Marcus Crandell of East Carolina	1994
30 (of 44, 251)	. Dominique Davis of East Carolina	2010

MOST YARDS RUSHING (BY TECH)

253 (32 carries)	Darren Evans vs. Maryland	2008
243 (32)	Mike Imoh vs North Carolina	2004
241 (30)	Kevin Jones vs. Pittsburgh	2003
223 (34)	Kenny Lewis vs. VMI	1978
214 (28)	Roscoe Coles vs. Tulsa	1976
210 (16)	Michael Vick vs. Boston College	2000
207 (23)	Branden Ore vs. Southern Miss	2006
204 (29)	Bob Schweickert vs. Richmond	1963
203 (37)	Branden Ore vs. Clemson	2006

MOST YARDS RUSHING (BY OPPONENT)

		Giovani Bernard of North Carolina	
24	9 (29)	. Duke Johnson of Miami	2014

241 (20)	Josh Harris of Wake Forest	2010
239 (44)	Paul Palmer of Temple	1986
233 (48)	Barry Redden of Richmond	1980
226 (21)	Wesley McFadden of Clemson	
223 (32)	Barry Redden of Richmond	1981
205 (39)	Willis McGahee of Miami	2002

MOST RUSHING ATTEMPTS (BY TECH)

42 (179 yards)	Cyrus Lawrence vs. Memphis St	
40 (194)	Cyrus Lawrence vs. Virginia	
38 (202)	Cyrus Lawrence vs. Virginia	
37 (181)		
37 (203)	Branden Ore vs. Clemson	

MOST RUSHING ATTEMPTS (BY OPPONENT)

48 (233 yards)	Barry Redden of Richmond	1980
44 (239)		1986
39 (205)	Willis McGahee of Miami	2002
38 (197)	Derrick Knight of Boston College	2003
34 (149)	Larry Russell of Wake Forest	1971
34 (124)	Clinton Portis of Miami	2001

MOST POINTS SCORED (BY TECH)

36 (6 TDs)	Tommy Francisco vs. VMI	
30 (5 TDs)	Lee Suggs vs. UCF	2000
26 (4 TDs, 1 conversion)	George Constantinides vs. UR	
24 (4 TDs)	Terry Smoot vs. VMI	1969
24 (4 TDs)		1978
24 (4 TDs)	Cyrus Lawrence vs. Wm. & Mary	
24 (4 TDs)		1993
24 (4 TDs)	Lee Suggs vs. Rutgers	2000
24 (4 TDs)	Lee Suggs vs. Virginia	2000
24 (4 TDs)	Ernest Wilford vs. Syracuse	2002
24 (4 TDs)	Kevin Jones vs. Pittsburgh	2003
24 (4 TDs)		2009
24 (4 TDs)		2009
24 (4 TDs)	Trey Edmunds vs. Miami	2013

MOST POINTS SCORED (BY OPPONENT)

36 (6 TDs)	Willis McGahee of Miami	.2002
26 (4 TDs, 2 PATs)	Jim Bakhtiar of Virginia	.1957
24 (3 TDs, 6 PATs)	Dickie Lewis of Wm. & Mary	.1950
24 (4 TDs)	Marvin Allen of Tulane	.1987
24 (4 TDs)	Mike Dingle of South Carolina	.1990
24 (4 TDs)	Chris Brantley of Rutgers	.1992

MOST RECEPTIONS (BY TECH)

13 (133 yards)	Donald Snell vs. Cincinnati	
13 (170)	Nick Cullen vs. Southern Miss	1990
10 (106)	Sidney Snell vs. Virginia	1979
10 (106)	Jarrett Boykin vs. North Carolina	2011
9 (213)	Ricky Scales vs. Wake Forest	1972
9 (96)	Ernest Wilford vs. UCF	2003

MOST RECEPTIONS (BY OPPONENT)

14 (106 yards)	Frank Wycheck of Maryland	1990
13 (138)	Ron Sellers of Florida State	1966
13 (215)	Antonio Bryant of Pittsburgh	1999
13 (145)	Heath Miller of Virginia	2003
13 (92)	Andre Callender of Boston College	2007
12 (125)	Chuck Albertson of Wm. & Mary	1966
12 (188)	Latef Grim of Pittsburgh	1999

MOST RECEIVING YARDAGE (BY TECH)

279 (8 receptions)	Ernest Wilford vs. Syracuse	2002
213 (9)	Ricky Scales vs. Wake Forest	
194 (8)	Antonio Freeman vs. Temple	1993
172 (5)	André Davis vs. Boston College	
171 (5)	Sidney Snell vs. VMI	
171 (6)	Joshua Stanford vs. Boston College	2013
170 (13)	Nick Cullen vs. Southern Miss	1990

MOST RECEIVING YARDAGE (BY OPPONENT)

229 (8 receptions)	Ron Sellers of Florida State	
229 (9)	David Tyree of Syracuse	2002
224 (6)	Cam Worthy of East Carolina	
215 (13)	Antonio Bryant of Pittsburgh	
193 (6)	Andre Johnson of Miami	2002
188 (12)	Latef Grim of Pittsburgh	
182 (11)	Fred Biletnikoff of Florida State	
180 (6)		

2015 VIRGINIA TECH FOOTBALL

118

TEAM RECORDS

TOTAL OFFENSE (BY TECH)

675	vs. Pittsburgh	
641	vs. Maryland	
638	vs. Akron	10/14/95
617	vs. William & Mary	10/29/83
606	vs. Connecticut	
605	vs. Wake Forest	10/16/10
605	vs. Marshall	
605	vs. Houston	

TOTAL OFFENSE (BY OPPONENT)

833	Alabama	10/27/73
649	Maryland	
646	Houston	11/13/71
617	Boston College	
608	Florida State	11/14/70
606	Rutgers	

TOTAL PLAYS (BY TECH)

98	vs. Cincinnati	
96	vs. Wake Forest	11/22/75
95	vs. Virginia	11/24/12
95	vs. South Carolina	11/11/72
94	vs. Richmond	10/26/74
94	vs. Houston	10/7/72
94	vs N.C. State	9/29/56

TOTAL PLAYS (BY OPPONENT)

100	Syracuse	
100	Ohio	
100	William & Mary	10/16/71
98	Cincinnati	
93	South Carolina	10/6/73
92	Alabama	11/18/72

RUSHING ATTEMPTS (BY TECH)

87	vs. Wake Forest	11/22/75	
87	vs. South Carolina	10/12/74	
86	vs. Richmond	10/26/74	
85	vs. N.C. State	9/29/56	
81	vs. Virginia	10/27/56	

RUSHING ATTEMPTS (BY OPPONENT)

78	Wake Forest	
77	Kentucky	
77	Álabama	
74	Kentucky	
73	SMU	
73	Oklahoma State	

RUSHING YARDS (BY TECH)

500	vs. Pittsburgh	9/11/93
469	vs. Duke	11/15/69
467	vs. William & Mary	10/12/85
453	vs. Akron	10/14/95
451	vs. William & Mary	10/29/83

RUSHING YARDS (BY OPPONENT)

748	Alabama	10/27/73
577	Maryland	12/2/50
500	SMU	
461	Alabama	11/18/72

457 Houston 11/13/71

RUSHING TOUCHDOWNS (BY TECH)

8	vs. Akron 10/14/95
7	vs. VMI 11/24/66
	Pittsburgh9/11/93

- 6 on 11 occasions (most recent: vs. Virginia 11/28/09)
- 5 on 14 occasions
- (most recent: vs. JMU 9/6/03)

RUSHING TOUCHDOWNS (BY OPPONENT)

9	Alabama	10/27/73
8	Maryland	12/2/50
6	Miami	12/7/02
6	Alekana	11/10/72

o	AldUdIIId	1/10//2
6	Virginia	10/7/50

PASSING ATTEMPTS (BY TECH)

56	vs. East Carolina	9/13/14
54	vs. Georgia Tech	
53	vs. Houston	
52	vs. Florida State	
51	vs. Cincinnati	
50	vs. Oklahoma	

PASSING ATTEMPTS (BY OPPONENT)

67	Clemson	10/6/07
58	East Carolina	
57	Maryland	
57	Appalachian State	10/23/82
56	Marshall	
56	Appalachian State	10/24/81
56	Florida State	10/29/66

PASSING COMPLETIONS (BY TECH)

34	vs. Houston	
31	vs. Boston College	11/1/14
31	vs. South Carolina	11/11/72
30	vs. East Carolina	9/13/14
29	vs. UCF	8/31/03
28	vs. Southern Miss	10/27/90
27	vs. Georgia Tech	
27	vs. Oklahoma	
~ /	v3. Oktanonna	

PASSING COMPLETIONS (BY OPPONENT)

38	Clemson	10/6/07
36	Marshall	
34	East Carolina	
34	William & Mary	
33	Boston College	12/1/07
32	Virginia	11/29/03

PASSING YARDS (BY TECH)

527	vs. Houston	10/7/72
504	vs. Syracuse	11/9/02
413	vs. South Carolina	11/11/72
408	vs. Wake Forest	11/25/72
398	vs. California	12/26/03
391	vs. Boston College	11/2/13
380	vs. UCF	8/31/03

PASSING YARDS (BY OPPONENT)

498	Maryland	
448	Boston College	11/6/93
442	Marshall	
427	Pittsburgh	10/30/99
426	East Carolina	
408	Florida State	10/14/89
403	Syracuse	11/9/02
427	East Carolina	9/13/14

PASSING TOUCHDOWNS (BY TECH)

- 4 on 11 occasions
- (most recent: vs. Appalachian St. 9/3/11)

PASSING TOUCHDOWNS (BY OPPONENT)

6	Vanderbilt	11/13/82
5	Rutgers	10/31/92

5	Rachers	10/01/02
5	Florida State	11/11/67

- 4 on 10 occasions
- (most recent: Stanford 1/3/11)

TOTAL FIRST DOWNS (BY TECH)

	IKST DOWING (DT TECH)	
36	vs. UCF	
35	vs. Wake Forest	10/16/10
34	vs. Akron	
31	vs. Pittsburgh	

- 30 vs. Virginia 11/21/92
- 30
 vs. Houston
 10/7/72

 30
 vs. Pittsburgh
 10/28/00

TOTAL FIRST DOWNS (BY OPPONENT)

34	William & Mary	10/16/71
32	Rutgers	10/31/92
31	Kentucky	
31	Florida State	11/14/70
30	East Carolina	
30	Alabama	10/27/73

RUSHING FIRST DOWNS (BY TECH)

25	vs. South Carolina	10/12/74
24	vs. N.C. State	
23	vs. Pittsburgh	
23	vs. Wake Forest	11/19/77
23	vs. VMI	10/9/76

RUSHING FIRST DOWNS (BY OPPONENT)

26	Alabama 10/27/73
23	Alabama 11/18/72
23	Wake Forest 9/18/71
22	Kentucky

PASSING FIRST DOWNS (BY TECH)

23	vs. UCF	8/31/03
22	vs. Houston	10/7/72
19	vs. Wake Forest	11/25/72
18	vs. South Carolina	11/11/72

PASSING FIRST DOWNS (BY OPPONENT)

22	East Carolina	. 9/12/92
21	Marshall	. 9/12/02
21	Cincinnati	9/6/86
20	William & Mary	10/16/71

KICKOFF RETURN YARDAGE (BY TECH)

245	vs. South Carolina	10/6/73
243	vs. Alabama	
240	vs. Alabama	
214	vs. Clemson	
213	vs. Alabama	11/18/72
211	vs. NC State	
206	vs. Maryland	12/2/50

KICKOFF RETURN YARDAGE (BY OPPONENT)

226	North Carolina	10/16/12
208	Miami	. 11/9/13
205	Florida State	11/16/74
205	Houston	10/12/73
203	VMI	11/28/68
203	Richmond	10/20/56

PUNT RETURN YARDAGE (BY TECH)

164	vs. Pittsburgh	10/22/94
155	vs. Syracuse	10/11/03
154	vs. Richmond	10/21/67
152	vs. West Virginia	10/12/00
141	vs. Duke	. 9/16/06

PUNT RETURN YARDAGE (BY OPPONENT)

187	Maryland	12/2/50
171	Florida State	11/16/74
155	N.C. State	10/28/50
127	Kentucky	11/4/78
122	Southern Mississippi	

INTERCEPTIONS (BY TECH)

6	vs. Rutgers	
6	vs. Rutgers	10/31/92
6	vs. Florida State	11/2/68
5	on nine occasions	

(most recent: vs. Georgia Tech 11/1/07)

INTERCEPTIONS (BY OPPONENT)

INTERCEPTION RETURN YARDAGE (BY TECH)

182	vs. Vanderbilt	11/12/83
169	vs. Rutgers	11/21/98
152	vs. Miami	12/7/02
151	vs. William & Mary	9/23/67
148	vs. Wavnesburg	11/13/54

INTERCEPTION RETURN YARDAGE (BY OPPONENT)

132	Clemson	9/16/89
128	Quantico	9/30/50
108	Florida State	9/29/90
107	East Carolina	11/16/91
107	Virginia	11/10/79

HISTORY

SEASON RECORDS

TOTAL OFFENSE Ind

ndividu	al	Team	
3500	qb Logan Thomas, 2012	5782	in 2011
3482	qb Logan Thomas, 2011	5632	in 2010
3402	qb Tyrod Taylor, 2010	5223	in 2003
3251	qb Logan Thomas, 2013	5203	in 2002
3170	qb Don Strock, 1972	5097	in 2009
2775	qb Bryan Randall, 2004	4970	in 1999
2773	qb Marcus Vick, 2005	4952	in 2005
2687	qb Michael Brewer, 2014	4898	in 2012
2681	qb Tyrod Taylor, 2009	4885	in 1993
2641	qb Bryan Randall, 2002	4752	in 2004
2425	qb Michael Vick, 1999	4749	in 2014
2404	qb Don Strock, 1971	4690	in 2000
2400	qb Bryan Randall, 2003	4628	in 2013
2276	qb Jim Druckenmiller, 1996	4627	in 2007
2177	qb Maurice DeShazo, 1993		

TOTAL PLAYS

Ind	ivid	ual	
	603		٦h

ividu	al	Team	
603	qb Logan Thomas, 2012	995	in 2011
561	qb Logan Thomas, 2013	963	in 2014
544	qb Logan Thomas, 2011	944	in 2012
521	qb Michael Brewer, 2014	939	in 2007
480	qb Don Strock, 1972	936	in 2008
461	qb Tyrod Taylor, 2010	931	in 2002
442	qb Bryan Randall, 2004	925	in 2013
436	qb Marcus Vick, 2005	913	in 2010
419	qb Bryan Randall, 2002	900	in 2005
413	qb Don Strock, 1971	871	in 2004
379	qb Maurice DeShazo, 1994	857	in 1972
365	qb Sean Glennon, 2006	853	in 1988
355	qb Jim Druckenmiller, 1995	838	in 1974
349	qb Tyrod Taylor, 2009		

RUSHING ATTEMPTS

Individual		Team	
325	tb Cyrus Lawrence, 1981	728	in 1975
293	tb Ryan Williams, 2009	710	in 1976
290	tb David Wilson, 2011	704	in 1974
287	tb Darren Evans, 2008	659	in 2002
281	tb Kevin Jones, 2003	649	in 1977
271	tb Cyrus Lawrence, 1980	645	in 2008
267	tb Branden Ore, 2007	621	in 1956
257	tb Lee Suggs, 2002	615	in 1983
246	tb Terry Smoot, 1969	599	in 1978
241	tb Branden Ore, 2006	599	in 2005
237	tb Ken Oxendine, 1997	597	in 1969
226	tb Shyrone Stith, 1999	597	in 1969
		590	in 2011

RUSHING YARDS

HISTORY

Individual		Team	
1709	tb David Wilson, 2011	3076	in 1975
1655	tb Ryan Williams, 2009	3069	in 1983
1647	tb Kevin Jones, 2003	2992	in 1993
1403	tb Cyrus Lawrence, 1981	2975	in 2000
1325	tb Lee Suggs, 2002	2974	in 2002
1265	tb Darren Evans, 2008	2932	in 1974
1221	tb Cyrus Lawrence, 1980	2835	in 1956
1207	tb Lee Suggs, 2000	2793	in 1999
1137	tb Branden Ore, 2006	2782	in 2010
1130	rb Dwayne Thomas, 1993	2757	in 1976
1119	rb Roscoe Coles, 1976	2721	in 2003
1119	tb Shyrone Stith, 1999	2706	in 2009
1045	rb Roscoe Coles, 1975	2616	in 2011
1036	rb Phil Rogers, 1973	2600	in 1978
1029	tb Maurice Williams, 1986		

RUSHING TOUCHDOWNS

Ind	ividual	

dividual		Tear	Team	
	27	tb Lee Suggs, 2000	46	in 2000
	22	tb Lee Suggs, 2002	35	in 1999
	21	tb Kevin Jones, 2003	35	in 2002
	21	tb Ryan Williams, 2009	33	in 1974
	16	tb Branden Ore, 2006	33	in 2003
	13	tb Tommy Francisco, 1966	33	in 2009
	13	tb James Barber, 1972	32	in 1956

1	13	tb Ken Oxendine, 1996
1	13	tb Shyrone Stith, 1999
1	1	tb Terry Smoot, 1969
1	1	qb Bruce Arians, 1974
1	1	tb Dwayne Thomas, 1993
1	1	tb Cedric Humes, 2005
1	1	tb Darren Evans, 2008
1	1	tb Darren Evans, 2010
1	1	qb Logan Thomas, 2011

PASSING ATTEMPTS Individual

dividu	al	Team	
441	qb Michael Brewer, 2014	456	in 2014
429	qb Logan Thomas, 2012	440	in 1972
427	qb Don Strock, 1972	437	in 2012
402	qb Logan Thomas, 2013	432	in 2013
391	qb Logan Thomas, 2011	405	in 2011
356	qb Don Strock, 1971	379	in 2007
315	qb Tyrod Taylor, 2010	368	in 1971
306	qb Bryan Randall, 2004	343	in 2010
302	qb Sean Glennon, 2006	329	in 1990
296	qb Will Furrer, 1990	324	in 1988
296	qb Maurice DeShazo, 1994	322	in 2006
294	qb Jim Druckenmiller, 1995	319	in 2004
289	qb Marcus Vick, 2005	317	in 1994
279	qb Will Furrer, 1988	313	in 1991
257	qb Will Furrer, 1991	313	in 1995
254	qb Grant Noel, 2001		

PASSING COMPLETIONS

Individual		Team	
262	qb Michael Brewer, 2014	243	in 2011
234	qb Logan Thomas, 2011	243	in 2013
228	qb Don Strock, 1972	233	in 1972
227	qb Logan Thomas, 2013	224	in 2012
220	qb Logan Thomas, 2012	219	in 2007
195	qb Don Strock, 1971	202	in 1971
188	qb Tyrod Taylor, 2010	200	in 2010
177	qb Marcus Vick, 2005	192	in 1990
173	qb Will Furrer, 1990	181	in 2003
170	qb Bryan Randall, 2004	181	in 2005
170	qb Sean Glennon, 2006	181	in 2006
164	qb Maurice DeShazo, 1994	180	in 1991
158	qb Bryan Randall, 2002	179	in 2004
151	qb Jim Druckenmiller, 1995		
150	qb Bryan Randall, 2003		

PASSING YARDS Individual

Individual		Team	
3243	qb Don Strock, 1972	3348	in 1972
3013	qb Logan Thomas, 2011	3166	in 2011
2976	qb Logan Thomas, 2012	3071	in 2013
2907	qb Logan Thomas, 2013	3002	in 2012
2743	qb Tyrod Taylor, 2010	2850	in 2010
2692	qb Michael Brewer, 2014	2826	in 2014
2577	qb Don Strock, 1971	2756	in 2007
2393	qb Marcus Vick, 2005	2695	in 1971
2311	qb Tyrod Taylor, 2009	2502	in 2003
2264	qb Bryan Randall, 2004	2473	in 2005
2191	qb Sean Glennon, 2006	2435	in 2004
2134	qb Bryan Randall, 2002	2391	in 2009
2122	qb Will Furrer, 1990	2373	in 1990
2110	qb Maurice DeShazo, 1994	2363	in 2006
2103	qb Jim Druckenmiller, 1995	2229	in 2002

PASSING TOUCHDOWNS

Individu	al	Team	
24	qb Tyrod Taylor, 2010	24	in 1993
22	qb Maurice DeShazo, 1993	24	in 2004
21	qb Brian Randall, 2004	24	in 2010
19	qb Will Furrer, 1990	21	in 2011
19	qb Logan Thomas, 2011	20	in 1990
18	qb Logan Thomas, 2012	19	in 2014
18	qb Michael Brewer, 2014	18	in 1972
17	qb Jim Druckenmiller, 1996	18	in 2005
17	qb Marcus Vick, 2005	18	in 2012
16	qb Don Strock, 1972	17	in 1996
16	qb Grant Noel, 2001	17	in 2003

16 gb Logan Thomas, 2013 15 qb Will Furrer, 1991

30 in 2005

30 in 2010

28 in 1993

27 in 1983

27 in 1996

15 qb Bryan Randall, 2003

PASS RECEPTIONS Individual

dividual			
se Jarrett Boykin 20	11		
fl Danny Coale 20	11		
wr Isaiah Ford20	14		
se Ernest Wilford 20	03		
se Jarrett Boykin 20	10		
se Ernest Wilford 20	02		
se Marcus Davis 20	12		
wr Willie Byrn 20	13		
wi wine by mine by mine 20			
wr Willie Byrn			
	14		
wr Willie Byrn20	14 71		
wr Willie Byrn20 te Mike Burnop	14 71 07		
wr Willie Byrn20 te Mike Burnop	14 71 07 13		
wr Willie Byrn 20 te Mike Burnop 19 se Josh Morgan 20 wr Demitri Knowles 20	14 71 07 13 14		
wr Willie Byrn 20 te Mike Burnop 19 se Josh Morgan 20 wr Demitri Knowles 20 te Bucky Hodges 20	14 71 07 13 14 72		
wr Willie Byrn 20 te Mike Burnop 19 se Josh Morgan 20 wr Demitri Knowles 20 te Bucky Hodges 20 wr Ricky Scales 19	14 71 07 13 14 72 79		
1	se Jarrett Boykin		

17 in 2007

RECEIVING YARDS

Individual

962	fl André Davis 1999
953	se Marcus Davis 2012
925	se Ernest Wilford 2002
904	fl Danny Coale 2011
886	se Ernest Wilford 2003
847	se Jarrett Boykin 2010
835	se Jarrett Boykin 2009
826	wr Ricky Scales 1972
815	se Corey Fuller 2012
772	wr Ricky Scales 1973
761	se Jarrett Boykin 2011
732	fl Danny Coale 2010
709	wr Isaiah Ford2014
706	wb Sidney Snell 1979
705	wr Donnie Reel 1971
703	se Antonio Freeman 1992

RECEIVING TDS

Individual			
9	se Antonio Freeman	1993	
9	fl André Davis	1999	
8	wb Sidney Snell	1980	
8	se Ricky Hall	1998	
7	wr Ricky Scales	1972	
7	wr Ricky Scales	1973	
7	wb Sidney Snell	1979	
7	se Mike Giacolone	1981	
7	se Bo Campbell	1991	
7	fl André Davis	2001	
7	se Ernest Wilford	2002	
7	te Bucky Hodges	2014	

TOTAL TOUCHDOWNS

Individu	al	Теа	m
28	tb Lee Suggs, 2000	61	in 2000
22	tb Lee Suggs, 2002	61	in 2003
22	tb Ryan Williams, 2009	59	in 2010
21	tb Kevin Jones, 2003	57	in 1999
17	tb Branden Ore, 2006	56	in 2002
14	tb Tommy Francisco, 1966	55	in 1993
13	rb James Barber, 1972	55	in 2005
13	tb Ken Oxendine, 1996	51	in 2009
13	tb Shyrone Stith, 1999	48	in 2004
12	tb Terry Smoot, 1969	48	in 2007
12	tb Dwayne Thomas, 1993	48	in 2011
12	tb Trey Edmunds, 2013		

TOTAL POINTS

Individual		Tea	m
168	tb Lee Suggs, 2000	474	in 2010
144	tb Lee Suggs, 2002	460	in 2003
132	tb Ryan Williams, 2009	455	in 1999

2015 VIRGINIA TECH FOOTBALL

126	tb Kevin Jones, 2003	443	in 2000
116	pk Chris Hazley, 2010	440	in 2005
108	pk Brandon Pace, 2005	429	in 2002
108	pk Jud Dunlevy, 2007	414	in 2009
108	pk Matt Waldron, 2009	402	in 2007
107	pk Shayne Graham, 1999	400	in 1993
106	pk Brandon Pace, 2004	400	in 2004
103	pk Shayne Graham, 1998	391	in 2011
102	tb Branden Ore, 2006	359	in 2001
101	pk Dustin Keys, 2008	349	in 1996
PUN	тѕ		
Individu	al	Теа	m
88	Gene Fisher, 1967	89	in 2007
88	Brent Bowden, 2007	88	in 1967
82	Jack Simcsak, 1968	82	in 1968
83	A.J. Hughes, 2014	83	in 2014
79	Bill Renner, 1982	81	in 2012
79	A.J. Hughes, 2012	80	in 1982
78	A.J. Hughes, 2013	79	in 1970
77	Chris Baucia, 1989	79	in 1989
69	Brent Bowden, 2008	79	in 2013
68	Gene Fisher, 1966	74	in 1988
68	George Roberts, 1976	72	in 2008
66	Jack Williams, 1952	71	in 1950
66	Jack Simcsak, 1969		
66	Chris Baucia, 1990		
PUN	TING AVERAGE		
Individu	al	Team	
45.1	Jimmy Kibble, 1997	44.2	in 2013
44.1	A.J. Hughes, 2013	43.8	in 2009
44.0	Brian Saunders, 2010	43.3	in 2010
43.8	Brent Bowden, 2009	43.2	in 2005
43.2	Nic Schmitt, 2005	42.3	in 2007
42.5	Brent Bowden, 2007	42.3	in 1979
42.3	Dave Smigelsky, 1979	42.1	in 1994
42.2	NI: C 1	42.0	. 4007

Nic Schmitt, 2006

George Roberts, 1977

George Roberts, 1976

Jimmy Kibble, 1998

Andy Hromyak, 1972

Dave Smigelsky, 1978

Overall winning seasons: 85

2005, 2007, 2010 & 2011

Most losses in a season: 10 in 1950

Ended by Syracuse, Sept. 28, 1996)

Overall losing seasons: 27

Overall .500 seasons: 9

Overall record: *712-451-46 (121 seasons)

Most wins in a season: 11 in 1999, 2000,

Most consecutive wins: 13 (Sept. 23, 1995 vs.

Miami through Sept. 21, 1996 vs. Rutgers ...

Most consecutive losses: 10 (Sept. 30, 1950

Maryland ... Ended against Marshall, Sept.

Most wins at home in a season: 7 in 1996 &

Most losses at home in a season: 4 in 1992

Most consecutive wins at home: 23 (Nov. 7,

1914 vs. Marshall through Oct. 9, 1920 vs.

Emory & Henry ... Ended by Maryland, Oct.

Most consecutive losses at home: 9 (Sept. 25,

Oct. 27, 1951 vs. N.C. State ... Ended against

1948 vs. George Washington through

Richmond, Nov. 17, 1951)

vs. Quantico through Dec. 2, 1950 vs.

Robbie Colley, 1994

David Cox. 1984

41.2 Jack Simcsak, 1969

41.0 David Cox. 1983

42.2

42.1

42.1

41.9

41 5

41.5

41.4

41.0

PUNT RETURNS Indivia

٦di	ividu	al	Теа	m
	51	John Ludlow, 1982	53	in 1982
	40	Ricky Hall, 1999	47	in 1998
	39	Antonio Freeman, 1994	47	in 2004
	38	Angelo Harrison, 1998	46	in 2005
	37	John Ludlow, 1980	45	in 1969
	37	Derek Carter, 1983	45	in 1983
	36	Greg Stroman, 2014	45	in 2014
	35	John Ludlow, 1981	44	in 1980
	35	André Davis, 2001	44	in 1994
	34	Tim Bosiack, 1970	44	in 1996
	34	Billy Myers, 1984	44	in 2013
	33	DeAngelo Hall, 2003	43	in 1970

PUNT RETURN YARDAGE Inc

dividual		Tea	m
510	Ricky Hall, 1999	711	in 2000
487	DeAngelo Hall, 2003	659	in 2007
467	Antonio Freeman, 1994	589	in 1994
455	Eddie Royal, 2007	572	in 1998
420	Frank Loria, 1967	572	in 2002
437	André Davis, 2001	560	in 2001
396	André Davis, 2000	558	in 1952
376	Angelo Harrison, 1998	554	in 1967
375	Billy Anderson, 1952	537	in 1957
352	DeAngelo Hall, 2002	537	in 2003
348	Jayron Hosley, 2009	518	in 1999
335	Billy Myers, 1984	451	in 1956
304	Eddie Royal, 2006	446	in 1958

in 1950

in 1973

in 1988

in 2010

in 1971

in 2011

in 1974

in 2008

in 1977

in 2007

in 2012

KICKOFF RETURNS Indiv

42.0 in 1997

41.6 in 2006

in 1984

in 1976

in 1977

in 1969

in 1998

in 1952

in 1978

40.3 in 1983

41.9

41.5

414

41.2

40.8

40.7

40.4

vidu	al	Tea
33	Billy Hardee, 1973	67
25	Rich Matijevich, 1970	64
25	Marcus Mickel, 1989	50
24	Kenny Lewis, 1977	50
23	Larry Fallen, 1978	48
23	Richard Johnson, 2002	47
22	Bob Thomas, 1982	46
22	Jon Jeffries, 1987	46
22	André Kendrick, 2000	45
22	Dyrell Roberts, 2008	45
22	David Wilson, 2010	45
22	David Wilson, 2011	
22	Demitri Knowles, 2013	

KICKOFF RETURN YARDAGE

RICKOTT RETORICTARDAGE				
Individual Team				
758	Billy Hardee, 1973	1431	in 1973	
595	Demitri Knowles, 2012	1136	in 2010	
584	David Wilson, 2010	1082	in 2012	
574	Dyrell Roberts, 2009	1075	in 1950	
561	Jon Jeffries, 1987	994	in 2009	
549	Mike Imoh, 2003	962	in 1971	
546	Marcus Mickel, 1989	947	in 2008	
545	Dyrell Roberts, 2008	941	in 2011	
540	Kenny Lewis, 1977	909	in 1987	
526	Larry Fallen, 1978	872	in 1988	
501	Rich Matijevich, 1970	866	in 1977	
INTERCEPTIONS				

57 58				
0				
ō				
)2				
54				
98				
00				
0				
34				
)7				
33				
53				
)8				
INTERCEPTION YARDAGE				
54				

Ir 475 in 1998 203 Ib Mike Widger, 1968 fs Ashley Lee, 1983 423 in 1968 182 171 fs Willie Pile. 2002 409 in 2002 166 cb Eric Green, 2003 404 in 2003 155 fs Ashley Lee, 1984 397 in 1967 149 hb Ron Davidson, 1967 365 in 2004 142 cb Victor Harris, 2008 364 in 2010 121 cb Tyronne Drakeford, 1992 355 in 1983 350 in 1984 119 hb Dickie Beard, 1954 119 rov Davon Morgan, 2010 335 in 2008 325 in 1960

Overall record in season openers: 84-36-1

Overall record in season openers at home:

Most consecutive opening-game wins: 40

Most consecutive opening-game losses: 8

1996 vs. Miami ... still ongoing at start

Most consecutive shutouts: 7 (Nov. 7, 1903

Mary ... Ended by UNC, Oct. 29, 1904)

Most consecutive shutouts by opponents:

5 (Sept. 25, 1948 vs. George Washington

through Oct. 23, 1948 vs. Duke ... Ended

Most ties in a season: 3; 1924, 1933 & 1946

Most consecutive ties: 2; five different times

*Temple forfeited a win to Tech during the 1986 season because of an ineligible player.

(This win is not recognized by the NCAA.)

Most consecutive games scoring: 256 (Sept. 23,

Most shutouts in a season: 7 in 1905 & 1906

vs. UNC through Oct. 22, 1904 vs. William &

Most shutouts by opponents in a season: 5 in

64-13-0

(1903 through 1942)

(1968 through 1975)

of the 2015 season)

five different seasons

against Army, Oct. 30, 1948)

MISCELLANEOUS RECORDS

Most wins on the road in a season: 7 in 1963 & 1995 (includes neutral sites)

Most consecutive wins on the road: 9 (Sept.

- 30, 1995 vs. Pittsburgh through Sept.
- 14, 1996 vs. Boston College ... Ended by
- Syracuse, Sept. 28, 1996)
- Most losses on the road in a season: 7 in 1950 (includes neutral sites)
- Most consecutive losses on the road: 9 (Sept. 19, 1987 vs. Virginia through Sept. 24, 1988 vs. Syracuse ... Ended against Cincinnati, Oct. 15.1988)
- Undefeated seasons: 2; 1918 (7-0) & 1954 (8-0-1)
- Winless seasons: 3; 1893 (0-2), 1948 (0-8-1) & 1950 (0-10)
- Undefeated seasons at home: 55
- Winless seasons at home: 6
- Undefeated seasons on the road: 4; 1901, 1918, 1954 & 1995 (includes neutral sites)
- Winless seasons on the road: 7 (includes neutral sites)
- Most consecutive winning seasons: 22 (1993 through present)
- Most consecutive losing seasons: 8 (1945 through 1952)

15, 1951)

23.1920)

2006

LONGEST PLAYS SINCE 1954

PUNT RETURNS

Yds.	Player	Opponent	Date
95	Frank Loria	Miami	11/4/67
94	Kyshoen Jarrett	Pittsburgh	9/15/12
87	André Davis	East Carolina	9/7/00
84	Justin Harper	Kansas	1/3/08
82	Bob Schweickert	VMI	11/28/63
82	Eddie Royal	Clemson	10/6/07
80	Frank Loria	Geo. Washington	9/24/66
80	Frank Loria	Florida State	10/29/66
80	Antonio Freeman	Pittsburgh	10/22/94
80	Jayron Hosley	Central Michigan	10/9/10
77n	Billy Hardee	Virginia	10/19/74
76	André Davis	West Virginia	10/12/00

KICKOFF RETURNS

Yds.	Player	Opponent	Date
100	Larry Fallen	Clemson	10/7/78
100	Victor Harris	Clemson	10/6/07
99	Tommy Walker	VMI	11/28/63
99	Eddie Hunter	South Carolina	10/11/86
98	Dyrell Roberts	Alabama	9/5/09
96	Terry Strock	Virginia	10/21/61

A PUNT WAS RETURNED FOR A TOUCHDOWN:

96	Billy Hardee	South Carolina	10/6/73
95	Dickie Longerbeam	Richmond	9/25/65
93	Tommy Francisco	VMI	11/25/65

93 Demitri Knowles.....North Carolina.....10/6/12

INTERCEPTION RETURNS

Yds.	Player	Opponent	Date
100	s Keion Carpenter	Miami	11/16/96
98	lb Jamel Smith	Rutgers	11/21/98
96	fs Willie Pile	Miami	12/7/02
95	s Kirk Alexander	Cincinnati	10/19/91
94	s Ashley Lee	Vanderbilt	11/12/83
90	lb Randy Cockrell	Navy	10/3/87
88n	hb Johnny Watkins	William & Mary	10/15/60
88	fs Ashley Lee	Vanderbilt	11/12/83
87	Ib Clarence Culpepper	William & Mary	9/23/67
85	lb Mike Johnson	Appalachian St	10/23/82
85	rov Pierson Prioleau	Boston College	10/8/98

FIELD GOALS

Yds.	Player	Opponent	Date
61	c Wayne Latimer	Florida State	10/11/75
59	c Dave Strock	So. Mississippi	11/4/72

56	s Paul Engle	Virginia	10/15/77
56	s Cody Journell	Boston College	11/2/13
55	c Jack Simcsak	Kentucky	10/11/69
55	c Dave Strock	So. Mississippi	11/4/72
53	s Shayne Graham	Clemson	9/12/98
55	c Wayne Latimer	Virginia	10/20/73
53	c Dave Strock	Oklahoma State	10/14/72
52	s Shayne Graham	Pittsburgh	10/30/99
52	s Jud Dunlevy	UNC	9/29/07
52	s Chris Hazley	UNC	11/13/10
51	c Wayne Latimer	Houston	10/12/73
c: con	ventional-style s: socce	er-style	

PUNTS

Player	Opponent	Date
Gene Fisher	.at West Virginia1	0/28/67
Jimmy Kibble	.at Pittsburgh1	1/22/97
Michael Branthover	.at Duke1	0/29/11
Bill Renner	Appalachian State1	0/24/81
Jack Simcsak	.at Richmond	10/4/69
	Gene Fisher Jimmy Kibble Michael Branthover Bill Renner	Player Opponent Gene Fisher

RUNNING PLAYS Yc

		OT EATO		
Yds.		Player	Opponent	Date
96	qb	Bob Schweickert	Wake Forest	11/10/62
89	rb	Roscoe Coles	Auburn	10/4/75
88	fb	Ken Edwards	Florida State	11/2/68
87	tb	Kevin Jones	Temple	11/10/01
86	tb	J.C. Coleman	Duke	10/13/12
84	tb	Ryan Williams	Miami	11/20/10
82	hb	Phil Rogers	VMI	11/15/75
82	qb	Michael Vick	Boston College	
81	qb	Al Clark	Rutgers	
80	tb	Kevin Jones	Pittsburgh	11/8/03
77	qb	Warren Price	William & Mary	
77n	tb	Tommy Francisco	Wake Forest	
77	qb	David Lamie	William & Mary	10/8/77
77	tb	Trey Edmunds	Alabama	8/31/13
76	fb	George Constantinides	Richmond	10/21/67
76	fb	Jarrett Ferguson	Syracuse	11/14/98
76	tb	Chris Mangus	Western Carolina	
75	qb	Michael Vick	Temple	11/20/99
75	qb	Bryan Randall	Syracuse	10/11/03

PASS PLAYS Yds.

91

88

87

87n

85n

85

83 83n

81n

80 80

80

80

80

80

78

78

75

	Players (Opponent)	Date
qb	Steve Casey to wb Sidney Snell (VMI)	11/17/79
qb	Erik Chapman to se Donald Wayne Snell (UR)	11/8/86
qb	Bryan Randall to se Ernest Wilford (Syracuse)	11/9/02
qb	Bryan Randall to te Keith Willis (Syracuse)	11/9/02
qb	Jim Druckenmiller to fl Bryan Still (Pittsburgh)	9/30/95
qb	Logan Thomas to se Marcus Davis (Pittsburgh)	9/15/12
qb	Treg Koel to se Antonio Freeman (West Va.)	9/26/92
qb	Logan Thomas to fl Willie Byrn (UNC)	10/5/13
qb	Tyrod Taylor to fl Danny Coale (Nebraska)	9/19/09
hb	Phil Rogers to wr Ricky Scales (Virginia)	10/20/73
qb	Jim Druckenmiller to fl Bryan Still (Boston College)	9/7/95
qb	Al Clark to fl Marcus Gildersleeve (Rutgers)	8/30/97
qb	Bryan Randall to Eddie Royal (Georgia Tech)	10/28/04
qb	Bryan Randall to Josh Morgan (Auburn)	1/3/05
qb	Ju-Ju Clayton to se Marcus Davis (Boston College)	10/10/09
qb	Don Strock to se Jimmy Quinn (Ohio)	10/23/71
qb	Will Furrer to tb Vaughn Hebron (West Va.)	10/6/90
qb	Bryan Randall to se Ernest Wilford (Syracuse)	11/9/02

n: non-scoring plays

OPPONENTS' LONGEST PLAYS

Longest run from scrimmage: 97 yards, rb Larry Key of Florida State, Nov. 20, 1976, at Tallahassee

Longest pass completion: 97 yards, qb Tim Hasselbeck to wr Dedrick Dewalt of Boston College, Nov. 26, 1999, at Blacksburg

- Longest kickoff return: 100 yards, Leon Bright of Florida State, Nov. 16, 1974, at Tallahassee and Jim Stewart of Tulsa, Nov. 6, 1976, at Blacksburg
- Longest punt return: 89 yards, Tommy Warner of Tulane, Sept. 20, 1957, at New Orleans

Longest interception return: 99 yards, Marcus Mauney of West Virginia, Nov. 23, 1974, at Blacksburg

- Longest field goal: 56 yards, Ken Stadlin of Virginia, Sept. 29, 1984, at Blacksburg
- Longest punt: 78 yards, Mark Fazzolari of West Virginia, Nov. 6, 1999, at Morgantown, W.Va.

≻
Ř
0
5

Ŧ

VT Sept. 15, 2012 Kyshoen Jarrett vs. Pittsburgh, at Pittsburgh, Pa., 94 yards William Likely of Maryland, at Blacksburg, Va., 63 yards Nov 16 2013 Onn A KICKOFF WAS RETURNED FOR A TOUCHDOWN: VT Oct. 6. 2012 Demitri Knowles vs. North Carolina, at Chapel Hill, N.C., 93 yards Christion Jones of Alabama, at Atlanta, Ga., 94 yards Opp. Aug. 31, 2013 A PASS INTERCEPTION WAS RETURNED FOR A TOUCHDOWN: Oct. 4. 2014 Kendall Fuller vs. North Carolina, at Chapel Hill, N.C., 47 vards VT Nov. 28, 2014 Onn David Dean of Virginia, at Blacksburg, Va., 3 yards A PUNT WAS BLOCKED: VT Nov. 28, 2014 C.J. Reavis vs. Virginia, at Blacksburg, Va. Gabriel Terry of Miami, at Miami Gardens, Fla. Opp. Nov. 1, 2012 A PUNT WAS BLOCKED FOR A TOUCHDOWN: VT Nov. 28, 2014 C.J. Reavis blocked a Virginia punt and Bucky Hodges recovered it for a TD, at Blacksburg, Va. Aug. 30, 2008 T.J. Lee of ECU blocked a punt and returned it for a TD, at Charlotte, N.C. Opp. A SAFETY WAS RECORDED: VT Sept. 27, 2014 Western Michigan punter tackled in the end zone, at Blacksburg, Va. Dec. 6, 2008 Tech punter intentionally ran out of end zone vs. Boston College, at Tampa, Fla. Opp. A FUMBLE WAS RECOVERED FOR A TOUCHDOWN: VT Nov. 9, 2013 Demitri Knowles vs. Miami, at Miami Gardens, Fla. (offensive) Opp. Dec. 28, 2012 Khaseem Greene of Rutgers, at Orlando, Fla. A FUMBLE OR INTERCEPTED FUMBLE WAS RETURNED FOR A TOUCHDOWN: Dec. 27, 2014 Greg Stroman vs. Cincinnati, at Annapolis, Md., returned fumble 12 yards VT Brent Urban of Virginia, at Blacksburg, Va., returned fumble 16 yards Opp. Nov. 24, 2012 TEAMMATES RUSHED FOR 100 YARDS IN SAME GAME:

THE LAST TIME ...

VT Oct. 2, 2010 Darren Evans (160) and Tyrod Taylor (121) vs. NC State, at Raleigh, N.C. Duke Johnson (249) and Gus Edwards (115) of Miami, at Blacksburg, Va. Opp. Oct. 23. 2014 A QB SURPASSED THE CENTURY MARK IN RUSHING AND PASSING IN ONE GAME: Oct. 26, 2013 VT Logan Thomas (101 rushing: 214 passing) vs. Duke, at Blacksburg, Va. Sept. 20, 2014 Opp. Justin Thomas (165 rushing; 125 passing) of Georgia Tech, at Blacksburg, Va.

VARSITY LETTERMEN (1932-2014)

Behl, Dennis...


.1979, 1980

Abbott, Brooks. 2012 Abraham, Jack 1969, 1970, 1971, Adams, Jake 1961, 1962, 1963 Adams, Jim 1946, 1947 Adams, Jak 1972, 1974, 1975, 1976, Adams, Paul 1972, 1974, 1975, 1976, Adibi, Nathaniel 2000, 2001, 2002, 2003 Adibi, Xavier 2004, 2005, 2006, 2007 Agee, Peery. 1983, 1984 Agemy, Jamel 1984, 1985, 1986, 1987 Aguilar, Art 1968 Albright, Kyle 1961, 1962, 1963 Albrittain, Chris 1977, 1978 Alkond, Exerce 2013, 2014 Allen, Bob 1952 Allen, Bobby 1979, 1980, 1981 Allen, Bobby 1979, 1988, 1986 Allen, Bobby 1979, 1988, 1986 Anderson, Billy 1952, 1953, 1954 Anderson, Billy 1952, 1953, 1954 Anderson, Billy 1952, 1953, 1954 Anderson, James 2002, 2003, 2004, 2005 Anderson, James 2002, 2003, 2004, 2005 Anderson, James 2002, 2003, 2004, 2005 Anderson, Ka
Adams, Jake 1961, 1962, 1963 Adams, Jim 1946, 1947 Adams, Paul 1972, 1974, 1975, 1976 Adibi, Nathaniel 2000, 2001, 2002, 2003 Adibi, Xavier 2004, 2005, 2006, 2007 Agee, Peery 1983, 1984 Agemy, Jamel 1984, 1985, 1986, 1987 Aguilar, Art 1961, 1962, 1963 Albright, Kyle 1961, 1962, 1963 Albright, Kyle 1961, 1962, 1963 Albridtain, Chris 1977, 1978 Alexander, Kirk 1989, 1990, 1991, 1992 Alford, Dewayne 2013, 2014 Allen, Bob 1952 Allen, Boby 1979, 1980, 1981 Allen, Jesse 2004, 2005, 2006 Ambers, Andy 1984, 1985, 1986 Anderson, Jilly 1952, 1953, 1954 Anderson, James 2002, 2003, 2004, 2005 Anderson, Van 1939, 1940, 1941 Anderson, Van 1939, 1940, 1941
Adams, Jim 1946, 1947 Adams, Paul 1972, 1974, 1975, 1976 Adibi, Xathaniel 2000, 2001, 2002, 2003 Adibi, Xavier 2004, 2005, 2006, 2007 Ageen, Jamel 1984, 1985, 1986, 1987 Aguilar, Art 1968 Albright, Kyle 1961, 1962, 1963 Albright, Kyle 1979, 1978 Allen, Bob 1972, 1973, 1974 Allen, Bob 1952 Allen, Bob 1952 Allen, Boby 1979, 1980, 1981 Allen, Jesse 2004, 2005, 2006 Ambers, Andy 1984, 1985, 1986 Amderson, Isily 1952, 1953, 1954 Anderson, James 2002, 2003, 2004, 2005 Anderson, James 2002, 2003, 2004, 2005 Anderson, Van 1939, 1940, 1941 Anderson, Van 1939, 1940, 1941 Anderson, Van 1
Adams, Paul 1972, 1974, 1975, 1976 Adibi, Nathaniel 2000, 2001, 2002, 2003 Adibi, Xavier 2004, 2005, 2006, 2007 Agee, Peery 1983, 1984 Agemy, Jamel 1984, 1985, 1986, 1987 Aguilar, Art 1968 Albright, Kyle 1961, 1962, 1963 Albright, Kyle 1979, 1979, 1978 Allen, Bob 1952 Allen, Boby 1979, 1980, 1981 Allen, Boby 1979, 1980, 1981 Allen, Jesse 2004, 2005, 2006 Ambers, Andy 1984, 1985, 1986 Amos, Mike 1988 Anderson, James 2002, 2003, 2004, 2005 Anderson, James 2002, 2003, 2004, 2005 Anderson, James 2002, 2003, 2004, 2005 Anderson, Van 1939, 1940, 1941 Anderson, Van 1939, 1940, 1941 Anderson, Van 1939, 1940, 1941 Anderson, Van
Adibi, Nathaniel. 2000, 2001, 2002, 2003 Adibi, Xavier 2004, 2005, 2006, 2007 Agee, Peery 1983, 1984 Agemy, Jamel 1984, 1985, 1986, 1987 Aguilar, Art. 1968 Albright, Kyle 1961, 1962, 1963 Albright, Kyle 1961, 1962, 1963 Albright, Kyle 1979, 1978 Albrowarder, Kirk 1989, 1990, 1991, 1992 Alford, Dewayne 2013, 2014 Allen, Bob 1952 Allen, Bobby 1979, 1980, 1981 Allen, Bobby 1979, 1980, 1981 Alders, Andy 1984, 1985, 1986 Amders, Cliff 1997, 1998, 1999 Anderson, Billy 1952, 1953, 1954 Anderson, James 2002, 2003, 2004, 2005 Anderson, James 2002, 2003, 2004, 2005 Anderson, James 2002, 2003, 2004, 2005 Anderson, Van 1939, 1940, 1941 Anderson, James 2002, 2003, 2004, 2005 Anderson, Van 1939, 1940, 1941 Anderson, James 2002, 2003, 2004, 2005 Anderson, James 2002, 2003, 2004, 2005 Anderadis, Chris 1996 <tr< td=""></tr<>
Adibi, Xavier 2004, 2005, 2006, 2007 Agee, Peery. 1983, 1984 Agemy, Jamel 1984, 1985, 1986, 1987 Aguilar, Art. 1961, 1962, 1963 Albritain, Chris 1977, 1978 Alexander, Kirk 1989, 1990, 1991, 1992 Alford, Dewayne 2013, 2014 Allen, Bob 1979, 1980, 1981 Allen, Boby 1979, 1980, 1981 Allen, Boby 1979, 1980, 1981 Allen, Jesse 2004, 2005, 2006, 2005, 2006 Ambers, Andy 1984, 1985, 1986 Anderson, Billy 1952, 1953, 1954 Anderson, James 2002, 2003, 2004, 2005 Anderson, James 2002, 2003, 2004, 2005 Anderson, James 2002, 2003, 2004, 2005 Anderson, James 2002, 1953, 1954 Anderson, James 2002, 2003, 2004, 2005 Anderson, James 2002, 2003, 2004, 2005 Anderson, James 2002, 2003, 2004, 2005 Anderson, James 1939, 1940, 1941 Anderson, James 1939, 1940, 1941 Anderson, Van 1939, 1940, 1941 Anderson, Kars 1986 Arbaugh, Mike 1973, 1974, 1
Agee, Peery. 1983, 1984 Agemy, Jamel 1984, 1985, 1986, 1987 Aguiar, Art 1968 Albright, Kyle 1961, 1962, 1963 Albrittain, Chris 1977, 1978 Albrittain, Chris 1999, 1990, 1991, 1992 Alford, Dewayne 2013, 2014 Allen, Bob 1979, 1980, 1981 Allen, Boby 1979, 1980, 1981 Allen, Boby 1979, 1980, 1981 Allen, Boby 1979, 1980, 1981 Allen, Jesse 2004, 2005, 2006 Ambers, Andy 1984, 1985, 1986 Amos, Mike 1988 Anderson, Billy. 1952, 1953 Anderson, James 2002, 2003, 2004, 2005 Anderson, Van 1939, 1940, 1941 Anderson, Van 1939, 1947, 1976 Arbaugh, Mike 1973, 1974, 1976 Arbaugh, Mike 1972, 1973, 1974 Arisan, Bruce 2012
Agemy, Jamel 1984, 1985, 1986, 1987 Aguilar, Art 1968 Albright, Kyle 1961, 1962, 1963 Albright, Kyle 1961, 1962, 1963 Albrittain, Chris 1977, 1978 Alexander, Kirk 1989, 1990, 1991, 1992 Alford, Dewayne 2013, 2014 Allen, Bob 1979, 1980, 1981 Allen, Bobby 1979, 1980, 1981 Allen, Jesse 2004, 2005, 2006 Ambers, Andy 1984, 1985, 1986 Anderson, Jike 1988 Anderson, James 2002, 2003, 2004, 2005 Anderson, James 2002, 2003, 2004, 2005 Anderson, Van 1939, 1940, 1941 Andreadis, Chris 1996 Anderson, Van 1939, 1940, 1941 Andreadis, Chris 1996 Arbaugh, Mike 1973, 1974, 1976 Arkema, Matt 2012 Aromire, Boye 2011 Arrington, Marvin 1990, 1991, 1992
Aguilar, Art. 1968 Albright, Kyle 1961, 1962, 1963 Albright, Kyle 1961, 1962, 1963 Albrittain, Chris 1977, 1978 Alexander, Kirk 1989, 1990, 1991, 1992 Alford, Dewayne 2013, 2014 Allen, Bob 1952 Allen, Boby 1979, 1980, 1981 Allen, Jesse 2004, 2005, 2006 Ambers, Andy 1984, 1985, 1986 Amos, Mike 1988 Anderson, Jiffs 1997, 1998, 1999 Anderson, Silly 1952, 1953, 1954 Anderson, James 2002, 2003, 2004, 2005 Anderson, James 2002, 2003, 2004, 2005 Anderson, Van 1939, 1940, 1941 Anderson, Kars 1976 Arbaugh, Mike 1973, 1974, 1976 Arisan, Bruce 1972, 1973, 1974 Arkema, Matt 2012 Aromire, Boye 2011
Albright, Kyle 1961, 1962, 1963 Albrittain, Chris 1977, 1978 Alexander, Kirk 1989, 1990, 1991, 1992 Alford, Dewayne 2013, 2014 Allen, Bob 1952 Allen, Boby 1979, 1980, 1981 Allen, Boby 1979, 1980, 1981 Allen, Jesse 2004, 2005, 2006 Ambers, Andy 1984, 1985, 1986 Anderson, Kirk 1998 Anderson, Billy 1952, 1953, 1954 Anderson, James 2002, 2003, 2004, 2005 Anderson, Lars 1980 Anderson, Van 1939, 1940, 1941 Andreadis, Chris 1996 Arbaugh, Mike 1973, 1974, 1976 Arkema, Batt 2012 Aromire, Boye 2011 Arrington, Marvin 1990, 1991, 1992
Albrittain, Chris 1977, 1978 Alexander, Kirk 1989, 1990, 1991, 1992 Alford, Dewayne 2013, 2014 Allen, Bob 1979, 1980, 1981 Allen, Boby 1979, 1980, 1981 Allen, Jesse 2004, 2005, 2006 Ambers, Andy 1984, 1985, 1986 Anderso, Cliff 1997, 1998, 1999 Anderson, Billy 1952, 1953, 1954 Anderson, James 2002, 2003, 2004, 2005 Anderson, Lars 1980 Anderson, Van 1939, 1940, 1941 Andreadis, Chris 1996 Arbaugh, Mike 1973, 1974, 1976 Arkema, Bartuce 1972, 1973, 1974, 1976 Aromire, Boye 2011 Arriington, Marvin 1990, 1991, 1992
Alexander, Kirk
Alford, Dewayne 2013, 2014 Allen, Bob 1952 Allen, Bobby 1979, 1980, 1981 Allen, Bobby 1979, 1980, 1981 Allen, Jesse 2004, 2005, 2006 Ambers, Andy 1984, 1985, 1986 Amos, Mike 1988 Anderson, Kilk 1997, 1998, 1999 Anderson, James 2002, 2003, 2004, 2005 Anderson, James 2002, 2003, 2004, 2005 Anderson, James 2002, 2003, 2004, 2005 Anderson, Van 1939, 1940, 1941 Andreadis, Chris 1996 Arbaugh, Mike 1973, 1974, 1976 Arians, Bruce 1972, 1973, 1974, 4rkema, Matt Aromire, Boye 2011 Arrington, Marvin 1990, 1991, 1992
Allen, Bob 1952 Allen, Bobby 1979, 1980, 1981 Allen, Jesse 2004, 2005, 2006 Ambers, Andy 1984, 1985, 1986 Amos, Mike 1988 Anderso, Cliff 1997, 1998, 1999 Anderson, Billy 1952, 1953, 1954 Anderson, James 2002, 2003, 2004, 2005 Anderson, Lars 1980 Anderson, Van 1939, 1940, 1941 Andreadis, Chris 1996 Arbaugh, Mike 1973, 1974, 1976 Arians, Bruce 1977, 1972, 1973, 1974 Arkema, Matt 2012 Aromire, Boye 2011 Arrington, Marvin 1990, 1991, 1992
Allen, Bobby 1979, 1980, 1981 Allen, Jesse 2004, 2005, 2006 Ambers, Andy 1984, 1985, 1986 Amos, Mike 1988 Anderson, Cliff 1997, 1998, 1999 Anderson, Billy 1952, 1953, 1954 Anderson, James 2002, 2003, 2004, 2005 Anderson, James 2002, 2003, 2004, 2005 Anderson, Van 1939, 1940, 1941 Andreadis, Chris 1996 Arbaugh, Mike 1973, 1974, 1976 Arians, Bruce 1972, 1973, 1974 Arkema, Matt 2012 Aromire, Boye 2011 Arrington, Marvin 1990, 1991, 1992
Allen, Jesse 2004, 2005, 2006 Ambers, Andy 1984, 1985, 1986 Amos, Mike 1988, 1997 Anderson, Cliff 1997, 1998, 1999 Anderson, Billy 1952, 1953, 1954 Anderson, James 2002, 2003, 2004, 2005 Anderson, Lars 1980 Andreadis, Chris 1996 Arbaugh, Mike 1973, 1974, 1976 Arbaugh, Mike 1973, 1974, 1976 Arians, Bruce 1972, 1973, 1974 Arkema, Matt 2012 Aromire, Boye 2011 Arrington, Marvin 1990, 1991, 1992
Ambers, Andy 1984, 1985, 1986 Amos, Mike 1988 Anders, Cliff 1997, 1998, 1999 Anderson, Billy 1952, 1953, 1954 Anderson, James 2002, 2003, 2004, 2005 Anderson, Lars 1980 Anderson, Van 1939, 1940, 1941 Andreadis, Chris 1996 Arbaugh, Mike 1973, 1974, 1976 Arians, Bruce 1972, 1973, 1974 Arkema, Matt 2012 Aromire, Boye 2011 Arrington, Marvin 1990, 1991, 1992
Amos, Mike 1988 Anders, Cliff 1997, 1998, 1999 Anderson, Billy 1952, 1953, 1954 Anderson, James 2002, 2003, 2004, 2005 Anderson, Lars 1980 Anderson, Van 1939, 1940, 1941 Andreadis, Chris 1996 Arbaugh, Mike 1973, 1974, 1976 Arians, Bruce 1972, 1973, 1974 Arkema, Matt 2012 Aromire, Boye 2011 Arrington, Marvin 1990, 1991, 1992
Anders, Cliff 1997, 1998, 1999 Anderson, Billy 1952, 1953, 1954 Anderson, James 2002, 2003, 2004, 2005 Anderson, Lars 1980 Anderson, Van 1939, 1940, 1941 Andreadis, Chris 1996 Arbaugh, Mike 1973, 1974, 1976 Arkema, Barce 1972, 1973, 1974 Arkema, Matt 2012 Aromire, Boye 2011 Arrington, Marvin 1990, 1991, 1992
Anderson, Billy
Anderson, James 2002, 2003, 2004, 2005 Anderson, Lars 1980 Anderson, Van 1939, 1940, 1941 Andreadis, Chris 1996 Arbaugh, Mike 1973, 1974, 1976 Arians, Bruce 1972, 1973, 1974 Arkema, Matt 2012 Aromire, Boye 2011 Arrington, Marvin 1990, 1991, 1992
Anderson, Lars
Anderson, Van 1939, 1940, 1941 Andreadis, Chris 1996 Arbaugh, Mike 1973, 1974, 1976 Arians, Bruce 1972, 1973, 1974 Arkema, Matt 2012 Aromire, Boye 2011 Arrington, Marvin 1990, 1991, 1992
Andreadis, Chris 1996 Arbaugh, Mike 1973, 1974, 1976 Arians, Bruce 1972, 1973, 1974 Arkema, Matt 2012 Aromire, Boye 2011 Arrington, Marvin 1990, 1991, 1992
Arbaugh, Mike 1973, 1974, 1976 Arians, Bruce 1972, 1973, 1974 Arkema, Matt 2012 Aromire, Boye 2011 Arrington, Marvin 1990, 1991, 1992
Arians, Bruce 1972, 1973, 1974 Arkema, Matt 2012 Aromire, Boye 2011 Arrington, Marvin 1990, 1991, 1992
Arkema, Matt
Aromire, Boye
Arrington, Marvin
Arthur, Richard1973
Asante, Kevin2012
Ashworth, Fred1942
Ausbrooks, Dwight1983, 1984, 1985
Austin, Larry 1998, 1999, 2000, 2001

	В
Baagee, Mikal	.2001, 2002, 2003, 2004
Baggett, Mason	
Bailey, Dave	
Bailey, Jeff	.1977, 1978, 1979, 1980
Bailey, Leslie	.1986, 1987, 1988, 1989
Bailey, Ricky	
Ballance, Jeff	
Ballard, Frank	
Banks, Antonio	. 1993, 1994, 1995, 1996
Banks, Jim	
Banks, Mac	
Barbour, Billy	
Barefoot, Ken	
Barefoot, Ken (Jr.)	
Barfield, Tyler	
Barnes, Mitcheal	
Barnette, Clyde	
	. 1990, 1991, 1992, 1993
	. 1990, 1991, 1992, 1993
	. 1996, 1997, 1998, 1999
	. 1952, 1953, 1954, 1955
	. 1945, 1946, 1948, 1949
	.1998, 1999, 2000, 2001
	.1973, 1974, 1975, 1976
Becton, Nick	2010, 2011, 2012

	2011, 2012
	1997, 1998, 1999, 2000
	1974, 1976, 1977, 1978
	1985, 1986, 1987, 1988
,	
	1973, 1974, 1975, 1976
	1988, 1989, 1990, 1991
	1967, 1968, 1969
Boitnott, Tim	1987, 1988, 1989
	2011, 2012, 2013, 2014
	2005, 2006, 2007
Boone, Greg	2006, 2007, 2008, 2009
Booth, Don	
Borden, Karl	
Bosiack, Tim	
Boswell, I.W.	
Botnick, Benny	
	2007
	2008, 2009, 2010, 2011
, ,	
	1996, 1997, 1998, 1999
Bradley, Henry	
Bradley, Henry Bradley, Nate	
Bradley, Henry Bradley, Nate Bradshaw, Bill	
Bradley, Henry Bradley, Nate Bradshaw, Bill Brammer, Mike	
Bradley, Henry Bradley, Nate Bradshaw, Bill Brammer, Mike Branch, Tyrone	
Bradley, Henry Bradley, Nate Bradshaw, Bill Brammer, Mike Branch, Tyrone Branthover, Michael	
Bradley, Henry Bradley, Nate Bradshaw, Bill Brammer, Mike Branch, Tyrone Branthover, Michael Breen, Gene	
Bradley, Henry Bradley, Nate Bradshaw, Bill Brammer, Mike Branch, Tyrone Branthover, Michael Breen, Gene Breheny, Chris	
Bradley, Henry Bradley, Nate Bradshaw, Bill Brammer, Mike Branch, Tyrone Branthover, Michael Breen, Gene Breheny, Chris Brewer, Michael	
Bradley, Henry Bradley, Nate Bradshaw, Bill Brammer, Mike Branthover, Michael Breheny, Chris Breheny, Chris Brewer, Michael Bria, Sammy	
Bradley, Henry Bradley, Nate Bradshaw, Bill Brammer, Mike Branch, Tyrone Branthover, Michael Breen, Gene Brekeny, Chris Brewer, Michael Bria, Samny Briggs, Wayne	
Bradley, Henry Bradley, Nate Bradshaw, Bill Brammer, Mike Branchover, Michael Brenchover, Michael Breheny, Chris. Breheny, Chris. Brigs, Sumy Brigs, Swayne Brilliant, Ricky	
Bradley, Henry Bradley, Nate Bradshaw, Bill Brammer, Mike Branthover, Michael Breheny, Chris Breheny, Chris Briener, Michael Briags, Wayne Brilliant, Ricky Brinkley, Ed	
Bradley, Henry Bradey, Nate Bradshaw, Bill Branchover, Michael Branthover, Michael Breen, Gene Breheny, Chris Brewer, Michael Briak, Sammy Briggs, Wayne Brilliant, Ricky Brinkley, Ed Briscoe, Mark	
Bradley, Henry Bradley, Nate Bradshaw, Bill Brammer, Mike Branch, Tyrone Branchover, Michael Breen, Gene Breheny, Chris Brekery, Michael Briakgs, Wayne Brilliant, Ricky Brinkley, Ed Briscoe, Mark Britts, Bill	
Bradley, Henry Bradley, Nate Bradshaw, Bill Brammer, Mike Branch, Tyrone Branthover, Michael Breen, Gene Breker, Michael Bria, Sammy Briggs, Wayne Brilliant, Ricky Brilliant, Ricky Briscoe, Mark Brits, Bill Brooks, Greg	
Bradley, Henry Bradley, Nate Bradshaw, Bill Brammer, Mike Branthover, Michael Breheny, Chris Breheny, Chris Brigs, Wayne Brilliant, Ricky Brinkley, Ed Brinkley, Ed Briotso, Greg Brooks, Greg Brooks, Jaymes	
Bradley, Henry Bradley, Nate Bradshaw, Bill Brammer, Mike Branchover, Michael Brenchover, Michael Breheny, Chris. Brekeny, Chris. Brigs, Swayne Brilliant, Ricky Brinkley, Ed Briskey, Ed Brits, Bill. Brooks, Greg Brooks, Jaymes Brown, Cornell	
Bradley, Henry Bradley, Nate Bradshaw, Bill Brammer, Mike Branthover, Michael Breen, Gene Breheny, Chris. Brewer, Michael Briggs, Wayne Briligas, Wayne Briliant, Ricky Briinkley, Ed Briscoe, Mark Britts, Bill Brooks, Greg Brooks, Jaymes Brown, Cornell Brown, Duane	
Bradley, Henry Bradley, Nate Bradshaw, Bill Brammer, Mike Branthover, Michael Brenen, Gene Breheny, Chris Breheny, Chris Brewer, Michael Briggs, Wayne Brilliant, Ricky Brilliant, Ricky Brinkley, Ed Briscoe, Mark Brists, Bill Brooks, Greg Brown, Cornell Brown, Duane Brown, Frank	
Bradley, Henry Bradley, Nate Bradshaw, Bill Brammer, Mike Branch, Tyrone Branthover, Michael Breen, Gene Breker, Michael Bria, Sammy Briggs, Wayne Briggs, Wayne Briggs, Wayne Briggs, Wayne Briggs, Wayne Briggs, Wayne Briggs, Wayne Briggs, Wayne Briggs, Wayne Briscoe, Mark Briscoe, Mark Brooks, Greg Brooks, Jaymes Brown, Carnel Brown, Frank Brown, Geoff	
Bradley, Henry Bradley, Nate Bradshaw, Bill Brammer, Mike Branch, Tyrone Branch, Tyrone Brenen, Gene Breheny, Chris Brewer, Michael Briggs, Wayne Brilliant, Ricky Brilliant, Ricky Brinkley, Ed Brinkley, Ed Brioks, Greg Brooks, Greg Brooks, Greg Brown, Cornell Brown, Carnel Brown, Frank Brown, Geoff	
Bradley, Henry Bradley, Nate Bradshaw, Bill Brammer, Mike Branch, Tyrone Branch, Tyrone Branchover, Michael Breen, Gene Breheny, Chris Brewer, Michael Brigs, Swayne Brilliant, Ricky Brinkley, Ed Briskey, Ed Briskey, Ed Briskey, Bill Brooks, Greg Brooks, Jaymes Brown, Cornell Brown, Duane Brown, Genf Brown, Glenn. Brown, Ken	
Bradley, Henry Bradley, Nate Bradshaw, Bill Brammer, Mike Branthover, Michael Breen, Gene Breheny, Chris. Brewer, Michael Brigs, Wayne Briggs, Wayne Briggs, Wayne Briggs, Wayne Brigscoe, Mark Briscoe, Mark Briscoe, Mark Brooks, Greg Brooks, Greg Brown, Cornell Brown, Cornel Brown, Fank Brown, Glenn Brown, Ken Brown, Nekos	
Bradley, Henry Bradley, Nate Bradshaw, Bill Brammer, Mike Branthover, Michael Breen, Gene Breheny, Chris. Brewer, Michael Briggs, Wayne Briligas, Wayne Briliant, Ricky Brilliant, Ricky Brinkley, Ed Briscoe, Mark. Britts, Bill Brooks, Greg Brown, Cornell Brown, Cornell Brown, Geoff Brown, Gen Brown, Gen Brown, Gen Brown, Ken Brown, Nekos Brown, Ralph	
Bradley, Henry Bradley, Nate Bradshaw, Bill Brammer, Mike Branthover, Michael Breen, Gene Breheny, Chris. Brewer, Michael Briggs, Wayne Briligas, Wayne Briliant, Ricky Brilliant, Ricky Brinkley, Ed Briscoe, Mark. Britts, Bill Brooks, Greg Brown, Cornell Brown, Cornell Brown, Geoff Brown, Gen Brown, Gen Brown, Gen Brown, Ken Brown, Nekos Brown, Ralph	

	()	9	52	- 2		
Brown, Roger	1	086	1097	1099	1090	
Brown, Todd						
Brown, Wiley				,		
Brown, Wilson						
Browne, Wally						
Brownell, Jud Bruce, Donnie						
Bruce, George						
Bruce, Maynard						
Bryant, Phil						
Bryant, Tommy						
Bryson, Jimmy						
Buchanan, G.S Buckland, Jason						
Buie, Chris						
Bulheller, Eddie						
Bunn, Gene			.1976,	1977,	1978	
Burchette, Noland						
Burke, John						
Burke, Leo Burks, Jim						
Burleigh, Bryan						
Burleson, Hayes						
Burnell, Keith						
Burnett, Chris						
Burnette, Gene						
Burnop, Mike Burns, Drew						
Burns, Tommy						
Burns, Vinnie						
Bush, Nick					2013	
Bush, Rickey						
Buskirk, Blair						
Butler, Reggie Butler, Tee						
Byrd, Ken						
Byrd, Melendez						
Byrn, Willie						
	С					
Cahill, Mike						
Caleb, Joel					2014	
Caleb, Joel Callison, Mike					2014 1975	
Caleb, Joel				1962,	2014 1975 1963	
Caleb, Joel Callison, Mike Camaioni, Alex Cameron, Archie Camp, Cass			.1979,	1962, 1937, 1980,	2014 1975 1963 1938 1981	
Caleb, Joel Callison, Mike Camaioni, Alex Cameron, Archie Camp, Cass Camp, Don			. 1979,	1962, 1937, 1980,	2014 1975 1963 1938 1981 1954	
Caleb, Joel Callison, Mike Camaioni, Alex Cameron, Archie Camp, Cass Camp, Don Campbell, Bo	1'	989,	.1979, 1990,	1962, 1937, 1980, 1991,	2014 1975 1963 1938 1981 1954 1992	
Caleb, Joel Callison, Mike Camaioni, Alex Cameron, Archie Camp, Cass Camp, Don Campbell, Bo Campbell, Bryan		989, 988,	.1979, 1990, 1989,	1962, 1937, 1980, 1991, 1990,	2014 1975 1963 1938 1981 1954 1992 1991	
Caleb, Joel Callison, Mike Camaioni, Alex Cameron, Archie Camp, Cass Camp, Don Campbell, Bo		989, 988,	.1979, 1990, 1989,	1962, 1937, 1980, 1991, 1991,	2014 1975 1963 1938 1981 1954 1992 1991 1998	
Caleb, Joel Callison, Mike Camaioni, Alex Camp, Cass Camp, Don Campbell, Bo Campbell, Bryan Campbell, Bryan Campbell, Johnny Camdela, Johnn	1	989, 988,	.1979, 1990, 1989,	1962, 1937, 1980, 1991, 1990,	2014 1975 1963 1938 1981 1954 1992 1991 1998 1950 2005	
Caleb, Joel Callison, Mike Camaioni, Alex Cameron, Archie Camp, Cass Camp, Cass Campbell, Bo Campbell, Bryan Campbell, David Campbell, Johnny Candelas, John Cannaday, Mike		989, 988,	.1979, 1990, 1989,	1962, 1937, 1980, 1991, 1990, 1980,	2014 1975 1963 1938 1981 1954 1992 1991 1998 1950 2005 1981	
Caleb, Joel Callison, Mike Camaioni, Alex Cameron, Archie Camp, Cass Camp, Don Campbell, Bo Campbell, Bavid Campbell, David Campbell, Johnny Candelas, John Cannaday, Mike Cannon, Steve		989, 988,	.1979, 1990, 1989,	1962, 1937, 1980, 1991, 1990, 1980, 1980, 1975,	2014 1975 1963 1938 1981 1954 1992 1991 1998 1950 2005 1981 1976	
Caleb, Joel Callison, Mike Camaioni, Alex Cameron, Archie Camp, Cass Camp, Don Campbell, Bo Campbell, Bryan Campbell, David Campbell, Johnny Candelas, John Cannaday, Mike Canneday, Steve Canter, Steve		989, 988,	.1979, 1990, 1989,	1962, 1937, 1980, 1991, 1990, 1980, 1980,	2014 1975 1963 1938 1981 1954 1992 1991 1998 1950 2005 1981 1976 2003	
Caleb, Joel Callison, Mike Camaioni, Alex Cameron, Archie Camp, Cass Campbell, Bo Campbell, Bryan Campbell, David Campbell, Johnny Candelas, John Cannaday, Mike Cannon, Steve Canter, Steve Canps, Larry		989, 988,	.1979, 1990, 1989, .1989,	1962, 1937, 1980, 1991, 1990, 1980, 1980, 1975,	2014 1975 1963 1938 1981 1954 1992 1991 1998 1950 2005 1981 1976 2003 1976	
Caleb, Joel Callison, Mike Camaioni, Alex Cameron, Archie Camp, Cass Camp, Cass Campbell, Bo Campbell, David Cambbell, David Candelas, John Candelas, John Candaday, Mike Cantaday, Mike Canter, Steve Capter, Steve Carnichael, Rashad Carpenito, Pat		989, 988,	1979, 1990, 1989, 1989, 1974, 2008, 1955,	1962, 1937, 1980, 1991, 1990, 1990, 1980, 1975, 1975, 2009, 1956,	2014 1975 1963 1938 1981 1954 1992 1991 1998 1950 2005 1981 1976 2003 1976 2010 1957	
Caleb, Joel Callison, Mike Camaioni, Alex Cameron, Archie Camp, Cass Camp, Cass Campbell, Bo Campbell, David Campbell, David Candelas, John Candelas, John Candaday, Mike Canter, Steve Canter, Steve Capps, Larry Carmichael, Rashad Carpenito, Pat Carpenito, Tommy		989, 988, 0007,	1979, 1990, 1989, 1989, 1974, 2008, 1974, 2008, 1975, 1970,	1962, 1937, 1980, 1991, 1990, 1990, 1990, 1997, 1975, 2009, 1975, 2009, 1975, 1975,	2014 1975 1963 1938 1981 1954 1992 1991 1998 1950 2005 1981 1976 2003 1976 2010 1957 1972	•
Caleb, Joel Callison, Mike Camaioni, Alex Cameron, Archie Camp, Cass Camp, Don Campbell, Bo Campbell, Bavid Cambell, David Candelas, John Cannelas, John Cannaday, Mike Cannaday, Mike Canner, Steve Carner, Steve Carperito, Pat Carpenito, Tommy Carpenito, Tommy		989, 988, 988,	1979, 1990, 1989, 1989, 1974, 2008, 1974, 2008, 1975, 1970,	1962, 1937, 1980, 1991, 1990, 1990, 1990, 1990, 1975, 2009, 1975, 2009, 1975, 1975, 2009, 1975, 1975, 2009, 1974,	2014 1975 1963 1938 1981 1954 1992 1991 1998 1950 2005 1981 1976 2003 1976 2010 1957 1972 1935	
Caleb, Joel Callison, Mike Camaioni, Alex Cameron, Archie Camp, Cass Camp, Cass Campbell, Bo Campbell, Bavid Campbell, David Candelas, John Candelas, John Canaday, Mike Canaday, Mike Canter, Steve Catter, Steve Capps, Larry Carmichael, Rashad Carpenito, Pat Carpenter, Buck Carpenter, Keion		989, 988, 988, 0007, 9995,	1979, 1990, 1989, 1989, 1974, 2008, 1974, 1970, 1970,	1962, 1937, 1980, 1991, 1990, 1980, 1975, 1975, 2009, 1975, 1975, 1975, 1974, 1934, 1997,	2014 1975 1963 1938 1981 1954 1992 1991 1998 1950 2005 1981 1976 2010 1977 1972 1935 1998	
Caleb, Joel Callison, Mike Camaioni, Alex Campor, Archie Camp, Don Campbell, Bo Campbell, Bryan Campbell, David Campbell, Johnny Candelas, John Cannaday, Mike Cannon, Steve Canter, Steve Capps, Larry Carmichael, Rashad Carpenito, Pat Carpenter, Buck Carpenter, Buck Carroll, Collin		989, 988, 988, 9988, 9985, 0007,	1979, 1990, 1989, 1989, 1974, 2008, 1977, 1970, 1996, 2009,	1962, 1937, 1980, 1991, 1990, 1980, 1975, 2009, 1975, 2009, 1975, 1975, 1975, 2009, 1956, 1971, 1934, 1997, 2010,	2014 1975 1963 1938 1981 1954 1992 1991 1998 1950 2005 1981 1976 2010 1977 1972 1935 1998 2011	
Caleb, Joel Callison, Mike Camaron, Archie Camp, Don Camp, Don Campbell, Bo Campbell, Bryan Campbell, David Campbell, Johnny Candelas, John Cannaday, Mike Cannaday, Mike Canter, Steve Canter, Steve Carps, Larry Carpenito, Pat Carpenter, Ruck Carpenter, Ruck Carpenter, Reion Carroll, Collin Carroll, Collin		989, 988, 988, 0007, 995, 008,	1979, 1990, 1989, 1989, 1974, 2008, 1975, 1970, 1996, 2009,	1962, 1937, 1980, 1991, 1990, 1980, 1997, 1975, 2009, 1975, 1975, 1975, 1975, 1956, 1956, 1954, 1955, 1954, 1955, 1955, 1955, 1957, 1954, 1955,	2014 1975 1963 1938 1981 1954 1992 1991 1998 1950 2005 1981 2003 1976 2010 1957 1957 1957 1958 2010 205	
Caleb, Joel Callison, Mike Camaioni, Alex Campor, Archie Camp, Don Campbell, Bo Campbell, Bryan Campbell, David Campbell, Johnny Candelas, John Cannaday, Mike Cannon, Steve Canter, Steve Capps, Larry Carmichael, Rashad Carpenito, Pat Carpenter, Buck Carpenter, Buck Carroll, Collin	11 11 20 11 20	989, 988, 988, 988, 9988, 9985, 0007, 995, 008, 9997,	1979, 1990, 1989, 1989, 1974, 2008, 1975, 1970, 1996, 2009, 1998,	1962, 1937, 1980, 1991, 1990, 1980, 1995, 2009, 1975, 2009, 1975, 1975, 2009, 1956, 1971, 1934, 1997, 2010, 2004, 1999,	2014 1975 1963 1938 1981 1954 1992 1991 1998 1950 2005 1981 1976 2003 1977 1977 1977 1977 1955 1998 2011 2005 2000	
Caleb, Joel Callison, Mike Camaioni, Alex Cameron, Archie Camp, Cass Camp, Cass Campbell, Bo Campbell, Bavid Campbell, David Candelas, John Cannaday, Mike Cannaday, Mike Cannon, Steve Canter, Steve Capps, Larry Carmichael, Rashad Carpenito, Pat Carpenter, Buck Carpenter, Buck Carroll, Collin Carter, Derek Carter, Derek Carter, Eddie	11 11 2 2 11 2 2 11 11	989, 988, 988, 9988, 9988, 9988, 9985, 0007, 9995, 0008, 9997, 9981,	1979, 1990, 1989, 1989, 1989, 1989, 1970, 1996, 2009, 1998, 1982,	1962, 1937, 1980, 1991, 1990, 1990, 1990, 1975, 1975, 2009, 1975, 1975, 1975, 2009, 1975, 1975, 2009, 1975, 1977, 1975, 1977, 1975, 1977, 1975, 1977, 1977, 1977, 1977, 1979, 1977, 1979, 1977, 1979, 1977, 1979, 1977, 1975, 1977, 1975, 1977, 1975, 1977, 1975, 1977, 1975, 1977, 1975, 1977, 1975, 1977, 1975, 1977, 1975, 1977, 1975, 1976, 1977, 1975, 1976, 1977, 1976, 1977, 1976, 1976, 1977, 1976, 1976, 1977, 1976, 1976, 1977, 1976, 1977, 1976, 1976, 1977, 1976, 1976, 1977, 1976, 1977, 1976, 1977, 1976, 1976, 1977, 1976, 1977, 1976, 1977, 1976, 1977, 1976, 1977, 1976, 1977, 1976, 1977, 2004, 1997, 1997, 1997, 2004, 1997, 1907, 1907, 1907,	2014 1975 1963 1938 1981 1954 1992 1991 1976 2005 1981 1976 2010 1957 1975 1978 2010 1957 2010 2011 2005 2001 1938 2011 2005 2000 1984	
Caleb, Joel Callison, Mike Camaioni, Alex Campron, Archie Camp, Don Campbell, Boyan Campbell, Bryan Campbell, Bryan Campbell, David Campbell, Johnny Candelas, John Canaday, Mike Cannon, Steve Cannon, Steve Carneta, Steve Carps, Larry Carpenito, Pat Carpenito, Pat Carpenter, Buck Carroll, Collin Carter, Derek Carter, Derek Carter, Eddie Cartwight, Matt	11 11 2 11 2 11 11	989, 988, 0007, 995, 008, 997, 981,	1979, 1990, 1989, 1974, 2008, 1976, 1970, 1996, 2009, 1998, 1982,	1962, 1937, 1980, 1991, 1990, 1990, 1990, 1990, 1975, 2009, 1975, 2009, 1975, 1975, 2009, 1975, 1975, 2009, 1975, 1977, 1975, 1977, 1975, 1977, 1975, 1977, 1975, 1977, 1975, 1977, 1975, 1977, 1977, 1977, 1977, 1977, 1977, 1977, 1977, 1977, 1977, 1977, 1977, 1977, 1977, 1977, 1977, 1977, 1975, 1977, 1975, 1977, 1975, 1977, 1975, 1977, 1975, 1977, 1975, 1977, 1975, 1975, 1977, 1975,	2014 1975 1963 1938 1981 1954 1992 1994 1995 2005 1981 1976 2003 1976 2010 1977 1972 1935 1998 2011 2005 2000 1984 1984 1984 1984	
Caleb, Joel Callison, Mike Camaioni, Alex Campron, Archie Camp, Don Campbell, Bo Campbell, Bryan Campbell, Bryan Campbell, Johnny Candelas, John Candelas, John Candelas, Johns Candelas, Johns Carber, Steve Carter, Buck Carter, Derek Carter, Derek Carter, Eddie Cartwright, Matt Cartwright, Matt	11 11 22 11 11	989, 988, 9988, 0007, 995, 008, 997, 981,	1979, 1990, 1989, 1974, 2008, 1970, 1976, 2009, 1998, 1982,	1962, 1937, 1980, 1991, 1990, 1980, 1975, 2009, 1975, 2009, 1975, 2009, 1977, 1974, 1934, 1994, 2010, 2004, 1994, 1998, 1967,	2014 1975 1963 1938 1981 1954 1992 1991 1998 1950 2005 1981 1976 2003 1976 2010 1957 1972 1935 1998 2011 2005 1998 2011 2000 1984 1968 1970 1984	
Caleb, Joel Callison, Mike Camaioni, Alex Cameron, Archie Camp, Cass Camp, Cass Campbell, Bo Campbell, Bryan Campbell, David Candelas, John Candelas, John Cannaday, Mike Cannaday, Mike Cannedas, John Cannedas, John Carpenter, Ruck Carpenter, Buck Carpenter, Buck Carter, Derek Carter, Derek Cartwright, Matt Cartwright, Matt Cartwright, Pete Carty, Phil	11 11 2 2 11 1 1	989, 988, 988, 9988, 9988, 9988, 9995, 0008, 9997, 981,	1979, 1990, 1989, 1974, 2008, 1976, 2009, 1996, 2009, 1998, 1982,	1962, 1937, 19980, 1991, 1990, 1990, 1975, 2009, 1975, 2009, 1975, 2010, 2010, 2010, 2010, 2010, 2010, 1997, 1993, 1997, 1994, 1997, 1996, 1997, 2010, 1997, 1997, 2010, 2010, 1997, 1997, 1997, 2010, 2010, 2010, 1997, 2010, 200, 20	2014 1975 1963 1938 1981 1954 1992 1991 1998 2005 2005 2000 1987 1976 2010 1957 1972 2030 2010 1957 2000 1958 2011 2005 2000 1988 2011 2005 2000 1988 2011 205 2000 1988 2011 205 2000 205 2000 205 2000 205 205 2000 205 205	
Caleb, Joel Callison, Mike Camaioni, Alex Campron, Archie Camp, Don Campbell, Bo Campbell, Bryan Campbell, Bryan Campbell, Johnny Candelas, John Candelas, John Candelas, Johns Candelas, Johns Carber, Steve Carter, Buck Carter, Derek Carter, Derek Carter, Eddie Cartwright, Matt Cartwright, Matt	11 11 2 2 11 2 2	989, 988, 988, 9988, 9988, 9988, 9995, 0008, 9997, 9981,	1979, 1990, 1989, 1974, 2008, 1976, 2009, 1996, 2009, 1998, 1982,	1962, 1937, 1980, 1991, 1980, 1991, 1990, 1990, 1975, 1975, 2009, 1975, 1975, 2009, 1975, 1975, 2009, 1975, 1975, 1975, 1975, 1975, 1976, 1977, 1976, 1977, 1980, 1997, 1980, 1997, 1980, 1997, 1980, 1997, 1980, 1997, 1980, 1997, 1980, 1997, 1980, 1997, 1980, 1997, 1980, 1997, 1980, 1997, 1980, 1997, 1980, 1997, 1980, 1997, 1980, 1997, 1990, 1997,	2014 1975 1963 1938 1981 1994 1992 1991 1976 2003 1976 2003 1976 2010 1957 1978 2010 1957 2010 1957 1998 2011 1905 2000 1984 1968 1970 1962 1963 1970	
Caleb, Joel Caleb, Joel Callison, Mike Camaron, Archie Camp, Don Campbell, Bo Campbell, Bo Campbell, Bryan Campbell, David Candelas, Johnny Candelas, Johnny Candelas, Johnny Candelas, Johnny Candelas, Johnny Carnaday, Mike Cannon, Steve Canter, Steve Carner, Steve Carpenito, Pat Carpenito, Tommy Carpenter, Buck Carroll, Collin Carter, Derek Carter, Derek Carter, Cerek Cartwright, Matt Carsey, Al Casey, Rickie Casey, Rickie	11 11 1 2 2 2 1 1 1 1 1	989, 988, 9988, 9988, 9988, 9988, 9995, 0007, 9995, 0008, 9997, 981,	1979, 1990, 1989, 1974, 2008, 1974, 2008, 1970, 1996, 2009, 1998, 1982, 1979,	1962, 1937, 1980, 1991, 1990, 1990, 1990, 1975, 1975, 2009, 1975, 1975, 2009, 1975, 1975, 2009, 1975, 1975, 2009, 1975, 1975, 2009, 1975, 1975, 2009, 1975, 1975, 2009, 1977, 2010, 2004, 1993, 1993, 1967, 2010,	2014 1975 1963 1938 1981 1954 1992 1991 1976 2005 1981 1976 2000 1977 1972 2000 1977 1972 2000 1944 1968 1970 1962 1963 1933 1933 1935	
Caleb, Joel Caleb, Joel Callison, Mike Camaron, Archie Camp, Don Campbell, Bo Campbell, Bo Campbell, Bryan Campbell, Johnny Candelas, John Candelas, John Carton, Steve Carton, Pat Carter, Derek Cartwright, Matt Casey, Al Casey, Steve Casto, Ron	11 11 22 11 11 11	989, 988, 9988, 9988, 9995, 0007, 9995, 0008, 9997, 9981, 9978,	1979, 1990, 1989, 1974, 2008, 1977, 1996, 2009, 1998, 1982, 1979, 1979, 1948,	1962, 1937, 1980, 1991, 1980, 1991, 1990, 1990, 1975, 2009, 1975, 2009, 1975, 2009, 1975, 2009, 1975, 2009, 1975, 2009, 1975, 2009, 1975, 2009, 1975, 1975, 2009, 1975, 1975, 2009, 1975, 1975, 2009, 1975, 1975, 2009, 1975, 1975, 2009, 1975, 1975, 2009, 1975, 2009, 1975, 2009, 1975, 2009, 1975, 2009, 1975, 2009, 1977, 2009, 1975, 2009, 1997, 2010, 2004, 1997, 2004, 1997, 2004, 1997, 2004, 1997, 2004, 1997, 2004, 1997, 2004, 1967, 2004, 2004, 2004, 2004, 2004, 2004, 2004, 2004, 2004, 2004, 2004, 2004, 2004, 2004, 2004, 2004, 2004, 200, 200	2014 1975 1963 1938 1981 1954 1992 1991 1976 2005 1981 1976 2010 1976 2010 1977 1972 2010 1975 2010 1975 2000 1984 1968 1970 1962 1963 1975 1981 1975	
Caleb, Joel Caleb, Joel Callison, Mike Camaron, Archie Camp, Don Campbell, Bo Campbell, Bryan Campbell, Bryan Campbell, Johnny Candelas, John Cannaday, Mike Cannaday, Mike Cannaday, Mike Cannaday, Mike Canner, Steve Carter, Steve Carpenito, Pat Carpenter, Ruck Carpenter, Ruck Carroll, Collin Carroll, Collin Carter, Derek Carter, Derek Carter, Eddie Cartwright, Matt Casey, Al Casey, Rickie Casve, Chris	11 11 2 11 11 11	989, 988, 988, 9988, 9988, 9987, 9997, 9978, 9978,	1979, 1990, 1989, 1974, 2008, 1974, 2009, 1996, 2009, 1998, 1982, 1979, 1948,	1962, 1937, 1980, 1991, 1980, 1991, 1980, 1975, 2009, 1975, 2009, 1975, 2009, 1975, 2010, 2004, 1997, 2010, 2004, 1997,	2014 1975 1963 1938 1991 1994 1992 1991 1976 2005 1981 1976 2010 1977 1975 2010 1977 2010 1957 1978 2000 1984 1968 1998 2011 2005 2000 1984 1963 1970 1962 1973 1975 2030 2030 2030 2030 2030 2030 2030 203	
Caleb, Joel Callison, Mike Camaioni, Alex Cameron, Archie Camp, Cass Camp, Cass Campbell, Bo Campbell, Bryan Campbell, David Candelas, John Candelas, John Candalas, John Candalas, John Candalas, John Candalas, John Candalas, John Candelas, John Carpenter, Reich Carpenter, Buck Carpenter, Keion Carter, Derek Carter, Derek Carter, Cerek Carter, Eddie Cartwright, Matt Cartwright, Matt Casey, Al Casey, Steve Casto, Ron Caver, Chris Chambers, Coy	11 11 22 21 11 11	989, 988, 988, 9988, 9988, 9988, 9995, 0007, 9995, 997, 9978,	1979, 1990, 1989, 1974, 2008, 1976, 2009, 1996, 2009, 1998, 1982, 1979, 1948, 1946,	1962, 1937, 1980, 1991, 1980, 1991, 1980, 1975, 1975, 2009, 1975, 1975, 2009, 1975, 1975, 2009, 1975,	2014 1975 1963 1938 1981 1994 1994 1995 1997 1970 1970 1977 1972 1935 2000 1957 1978 2010 1957 2000 1984 1968 1970 1962 1963 1975 1981 1975 1981 1975 1981 1950 2013 1975	
Caleb, Joel	11 11 2 2 11 12 11 11	989, 988, 988, 9988, 9988, 9995, 0007, 9995, 9995, 997, 9978, 9978, 9978,	1979, 1990, 1989, 1974, 2008, 1955, 1970, 1996, 2009, 1988, 1982, 1979, 1979, 1948, 1948,	1962, 1937, 1937, 1980, 1991, 1980, 1991, 1990, 1975, 2009, 1975, 2009, 1975, 2009, 1975, 2009, 1975, 2009, 1975, 2009, 1975, 2009, 1975, 2009, 1975, 2009, 1975, 1932, 1932, 1932, 1932, 1932, 1932, 1932, 1932, 1932, 1932, 1932, 1932, 1932, 1934, 1934, 1934, 1934, 1934, 1934, 1934, 1935, 1937, 1935, 1937, 1934, 1937, 1934, 1937, 1934, 1937, 1934, 1937, 1934, 1937, 1934, 1937, 1934, 1937, 1934, 1937, 1934, 1937, 1934, 1937, 1934, 1937, 1934, 1937, 1934, 1934, 1937, 1934, 1937, 1934,1	2014 1975 1963 1938 1991 1994 1992 2005 1981 1976 2003 1976 2010 1977 1972 2000 1977 1972 2000 1957 1975 2000 1957 1978 2011 2005 1984 1998 1998 1997 2010 1984 1950 2013 1975 1981 1953 1953 1954 1953 2000 1954 1957 2000 1957 1957 2000 1957 2000 1957 2000 1957 2000 1957 2000 1957 2000 1957 2000 1957 2000 1957 2000 1957 2000 1957 2000 1957 2000 1957 2000 1957 2000 1957 2000 1957 2000 1957 2000 1957 1952 2000 1957 1952 2000 1957 1952 2000 1957 1952 2000 1957 1952 2000 1957 1952 1953 1954 1956 1957 1952 1954 1957 1952 1957 1952 1954 1956 1957 1957 1957 1957 1957 1957 1957 1957	
Caleb, Joel Callison, Mike Camaioni, Alex Cameron, Archie Camp, Cass Camp, Cass Campbell, Bo Campbell, Bryan Campbell, David Candelas, John Candelas, John Candalas, John Candalas, John Candalas, John Candalas, John Candalas, John Candelas, John Carpenter, Reich Carpenter, Buck Carpenter, Keion Carter, Derek Carter, Derek Carter, Cerek Carter, Eddie Cartwright, Matt Cartwright, Matt Casey, Al Casey, Steve Casto, Ron Caver, Chris Chambers, Coy	11 11 22 11 12 11 11 11	989, 988, 9988, 9988, 9988, 9988, 9995, 0008, 9997, 9977, 9978, 9978, 9978, 9978,	1979, 1990, 1989, 1974, 2008, 1974, 2009, 1996, 2009, 1998, 1982, 1979, 1948, 1948, 1948, 2007,	1962, 1937, 1980, 1991, 1980, 1991, 1990, 1975, 1975, 2009, 1975, 1975, 2009, 1975, 1975, 2009, 1975, 1975, 2009, 1975, 1934, 1997, 1980, 1949, 1947, 1988, 1947, 1989, 2008,	2014 1975 1963 1938 1981 1954 1992 1991 1976 2005 1976 2010 1976 2010 1977 1972 2000 1977 1972 2000 1984 1998 2011 2005 2000 1984 1968 1970 1962 1963 1933 1933 1935 1955 1951 1950 2013 2020 1952 1954 1950 2013 1955 1954 1956 2005 2005 2005 2005 2005 2005 2005 20	
Caleb, Joel Callison, Mike Camaioni, Alex Campron, Archie Camp, Don Campbell, Bo Campbell, Bo Campbell, Bryan Campbell, Johnny Candelas, John Candelas, John Candadas, John Candadas, John Cannaday, Mike Cantaday, Mike Canter, Steve Carter, Steve Carpenito, Pat Carpenter, Ruck Carpenter, Ruck Carroll, Collin Carter, Derek Carter, Derek Carter, Derek Carter, Derek Carter, Derek Carter, Eddie Cartwright, Matt Cartwright, Matt Casey, Rickie Casey, Rickie Castor, Coy Chamblee, Al Chanbers, Coy Chardelor, Kam Charlon, Ike	11 11 22 11 12 11 11 11 11 12	989, 988, 9988, 9995, 0007, 9995, 9997, 997, 9981, 9978, 9987, 0006,	1979, 1990, 1989, 1974, 2008, 1976, 2009, 1996, 2009, 1998, 1982, 1977, 1948, 1946, 1988, 2007, 1997,	1962, 1937, 1980, 1991, 1980, 1991, 1980, 1975, 1975, 2009, 1975, 2009, 1975, 2010, 2004, 1997, 1997, 2010, 2004, 1997, 2009, 1997, 1997, 1997, 2009, 1997, 2000, 1997, 1998, 1997,	2014 1975 1963 1938 1981 1954 1992 1991 1976 2005 1981 1976 2010 1977 1975 2010 1977 2010 1977 2010 1975 1978 2000 1984 1968 1970 1963 1973 1973 1975 1981 1970 2013 1975 1981 1970 2000 1987 1998 2001 1981 1970 2003 1987 1998 2001 1987 1997 2003 1987 1997 2003 1987 1997 2003 1997 1997 2003 1997 2005 1997 2005 1997 2005 1997 2005 2000 1997 2005 2000 1997 2005 2000 1997 2005 2000 1997 2005 2000 1997 2005 2000 1997 2005 2000 1997 2005 2000 1997 2005 2000 1997 2005 2000 1997 2005 2000 1997 2005 2000 1997 2005 2000 1997 2000 1997 2000 1997 2000 1997 2000 1997 2000 1997 2000 1997 2000 1997 2000 1997 2000 1997 2000 1997 2000 1997 2000 1997 2000 1997 2000 1997 2000 1997 2000 1997 2000 1998 2000 1997 2000 1997 2000 1998 2000 1998 2000 1998 2000 1998 2000 1998 2000 1998 2000 1998 2000 1998 2000 1998 2000 1997 2000 1998 2000 1997 2000 2009 2009 2009 2009 2009 2009 2	
Caleb, Joel Calison, Mike Camaioni, Alex Cameron, Archie Camp, Cass Camp, Cass Campbell, Bo Campbell, Bo Cambell, David Cambell, David Candelas, John Candelas, John Cannaday, Mike Canaday, Mike Canter, Steve Carter, Steve Carpentor, Pat Carpenito, Pat Carpenter, Ruck Carpenter, Buck Carpenter, Buck Carter, Derek Carter, Derek Carter, Derek Carter, Derek Carter, Derek Carter, Derek Carter, Derek Cartwright, Matt Casey, Al. Casey, Rickie Casey, Steve Caver, Chris Chambers, Coy Chamblee, Al Charbun, Ike Charlton, Ike		989, 988, 9988, 9988, 9987, 997, 9978, 9978, 9978, 9978,	1979, 1990, 1989, 1974, 2008, 1975, 1976, 1996, 2009, 1998, 1982, 1978, 1948, 1948, 1948, 1946, 1988, 2007, 1997,	1962, 1937, 1980, 1991, 1980, 1991, 1980, 1975, 1975, 2009, 1975, 1975, 2009, 1975, 1975, 2009, 1975,	2014 1975 1963 1938 1981 1994 1992 1991 1976 2005 1981 1976 2010 1977 1972 2010 1957 1978 2010 1957 1978 2000 1984 1968 1970 1962 1963 1970 1962 1963 1975 1981 1950 2013 1975 1984 1950 2013 1957 1950 2013 1957 1951 1950 2013 1957 1951 1950 2013 1957 1951 1950 2013 1957 1957 1957 1957 1957 1957 1957 1957	
Caleb, Joel Callison, Mike Camaioni, Alex Campron, Archie Camp, Don Campbell, Bo Campbell, Bo Campbell, Bryan Campbell, Johnny Candelas, John Candelas, John Candadas, John Candadas, John Cannaday, Mike Cantaday, Mike Canter, Steve Carter, Steve Carpenito, Pat Carpenter, Ruck Carpenter, Ruck Carroll, Collin Carter, Derek Carter, Derek Carter, Derek Carter, Derek Carter, Derek Carter, Eddie Cartwright, Matt Cartwright, Matt Casey, Rickie Casey, Rickie Castor, Coy Chamblee, Al Chanbers, Coy Chardelor, Kam Charlon, Ike		989, 988, 9988, 9988, 9987, 997, 9978, 9978, 9987, 0006,	1979, 1990, 1989, 1974, 2008, 1955, 1970, 1996, 2009, 1998, 1982, 1982, 1988, 2007, 1979, 1948, 1946, 1988, 2007,	1962, 1937, 1937, 1980, 1991, 1980, 1991, 1990, 1975, 2009, 1975, 2009, 1975, 2009, 1975, 2009, 1975, 2009, 1975, 2009, 1975, 2009, 1975, 1932, 1934, 1993, 1962, 1932, 1942, 1942, 1944, 1995, 1994, 1995, 1994, 1995, 1995, 1995, 1995, 1995, 1995, 1995, 1995, 1995, 1995, 1995, 1997,	2014 1975 1963 1938 1981 1954 1992 2005 1981 1976 2003 1976 2010 1977 1972 2000 1977 1972 2000 1984 1970 1988 1970 1988 1970 1984 1973 1981 1953 1975 1981 1953 1954 1953 1954 1953 1954 1954 1955 2000 1984 1957 1988 1970 1984 1975 1988 1975 1988 1975 1988 1970 1989 1990 2009 1987 1999 1994 1994 1994 2009 1997 1999 1994 1994 1994 1995 2003 1984 1995 2003 1985 1995 1997 1997 2005 1984 1997 2005 1987 1998 1998 1997 1998 1997 1997 1997	




Bruce Arians

	1988, 1989, 1990, 1991
Church, Joe	
Churchill, Bob	
Clapp, Mike	
Clark, Al	1995, 1996, 1997, 1998
Clark, Chuck	
Clark, Daniel	
	1980, 1981, 1982, 1983
	2002, 2003, 2004, 2005
	2003, 2004, 2005, 2006
	2008, 2009, 2010, 2011
	.1986, 1987, 1988, 1989
	2000, 2001, 2002, 2003
	.1992, 1993, 1994, 1995
	2009, 2010, 2011, 2013
	1974, 1975, 1976, 1977
	2010, 2011, 2012, 2013
	1993, 1994, 1995, 1996
Constantinides, George	1966, 1967, 1968
Conte, Augie	
Conway, Travis	
Cook, Rusty	
Cooke, Donnie	
Cooke, Jack	
Cooper, Chad	2001, 2002, 2003, 2004
Cooper, Ron	
Cooper, Tom	
Copeland, Otis	
	1980, 1981, 1982, 1983
	1982, 1983, 1984, 1985
0.000100,000	

HISTORY

VARSITY LETTERMEN



Tyronne Drakeford

Cramer, Bryson	57 64 96
Creasey, Skip1973, 19	
Creekmore, Larry1967, 1968, 19	69
Creger, Doug1952, 19	53
Cregger, Pete	37
Crigger, Dee	69
Crittenden, Ray19	92
Cruickshank, Bobby 1954, 1955, 19	56
Cruise, Scott1983, 1984, 19	
Cuba, Chuck1954, 19	
Culicerto, Phil	
Cullen, Nick	
Culpepper, Clarence	67
Cupp, Danny	
Cure, Allen	
Cyrus, Chris1997, 1998, 19	

	D
	-
, ,	
,	
	1956, 1957, 1958, 1959
17	
Daniels, Greg	1988, 1989, 1990, 1991
	2001, 2002, 2003, 2004
	1983, 1984, 1985, 1986
	1998, 1999, 2000, 2001
	1999, 2000, 2001, 2002
Davis, Don	
	1986, 1987, 1988, 1989
	2000, 2001, 2002, 2004
Davis, Junior	
Davis, Marcus	2009, 2010, 2011, 2012
Davis, Paul	
Davis, Robert	
Davis, Ron	
Davis, Rondal	
Davis, William	
Davison, Bloice	
Dawson, Scott	
Dawyot, Pete	
	1951, 1952, 1953, 1954
DeChristopher, Blake	2008, 2009, 2010, 2011
Dedo. Damon	
	1992, 1993, 1994, 1995
,	

DaMara Dhil	
	1992, 1993, 1994
	2004, 2005, 2006, 2007
	1937, 1938
Dew, Nick	2011
Di Nardo, Derek	2011, 2012, 2013, 2014
Dick, Kevin	
Dickerson, Herman	
Dillard, Brandon	
DiNapoli, Gennaro	1994, 1995, 1996, 1997
"	
,	
	1978, 1979, 1980, 1981
	2008, 2009, 2010, 2011
	1990, 1991, 1992, 1993
,	, , ,
"	
	2001, 2002, 2003, 2004
Dyer, Daniel	2011, 2012, 2013, 2014
	-
	E
Taska Jask	2010

	1995, 1996, 1997, 1998
Edmonds, Brian	1993, 1994, 1995, 1996
Edmunds, Trey	
Edwards, Billy	
Edwards, Tariq	
Edwards, Tommy	
Ekanem, Ken	
Ellenbogen, Bill	
	2004, 2005, 2006, 2007
Ellison, Shelly	
Ellsworth, Steve	1983, 1984, 1985, 1986
	1996, 1997, 1998, 1999
Engle, Paul	
English, Red	
Evans, George	1979, 1980, 1981, 1982
Everett, David	
Exum, Antone	2010, 2011, 2012, 2013
	F
Facuran Brandon	2013

Facyson, Brandon	2013
Fallen, Larry	
Farmer, Dave	
Farmer, John	
Farr, Jim	1958, 1959, 1960
Farris, Caleb	2012, 2013, 2014
Faulkner, Mike	1975, 1976, 1978, 1979

Felber, Matt Ferebee, Rashad	
Ferguson, Jarrett	
Ferguson, Lorenzo	
Ferrell, William	
Finnegan, Matt	
Fisher, Gene	
Fittro, Louis	
Fitts, Ray	1982 1983 1984 1985
Fitzgerald, John	
Fitzgerald, Kelly	, ,
	1976, 1977, 1978, 1979
FitzHugh, John	
Fleenor, Glen	
Flowers, Brandon	
Flowers, William	, ,
Foltz, Joe	
Foran, Jay	
Forbes, Charles	
Ford, Gillett	
Ford, Isaiah	
Forrest, Chris	
Forrest, Jamie	
Foster, Moses	
Foussekis, George	
Fox, Bill	
Fox, Rich	
Francisco, Tommy	
Frank, Ron	
Franklin, Milton	
Frazee, Barry	
Frederick, Eustace	
Freeman, Antonio	
Freund, Scott	
Friday, Steven	
Frontain, Ken	
Frulla, Bob	
Fry, Hannon	
Fry, Keener	
Frye, Brandon	
Frye, Desmond	
Fuerst, Gary	
Fuller, Austin	
Fuller, Corey	
Fuller, Kendall	
Fuller, Kyle	
Fuller, Nelson	
Fuller, Vincent	
Furrer, Will	
	· · ·

Cadall Gran	2012 2014
, 0	
,	
	1972, 1973, 1974
,	1964, 1965, 1966
, 0	
,	
	1936, 1938
Gayle, James	2010, 2011, 2012, 2013
	2011
George, George	2011, 2012
German, Bob	
Giacolone, Mike	1979, 1980, 1981, 1982
Gibson, Jacob	
Gibson, Keith	1973, 1974, 1975, 1976
Gibson, Laurence	
Gibson, Lyndell	
Gilchrist, Jeremy	
Gildersleeve. Marcus	
<i>II</i>	
,	2004, 2006, 2007, 2008
,	
,	
, ,	
Goouman, Nicharu	

Goodwin. John	
Gordon. Corev	2004, 2005, 2006, 2007
, ,	1981, 1982, 1983, 1984
Gore. Brandon	2003, 2004, 2005, 2006
,	
	n
Gowin, Will	
Graham, Richard	
Graham, Shayne	1996, 1997, 1998, 1999
	1987, 1988, 1989, 1991
Grantham, Todd	1985, 1986, 1987, 1988
Graves, John	2007, 2008, 2009, 2010
Graves, Preston	
Gray, Keith	
Gray, Torrian	1993, 1994, 1995, 1996
Grayson, Shawn	
Green, Dave	
Green, Eric	2000, 2001, 2003, 2004
Green, Jerry	1967, 1968, 1969
Green, Larry	1993, 1994, 1995, 1997
Green, Newt	
	2013, 2014
Greenwood, Todd	1982, 1983, 1984, 1985
0 // /	2010, 2011, 2012, 2013
Gresh, Trey	
	2003, 2004
	1965, 1966, 1967
	2006
, ,	2006, 2007, 2008, 2009
	1932
,	
Gwaltney, Dwayne	

	н
Linglyhighth, David	1000 4000
Hackbirth, David	
	. 1985, 1986, 1987, 1988
Hall, Iom	
	2004, 2005, 2006, 2007
	2002, 2003, 2004, 2005
	.2004, 2005, 2006, 2007
	2005, 2006, 2007, 2008
	.1995, 1996, 1997, 1998
	1996, 1997, 1998, 1999
	. 1996, 1997, 1999, 2000
Hawkins, Tommy	

2015 VIRGINIA TECH FOOTBALL

Hayes, Eric		
Haynes, Jeff	. 1965, 1	966, 1967
Hazley, Chris		2010
Hazzard, Noland1982	, 1983, 1	984, 1985
Heath, George1973		
Hebron, Vaughn1989	, 1990, 1	991, 1992
Hedrick, Jim	1	954, 1956
Hegamyer, William	1	945, 1948
Heizer, Jim	1	972, 1973
Heizer, Mike	. 1975, 1	976, 1977
Henderson, Bert	. 1967, 1	968, 1969
Henderson, Chris	. 1986, 1	987, 1988
Henderson, John1938	, 1939, 1	940, 1941
Henley, Stacy1991		
Henry, Kent	1971, 1	972, 1973
Henry, Mel	. 1935, 1	936, 1937
Henry, Pat		
Herb, Charlie		
Herdman, Darwin 1987		
Herndon, John		
Herndon, Larry		
Hess, Bob		
Hewitt, Wayne		
Hickam, Jim		
Hicks, Philip		
Hiler, Dick		
Hill, Brenden		
Hill, Cris		
Hill, Danny		
Hill, Mike		
Hill, Robert		
Hill, Scott 1986		
Hilman, J.B.		
Hines, Charlie		
Hite, Billy1979		
Hite, Gene		
Hite, Griffin		
Hobbs, Fran		
Hodges, Bucky		
Hodges, G.D.		
Hodges, Mike		
Hodgson, Andy		
Hoepner, Fuller		2012
Hoestine, G.W.		1933
Hoffmann, Joe	1	1933 942, 1946
Hoffmann, Joe Holbrook, Gerald	1' 1'	1933 942, 1946 960, 1961
Hoffmann, Joe Holbrook, Gerald Holbrook, Wynston	1	1933 942, 1946 960, 1961 1962
Hoffmann, Joe Holbrook, Gerald Holbrook, Wynston Holland, Brandon	1	1933 942, 1946 960, 1961 1962 2007
Hoffmann, Joe Holbrook, Gerald Holbrook, Wynston Holland, Brandon Holland, Jeff		1933 942, 1946 960, 1961 1962 2007 994, 1995
Hoffmann, Joe Holbrook, Gerald Holbrook, Wynston Holland, Brandon Holland, Jeff. Holloway, Stephan		1933 942, 1946 960, 1961 1962 2007 994, 1995 990, 1991
Hoffmann, Joe Holbrook, Gerald Holbrook, Wynston Holland, Brandon Holland, Jeff Holloway, Stephan Holmes, Jermaine		1933 942, 1946 960, 1961 1962 2007 994, 1995 990, 1991 994, 1995
Hoffmann, Joe Holbrook, Gerald Holbrook, Wynston Holland, Brandon Holland, Jeff Holloway, Stephan Holmes, Jermaine Holmes, Michael		1933 942, 1946 960, 1961 1962 2007 994, 1995 990, 1991 994, 1995 2012
Hoffmann, Joe Holbrook, Gerald Holbrook, Wynston Holland, Brandon Holland, Jeff Holloway, Stephan Holmes, Jermaine Holmes, Michael Holsclaw, Billy		1933 942, 1946 960, 1961 1962 2007 994, 1995 990, 1991 994, 1995 2012 957, 1958
Hoffmann, Joe Holbrook, Gerald Holbrook, Wynston Holland, Brandon Holland, Jeff Holloway, Stephan Holmes, Jermaine Holmes, Michael Holsclaw, Billy Holsclaw, Duncan		1933 942, 1946 960, 1961 1962 2007 994, 1995 990, 1991 994, 1995 2012 957, 1958 958, 1960
Hoffmann, Joe Holbrook, Gerald Holbrook, Wynston Holland, Jamandon Holland, Jeff Holloway, Stephan Holmes, Jermaine Holmes, Michael Holsclaw, Billy Holsclaw, Duncan Holsclaw, Duncan		
Hoffmann, Joe Holbrook, Gerald Holbrook, Wynston Holland, Jaff Holland, Jeff Holmes, Jermaine Holmes, Jermaine Holmes, Michael Holsclaw, Billy Holsclaw, Duncan Holsclaw, Duncan Holsnger, Ron		1933 942, 1946 960, 1961 2007 994, 1995 990, 1991 994, 1995 2012 957, 1958 958, 1960 933, 1934 970, 1971
Hoffmann, Joe Holbrook, Gerald Holbrook, Wynston Holland, Brandon Holland, Jeff Holoway, Stephan Holmes, Jermaine Holmes, Michael Holsclaw, Billy Holsclaw, Duncan Holsinger, Ron Holt, Chris		
Hoffmann, Joe Holbrook, Gerald Holbrook, Wynston Holland, Brandon Holland, Jeff Holmes, Jermaine Holmes, Jermaine Holmes, Michael Holsclaw, Duncan Holsclaw, Duncan Holsinger, Ron Holt, Cory		1933 942, 1946 960, 1961 960, 1961 2007 994, 1995 994, 1995 2012 957, 1958 958, 1960 933, 1934 993, 1971 991, 1992 007, 2008
Hoffmann, Joe Holbrook, Gerald Holbrook, Wynston Holland, Brandon Holland, Jeff Holloway, Stephan Holmes, Jermaine Holmes, Michael Holsclaw, Billy Holsclaw, Duncan Holsclaw, Duncan Holsclaw, Duncan Holsclaw, Duncan Holsnger, Ron Holt, Chris Holt, Cory		1933 942, 1946 960, 1961 1962
Hoffmann, Joe Holbrook, Gerald Holbrook, Wynston Holland, Jaff Holloway, Stephan Holmes, Jermaine Holmes, Jermaine Holsclaw, Billy Holsclaw, Duncan Holsclaw, Duncan Holsinger, Ron Hols, Chris Holt, Croy		1933 942, 1946 960, 1961 1962 2007 994, 1995 990, 1991 994, 1995 990, 1991 994, 1995 958, 1960 933, 1934 970, 1971 991, 1992 007, 2008 977, 1978 011, 2012
Hoffmann, Joe Holbrook, Gerald Holbrook, Wynston Holland, Brandon Holland, Jeff Holloway, Stephan Holmes, Jermaine Holmes, Michael Holsclaw, Billy Holsclaw, Duncan Holsclaw, Duncan Holsinger, Ron Holt, Chris Holt, Cry		1933 942, 1946 960, 1961
Hoffmann, Joe Holbrook, Gerald Holbrook, Wynston Holland, Brandon Holland, Jeff Holmes, Jermaine Holmes, Jermaine Holmes, Michael Holsclaw, Billy Holsclaw, Duncan Holsclaw, Duncan Holsinger, Ron Holt, Chris Holt, Cory Holt, Cory		1933 942, 1946 960, 1961 960, 1961
Hoffmann, Joe Holbrook, Gerald Holbrook, Wynston Holland, Brandon Holland, Jeff Holmes, Jermaine Holmes, Jermaine Holmes, Michael Holsclaw, Duncan Holsclaw, Duncan Holsinger, Ron Holt, Chris Holt, Cory		1933 942, 1946 960, 1961
Hoffmann, Joe Holbrook, Gerald Holbrook, Wynston Holland, Brandon Holland, Jeff Holloway, Stephan Holmes, Jermaine Holmes, Michael Holsclaw, Duncan Holsclaw, D		1933 942, 1946 960, 1961
Hoffmann, Joe Holbrook, Gerald Holbrook, Wynston Holland, Jaff Holloway, Stephan Holmes, Jermaine Holmes, Jermaine Holsclaw, Billy Holsclaw, Duncan Holsclaw, Duncan Holsclaw, Duncan Holsinger, Ron Holt, Chris Holt, Chris Holt, Cory		1933 942, 1946 960, 1961 1962 .2007 994, 1995 990, 1991 994, 1995 990, 1991 994, 1995 958, 1960 933, 1934 970, 1971 991, 1992 007, 2008 977, 1978 011, 2012 989, 1990 012, 2013 948, 1949 010, 2011 972, 1973
Hoffmann, Joe Holbrook, Gerald Holbrook, Wynston Holland, Brandon Holland, Jeff Holloway, Stephan Holmes, Jermaine Holmes, Michael Holsclaw, Duncan Holsclaw, D		1933 942, 1946 960, 1961 1962 .2007 994, 1995 990, 1991 994, 1995 990, 1991 994, 1995 958, 1960 933, 1934 970, 1971 991, 1992 007, 2008 977, 1978 011, 2012 989, 1990 012, 2013 948, 1949 010, 2011 972, 1973
Hoffmann, Joe Holbrook, Gerald Holbrook, Wynston Holland, Jaff Holloway, Stephan Holmes, Jermaine Holmes, Jermaine Holsclaw, Billy Holsclaw, Duncan Holsclaw, Duncan Holsclaw, Duncan Holsinger, Ron Holt, Chris Holt, Chris Holt, Cory		1933 942, 1946 960, 1961 1962
Hoffmann, Joe Holbrook, Gerald Holbrook, Wynston Holland, Jaff Holloway, Stephan Holmes, Jermaine Holmes, Jermaine Holmes, Michael Holsclaw, Billy Holsclaw, Duncan Holsclaw, Duncan Holsinger, Ron Holt, Chris Holt, Cory		1933 942, 1946 960, 1961
Hoffmann, Joe Holbrook, Gerald Holbrook, Wynston Holland, Brandon Holland, Jeff Holloway, Stephan Holmes, Jermaine Holmes, Jermaine Holsclaw, Billy Holsclaw, Duncan Holsclaw, Duncan Hosper, James Horoszko, Pete Hosley, Jayron House, Bill		1933 942, 1946 960, 1961
Hoffmann, Joe Holbrook, Gerald Holbrook, Wynston Holland, Jeff Holland, Jeff Holloway, Stephan Holmes, Jermaine Holmes, Jermaine Holsclaw, Billy Holsclaw, Duncan Holsclaw, Duncan Hosper, James Horoszko, Pete Hosley, Jayron House, Bill Houseright, Bill 1973, 1974		1933 942, 1946 960, 1961 1962 .2007 994, 1995 990, 1991 994, 1995 990, 1991 994, 1995 975, 1958 958, 1960 933, 1934 970, 1971 991, 1992 007, 2008 977, 1978 011, 2012 989, 1990 012, 2013 948, 1949 9010, 2011 972, 1973 010, 2011 975, 1976
Hoffmann, Joe Holbrook, Gerald Holbrook, Wynston Holland, Brandon Holland, Jeff Holloway, Stephan Holmes, Jermaine Holmes, Jermaine Holsclaw, Billy Holsclaw, Duncan Holsclaw, Duncan Hopkins, Antoine Hopkins, Archie Hopper, James Horoszko, Pete Hosley, Jayron House, Bill Houseright, Bill (Jr.)	1 	1933 942, 1946 960, 1961 1962 2007 994, 1995 990, 1991 994, 1995 990, 1991 994, 1995 977, 1958 958, 1960 933, 1934 970, 1971 991, 192 007, 2008 977, 1978 011, 2012 989, 1990 012, 2013 948, 1949 010, 2011 972, 1973 010, 2011
Hoffmann, Joe Holbrook, Gerald Holbrook, Wynston Holland, Jeff Holland, Jeff Hollaway, Stephan Holmes, Jermaine Holmes, Jermaine Holsclaw, Billy Holsclaw, Duncan Holsclaw, Duncan Holsclaw, Duncan Hols, Cory Holt, Chris Holt, Chris Holt, Cory Holt, Cory Holt, Cory Holt, S, Archie Hopkins, Archie Hopkins, Archie Hopkins, Oren Hopkins, Oren Hopkins, Oren Hosley, Jayron Hoss, Bob Houff, Tony House, Bill Houseright, Bill (Jr) Houseright, Jake 1998	1993, 1 1993, 1 1989, 1 1992, 1 1992, 1 1992, 1 1992, 1 1992, 1 1992, 1 1990, 1 1990, 1 2006, 2 1976, 1 2010, 2 1978, 1 2011, 2 1978, 1 2009, 2 1974, 1 1969, 1 1975, 1 1999, 2	1933 942, 1946 960, 1961
Hoffmann, Joe Holbrook, Gerald Holbrook, Wynston Holland, Jeff Holland, Jeff Holland, Jeff Hollaway, Stephan Holmes, Jermaine Holmes, Jermaine Holsclaw, Billy Holsclaw, Duncan Holsclaw, Duncan Holsclaw, Duncan Holst, Cory Holt, Chris Holt, Chris Holt, Cry Holty, Dikie Hopkins, Archie Hopkins, Archie Hopkins, Archie Hopkins, Oren Hopkins, Oren Hospkins, Jayron Hose, Jayron Hose, Bill Houseright, Bill (Jr), Houseright, Jake Hoses Houseright, Jake	1993, 1 1993, 1 1989, 1 1989, 1 1989, 1 1992, 1 1992, 1 1992, 1 1992, 1 1992, 1 1993, 1 1990, 1 2006, 2 1976, 1 2010, 2 1976, 1 2011, 2 2017, 1 2017, 1 1977, 1 1969, 1 1975, 1 1975, 1 1975, 1 1999, 2 20006, 2 1990, 2 19	1933 942, 1946 960, 1961
Hoffmann, Joe Holbrook, Gerald Holbrook, Wynston Holland, Brandon Holland, Jeff. Holloway, Stephan Holmes, Jermaine Holmes, Jermaine Holmes, Michael Holsclaw, Billy Holsclaw, Duncan Holsclaw, Duncan Hospins, Archie Hopkins, Archie Hopkins, Oren Hospis, Jayron House, Bill Houseright, Bill (Jr). Houseright, Jake Howard, Harry	1993, 1 1989, 1 1989, 1 1989, 1 1992, 1 1992, 1 1992, 1 1992, 1 1992, 1 1993, 1 1994, 1 1996, 1 2010, 2 1976, 1 2010, 2 1974, 1 1947, 1 194	1933 942, 1946 960, 1961
Hoffmann, Joe Holbrook, Gerald Holbrook, Wynston Holland, Jeff Holland, Jeff Holland, Jeff Hollaway, Stephan Holmes, Jermaine Holmes, Jermaine Holsclaw, Billy Holsclaw, Duncan Holsclaw, Duncan Holsclaw, Duncan Holst, Cory Holt, Chris Holt, Chris Holt, Cry Holty, Dikie Hopkins, Archie Hopkins, Archie Hopkins, Archie Hopkins, Oren Hopkins, Oren Hospkins, Jayron Hose, Jayron Hose, Bill Houseright, Bill (Jr), Houseright, Jake Hoses Houseright, Jake	1993, 1 1989, 1 1989, 1 1989, 1 1992, 1 1992, 1 1992, 1 1992, 1 1992, 1 1993, 1 1994, 1 1996, 1 2010, 2 1976, 1 2010, 2 1974, 1 1947, 1 194	1933 942, 1946 960, 1961
Hoffmann, Joe Holbrook, Gerald Holbrook, Wynston Holland, Jeff Holland, Jeff Holloway, Stephan Holmes, Jermaine Holmes, Jermaine Holsclaw, Billy Holsclaw, Duncan Holsclaw, Duncan Hopkins, Antoine Hopkins, Archie Hopkins, Derrick Hopkins, Derrick Houseright, Jang Howard, Harry Howell, Terrence Hoser, Andy	1 	1933 942, 1946 960, 1961 1962 2007 994, 1995 990, 1991 994, 1995 990, 1991 994, 1995 97, 1958 958, 1960 933, 1934 970, 1971 991, 1992 007, 2008 977, 1978 011, 2012 889, 1990 012, 2013 948, 1949 010, 2011 975, 1976 1976, 1977 1995 000, 2001 077, 2008
Hoffmann, Joe Holbrook, Gerald Holbrook, Wynston Holland, Jeff Holland, Jeff Holloway, Stephan Holmes, Jermaine Holmes, Jermaine Holsclaw, Billy Holsclaw, Duncan Holsclaw, Duncan Hosper, James Horoszko, Pete Hosley, Jayron House, Bill Houseright, Jalla Houseright, Janas Howard, Harry Howell, Terrence 1982	1 	1933 942, 1946 960, 1961 1962 2007 994, 1995 990, 1991 994, 1995 990, 1991 994, 1995 97, 1958 958, 1960 933, 1934 970, 1971 991, 1992 007, 2008 977, 1978 011, 2012 889, 1990 012, 2013 948, 1949 010, 2011 975, 1976 1976, 1977 1995 000, 2001 077, 2008
Hoffmann, Joe Holbrook, Gerald Holbrook, Wynston Holland, Brandon Holland, Jeff. Holloway, Stephan Holmes, Jermaine Holmes, Jermaine Holmes, Michael Holsclaw, Billy Holsclaw, Duncan Holsclaw, Duncan Hopkins, Archie Hopkins, Archie Hopkins, Oren Hosper, James Horoszko, Pete Hosseright, Jalu Houseright, Jill (Jr). Houseright, Jake Houseright, Janas Howard, Harry Hudson, Rankin Hudson, Robby	1 	
Hoffmann, Joe Holbrook, Gerald Holbrook, Wynston Holland, Jeff Holland, Jeff Holland, Jeff Holloway, Stephan Holmes, Jermaine Holmes, Jermaine Holsclaw, Billy Holsclaw, Duncan Holsclaw, Duncan Holsclaw, Duncan Hols, Cory Holt, Chris Holt, Chris Holt, Cory Holt, Cory Holt, Cory Holt, S, Antoine Hopkins, Antoine Hopkins, Antoine Hopkins, Derrick Hopkins, Derrick Hopkins, Derrick Hopkins, Oren Hosley, Jayron Hosse, Bill Houseright, Bill Houseright, Jake Houseright, Janas Howard, Harry Howard, Harry Howard, Kandy Hudson, Rankin	1 	
Hoffmann, Joe Holbrook, Gerald Holbrook, Wynston Holland, Jeff Holland, Jeff Holloway, Stephan Holmes, Jermaine Holmes, Jermaine Holsclaw, Billy Holsclaw, Duncan Holsclaw, Duncan Hopkins, Archie Hopkins, Archie Hopkins, Oren Hopkins, Oren Hossey, Jayron Houser, James Houseright, Janas Houseright, Janas Houseright, Jonas Howard, Harry Howell, Terrence Howard, Harry Hudson, Rankin Hudson, Rankin Hudson, Rankin Hudson, Sean Huff, Dick	1 	1933 942, 1946 960, 1961 1962 2007 994, 1995 990, 1991 994, 1995 990, 1991 994, 1995 993, 1934 970, 1971 991, 1922 007, 2008 977, 1978 011, 2012 989, 1990 012, 2013 948, 1949 910, 2011 975, 1976 975, 1976 1977
Hoffmann, Joe Holbrook, Gerald Holbrook, Wynston Holland, Brandon Holland, Jeff. Holloway, Stephan Holmes, Jermaine Holmes, Jermaine Holsclaw, Billy Holsclaw, Duncan Holsclaw, Duncan Holt, Cory Hopkins, Archie Hopkins, Archie Hopkins, Oren Hopkins, Oren Hospe, Jayron Hose, Bol Houseright, Bill Houseright, Bill (Jr) Houseright, Jake Houseright, Janas Howard, Harry Hudson, Rankin Hudson, Robby Huelskamp, Sean	1 	1933 942, 1946 960, 1961 1962 2007 994, 1995 990, 1991 994, 1995 990, 1991 994, 1995 993, 1934 970, 1971 991, 1922 007, 2008 977, 1978 011, 2012 989, 1990 012, 2013 948, 1949 910, 2011 975, 1976 975, 1976 1977
Hoffmann, Joe Holbrook, Gerald Holbrook, Wynston Holland, Jeff Holland, Jeff Holloway, Stephan Holmes, Jermaine Holmes, Jermaine Holsclaw, Billy Holsclaw, Duncan Holsclaw, Duncan Hopkins, Archie Hopkins, Archie Hopkins, Oren Hopkins, Oren Hossey, Jayron Houser, James Houseright, Janas Houseright, Janas Houseright, Jonas Howard, Harry Howell, Terrence Howard, Harry Hudson, Rankin Hudson, Rankin Hudson, Rankin Hudson, Sean Huff, Dick	1 	
Hoffmann, Joe Holbrook, Gerald Holbrook, Wynston Holland, Jeff Holland, Jeff Hollaway, Stephan Holmes, Jermaine Holmes, Jermaine Holsclaw, Billy Holsclaw, Duncan Holsclaw, Duncan Holsclaw, Duncan Hols, Cory Holt, Chris Holt, Chris Holt, Cory Holt, Cory Holt, Cory Holt, S, Archie Hopkins, Archie Hopkins, Archie Hopkins, Archie Hopkins, Oren Hopkins, Oren Hopkins, Oren Hosley, Jayron Hosley, Bab Houseright, Bill Houseright, Jale Houseright, Janas Howard, Hary Howerd, Hary Howel, Ternence Horsy, Andy Hudson, Rankin Hudson, Robby Huelskamp, Sean Huff, Dick Hughes, A.J.	1 	
Hoffmann, Joe Holbrook, Gerald Holbrook, Wynston Holland, Jeff Holloway, Stephan Holland, Jeff Holloway, Stephan Holmes, Jermaine Holmes, Jermaine Holsclaw, Billy Holsclaw, Duncan Holsclaw, Duncan Hopkins, Archie Hopkins, Archie Hopkins, Derrick Hopkins, Derrick Hopser, James Horoszko, Pete Hosley, Jayron Houseright, Jayron Houseright, Jake Houseright, Jake Houseright, Jake Howard, Harry Howell, Terrence Howard, Harry Hudson, Rankin Hudson, Robby Huelskamp, Sean Huff, Dick	1 	1933 942, 1946 960, 1961
Hoffmann, Joe Holbrook, Gerald Holbrook, Wynston Holland, Brandon Holland, Jeff. Holloway, Stephan Holmes, Jermaine Holmes, Jermaine Holmes, Michael Holsclaw, Duncan Holsclaw, Duncan Hopkins, Archie Hopkins, Archie Hopper, James Horoszko, Pete Hosley, Jayron Houseright, Bill 1973, 1974 Houseright, Jale Houseright, Jana Howard, Harry Howard, Harry Howard, Harry Hudson, Rankin Hudson, Rankin Hudson, Robby Huelskamp, Sean Huff, Dick Hughes, A.J. Hughes, Mike	1 	
Hoffmann, Joe Holbrook, Gerald Holbrook, Wynston Holland, Brandon Holland, Jeff Holloway, Stephan Holmes, Jermaine Holmes, Jermaine Holmes, Jermaine Holsclaw, Billy Holsclaw, Duncan Holsclaw, Duncan Holt, Cory Hopkins, Antoine Hopkins, Archie Hopkins, Archie Hopkins, Oren Hopkins, Oren Hosper, James Horoszko, Pete Hosley, Jayron Hosse, Bill Houseright, Bill Houseright, Bill Houseright, Jake Houseright, Janas Howard, Harry Howell, Terrence Howard, Harry Hudson, Rahkin Hudson, Robby Huelskamp, Sean Huff, Dick Hughes, Mike Hughes, Tom	1 	
Hoffmann, Joe Holbrook, Gerald Holbrook, Wynston Holland, Jeff Holloway, Stephan Holland, Jeff Holloway, Stephan Holmes, Jermaine Holmes, Jermaine Holsclaw, Billy Holsclaw, Duncan Holsclaw, Duncan Holsclaw, Duncan Holsclaw, Duncan Holsclaw, Duncan Holt, Cory Holt, S, Antoine Hopkins, Antoine Hopkins, Archie Hopkins, Derrick Hopkins, Oren Hosley, Jayron Hosse, Jayron Houseright, Jall Houseright, Jall Houseright, Jonas Howard, Harry Howell, Terrence Howard, Harry Howell, Terrence Hudson, Rahkin Hudson, Rahkin Hudson, Rahkin Hudson, Robby Huelskamp, Sean Huff, Dick Hughes, AJ. Hughes, Mike Hums, Cedric 2002	1 	

Hunsucker, Jeff	
Hunt, Steven	1996, 1997, 1998, 1999
Hunter, Ben	
Hunter, Eddie	1983, 1984, 1985, 1986
Hurd, Caleb	1996, 1997, 1998, 1999
Hurd, Scott	
Hvozdovic, Mike	
Hyman, Josh	2004, 2005, 2006, 2007

	1
llardo, Leno	
Immel, Hank	
lmoh, Mike	
Inge, Jerry	
Irby, Korey	. 1994, 1995, 1996, 1997
ttner, Jack	. 1946, 1947, 1948, 1949
lvanac, John	

	J
Jackson, Pete	
Jackson, Waverly	1993, 1994, 1995, 1996
,	
	2011, 2012, 2013, 2014
Jennings, Brvan	1993, 1994, 1995, 1996
	1998, 1999, 2000, 2001
	1995, 1996, 1997, 1998
	1981, 1983, 1984, 1985
	1980, 1981, 1982, 1983
	2001, 2002, 2003, 2004
,	
	1984, 1985, 1986, 1987
,	
	1981, 1982, 1983, 1984
,	
, ,	
,	, ,
,	, ,
	1990, 1991, 1992, 1993
,	1984, 1985, 1986, 1987
Juay, Ben	
	К
	Λ

	K
Kadela, Dave	
Kapp, Anthony	
Karlsen, Bob	
Kassem, Shakeep	
Kautz, J.R.	
Keatley, Chip	
Keeffe, Kevin	1984, 1985, 1986, 1987
Keeton, Bunky	
Keiffer, Ed	
Keihn, Melvin	
Keister, Ken	
Kelly, Dickie	
Kendrick, André	1997, 1998, 1999, 2000
Kenley, Mike	
Kennedy, Tony	1989, 1990, 1991, 1992
Kennedy, W.P.	
Kerfoot, Billy	
Kern, Dick	

,	
, ,	
	1981, 1983, 1984
	2005
	1996, 1997, 1998, 1999
Kidd, Randolph	
Kincaid, Al	
King, Billy	
King, Brad	
King, Chad	
King, E.S	
King, Eric	
King, Jeff	2002, 2003, 2004, 2005
King, Julian	
King, Scott	
Kinzer, Chris	1985, 1986, 1987, 1988
Kinzer, John	
Kitts, Jimmy (Jr.)	
Knight, DeWayne	1990, 1991, 1992, 1993
Knowles, Demitri	
Knupp, Kent	
Kocicka, Mike	
Koel, Treg	
	1998, 1999, 2000, 2001
,	
,	
,	
<i>p</i>	
0,	
Kushner, Larry	

	L
Lagana, Lou	
Lallis, Jason	2001, 2002, 2003, 2004
	1997, 1998, 1999, 2000
, ,	1975, 1976, 1977, 1978
	1991, 1992, 1993, 1994
,	
	1989, 1990, 1991, 1992
, 0	
,	
,	
	1979, 1980, 1981, 1982
,	
, .	
,	
, ,	
,	
, ,	
, ,	
	2002, 2003, 2004, 2005
	2000, 2002, 2003, 2004
	1992, 1993, 1994, 1995
	1982, 1983, 1984
	2004



Outlook

Kevin Jones

1. 0. 1. 1.1.
LoPresti, Mike1988
Loria, Frank1965, 1966, 1967
Lowe, Zac2006
Lowery, Curt 1973, 1974, 1975, 1976
Lucas, Sean1986, 1988, 1989
Luckett, Zach2007, 2009, 2010
Luczak, Ki1949, 1950, 1951
Ludd, Danny1973
Ludlow, John 1979, 1980, 1981, 1982
Ludwig, Mitchell2013, 2014
Lugar, Jimmy1956, 1957
Luongo, Len1967, 1968
Luraschi, Ron 1977, 1978, 1979, 1980, 1981
Luttrell, Bob 1951, 1952, 1953, 1954

	P1
Majcher, Stanley	
Maksanty, Dick	
Malleck, Ryan	
Malone, Chris	1992, 1993, 1994, 1995
Malone, Michael	
Mangum, Bob	
Mangus, Chris	
Mann, Tim	
Manning, Brandon	2001, 2002, 2003, 2004
	2005, 2006, 2007, 2008
	1986, 1987, 1988, 1989
	2006, 2007, 2008, 2009
	2002, 2003, 2004, 2005
	2005, 2006, 2007, 2008
	1980, 1981, 1982, 1983
	2001, 2002, 2003, 2004
	1986, 1987, 1988, 1989
	1973, 1974, 1975, 1976
	1990, 1991, 1992, 1993

HISTORY

VARSITY LETTERMEN

MaDanald Carl	1077 1070 1070 1000
	1977, 1978, 1979, 1980 1976, 1977, 1978, 1979
McGuigan, Ron	1964, 1965, 1966
	1932, 1933
	1979, 1980, 1981, 1982
	2014
	1991, 1992, 1993, 1994
	1981, 1983, 1984, 1985
Methfessel, Bucky	1977, 1978, 1979, 1980
Meyer, Charley	2013, 2014
	1988, 1989, 1990, 1991
	1996, 1997, 1998, 1999
,	
	1993, 1994, 1995, 1996
	1979, 1980, 1981, 1982
	1991, 1992, 1993, 1994
	1974, 1975, 1976, 1977
	2001, 2002, 2003, 2004
Minor, Roland	
Mitchem, Steve	1985, 1986, 1987, 1988
Mitchess, Gary	
	2001, 2002
	1964, 1966, 1967
	1952, 1953, 1956, 1957
	1956, 1957 1975
	2007, 2008, 2009, 2010
	2004, 2005, 2006, 2007
Moronta, Horacio	
Morrell, Matt	
	2014
,	
-	1973, 1974, 1975 1980, 1981
	1978, 1979, 1980, 1981
	2008, 2009, 2010, 2011
Myers, Billy	1984, 1985, 1986, 1987
Myers, Greg	

	IN
Nash, Joe	
Neal, Jay	
Neal, Lewis	
Neel, Eddie	
Neel, Roger	

Negri, Red	
Nelson, Anthony	
Nelson, Clarence	
Nelson, Jomo	
Nelson, Paul	1983, 1984, 1985, 1986
Neve, Kyle	
Newsome, Deon	
Newsome, Myron	
Nicolas, Dadi	
Nihipali, Daniel	
Noel, Grant	
Norment, James	
Nosal, Greg	
Novell, Charles	
Nutter, Buzz	
Nuttycombe, Chuck	

C	
O'Brien, Tommy	
O'Neale, M.L	
Oakes, Don	1958, 1959, 1960
Ochs, Norman	1933, 1934
Odom, Quillie	2008
Oglesby, Josh2	
Oliver, Frank	
Olson, Hilmer	
Onderko, Joe	
Onhaizer, Jerry	1977
Ore, Branden	2005, 2006, 2007
Orr, Ross1	945, 1946, 1947, 1948
Osborne, Danny	
Otey, Eddie	1980, 1981
Ottaway, Jim	
Owens, Bobby	
Owens, Luke1	999, 2000, 2001, 2002
Oxendine, Ken1	.994, 1995, 1996, 1997

	-
	P
Pace, Brandon	2003, 2004, 2005, 2006
Pack, Anthony	. 1988, 1989, 1990, 1991
Page, Darrell	
Page, Taron	
Paige, Tony	. 1980, 1981, 1982, 1983
Palmer. Benny	
	. 1977, 1978, 1979, 1980
	2004, 2005, 2006, 2007
	.1994, 1995, 1996, 1997
,	
, ,	
,	
	.2000, 2001, 2002, 2003
	.1989, 1990, 1991, 1992
	.1972, 1973, 1974, 1975
	2007, 2008
1. 1	, ,
<i>P</i>	
,	
	.1951, 1952, 1953, 1954
	. 1979, 1980, 1981, 1982
Pickle, Dustin	

Pierce, Frank		8
Pigninelli, Jim		0
Piland, O.G		
Piland, Rick		8
Pile, Willie		2
Piniella, Derek		9
Pitts, Dave		9
Plank, Stuart		5
Poindexter, Mark		2
Polascik, John		
Polito, Jim		2
Popp, Rick		
Porch, Dorian		
Porterfield, Bill		3
Powell, Carlton	2004, 2005, 2006, 200	7
Powers, Sonny		
Prater, Jack		5
Preas, George		
Preston, Jerome		
Preston, P.J		
Price, Cory		
Price, J.C		
Price, Warren		
Prince, Courtney	201	1
Prioleau, Pierson	1995, 1996, 1997, 199	8
Provitt, Deon		
Pruett, Art		
Pryor, John		
Pugh, Alger		
Pugh, David		
Purdham, Rob		
Pyne, Jim	1990, 1991, 1992, 199	3

Quinn, Jimmy......1969, 1970, 1971

	R
Rand, Erving	
	2001, 2002, 2003, 2004
Randall, Jim	
Ransome, Frank	
Rapone, Nick	
Rash, Wayne	
Ratcliffe, Barney	
Ratliff, Jay	1945, 1948, 1949, 1950
Raugh, Ronnie	
Razzano, Rick	1974, 1975, 1976, 1977
Reaves, Brian	
Reavis, C.J.	
Reba, Jim	
Redding, Josh	1997, 1998, 1999, 2000
Redman, Darius	
Reed, Channing	
Rehme, John	
Reid, Mike	
Reidy, Matt	
Remley, Brian	
Render, Sergio	2006, 2007, 2008, 2009
Renner, Bill	1979, 1980, 1981, 1982
Reynolds, Tom	
Rice, Scott	1986, 1987, 1988, 1990
Richards, Jimmy	
Richardson, Myron	1986, 1987, 1988, 1989
Rider, Scott	
Ringer, Dick	
Ripley, Paul	
Ritz, John	
Rivers, Barquell	
Rivers, John	
Roane, Morgan	1983, 1984, 1985, 1986
Roberts, Dyrell	2008, 2009, 2010, 2012
	1980, 1981, 1982, 1983
,	,,,



George Preas

Robinson, Vegas	2001, 2002, 2003
Robison, Arthur	1935, 1936, 1937
Robison, Carl	
Rodgers, Burt Mack	
Rogers, Mickey	1977, 1978, 1979
Rogers, Phil	1973, 1974, 1975
Rogers, Sam	2013, 2014
Romagnoli, Mike	1977, 1978
Romero, Tony	
Rosenbaum, Dick	
Roth, Matt	2012
Rouse, Aaron20	
Roy, Mike	
Royal, Eddie20	
Rucker, John	1941, 1942
Rudzinski, Don	
Ruff, Bob	
Ruffing, Sean	
Runyan, Bruce	1969, 1970, 1971
Russell, Damien19	988, 1989, 1990, 1991
Russell, J.D.	
Russo, Vince	1969, 1970, 1971

	S
Samuel, Reggie	
Sanchez, Eros	
Sanders, Steve	
Sandidge, Tim	2002, 2003, 2004, 2005
Sansone, Joe	
Satterwhite, Jim	
Saunders, Brian	
Saunders, Mike	
Savage, Ellis	
Scaggs, Steve	
Scales, Martin	
Scales, Ricky	
Scales, Shawn	1994, 1995, 1996, 1997
Scharnus, Jerry	
Scharnus, Mike	1978, 1979, 1980, 1981
Schmidt, Larry	
Schmitt, Nic	
Schnecker, Tim	
Schneider, John	
Schnurr, Rodney	
Schoenadel, Chuck	
Schrews, Bill	
Schwabe, Gil	
Schweickert, Bob	
Scott, Dennis	
Scott, John	1979, 1980, 1981, 1982
Scott, Mark	
Scott, Steve	
Scruggs, Bobby	1952, 1953, 1954, 1955
Seal, Bobby	
Seaman, Al	
Sebeck, Ron	
Sedwick, Rod	
Segaar, Chris	
Semones, Brandon	1993, 1994, 1995, 1996
Schlones, Brandon	1999, 1994, 1993, 199

2015 VIRGINIA TECH FOOTBALL

HISTORY

Semones, Dennis	1066
Shaffer, Sam1	
Sharpe, J.	
Shaw, Mike 1980, 1	
Shawhan, D.G	
Sheehan, Jerry1	
Sheehy, John	
Shegog, Anthony	
Shields, Jon Shipley, John	
Shirley, Tom	
Shockey, Carol1	
Shockley, Greg	1999
Short, Keith1	
Shorter, Chuck	
Shreve, Chris	
Shuman, Mark Shuman, Ryan2	
Simcsak, Jack1	
Simmons, Roger1	
Simpson, Donnie	
Singleton, Rick	1985, 1986
Singleton, Ron	
Sink, Donald	
Sizemore, Aster1	
Skinner, Bill Slaughter, Bobby1	
Slowikowski, Bob	999 2000 2001
Slye, Joey	
Smigelsky, Dave1	
Smiling, E.L.	
Smith, Alonzo	
Smith, Alston	
Smith, Andre	
Smith, Bobby1 Smith, Bruce	
Smith, Derek1981, 1	
Smith, Eric	
Smith, G.L.	
Smith, Gary1975, 1	976, 1977, 1978
Smith, Gary1978, 1	
Smith, George1	
Smith, Henry	
Smith, J.F Smith, J.O	
Smith, Jamel 1996, 1	997 1998 1999
Smith, Jim1	
Smith, Jimmy	
Smith, Lamar 1987, 1	988, 1989, 1990
Smith, Larry1	
Smith, Lenny1	
Smith, Mike	
Smith, Okesa Smith, Pete	
Smith, Ryan	
Smith, Terry	
Smith, Tory	
Smoot, Terry1	967, 1968, 1969
Snead, Dickie1	
Snell, Donald Wayne1	
Snell, Eddie Snell, Sidney	
Sodaro, George1	
Soncini, Dale	
Sorensen, Nick 1997, 1	
Spain, Dennis	
Speck, Charlie1	
Spence, Josh	
Spinner, Baron	
Sprenkle, John1 Sprouse, Donnie	
Spruill, Hank	
Squires, Warren	
St. Germain, Joe	
Stafford, Tommy1	
Staley, E.G.	
Stanford, Joshua	
Stanton, Rob Stark, William	
Steadley, Chris	
Steadman, Mark	
Stephens, Chuck	
Stevens, Pete	
Stevens, Tewon	
Stewart, Ramon	
Stewart, Terry	
Still, Bryan1992, 1	.533, 1334, 1995

stith, Shyrone	1000 1000
Staker Den	
	.1986, 1987, 1988, 1989 1975, 1976
	2014 .1977, 1978, 1979, 1980
	.2005, 2006, 2007, 2008
	.1997, 1998, 1999, 2000
Swarm, Joe	
Sykes, Jacob	2008, 2010
	T
	. 1982, 1983, 1984, 1985
	1985, 1986
Tapp, Darryl	.2002, 2003, 2004, 2005
Taricani, Tom	
Tate, Ben	
Tate, Bill	
late, Steve	
Taylor, Alfred	
	. 1998, 1999, 2000, 2001
	.2007, 2008, 2009, 2010
,	
,	
	.1981, 1982, 1983, 1984
,	
	.1992, 1993, 1994, 1995
	198/
1110111a5. JUHH IVI	
Thomas Kant	
Thomas, Kent	
Гhomas, Kent Гhomas, Logan	
Гhomas, Kent Гhomas, Logan Гhomas, Mickey	
Γhomas, Kent Γhomas, Logan Γhomas, Mickey Γhomas, Mike	
Fhomas, Kent Fhomas, Logan Fhomas, Mickey Fhomas, Mike Fhompson, Cordarrow.	
Fhomas, Kent Fhomas, Logan Fhomas, Mickey Fhomas, Mike Fhompson, Cordarrow. Fhompson, Jeff	
Fhomas, Kent Fhomas, Logan Fhomas, Mickey Fhomas, Mike Fhompson, Cordarrow. Fhompson, Jeff Fhrockmorton, Grant	
Fhomas, Kent Fhomas, Logan Fhomas, Mickey Fhomason, Cordarrow. Fhompson, Jeff Fhompson, Jeff Fhorockmorton, Grant Fiberio, Perry	
Fhomas, Kent Fhomas, Logan Fhomas, Mike Fhompson, Cordarrow. Fhompson, Jeff Fhompson, Grant Fibrockmorton, Grant Fiblerio, Perry	
Fhomas, Kent Fhomas, Logan Fhomas, Mickey Fhompson, Cordarrow. Fhompson, Jeff Fhompson, Jeff Fhorokmorton, Grant Fiberio, Perry Filling, Billy	
Fhomas, Kent Fhomas, Logan Thomas, Mickey Fhomas, Mike Thompson, Cordarrow. Fhompson, Jeff Cordarrow. Fhrockmorton, Grant Fiberio, Perry Filling, Billy Filson, Sumner Foal, Greg	
Fhomas, Kent Fhomas, Logan Thomas, Mickey Fhomas, Mike Thompson, Cordarrow. Fhompson, Jeff Cordarrow. Fhrockmorton, Grant Fiberio, Perry Filling, Billy Filson, Sumner Foal, Greg	
Fhomas, Kent Fhomas, Logan Thomas, Mickey Fhomason, Cordarrow. Fhompson, Cordarrow. Thorpson, Jeff Throckmorton, Grant Fiberio, Perry Filling, Billy Filling, Sumner Toal, Greg Fodd, Andy	
Thomas, Kent Thomas, Logan Thomas, Mickey Thomason, Cordarrow. Thompson, Jeff Thompson, Jeff Throckmorton, Grant Tiberio, Perry Tiberio, Billy Tillion, Sumner Toal, Greg Todd, Andy Tolley, Rick	
Thomas, Kent Thomas, Logan Thomas, Mickey Thomas, Mike Thompson, Cordarrow. Thompson, Jeff Thompson, Jeff Thockmorton, Grant Tiberio, Perry Tibling, Billy Tillon, Sumner Toal, Greg Toal, Greg Todd, Andy Tolley, Rick Tomblin, Leon	
Thomas, Kent Thomas, Logan Thomas, Mickey Thomas, Mike Thompson, Cordarrow. Thopson, Cordarrow. Throckmorton, Grant Tiberio, Perry Tiberio, Perry Tilling, Billy Tilling, Billy Toll, Greg Todd, Andy Tolley, Rick Tomblin, Leon Tommelleo, Andy	
Thomas, Kent Thomas, Logan Thomas, Mickey Thomas, Mike Thompson, Jeff Throckmorton, Grant Tiberio, Perry Tilling, Billy Tilling, Billy Tillison, Sumner Toal, Greg Todd, Andy Tolley, Rick Tomblin, Leon Tommelleo, Andy Trask, Steve	
Thomas, Kent Thomas, Logan Thomas, Mickey Thomason, Cordarrow. Thompson, Cordarrow. Thorckmorton, Grant Tiberio, Perry Tilling, Billy Tilling, Billy Tillison, Sumner Todd, Andy Todd, Andy Tomblin, Leon Tommelleo, Andy Tommelleo, Andy Trask, Steve Trasynham, Pete	
Thomas, Kent Thomas, Logan Thomas, Mickey Thomason, Cordarrow. Thompson, Jeff Throckmorton, Grant Tiberio, Perry Tiberio, Perry Tiberio, Perry Tilling, Billy Tiola, Greg. Todd, Andy Tool, Sumner Tool, Sumner Tool, Sumner Tool, Sumner Toomelleo, Andy Trask, Steve Traynham, Pete Traadwell, Randy	
Thomas, Kent Thomas, Logan Thomas, Mickey Thomason, Cordarrow. Thompson, Jeff Thorpson, Jeff Throckmorton, Grant Tiberio, Perry Tiberio, Perry Tiberio, Perry Tilling, Billy Tilling, Billy Toola, Greg Toola, Greg Todd, Andy Todd, Andy Todly, Rick Tomblin, Leon Tomblin, Leon Tomblin, Leon Trask, Steve Traynham, Pete Treadwell, Randy Trice, Tom	
Thomas, Kent Thomas, Logan Thomas, Mickey Thomas, Mike Thompson, Cordarrow. Thopson, Cordarrow. Throckmorton, Grant Tiberio, Perry Tillidg, Billy Tollo, Sumer Toal, Greg Todd, Andy Toal, Greg Todd, Andy Tomblin, Leon Tommelleo, Andy Trask, Steve Traynham, Pete Treadwell, Randy Trice, Tom Trice, Tom	
Thomas, Kent Thomas, Logan Thomas, Mickey Thomas, Mickey Thompson, Cordarrow. Thompson, Jeff Throckmorton, Grant Tiberio, Perry Tilling, Billy Tilling, Billy Tillison, Sumner Toal, Greg Todd, Andy Toall, Greg Todd, Andy Tomblin, Leon Tomblin, Leon Tommelleo, Andy Trask, Steve Traynham, Pete Treadwell, Randy Trice, Tom Trimble, Josh Trimble, W.H	
Thomas, Kent Thomas, Logan Thomas, Mickey Thomason, Cordarrow. Thompson, Cordarrow. Thompson, Jeff Throckmorton, Grant Tiberio, Perry Tilling, Billy Tillion, Sumner Todd, Andy Todd, Andy Todd, Andy Todd, Andy Tombelleo, Andy Trask, Steve Traynham, Pete Traynham, Pete Tradwell, Randy Trimble, Josh Trimble, Josh Trimble, W.H Trott, Jordan	

Tusker lee	
	2009, 2010, 2011, 2012
Tyler, Jack	2010, 2011, 2012, 2013
	1979, 1980, 1981, 1982
,	
012, 30111y	
	V
Valentine, Craig	
Van Schoick, Craig	1977, 1978, 1979, 1980
Vandyke, Ronny	2012, 2014
	1987, 1988, 1989, 1990
Vick, Michael	
	2006, 2007, 2008, 2009
Vorhies, Bob	
	N
Wade, Don	
Wade, Tim	
Wade, Tim Waldron, Matt	
Wade, Tim Waldron, Matt Waldron, Roe	
Wade, Tim Waldron, Matt Waldron, Roe Walker, Leonard	
Wade, Tim Waldron, Matt Waldron, Roe Walker, Leonard Walker, Ricky Walker, Tommy	
Wade, Tim Waldron, Matt Waldron, Roe Walker, Leonard Walker, Ricky Walker, Tommy Wallace, Bill	
Wade, Tim Waldron, Natt Walker, Leonard Walker, Ricky Walker, Tommy Wallace, Bill Waller, Quinton	
Wade, Tim Waldron, Natt Waldron, Roe Walker, Leonard Walker, Ricky Walker, Tommy Wallace, Bill Wallace, Bill Wallacn, D.J.	
Wade, Tim Waldron, Roe Walker, Leonard Walker, Ricky Walker, Tommy Wallace, Bill Wallace, Bill Waller, Quinton Walton, J Walton, Harry	
Wade, Tim Waldron, Natt Walkor, Leonard Walker, Tommy Walker, Tommy Wallace, Bill Wallace, Bill Walton, D.J. Walton, Harry Walton, Marry	
Wade, Tim Waldron, Roe Walker, Leonard Walker, Ricky Walker, Ricky Walker, Ommy Wallace, Bill Wallace, Bill Wallace, Bill Wallace, DJ. Walton, Harry Wang, David Wang, Ed	
Wade, Tim Waldron, Natt Walkor, Leonard Walker, Ricky Walker, Tommy Walkor, Tommy Walkor, D.J. Walton, D.J. Walton, Harry Wang, David Wang, Ed Ward, Ross	
Wade, Tim Waldron, Natt Walker, Leonard Walker, Ricky Walker, Tommy Walker, Tommy Walker, Quinton Walton, D.J. Walton, J.J. Walton, Harry Wang, David Wang, Ed Ward, Ross Ward, Wayne	
Wade, Tim Waldron, Natt Walkor, Roe Walker, Leonard Walker, Tommy Walker, Tommy Walker, Aicky Walker, Quinton Walton, D.J. Walton, J. Harry Walton, Harry Wang, David Wang, Ed Ward, Ross Warda, Jeff. Warday, Jeff. Warley, Carter	
Wade, Tim	

	2006, 2007, 2009
,	
	. 1993, 1994, 1995, 1996
	1984, 1985, 1986
	.2008, 2009, 2010, 2011
	. 1987, 1988, 1989, 1990
	.2000, 2001, 2002, 2003
	. 1984, 1985, 1986, 1987
	. 2000, 2001, 2002, 2003
	.2011, 2012, 2013, 2014
	. 2002, 2003, 2004, 2005
Williams, Jimmy E	2002
	.1983, 1984, 1985, 1986 1993, 1994
	. 1996, 1997, 1998, 1999
	2009, 2010 .1991, 1992, 1993, 1994
	.2000, 2001, 2002, 2003
Wilson, David	2009, 2010, 2011
Wimmer, David	. 1989, 1990, 1991, 1992
	. 1998, 1999, 2000, 2001
Winfree, Joe	
	. 1947, 1948, 1949, 1950 . 1977, 1978, 1979, 1980
Witten, Shawn	. 1999, 2000, 2001, 2002
	1953, 1954
	1936, 1937, 1938
	. 1998, 1999, 2000, 2001
wynn, browning	
	Y
	. 1992, 1993, 1994, 1995
Young, Cam	

	Z
Zban, Tom	
Zekert, Gerry	
Zender, Paul	
Zeno, Mike	
Zollicoffer, Ron	
Zouzalik, Mike	
Zwinak, B.J	. 1980, 1981, 1982, 1983
Zydiak, Bill	

HISTORY

127

hokiesports.com

HOKIE ALL-AMERICANS

VIRGINIA TECH'S UNANIMOUS ALL-AMERICA SELECTIONS



JIM PYNE Center • 1993

In 1993, Jim Pyne achieved something even Bruce Smith failed to do – earn unanimous All-America honors. Pyne helped pave the way for an offensive unit that set school season marks for total offense and scoring in 1993.

The Hokies averaged 444.1 yards and 36.4 points per game and finished 14th nationally in total offense, ad 10th in rushing

11th in scoring offense and 10th in rushing.

Pyne was named first-team All-America by the AP, UPI, Walter Camp, the Football Writers Association and the Football Coaches Association (Kodak). He was one of the 12 semifinalists for the Lombardi Award, which goes to the nation's top lineman.

In four seasons at Tech, Pyne played more than 2,700 snaps and allowed just one quarterback sack. He started 35 consecutive games and 41 of the 42 games in which he played.



COREY MOORE Def. End • 1998, 1999 (Unanimous)

Following an outstanding senior season in 1999, Corey Moore was voted first-team on all six major All-America teams to become the Hokies' second unanimous All-American. He was selected firstteam by the AP, the Football Writers Association, the Football Coaches Association, Walter Camp, The Sporting News and Football News.

Moore posted a BIG EAST record 17 sacks during the '99 season to go with 11 other TFLs and 60 total tackles.

He also earned All-America honors in 1998 when he led the BIG EAST with 13.5 sacks. He gained first-team All-America recognition from the Football Coaches Association. Moore was a second-team pick by the AP and The Sporting News and a third-team choice of Football News.



JAKE GROVE Center • 2002, 2003 (Unanimous)

Jake Grove became the third unanimous All-American in Tech football history when he was named to the first team of all five recognized All-America squads: the FWAA, the AFCA, The Sporting News, the Walter Camp Football Foundation and the AP. He was a fourth-team All-American in 2002 (Sporting News).

As a senior, he was named first-team All-BIG EAST and was presented the Rimington Trophy in Lincoln, Neb., honoring the nation's

top collegiate center. In 13 regular season games, Grove graded out at 91.8 percent on over 700 offensive plays and led the offensive line in knockdowns with 48.

He went on to be drafted in the second round by the Oakland Raiders in the 2004 NFL Draft as the first center taken.



JIMMY WILLIAMS Defensive Back • 2005

Jimmy Williams became Tech's fourth unanimous All-American in football history when he was named to the first team of all five recognized All-America squads: the Football Writers Association of America, the American Football Coaches Association, The

the American Football Coaches Association, The Sporting News, the Walter Camp Football Foundation and the AP.

As a senior, he was named first-team All-Atlantic Coast Conference and was one of three finalists for the Jim Thorpe award, honoring the nation's top collegiate defensive back.

In 13 games, he recorded 44 tackles, including two for loss and a sack, along with 14 quarterback hurries, five pass break ups and an interception.

He went on to be drafted in the second round by the Atlanta Falcons in the 2006 NFL Draft.

THE HOKIES' OTHER FIRST-TEAM SELECTIONS



CARROLL DALE E • 1959

After earning second-team Associated Press All-America honors as a junior in 1958, Carroll Dale went on to become the first Virginia Tech football player to earn first-team All-America honors following the 1959 season. Dale was named to the Football Writers Association (LOOK Magazine) and Newspaper Enterprise Association

first teams as a senior and was once again a second-team choice by the AP. He led Tech in receiving four straight years and finished the '59 season with 17 receptions for 408 yards and six touchdowns.



BOB SCHWEICKERT QB • 1963, 1964

One of the finest triple-threat quarterbacks in the history of the Southern Conference, Bob Schweickert was named to the *LOOK* All-America team picked by the Football Writers Association following the 1964 season. Schweickert fought off injuries during the '64 season to rush for 576 vards and nine touchdowns and pass for 833

yards and nine more TDs. He also handled the punting duties with a 37.7yard average. As a junior in 1963, Schweickert earned third-team All-America honors from The Associated Press.



FRANK LORIA

S • 1966, 1967 (Consensus)

Safety Frank Loria was the first Tech football player to gain first-team All-America honors in back-to-back seasons and became the Hokies' first consensus All-America pick in 1967. As a junior in 1966, Loria helped Tech to the Liberty Bowl, contributing three interceptions and returning three punts for touchdowns. He was named

to first-team A-A squads picked by The Associated Press and the Football Writers Association and was a second-team selection by the Helms Athletic Foundation. Loria was named to six major All-America squads following the 1967 season. He finished the year with three interceptions and 420 yards on punt returns, including a 95-yard return for a TD against Miami. His first-team honors came from the AP, United Press International, NEA, the Football Coaches Association, the Football Writers Association and the Walter Camp Foundation.

MIKE WIDGER LB • 1968

Mike Widger capped an incredible junior season by earning first-team All-America honors from The Associated Press and the Football Writers Association. Widger compiled a record 825 tackling points and was among the national leaders in pass interceptions (7) and return yardage (203 yards). He returned two of his

interceptions for touchdowns and scored another TD after pulling the football loose from a Kansas State running back and racing 46 yards to the end zone.



BRUCE SMITH DT • 1983, 1984 (Consensus)

Bruce Smith was named to first-team All-America squads picked by the Football Coaches Association and the Newspaper Enterprise Association after registering an incredible 22 quarterback sacks as a junior in 1983. Smith, who also was named to The Associated Press second

team that year, finished with a total of 55 tackles, 31 of which were behind the line of scrimmage. As a senior in 1984, Smith accumulated 16 sacks and nine other tackles behind the line. He finished the year with 69 total tackles and was a consensus All-America pick, making first teams selected by the AP, the Football Writers of America, Kodak and Walter Camp.



Pros

ACO

129



EUGENE CHUNG OT • 1991

When Eugene Chung was named to the Football Writers Association All-America team following his senior season, he became the first Tech offensive lineman to win first-team All-America honors. Chung started every game at tackle for the Hokies in 1991, allowing just one 730 plays. The Washington Gridiron Club honored Chung

quarterback sack in 730 plays. The Washington Gridiron Club honored Chung as the National Lineman of the Year.



CORNELL BROWN DE • 1995 (Consensus), 1996

Cornell Brown became the first Virginia Tech football player to gain consensus All-America honors as a junior when he was named to five first teams in 1995. Brown was a first-team A-A pick by AP, UPI, the Football Writers Association, The Sporting News and Football News. He finished the year with 103 total tackles, including a BIG

EAST-leading 14 sacks. He was selected National Defensive Player of the Year by Football News and was one of five finalists for the Defensive Player of the Year. In 1996, Brown missed three games, but still earned first-team honors from Walter Camp and second-team recognition from AP. He posted eight sacks, five other tackles behind the line, 19 quarterback hurries and 58 total tackles during the '96 season.



BILLY CONATY C • 1996

Considered one of the top offensive linemen in school history, Billy Conaty saw action on 98 percent of Virginia Tech's offensive plays in 1996 and went on to earn first-team All-America honors from The Sporting News. Conaty helped the Hokies to a 10-2 record and a trip to the Orange Bowl that season, grading a winning percentage in 10 of the 12

games and leading the squad with 65 knockdown blocks. He finished his career by setting an all-time school record for starts and consecutive starts with 48.



MICHAEL VICK QB • 1999

In a spectacular freshman season that saw him lead Virginia Tech to its first ever 11-0 regular season and its first appearance in the national championship game, Michael Vick became the first Tech freshman football player to earn first-team All-America honors. Vick was named first-team by The Sporting News. He also was a

second-team pick by The Associated Press. The redshirt freshman quarterback was third in the voting for the 1999 Heisman Trophy and second in the voting for the AP Player of the Year. Vick led Division I-A in passing efficiency (180.37), setting an NCAA record for a freshman in the process. He completed 59.2 percent of his passes for 1,840 yards and 12 touchdowns. He also contributed 585 yards and eight TDs rushing.



ANDRÉ DAVIS PR • 2000

André Davis finished the 2000 season second in the Division I-A ranks in punt returns and earned first-team All-America honors on the American Football Coaches Association team as a return specialist. Davis returned 18 punts for 396 yards for a school-record average of 22 yards per return. He tied another school season mark

when he returned three punts for touchdowns. His 87-yard TD return against East Carolina was the second-longest in school history.



KEVIN JONES RB • 2003 (Consensus)

One of the highest-rated recruits ever to sign with Virginia Tech, Kevin Jones rushed for a school-record 1,647 yards, including 241 yards against Pittsburgh, on 281 attempts with 21 touchdowns as a junior in '03. He went on to earn first-team All-America honors from The Sporting

News, The Walter Camp Football Foundation, FWAA and AFCA. He was named to the second team by AP.



DARRYL TAPP DE • 2005

Considered one of the best defensive ends in school history, Darryl Tapp capped an incredible career, earning first-team All-America honors by AFCA and second-team honors by The Associated Press. During his senior season, Tapp, who started all 13 games, recorded team-bests for sacks, tackles for loss and forced fumbles. He recorded 10

sacks, 14.5 tackles for loss and three forced fumbles. Tapp was also fifth on the team in tackles. He won the Dudley Award, given to the state's top player, and was a Lott Trophy finalist.



XAVIER ADIBI LB • 2007

Xavier Adibi teamed with fellow linebacker Vince Hall throughout his career to form what was arguably the best linebacking duo in school history. Though he enjoyed a breakout season as a junior, Adibi put up eye-popping numbers as a senior on his way to first-team All-America honors from the American Football Coaches Association.

He led the team with 115 tackles, including 12 tackles for loss, while chipping in three sacks and two interceptions – one of which he returned for a touchdown. In addition to being named first-team All-ACC, Adibi was also awarded a spot on The Associated Press All-America third team.



BRANDON FLOWERS

Despite leaving a year early for the NFL, cornerback Brandon Flowers became only the seventh Hokie to be named a two-time All-American when he was placed on the American Football Coaches Association first team after his junior season. He was also named second team by both The Associated Press and the Walter Camp

Football Foundation. Flowers was a third-team AP honoree as a sophomore. In 2007, he placed third on the team with 86 tackles from his secondary spot, adding eight tackles for loss in the process. After leading the ACC in 2006 in passes broken up and passes defended, opponents shied away from him as a junior, but he still managed nine breakups, 14 passes defended and a careerhigh five interceptions.



VICTOR "MACHO" HARRIS CB • 2008

One of the nation's top cornerbacks, Victor Harris earned first-team All-America honors from Sporting News and was a second-team pick by The Associated Press after a stellar senior season. Harris considered entering the NFL Draft following his junior year, but decided to return, earning his degree along with A-A honors. He tied for 11th

nationally in interceptions with six, two of which he returned for touchdowns. A two-time first-team All-ACC selection, he finished fourth in the league in interceptions and passes defended, and third in punt returns. His 15 career interceptions rank third all-time at Tech, while his four career TDs on picks are an all-time record for a Hokie.



JAYRON HOSLEY CB • 2010

Jayron Hosley tied a 43-year old Virginia Tech season record for interceptons on the way to being selected first-team on the Walter Camp All-America squad. Hosley led the nation in interceptions with nine and tied for third in most passes defended with 17. The sophomore cornerback was also a second-team A-A pick by The

Associated Press and earned the National Defensive Back Trophy from the College Football Performance Awards. Hosley was named first team All-ACC after topping the league in both interceptions and passes defended. He also ranked second among ACC players in punt returns.

HOKIE ALL-AMERICANS

SECOND & THIRD-TEAM ALL-AMERICANS

CARROLL DALE E • 1958 2nd-team Associated Press

GEORGE FOUSSEKIS DE • 1966 2nd-team Associated Press

DON STROCK QB • 1972 3rd-team Associated Press

ROBERT BROWN DE • 1981 2nd team-Newspaper Enterprise Association

CHRIS KINZER PK • 1986 2nd-team Associated Press 2nd-team United Press International

J.C. PRICE DT • 1995 3rd-team Associated Press

PIERSON PRIOLEAU ROV • 1997 3rd-team Sporting News

DEREK SMITH OT • 1998 3rd-team Football News

HISTORY

JOHN ENGELBERGER DE • 1999 2nd-team Associated Press

JAMEL SMITH LB • 1999 2nd-team Associated Press

ANTHONY MIDGET CB • 1999 3rd-team Sporting News

MATT LEHR OG • 2000 2nd-team Walter Camp

LEE SUGGS TB • 2000 3rd-team Associated Press 3rd-team Football News BEN TAYLOR

LB • 2000 3rd-team Associated Press LB • 2001 2nd-team Associated Press 2nd-team Football News 3rd-team Sporting News

RONYELL WHITAKER

CB • 2001 3rd-team Associated Press

DAVID PUGH DT • 2001 3rd-team Sporting News

WILLIE PILE FS • 2002 2nd-team Sporting News

DEANGELO HALL DB • 2003 2nd-team Sporting News

BRANDON FLOWERS CB • 2006 3rd-team Associated Press


CODY GRIMM LB • 2009 3rd-team Associated Press

RYAN WILLIAMS TB • 2009 3rd-team Sporting News

DAVID WILSON TB • 2011 2nd-team Associated Press

KYLE FULLER CB • 2013 2nd-team Walter Camp Foundation

KENDALL FULLER CB • 2014 2nd-team Walter Camp Foundation 3rd-team Associated Press





Tech defenders Robert Brown (top) and Ben Taylor

NATIONAL HONORS

JAKE GROVE WON THE RIMINGTON TROPHY IN 2003

Jake Grove arrived on the Virginia Tech campus as a lightly recruited guard from Forest, Va. He left as a unanimous All-American, winner of the Rimington Trophy as the nation's top center and a secondround draft pick of the Oakland Raiders.

Heading into his junior season, Grove made the switch over to the center position and became a natural fit. By the time he headed into his final season, he was gaining headlines and recognition for his play. He was rewarded by being named to all five major All-America first teams. He was awarded the Dave Rimington Trophy, given to the nation's top collegiate center.

COREY MOORE

AND NAGURSKI

AWARDS IN 1999

EARNED THE

LOMBARDI



In three years on campus, Corey

totaling 292 yards. He left Tech as the

most decorated player ever to put on

the Hokie uniform. He won the 1999

football's Defensive Player of the Year.

Award as college football's lineman of

unanimous All-American, joining Jim

the year. He became Tech's second-ever

Pyne. Moore won the Dudley Award as the top college player in Virginia, the BIG EAST Defensive Player of the Year award

Moore also won the 1999 Lombardi

Bronko Nagurski Award as college

Moore amassed 35 sacks for losses,

MICHAEL VICK WON AN ESPY AS THE NATIONAL PLAYER OF THE YEAR IN 1999


When Michael Vick took to the field against James Madison on Sept. 4, 1999, little did people in attendance or watching on television realize they would be witnessing the beginning of the most exciting two years in Virginia Tech football history.

In 1999, Vick led the Hokies to a perfect 11-0 regular season and a berth in the national championship game, both firsts in school

history. The Hokies lost that game to Florida State, but all the talk was about the performance the redshirt freshman put on in that game.

For his accomplishments that year, he was awarded an ESPY by ESPN, given to the nation's top college football player. Vick was awarded the trophy at the ESPY ceremonies on Feb. 14, 2000, in Las Vegas as he mingled with some of sports' all-time greats.

BRUCE SMITH WON THE OUTLAND TROPHY AS THE TOP LINEMAN IN 1984




Bruce Smith, "The Sack Man" of Virginia Tech football, capped his sensational college career in 1984 by winning the Outland Trophy as America's top lineman.

The big announcement was made by Wilt Browning at a press luncheon in Tech's Bowman Room. Browning, a sports columnist of The Greensboro Daily News and a committee member of the Football Writers' Association of America, began by reading a long list of former Outland Trophy winners. He then said, "Add to that list today, the 1984 winner – Bruce Smith of Virginia Tech."

"The one thing though, that stuck in my mind was the statistic on his tackles for losses," Browning said. "In four years at Virginia Tech, he accounted for losses totaling more than five times the length of a football field (504 yards). That's amazing."

Smith was a consensus All-American and was the first Virginian to win one of the national awards (including the Heisman and the Lombardi).

RETIRED NUMBERS & JERSEYS



84 CARROLL DALE

A native of Wise, Va., Carroll Dale entered Virginia Tech in 1956 as an offensive and defensive end. After seeing varsity action as a reserve in the first game of the '56 season, Dale went on to start the remaining 39 games of his college career and became Tech's first bona fide All-American. As a junior in 1958, he was named the Southern Conference Player of the Year. In 1959, Dale was

captain of the Tech team and earned first-team A-A honors. Dale led the Hokies in pass receiving each of his four seasons and finished his Tech career with 67 catches for 1,195 yards and 15 touchdowns. He went on to a pro football career that lasted more than a decade and was inducted into the College Football Hall of Fame in 1987. His Tech jersey was the first to be retired.



78 BRUCE SMITH

Known as "The Sack Man" of Virginia Tech football, Bruce Smith capped his sensational college career in 1984. As a Tech player, Smith had a career total of 71 tackles behind the line of scrimmage for losses totaling 504 yards. Smith had 46 career quarterback sacks, including 22 during his junior season in 1983 when he was named first-team All-America. In 1984, the Norfolk, Va.,


native won the Outland Trophy as America's top lineman and was a consensus All-American. Smith was the No. 1 player picked in the 1985 National Football League draft. During his pro career, he established himself as one of the greatest defensive players ever to play the game. He ended his career in 2003 as the NFL's all-time sack leader with 200.



FRANK LORIA

Despite his 5-9, 175-pound frame, Frank Loria was one of the most tenacious football players ever to play for Virginia Tech. Loria, who started every game at safety from 1965-67, rapidly established himself as one of Tech's all-time greats. During his junior year, he earned first-team All-American honors. As a senior in 1967, Loria became Tech's first consensus All-American, making seven first-

team All-American squads. He finished his Tech career with seven interceptions and a number of punt return records. He went on to coach at Marshall. In 1970, at age 23, he died in an airplane tragedy that claimed the lives of the Marshall football team and staff. He was inducted into the College Football Hall of Fame in 1999. His number was retired prior to the 1971 season.



JIM PYNE

Center Jim Pyne became Virginia Tech's first unanimous All-American when he made all five major teams that were selected in 1993. In addition to All-America honors, Pyne was named winner of the Dudley Award as Virginia's Player of the Year. During his four seasons at Tech, he established himself as one of the Hokies' top linemen of all time, leading the charge for the 1993 team that

rewrote the school record books for scoring and total offense. Pyne started 35 consecutive games and 41 of the 42 Tech games in which he played. He allowed just one quarterback sack by the man he was assigned to block during more than 2,700 career snaps. Pyne spent nine seasons as an NFL lineman before becoming an assistant coach in the pro ranks.

BEAMER AMONG FIVE WHO HAVE HAD JERSEYS RETIRED

In 2002, the Virginia Tech Athletics Department developed a new policy on retiring football jerseys. This special honor is bestowed to acknowledge an individual who has won an established national award in their sport, while allowing the number to continue to be worn by others. Tech no longer retires numbers. That year, three jerseys were retired in ceremonies. The jerseys of Frank Beamer, Cornell Brown and Michael Vick were the first to be honored. In 2006, Jake Grove had the same honor bestowed upon him. Corey Moore's jersey has been retired since 2009.



Frank Beamer Sept. 12, 2002 Winner of eight national coach of the year awards following Tech's 1999 season.



Michael Vick Sept. 1, 2002 Won 2000 ESPY as College Football's Performer of the Year.



Cornell Brown Nov. 20, 2002 Named 1995 National Defensive Player of the Year by Football News in 1995.



Jake Grove Sept. 23, 2006 Winner of the 2003 Rimington Trophy, given to the nation's top collegiate center.



Corey Moore Oct. 23, 2010 Winner of the 1999 Lombardi and Bronko Nagurski Awards

132

YEAR-BY-YEAR SCORES & RESULTS

11/02 hL

11/09 nL1

11/16 hW

0-10 MCV

6-20

W&L

41-0 West Virginia

1890s

1892 (1-1)

Coach: E.A. Smyth 10/21 hW 14-10 St. Albans 10/29 aL 0-10 St. Albans VT 14-20

1893 (0-2)

Coach: E.A. Smyth 10/21 aL 0-6 Emory & Henry 11/11 nL7 6-34 Randolph-Macon VT 6-40

1894 (4-1)

Coach: Joseph Massie 10/20 hW 16-0 Emory & Henry 10/29 hW Roanoke College 36-0 11/10 hW 42-0 St. Albans 11/17 aW 12-0 St. Albans 11/30 nL8 6-10 VMI VT 112-10

1895 (4-2)

Coach: A.C. Jones 10/05 al 0-38 Virginia 10/12 hW 12-0 St. Albans 10/26 aW 30-0 W&L 11/09 aW 16-2 Roanoke YMCA 11/16 nL9 5-32 UNC 11/28 nW3 6-4 VMI VT 69-76

1896 (5-2-1)

Coach: A.C. Jones 10/10 hW 20-0 Alleghany Inst. 10/20 hW 12-0 Roanoke College 10/24 nT10 0-0 UNC 10/31 al 0-44 Virginia 11/02 nW3 46-0 Hampden-Sydney 4-6 11/14 aL Tennessee 11/16 nW11 52-0 Maryville College 11/26 nW1 24-0 VMI VT 158-50

1897 (5-2)

Coach: Charles Firth 10/16 hW 54-0 King College 10/30 nW10 4-0 UNC Roanoke College 11/02 hW 41-0 11/06 nL4 4-18 Maryland-Baltimore 11/13 aW 36-0 Richmond 11/15 aW 10-0 Hampden-Sydney 11/25 nL1 0-18 Tennessee VT 149-36

1898 (3-2)

Coach: J. Lewis Ingles 11/04 nL5 6-28 UNC Guilford 11/05 aW 17-0 Maryland-Baltimore 11/07 nL3 0-23 11/11 hW 58-0 King College 11/12 hW 29-0 Bellevue VT 110-51

1899 (4-1)

Coach: James Morrison			
10/13	hW	21-0	St. Albans
10/27	aW	5-0	Tennessee
11/11	aL	0-28	Virginia
11/18	nW1	45-0	Roanoke College
11/25	nW1	35-0	W&L
VT 106-28			

hokiesports.com

	i	190)0 s
1900	(3-3-1	1)	
Coach.	Dr. Dav	vis	
10/06	hW	21-0	St. Alba
10/20	aW	16-6	St. Alba

10/06	hW	21-0	St. Albans	
10/20	aW	16-6	St. Albans	
10/25	aW	18-2	N.C. State	
10/27	aT	0-0	UNC	
11/14	aL	5-17	Virginia	
11/24	nL9	5-12	Clemson	
11/25	nL1	0-5	VMI	
	V	T 65-42		

1901 (6-1) Coach: A.B. Morrison 9/28 aW 16-0 Roanoke College 10/12 hW 11-0 W&L 10/19 aW 32-6 Georgetown 10/26 hL 0-16 Virginia 10/31 nW1217-11 Clemson 11/16 nW2 18-0 Maryland-Baltimore 11/28 nW4 21-0 VMI VT 115-33

1902 (3-2-1)

Coach: R.R. Brown 10/11 nL3 0-6 W&L 10/18 hW 11-6 N.C. State 10/25 nT1 0-0 UNC 11/08 hW 28-0 Georgetown 11/15 al 0-6 Virginia 11/27 nW4 50-5 VMI VT 89-23

1903 (5-1)

Coach: C. A. Lueder 10/14 hW 29-0 St. Albans 10/17 hW 21-0 N.C. State 10/24 nL2 0-21 Virginia 11/07 nW4 21-0 UNC 11/21 aW 11-0 Navv 11/25 nW1 26-0 Davidson VT 108-21

1904 (5-3)

Coach: John O'Connor 10/01 hW 18-0 Richmond 10/07 hW 24-0 W&L 10/12 hW Nashville 32-0 10/22 hW 30-0 William & Marv 10/29 hL 0-6 UNC 11/05 nL2 0-5 Virginia 11/19 aL 0-11 Navy 11/24 nW1 17-5 VMI VT 121-27

1905 (9-1)

Coach: C.P. Miles 9/30 hW 86-0 Roanoke College 10/06 hW 12-0 Cumberland 10/14 aW 16-6 Army 10/21 hW 56-0 Gallaudet 10/28 nW2 35-6 UNC 11/04 aW 11-0 Virginia 11/11 hW 15-0 W&L 11/18 nW1 34-0 South Carolina 11/25 aL 6-12 Navy 11/30 nW2 34-0 VMI VT 305-24

1906 (5-2-2)

Coach: C.P. Miles 10/06 nW1 12-0 William & Mary 10/08 hW William & Marv 28-0 10/13 aT 0-0 Clemson 10/27 nT2 0-0 UNC 11/03 hW 18-0 Roanoke College

1907 (7-2)							
ge							
ge ney							
<u> </u>							
•							
<u> </u>							

11/16 hW 34-0 G-W

0-12 Navy

11/23 aL

'			. /
11/2	3 nW2	2 20-6	UNC
	VT	157-30	
190	3 (5-4)	
Coac	h: R.M.	Brown	
10/0	3 hW	50-0	Hampden-Sydney
10/1) aW	6-0	Clemson
10/1	7 aL	4-10	Princeton
10/2	4 nW3	1 10-0	VMI
10/3	1 nW3	3 15-4	W&L
11/1) nW2	2 10-0	UNC
11/1	4 hL	0-6	G-W
11/2	1 aL	4-15	Navy
11/2	6 nL4	5-6	N.C. State
	VT	104-41	

1909 (6-1) South Atlantic Champs Coach: Branch Bocock 10/02 hW 6-0 Clemson 10/13 aL 6-8 Princeton

10	/23	aW	52-0	Richmond
10	/30	nW3	34-6	W&L
11	/06	nW2	15-0	UNC
11	/13	aW	17-8	G-W
11	/25	nW4	18-5	N.C. State
		VT 14	48-27	

1910s

1910 (6-2)								
Coach:	Coach: Branch Bocock							
10/01	hW	18-0	Hampden-Sydney					
10/05	hW	16-6	Davidson					
10/15	hW	13-0	Western Md.					
10/22	aL	0-3	Navy					
10/29	nW1	23-0	W&L					
11/05	nW2	20-0	UNC					
11/12	nW3	16-5	G-W					
11/24	nL4	3-5	N.C. State					
	VT 1	09-19						

1911 (6-1-2)

Coach: L.W. Reiss						
9/30	hW	16-0	Hampden-Sydney			
10/06	nW4	12-0	Maryland-Baltimore			
10/14	aL	0-33	Yale			
10/21	hW	94-0	Roanoke College			
10/28	nT1	5-5	W&L			
11/04	nT2	0-0	UNC			
11/11	hW	36-11	Tennessee			
11/18	hW	10-3	Morris Harvey			
11/30	nW4	3-0	N.C. State			
	VT	176-52				

1912 (5-4) Coach: Branch Bocock

9/30	hW	40-0	Roanoke College
10/05	hW	42-7	Hampden-Sydney
10/12	aL	0-31	Princeton
10/19	hW	44-0	Western Md.
10/26	nW19	26-0	UNC

11/28		3-24	Georgetown					
VT 202-92								
1913 (1913 (7-1-1)							
Coach:	Branch	Bocock						
9/27	hW		Roanoke College					
10/04	hW	14-0	Hampden-Sydney					
10/11 10/18	hW	34-13	Mississippi					
10/18	hW	20-12	VPI Stars					
10/25	nW5		UNC					
11/01 11/08	nL1	0-21	W&L					
11/08	hW	47-0						
11/15	hW	14-0	Morris Harvey					
11/27		6-6 L75-59	VMI					
1914 () I Bocock						
			King College					
10/03		13-0	Randolph-Macon					
10/10	hW	22-0	Hampden-Sydney					
10/17	nL16		W. Va. Wesleyan					
10/17 10/24 10/31 11/07 11/14	hT	7-7	Roanoke College					
10/31	nL1	6-7	W&L					
11/07	hW	54-6	Marshall					
11/14	nW1	3-0	N.C. State					
11/26	nW1	3-0	VMI					
	VT :	L43-33						
1915 (4-4)							
Coach:	Branch	n Bocock						
9/26	hW	26-0	Roanoke College					
10/02	hW	19-3	Randolph-Macon					
10/09 10/16	hW	19-0	Hampden-Sydney					
		0-13	W&L					
10/23		0-20	Navy					
10/30		0-45	Cornell					
11/13	aL	0-19	West Virginia					
11/25		27-9 91-109	VMI					
1916 (Coach:			antic Champs					
9/30	hW	gerson 13-0	Richmond					
9/30 10/07	hW	10-0	Hampden-Sydney					
10/07			West Virginia					
10/14	al	0-20	Yale					
10/20 10/28	nW4	40-0	N.C. State					
11/04	nW1	14-7	UNC					
11/11	hW	52-0						
11/04 11/11 11/18	hW	52-0 41-0	Roanoke College					
11/30	nW1	23-14	VMI					
	VT :	L93-60						
1917 (1917 (6-2-1)						
	6-2-1)						
Coach:) s Bernie	r					

Coach: Charles Bernier						
10/06	hW	12-0	Hampden-Sydney			
10/13	hW	59-6	Emory & Henry			
10/20	hW	13-7	Davidson			
10/27	aL	0-28	Georgetown			
11/03	hW	50-0	Wake Forest			
11/10	nL13	3-27	West Virginia			
11/17	nT4	7-7	N.C. State			
11/24	hW	70-0	Roanoke College			
11/29	nW1	6-0	VMI			
	VT 2	20-75				

1918 (7-0) South Atlantic Champs Coach: Charles Bernier

10/19	hW	30-0	Belmont Ath. Club
10/26	hW	33-6	Camp Humphreys
11/02	nW1	13-0	W&L
11/09	hW	27-0	Wake Forest
11/16	nW4	25-0	N.C. State

			UNC (club team)
11/28	nw1	6-0	VMI
VT 152-13			

1919 (5-4)

Coa	ch: C	harles	Bernier	
10/0)4	hW	13-0	Hampden-Sydney
10/:	11	hW	21-0	Richmond
10/3	18	aL	7-33	Georgetown
10/2	25	aW	6-0	Maryland
11/0	01	nL3	0-3	W&L
11/0)8	hW	40-0	Wake Forest
11/2	15	nL4	0-3	N.C. State
11/2	22	hW	99-0	Emory & Henry
11/2	27	nL1	0-13	VMI
		VT 18	36-52	

1920s

1920	(4-6)		
Coach:	Stanley	/ Sutton	
9/25	hW	35-0	Hampden-Sydney
10/02	hW	21-0	William & Mary
10/09	hW	75-6	Emory & Henry
10/16	aL	6-19	Rutgers
10/23	hL	0-7	Maryland
10/30	nL3	0-13	W&L
11/06	aW	21-0	Richmond
11/11	nL4	6-14	N.C. State
11/20	nL17	0-28	Centre
11/25	nL1	7-24	VMI
	VT 17	1-111	

1921 (7-3)

Coach:	B.C. Cu	bbage				
9/24	hW	14-6	Hampden-Sydney			
10/01	hW	14-0	William & Mary			
10/08	aL	0-14	Centre			
10/15	aW	34-0	Richmond			
10/22	nL18	7-10	Maryland			
10/29	nL3	0-3	W&L			
11/05	hW	54-7	Morris Harvey			
11/11	nW4	7-3	N.C. State			
11/19	hW	35-0	Roanoke College			
11/24	nW1	26-7	VMI			
	VT 1					
1922 (8-1-1)						

Coach: B.C. Cubbage 9/23 hW 38-0 Hampden-Sydney 9/30 hW 25-0 King College 10/07 hW William & Marv 20-6 10/14 nL2 6-10 Centre 10/21 aT 7-7 Davidson 10/28 hW 73-0 Catholic U. 11/04 hW 21-0 Maryland 11/11 nW4 24-0 N.C. State 11/18 nW3 41-6 W&L 11/30 nW1 7-3 VMI VT 262-32

1923 ((6-3)		
Coach:	B.C. Cul	obage	
9/29	hW	29-0	Hampden-Sydney
10/06	hW	7-0	Davidson
10/13	aL	17-21	3rd Corps Area
10/20	nW18	16-7	Maryland
10/27	nL3	0-12	W&L
11/03	hW	25-6	Clemson
11/10	nW4	16-0	N.C. State
11/17	aW	6-3	Virginia
11/29	nL1	0-6	VMI
	VT 1	16-55	

HISTORY

YEA **SCORES & RESULTS**

Y	E/	٩F	R-BY-Y	E	A	R
	(4-2-3				•	19
	B.C. Cu		Disharan			
9/27	hW	28-0	Richmond	1930	(5-3-1))
10/04	hW	10-0	Hampden-Sydney	Coach:	0.E. Ne	eale
10/11		0-0	Auburn	9/24	hW	9.
	nW18		Maryland	10/04	hL	21-3
10/25		0-0	W&L	10/11	aL	0-4
11/01		50-6	Clemson	10/18	nW2	7-
11/08 11/15		3-6 0-6	N.C. State Virginia	10/25	aW	20-1
11/15		0-0	VIIgillia VMI	11/01		0-
11/2/		03-18	VIVII	11/08		34-1
	VI 1	05 10		11/15		7-1
1925 ((5-3-2)		11/27		
	B.C. Cu				VT 12	2-13
9/19	hW	10-0	Lynchburg College	1071	7 4 0	
9/26	hT	0-0	Roanoke College		3-4-2	-
10/03		13-3	Hampden-Sydney	9/26	O.E. Ne hW	eare 33-
10/10	aL	0-19	Auburn	9/20 10/03		33· 0-4
10/17	nW18	3-0	Maryland	10/03		18-
10/24	nL3	0-20	W&L	10/10		10.
10/31	nW2	6-0	South Carolina	10/17		6-2
11/07	hT	0-0	N.C. State	10/31		0-2
11/14	aL	0-10	Virginia	11/07		0-
11/26	nW1	7-0	VMI	11/14		0-
	VT	39-52		11/26		
				, -		76-10
	(5-3-1)					
		stafson		1932	(8-1)	
9/25	hW	47-0	Roanoke College	Coach:	Henry	B. Re
10/02	hW	30-0	Hampden-Sydney	9/24	hW	32
10/09		0-21	Dartmouth	10/01	aW	7.
10/16		24-8	Maryland	10/08	aW	23
10/23 10/30		6-0 13-13	Virginia Kentucky	10/15		
10/30		0-19	South Carolina	10/22		7.
11/13		0-13	W&L	10/29		32
11/25			VMI	11/05		6
11/25		34-81		11/12		13
		0.01		11/24		
1927 ((5-4)				VII	153-2
		stafson		1077	(4-3-3	5
9/24	hW	21-2	Roanoke College		Henry	
10/01	hW	13-0	Hampden-Sydney	9/23	hW	7.
10/08	aW	6-0	Colgate	9/30	aL	0-2
10/15	nL4	7-13	Maryland	10/07		
10/22		0-7	Virginia	10/14		13
10/29		13-14	Chattanooga	10/21		7
11/05		35-0	South Carolina	10/28		0-1
11/12		21-0	W&L	11/04	hT	7
11/24		9-12	VMI	11/11	aL	0-2
	VT 1	25-48		11/18	aT	6
				11/30	nT1	0
1928					VT	54-8
		stafson				
9/29	hW	34-7	Roanoke College	1934	(5-5)	
10/06	hW	32-7	Hampden-Sydney Colgate		Henry	
10/13		14-35	0	9/22	hW	21
10/20 10/27		16-14 54-0	UNC King College	9/29	aL	0-3
10/27		54-0 9-6	King College Maryland	10/06	hL	13-2
11/03		9-0 20-0	Virginia	10/13		6
11/10		20-0 13-7	W&L	10/20		9-1
11/29	nL1	6-16	VMI	10/27		7-1
1-5		98-92		11/03		0-2
				11/10	nW21	. 7

Coach: A.F. Gustafson					
9/28	hW	19-0	Roanoke College		
10/05	hW	37-6	Hampden-Sydney		
10/12	aL	8-14	Pennsylvania		
10/19	nW2	25-14	William & Mary		
10/26	aL	13-38	UNC		
11/02	nW3	36-6	W&L		
11/09	aW	32-12	Virginia		
11/16	nL4	0-24	Maryland		
11/28	nL1	0-14	VMI		
	VT 1	70-128			

E.		ĸ	360
	•	193	O s
1930 Coach: 9/24 10/04 10/11 10/18 10/25			Roanoke College UNC Vanderbilt William & Mary Davidson
11/01 11/08 11/15 11/27	aT hW nL4 nW1 VT 12	0-0 34-13 7-13 24-0 22-130	W&L Virginia Maryland VMI
1931 (Coach:			
9/26 10/03 10/10 10/17 10/24 10/31 11/07 11/14 11/26	hW aL hW nT2 aL hL nL1 aT nW1	33-0 0-40 18-6 6-6 6-20 0-20 0-20 0-6 0-0 13-6 76-104	King College Georgia Davidson William & Mary Kentucky Maryland W&L Virginia VMI
1932 ((8-1)		
	Henry hW aW aW nW2 hW aW aL hW nW1	B. Redd 32-7 7-6 23-0 7-0 32-6 6-9 13-0 26-0 153-28	Roanoke College Georgia Maryland William & Mary Kentucky W&L Alabama Virginia VMI
1933 (Coach: 9/23 9/30 10/07 10/14 10/21 10/28 11/04 11/11 11/18 11/30	Henry hW aL nW4 nW2 aW hL hT aL aT nT1	5) B. Redd 7-0 0-27 14-0 13-7 7-0 0-12 7-7 0-27 6-6 0-0 54-86	Roanoke College Tennessee Maryland William & Mary Richmond South Carolina W&L Alabama Virginia VMI
1934 (Coach: 9/22 9/29 10/06 10/13 10/20 10/27 11/03 11/10 11/17 11/29	Henry hW aL hL nW2 nL4 aL aL nW21 hW nW1	B. Redd 21-0 0-34 13-20 6-0 9-14 7-13 0-20 1 7-6 19-6 13-0 95-113	Roanoke College Temple Florida William & Mary Maryland W&L South Carolina N.C. State Virginia VMI

1935 (4-3-2)

Coach: Henry B. Redd

9/21 hW 7-0 Roanoke College 9/28 hL 7-28 Clemson 10/05 nL23 0-7 Maryland

10/12 nT2 0-0 William & Mary

11/02 hW 27-0 South Carolina

11/09 nL21 0-6 N.C. State

11/16 aT 0-0 Virginia

VT 68-47

11/28 nW1 12-6 VMI

10/26 nW6 15-0 W&L

9/17 9/26 10/03 10/10 10/17 10/24 10/31 11/07 11/14 11/26 1937	Henry hW aL nL1 nW2 aL hW aL hW nW1 VT 6	B. Redd 16-7 0-20 0-6 14-0 0-14 0-13 20-7 7-6 6-0 3-100 B. Redd 27-7 0-25 0-27	Roanoke College Clemson Maryland William & Mary South Carolina N.C. State Richmond W&L Virginia VMI Roanoke College Duke Tennessee
10/09	nL2	0-12	William & Mary
10/16 10/23	aL hW	7-13 19-7	N.C. State W&L
10/30	hW	31-0	Hampden-Sydney
11/06 11/13	aL aW	7-12 14-7	Richmond Virginia
11/25	nW1	12-6 7-116	VMI
	VI 11	./-116	
	(3-5-2		
9/17	hW	B. Redd 33-0	Emory & Henry
9/24	nL15	0-18 0-39	Duke
10/01 10/08	aL nW2	0-39 27-0	Army William & Mary
10/15 10/22	hL aL	6-14 0-6	Virginia W&L
10/22	hW	7-0	N.C. State
11/05 11/11	aL aT	0-7 0-0	UNC Richmond
11/24	nT1	2-2	VMI
	VT	75-86	
	(4-5-1		
Coach: 9/23	Henry hW	B. Redd 26-0	Randolph-Macon
9/30	aL	0-20	Marshall
10/07 10/14	nL4 nT2	6-13 6-6	UNC William & Mary
10/21 10/28	hW nL3	28-0 0-6	Centre W&L
10/28	hW	20-7	Furman
11/11 11/18	aL aW	0-13 13-0	Richmond Virginia
11/18	nL1	7-19	VMI
	VT 1	.06-84	
	•	94	0.
1940 Coach: 9/21 9/28 10/05 10/12 10/19 10/26 11/02 11/09 11/16 11/21	Henry hW aL hL nL2 aL nW3 nW4 hW aW nL1	B. Redd 34-12 7-13 13-20 4-46 21-0 6-0 38-21 10-6 0-14 0-145	Catawba Marshall Richmond William & Mary Georgetown W&L Virginia Furman Centre VMI
1941 (Coach: 9/20 9/27 10/04 10/11 10/18 10/25	James hW nL17 hW nL2 aW	R. Kitts 22-2 14-37 3-0 7-16 16-0 13-3	Catawba Kentucky Georgetown William & Mary Davidson W&L

11/29		13-0 12-120	Richmond				
10.42							
	1942 (7-2-1) Coaches: S.D. Tilson/H.M. McEver						
			Catawba				
9/26	aW	7-6	Furman				
10/03	hL	7-21	William & Mary				
10/10	nW nT1	16-0 21-21 19-6 20-14 16-7	Davidson Kentucky				
10/24	nW3	19-6	W&L				
10/31	nW4	20-14	Virginia				
11/07	aW	16-7	Richmond				
11/14	aL	/-19	Army				
11/26		20-6 61-114	VIVII				
1945	(2-6)						
Coach:		McEver					
10/06		0-14	UNC				
10/13	nL2	0-38	William & Mary				
10/20	hW	21-13	Maryland				
10/2/	nL1	13-31	Virginia N.C. State				
11/03	aL	0-6 0-35 44-6	Clemson				
11/17	hW	44-6	Richmond				
11/22	nL1	0-7	VMI				
	VT	78-150					
1946	(3-4-)	3)					
		R. Kitts					
9/28	aT	14-14	UNC				
10/05	n11 al	21-21	Virginia William & Mary				
10/12	aL al	0-49	Maryland				
10/26	hW	14-6	Maryland N.C. State				
11/02	hL	7-14 13-7 7-7	Clemson				
11/09	nW3	13-7	W&L				
11/16	aT	7-7					
11/28		20-7 96-131	VMI				
Sun Bo		50 101					
(Jan. 1,		at El Paso					
	nL	6-18	Cincinnati				
1947	(4-5)						
		R. Kitts					
9/27	hW	20-6					
10/04	nL1	7-41	Virginia				
10/11 10/18	nL2	7-21 0-40	William & Mary Army				
10/18	aL hI	0-40 19-21	Maryland				
10/25 10/31	aW	42-6	G-W				
11/08	nW3	27-14	W&L				
11/15	hW	26-14	Richmond				
11/27		14-28	VMI				
	VII	62-191					
1948			-1-1-				
Coach: 9/25	Rober hL	t C. McN 0-13	G-W				
9/25 10/02	nL nL1	0-13	Virginia				
10/09			Maryland				
10/16	hL	0-30	William & Mary				
10/23	nL1	0-7	Duke				
10/30		7-49	Army				
11/06		7-14	W&L Richmond				
11/13 11/25		7-7 7-33	VMI				
11/20		28-209					
1949	(1-7-2	2)					
		t C. McN	eish				
9/17		14-33	Quantico				
9/24	hL	7-34	Maryland				
10/01	aL	13-39	William & Mary				
10/08 10/15		0-26 14-24	Virginia G-W				
10/13		74.54					
			2015 VIRG	I			

11/01 nL4 0-34 Virginia

11/20 nL3 10-15 VMI

11/08 nW5 14-13 N.C. State

10/22 10/29		7-55 13-14	Duke N.C. State
11/05	nT3	6-6	W&L
11/12	aW	28-13	Richmond
11/24	nT1	28-28	VMI
	VT 1		

1950 s							
1950 (0-10)							
		cNeish/					
1. Lear	ned						
hL	21-61	Quantico					
nL1	6-45	Virginia					
aL	7-42	G-W					
hL	0-54	William & Mary					
aL	6-34	N.C. State					
aL	7-25	W&L					
hL	12-32	Richmond					
nL5	6-47	Duke					
nL1	0-27	VMI					
aL	7-63	Maryland					
VT 72-430							
	(O-10) s: Rob hL nL1 aL hL aL aL nL5 nL1 aL	(0-10) s: Robert C. M. I. Learmed hL 21-61 nL1 6-45 aL 7-42 hL 0-54 aL 6-34 aL 7-25 hL 12-32 nL5 6-47 nL1 0-27 aL 7-63					

1951 (2-8) Coach: Frank O. Moseley					
9/15	nW6	18-12	Marshall		
9/29	hL	20-32	Davidson		
10/06	nL1	0-33	Virginia		
10/12	nL22	13-38	G-W		
10/20	nL4	6-55	Duke		
10/27	hL	14-19	N.C. State		
11/03	nL2	0-60	W&L		
11/10	aL	7-28	William & Mary		
11/17	hW	20-14	Richmond		
11/22	nL1	7-20	VMI		

```
VT 105-311
1952 (5-6)
Coach: Frank O. Moseley
```

```
9/13 nW6 19-14 Marshall
9/20 aW 27-14 Davidson
9/27 aW 14-7 The Citadel
10/04 nL1 0-42 Virginia
10/11 aL 0-33 Alabama
10/18 hL
          0-6 G-W
10/25 aL 27-34 W&L
11/01 aW 20-2 Richmond
11/08 hL 15-35 William & Mary
11/15 aL
         7-27 West Virginia
11/27 nW1 26-7 VMI
     VT 155-221
```

1953 (5-5)

Coach: Frank O. Moseley					
9/19	nW6	7-0	Marshall		
9/26	aW	20-6	Virginia		
10/03	aL	13-20	Rutgers		
10/10	hW	21-7	Richmond		
10/17	aL	7-13	William & Mary		
10/24	hW	32-12	W&L		
10/30	nW1	22-0	The Citadel		
11/07	nL6	7-12	West Virginia		
11/13	aL	0-26	Miami (Fla.)		
11/26	nL1	13-28	VMI		

1954 (8-0-1)

Coach: Frank O. Moseley						
9/18	hW	30-21	N.C. State			
9/25	nW2	32-0	Wake Forest			
10/02	aW	18-7	Clemson			
10/16	aW	19-12	Richmond			
10/23	nW1	6-0	Virginia			
10/30	hT	7-7	William & Mary			
11/05	aW	20-13	G-W			
11/13	hW	20-6	Waynesburg			
11/25	nW1	46-9	VMI			
	VT :	198-75				

1928 (7-2)

Coach:	Α.F. Gι		
9/29	hW	34-7	Roanoke College
10/06	hW	32-7	Hampden-Sydney
10/13	aL	14-35	Colgate
10/20	aW	16-14	UNC
10/27	hW	54-0	King College
11/03	nW4	9-6	Maryland
11/10	hW	20-0	Virginia
11/17	aW	13-7	W&L
11/29	nL1	6-16	VMI
	VT :	198-92	

1929 (5-4)

929 (,5-4)							
Coach: A.F. Gustafson								
9/28	hW	19-0	Roanoke College					
LO/05	hW	37-6	Hampden-Sydne					
LO/12	aL	8-14	Pennsylvania					
LO/19	nW2	25-14	William & Mary					
LO/26	aL	13-38	UNC					
L1/02	nW3	36-6	W&L					
L1/09	aW	32-12	Virginia					
1/16	nL4	0-24	Maryland					
1/28	nL1	0-14	VMI					
	VT 1	70-128						

1955 (6-3-1) Coach: Frank O. Moseley 9/17 aL 0-13 Wake Forest 33-0 Pennsylvania 9/24 aW William & Marv 10/01 aW 14-7 10/08 aW 24-20 Florida State 10/15 hT 7-7 Richmond 10/22 nW1 17-13 Virginia 10/29 hL 7-13 G-W 11/05 nL1 16-21 Clemson 11/12 nW6 34-26 N.C. State 11/24 nW1 39-13 VMI VT 191-133

1956 (7-2-1) Coach: Frank O. Moseley

9/15 nW6 37-2 East Carolina 9/22 aL 14-21 Tulane 9/29 nW4 35-6 N.C. State 10/06 aW 20-7 Florida State 10/13 hW 34-7 William & Mary 10/20 aW 46-14 Richmond 10/27 nW1 14-7 Virginia 11/03 aL 6-21 Clemson 11/10 hT 13-13 Wake Forest 11/22 nW1 45-0 VMI VT 264-98

1957 (4-6)

Coach: Frank O. Moseley 9/20 aW 14-13 Tulane 9/28 aL 0-14 West Virginia William & Mary 10/05 aL 7-13 10/12 hW 21-14 Villanova 10/19 nL2 7-38 Virginia 10/26 aL 7-20 Florida State 11/02 hW 42-7 Richmond 11/09 aW 10-3 Wake Forest 11/16 nL1 0-12 N.C. State 11/28 nL1 6-14 VMI VT 114-148

1958 (5-4-1)

Coach: Frank O. Moseley 9/20 nW1 28-12 West Texas State 9/27 nL4 6-13 Wake Forest 10/04 hW 27-15 William & Mary 10/11 nW1 22-13 Virginia 10/18 aL 0-28 Florida State 10/25 nL2 20-21 West Virginia 11/01 aT 14-14 N.C. State 11/08 hW 27-23 Richmond 11/15 aL 0-41 Southern Miss 11/27 nW1 21-16 VMI VT 165-196

1959 (6-4)

Coach: Frank O. Moselev 9/19 nL4 13-15 N.C. State 9/26 aL 18-27 Wake Forest 10/03 nW1 20-14 William & Mary 10/10 hL 6-7 Florida State 10/17 nW2 40-14 Virginia 10/24 aW 24-14 Villanova 10/31 hW 51-29 Richmond 11/07 aW 26-21 West Texas State 11/14 aW 12-0 West Virginia 11/26 nL1 12-37 VMI VT 222-178

1960s

1960 (6-4) oach: Frank O Moseley

COACH: FIGHING, MOSEREY						
	9/17	aL	14-29	N.C. State		
	9/24	nW2	15-0	West Virginia		
	10/01	aL	7-13	Clemson		
	10/08	hW	22-13	Wake Forest		
	10/15	aW	27-0	William & Mary		
	10/22	nW1	40-6	Virginia		
	10/29	aW	20-0	Richmond		
	11/05	hL	7-9	Davidson		
	11/11	aL	8-21	G-W		
	11/24	nW1	13-12	VMI		
		VT 1	73-103			

1961 (4-5) Coach: Jerry Claiborne 9/16 nW1 20-6 William & Mary 10/07 aL 0-28 10/14 aL 14-27 West Virginia Tulane 10/21 nW1 20-0 Virginia 10/28 hW 10-7 Florida State 11/04 aL 0-11 Richmond 11/11 aL 15-24 Wake Forest 11/17 hW 14-3 G-W 11/23 nL1 0-6 VMI VT 93-112

1967 (7-3)

9/23 hW

9/30

Coach: Jerry Claiborne

9/16 aW 13-3 Tampa

10/07 hW 3-0 Villanova

10/14 aW 24-14 Kentucky

31-7 William & Marv

aW 15-3 Kansas State

1962 (5-5)

Coach: Jerry Claiborne 9/15 aL 0-3 William & Mary 9/22 nW1 15-14 G-W 9/29 nL2 0-14 West Virginia 10/06 nW1 20-15 Virginia 10/13 hW 13-7 Richmond 10/20 aL 12-20 Army 10/27 aL 7-20 Florida State 11/03 aW 24-22 Tulane 11/10 hW 37-8 Wake Forest 11/22 nL1 9-14 VMI VT 137-137

1963 (8-2) Southern Champs

Coach: Jerry Claiborne 9/21 aL 14-33 Kentucky 9/28 aW 27-0 Wake Forest 10/05 nW1 10-0 Virginia 10/11 aW 22-8 G-W 10/19 hW 28-13 William & Mary 10/26 aW 31-23 Florida State 11/02 aW 14-13 Richmond 11/09 aL 7-13 N.C. State 11/16 aW 28-3 West Virginia 11/28 nW1 35-20 VMI VT 216-126

1964 (6-4)

Coach: Jerry Claiborne 9/19 aW 18-14 Tampa 9/26 nL1 21-38 Wake Forest 10/03 aL 17-20 Virginia 10/10 hW 33-0 G-W 10/17 hL 10-23 West Virginia 10/24 hW 20-11 Florida State 10/31 aW 27-20 William & Marv 11/07 hW 28-19 N.C. State 11/14 aL 15-20 Syracuse 11/26 nW1 35-13 VMI VT 224-178

1965 (7-3)

Coach: Jerry Claiborne 9/18 nW1 12-3 Wake Forest 9/25 aW 25-7 Richmond 10/02 hW 9-7 William & Marv 10/09 aW 17-12 G-W 10/16 aL 10-21 Vanderbilt 10/23 hW 22-14 Virginia 10/30 aL 6-7 Florida State 11/06 aL 22-31 West Virginia 11/13 hW 21-19 Villanova 11/25 nW1 44-13 VMI VT 188-134

1966 (8-2-1)

Coach: Jerry Claiborne 9/17 aL 0-13 Tulane 9/24 hW 49-0 G-W 10/01 hT 13-13 West Virginia 10/08 aW 7-0 Kentucky 10/15 nW2 21-6 Vanderbilt 10/22 aW 24-7 Virginia 10/29 hW 23-21 Florida State 11/05 aW 11-0 Wake Forest 11/12 aW 20-18 William & Mary 11/24 nW1 70-12 VMI VT 238-90 Liberty Bowl (Dec. 10, 1966 at Memphis, Tenn.) nL 7-14 Miami (Fla.)

10/14	aW	24-14	Kentucky
10/21	hW	45-14	Richmond
10/28	aW	20-7	West Virginia Miami (Fla.)
11/04 11/11	hL aL	7-14 15-38	Florida State
11/11	nL1	10-12	VMI
11/25		83-112	••••
1968	(7-4)		
Coach:	Jerry	Claiborne	
9/21	nL14		Alabama
9/28	aW	12-0	William & Mary
10/05	hL	19-34	Kansas State
10/12	hW	7-6	Wake Forest Miami (Fla.)
10/18 10/26	aL hW	8-13 27-12	West Virginia
10/20	aW	40-22	Florida State
11/02	hW	31-18	Richmond
11/16	aW	17-6	South Carolina
11/28	nW1	55-6	VMI
	VT 2	23-131	
Liberty	Bowl		
(Dec. 1	4, 196	8 at Men	nphis, Tenn.)
	nL	17-34	Mississippi
		-	
1969	•		
9/20	hL	Claiborne 13-17	
9/20 9/27	aL	13-17	Alabama Wake Forest
10/04	aL	10-10	Richmond
10/04	hL	6-7	Kentucky
10/18	hL	16-17	South Carolina
10/25	aW	21-7	Buffalo
11/01	nW1	48-7	William & Mary
11/08	hT	10-10	Florida State
11/15	nW4	48-12	Duke
11/27	nW1		VMI
	VT 2	34-110	
		197	' O s
1070			
1970		Cl_:!	
		Claiborne	
			Virginia
9/12	hL	0-7	Virginia Alabama
9/12 9/19	hL		Alabama
9/12	hL nL14	0-7 18-51	•
9/12 9/19 9/26	hL nL14 hL	0-7 18-51 20-21	Alabama Memphis State
9/12 9/19 9/26 10/03	hL nL14 hL aL	0-7 18-51 20-21 7-24	Alabama Memphis State South Carolina
9/12 9/19 9/26 10/03 10/10 10/17 10/24	hL nL14 hL aL aL hW hW	0-7 18-51 20-21 7-24 9-28 17-14 31-14	Alabama Memphis State South Carolina Wake Forest Tulsa Buffalo
9/12 9/19 9/26 10/03 10/10 10/17 10/24 10/31	hL nL14 hL aL aL hW hW aW	0-7 18-51 20-21 7-24 9-28 17-14 31-14 35-14	Alabama Memphis State South Carolina Wake Forest Tulsa Buffalo William & Mary
9/12 9/19 9/26 10/03 10/10 10/17 10/24 10/31 11/07	hL nL14 hL aL aL hW hW aW hW	0-7 18-51 20-21 7-24 9-28 17-14 31-14 35-14 34-7	Alabama Memphis State South Carolina Wake Forest Tulsa Buffalo William & Mary Villanova
9/12 9/19 9/26 10/03 10/10 10/17 10/24 10/31 11/07 11/14	hL nL14 hL aL hW hW aW hW aL	0-7 18-51 20-21 7-24 9-28 17-14 31-14 35-14 34-7 8-34	Alabama Memphis State South Carolina Wake Forest Tulsa Buffalo William & Mary Villanova Florida State
9/12 9/19 9/26 10/03 10/10 10/17 10/24 10/31 11/07	hL nL14 hL aL aL hW hW aW hW aL nW1	0-7 18-51 20-21 7-24 9-28 17-14 31-14 35-14 35-14 34-7 8-34 20-14	Alabama Memphis State South Carolina Wake Forest Tulsa Buffalo William & Mary Villanova
9/12 9/19 9/26 10/03 10/10 10/17 10/24 10/31 11/07 11/14	hL nL14 hL aL aL hW hW aW hW aL nW1	0-7 18-51 20-21 7-24 9-28 17-14 31-14 35-14 34-7 8-34	Alabama Memphis State South Carolina Wake Forest Tulsa Buffalo William & Mary Villanova Florida State
9/12 9/19 9/26 10/03 10/10 10/17 10/24 10/31 11/07 11/14	hL nL14 hL aL hW hW aW hW aL nW1 VT 1	0-7 18-51 20-21 7-24 9-28 17-14 31-14 35-14 35-14 34-7 8-34 20-14	Alabama Memphis State South Carolina Wake Forest Tulsa Buffalo William & Mary Villanova Florida State
9/12 9/19 9/26 10/03 10/10 10/17 10/24 10/31 11/07 11/14 11/21	hL nL14 hL aL hW hW aW hW aL nW1 VT 1 4-7)	0-7 18-51 20-21 7-24 9-28 17-14 31-14 35-14 35-14 34-7 8-34 20-14	Alabama Memphis State South Carolina Wake Forest Tulsa Buffalo William & Mary Villanova Florida State
9/12 9/19 9/26 10/03 10/10 10/17 10/24 10/31 11/07 11/14 11/21	hL nL14 hL aL aL hW hW aW hW aU nW1 VT 1 VT 1 Charli	0-7 18-51 20-21 7-24 9-28 17-14 31-14 35-14 34-7 8-34 20-14 99-228	Alabama Memphis State South Carolina Wake Forest Tulsa Buffalo William & Mary Villanova Florida State
9/12 9/19 9/26 10/03 10/10 10/17 10/24 10/31 11/07 11/14 11/21 1971 (Coach:	hL nL14 hL aL aL hW hW aW hW aU nW1 VT 1 VT 1 Charli	0-7 18-51 20-21 7-24 9-28 17-14 31-14 35-14 34-7 8-34 20-14 99-228 e Coffey VT 9-20 16-24	Alabama Memphis State South Carolina Wake Forest Tulsa Buffalo William & Mary Villanova Florida State VMI Wake Forest Okla. State
9/12 9/19 9/26 10/03 10/10 10/17 10/24 10/31 11/07 11/14 11/21 1971 (Coach: 9/18 9/25 10/02	hL nL14 hL aL aL hW hW aW hW aL nW1 VT 1 VT 1 Charlin hL	0-7 18-51 20-21 7-24 9-28 17-14 31-14 35-14 34-7 8-34 20-14 99-228 e Coffey VT 9-20 16-24 3-17	Alabama Memphis State South Carolina Wake Forest Tulsa Buffalo William & Mary Villanova Florida State VMI Wake Forest Okla. State Florida State
9/12 9/19 9/26 10/03 10/10 10/17 10/24 10/31 11/07 11/14 11/21 1971 (Coach: 9/18 9/25 10/02 10/09	hL nL14 hL aL hW hW aW hW aL nW1 VT 1 VT 1 VT 1 Charlii hL aL aL	0-7 18-51 20-21 7-24 9-28 17-14 31-14 35-14 34-7 8-34 20-14 99-228 e Coffey /T 9-20 16-24 3-17 39-46	Alabama Memphis State South Carolina Wake Forest Tulsa Buffalo William & Mary Villanova Florida State VMI Wake Forest Okla. State Florida State Tulsa
9/12 9/19 9/26 10/03 10/10 10/17 10/24 10/31 11/07 11/14 11/21 1971 (Coach: 9/18 9/25 10/02 10/09 10/16	hL nL14 hL aL aL hW hW aW nW1 vT1 VT1 Charli hL aL hL aL hW	0-7 18-51 20-21 7-24 9-28 17-14 35-14 35-14 34-7 8-34 20-14 99-228 e Coffey VT 9-20 16-24 3-17 39-46 41-30	Alabama Memphis State South Carolina Wake Forest Tulsa Buffalo William & Mary Villanova Florida State VMI Wake Forest Okla. State Florida State Tulsa William & Mary
9/12 9/19 9/26 10/03 10/10 10/17 10/24 10/31 11/07 11/14 11/21 1971 (Coach: 9/18 9/25 10/02 10/09 10/16 10/23	hL nL14 hL aL aL hW hW aW hW aW nW1 VT 1 VT 1 VT 1 Charli hL aL hL aL hW hW	0-7 18-51 20-21 7-24 9-28 17-14 31-14 35-14 34-7 8-34 20-14 99-228 e Coffey VT 9-20 16-24 3-17 39-46 41-30 37-29	Alabama Memphis State South Carolina Wake Forest Tulsa Buffalo William & Mary Villanova Florida State VMI Wake Forest Okla. State Florida State Florida State VIJIsa William & Mary Ohio Univ.
9/12 9/19 9/26 10/03 10/10 10/17 10/24 10/31 11/07 11/14 11/21 1971 (Coach: 9/18 9/25 10/02 10/09 10/16 10/23 10/30	hL nL14 hL aL aL hW hW aW hW aL nW1 VT 1 VT 1 VT 1 Charli hL aL hW hW aL	0-7 18-51 20-21 7-24 9-28 17-14 31-14 35-14 33-14 35-14 34-7 8-34 20-14 99-228 e Coffey (T 9-20 16-24 3-17 39-46 39-46 37-29 27-33	Alabama Memphis State South Carolina Wake Forest Tulsa Buffalo William & Mary Villanova Florida State VMI Wake Forest Okla. State Florida State Florida State Tulsa William & Mary Ohio Univ. Kentucky
9/12 9/19 9/26 10/03 10/10 10/17 10/24 10/31 11/07 11/14 11/21 1971 (Coach: 9/18 9/25 10/02 10/09 10/16 10/23 10/30 11/06	hL nL14 hL aL aL hW hW aW hW aL nW1 VT 1 VT 1 VT 1 Charli hL aL hW hW aL aW	0-7 18-51 20-21 9-28 17-14 31-14 35-14 35-14 36-7 8-34 20-14 99-228 e Coffey (T 9-20 16-24 3-17 39-46 41-30 37-29 27-33 6-0	Alabama Memphis State South Carolina Wake Forest Tulsa Buffalo William & Mary Villanova Florida State VMI Wake Forest Okla. State Florida State Tulsa William & Mary Ohio Univ. Kentucky Virginia
9/12 9/19 9/26 10/03 10/10 10/17 10/24 10/31 11/07 11/14 11/21 1971 (Coach: 9/18 9/25 10/02 10/09 10/16 10/23 10/30 11/06 11/13	hL nL14 hL aL hW hW aW hW aL nW1 VT 1 VT 1 VT 1 VT 1 VT 1 AL hL aL hW hW aL aL aL aL aL aL aL aL aL aL hW hW aU aL aL aL aL aL aL aL aL aL aL aL aL aL	0-7 18-51 20-21 9-28 9-28 17-14 31-14 35-14 35-14 9-228 e Coffey (T9-20 16-24 3-17 39-46 4-30 37-29 27-33 6-0 29-56	Alabama Memphis State South Carolina Wake Forest Tulsa Buffalo William & Mary Villanova Florida State VMI Wake Forest Okla. State Florida State Florida State Tulsa William & Mary Ohio Univ. Kentucky Virginia Houston
9/12 9/19 9/26 10/03 10/10 10/17 10/24 10/31 11/07 11/14 11/21 1971 (Coach: 9/18 9/25 10/02 10/09 10/16 10/23 10/00 11/06 11/13 11/20	hL nL14 hL aL hW hW aW hW aL nW1 VT 1 VT 1 VT 1 Charli hL hL aL hW hW aL aL hL aL hL aL	0-7 18-51 20-21 7-24 9-28 9-28 17-14 31-14 35-14 35-14 35-14 20-14 20-20-14 20-28 e Coffety V(T 9-20 16-24 3-17 39-46 4-1-30 37-29 27-33 6-0 29-56 8-17	Alabama Memphis State South Carolina Wake Forest Tulsa Buffalo William & Mary Villanova Florida State VMI Wake Forest Okla. State Florida State Tulsa William & Mary Ohio Univ. Kentucky Virginia Houston Southern Miss
9/12 9/19 9/26 10/03 10/10 10/17 10/24 10/31 11/07 11/14 11/21 1971 (Coach: 9/18 9/25 10/02 10/09 10/16 10/23 10/30 11/06 11/13	hL nL14 hL aL hW hW aW hW aW nW1 VT1 Charli hL hW hW aL aL hW hW aL aL hW hW aL aL hW hW aL aL hW	0-7 18-51 20-21 9-28 17-14 31-14 31-14 33-14 34-7 8-34 20-14 99-228 e Coffey 99-228 e coffey 47-9-20 16-24 3-17 39-46 37-29 27-33 6-00 29-56 29-	Alabama Memphis State South Carolina Wake Forest Tulsa Buffalo William & Mary Villanova Florida State VMI Wake Forest Okla. State Florida State Florida State Tulsa William & Mary Ohio Univ. Kentucky Virginia Houston
9/12 9/19 9/26 10/03 10/10 10/17 10/24 10/31 11/07 11/14 11/21 1971 (Coach: 9/18 9/25 10/02 10/09 10/16 10/23 10/00 11/06 11/13 11/20	hL nL14 hL aL hW hW aW hW aW nW1 VT1 Charli hL hW hW aL aL hW hW aL aL hW hW aL aL hW hW aL aL hW	0-7 18-51 20-21 7-24 9-28 9-28 17-14 31-14 35-14 35-14 35-14 20-14 20-20-14 20-28 e Coffety V(T 9-20 16-24 3-17 39-46 4-1-30 37-29 27-33 6-0 29-56 8-17	Alabama Memphis State South Carolina Wake Forest Tulsa Buffalo William & Mary Villanova Florida State VMI Wake Forest Okla. State Florida State Tulsa William & Mary Ohio Univ. Kentucky Virginia Houston Southern Miss
9/12 9/19 9/26 10/03 10/10 10/17 10/24 10/31 11/07 11/14 11/21 1971 (Coach: 9/18 9/25 10/02 10/09 10/16 10/23 10/00 11/06 11/13 11/20	hL nL14 hL aL aL hW hW aW hW aL nW1 VT 1 4-7) Charli hL aL hW aL hL aL hW aL hL aL hW VT 2 VT 2	0-7 18-51 20-21 9-28 17-14 31-14 35-14 35-14 36-7 99-228 e Coffey (7 9-20 16-24 3-17 39-46 41-30 227-33 6-0 29-56 8-17 34-0 29-56 8-17 34-0 29-57 24-37 29-58	Alabama Memphis State South Carolina Wake Forest Tulsa Buffalo William & Mary Villanova Florida State VMI Wake Forest Okla. State Florida State Tulsa William & Mary Ohio Univ. Kentucky Virginia Houston Southern Miss
9/12 9/19 9/26 10/03 10/10 10/17 10/24 10/31 11/07 11/14 11/21 1971 (Coach: 9/18 9/25 10/02 10/09 10/16 10/23 10/30 11/06 11/13 11/20 11/27	hL nL14 hL aL aL hW hW aW hW aW hW aL nW1 VT 1 4-7) Charli hL hW hW aL nW1 VT 1 4-7) (Charli hL hW hW aL (Charli hL hW hW aL (Charli hL hL hW hW aL (Charli hL hL hL hL hL hW hW aL hW hW aL hW hW aL hW hW aL hW hW aL hL hL hL hL hL hL hL hL hL h	0-7 18-51 20-21 9-28 17-14 31-14 35-14 35-14 36-7 99-228 e Coffey (7 9-20 16-24 3-17 39-46 41-30 227-33 6-0 29-56 8-17 34-0 29-56 8-17 34-0 29-57 24-37 29-58	Alabama Memphis State South Carolina Wake Forest Tulsa Buffalo William & Mary Villanova Florida State VMI Wake Forest Okla. State Florida State Tulsa William & Mary Ohio Univ. Kentucky Virginia Houston Southern Miss
9/12 9/19 9/26 10/03 10/10 10/17 10/24 10/31 11/07 11/14 11/21 1971 (Coach: 9/18 9/25 10/02 10/09 10/16 10/23 10/30 11/06 11/13 11/20 11/27	hL nL14 hL aL aL hW hW aW hW aW hW aL nW1 VT 1 4-7) Charli hL hW hW aL nW1 VT 1 4-7) (Charli hL hW hW aL (Charli hL hW hW aL (Charli hL hL hW hW aL (Charli hL hL hL hL hL hW hW aL hW hW aL hW hW aL hW hW aL hW hW aL hL hL hL hL hL hL hL hL hL h	0-7 18-51 20-21 7-24 9-28 17-14 31-14 35-14 35-14 35-14 9-228 e Coffey (/T9-20 16-24 3-17 39-46 37-29 27-33 39-46 8-17 39-46 37-19 39-56 8-17 34-1	Alabama Memphis State South Carolina Wake Forest Tulsa Buffalo William & Mary Villanova Florida State VMI Wake Forest Okla. State Florida State Tulsa William & Mary Ohio Univ. Kentucky Virginia Houston Southern Miss
9/12 9/19 9/26 10/03 10/10 10/17 10/24 10/31 11/07 11/14 11/21 1971 (Coach: 9/18 9/25 10/02 10/09 10/16 10/23 10/30 11/06 11/13 11/20 11/27	hL nL14 hL aL aL hW hW aW hW aW nW1 VT1 Charli hL N AL hL hW aL aW aL hW hW aL aW aL charli hW tT2 Charli Charli Charli hW charli charl	0-7 18-51 20-21 7-24 9-28 17-14 31-14 35-14 34-7 8-34 9-228 e Coffey (T-6-24 3-17 39-46 41-30 37-29 27-33 6-0 29-56 8-17 34-0 49-272 1) e Coffey (D-24 1) 1) 1) 1) 1) 1) 1) 1) 1) 1)	Alabama Memphis State South Carolina Wake Forest Tulsa Buffalo William & Mary Villanova Florida State VMI Wake Forest Okla. State Florida State Tulsa William & Mary Ohio Univ. Kentucky Virginia Houston Southern Miss VMI
9/12 9/19 9/26 10/03 10/10 10/17 10/24 10/31 11/07 11/14 11/21 1971 (Coach: 9/18 9/25 10/02 10/09 10/16 10/23 10/30 11/06 11/13 11/20 11/27 1972 (Coach: 9/16 9/23 9/30	hL nL14 hL aL hW hW aW hW aW hW aL nW1 VT 1 HL hL hL hW hW aL hL hW hW aL hL hL hW hW charli hL hW hW charli hL hW hW charli hW hW aL hW hW hW aL hW hW hW aL hW hW hW aL hW hW hW aL hW hW hW aL hW hW hW aL hW hW hW aL hW hW hW hW hW hW hW hW hW hW	0-7 18-51 20-21 7-24 9-28 17-14 31-14 35-14 34-7 8-34 20-14 99-228 e Coffey v(7 9-20 16-24 3-17 39-46 8-37 29-56 8-17 39-46 8-17 40-272 20-24 15-27 13-10	Alabama Memphis State South Carolina Wake Forest Tulsa Buffalo William & Mary Villanova Florida State VMI Wake Forest Okla. State Florida State Tulsa William & Mary Ohio Univ. Kentucky Virginia Houston Southern Miss VMI
9/12 9/19 9/26 10/03 10/10 10/17 10/24 10/31 11/07 11/14 11/21 1971 (Coach: 9/18 9/25 10/02 10/09 10/16 10/23 10/30 11/06 11/13 11/20 11/27 1972 (Coach: 9/16 9/23 9/30 10/07	hL nL14 hL aL hW hW aW hW aL nW1 VT 1 4-7) Charlii hL aL hW hW aL aW aL hW nW1 VT 2 (6-4- Charlii aL hW hT hW	0-7 18-51 20-21 7-24 9-28 17-14 31-14 35-14 35-14 35-14 36-17 39-26 6-07 29-20 16-24 3-17 39-46 41-30 37-29 27-33 6-0 29-56 8-17 34-0 49-27 15-27 13-10 20-27 13-10 27-27	Alabama Memphis State South Carolina Wake Forest Tulsa Buffalo William & Mary Villanova Florida State VMI Wake Forest Okla. State Florida State Florida State Tulsa William & Mary Ohio Univ. Kentucky Virginia Houston Southern Miss VMI
9/12 9/19 9/26 10/03 10/10 10/17 10/24 10/31 11/07 11/14 11/21 1971 (Coach: 9/18 9/25 10/02 10/09 10/16 10/23 10/30 11/06 11/13 11/20 11/27 1972 (Coach: 9/16 9/23 9/30	hL nL14 hL aL hW hW aW hW aL nW1 VT 1 4-7) CCharlii hL aL hW hW aL aW aL aW aL nW1 hW aL aW aL hW hW aL hW hW aL hW hW aL hL aL hW hW hW aL hW hW hW aL hM hW hW aL hM hW hW aL hM hW hW aL hM hM hM hM hM hM hM hM hM hM hM hM hM	0-7 18-51 20-21 7-24 9-28 17-14 31-14 35-14 34-7 8-34 20-14 99-228 e Coffey v(7 9-20 16-24 3-17 39-46 8-37 29-56 8-17 39-46 8-17 40-272 20-24 15-27 13-10	Alabama Memphis State South Carolina Wake Forest Tulsa Buffalo William & Mary Villanova Florida State VMI Wake Forest Okla. State Florida State Florida State Florida State Volia Univ. Kentucky Virginia Houston Southern Miss VMI
9/12 9/19 9/26 10/03 10/10 10/17 10/24 10/31 11/07 11/14 11/21 1971 (Coach: 9/18 9/25 10/02 10/09 10/16 10/23 10/30 11/06 11/13 11/20 11/27 1972 (Coach: 9/16 9/23 9/30 10/07	hL nL14 hL aL hW hW aW hW aL nW1 VT 1 4-7) Charlii hL aL hW hW aL aW aL hW nW1 VT 2 (6-4- Charlii aL hW hT hW	0-7 18-51 20-21 7-24 9-28 17-14 31-14 35-14 35-14 35-14 36-17 39-26 6-07 29-20 16-24 3-17 39-46 41-30 37-29 27-33 6-0 29-56 8-17 34-0 49-27 15-27 13-10 20-27 13-10 27-27	Alabama Memphis State South Carolina Wake Forest Tulsa Buffalo William & Mary Villanova Florida State VMI Wake Forest Okla. State Florida State Florida State Tulsa William & Mary Ohio Univ. Kentucky Virginia Houston Southern Miss VMI
9/12 9/19 9/26 10/03 10/10 10/17 10/24 10/31 11/07 11/14 11/21 1971 (Coach: 9/18 9/25 10/02 10/09 10/16 10/23 10/30 11/06 11/13 11/20 11/27 1972 (Coach: 9/16 9/23 9/30 10/07	hL nL14 hL aL hW hW aW hW aL nW1 VT 1 4-7) Charlii hL aL hW hW aL aW aL hW nW1 VT 2 (6-4- Charlii aL hW hT hW	0-7 18-51 20-21 7-24 9-28 17-14 31-14 35-14 35-14 35-14 36-17 39-26 6-07 29-20 16-24 3-17 39-46 41-30 37-29 27-33 6-0 29-56 8-17 34-0 49-27 15-27 13-10 20-27 13-10 27-27	Alabama Memphis State South Carolina Wake Forest Tulsa Buffalo William & Mary Villanova Florida State VMI Wake Forest Okla. State Florida State Florida State Tulsa William & Mary Ohio Univ. Kentucky Virginia Houston Southern Miss VMI
9/12 9/19 9/26 10/03 10/10 10/17 10/24 10/31 11/07 11/14 11/21 1971 (Coach: 9/18 9/25 10/02 10/09 10/16 10/23 10/30 11/06 11/13 11/20 11/27 1972 (Coach: 9/16 9/23 9/30 10/07	hL nL14 hL aL hW hW aW hW aL nW1 VT 1 4-7) Charlii hL aL hW hW aL aW aL hW nW1 VT 2 (6-4- Charlii aL hW hT hW	0-7 18-51 20-21 7-24 9-28 17-14 31-14 35-14 35-14 35-14 36-17 39-26 6-07 29-20 16-24 3-17 39-46 41-30 37-29 27-33 6-0 29-56 8-17 34-0 49-27 15-27 13-10 20-27 13-10 27-27	Alabama Memphis State South Carolina Wake Forest Tulsa Buffalo William & Mary Villanova Florida State VMI Wake Forest Okla. State Florida State Florida State Tulsa William & Mary Ohio Univ. Kentucky Virginia Houston Southern Miss VMI

,	aW	53-21	Ohio Univ.
10/28		16-17	William & Mary
11/04 11/11	hW		Southern Miss
11/11		45-20 13-52	South Carolina Alabama
11/25		44-9	Wake Forest
11/20		07-253	Traile Forest
1973		- 4	
Coach: 9/08	Charli hL	e Coffey 24-31	William 9 Marri
9/08 9/15	aL	24-31 26-31	William & Mary Kentucky
9/22	aL	10-24	West Virginia
9/29	aL	6-37	SMU
10/06	hL	24-27	South Carolina
10/12		27-54	Houston
10/20		27-15	Virginia
10/27 11/03		6-77 16-49	Alabama Memphis State
11/10		36-13	Florida State
11/17	hL	21-22 23-380	VMI
		23-300	
		/ Sharpe	
9/14	hL	7-38	Kentucky
9/21	aL	25-28	SMU
9/28 10/05	hL nL2	12-49 17-22	Houston VMI
10/03		31-17	South Carolina
10/19	aL	27-28	Virginia
10/26	hW	41-7	Richmond
11/01	aL	7-14	Miami (Fla.)
11/09 11/16		34-15 56-21	William & Mary Florida State
11/23		21-22	West Virginia
, -		78-261	
1975 (
		/ Sharpe	Kantualu
9/13 9/20	aL aL	8-27 11-17	Kentucky Kent State
9/27	hW	21-9	Richmond
10/04		23-16	Auburn
10/11		13-10	Florida State
10/18 10/25		24-17	Virginia West Virginia
10/25		7-10 24-7	West Virginia William & Mary
11/08		34-28	Houston
11/15		33-0	VMI
11/22		40-10 38-151	Wake Forest
1976	(6-5)		
		/ Sharpe	
9/04	aW	23-6	Wake Forest
9/11	aL	0-19	Texas A&M
0/10	hW	16-7	Southern Miss
9/18		15-77	William & Mary
9/18 10/02 10/09	hL nW2	15-27 37-7	William & Mary VMI
10/02	nW2		,
10/02 10/09 10/16 10/23	nW2 aW hW	37-7 14-10 42-14	VMI Virginia Kent State
10/02 10/09 10/16 10/23 10/30	nW2 aW hW hW	37-7 14-10 42-14 24-7	VMI Virginia Kent State West Virginia
10/02 10/09 10/16 10/23 10/30 11/06	nW2 aW hW hW hL	37-7 14-10 42-14 24-7 31-35	VMI Virginia Kent State West Virginia Tulsa
10/02 10/09 10/16 10/23 10/30 11/06 11/13	nW2 aW hW hW hL aL	37-7 14-10 42-14 24-7 31-35 0-16	VMI Virginia Kent State West Virginia Tulsa Richmond
10/02 10/09 10/16 10/23 10/30	nW2 aW hW hW hL aL aL	37-7 14-10 42-14 24-7 31-35	Virginia Kent State West Virginia Tulsa
10/02 10/09 10/16 10/23 10/30 11/06 11/13 11/20	nW2 aW hW hU aL aL VT 2 (3-7-1	37-7 14-10 42-14 24-7 31-35 0-16 21-28 23-176	VMI Virginia Kent State West Virginia Tulsa Richmond
10/02 10/09 10/16 10/23 10/30 11/06 11/13 11/20 1977 Coach:	nW2 aW hW hL aL VT 2 (3-7-1 Jimmy	37-7 14-10 42-14 24-7 31-35 0-16 21-28 23-176) (Sharpe	VMI Virginia Kent State West Virginia Tulsa Richmond Florida State
10/02 10/09 10/16 10/23 10/30 11/06 11/13 11/20 1977 Coach: 9/17	nW2 aW hW hL aL VT 2 (3-7-1 Jimmy hL	37-7 14-10 42-14 24-7 31-35 0-16 21-28 23-176) (Sharpe /T 6-27	VMI Virginia Kent State West Virginia Tulsa Richmond Florida State
10/02 10/09 10/16 10/23 10/30 11/06 11/13 11/20 1977 Coach:	nW2 aW hW hL aL VT 2 (3-7-1 Jimmy	37-7 14-10 42-14 24-7 31-35 0-16 21-28 23-176) (Sharpe	VMI Virginia Kent State West Virginia Tulsa Richmond Florida State
10/02 10/09 10/16 10/23 10/30 11/06 11/13 11/20 1977 Coach: 9/17 9/24 10/01 10/08	nW2 aW hW hL aL aL VT 2 (3-7-1 Jimmy hL V aL hL nW2	37-7 14-10 42-14 24-7 31-35 0-16 21-28 23-176) (Sharpe /T 6-27 20-21 13-31 17-8	VMI Virginia Kent State West Virginia Tulsa Richmond Florida State Texas A&M Memphis State Clemson William & Mary
10/02 10/09 10/16 10/23 10/30 11/06 11/13 11/20 1977 Coach: 9/17 9/24 10/01 10/08 10/15	nW2 aW hW hL aL aL VT 2 (3-7-1 Jimmy hL nW2 hL hL	37-7 14-10 42-14 24-7 31-35 0-16 21-28 23-176) Sharpe /T 6-27 20-21 13-31 17-8 14-14	VMI Virginia Kent State West Virginia Tulsa Richmond Florida State Texas A&M Memphis State Clemson Villiam & Mary Virginia
10/02 10/09 10/16 10/23 10/30 11/06 11/13 11/20 1977 9/24 10/01 10/08 10/15 10/22	nW2 aW hW hU aL aL VT 2 (3-7-1 Jimmy hL nW2 hL nW2 hT aL	37-7 14-10 42-14 24-7 31-35 0-16 21-28 23-176) Sharpe /T 6-27 20-21 13-31 17-8 14-14 14-17	VMI Virginia Kent State West Virginia Tulsa Richmond Florida State Texas A&M Memphis State Clemson William & Mary Virginia Richmond
10/02 10/09 10/16 10/23 10/30 11/06 11/13 11/20 1977 9/24 10/01 10/08 10/15 10/22 10/29	nW2 aW hW hL aL aL VT 2 (3-7-1 Jimmy hL hL nW2 hT aL aL aL	37-7 14-10 42-14 24-7 31-35 0-16 21-28 23-176 21 23-176 () () () () () () () () () () () () ()	VMI Virginia Kent State West Virginia Tulsa Richmond Florida State Texas A&M Memphis State Clemson William & Mary Virginia Richmond Kentucky
10/02 10/09 10/16 10/23 10/30 11/06 11/13 11/20 1977 9/24 10/01 10/08 10/15 10/22	nW2 aW hW hL aL aL VT 2 (3-7-1 Jimmy hL nW2 hT aL aL aL hL	37-7 14-10 42-14 24-7 31-35 0-16 21-28 23-176) Sharpe /T 6-27 20-21 13-31 17-8 14-14 14-17	VMI Virginia Kent State West Virginia Tulsa Richmond Florida State Texas A&M Memphis State Clemson William & Mary Virginia Richmond
10/02 10/09 10/16 10/23 10/30 11/06 11/13 11/20 1977 6 Coach: 9/17 9/24 10/01 10/08 10/15 10/22 10/29 11/05	nW2 aW hW hL aL aL VT 2 (3-7-1 Jimmy hL N aL hL aL hL aL aL aL	37-7 14-10 42-14 24-7 31-35 0-16 21-28 23-176) (Sharpe /T 6-27 20-21 13-31 17-8 14-14 14-17 0-32 21-23	VMI Virginia Kent State West Virginia Tulsa Richmond Florida State Texas A&M Memphis State Clemson William & Mary Virginia Richmond Kentucky Florida State
10/02 10/09 10/16 10/23 10/30 11/06 11/13 11/20 1977 9/24 10/01 10/15 10/22 10/29 11/05 11/12	nW2 aW hW hW aL aL VT 2 (3-7-1 Jimmy hL nW2 hT aL hL aL hW hW	37-7 14-10 42-14 24-7 31-35 0-16 21-28 23-176) (Sharpe /T 6-27 20-21 13-31 17-8 14-14 14-17 0-32 21-23 14-20	VMI Virginia Kent State West Virginia Tulsa Richmond Florida State Texas A&M Memphis State Clemson William & Mary Virginia Richmond Kentucky Florida State West Virginia

1978 ((4-7)			ŏ
Coach:		olev		Ξ
	hL	33-35	Tulsa	15
9/16	aW	28-6	Wake Forest	
9/23	hL	7-18	Auburn	
9/30	hW	22-19	William & Mary	
10/07	aL	7-38	Clemson	1.1
10/14	hW	16-3	West Virginia	
10/21	aL	7-17	Virginia	
10/28		0-35	Alabama	
11/04	hL	0-28	Kentucky	1
11/11	aL	14-24	Florida State	D
11/18	hW	28-2	VMI	U i
	VT 1	62-225		
1979 (• •			
Coach:	Bill Do	oley		
9/08	aW	15-14	Louisville	
9/15	hW	41-32	Appalachian St.	
9/22	hW	35-14	William & Mary	
9/29	hL	10-17		S
10/06		14-19	Wake Forest	.⊕
10/13 10/20	hL	0-21		Ó
10/20	hW	34-0	Richmond	1
'	aL	7-31	Alabama	
11/03		23-34	West Virginia	
11/10		18-20	Virginia	
11/17		27-20	VMI	1.1
	VT 2	24-222		
		198	3 0 s	S
		150		Ű
1980	(8-4)			
Coach:				
9/06	aW		Wake Forest	UN I
9/13	hW	35-7	Fast Tenn St	
9/20	hW	7-3	William & Mary	
,	hW	38-6	James Madison	
10/04		10-13	Clemson	
10/11	hW	34-7	Rhode Island	
10/18	hW	30-0	Virginia	
		7 10	Richmond	3
10/25	dL	7-18		
10/25 11/01	ar hW	7-18 34-11		<u><u> </u></u>
11/01	hW	7-18 34-11 7-31	West Virginia Florida State	e vie
10/25 11/01 11/08 11/15	hW aL	34-11	West Virginia	Revie
11/01 11/08	hW aL nW4	34-11 7-31	West Virginia Florida State	Revie
11/01 11/08	hW aL nW4 VT 2	34-11 7-31 21-6	West Virginia Florida State	Revie
11/01 11/08 11/15 Peach B	hW aL nW4 VT 2 Bowl	34-11 7-31 21-6	West Virginia Florida State VMI	Revie
11/01 11/08 11/15 Peach B	hW aL nW4 VT 2 Bowl 1981	34-11 7-31 21-6 39-109 at Atlant	West Virginia Florida State VMI	Revie
11/01 11/08 11/15 Peach B	hW aL nW4 VT 2 Bowl 1981	34-11 7-31 21-6 39-109 at Atlant	West Virginia Florida State VMI a, Ga.)	Revie
11/01 11/08 11/15 Peach B	hW aL nW4 VT 2 3owl 1981 nL	34-11 7-31 21-6 39-109 at Atlant	West Virginia Florida State VMI a, Ga.)	Revie
11/01 11/08 11/15 Peach B (Jan. 2,	hW aL nW4 VT 2 30wl 1981 nL 7-4)	34-11 7-31 21-6 39-109 at Atlant 10-20	West Virginia Florida State VMI a, Ga.)	Revie Revie
11/01 11/08 11/15 Peach I (Jan. 2, 1981 (hW aL nW4 VT 2 30wl 1981 nL 7-4)	34-11 7-31 21-6 39-109 at Atlant 10-20	West Virginia Florida State VMI a, Ga.)	DRY Revie
11/01 11/08 11/15 Peach I (Jan. 2, 1981 (Coach:	hW aL nW4 VT 2 30wl 1981 nL 7-4) Bill Do	34-11 7-31 21-6 39-109 at Atlant 10-20	West Virginia Florida State VMI a, Ga.) Miami (Fla.)	TORY Revie
11/01 11/08 11/15 Peach B (Jan. 2, 1981 (Coach: 9/12	hW aL nW4 VT 2 30wl 1981 nL 7-4) Bill Do hW	34-11 7-31 21-6 39-109 at Atlant 10-20 poley 28-12	West Virginia Florida State VMI a, Ga.) Miami (Fla.) Richmond	STORY Revie
11/01 11/08 11/15 Peach B (Jan. 2, 1981 (Coach: 9/12 9/19	hW aL nW4 VT 2 30wl 1981 nL 7-4) Bill Do hW	34-11 7-31 21-6 39-109 at Atlant 10-20 boley 28-12 47-3	West Virginia Florida State VMI a, Ga.) Miami (Fla.) Richmond William & Mary	HISTORY Revie
11/01 11/08 11/15 Peach B (Jan. 2, 1981 (Coach: 9/12 9/19 9/26 10/03 10/10	hW aL nW4 VT 2 30wl 1981 nL 7-4) Bill Dc hW hW hW hW	34-11 7-31 21-6 39-109 at Atlant 10-20 boley 28-12 47-3 30-14	West Virginia Florida State VMI a, Ga.) Miami (Fla.) Richmond William & Mary Wake Forest	HISTORY Revie
11/01 11/08 11/15 Peach B (Jan. 2, 1981 (Coach: 9/12 9/19 9/26 10/03	hW aL nW4 VT 2 30wl 1981 nL 7-4) Bill Dc hW hW hW hW	34-11 7-31 21-6 39-109 at Atlant 10-20 ooley 28-12 47-3 30-14 17-13	West Virginia Florida State VMI a, Ga.) Miami (Fla.) Richmond William & Mary Wake Forest Memphis State	HISTORY
11/01 11/08 11/15 Peach B (Jan. 2, 1981 (Coach: 9/12 9/19 9/26 10/03 10/10	hW aL nW4 VT 2 30wl 1981 nL 7-4) Bill Dc hW hW hW hW	34-11 7-31 21-6 39-109 at Atlant 10-20 ooley 28-12 47-3 30-14 17-13 7-14	West Virginia Florida State VMI a, Ga.) Miami (Fla.) Richmond William & Mary Wake Forest Memphis State Duke	HISTORY
11/01 11/08 11/15 Peach B (Jan. 2, 1981 (Coach: 9/12 9/19 9/26 10/03 10/10 10/17	hW aL nW4 VT 2 30wl 1981 nL 7-4) Bill Do hW hW hW hW aL aL	34-11 7-31 21-6 39-109 at Atlant 10-20 00ley 28-12 47-3 30-14 17-13 7-14 6-27	West Virginia Florida State VMI a, Ga.) Miami (Fla.) Richmond William & Mary Wake Forest Memphis State Duke West Virginia	HISTORY Revie
11/01 11/08 11/15 Peach B (Jan. 2, 1981 (Coach: 9/12 9/19 9/26 10/03 10/10 10/17 10/24	hW aL nW4 VT 2 30wl 1981 nL 7-4) Bill Do hW hW hW hW aL aL hW	34-11 7-31 21-6 39-109 at Atlant 10-20 00ley 28-12 47-3 30-14 17-13 7-14 6-27 34-12	West Virginia Florida State VMI a, Ga.) Miami (Fla.) Richmond William & Mary Wake Forest Memphis State Duke West Virginia Appalachian St.	HISTORY Revie
11/01 11/08 11/15 Peach B (Jan. 2, 1981 (Coach: 9/12 9/19 9/26 10/03 10/10 10/17 10/24 10/31	hW aL nW4 VT 2 30wl 1981 nL 7-4) Bill DC hW hW hW aL aL hW aW	34-11 7-31 21-6 39-109 at Atlant 10-20 00ley 28-12 47-3 30-14 17-13 7-14 6-27 34-12 29-3	West Virginia Florida State VMI a, Ga.) Miami (Fla.) Richmond William & Mary Wake Forest Memphis State Duke West Virginia Appalachian St. Kentucky	HISTORY Revie
11/01 11/08 11/15 Peach I (Jan. 2, 9/12 9/12 9/19 9/26 10/03 10/10 10/17 10/24 10/31 11/14	hW aL nW4 VT 2 30wl 1981 nL 7-4) Bill Dc hW hW hW hW aL aL hW aW aL	34-11 7-31 21-6 39-109 at Atlant 10-20 28-12 47-3 30-14 17-13 7-14 6-27 34-12 29-3 14-21	West Virginia Florida State VMI a, Ga.) Miami (Fla.) Richmond William & Mary Wake Forest Memphis State Duke West Virginia Appalachian St. Kentucky Miami (Fla.)	HISTORY Revie
11/01 11/08 11/15 Peach I (Jan. 2, 9/19 9/26 10/03 10/10 10/17 10/24 10/31 11/14	hW aL nW4 VT 2 30wl 1981 nL 7-4) Bill Dc hW hW hW aL aL hW aU aL hL aW	34-11 7-31 21-6 39-109 at Atlant 10-20	West Virginia Florida State VMI a, Ga.) Miami (Fla.) Richmond William & Mary Wake Forest Memphis State Duke West Virginia Appalachian St. Kentucky Miami (Fla.) VMI	os HISTORY Revie
11/01 11/08 11/15 Peach I (Jan. 2, 9/19 9/26 10/03 10/10 10/17 10/24 10/31 11/14 11/28	hW aL nW4 VT 2 30wl 1981 nL 7-4) Bill Dc hW hW hW hW aL aL hW aL aL hL aW VT 2	34-11 7-31 21-6 39-109 at Atlant 10-20 28-12 47-3 30-14 17-13 7-14 6-27 34-12 29-3 14-21 0-6 20-3	West Virginia Florida State VMI a, Ga.) Miami (Fla.) Richmond William & Mary Wake Forest Memphis State Duke West Virginia Appalachian St. Kentucky Miami (Fla.) VMI	Pros HISTORY Revie
11/01 11/08 11/15 Peach h (Jan. 2, 9/19 9/26 10/03 10/10 10/17 10/24 10/31 11/14 11/28 1982 (hW aL nW4 VT 2 30wl 1981 nL 7-4) Bill Dc hW hW hW hW aL aL hW aL aW aV 2 (7-4)	34-11 7-31 21-6 39-109 at Atlant 10-20 boley 28-12 47-3 30-14 17-13 7-14 6-27 30-14 17-13 14-21 0-6 20-3 32-128	West Virginia Florida State VMI a, Ga.) Miami (Fla.) Richmond William & Mary Wake Forest Memphis State Duke West Virginia Appalachian St. Kentucky Miami (Fla.) VMI	Pros HISTORY Revie
11/01 11/08 11/15 Peach I (Jan. 2, 9/19 9/26 10/03 10/10 10/17 10/24 10/31 11/14 11/28	hW aL nW4 VT 2 30wl 1981 nL 7-4) Bill Dc hW hW hW hW aL aL hW aL aW aV 2 (7-4)	34-11 7-31 21-6 39-109 at Atlant 10-20 boley 28-12 47-3 30-14 17-13 7-14 6-27 30-14 17-13 14-21 0-6 20-3 32-128	West Virginia Florida State VMI a, Ga.) Miami (Fla.) Richmond William & Mary Wake Forest Memphis State Duke West Virginia Appalachian St. Kentucky Miami (Fla.) VMI	Pros HISTORY Revie
11/01 11/08 11/15 Peach I (Jan. 2, 9/10 9/12 9/12 9/19 9/26 10/03 10/10 10/17 10/24 10/21 11/24 11/21 11/24 1982 Coach: 9/04	hW aL nW4 VT 2 30wl 1981 nL 7-4) Bill Do hW hW hW hW hW aL aL hW aL aL hL aW VT 2 (7-4) Bill Do aW	34-11 7-31 21-6 39-109 at Atlant 10-20 28-12 47-3 30-14 47-3 30-14 47-7 34-12 29-3 14-21 0-6 20-3 32-128 boley 20-9	West Virginia Florida State VMI a, Ga.) Miami (Fla.) Richmond William & Mary Wake Forest Memphis State Duke West Virginia Appalachian St. Kentucky Miami (Fla.) VMI Virginia	Pros HISTORY Revie
11/01 11/08 11/15 Peach I (Jan. 2, 9/19 9/26 10/03 10/10 10/17 10/24 10/31 11/14 11/21 11/28 1982 (Coach: \$9/04 9/18	hW aL nW4 VT 2 30wl 1981 nL 7-4) Bill Do hW hW hW hW hW aL aL hW aW aL aL hW w VT 2 (7-4) Bill Do aW hL	34-11 7-31 21-6 39-109 at Atlant 10-20 28-12 47-3 30-14 17-13 30-14 17-13 30-14 6-27 34-12 29-3 14-21 0-6 20-9 32-128 boley 20-9 8-14	West Virginia Florida State VMI a, Ga.) Miami (Fla.) Richmond William & Mary Wake Forest Memphis State Duke West Virginia Appalachian St. Kentucky Miami (Fla.) VMI Virginia	Pros HISTORY Revie
11/01 11/08 11/15 Peach II (Jan. 2, 9/19 9/26 10/03 10/10 10/17 10/24 10/31 11/14 11/28 1982 c Coach: 1982 2 Coach: 9/04 9/18 9/25	hW aL nW4 VT 2 30wl 1981 nL 7-4) Bill Dc hW hW hW hW hW aL aL hL aW VT 2 (7-4) Bill Dc aW hL hW	34-11 7-31 21-6 39-109 at Atlant 10-20 boley 28-12 47-3 30-14 17-13 7-14 6-27 34-12 29-3 14-21 0-6-3 32-128 boley 20-9 8-14 47-3	West Virginia Florida State VMI a, Ga.) Miami (Fla.) Richmond William & Mary Wake Forest Memphis State Duke West Virginia Appalachian St. Kentucky Miami (Fla.) VMI Virginia Richmond Miami (Fla.) William & Mary	Pros HISTORY Revie
11/01 11/08 11/15 Peach II (Jan. 2, 9/19 9/26 10/03 10/10 10/17 10/24 10/31 11/14 11/28 1982 Coach: 9/04 9/18 9/25 10/02	hW aL nW4 VT 2 30wl 1981 nL 7-4) Bill Do hW hW hW hW hW hW hW aL aL hL aW vT 2 (7-4) Bill Do aW hL hW hL hW	34-11 7-31 21-6 39-109 at Atlant 10-20 boley 28-12 47-3 30-14 17-13 7-14 6-27 34-12 29-3 14-21 0-6 20-3 32-128 boley 20-9 8-14 47-3 10-13	West Virginia Florida State VMI a, Ga.) Miami (Fla.) Richmond William & Mary Wake Forest Memphis State Duke West Virginia Appalachian St. Kentucky Miami (Fla.) VMI Virginia Richmond Miami (Fla.) William & Mary Wake Forest	Pros HISTORY Revie
11/01 11/08 11/15 Peach h (Jan. 2, 9/19 9/26 10/03 10/10 10/27 10/24 10/31 11/14 11/28 1982 Coach: 9/04 9/18 9/25 10/02 10/09	hW aL nW4 VT 2 30wl 1981 nL 7-4) Bill Dc hW hW hW aL aL hW aL aL hW aL aL hW aU aL bW aU (7-4) Bill Dc hW bW bW aL aL hL aU hL aW bL aW hL aW	34-11 7-31 21-6 39-109 at Atlant 10-20 00ley 28-12 47-3 30-14 17-13 7-14 4-27 30-14 17-13 7-14 4-29-3 14-21 0-6 20-3 32-128 00ley 20-9 8-14 47-3 10-13 22-21	West Virginia Florida State VMI a, Ga.) Miami (Fla.) Richmond William & Mary Wake Forest Memphis State Duke West Virginia Appalachian St. Kentucky Miami (Fla.) VMI Virginia Richmond Miami (Fla.) William & Mary Wake Forest Duke	Pros HISTORY Revie
11/01 11/08 11/15 Peach I (Jan. 2, 9/19 9/26 10/03 10/10 10/17 10/24 10/21 11/14 11/21 11/24 1982 2 Coach: 9/04 9/28 9/28 9/28 9/29 10/02	hW aL nW4 VT 2 30wl 1981 nL 7-4) Bill Do hW hW hW aL aL hW aL aL hW aL aL hW aL aL hW aL aL hW aL bIll Do hW hW hW aL aL hW aL hW hW hW aL aL hW hW hW hW hW aL aL hW hW hW hW hW hW hW hW hW hW hW hW hW	34-11 7-31 21-6 39-109 at Atlant 10-20 28-12 47-3 30-14 47-3 30-14 47-7 34-12 29-3 32-128 0-6 20-3 32-128 0-9 8-14 47-3 10-20 9-8-14 47-3 10-20 9-8-14 9-8-8	West Virginia Florida State VMI a, Ga.) Miami (Fla.) Richmond William & Mary Wake Forest Memphis State Duke West Virginia Appalachian St. Kentucky Miami (Fla.) VMI Virginia Richmond Miami (Fla.) William & Mary Wake Forest Duke West Virginia	Pros HISTORY Revie
11/01 11/08 11/15 Peach II (Jan. 2, 9/19 9/26 10/03 10/10 10/17 10/24 10/31 11/14 11/21 11/28 1982 (Coach: 9/04 9/18 9/25 10/09 10/16 10/23	hW aL nW4 VT22 Bowl 1981 nL Bill DC hW hW hW hW aL aL hW aW aL aL hW aW vT2 (7-4) Bill DC aW hL aW hL aW hL aW hL hW	34-11 7-31 21-6 39-109 at Atlant 10-20 28-12 47-3 30-14 17-13 30-14 17-13 30-14 6-27 34-12 29-3 14-21 0-6 20-3 32-128 00ey 20-9 8-14 47-3 10-13 22-9 8-14 47-3 32-128 00ey 8-14 47-3 32-128 00ey 8-14 6-26 20-3 32-128 00ey 8-14 6-26 20-3 32-128 00ey 8-14 0-6 20-3 32-128 00ey 8-14 0-6 20-3 32-128 00ey 8-14 0-6 00ey 8-12 00e 8-12 00 00e 8-12 00 000 1000 1000 1000 1000 1000 1000	West Virginia Florida State VMI a, Ga.) Miami (Fla.) Richmond William & Mary Wake Forest Memphis State Duke West Virginia Appalachian St. Kentucky Miami (Fla.) VMI Virginia Richmond Miami (Fla.) William & Mary Wake Forest Duke West Virginia Appalachian St.	C Pros HISTORY Revie
11/01 11/08 11/15 Peach II (Jan. 2, 9/19 9/26 10/03 10/10 10/17 10/24 10/31 11/14 11/21 11/28 1982 c Coach: 9/04 9/18 9/25 10/02 10/02 10/02 10/03	hW aL nW4 VT 2 30wl 1981 nL 7-4) Bill Do hW hW hW hW hW hW hW hW aL aL hL aW VT 2 (7-4) Bill Do aW hL hW hW hW hW hW hW hW hW hW hW	34-11 7-31 21-6 39-109 at Atlant 10-20 28-12 47-3 30-14 17-13 30-14 17-13 6-27 34-12 29-3 14-21 0-0-3 32-128 0-0-9 8-14 47-3 10-13 22-21 6-16 9-109	West Virginia Florida State VMI a, Ga.) Miami (Fla.) Richmond William & Mary Wake Forest Memphis State Duke West Virginia Appalachian St. Kentucky Miami (Fla.) VMI Virginia Richmond Miami (Fla.) WII William & Mary Wake Forest Duke West Virginia Appalachian St. Kentucky	CC Pros HISTORY Revie
11/01 11/08 11/15 Peach II (Jan. 2, 9/19 9/26 10/03 10/10 10/17 10/24 10/31 11/14 11/28 1982 1982 1982 1982 1982 1982 10/02 10/02 10/02 10/02 10/03 10/13	hW aL nW4VT2 30wl 19811 nL 7-4) Bill Do hW hW hW hW hW aL aL hL aW vT2 (7-4) Bill Do aW hL hW hL aW hL hW hL aW hL hW hW hW hL aL	34-11 7-31 21-6 39-109 at Atlant 10-20 28-12 47-3 30-14 17-13 7-14 47-3 30-14 17-13 30-14 17-13 30-14 17-13 30-14 20-3 32-128 poley 20-9 8-14 47-3 10-13 22-21 6-16 34-00 20-9 8-14 47-3 10-13 22-21 6-16 34-00 20-9 20-9 8-14 47-3 10-13 22-21 6-16 34-00 20-9 20-9 20-9 20-9 20-9 20-9 20-9 2	West Virginia Florida State VMI a, Ga.) Miami (Fla.) Richmond William & Mary Wake Forest Memphis State Duke West Virginia Appalachian St. Kentucky Miami (Fla.) VMI Virginia Richmond Miami (Fla.) William & Mary Wake Forest Duke West Virginia Appalachian St. Kentucky Vanderbilt	ACC Pros HISTORY Revie
11/01 11/08 11/15 Peach II (Jan. 2, 9/19 9/26 10/03 10/10 10/17 10/24 10/31 11/14 11/28 1982 (Coach: 9/04 9/18 9/25 10/02 10/09 10/16 10/23 10/30 10/16	hW aL nW4 VT 2 30wl 1981 nL 7-4) Bill Dc hW hW hW aL aL hW aW aL hW aU th D Bill Dc aW hL hW hL hW hL hW hL hW hW hW hL aW hL hW	34-11 7-31 21-6 39-109 at Atlant 10-20 28-12 47-3 30-14 17-13 7-14 47-3 30-14 17-13 7-14 6-27 34-12 20-3 32-128 20-9 8-14 47-3 10-13 22-21 6-16 6-26 20-9 8-14 47-3 10-13 22-21 6-16 6-26 20-9 8-14 47-3 10-13 22-21 6-16 6-26 20-3 32-128 20-9 8-14 20-9 20-9 8-14 20-9 20-9 8-14 20-9 20-9 8-14 20-9 20-9 20-9 20-9 20-9 20-9 20-9 20-9	West Virginia Florida State VMI a, Ga.) Miami (Fla.) Richmond William & Mary Wake Forest Memphis State Duke West Virginia Appalachian St. Kentucky Miami (Fla.) VMI Virginia Richmond Miami (Fla.) William & Mary Wake Forest Duke West Virginia Appalachian St. Kentucky Vanderbilt VMI	ACC Pros HISTORY Revie
11/01 11/08 11/15 Peach II (Jan. 2, 9/19 9/26 10/03 10/10 10/17 10/24 10/31 11/14 11/28 1982 Coach: 1982 1982 1982 1982 1982 10/02 10/02 10/02 10/02 10/02 10/03 11/13	hW aL nW4 VT 2 30wl 1981 nL 7-4) Bill Dc hW hW hW aL aL hW aW aL aL hW aW VT 2 (7-4) Bill Dc hW hW aL aW VT 2 (7-4) hW hW hW aL aW VT 2 2 (7-4) hW hW hW hW hW hW hW hW hW hW hW hW hW	34-11 7-31 21-6 39-109 at Atlant 10-20 28-12 47-3 30-14 47-3 30-14 47-7 34-12 29-3 32-128 20-9 8-14 47-3 10-13 32-128 00ey 20-9 8-14 47-3 10-16 30-045 14-3 21-14	West Virginia Florida State VMI a, Ga.) Miami (Fla.) Richmond William & Mary Wake Forest Memphis State Duke West Virginia Appalachian St. Kentucky Miami (Fla.) VMI Virginia Richmond Miami (Fla.) William & Mary Wake Forest Duke West Virginia Appalachian St. Kentucky Vanderbilt	ACC Pros HISTORY Revie
11/01 11/08 11/15 Peach II (Jan. 2, 9/19 9/26 10/03 10/10 10/17 10/24 10/31 11/14 11/28 1982 (Coach: 9/04 9/18 9/25 10/02 10/09 10/16 10/23 10/30 10/16	hW aL nW4 VT 2 30wl 1981 nL 7-4) Bill Dc hW hW hW aL aL hW aW aL aL hW aW VT 2 (7-4) Bill Dc hW hW aL aW VT 2 (7-4) hW hW hW aL aW VT 2 2 (7-4) hW hW hW hW hW hW hW hW hW hW hW hW hW	34-11 7-31 21-6 39-109 at Atlant 10-20 28-12 47-3 30-14 17-13 7-14 47-3 30-14 17-13 7-14 6-27 34-12 20-3 32-128 20-9 8-14 47-3 10-13 22-21 6-16 6-26 20-9 8-14 47-3 10-13 22-21 6-16 6-26 20-9 8-14 47-3 10-13 22-21 6-16 6-26 20-3 32-128 20-9 8-14 20-9 20-9 8-14 20-9 20-9 8-14 20-9 20-9 8-14 20-9 20-9 20-9 20-9 20-9 20-9 20-9 20-9	West Virginia Florida State VMI a, Ga.) Miami (Fla.) Richmond William & Mary Wake Forest Memphis State Duke West Virginia Appalachian St. Kentucky Miami (Fla.) VMI Virginia Richmond Miami (Fla.) William & Mary Wake Forest Duke West Virginia Appalachian St. Kentucky Vanderbilt VMI	ACC Pros HISTORY Revie
11/01 11/08 11/15 Peach II (Jan. 2, 9/19 9/26 10/03 10/10 10/17 10/24 10/31 11/14 11/28 1982 (Coach: 9/04 9/18 9/25 10/02 10/09 10/16 10/23 10/30 10/16	hW aL nW4 VT 2 30wl 1981 nL 7-4) Bill Dc hW hW hW aL aL hW aW aL aL hW aW VT 2 (7-4) Bill Dc hW hW aL aW VT 2 (7-4) hW hW hW aL aW VT 2 2 (7-4) hW hW hW hW hW hW hW hW hW hW hW hW hW	34-11 7-31 21-6 39-109 at Atlant 10-20 28-12 47-3 30-14 47-3 30-14 47-7 34-12 29-3 32-128 20-9 8-14 47-3 10-13 32-128 00ey 20-9 8-14 47-3 10-16 30-045 14-3 21-14	West Virginia Florida State VMI a, Ga.) Miami (Fla.) Richmond William & Mary Wake Forest Memphis State Duke West Virginia Appalachian St. Kentucky Miami (Fla.) VMI Virginia Richmond Miami (Fla.) William & Mary Wake Forest Duke West Virginia Appalachian St. Kentucky Vanderbilt VMI	ACC Pros HISTORY Revie
11/01 11/08 11/15 Peach II (Jan. 2, 9/19 9/26 10/03 10/10 10/17 10/24 10/31 11/14 11/28 1982 (Coach: 9/04 9/18 9/25 10/02 10/09 10/16 10/23 10/30 10/16	hW aL nW4 VT 2 30wl 1981 nL 7-4) Bill Dc hW hW hW aL aL hW aW aL aL hW aW VT 2 (7-4) Bill Dc hW hW aL aW VT 2 (7-4) hW hW hW aL aW VT 2 2 (7-4) hW hW hW hW hW hW hW hW hW hW hW hW hW	34-11 7-31 21-6 39-109 at Atlant 10-20 28-12 47-3 30-14 47-3 30-14 47-7 34-12 29-3 32-128 20-9 8-14 47-3 10-13 32-128 00ey 20-9 8-14 47-3 10-16 30-045 14-3 21-14	West Virginia Florida State VMI a, Ga.) Miami (Fla.) Richmond William & Mary Wake Forest Memphis State Duke West Virginia Appalachian St. Kentucky Miami (Fla.) VMI Virginia Richmond Miami (Fla.) William & Mary Wake Forest Duke West Virginia Appalachian St. Kentucky Vanderbilt VMI	ACC Pros HISTORY Revie
11/01 11/08 11/15 Peach II (Jan. 2, 9/19 9/26 10/03 10/10 10/17 10/24 10/31 11/14 11/28 1982 (Coach: 9/04 9/18 9/25 10/02 10/09 10/16 10/23 10/30 10/16	hW aL nW4VT2 30wl 1981 nL 7-4) Bill Dc hW hW hW hW aL aL hW aW aL aL hL aW VT2 (7-4) Bill Dc hW hW aL aL hL aW VT2 (7-4) hW hW hW hW hW hW hW hW hW hW hW hW hW	34-11 7-31 21-6 39-109 at Atlant 10-20 28-12 47-3 30-14 47-3 30-14 47-7 34-12 29-3 32-128 20-9 8-14 47-3 10-13 32-128 00ey 20-9 8-14 47-3 10-16 30-045 14-3 21-14	West Virginia Florida State VMI a, Ga.) Miami (Fla.) Richmond William & Mary Wake Forest Memphis State Duke West Virginia Appalachian St. Kentucky Miami (Fla.) VMI Virginia Richmond Miami (Fla.) William & Mary Wake Forest Duke West Virginia Appalachian St. Kentucky Vanderbilt VMI	ACC Pros HISTORY Revie

1980	(8-4)					
Coach:	Bill Do	oley				
9/06	aW	16-7	Wake Forest			
9/13	hW	35-7	East Tenn. St.			
9/20	hW	7-3	William & Mary			
9/27	hW	38-6	James Madison			
10/04	aL	10-13	Clemson			
10/11	hW	34-7	Rhode Island			
10/18	hW	30-0	Virginia			
10/25	aL	7-18	Richmond			
11/01	hW	34-11	West Virginia			
11/08	aL	7-31	Florida State			
11/15	nW4	21-6	VMI			
	VT 2	39-109				
Peach I	Bowl					
(Jan. 2,	1981 ;	at Atlant				
	nL	10-20	Miami (Fla.)			
1981 (•					
Coach:		'				
9/12	hW	28-12	Richmond			
9/19	hW	47-3	William & Mary			
., .	hW		Wake Forest			
		17-13	Memphis State			
10/10		7-14	Duke			
10/17		6-27	West Virginia			
10/24		34-12	Appalachian St.			
10/31		29-3	Kentucky			
11/14		14-21	Miami (Fla.)			
11/21		0-6	VMI			
11/28	aW	20-3	Virginia			
	VT 232-128					

1982 (7-4)							
Coach:	Bill Do	oley					
9/04	aW	20-9	Richmond				
9/18	hL	8-14	Miami (Fla.)				
9/25	hW	47-3	William & Mary				
10/02	hL	10-13	Wake Forest				
10/09	aW	22-21	Duke				
10/16	hL	6-16	West Virginia				
10/23	hW	34-0	Appalachian St.				
10/30	hW	29-3	Kentucky				
11/13	aL	0-45	Vanderbilt				
11/20	nW4	14-3	VMI				
11/25	hW	21-14	Virginia				
	VT 2						

YEAR-BY-YEAR SCORES & RESULTS

1983	(9-2)		
Coach:	Bill Do	oley	
9/10	hL	6-13	Wake Forest
9/17	aW	17-10	Memphis State
9/24	hW	28-0	VMI .
10/01	hW	31-0	Louisville
10/08	hW	27-14	Duke
10/15	aL	0-13	West Virginia
10/22	hW	38-0	Richmond
10/29	hW	59-21	William & Mary
11/05	aW	26-10	, Tulane
11/12	hW	21-10	Vanderbilt
, 11/19	aW	48-0	Virginia
,		301-91	
1984		alau	
Coach: 9/08		21-20	Wake Forest
9/08 9/15	aW hL	7-14	Wake Forest West Virginia
9/22	hW	21-13	Richmond
9/22	hL		
'		23-26	Virginia VMI
10/06	nW4	54-7	
10/13	hW	27-0	Duke William & Marv
10/20	hW	38-14	,
10/27	aW	9-7	Temple
11/03	hW	13-6	Tulane
11/10	aL	10-17	Clemson
11/17	aW	23-3 46-127	Vanderbilt
Indepe			
			eveport, La.)
100011	nL	7-23	Air Force
1985	(6-5)		
Coach:		olev	
8/31	aL	14-31	Cincinnati
9/07	hL	14-24	Richmond
9/14	hL	17-20	Clemson
9/28	hW	24-14	Syracuse
10/05	aL	9-24	West Virginia
10/12	hW	40-10	William & Mary
10/19	aW	28-10	Virginia
10/26	aL	18-35	Florida
11/02	hW	31-10	Memphis State
11/09	hW	41-17	Louisville
11/16	aW	38-24	Vanderbilt
11, 10		74-219	Vanderbite
1000	(10.1	1*	
1986 Coach:			
9/06	hL	20-24	Cincinnati
9/13	aW	20-24	Clemson
J/12	dvv	20-14	CIGIII2011

9/06	hL	20-24	Cincinnati		
9/13	aW	20-14	Clemson		
9/20	aW	26-17	Syracuse		
9/27	hW	37-10	East Tenn. St.		
10/04	hW	13-7	West Virginia		
10/11	hT	27-27	South Carolina		
10/18	Fn4	13-29	Temple		
10/25	hW	42-10	Virginia		
11/01	hW	17-15	Kentucky		
11/08	aW	17-10	Richmond		
11/15	hW	29-21	Vanderbilt		
	VT 2	61-184			
New Pe	ach Bo	lwo			
(Dec. 32	1, 198	6 at Atlar	ita, Ga.)		
	nW	25-24	N.C. State		
*Templ	e forfe	ited gam	e because		
of an ineligible player.					
1987 (2-9)				
		Beamer			
9/12			Clemson		

HISTORY

Coach:	Frank		
9/12	hL	10-22	Clemson
9/19	aL	13-14	Virginia
9/26	hL	21-35	Syracuse
10/03	hW	31-11	Navy
10/10	aL	10-40	South Carolina
10/17	hL	23-32	East Carolina
10/24	aL	38-57	Tulane
10/31	aL	7-14	Kentucky
11/07	aL	16-28	West Virginia
11/14	aL	13-27	Miami (Fla.)
11/21	hW	21-20	Cincinnati
	VT 2		

	L /			
1.	1000 /	7 0\		
	1988 (Coach: I		Deemer	
	9/03	aL	7-40	Clemson
	9/03 9/10		27-16	
	9/10 9/17	aL	13-35	Southern Miss
	9/17 9/24		0-35	
	9/24 10/01			Syracuse West Virginia
	'			West Virginia South Carolina
	10/08		24-26	Cincinnati
	'		41-14	
	10/29		10-16	Virginia Louisville
	11/05		3-13	
	11/12			Florida State
	11/19			James Madison
		VI 1.	76-264	
	1989 (6-4-1)	
	Coach: I	Frank I	Beamer	
	9/02	hW	29-3	Akron
	9/09	aT	17-17	South Carolina
	9/16	hL	7-27	Clemson
	9/23	hW	23-0	Temple
	10/07	aW	12-10	West Virginia
	10/14	hL	7-41	Florida State
	10/21	aL	10-14	East Carolina
	10/28	hW	30-13	Tulane
	11/04	hW	18-0	Vanderbilt
	11/11	aL	25-32	Virginia
	11/18	aW	25-23	N.C. State

1990s

VT 203-180

Handle Handle Handle 9/01 aL 13-20 Maryland 9/08 hW 21-7 Bowling Green 9/15 aW 24-23 East Carolina 9/22 hL 24-35 South Carolina 9/29 aL 28-39 Florida State 10/06 hW 26-21 West Virginia 10/20 aL 28-31 Temple 10/27 hW 20-16 Southern Miss 11/03 hW 20-16 Kouthern Miss 11/10 aL 3-6 Georgia Tech 11/24 hW 38-13 Virginia

1991 (5-6)

VT 245-227

Coach: Frank Beamer					
8/31	hW	41-12	James Madison		
9/07	aL	0-7	N.C. State		
9/21	aL	21-28	South Carolina		
9/28	aL	17-27	Oklahoma		
10/05	aW	20-14	West Virginia		
10/12	nL20	20-33	Florida State		
10/19	hW	56-9	Cincinnati		
10/26	hW	41-13	Louisville		
11/09	hW	42-24	Akron		
11/16	hL	17-24	East Carolina		
11/23	aL	0-38	Virginia		
	VT 27				

1992 (2-8-1)

Coach: Frank Beamer						
9/05	hW	49-20	James Madison			
9/12	aL	27-30	East Carolina			
9/19	aW	26-7	Temple			
9/26	hL	7-16	West Virginia			
10/10	aL	17-21	Louisville			
10/17	hT	13-13	N.C. State			
10/24	hL	23-43	Miami (Fla.)			
10/31	aL	49-50	Rutgers			
11/07	aL	9-28	Syracuse			
11/14	hL	12-13	Southern Miss			
11/21	hL	38-41	Virginia			
	VT 270-282					

1993 (9-3)

Coach: Frank Beamer				
9/04	hW	33-16	Bowling Green	

9/11			
7/11	aW	63-21	Pittsburgh
9/18	aL	2-21	Miami (Fla.)
9/25	hW	55-28	Maryland
10/02	aL	13-14	West Virginia
10/16	hW	55-7	Temple
10/23	hW	49-42	Rutgers
10/30	hW	31-12	East Carolina
11/06	aL	34-48	Boston College
11/13	hW	45-24	Syracuse
11/20	aW	20-17	Virginia
		00-250	
Indepe	ndenc	e Bowl	
(Dec. 3	1.199	3 at Shre	veport, La.)
		45-20	Indiana
1004	/0 A)		
1994			
Coach:	Frank	Beamer	
9/03	hW	34-7	Arkansas State
9/10	aW	24-14	Southern Miss
9/17	aW	12-7	Boston College
9/22	hW	34-6	
			West Virginia
10/01	aL	20-28	Syracuse
10/08	hW	41-13	Temple
10/15	aW	27-20	East Carolina
10/22	hW	45-7	Pittsburgh
			•
10/29	aL	3-24	Miami (Fla.)
11/12	hW	41-34	Rutgers
11/19	hL	23-42	Virginia
	VT 3	04-202	-
Gator I			
		A at Cair	oguillo Elo)
(Dec. 3			esville, Fla.)
	nL	23-45	Tennessee
1995	(10-2) Big Eas	t Champs
		Beamer	,
9/07	hL	14-20	Boston College
9/16	hL	0-16	Cincinnati
9/23	hW	13-7	Miami (Fla.)
9/30	aW	26-16	Pittsburgh
10/07	aW	14-0	Navy
10/14	hW	77-27	Akron
	aW		
10/21		45-17	Rutgers
10/28	aW	27-0	West Virginia
10/28 11/04	aw hW	27-0 31-7	Syracuse
11/04	hW	31-7	Syracuse
11/04 11/11	hW nW1	31-7 838-16	Syracuse Temple
11/04	hW nW1 aW	31-7 838-16 36-29	Syracuse
11/04 11/11 11/18	hW nW1 aW VT 3	31-7 838-16	Syracuse Temple
11/04 11/11 11/18 Sugar B	hW nW1 aW VT 3 Bowl	31-7 838-16 36-29 21-155	Syracuse Temple Virginia
11/04 11/11 11/18 Sugar B	hW nW1 aW VT 3 30wl 1, 199	31-7 838-16 36-29 21-155 5 at New	Syracuse Temple Virginia
11/04 11/11 11/18 Sugar B	hW nW1 aW VT 3 30wl 1, 199	31-7 838-16 36-29 21-155	Syracuse Temple Virginia
11/04 11/11 11/18 Sugar B	hW nW1 aW VT 3 30wl 1, 199	31-7 838-16 36-29 21-155 5 at New	Syracuse Temple Virginia
11/04 11/11 11/18 Sugar E (Dec. 3	hW nW1 aW VT 3 30wl 1, 199 nW	31-7 838-16 36-29 21-155 5 at New 28-10	Syracuse Temple Virginia Orleans, La.) Texas
11/04 11/11 11/18 Sugar B (Dec. 3 1996	hW nW1 aW VT 3 30wl 1, 199 nW (10-2	31-7 838-16 36-29 21-155 5 at New 28-10) Big Eas	Syracuse Temple Virginia
11/04 11/11 11/18 Sugar B (Dec. 3 1996 Coach:	hW nW1 aW VT 3 30wl 1, 199 nW (10-2 Frank	31-7 838-16 36-29 21-155 5 at New 28-10) Big Eas Beamer	Syracuse Temple Virginia Orleans, La.) Texas
11/04 11/11 11/18 Sugar E (Dec. 3 1996 Coach: 9/07	hW nW1 aW VT 3 30wl 1, 199 nW (10-2 Frank aW	31-7 838-16 36-29 21-155 5 at New 28-10) <i>Big Eas</i> Beamer 21-18	Syracuse Temple Virginia Orleans, La.) Texas et Champs Akron
11/04 11/11 11/18 Sugar E (Dec. 3 1996 Coach: 9/07 9/14	hW nW1 aW VT 3 30wl 1, 199 nW (10-2 Frank aW aW	31-7 838-16 36-29 21-155 5 at New 28-10) <i>Big Eas</i> Beamer 21-18 45-7	Syracuse Temple Virginia Orleans, La.) Texas Ht Champs Akron Boston College
11/04 11/11 11/18 Sugar E (Dec. 3 1996 Coach: 9/07 9/14 9/21	hW nW1 aW VT 3 30wl 1, 199 nW (10-2 Frank aW	31-7 838-16 36-29 21-155 5 at New 28-10) <i>Big Eas</i> Beamer 21-18 45-7 30-14	Syracuse Temple Virginia Orleans, La.) Texas et Champs Akron
11/04 11/11 11/18 Sugar E (Dec. 3 1996 Coach: 9/07 9/14	hW nW1 aW VT 3 30wl 1, 199 nW (10-2 Frank aW aW	31-7 838-16 36-29 21-155 5 at New 28-10) <i>Big Eas</i> Beamer 21-18 45-7	Syracuse Temple Virginia Orleans, La.) Texas Ht Champs Akron Boston College
11/04 11/11 11/18 Sugar B (Dec. 3 1996 Coach: 9/07 9/14 9/21 9/28	hW nW1 aW VT 3 30wl 1, 199 nW (10-2 Frank aW aW hW aL	31-7 838-16 36-29 21-155 5 at New 28-10) <i>Big Eas</i> Beamer 21-18 45-7 30-14 21-52	Syracuse Temple Virginia Orleans, La.) Texas <i>at Champs</i> Akron Boston College Rutgers Syracuse
11/04 11/11 11/18 Sugar B (Dec. 3 1996 Coach: 9/07 9/14 9/21 9/28 10/12	hW nW1 aW VT 3 30wl 1, 199 nW (10-2 Frank aW aW hW aL hW	31-7 838-16 36-29 21-155 5 at New 28-10) <i>Big Eas</i> Beamer 21-18 45-7 30-14 21-52 38-0	Syracuse Temple Virginia Orleans, La.) Texas <i>t Champs</i> Akron Boston College Rutgers Syracuse Temple
11/04 11/11 11/18 Sugar F (Dec. 3 1996 Coach: 9/07 9/14 9/21 9/28 10/12 10/26	hW nW1 aW VT 3 30wl 1, 199 nW (10-2 Frank aW aW hW aL hW hW	31-7 838-16 36-29 21-155 5 at New 28-10) <i>Big Eas</i> Beamer 21-18 45-7 30-14 21-52 38-0 34-17	Syracuse Temple Virginia Orleans, La.) Texas at Champs Akron Boston College Rutgers Syracuse Temple Pittsburgh
11/04 11/11 11/18 Sugar F (Dec. 3 1996 Coach: 9/07 9/14 9/21 9/28 10/12 10/26 11/02	hW nW1 aW VT 3 30wl 1, 199 nW (10-2 Frank aW aW hW aL hW hW	31-7 838-16 36-29 21-155 5 at New 28-10) <i>Big Eas</i> Beamer 21-18 45-7 30-14 21-52 38-0 34-17 47-16	Syracuse Temple Virginia Orleans, La.) Texas At Champs Akron Boston College Rutgers Syracuse Temple Pittsburgh SW Louisiana
11/04 11/11 11/18 Sugar F (Dec. 3 1996 Coach: 9/07 9/14 9/21 9/28 10/12 10/26	hW nW1 aW VT 3 30wl 1, 199 nW (10-2 Frank aW aW hW aL hW hW	31-7 838-16 36-29 21-155 5 at New 28-10) <i>Big Eas</i> Beamer 21-18 45-7 30-14 21-52 38-0 34-17	Syracuse Temple Virginia Orleans, La.) Texas at Champs Akron Boston College Rutgers Syracuse Temple Pittsburgh
11/04 11/11 11/18 Sugar F (Dec. 3 1996 Coach: 9/07 9/14 9/21 9/28 10/12 10/26 11/02	hW nW1 aW VT 3 30wl 1, 199 nW (10-2 Frank aW aW hW aL hW hW	31-7 838-16 36-29 21-155 5 at New 28-10) <i>Big Eas</i> Beamer 21-18 45-7 30-14 21-52 38-0 34-17 47-16	Syracuse Temple Virginia Orleans, La.) Texas At Champs Akron Boston College Rutgers Syracuse Temple Pittsburgh SW Louisiana
11/04 11/11 11/18 Sugar B (Dec. 3 1996 Coach: 9/07 9/14 9/21 9/28 10/12 10/26 11/02 11/09 11/16	hW nW1 aW VT 3 30wl 1, 199 nW (10-2 Frank aW aW hW hW hW hW hW aW	31-7 838-16 36-29 21-155 5 at New 28-10) <i>Big Eas</i> Beamer 21-18 45-7 30-14 21-52 38-0 34-17 47-16 35-14 21-7	Syracuse Temple Virginia Orleans, La.) Texas Akron Boston College Rutgers Syracuse Temple Pittsburgh SW Louisiana East Carolina Miami (Fla.)
11/04 11/11 11/18 Sugar B (Dec. 3 1996 Coach: 9/07 9/14 9/21 9/28 10/12 10/26 11/02 11/09 11/16 11/23	hW nW1 aW VT 3 30wl 11, 199 nW (10-2 Frank aW hW hW hW hW hW hW hW hW	31-7 838-16 36-29 21-155 5 at New 28-10) <i>Big Eas</i> Beamer 21-18 45-7 30-14 21-52 38-0 34-17 35-14 21-7 31-14	Syracuse Temple Virginia Orleans, La.) Texas at Champs Akron Boston College Rutgers Syracuse Temple Pittsburgh SW Louisiana East Carolina Miami (Fla.) West Virginia
11/04 11/11 11/18 Sugar B (Dec. 3 1996 Coach: 9/07 9/14 9/21 9/28 10/12 10/26 11/02 11/09 11/16	hW nW1 aW VT 3 30wl 11, 199 nW (10-2 Frank aW hW hW hW hW hW hW hW hW	31-7 838-16 36-29 21-155 5 at New 28-10) Big Eas Beamer 21-18 45-7 30-14 21-52 38-0 34-17 47-16 35-14 21-7 31-14 26-9	Syracuse Temple Virginia Orleans, La.) Texas Akron Boston College Rutgers Syracuse Temple Pittsburgh SW Louisiana East Carolina Miami (Fla.)
11/04 11/11 11/18 Sugar If (Dec. 3 1996 Coach: 9/07 9/14 9/21 9/28 10/12 10/26 11/02 11/09 11/16	hW nW1 aW VT 3 Bowl 1, 1999 nW (10-2 Frank aW aW hW hW hW hW hW hW hW hW t 3	31-7 838-16 36-29 21-155 5 at New 28-10) <i>Big Eas</i> Beamer 21-18 45-7 30-14 21-52 38-0 34-17 35-14 21-7 31-14	Syracuse Temple Virginia Orleans, La.) Texas at Champs Akron Boston College Rutgers Syracuse Temple Pittsburgh SW Louisiana East Carolina Miami (Fla.) West Virginia
11/04 11/11 11/18 Sugar Ir (Dec. 3 9/07 9/14 9/21 9/28 10/12 11/02 11/02 11/02 11/02 11/02 11/12 11/29 Orange	hW nW1 aW VT 3 Bowl 1, 199 nW (10-2 Frank aW aW hW hW hW hW hW hW hW hW hW hW hW hW	31-7 838-16 36-29 21-155 5 at New 28-10) <i>Big Eos</i> Beamer 21-18 45-7 30-14 21-52 38-0 34-17 47-16 35-14 21-7 31-14 26-9 49-168	Syracuse Temple Virginia Orleans, La.) Texas At Champs Akron Boston College Rutgers Syracuse Temple Pittsburgh SW Louisiana East Carolina Miami (Fla.) West Virginia Virginia
11/04 11/11 11/18 Sugar Ir (Dec. 3 9/07 9/14 9/21 9/28 10/12 11/02 11/02 11/02 11/02 11/02 11/12 11/29 Orange	hW nW1 aW VT 3 Bowl 1, 199 nW (10-2 Frank aW aW hW hW hW hW hW hW hW hW hW hW hW hW	31-7 838-16 36-29 21-155 5 at Newe 28-10) Big Eas Beamer 21:18 45-7 30-14 21:52 38-00 34:17 47-16 35-14 21:7 31:14 26-9 49-168 6 at Miai	Syracuse Temple Virginia Orleans, La.) Texas At Champs Akron Boston College Rutgers Syracuse Temple Pittsburgh SW Louisiana East Carolina Miami (Fla.) West Virginia
11/04 11/11 11/18 Sugar Ir (Dec. 3 9/07 9/14 9/21 9/28 10/12 11/02 11/02 11/02 11/02 11/02 11/12 11/29 Orange	hW nW1 aW VT 3 Bowl 1, 199 nW (10-2 Frank aW aW hW hW hW hW hW hW hW hW hW hW hW hW	31-7 838-16 36-29 21-155 5 at New 28-10) <i>Big Eos</i> Beamer 21-18 45-7 30-14 21-52 38-0 34-17 47-16 35-14 21-7 31-14 26-9 49-168	Syracuse Temple Virginia Orleans, La.) Texas At Champs Akron Boston College Rutgers Syracuse Temple Pittsburgh SW Louisiana East Carolina Miami (Fla.) West Virginia Virginia
11/04 11/11 11/18 Sugar Ir (Dec. 3 9/07 9/14 9/21 9/28 10/12 11/02 11/02 11/02 11/02 11/02 11/12 11/29 Orange	hW nW1 aW VT 3 30wl 1, 199 nW (10-2 Frank aW hW hW hW hW hW hW hW hW hW hW hW hW hW	31-7 838-16 36-29 21-155 5 at Newe 28-10) Big Eas Beamer 21:18 45-7 30-14 21:52 38-00 34:17 47-16 35-14 21:7 31:14 26-9 49-168 6 at Miai	Syracuse Temple Virginia Orleans, La.) Texas At Champs Akron Boston College Rutgers Syracuse Temple Pittsburgh SW Louisiana East Carolina Miami (Fla.) West Virginia
11/04 11/11 11/18 Sugar If (Dec. 3 9/07 9/21 10/12 10/12 10/26 11/02 11/09 11/16 11/23 11/29 Orange (Dec. 3	hW nW1 aW VT 3 30wl 1, 199 nW (10-2 Frank aW hW hW hW hW hW hW hW hW hW hW hW hW hW	31-7 838-16 36-29 21-155 5 at Newe 28-10) Big Eas Beamer 21:18 45-7 30-14 21:52 38-00 34:17 47-16 35-14 21:7 31:14 26-9 49-168 6 at Miai	Syracuse Temple Virginia Orleans, La.) Texas At Champs Akron Boston College Rutgers Syracuse Temple Pittsburgh SW Louisiana East Carolina Miami (Fla.) West Virginia
11/04 11/11 11/18 Sugar If (Dec. 3 1996 Coach: 9/07 9/14 9/21 9/28 10/12 11/09 11/16 11/29 11/12 0range (Dec. 3 1997	hW nW1 aW VT 3 30wl 1, 199 nW (10-2 Frank aW aW hW hW hW hW hW hW hW hW hW hW hW hW hW	31-7 838-16 36-29 21-155 5 at New 28-10) <i>Big Eass</i> Beamer 21-18 45-7 30-14 21-52 38-0 34-17 47-16 35-14 21-71 31-14 26-9 49-168 6 at Miai 21-41	Syracuse Temple Virginia Orleans, La.) Texas At Champs Akron Boston College Rutgers Syracuse Temple Pittsburgh SW Louisiana East Carolina Miami (Fla.) West Virginia
11/04 11/11 11/18 Sugar Ir (Dec. 3 1996 Coach: 10/22 11/09 11/16 11/23 11/29 Orange (Dec. 3	hW nW1 aW VT 3 30wl 1, 199 nW (10-2 Frank aW aW hW hW hW hW hW hW hW hW hW hW hW tT 3 2 Bowl 1, 199 nL (7-5) Frank	31-7 838-16 36-29 21-155 5 at New 28-10) <i>Big East</i> Beamer 21-18 8-27 30-14 21-52 38-0 34-17 47-16 35-14 21-7 31-14 26-9 49-168 6 at Mial 21-41 Beamer	Syracuse Temple Virginia Orleans, La.) Texas Akron Boston College Rutgers Syracuse Temple Pittsburgh SW Louisiana East Carolina Miami (Fla.) West Virginia Virginia mi, Fla.) Nebraska
11/04 11/11 11/18 Sugar I (Dec. 3 9/07 9/14 9/21 9/28 10/26 11/02 11/04	hW nW1 aW VT 33 30wl 1, 199 nW (10-2 Frank aW hW hW hW hW hW hW hW hW hW hW tT 3 8 Bowl 1, 199 nL ((7-5)) Frank	31-7 838-16 36-29 21-155 5 at New 28-10) <i>Big Eos</i> 8eamer 21-18 45-7 30-14 21-52 38-0 34-17 47-16 35-14 21-7 31-14 26-9 49-168 6 at Miai 21-41 Beamer 59-19	Syracuse Temple Virginia Orleans, La.) Texas Akron Boston College Rutgers Syracuse Temple Pittsburgh SW Louisiana East Carolina Miami (Fla.) West Virginia Virginia mi, Fla.) Nebraska Rutgers
11/04 11/11 11/18 Sugar Ir (Dec. 3 1996 Coach: 10/22 11/09 11/16 11/23 11/29 Orange (Dec. 3	hW nW1 aW vT 33 30wl 11, 199 nW (10-2 Frank aW hW hW hW hW hW hW hW hW hW tT 3 8 Bowl 1, 199 nL (7-5) Frank	31-7 838-16 36-29 21-155 5 at New 28-10) <i>Big East</i> Beamer 21-18 8-27 30-14 21-52 38-0 34-17 47-16 35-14 21-7 31-14 26-9 49-168 6 at Mial 21-41 Beamer	Syracuse Temple Virginia Orleans, La.) Texas Akron Boston College Rutgers Syracuse Temple Pittsburgh SW Louisiana East Carolina Miami (Fla.) West Virginia Virginia mi, Fla.) Nebraska
11/04 11/11 11/18 Sugar I (Dec. 3 9/07 9/14 9/21 9/28 10/26 11/02 11/04	hW nW1 aW VT 33 30wl 1, 199 nW (10-2 Frank aW hW hW hW hW hW hW hW hW hW hW tT 3 8 Bowl 1, 199 nL ((7-5)) Frank	31-7 838-16 36-29 21-155 5 at New 28-10) <i>Big Eos</i> 8eamer 21-18 45-7 30-14 21-52 38-0 34-17 47-16 35-14 21-7 31-14 26-9 49-168 6 at Miai 21-41 Beamer 59-19	Syracuse Temple Virginia Orleans, La.) Texas Akron Boston College Rutgers Syracuse Temple Pittsburgh SW Louisiana East Carolina Miami (Fla.) West Virginia Virginia mi, Fla.) Nebraska Rutgers
11/04 11/11 11/18 Sugar If (Dec. 3 1996 Coach: 9/07 9/14 9/21 9/28 10/12 10/26 11/02 11/04 111	hW nW1 aW vT 33 30wl 11, 199 nW (10-2 Frank aW hW hW hW hW hW hW hW hW hW tT 3 8 Bowl 1, 199 nL (7-5) Frank	31-7 838-16 36-29 21-155 5 at Newe 28-10) <i>Big Eas</i> 28-10) <i>Big </i>	Syracuse Temple Virginia Orleans, La.) Texas Akron Boston College Rutgers Syracuse Temple Pittsburgh SW Louisiana East Carolina Miami (Fla.) West Virginia Virginia mi, Fla.) Nebraska Rutgers Syracuse
11/04 11/11 11/18 Sugar If (Dec. 3 1996 Coach: 9/07 9/14 9/21 9/28 10/12 11/09 11/16 11/23 11/29 0range (Dec. 3 11/29 7 Coach: 8/30 9/13 9/20 9/27	hW nW1 aW 073 30wl 1, 199 nW (10-2 Frank aW hW hW hW hW hW hW hW hW hW hW tT 3 8 Bowl 1, 199 nL (7-5) Frank aW hW hW tT 3 8 Bowl hW hW hW hW hW hW hW hW hW hW hW hW hW	31-7 838-16 36-29 21-155 5 at New 28-10) <i>Big East</i> 86 Beamer 21-18 45-7 30-14 21-52 38-0 34-17 47-16 35-14 21-71 31-14 26-9 49-168 6 at Miai 21-41 86 amer 59-19 31-3 22-313 50-0	Syracuse Temple Virginia Orleans, La.) Texas Akron Boston College Rutgers Syracuse Temple Pittsburgh SW Louisiana East Carolina Miami (Fla.) West Virginia Virginia mi, Fla.) Nebraska
11/04 11/11 11/18 Sugar If (Dec. 3 9/07 9/14 9/21 9/28 10/12 11/02 11/02 11/02 11/02 11/02 11/29 0range (Dec. 3 9/03 9/13 9/20 9/27 10/04	hW nW1 aW vT 3 30vl 1, 199 nW (10-22 Frank aW hW hW hW hW hW hW hW hW hW hW t1, 199 nL (7-5) Frank aW hW hW hW hW	31-7 838-16 36-29 21-155 5 at New 28-10) <i>Big East</i> Beamer 21-18 86-27 30-14 21-52 38-0 38-0 38-0 38-0 38-0 38-0 38-0 38-0	Syracuse Temple Virginia Orleans, La.) Texas Akron Boston College Rutgers Syracuse Temple Pittsburgh SW Louisiana East Carolina Miami (Fla.) West Virginia Virginia mi, Fla.) Nebraska Rutgers Syracuse Temple Arkansa State Miami (Ohio)
11/04 11/11 11/18 Sugar Ir (Dec. 3 9/07 9/14 9/21 9/27 10/26 11/02 11/02 11/02 11/02 11/02 11/02 11/02 11/02 11/02 11/02 11/02 0range (Dec. 3 9/13 9/27 10/04 10/11	hW nW1 aW nW1 aW vT 3 30wl 1, 1999 nW (10-22 Frank aW hW hW hW hW hW hW hW hW hW hW hW hW hW	31-7 838-16 36-29 21-155 5 at New 28-10) <i>Big Eas</i> Beamer 21-18 45-7 30-14 21-52 38-0 33-17 47-16 35-14 21-7 31-14 21-7 31-14 21-7 31-14 21-68 6 at Mial 21-41 Beamer 59-19 31-3 23-13 23-13 23-13 35-00 17-24 17-7	Syracuse Temple Virginia Orleans, La.) Texas Akron Boston College Rutgers Syracuse Temple Pittsburgh SW Louisiana East Carolina Miami (Fla.) West Virginia Virginia mi, Fla.) Nebraska Rutgers Syracuse Temple Arkansas State Miami (Ohio) Boston College
11/04 11/11 11/18 Sugar If (Dec. 3 9/07 9/14 9/21 9/28 10/26 11/02 11/02 11/02 11/02 11/02 11/02 11/02 0range (Dec. 3 9/13 9/27 9/27 10/04 10/11 10/25	hW nW1 aW VT 3 300wl 1, 1999 nW (10-22 Frank aW hW hW hW hW hW hW hW hW hW hW hW hW hW	31-7 838-16 36-29 21-155 5 at New 28-10) <i>Big Eas</i> Beamer 245-7 30-14 21-52 38-00 34-17 47-16 35-14 21-7 31-14 22-7 31-17 31-14 22-7 31-17 32-17 31-17 32-17 31-1	Syracuse Temple Virginia Orleans, La.) Texas Akron Boston College Rutgers Syracuse Temple Pittsburgh SW Louisiana East Carolina Miami (Fla.) West Virginia Virginia mi, Fla.) Nebraska Rutgers Syracuse Temple Arkansas State Miami (Ohio) Boston College West Virginia
11/04 11/11 11/18 Sugar Ir (Dec. 3 9/07 9/14 9/21 9/27 10/26 11/02 11/02 11/02 11/02 11/02 11/02 11/02 11/02 11/02 11/02 0range (Dec. 3 9/13 9/27 10/04 10/26 10/24 10/2	hW nW1 aW nW1 aW vT 3 30wl 1, 1999 nW (10-22 Frank aW hW hW hW hW hW hW hW hW hW hW hW hW hW	31-7 838-16 36-29 21-155 5 at New 28-10) <i>Big Eas</i> Beamer 21-18 45-7 30-14 21-52 38-0 33-17 47-16 35-14 21-7 31-14 21-7 31-14 21-7 31-14 21-68 6 at Mial 21-41 Beamer 59-19 31-3 23-13 23-13 23-13 35-00 17-24 17-7	Syracuse Temple Virginia Orleans, La.) Texas Akron Boston College Rutgers Syracuse Temple Pittsburgh SW Louisiana East Carolina Miami (Fla.) West Virginia Virginia mi, Fla.) Nebraska Rutgers Syracuse Temple Arkansas State Miami (Ohio) Boston College
11/04 11/11 11/18 Sugar If (Dec. 3 9/07 9/14 9/21 9/28 10/26 11/02 11/02 11/02 11/02 11/02 11/02 11/02 0range (Dec. 3 9/13 9/27 9/27 10/04 10/11 10/25	hW nW1 aW VT 3 300wl 1, 1999 nW (10-22 Frank aW hW hW hW hW hW hW hW hW hW hW hW hW hW	31-7 838-16 36-29 21-155 5 at New 28-10) <i>Big Eas</i> Beamer 245-7 30-14 21-52 38-00 34-17 47-16 35-14 21-7 31-14 22-7 31-17 31-14 22-7 31-17 32-17 31-17 32-17 31-1	Syracuse Temple Virginia Orleans, La.) Texas Akron Boston College Rutgers Syracuse Temple Pittsburgh SW Louisiana East Carolina Miami (Fla.) West Virginia Virginia mi, Fla.) Nebraska Rutgers Syracuse Temple Arkansas State Miami (Ohio) Boston College West Virginia
11/04 11/11 11/18 Sugar If (Dec. 3 1996 Coach: 9/07 9/14 9/21 9/28 10/12 11/02 11/02 11/02 11/02 11/02 11/29 11/20 Crange (Dec. 3 9/13 9/20 9/27 10/04 10/12 11/01 11/02	hW nW1 aW vT 3 30vl 1, 1999 nW (10-2 Frank aW aW hW hW hW hW hW hW hW hW hW hW tT 3 2 Bolul 1, 1999 nU (70-2 Frank aW hW hW hW hW hW hW hW hW hW hW hW hW hW	31-7 838-16 36-29 21-155 5 at New 28-10) <i>Big Eass</i> Bearner 21-18 45-7 30-14 21-52 38-0 34-17 47-16 35-14 21-51 42-15 31-14 21-51 49-168 6 at Miai 21-41 8 8 8 6 at Miai 21-41 8 8 9 49-168 6 at Miai 21-41 8 9-19 49-168 6 at Miai 21-17 17-10 31-12 31-12 35-14 21-12 35-14 35-14 21-12 35-14 35-14 21-12 35-14 35-14 35-14 21-14 35-14 35-14 21-14 35-14 21-14 35-14 35-14 21-14 35-14 35-14 21-14 35-15	Syracuse Temple Virginia Orleans, La.) Texas Akron Boston College Rutgers Syracuse Temple Pittsburgh SW Louisiana East Carolina Miami (Fla.) West Virginia Virginia Mi, Fla.) Nebraska Rutgers Syracuse Temple Arkansas State Miami (Ohio) Boston College West Virginia UAB Miami (Fla.)
11/04 11/11 11/18 Sugar If (Dec. 3 9/07 9/21 10/12 10/12 10/12 11/09 11/16 11/23 11/29 0range (Dec. 3 9/13 9/20 9/27 10/04 10/11 10/25 11/01	hW nW1 aW vT 3 30vl 1, 1999 nW (10-22 Frank aW aW hW hW hW hW hW hW hW hW hW hW tT 3 2 Bony 99 nL (7-5) Frank aW hW hW hW hW hW hW hW hW hW hW hW hW hW	31-7 838-16 36-29 21-155 5 at New 28-10) Big East 45-7 30-14 45-7 30-14 45-7 30-14 45-7 30-14 45-7 38-0 34-17 45-16 35-14 21-72 31-14 21-72 31-14 21-74 31-14 21-71 31-14 21-77 31-14 21-77 31-14 21-77 31-14 21-77 31-14 21-77 31-777 31-777 31-777 31-777 31-7777 31-7777 31-7777 31-7777 31-7777777777	Syracuse Temple Virginia Orleans, La.) Texas Akron Boston College Rutgers Syracuse Temple Pittsburgh SW Louisiana East Carolina Miami (Fla.) Nebraska mi, Fla.) Nebraska Rutgers Syracuse Temple Arkansas State Miami (Ohio) Boston College West Virginia UAB

			\ <i>l</i> ianiaia
11/29		20-34	Virginia
<u>.</u>		21-185	
Gator B		-+	and the start (
(Jd11. 1,	1998 1998	3-42	nville, Fla.) North Carolina
	IIL.	J-42	North Carolina
1998 ((9-3)		
		Beamer	
9/05	hW	38-3	East Carolina
9/12	aW	37-0	Clemson
9/19	aW	27-20	Miami (Fla.) (OT)
9/26	hW	27-7	Pittsburgh
10/08	aW	17-0	Boston College
10/17		24-28	Temple
.,	aW	41-0	UAB
· · ·	hW aL	27-13 26-28	West Virginia
	aL hW	47-7	Syracuse Rutgers
11/28		32-36	Virginia
11/20		43-142	VII BIIIIG
Music (
			nville, Tenn.)
	nW	38-7	Alabama
		Big East	Champs
		Beamer	
9/04	hW	47-0	James Madison
9/11	hW	31-10	UAB
9/23 10/02	hW aW	31-11 31-7	Clemson Virginia
	aW	58-20	Rutgers
10/05		62-0	Syracuse
10/10	aW	30-17	Pittsburgh
11/06		22-20	West Virginia
	hW	43-10	Miami (Fla.)
11/20	aW	62-7	Temple
11/26	hW	38-14	Boston College
	VT /	FF 11C	
	VI 4	55-116	
Sugar B	lowl		
	lowl 2000	at New C	Drleans, La.)
	lowl		Drleans, La.) Florida State
	iowi 2000 nL	at New (29-46	Florida State
	iowi 2000 nL	at New C	Florida State
(Jan. 4,	iowl 2000 nL	at New (29-46	Florida State
(Jan. 4,	iowl 2000 nL (11-1)	at New (29-46 20(Florida State
(Jan. 4,	iowl 2000 nL (11-1) Frank	at New (29-46 20() Beamer	Florida State
(Jan. 4, 2000 Coach:	iowl 2000 nL (11-1)	at New (29-46 20(Florida State
(Jan. 4, 2000 Coach: 9/02	iowl 2000 nL (11-1) Frank hW	at New (29-46 20() Beamer 52-23	Florida State
(Jan. 4, 2000 Coach: 9/02 9/07 9/16	owl 2000 nL (11-1) Frank hW aW hW	at New (29-46 200 Beamer 52-23 45-28	Florida State OOs Akron East Carolina
(Jan. 4, 2000 Coach: 9/02 9/07 9/16 9/30	owl 2000 nL (11-1) Frank hW aW hW	at New (29-46 200 Beamer 52-23 45-28 49-0	Florida State DOS Akron East Carolina Rutgers Boston College Temple
(Jan. 4, 2000 Coach: 9/02 9/07 9/16 9/30 10/07 10/12	owl 2000 nL (11-1) Frank hW aW hW aW hW aW	at New (29-46 200 Beamer 52-23 45-28 49-0 48-34 35-13 48-20	Florida State DOS Akron East Carolina Rutgers Boston College Temple West Virginia
(Jan. 4, 2000 Coach: 9/02 9/07 9/16 9/30 10/07 10/12 10/21	owl 2000 nL (11-1) Frank hW aW hW aW hW aW	at New (29-46 200 Beamer 52-23 45-28 49-0 48-34 35-13 48-20 22-14	Florida State DOS Akron East Carolina Rutgers Boston College Temple West Virginia Syracuse
(Jan. 4, 2000 Coach: 9/02 9/07 9/16 9/30 10/07 10/12 10/21 10/28	owl 2000 nL (11-1) Frank hW aW hW aW hW aW hW	at New (29-46 200 Beamer 52-23 45-28 49-0 48-34 35-13 48-20 22-14 37-34	Florida State DOS Akron East Carolina Rutgers Boston College Temple West Virginia Syracuse Pittsburgh
(Jan. 4, 2000 Coach: 9/02 9/07 9/16 9/30 10/07 10/12 10/21 10/21 10/28 11/04	owl 2000 nL (11-1) Frank hW aW hW aW hW aW hW aW	at New (29-46 200 Beamer 52-23 45-28 49-0 48-34 35-13 48-20 22-14 37-34 21-41	Florida State DOS Akron East Carolina Rutgers Boston College Temple West Virginia Syracuse Pittsburgh Miami
(Jan. 4, 2000 Coach: 9/02 9/07 9/16 9/30 10/07 10/12 10/21 10/28 11/04 11/11	awl 2000 nL (11-1) Frank hW aW hW aW hW aW hW aW hW aL aW	at New (29-46 200 Beamer 52-23 45-28 49-0 48-34 35-13 48-20 22-14 37-34 21-41 44-21	Florida State DOS Akron East Carolina Rutgers Boston College Temple West Virginia Syracuse Pittsburgh Miami UCF
(Jan. 4, 2000 Coach: 9/02 9/07 9/16 9/30 10/07 10/12 10/21 10/21 10/28 11/04	owl 2000 nL (11-1) Frank hW aW hW aW hW aW hW aW hW aW hW aW	at New (29-46 200 200 8eamer 52-23 45-28 49-0 48-34 35-13 48-30 22-14 37-34 21-41 44-21 42-21	Florida State DOS Akron East Carolina Rutgers Boston College Temple West Virginia Syracuse Pittsburgh Miami
(Jan. 4, 20000 Coach: 9/02 9/07 9/16 9/30 10/07 10/12 10/21 10/28 11/04 11/11 11/25	awl 2000 nL (11-1) Frank hW aW hW aW hW aW hW aW hW aU aW hW yT 4	at New (29-46 200 Beamer 52-23 45-28 49-0 48-34 35-13 48-20 22-14 37-34 21-41 44-21	Florida State DOS Akron East Carolina Rutgers Boston College Temple West Virginia Syracuse Pittsburgh Miami UCF
(Jan. 4, 20000 Coach: 9/02 9/07 9/16 9/30 10/07 10/12 10/21 10/21 10/28 11/04 11/11 11/25 Gator B	awl 2000 nL (11-1) Frank hW aW hW aW hW aW hW aW hW aU aW hW aU aW hW 2L aW hW 2D 00 01 10 10 10 10 10 10 10 10 10 10 10	at New (2946 2946 2000) Beamer 52-23 45-28 48-34 48-34 48-34 48-34 22-14 37-34 48-20 22-14 37-34 44-21 44-21 43-249	Florida State DOS Akron East Carolina Rutgers Boston College Temple West Virginia Syracuse Pittsburgh Miami UCF Virginia
(Jan. 4, 20000 Coach: 9/02 9/07 9/16 9/30 10/07 10/12 10/21 10/21 10/28 11/04 11/11 11/25 Gator B	awl 2000 nL (11-1) Frank hW aW hW aW hW aW hW aW hW aW hW aV t 4 aW t t 4 y 1, 20 (11-1)	at New (29-46) 2000 Beamer 52-23 45-28 49-0 48-34 35-13 35-13 35-13 48-20 22-14 48-20 22-14 44-21 42-21 43-249 001 at Ja	Florida State DOS Akron East Carolina Rutgers Boston College Temple West Virginia Syracuse Pittsburgh Miami UCF Virginia
(Jan. 4, 20000 Coach: 9/02 9/07 9/16 9/30 10/07 10/12 10/21 10/21 10/28 11/04 11/11 11/25 Gator B	awl 2000 nL (11-1) Frank hW aW hW aW hW aW hW aW hW aW hW aV t 4 aW t t 4 y 1, 20 (11-1)	at New (29-46) 2000 Beamer 52-23 45-28 49-0 48-34 35-13 35-13 35-13 48-20 22-14 48-20 22-14 44-21 42-21 43-249 001 at Ja	Florida State DOS Akron East Carolina Rutgers Boston College Temple West Virginia Syracuse Pittsburgh Miami UCF Virginia
(Jan. 4, 20000 Coach: 9/02 9/07 9/16 9/30 10/07 10/12 10/21 10/21 10/28 11/04 11/11 11/25 Gator B	awl 2000 nL (11-1) Frank AW AW AW AW AW AW AW AW AW AW AW AW AW	at New (29-46 2000) Beamer 52-23 45-28 49-00 22-14 33-13 48-20 22-14 33-34 42-21 42-21 42-21 43-249 001 at Ja	Florida State DOS Akron East Carolina Rutgers Boston College Temple West Virginia Syracuse Pittsburgh Miami UCF Virginia
(Jan. 4, (Jan. 4, 9/02 9/02 9/07 9/16 9/30 10/07 10/12 10/21 10/21 10/22 10/21 10/23 Gator B (Januar 2000 0	awl 2000 nL Frank hW aW hW aW hW aW aW aW hW aW aW aW bW y 1, 20 nW (8-4)	at New (29-46 2000) Beamer 52-23 45-28 49-00 22-14 33-13 48-20 22-14 33-34 42-21 42-21 42-21 43-249 001 at Ja	Florida State DOS Akron East Carolina Rutgers Boston College Temple West Virginia Syracuse Pittsburgh Miami UCF Virginia
(Jan. 4, (Jan. 4, 9/02 9/02 9/07 9/16 9/30 10/07 10/12 10/21 10/21 10/22 10/21 10/23 Gator B (Januar 2000 0	awl awl bw awl bw awl bw awl bw awl bw awl bw awl bw awl bw awl bw awl bw awl bw awl bw bw awl bw bw awl bw bw bw bw bw bw bw bw bw bw bw bw bw	at New (29-46 200) Beamer 52-23 45-28 49-0 48-34 35-13 48-20 22-14 37-34 21-41 42-21 42-21 42-21 43-249 0001 at Ja	Florida State DOS Akron East Carolina Rutgers Boston College Temple West Virginia Syracuse Pittsburgh Miami UCF Virginia cksonville, Fla.) Clemson Connecticut
(Jan. 4, 2000 9/02 9/07 9/16 9/30 10/07 10/12 10/21 10/21 10/21 11/25 Gator B (Januar 2001 Coach: 9/01 9/08	awl awl bw awl bw awl bw awl bw awl bw awl bw awl bw awl bw awl bw awl bw awl bw awl bw bw awl bw bw awl bw bw bw bw bw bw bw bw bw bw bw bw bw	at New (29-46 200) Beamer 52-23 45-28 49-0 48-34 48-20 22-14 37-34 21-41 44-21 44-21 44-21 44-21 001 at Ja 41-20) Beamer	Florida State DOS Akron East Carolina Rutgers Boston College Temple West Virginia Syracuse Pittsburgh Miami UCF Virginia cksonville, Fla.) Clemson
(Jan. 4, 2000 Coach: 9/02 9/07 9/16 9/30 10/07 10/12 10/21 10/21 10/22 Gator B (Januar 2001 Coach: 9/04 9/05 9/05 9/16 9/30 11/11 11/25 Gator B (Januar 2001 0/27 9/16 9/30 9/16 9/30 10/07	awl 2000 nL (11-1) Frank hW aW hW hW aW hW hW hW hW hW hW hW hW hW hW hW hW hW	at New (29-46 200 B eamer 52-23 45-28 49-00 48-34 35-13 48-20 22-14 43-249 D 1 44-21 44-21 42-21 42-21 43-249 D B eamer 52-23 D D D D D D D D	Florida State DOs Akron East Carolina Rutgers Boston College Temple West Virginia Syracuse Pittsburgh Miami UCF Virginia cksonville, Fla.) Clemson Connecticut Western Michigan Rutgers
(Jan. 4, 20000 Coach: 9/02 9/07 9/16 9/30 10/07 10/12 10/21 10/21 10/22 10/07 10/12 10/07 10/12 10/07 10/12 10/07 10/12 10/07 10/07 10/02 0/16 10/07 10/07 10/07 10/07 10/02 0/2 0/2 0/2 0/2 0/2 0/2 0/2	awl 2000 nL (11-1; Frank hW aW hW hW aW hW hW aW hW hW aW hW hW aW hW hW aW hW hW aW hW hW aW hW hW aW hW hW aW hW hW aW hW hW aW hW hW aW hW hW aW hW hW aW hW hW hW hW hW hW hW hW hW hW hW hW hW	at New (29-46 200() Beamer 52-23 45-28 45-28 49-00 22-14 35-13 48-20 22-14 37-34 22-21 42-21 42-21 42-21 42-21 42-21 42-21 42-21 6 8eamer 52-10 01 at Ja 6 9 9 8eamer 52-23 52-22 52-23	Florida State DOS Akron East Carolina Rutgers Boston College Temple West Virginia Syracuse Pittsburgh Miami UCF Virginia cksonville, Fla.) Clemson Connecticut Western Michigan Rutgers UCF
(Jan. 4, 20000 Coach: 9/02 9/07 9/16 9/30 10/07 10/21 10/21 10/22 10/07 10/22 10/27	awl 2000 nL (11-1) Frank hW aW hW aM hW aW hW aM hW aM hW aM hW aM hW aM hW aM hW aM hW aM hW aM hW aM hW hW aM hW hW aM hW hW hW hW hW hW hW hW hW hW hW hW hW	at New (29-46 200) Beamer 52-23 45-28 49-0 22-14 35-13 48-20 22-14 43-21 43-249 001 at Ja 41-20 001 at Ja 41-20 Beamer 52-10 31-0 50-0 46-14 35-0	Florida State DOS Akron East Carolina Rutgers Boston College Temple West Virginia Syracuse Pittsburgh Miami UCF Virginia cksonville, Fla.) Clemson Connecticut Western Michigan Rutgers UCF West Virginia
(Jan. 4, (Jan. 4, 9/02 9/07 9/16 9/30 10/07 10/12 10/21 10/28 11/04 11/11 11/25 Gator B (Januar 2001 Coach: 9/02 9/29 9/29 10/07 9/28 11/04	awl 2000 nL (11-1] Frank hW aW hW aW hW aW hW aW hW aW hW aW hW aW hW aW hW aW hW aW hW aW hW aW hW bW aW hW hW aW hW hW aW hW hW aW hW hW aW hW hW aW hW hW aW hW hW aW hW hW aW hW hW aW hW hW aW hW hW aW hW hW aW hW hW aW hW hW hW aW hW hW aW hW hW aW hW hW hW aW hW hW hW aW hW hW hW aW hW hW hW hW hW hW hW hW hW hW hW hW hW	at New (29-46 200) Beamer 52-23 45-28 49-0 48-34 49-0 22-14 35-13 48-20 22-14 37-34 21-41 44-21 44-21 44-21 44-24 9 001 at Ja 41-20 0 8 Beamer 52-00 22-14 31-0 31-0 50-0 31-0 50-0 31-0 31-0 50-0 31-0 31-0 50-0 31-0 50-0 31-0 50-0 31-0 50-0 31-0 50-0 31-0 50-0 31-0 50-0 31-0 50-0 31-0 50-0 50-0 50-0 50-0 50-0 50-0 50-0 5	Florida State Florida State Cos Akron East Carolina Rutgers Boston College Temple West Virginia Syracuse Pittsburgh Miami UCF Virginia Cconnecticut Western Michigan Rutgers UCF West Virginia Boston College
(Jan. 4, (Jan. 4, 9/02 9/07 9/16 9/30 10/07 10/12 10/21 10/28 11/04 11/11 11/25 Gator B (Januar 20001 (Coach: 9/01 9/08 9/29 9/29 10/06 9/29 10/07 9/16 9/20 10/27 10/21 10/22 10/22 10/21 10/21 10/21 10/21 10/21 10/27 10/27	awl 2000 nL (11-1] Frank hW aW hW aW hW aW hW aW hW aW hW aW hW aW hW aW hW aW hW aW hW aW hW aW hW aW hW hW aW hW hW aW hW hW aW hW hW aW hW hW aW hW hW hW aW hW hW hW aW hW hW hW hW hW hW hW hW hW hW hW hW hW	at New (29-46 2000) Beamer 52-23 45-28 49-00 22-14 43-24 22-14 42-21 42-21 42-21 42-21 42-21 42-21 42-21 43-249 001 at Jabe 46-14 35-00 50-00 46-14 35-00 14-22	Florida State Florida State Cos Akron East Carolina Rutgers Boston College Temple West Virginia Syracuse Pittsburgh Miami UCF Virginia Connecticut Western Michigan Rutgers UCF West Virginia Boston College Syracuse
(Jan. 4, (Jan. 4, 9/02 9/07 9/16 9/30 10/07 10/12 10/21 10/21 10/21 10/22 Gator B (Januar 2001 (Coach: 9/02 9/16 9/30 10/07 10/07 10/07 10/07 11/03	awi constants consta	at New (29-46 2000) Beamer 52-23 45-28 49-00 48-34 35-13 48-20 22-14 43-24 22-14 42-21 44-21 42-21 43-249 001 at Ja 42-20 52-10 5	Florida State POS Akron East Carolina Rutgers Boston College Temple West Virginia Syracuse Pittsburgh Miami UCF Virginia cksonville, Fla.) Clemson Connecticut Western Michigan Rutgers UCF West Virginia Boston College Syracuse Pittsburgh
(Jan. 4, (Jan. 4, 9/02 9/07 9/16 9/30 10/07 10/12 10/21 10/21 10/21 10/22 11/04 Gator B (Januar 2001 6 Gator B 9/22 9/29 10/06 10/07 11/03 10/07 11/03 11/04 10/27 11/03 11/04 10/27 11/03 11/04 10/27 11/03 11/04 10/27 11/04 10/27	awl 2000 nL (11-1; Frank hW aW hW hW aW hW hW aW hW aW hW aW hW aW hW aV aW hW aW hW aW hW aW hW hW aW hW hW aW hW hW aW hW hW aW hW hW aW hW hW aW hW hW aW hW hW hW aW hW hW hW aW hW hW hW hW hW hW hW hW hW hW hW hW hW	at New (29-46 2000) Beamer 52-23 45-28 45-28 49-00 22-14 33-13 48-20 22-14 42-21 42-21 42-21 42-21 42-21 42-21 42-21 42-21 42-21 43-249 001 at Ja 8eamer 52-10 31-0 50-0 46-14 35-0 34-20 14-22 7-38 35-0	Florida State DOS Akron East Carolina Rutgers Boston College Temple West Virginia Syracuse Pittsburgh Miami UCF Virginia cksonville, Fla.) Clemson Connecticut Western Michigan Rutgers UCF West Virginia Boston College Syracuse Pittsburgh Temple
(Jan. 4, (Jan. 4, 9/02 9/07 9/16 9/30 10/07 10/22 10/21 10/22 10/21 10/22 10/27 10/23 Gator B (Januar 2001 G Coach: 9/01 9/08 9/22 9/29 10/06 10/13 10/27 11/03 11/10 11/17	awl cond c	at New (29-46 200) Beamer 52-23 45-28 49-00 22-14 35-13 48-20 22-14 37-34 21-41 42-21 42-21 42-21 42-21 42-21 42-21 42-21 42-21 43-249 001 at Ja 41-20 001 at Ja 46-14 35-0 31-0 1 42-21 35-0 31-17	Florida State Florida State Cons Akron East Carolina Rutgers Boston College Temple West Virginia Syracuse Pittsburgh Miami UCF Virginia Connecticut Western Michigan Rutgers UCF West Virginia Boston College Syracuse Pittsburgh Temple Virginia
(Jan. 4, (Jan. 4, 9/02 9/07 9/16 9/30 10/07 10/12 10/21 10/21 10/21 10/22 11/04 Gator B (Januar 2001 6 Gator B 9/22 9/29 10/06 10/07 11/03 10/07 11/03 11/04 10/27 11/03 11/04 10/27 11/03 11/04 10/27 11/03 11/04 10/27 11/04 10/27	awl 2000 nL (11-1; Frank hW aW hW aW hW aW hW aW hW aW hW aW hW aW hW aW hW aW hW aW hW aW hW aW hW aW hW hW aW hW hW aW hW hW aW hW hW aW hW hW hW aW hW hW hW hW hW hW hW hW hW hW hW hW hW	at New (29-46 200) Beamer 52-23 45-28 49-0 48-34 49-0 22-14 35-13 48-20 22-14 37-34 21-41 44-21 44-21 44-21 44-21 44-24 9 001 at Ja 41-20 00 8 6 8 6 9 7-38 8 9 00 46-14 31-0 9 8 9 9 9 9 9 9 9 9 9 9 9 9 9 9 9 9 9	Florida State DOS Akron East Carolina Rutgers Boston College Temple West Virginia Syracuse Pittsburgh Miami UCF Virginia cksonville, Fla.) Clemson Connecticut Western Michigan Rutgers UCF West Virginia Boston College Syracuse Pittsburgh Temple
(Jan. 4, (Jan. 4, 9/02 9/07 9/16 9/30 10/07 10/07 10/07 10/07 10/07 10/07 10/07 10/07 10/07 11/12 Gator B (Januar 2001 (Januar 9/02 9/29 9/29 9/29 9/29 10/06 10/13 10/27 11/03 10/27 11/03	awl 2000 nL (11-1; Frank hW aW hW aW hW aW hW aW hW aW hW aW hW aW hW aW hW aW hW aW hW aW hW aW hW aW hW aW hW aW hW hW aW hW aW hW aW aW hW aW aW hW aW aW hW aW aW hW aW aW aW aW aW aW aW aW aW aW aW aW aW	at New (29-46 200) Beamer 52-23 45-28 49-00 22-14 35-13 48-20 22-14 37-34 21-41 42-21 42-21 42-21 42-21 42-21 42-21 42-21 42-21 43-249 001 at Ja 41-20 001 at Ja 46-14 35-0 31-0 1 42-21 35-0 31-17	Florida State Florida State Cons Akron East Carolina Rutgers Boston College Temple West Virginia Syracuse Pittsburgh Miami UCF Virginia Connecticut Western Michigan Rutgers UCF West Virginia Boston College Syracuse Pittsburgh Temple Virginia
(Jan. 4, (Jan. 4, 9/02 9/07 9/16 9/30 10/07 10/12 10/21 10/21 10/21 10/21 10/25 Gator B (Januar 2001 10/11 11/11 11/25 Gator B 9/08 9/22 9/29 9/29 10/06 10/12 10/27 11/03 11/10 10/27 11/03 11/10 Gator B 10/27 11/03 11/10 Gator B 10/27 11/03 11/10 10/27	awi 2000 nL 2000 nL (11-1; Frank hW aW hW aW hW hW aW hW hW aW hW hW aW hW hW aW hW the aW hW the aW hW hW hW aW hW hW hW hW aW hW hW the aW hW hW the aC the aW the aC the aW the aW the aC the aW the aW the aW the aC the aW the aC the aW the aC the aW the aC the aW the aW the aW the aW the aW the aW the aW the aC the aW the aC the aW the aC the aW the aC the aW the aC the aW the aC the the aC C AC the C C AC C C C AC C C C C C C C AC C C C AC C C C AC C C C C C C C C	at New (29-46 29-46 2000 Beamer 52-23 45-28 49-00 48-34 35-13 48-20 22-14 43-24 22-14 42-21 44-21 42-21 42-21 42-21 43-249 001 at Ja 42-20 52-10 31-07 59-147	Florida State Florida State Cons Akron East Carolina Rutgers Boston College Temple West Virginia Syracuse Pittsburgh Miami UCF Virginia Connecticut Western Michigan Rutgers UCF West Virginia Boston College Syracuse Pittsburgh Temple Virginia

2002	(10-4	4)	
Coach:	Frank	Beamer	
8/25	hW	63-7	Arkansas State
9/01	hW	26-8	LSU
9/12	hW	47-21	Marshall
9/21 9/28	aW aW	13-3	Texas A&M Western Michigan
9/28 10/10	aW	30-0 28-23	Boston College
10/10		35-14	Rutgers
10/26		20-10	Temple
11/02		21-28	Pittsburgh
11/09	aL	42-50	Syracuse (3OT)
11/20	hL	18-21	West Virginia
11/30		21-9	Virginia
12/07		45-56	Miami
San Fra			
(Dec. 3			Francisco, Calif.)
		29-263	Air Force
	VI 4	25 205	
2003	(8-5))	
		Beamer	
8/31	hW	49-28	UCF
9/06	hW	43-0	James Madison
9/18	hW	35-19	Texas A&M
9/27	hW	47-13	Connecticut
10/04 10/11	aW hW	48-22 51-7	Rutgers Syracuse
10/11	aL	7-28	West Virginia
11/01		31-7	Miami
11/08		28-31	Pittsburgh
11/15		24-23	Temple (OT)
11/22		27-34	Boston College
11/29	aL	21-35	Virginia
Insight			
(Dec. 2			enix, Ariz.)
	nL	49-52 60-299	California
	VI 4	00-299	
2004	(10-3	3) ACC C	hamps
		Beamer	
8/28		13-24	Southern Cal
9/11	hW	63-0	Western Michigan
9/18 9/25	hW hL	41-17 16-17	Duke N.C. State
10/02	h\M	19-17	West Virginia
10/02		17-10	Wake Forest
10/16		62-0	Florida A&M
10/28		34-20	Georgia Tech
11/06	aW	27-24	North Carolina
11/18	hW	55-6	Maryland
	hW	24-10	Virginia
		16-10	Miami
Sugar E		at Now C)rleans, La.)
(Jan. 5,	nL		Auburn
		00-167	
		-	
2005			
		Beamer	N.O. CL -
9/04	aW aW	20-16	N.C. State Duke
9/10		45-0	Ohio
9/17 9/24	hW hW	45-0 51-7	Georgia Tech
10/01	aW	34-17	West Virginia
10/01		41-14	Marshall
10/20		28-9	Maryland
10/27	hW	30-10	Boston College
11/05 11/19	hL	7-27	Miami
		52-14	Virginia
11/26		30-3	North Carolina
		22-27	Florida State
Gator E		at lackes	nville, Fla.)
(Jall. 2,		35-24	Louisville
		40-168	Louisville
2006			
Coach: 9/02		Beamer 38-0	Northeastern
9/02 0/00	hW	38-0 35-10	North Carolina

2015 VIRGINIA TECH FOOTBALL

9/09 aW 35-10 North Carolina

9/16	hW	36-0	Duke
9/23	hW	29-13	Cincinnati
9/30		27-38	Georgia Tech
10/12 10/21	aL	3-22	Boston College
10/21	hW	36-6	Southern Miss
10/26			Clemson
11/04	aW	17-10 23-0	Miami
11/11	hW	23-0	
11/18		27-6	Wake Forest
11/25			Virginia
Chick-f	il-A Bo	wl	
(Dec. 3	'	6 at Atla	, ,
			Georgia
	VT 3	36-143	
) ACC Ch	amps
		Beamer	
.,.			East Carolina
9/08	aL	7-48	
9/15 9/22	hW hW	28-7	Ohio William & Mary
9/22	hW	44-3	William & Mary
9/29	hW	17-10	North Carolina Clemson
10/06	aW	41-23	Clemson
		43-14	
10/25	hL	10-14	Boston College Georgia Tech
11/01	aW	27-3	Georgia Tech
11/10	hW	40-21	Florida State
11/17	hW	44-14	Miami Virginia
			Boston College
Orange			
(Jan. 3,		at Miami	
		21-24	Kansas
	VI 4	02-225	
	(10	•• •••	
		 ACC C Beamer 	namps
8/30			Fact Carolina
'	hL9	22-27	East Carolina Furman
9/06	hW		Georgia Tech
0/20	11VV	20-17	North Carolina
9/20 9/27	d VV	20-1/	North Carolina Nebraska
3/2/ 10/04	d VV hW/	33-30 27-12	Western Kentucky
10/04	11VV	27-13	Western Kentucky
10/18	aL	23-28	Boston College Florida State
10/25	dL	20-30	FIUITUA SLALE

11/06 hW 23-13 Maryland 11/13 aL 14-16 Miami 11/22 hW 14-3 Duke 11/29 hW 17-14 Virginia

(Jan. 1, 2009 at Miami, Fla.)

VT 309-234

Orange Bowl

12/06 nW27 30-12 Boston College

nW 20-7 Cincinnati

2009	(10-3	Z)	
		Beamer	
9/05	nL26		Alabama
9/12	hW	52-10	
9/19	hW	16-15	Nebraska
9/26	hW	31-7	Miami
10/03	aW	34-26	
10/10	hW	48-14	Boston College
10/17	aL	23-28	
10/29	hL	17-20	0
11/05	aW	16-3	
	aW	36-9	Maryland
, 11/21	hW	38-10	,
, 11/28		42-13	Virginia
Chick-fi		wl	0
(Dec. 3	1, 200	9 at Atlan	ta, Ga.)
	nW	37-14	
	VT	414-203	
		201	0-
		201	Us
2010	(11-3)	ACC Cha	mps
		Beamer	
9/06	nL24		Boise State
9/11	hL	16-21	James Madison
9/18	hW	49-27	East Carolina
9/25	aW	19-0	Boston College
10/02	aW	41-30	NC State
10/09	hW	45-21	Central Michigar
10/16	hW	52-21	Wake Forest
10/23	hW	44-7	Duke
11/04	hW	28-21	Georgia Tech
11/13	aW	26-10	North Carolina
11/20	aW	31-17	Miami
11/27	hW	37-7	Virginia
12/04	nW9	44-33	Florida State
Orange			
(Jan. 3,			Gardens, Fla.)
	nL	12-40	Stanford
	VT	474-288	
2011	11 71		
2011 (Beamer	
9/03	hW	66-13	Appalachian St.
9/10	aW	17-10	East Carolina
9/10 9/17	hW	26-7	Arkansas State
9/24	aW	30-10	Marshall
10/01	hL	3-23	Clemson
10/01	hW	38-35	Miami
10/08	aW	38-17	Wake Forest
10/15	hW		Boston College
10/22	-14/	30-14	Dula

2012 (7-6)	
------------	--

2012 (,, 0,		
Coach:	Frank I	Beamer	
9/01	hW	20-17	Georgia Tech (OT)
9/08	hW	42-7	Austin Peay
9/15	aL	17-35	Pittsburgh
9/22	hW	37-0	Bowling Green
9/29	nL24	24-27	Cincinnati
10/06	aL	34-48	North Carolina
10/13	hW	41-20	Duke
10/20	aL	17-38	Clemson
11/01	aL	12-30	Miami
11/08	hL	22-28	Florida State
11/17	aW	30-23	Boston College (OT)
11/24	hW	17-14	Virginia
Russell	Athleti	ic Bowl	
(Dec. 28	3, 2012	at Orlar	ido, Fla.)
	nW	13-10	Rutgers (OT)
	VT 32	26-297	

2013 (8-5)			
Coach: Frank Beamer				
8/31	nL26	10-35	Alabama	
9/07	hW	45-3	Western Carolina	
9/14	aW	15-10	East Carolina	
9/21	hW	29-21	Marshall (30T)	
	aW	17-10	Georgia Tech	
10/05		27-17	North Carolina	
10/12	hW	19-9	Pittsburgh	
10/26	hL	10-13	Duke	
11/02	aL	27-34	Boston College	
11/09	aW	42-24	Miami	
11/16	hL	24-27	Maryland (OT)	
11/30	aW	16-6	Virginia	
Hyunda	i Sun B	Bowl		
(Dec. 31	L, 2013	3 at El Pa	so, Texas)	
	nL	12-42	UCLA	
	VT 29	93-251		
2014 (7	-6)			
Coach: F	rank B	eamer		
8/30	hW	34-9	William & Mary	
9/06	aW	35-21	Ohio State	
9/13	hL	21-28	East Carolina	
9/20	hL	24-27	Georgia Tech	
9/27	hW	35-17	Western Michigan	
10/04	aW	34-17	North Carolina	
10/16	aL	16-21	Pittsburgh	
10/23	hL	6-30	Miami	
11/01	hL	31-33	Boston College	
11/15	aW	17-16	Duke	
11/22	aL	3-6	Wake Forest (2ot)	
11/28	hW	24-20	Virginia	
Military	Bowl			
(Dec. 27	, 2014	at Annap	olis, Md.)	
	nW	33-17	Cincinnati	
	VT 3	313-262		



COACHING RECORDS

(Listed in order of number of victories)

	ears	w	L	т	Pct.	Years
Frank Beamer	28	231	115	2	.667	1987-
Bill Dooley	9	+64	37	1	.632	1978-86
Jerry Claiborne	10	61	39	2	.608	1961-70
Frank Moseley	10	54	42	4	.560	1951-60
H.B. Redd	9	43	37	8	.534	1932-40
Branch Bocock	6	34	14	2	.680	1909-10
						1912-15
Ben Cubbage	5	30	12	6	.688	1921-25
Andy Gustafson	4	22	13	1	.625	1926-29
Jimmy Sharpe	4	21	22	1	.489	1974-77
Charles Bernier	3	18	6	1	.740	1917-19
C.P. Miles	2	14	3	2	.737	1905-06
James Kitts	3	13	13	3	.500	1941
						1946-47
Charlie Coffey	3	12	20	1	.379	1971-73
A.C. Jones	2	9	4	1	.679	1895-96
H.M. McEver §	2	9	8	1	.528	1942, '45
O.E. Neale	2	8	7	3	.528	1930-31
C.R. Williams	1	7	2	0	.778	1907
Jack Ingersell	1	7	2	0	.778	1916
A.B. Morrison, Jr.	. 1	6	1	0	.857	1901
L.W. Reiss	1	6	1	2	.778	1911
C.A. Lueder	1	5	1	0	.833	1903
Charles Firth	1	5	2	0	.714	1897
John C. O'Connei	r 1	5	3	0	.625	1904
R.M. Brown	1	5	4	0	.556	1908
J.A. Massie	1	4	1	0	.800	1894
James Morrison	1	4	1	0	.800	1899
Stanley Sutton	1	4	6	0	.400	1920
J.L. Ingles	1	3	2	0	.600	1898
R.R. Brown	1	3	2	1	.583	1902
Dr. Davis	1	3	3	1	.500	1900
E.A. Smyth	2	1	3	0	.250	1892-93
Robert McNeish	3	1	25	3	.086	1948-50
<i>†</i> Includes a forfeit by Temple during the 1986 season.						

t Includes a forfeit by Temple during the 1986 season. § Shared head coaching duties with S.D. Tilson in 1942 when team finished 7-2-1.

Head coach Frank Beamer has accumulated 231 wins in 28 seasons with the Hokies.



10/29 aW 14-10 Duke

12/03 nL9 10-38 Clemson

(Jan. 3, 2012 at New Orleans, La.) nL 20-23 Michigan (OT)

VT 391-247

Georgia Tech

Virginia

North Carolina

11/10 aW 37-26

11/17 hW 24-21

11/26 aW 38-0

Sugar Bowl

hokiesports.com

THE HOKIES vs. ALL OPPONENTS

ALL-TIME RECORD: 712*-451-46 (1,209 GAMES, 121 SEASONS)

		Times	Series	l ast N	Meeting			ı Ti	mes	Series	last M	leeting			
	Met	Began	Year	Score	W	L	т		Met	Began	Year	Score	w	L	т
Air Force	2	1984	2002	20-13	1	1	0	Memphis State	6	1970	1985	31-10	3	3	0
Akron	5	1989	2000	52-23	5	0	0	Miami, Fla.	31	1953	2014	6-30	13	19	0
Alabama	13	1932	2013	10-35	1	12	0	Miami, Ohio	1	1997	1997	17-24	0	1	0
Alabama-Birmingham	3	1997	1999	31-10	3	0	0	Michigan	1	2012	2012	20-23 (ot)	0	1	0
Alleghany Institute Appalachian State	1 4	1896 1979	1896 2011	20-0 66-13	1 4	0 0	0 0	Mississippi Morris-Harvey	2 3	1913 1911	1969 1921	17-34 54-7	1 3	1 0	0 0
Arkansas State	4	1979	2011	26-13	4	0	0	WOTTS-Harvey	э	1911	1921	54-7	5	0	0
Army	6	1905	1962	12-20	1	5	Ő	Nashville	1	1904	1904	32-0	1	0	0
Auburn	5	1924	2004	13-16	1	3	1	Navy	10	1903	1995	14-0	3	7	0
Austin Peay	1	2012	2012	42-7	1	0	0	Nebraska	3	1996	2009	16-15	2	1	0
								North Carolina	36	1895	2014	34-17	20	11	6
Bellevue	1	1898	1898	29-0	1	0	0	North Carolina (club tear	'	1918	1918	18-7	1	0	0
Belmont Athletic Club	1	1918	1918	30-0	1	0	0	North Carolina State	48	1900	2010	41-30	26	18	4
Boise State Boston College	1 23	2010 1993	2010 2014	30-33 31-33	0 15	1 8	0 0	Northeastern	1	2006	2006	38-0	1	0	0
Bowling Green	3	1990	2014	37-0	3	0	0	Ohio	4	1971	2007	28-7	4	0	0
Bucknell	1	1906	1906	0-10	0	1	Ő	Ohio State	1	2014	2014	35-21	1	ŏ	ŏ
Buffalo	2	1969	1970	31-14	2	0	0	Oklahoma	1	1991	1991	17-27	0	1	0
								Oklahoma State	2	1971	1972	34-32	1	1	0
California	1	2003	2003	49-52	0	1	0								
Camp Humphreys	1	1918	1918	33-6	1	0	0	Pennsylvania	2	1929	1955	33-0	1	1	0
Catawba	3	1940	1942	28-14	3	0 0	0 0	Pittsburgh	14	1993	2014	16-21	8	6	0
Catholic University Central Florida	1 3	1922 2000	1922 2003	73-0 49-28	1 3	0	0	Princeton Purdue	3 0	1908 2015	1912 2015	0-31	0	3	0
Central Michigan	5 1	2000	2003	49-28	5	0	0	Purdue	U	2015	2015				
Centre	5	1920	1940	10-6	2	3	0	Quantico Marines	2	1949	1950	21-61	0	2	0
Chattanooga	1	1927	1927	13-14	0	1	0		-	10.10	1000	21 01	Ū	-	0
Cincinnati	11	1946	2014	33-17	6	5	0	Randolph-Macon	4	1893	1939	26-0	3	1	0
Citadel	2	1952	1953	22-0	2	0	0	Rhode Island	1	1980	1980	34-7	1	0	0
Clemson	33	1900	2012	17-38	12	20	1	Richmond	51	1897	1986	17-10	37	10	4
Colgate	2	1927	1928	14-35	1	1	0	Roanoke College	28	1894	1937	27-7	26	0	2
Connecticut	2	2001	2003	47-13	2	0 1	0 0	Roanoke YMCA	1	1895	1895	16-2	1 (OT) 12	0	0 0
Cornell Cumberland	1 1	1915 1905	1915 1905	0-45 12-0	0 1	1	0	Rutgers	15	1920	2012	13-10	(OT) 12	3	0
Cumpenanu	T	1903	1903	12-0	1	0	0	Saint Albans	9	1893	1903	29-0	8	1	0
Dartmouth	1	1926	1926	0-21	0	1	0	SMU	3	1972	1903	25-28	1	2	0
Davidson	14	1903	1960	7-9	10	3	1	South Carolina	20	1905	1991	21-28	7	11	2
Duke	22	1937	2014	17-16	14	8	0	Southern California	1	2004	2004	13-24	0	1	0
								Southern Mississippi	9	1958	2006	36-6	5	4	0
East Carolina	19	1956	2014	21-28	13	6	0	Southwestern Louisiana	1	1996	1996	47-16	1	0	0
East Tennessee State	2	1980	1986	37-10	2	0	0	Stanford	1	2011	2011	12-40	0	1	0
Emory & Henry	6	1893	1938	33-0	5	1	0	Syracuse	17	1964	2003	51-7	8	9	0
Florida	2	1934	1985	18-35	0	2	0	Tampa	2	1964	1967	13-3	2	0	0
Florida A&M	1	2004	2004	62-0	1	0	Ő	Temple	17	1934	2003	24-23 (ot)	14	3	0
Florida State	36	1955	2012	22-28	12	23	1	Tennessee	8	1896	2009	37-14	3	5	0
Furman	5	1939	2008	24-7	5	0	0	Texas	1	1995	1995	28-10	1	0	0
								Texas A&M	4	1976	2003	35-19	2	2	0
Gallaudet	1	1905	1905	56-0	1	0	0	Third Corps Area	1	1923	1923	17-21	0	1	0
George Washington	19	1907	1966	49-0	11	8	0	Tulane	9	1956	1989	30-13	5	4	0
Georgetown	8	1901	1941	3-0	4	4	0	Tulsa	4	1970	1978	33-35	1	3	0
Georgia Georgia Tech	3 12	1931 1990	2006 2014	24-31 24-27	1 8	2 4	0 0	UCLA	1	2013	2013	12-42	0	1	0
Guilford	12	1898	1898	17-0	1	0	0	OCLA	T	2013	2013	12-42	0	1	0
oumoru	-	1000	1000	1, 0	-	0	0	Vanderbilt	9	1930	1989	18-0	6	3	0
Hampden-Sydney	24	1896	1937	31-0	24	0	0	Villanova	5	1957	1970	34-7	5	0	0
Houston	5	1971	1975	34-28	1	3	1	Virginia	96	1895	2014	24-20	54	37	5
								VMI	79	1894	1984	54-7	49	25	5
Indiana	1	1993	1993	45-20	1	0	0	VPI Stars	1	1913	1913	20-12	1	0	0
lamaa Madiaan	7	1000	2010	10.21	c	1	0	Make Ferent	27	1010	2014	2 (/2 =+)	24	12	1
James Madison	7	1980	2010	16-21	6	1	0	Wake Forest Washington & Lee	37 48	1916 1895	2014 1953	3-6 (2ot) 32-12	24 23	12 20	1 5
Kansas	1	2008	2008	21-24	0	1	0	Waynesburg	40	1954	1955	20-6	1	20	0
Kansas State	2	1967	1968	19-34	1	1	0	West Texas State	2	1958	1959	26-21	2	0	0
Kent State	3	1975	2006	23-0	2	1	0	West Virginia Wesleyan	1	1914	1914	0-13	0	1	0
Kentucky	19	1926	1987	7-14	6	11	2	West Virginia	51	1912	2005	34-17	22	28	1
King College	6	1897	1931	33-0	6	0	0	Western Carolina	1	2013	2013	45-3	1	0	0
							_	Western Kentucky	1	2008	2008	27-13	1	0	0
LSU	2	2002	2007	7-48	1	1	0	Western Maryland	2	1910	1912	44-0	2	0	0
Louisville	7 1	1979 1925	2006 1925	35-24 10-0	5 1	2 0	0 0	Western Michigan	4	2001	2014	35-17 34-9	4 41	0 18	0 4
Lynchburg College	T	1972	1972	10-0	T	U	U	William & Mary	63	1904	2014	54-9	41	ΤQ	4
Marshall	12	1913	2013 29	-21 (3ot)	10	2	0	Yale	2	1911	1916	0-19	0	2	0
Maryland	31	1919		4-27 (ot)	15	16	0		-	-911	1010	0 10	5	-	5
Maryland-Baltimore	4	1897	1911	12-0	2	2	0	*includes a forfeit by Temp	le duri	ng the 1986	season tha	it is not recog	nized by tl	he NC	٩ <i>A</i> .
Maryville College	1	1896	1896	52-0	1	0	0	2015 opponents in bold							
Medical College of Va.	1	1912	1912	0-10	0	1	0								

TECH vs. TEAMS IN THE AP POLL

	VТ				
Date	Rank	Opponent	Rank	W/L	Score
10/26/46	-	N.C. State	12 .	hW	14-6
10/18/47	-	Army	7 .	hL	19-21
10/23/48	-	Duke	16 .	nL	0-7
10/30/48	-	Army	5 .	aL	7-49
10/4/52	-	Virginia	16 .	nL	0-42
10/11/52	-	Alabama	18 .	aL	0-33
11/07/53	-	West Virginia.			
9/29/56	-	N.C. State	20 .	nW	35-6
11/3/56	15	Clemson	13 .	aL	6-21
11/16/57	-	N.C. State	19 .	nL	0-12
11/28/57	-	VMI	17 .	nL	6-14
10/1/60	-	Clemson	7.	aL	7-13
10/24/64	-	Florida State	10 .	hW	20-11
12/10/66	-	Miami			
9/21/68	-	Alabama	7 .	nL	7-14
10/18/68	-	Miami	12 .	aL	8-13
11/2/68	-	Florida State	18 .	aW	40-22
9/20/69	-	Alabama	15 .	hL	13-17
11/13/71	-	Houston	18 .	aL	29-56
9/23/72	-	Florida State	17 .	aL	15-27
10/14/72	-	Oklahoma Sta	te 19 .	hW	34-32
11/18/72	-	Alabama	2 .	aL	13-52
10/12/73	-	Houston	14 .	aL	27-54
10/27/73	-	Alabama	2 .	aL	6-77
9/11/76	-	Texas A&M	14 .	aL	0-19
9/17/77	-	Texas A&M	7 .	hL	6-27
10/29/77	-	Kentucky	7 .	aL	0-32
11/5/77	-	Florida State	15 .	hL	21-23
10/28/78	-	Alabama	3 .	aL	0-35
9/29/79	-	Florida State	12 .	hL	10-17
10/27/79	-	Alabama	1.	aL	7-31
11/8/80	-	Florida State			
1/2/81	-	Miami			
11/14/81	-	Miami			
9/18/82	-	Miami			
10/16/82	-	West Virginia.	13 .	hL	6-16
10/15/83	-	West Virginia.	4 .	aL	0-13
10/26/85	-	Florida	2 .	aL	18-35
12/31/86	-	N.C. State	18 .	nW	25-24
9/12/87	-	Clemson	10 .	hL	10-22
11/14/87	-	Miami	3 .	aL	13-27
9/3/88	-	Clemson	4.	aL	7-40
10/1/88	-	West Virginia.	7 .	hL	10-22
10/8/88	-	South Carolina	a8.	hL	24-26
11/12/88	-	Florida State	5 .	aL	14-41

	VT				
Date	Rank	Opponent	Rank	W/L	Score
9/16/89	-	Clemson			
10/7/89	-	West Virginia			
10/14/89	-	Florida State.			
11/11/89	-	Virginia		aL	25-32
9/29/90	-	Florida State.	2 .	aL	28-39
11/10/90	-	Georgia Tech	7 .	aL	3-6
11/24/90	-	Virginia			
9/28/91	-	Oklahoma	6.	aL	17-27
10/12/91	-	Florida State.			
11/16/91	-	East Carolina	14 .	hL	17-24
11/23/91	-	Virginia	20 .	aL	0-38
10/17/92	-	N.C. State	21 .	hT	13-13
10/24/92	-	Miami	1.	hL	23-43
11/7/92	-	Syracuse			
9/18/93	-	Miami	3 .	aL	2-21
10/2/93	-	West Virginia	25 .	aL	13-14
11/20/93	25	Virginia	23 .	aW	20-17
12/31/93	22	Indiana	21.	nW	45-20
10/29/94	13	Miami	6 .	aL	3-24
11/19/94	14	Virginia	16 .	hL	23-45
9/23/95	-	Miami	17 .	hW	13-7
11/4/95	-	Syracuse	20 .	hW	31-7
11/18/95	20	Virginia	13 .	aW	36-29
12/31/95	13	Texas	9.	nW	28-10
11/16/96	21	Miami	18 .	aW	21-7
11/23/96	17	West Virginia			
11/29/96	17	Virginia	20 .	hW	26-9
12/31/96	10	Nebraska	6 .	nL	21-41
10/25/97	19	West Virginia	21 .	aL	17-30
1/1/98	-	North Carolin	a7 .	nL	3-42
10/31/98	20	West Virginia	21 .	hW	27-13
11/28/98	20	Virginia	16 .	hL	32-36
10/2/99	8	Virginia	24 .	aW	31-7
10/16/99	4	Syracuse	16 .	hW	62-0
11/13/99	2	Miami	19 .	hW	43-10
11/26/99	2	Boston Colleg	ge 22 .	hW	38-14
1/4/00	2	Florida State.	1.	nL	29-46
11/4/00	2	Miami	3 .	aL	21-41
1/1/01	6	Clemson	16 .	nW	41-20
12/1/01	14	Miami	1 .	hL	24-26
1/1/02	15	Florida State.	24 .	nL	17-30
9/1/02	16	LSU	14 .	hW	26-8
9/12/02	11	Marshall	16 .	hW	47-21
9/21/02	7	Texas A&M	19 .	aW	13-3
12/7/02	18	Miami	1.	aL	45-56
11/1/03	10	Miami	2 .	hW	31-7

Data	VT	Onnonant	Dauli	\A//I	Casua
Date	Rank		Rank	-	Score
11/8/03	5	Pittsburgh			
8/28/04	-	Southern Cal			
10/2/04	-	West Virginia			
11/27/04	11	Virginia			
12/4/04	10	Miami			
1/3/05	9	Auburn			
9/24/05	4	Georgia Tech			
10/27/05	3	Boston College			
11/5/05	3	Miami			
1/2/06	12	Louisville			
9/30/06	11	Georgia Tech			
10/26/06	-	Clemson			
11/18/06	19	Wake Forest	14	aW	27-6
9/8/07	9	LSU			
10/6/07	15	Clemson	22	aW	41-23
10/25/07	8	Boston College	e2	hL	10-14
11/24/07	8	Virginia	16	aW	33-21
12/1/07	6	Boston College	e11	nW	30-16
1/3/08	5	Kansas	8	nL	21-24
10/25/08	-	Florida State	24	aL	20-30
11/6/08	-	Maryland	23	hW	23-13
12/6/08	-	Boston College	e18	nW	30-12
1/1/09	21	Cincinnati	12	nW	20-7
9/5/09	7	Alabama	5	nL	24-34
9/19/09	13	Nebraska	19	hW	16-15
9/26/09	11	Miami	9	hW	31-7
10/17/09	4	Georgia Tech	19	aL	23-28
9/6/10	10	Boise State	3 .	nL	30-33
10/2/10	-	NC State	23	aW	41-30
11/20/10	14	Miami	24	aW	31-17
12/4/10	12	Florida State	20	nW	44-33
1/3/11	12	Stanford	5	nL	12-40
10/1/11	11	Clemson	13	hL	3-23
11/10/11	10	Georgia Tech	20	aW	37-36
11/26/11	6	Virginia	24	aW	38-0
12/3/11	5	Clemson	21	nL	10-38
1/3/12	17	Michigan	13	nL	20-23 ot
10/20/12	-	Clemson	14	aL	17-38
11/8/12	-	Florida State			
8/31/13	-	Alabama			
11/9/13	-	Miami			
12/31/13	-	UCLA			
9/30/14	-	Ohio State			
11/15/14	-	Duke			
, -, = -		-		Totals	51-83-1

Totals 51-83-1

HISTORY

MISCELLANEOUS RANKINGS AND INFORMATION

VIRGINIA TECH'S FIRST RANKING IN THE AP POLL Oct. 4, 1954 – #19	HIGHE #2 M
LONGEST CONSECUTIVE-POLL STREAK 84 – Jan. 5, 1999 (final postseason) through Nov. 23, 2003	VIRGIN Oct.
HIGHEST PRESEASON RANKING #7 – 2005 season	Oct.
HIGHEST REGULAR SEASON RANKING #2 – During the 1999 and 2000 seasons	Oct. Jan.
HIGHEST FINAL RANKING #2 – after the 1999 season	Dec
FIRST GAME AGAINST A RANKED OPPONENT Oct. 26, 1946 vs. #12 N.C. State – W, 14-6 at Blacksburg	Dec
FIRST GAME BETWEEN TWO RANKED TEAMS Nov. 3, 1956 – #15 Virginia Tech vs. #13 Clemson – L, 21-6 at Clemson, S.C.	Aug

55 AND INFORMATION
HIGHEST RANKED OPPONENT DEFEATED #2 Miami on Nov. 1, 2003 – W, 31-7 at Blacksburg
VIRGINIA TECH HAS FACED #1 EIGHT TIMES Oct. 27, 1979 vs. Alabama – L, 31-7 at Tuscaloosa, Ala.
Oct. 12, 1991 vs. Florida State – L, 33-20 at Orlando, Fla.
Oct. 24, 1992 vs. Miami – L, 43-23 at Blacksburg
Jan. 4, 2000 vs. Florida State – L, 46-29 at New Orleans, La.
Dec. 1, 2001 vs. Miami – L, 26-24 at Blacksburg
Dec. 7, 2002 vs. Miami – L, 56-45 at Miami, Fla.
Aug. 28, 2004 vs. Southern Cal – L, 24-13 at Landover, Md.
Aug. 31, 2013 vs. Alabama – L. 10-35 at Atlanta, Ga.

BEAMERBALL

- During the Frank Beamer era at Tech, putting points on the scoreboard has always been a team effort – the offense, the defense and the special teams. It's called BeamerBall, and what sets it apart are the contributions of the defense and special teams.
- During Beamer's time at Tech, a player at every position on the defensive unit has produced at least one touchdown, and 39 different players have scored touchdowns while playing on Tech's special teams. Altogether, the defense and special teams have combined for 139 TDs since Beamer arrived in 1987, including 122 in Tech's past 271 games.
- Under Beamer, Tech's defense has scored 86 TDs, with 57 coming on pass interceptions, 27 on fumble returns and two on fumble recoveries. The special teams have added 53 TDs, including 19 on blocked punts, 19 on punt returns, nine on kickoff returns, four on blocked field goals and one on a fumble recovery.
- Fittingly, the trend started in Beamer's first game as Tech's head coach when true freshman Jon Jeffries returned a kickoff 92 yards for a touchdown against Clemson. It was the Hokies' first TD under Beamer, and it was the first of many scored by the special teams.
- Under Beamer, 90 different players on defense and special teams have scored TDs. Eddie Royal, Xavier Adibi, Jason Lallis, Ike Charlton and Ricky Hall each had three scores; André Davis had four; Victor Harris had five, and DeAngelo Hall had seven. Twenty-four players scored twice.
- Since the start of the 1993 season, Tech is 82-15 in games it scores at least one TD on defense or special teams. Tech is 86-25 under Beamer when scoring a non-offensive touchdown.

BEAMERBALL II

- Tech's tradition for blocking kicks is another part of BeamerBall. It was carried to new heights in 1998 with 10 blocks during the regular season and two more in the Hokies' Music City Bowl game against Alabama.
- Tech now has 134 blocks in Frank Beamer's 348 games as the head coach. The Hokies have blocked 66 punts (19 returned or recovered for TDs), 40 field goals and 28 extra points.



Under Frank Beamer, the Hokies have scored 139 non-offensive touchdowns.

- The most prolific kick blockers under Beamer have been defensive lineman Bernard Basham (7 kicks) and safety Keion Carpenter (6 kicks). Basham blocked three field goals and four PATs, while Carpenter blocked six punts.
- Tech blocked more kicks in the 1990s than any other Division I-A team. The Hokies blocked 63 kicks during the decade – 31 punts, 18 PATs and 14 FGs. Tech had 46 blocks in the last decade.
- During the Beamer era, Tech has blocked two kicks in a game 23 times, winning 17 of those games. Tech blocked two kicks against four different teams in 1998.



SHUTOUTS DURING THE BEAMER/FOSTER ERA (30)

DEAPIER/	FUSIE	R ERA (30)
Date	Score	Opponent
9/23/89	23-0	Temple
11/4/89	18-0	Vanderbilt
10/7/95	14-0	at Navy
10/28/95	27-0	at West Virginia
10/12/96	38-0	Temple
9/27/97	50-0	Arkansas State
11/1/97	37-0	UAB
9/12/98	37-0	at Clemson
10/8/98	17-0	at Boston College
10/24/98	41-0	at UAB
9/4/99	47-0	James Madison
10/16/99	62-0	Syracuse
9/16/00	49-0	Rutgers
9/8/01	31-0	Western Michigan
9/22/01	50-0	at Rutgers
10/6/01	35-0	at West Virginia
11/10/01	35-0	at Temple
9/28/02	30-0	at Western Michigan
9/6/03	43-0	James Madison
9/11/04	63-0	Western Michigan
10/16/04	62-0	Florida A&M
9/10/05	45-0	at Duke
9/17/05	45-0	Ohio
9/2/06	38-0	Northeastern
9/16/06	36-0	Duke
11/11/06	23-0	Kent State
11/25/06	17-0	Virginia
9/25/10	19-0	at Boston College
11/26/11	38-0	at Virginia
9/22/12	37-0	Bowling Green

HISTORY

Tech has blocked 134 total kicks under head coach Frank Beamer.

2015 VIRGINIA TECH FOOTBALL

TOUCHDOWNS BY DEFENSE & SPECIAL TEAMS UNDER FRANK BEAMER

- **1987:** Jon Jeffries, 92-yd. kickoff return vs. Clemson; Don Stokes, recovered blocked punt in end zone vs. Syracuse; Randy Cockrell (ilb), 90-yd. interception return vs. Navy.
- **1988:** Don Stokes, recovered blocked punt in end zone vs. Southern Miss; Jock Jones, recovered blocked punt in end zone vs. West Virginia; Roger Brown (cb), 55-yd. interception return vs. South Carolina; Leslie Bailey (ilb), 19-yd. interception return vs. South Carolina.
- 1989: Marcus Mickel, 90-yd. kickoff return vs. Clemson; Jock Jones (olb), 55-yd. interception return vs. Tulane; Roger Brown (cb), 55-yd. interception return vs. North Carolina State.
- **1990:** The '90 season marked the first and only season to date during Beamer's tenure that Tech failed to score at least one TD on either defense or special teams.
- **1991:** P.J. Preston (olb), recovered fumble in end zone vs. Oklahoma; Ken Landrum, 18-yd. blocked punt return vs. Cincinnati; Kirk Alexander (fs), 95-yd. interception return vs. Cincinnati.
- **1992:** Tyronne Drakeford (cb), 40-yd. interception return vs. East Carolina; Tony Kennedy, 91-yd. kickoff return vs. Louisville; Ken Brown (olb), 18-yd. interception return vs. Rutgers.
- 1993: William Ferrell, 7-yd. blocked punt return vs. Rutgers; DeWayne Knight (olb), 23-yd. fumble return vs. Syracuse; Jeff Holland (dt), 8-yd. fumble return vs. Virginia; Lawrence Lewis (de), 20-yd. fumble return vs. Indiana; Antonio Banks, 80-yd. blocked field goal return vs. Indiana.
- 1994: Torrian Gray (rov), 66-yd. interception return vs. Boston College; Stacy Henley, 25-yd. blocked punt return vs. Temple; Lawrence Lewis (de), 60-yd. fumble return vs. East Carolina; Antonio Freeman, 80-yd. punt return vs. Pittsburgh.
- 1995: Jermaine Holmes, recovered blocked punt in end zone vs. Akron; Hank Coleman (de), 51-yd. fumble return vs. Rutgers; Myron Newsome (ilb), 71-yd. interception return vs. Rutgers; Larry Green (cb), 37-yd. interception return vs. West Virginia; Jim Baron (dt), 46-yd. fumble return vs. Temple; J.C. Price (dt), 19-yd. interception return vs. Temple; Antonio Banks (cb), 65-yd. interception return vs. Virginia; Bryan Still, 60-yd. punt return vs. Texas; Jim Baron (dt), 20-yd. fumble return vs. Texas.
- **1996:** Cornelius White, 60-yd. blocked punt return vs. Syracuse; Keion Carpenter (fs), 100-yd. interception return vs. Miami.
- 1997: Carl Bradley (dt), recovered fumble in end zone vs. Rutgers; Pierson Prioleau (rov), 43-yd. fumble return vs. Rutgers; Lorenzo Ferguson (fs), 84-yd. interception return vs. Arkansas St.; Anthony Midget (cb), 22-yd. fumble return vs. Pittsburgh.
- 1998: Keion Carpenter (fs), 16-yd. interception return vs. Pittsburgh; Pierson Prioleau (rov), 85-yd. interception return vs. Boston College; Marcus Gildersleeve, recovered blocked punt in end zone vs. UAB; Ricky Hall, 17-yd. blocked punt return vs. West Virginia; Ricky Hall, recovered blocked punt in end zone vs. Syracuse; Loren Johnson (cb), 78-yd. fumble return vs. Syracuse; Ike Charlton (cb), 26-yd. interception return vs. Rutgers; Jamel Smith (lb), 98-yd. interception return vs. Rutgers; Anthony Midget (cb), 27-yd. interception return vs. Alabama.
- 1999: Ike Charlton (cb), 34-yd. interception return vs. Clemson; Corey Moore (de), 32-yard fumble return vs. Clemson; Cory Bird (rov), 26-yd. fumble return vs. Syracuse; Phillip Summers (rov), 43-yd. interception return vs. Syracuse; Tee Butler, recovered fumble by punter in end zone vs. Syracuse; Ricky Hall, 64-yd. punt return vs. Miami; Ike Charlton (cb), 51-yd. fumble return vs. Miami; Larry Austin (cb), 31-yd. interception return vs. Temple.
- 2000: Willie Pile (fs), 11-yd. interception return vs. Akron; Cory Bird, 9-yd. blocked punt return vs. East Carolina; André Davis, 87-yd. punt return vs. East Carolina; André Davis, 71-yd. punt return vs. Boston College; André Davis, 76-yd. punt return vs. WVU; Nathaniel Adibi (de), 36-yd. fumble return vs. UCF.
- 2001: Channing Reed (dt), 8-yd. fumble return vs. Rutgers; Kevin McCadam (rov), 69-yd. interception return vs. UCF; André Davis, 55-yd. punt return vs. UCF; Jim Davis (de), 27 yd. interception return vs. West Virginia; Kevin McCadam (rov), 9-yd. fumble return vs. Boston College; Ronyell Whitaker, 71-yd. blocked field goal return vs. Pittsburgh; Brandon Manning, 22-yd. blocked punt return vs. Miami.

hokiesports.com

- 2002: DeAngelo Hall, 69-yd. punt return vs. Arkansas State; DeAngelo Hall (cb), 49-yd. interception return vs. Arkansas State; Jason Lallis (dt), 59-yd. fumble return vs. Arkansas State; Alex Markogiannakis (ilb), 25-yd. fumble return vs. Western Michigan; DeAngelo Hall, 51-yd. punt return vs. Rutgers; Darryl Tapp, 11-yd. blocked punt return vs. Virginia; Willie Pile (fs), 96-yd. interception return vs. Miami.
- 2003: Jason Lallis (dt), 45-yd. interception return vs. UCF; Eric Green (cb), 84-yd. interception return vs. UConn; Mike Imoh, 91-yd. kickoff return vs. UConn; Chris Clifton, 16-yd. blocked punt return vs. UConn; Jimmy Williams (fs), 55-yd. interception return vs. Rutgers; DeAngelo Hall, 58-yd. punt return vs. Syracuse; DeAngelo Hall, 60-yd. punt return vs. Syracuse; Vincent Fuller (cb), 50-yd. fumble return vs. WVU; DeAngelo Hall (cb), 28-yd. fumble return vs. Miami; Eric Green (cb), 51-yd. interception return vs. Miami; DeAngelo Hall, 52-yd. punt return vs. Cal.
- 2004: Jason Lallis (de), 22-yd. fumble return vs. Western Michigan; Brandon Flowers (cb), 38-yd. interception return vs. Western Michigan; Vincent Fuller, 74-yd. blocked field goal return vs. West Virginia; Bl. Warren (ilb), 46-yd. interception return vs. Florida A&M; Roland Minor (cb), 64-yd. interception return vs. Georgia Tech; Jimmy Williams (cb), 34-yd. interception return vs. Maryland.
- 2005: Roland Minor (cb), 23-yd. interception return vs. Duke; D.J. Parker, 78-yd. blocked field goal return vs. Georgia Tech; Xavier Adibi (ilb) 25-yd. interception return vs. Georgia Tech; Chris Ellis (de), 29-yd. interception return vs. Georgia Tech; Vince Hall (ilb) 15-yd. fumble return vs. Marshall; Vince Hall (ilb) 13-yd. interception return vs. Boston College; James Anderson (olb) 39-yd. interception return vs. Louisville.
- **2006:** Brenden Hill (olb), 69-yd. interception return vs. North Carolina; Eddie Royal, 58-yd. punt return vs. Duke; Victor "Macho" Harris (cb), 72-yd. interception return vs. Cincinnati; Noland Burchette (de), 15-yd. fumble return vs. Kent State; Xavier Adibi (ilb), 35-yd. fumble return vs. Wake Forest.
- 2007: Victor "Macho" Harris (cb), 17-yd. interception return vs. East Carolina; Brandon Flowers (cb), 49-yd. interception return vs. William & Mary; Eddie Royal, 60-yd. punt return vs. William & Mary; D.J. Parker (fs), 32-yd. interception return vs. Clemson; Eddie Royal, 82-yd. punt return vs. Clemson; Victor "Macho" Harris, 100yd. kickoff return vs. Clemson; Chris Ellis (de), 5-yd. interception return vs. Florida State; Xavier Adibi (lb), 40-yd. interception return vs. Boston College; Justin Harper, 84-punt return vs. Kansas.
- **2008:** Stephan Virgil (cb), 30-yd. fumble return vs. East Carolina; Brett Warren (ilb), 36-yd. interception return vs. Boston College; Victor "Macho" Harris (cb), 55-yd. interception return vs. Boston College; Victor "Macho" Harris (cb), 23-yd. interception return vs. Duke; Orion Martin (de), 17-yd. fumble return vs. Boston College.
- 2009: Dyrell Roberts, 98-yd. kickoff return vs. Alabama; Jayron Hosley, 64yd. punt return vs. Marshall; Matt Reidy, 1-yd. blocked punt return vs. Miami; Rashad Carmichael (cb) 22-yd. interception return vs. Boston College.
- **2010:** Rashad Carmichael (cb), 68-yd. interception return vs. East Carolina; David Wilson, 92-yd. kickoff return vs. NC State; Jayron Hosley, 80-yd. punt return vs. Central Michigan; David Wilson, 90yd. kickoff return vs. Georgia Tech; Jeron Gouveia-Winslow (olb), 24-yd. interception return vs. Florida State.
- **2011:** Kyle Fuller, recovered blocked punt in end zone vs. Appalachian State.
- **2012:** Kyshoen Jarrett, 94-yd. punt return vs. Pittsburgh; Demitri Knowles, 93-yd. kickoff return vs. North Carolina.
- **2013:** Detrick Bonner (fs), 37-yd interception return vs. Western Carolina, Derek Di Nardo, 11-yd. recovered blocked punt.
- **2014:** Donovan Riley (cb), 63-yd. interception return vs. Ohio State; Andrew Motuapuaka 11-yd. fumble return on kickoff vs. Western Michigan; Kendall Fuller (cb), 47-yd. interception return vs. North Carolina; Bucky Hodges recovered blocked punt in end zone vs. Virginia; Greg Stroman (cb), 12-yd. fumble return vs. Cincinnati.

VIRGINIA TECH'S BLOCKED KICKS UNDER FRANK BEAMER TOTALS: 134 IN 348 GAMES (66 PUNTS, 40 FGS, 28 PATS)

Dadi Nicolas (90) blocked a field goal in the 2014 Thursday night game at Pittsburgh.

1987 (1 PUNT, 1 PAT, 1 FG)

Syracuse – punt* (Jimmy Whitten) hL East Carolina – PAT (na) hL Cincinnati – FG (Roger Brown) hW

1988 (4 PUNTS, 3 FGS)

Clemson – punt (Jock Jones) aL Southern Miss – punt* (Archie Hopkins) aL West Virginia – punt* (Archie Hopkins) hL Cincinnati – punt‡ (Jock Jones) aW Louisville – FG (Jimmy Whitten) aL Florida State – FG (Roger Brown); FG‡ (Roger Brown) aL

1989 (1 PUNT, 1 FG)

Tulane – punt‡ (Archie Hopkins) hW NC State – FG (Jock Jones) aW

1990 (2 PUNTS, 3 PATS, 1 FG)

East Carolina – PAT (John Rivers) aW South Carolina – PAT (John Rivers) hL Florida State – punt‡ (Scott Jones) aL West Virginia – FG‡ (Bernard Basham) hW Temple – punt (Archie Hopkins) aL NC State – PAT (Bernard Basham) hW

1991 (3 PUNTS, 3 FGS)

James Madison – FG (Bernard Basham) hW Oklahoma – FG (Bernard Basham) aL Cincinnati – punt‡ (P.J. Preston); punt* (Kirk Alexander) hW Louisville – FG (John Rivers) hW

East Carolina – punt (Marcus McClung) hL

1992 (5 PATS, 1 FG)

James Madison – PAT (John Rivers); FG‡ (Kirk Alexander) hW East Carolina – PAT (Bernard Basham) aL West Virginia – PAT (David Wimmer) hL Miami – PAT (Bernard Basham) hL Virginia – PAT (David Wimmer) hL

1993 (4 PUNTS, 2 FGS)

HISTORY

Miami – punt⁺ (Willie Wilkins) aL Maryland – FG (George DelRicco) hW Rutgers – punt^{*} (Marcus McClung) hW Syracuse – punt[‡] (William Ferrell) hW Virginia – punt[#] (Brandon Semones) aW Indiana – FG^{*} (Jeff Holland) nW Independence Bowl

1994 (2 PUNTS, 2 FGS)

Arkansas St. – FG (Cornell Brown) hW Temple – punt* (William Ferrell) hW Miami – punt# (Michael Williams) aL Rutgers – FG (Michael Williams) hW

1995 (4 PUNTS, 3 PATS, 1 FG)

BC – PAT (Waverly Jackson) hL Cincinnati – FG (Jim Baron); PAT (Lawrence Lewis) hL Miami – punt# (Angelo Harrison) hW Pittsburgh – punt‡ (Angelo Harrison); punt# (Angelo Harrison) aW Akron – punt* (Okesa Smith); PAT (Lawrence Lewis) hW

1996 (5 punts, 1 PAT) Akron – PAT (John Engelberger) aW BC – punt‡ (Keion Carpenter) aW Syracuse – punt* (Cornelius White) aL Temple – punt (Keion Carpenter) hW SW Louisiana – punt (Michael Stuewe); punt‡ (Keion Carpenter) hW

1997 (2 PUNTS, 3 PATS, 2 FGS)

Arkansas St. – FG‡ (Carl Bradley) hW WVU – punt# (Phillip Summers) aL Miami – PAT (Carl Bradley) hW Pittsburgh – PAT (Corey Moore); PAT (John Engelberger) aL Virginia – punt (Keion Carpenter); FG (John Engelberger) aL

1998 (8 PUNTS, 2 PATS, 2 FGS)

East Carolina – FG‡ (Corey Moore) hW Miami – PAT (John Engelberger) aW Pittsburgh – FG (Corey Moore); punt# (Larry Austin) hW Boston College – punt (Keion Carpenter); punt‡ (André Davis) aW UAB – punt* (Larry Austin) aW WVU – punt* (Marcus Gildersleeve); PAT (John Engelberger) hW Syracuse – punt* (Anthony Midget) aL Alabama – punt (Keion Carpenter); punt‡ (Corey Moore) nW Music City Bowl

1999 (1 PUNT, 1 PAT)

Rutgers – PAT^ (Carl Bradley) aW Pittsburgh – punt‡ (André Davis) aW

2000 (4 PUNTS, 2 FGS, 2 PATS) Akron – FG‡ (Cory Bird) hW

East Carolina – punt* (Wayne Ward); FG (Larry Austin) aW Rutgers – punt‡ (Eric Green) hW Temple – punt‡ (Wayne Ward) hW West Virginia – punt (Lee Suggs) PAT (Lamar Cobb) hW Pittsburgh – PAT (David Pugh) hW

2001 (5 PUNTS, 2 FGS)

W. Michigan – punt‡ (Wayne Ward) hW Rutgers – punt‡ (Eric Green) aW UCF – punt‡ (Brandon Manning) hW Pittsburgh – FG* (Lamar Cobb) aL Virginia – punt (Wayne Ward) aW Miami – FG# (David Pugh); punt* (Eric Green) hL

2002 (5 PUNTS, 2 FGS)

LSU – punt‡ (Justin Hamilton); punt‡ (Jason Lallis) hW Marshall – FG‡ (Team) hW Western Michigan – FG (Jeff King) aW Pittsburgh – punt‡ (Nathaniel Adibi) hL West Virginia – punt# (Ernest Wilford) hL Virginia – punt* (Justin Hamilton) hW

2003 (1 PUNT, 3 FGS)

UConn – punt* (Nathaniel Adibi) hW Rutgers – FG (Jeff King) aW Syracuse – FG (Vincent Fuller) hW Miami – FG (Eric Green) hW

2004 (1 PUNT, 3 FGS)

W. Michigan – FG‡ (Jim Davis); punt‡ (Darryl Tapp) hW West Virginia – FG* (Jim Davis) hW Virginia – FG (Jim Davis) hW



2005 (2 FGS, 1 PUNT)

Georgia Tech – FG* (Jeff King) hW North Carolina – FG‡ (Darryl Tapp); punt‡ (Macho Harris) hW

2006 (3 PUNTS, 2 FGS)

Northeastern – punt‡ (Cary Wade); FG (Kory Robertson) hW North Carolina – punt‡ (Josh Morgan) aW Cincinnati – punt‡ (Josh Morgan) hW Miami – FG (Duane Brown) aW

2007 (2 PUNTS, 1 FG, 1 PAT)

Duke – punt‡ (Stephan Virgil) aW Virginia – punt# (Davon Morgan) aW Boston College (ACC) – FG (Duane Brown) PAT ^ (Duane Brown) nW

2008 (2 PAT, 2 FGS, 1 PUNT)

East Carolina – PAT^ (John Graves) nL Furman – FG (John Graves) hW Georgia Tech – PAT (John Graves) hW Nebraska – punt† (Stephan Virgil) aW BC – FG# (Jason Worilds) aL

2009 (1 PUNT)

Miami – punt* (Jacob Sykes) hW

2010 (2 PAT, 1 PUNT)

Boise State – punt (Davon Morgan) PAT (Andre Smith) nL Stanford – PAT (Andre Smith) nL

2011 (1 PUNT)

Appalachian State – punt* (Tony Gregory) hW

2012 (1 PUNT) Austin Peay – punt‡ (Tony Gregory) hW

2013 (1 PUNT, 1 FG)

Marshall – punt* (Kyle Fuller) FG (Derrick Hopkins) hW

2014 (1 PUNT, 1 FG, 1 PAT)

Pitt – FG⁺ (Dadi Nicolas) aL Miami – PAT (Dadi Nicolas) hL Virginia – punt* (C.J. Reavis) hW

- * recovered or returned for TD;
- ‡ led to TD;
- † led to safety; # - led to field goal;
- ^ led to a two-point defensive extra point

TECH DEFENSE

"I believe in an attacking, aggressive style of defense. We want to put speed and athleticism on the field and use that to attack and pressure opposing offenses." Bud Foster

DURING BUD FOSTER'S TENURE AS DEFENSIVE COORDINATOR, TECH HAS ..

- had at least one defensive player earn All-America honors in 18 of 20 seasons. Four players gained AA recognition in 1999 and three in 2001.
- been nationally ranked in the top five of a major defensive category 40 times.
- produced its first Lombardi Award winner and its first Nagurski Trophy winner in Corey Moore.
- had 48 different defensive players score touchdowns.
- held opponents to an average of 110.0 yards rushing and 17.1 points per game in 245 games.
- had 38 players drafted by NFL teams.
- produced two BIG EAST defensive players of the year Corey Moore, who earned the honor in both 1998 and 1999, and Cornell Brown, who won it in 1995.

AMONG POWER 5 TEAMS DATING BACK TO 1996, TECH RANKS ...

- first in INTs forced with 327. Ohio State (317) is second.
- first in sacks with 723.0. USC (696.0) is second.
- first in INT return TDs with 43. Florida State (40) is second.
- second in yards per game allowed at 299.4. Alabama (292.1) is first.
- third in scoring defense at 16.9 ppg. Ohio State (16.6) is first.
- fourth in total takeaways with 527. USC (556) is first.

TECH'S TOP 15 NATIONAL DEFENSIVE RANKINGS UNDER COACH BUD FOSTER

1995*

1st Rushing Defense (77.36 ypg) 5th Scoring Defense (14.09 ppg) 10th Total Defense (285.9 ypg)

1996

Tied-9th Scoring Defense (15.27 ppg)

1997

13th Scoring Defense (16.82 ppg)

1998

2nd Interceptions (23) 4th Scoring Defense (12.9 ppg) 7th Total Defense (284.9 ypg) 11th Rushing Defense (102.2 ypg) 11th Pass Efficiency Defense (103.4)

1999

1st Scoring Defense (10.5 ppg) 3rd Total Defense (247.3 ypg) 3rd Rushing Defense (75.9 ypg) 7th Pass Efficiency Defense (98.1)

2000

Tied-3rd Interceptions (23)

2001

2nd Total Defense (237.81 ypg) 2nd Rushing Defense (71.6 ypg) 2nd Scoring Defense (13.4 ppg) 3rd Pass Efficiency Defense (85.62) Tied-7th Interceptions (19) 8th Pass Defense (166.27 ypg)

2002

1st Interceptions (24) 5th Turnovers Gained (37)

2004

2nd Scoring Defense (12.85 ppg) Tied-2nd Turnovers Gained (32) 4th Total Defense (268.00 ypg) 4th Pass Defense (152.77 ypg) Tied-4th Interceptions (19) 7th Pass Efficiency Defense (100.95) 9th Turnover Margin (1.00)

2005

1st Total Defense (247.62 ypg) 2nd Scoring Defense (12.92 ppg) 2nd Pass Efficiency Defense (92.68) 3rd Pass Defense (154.23 ypg) 8th Rushing Defense (92.68 ypg) Tied-9th Interceptions (19)

2006

1st Total Defense (219.46 ypg) 1st Scoring Defense (11.00 ppg) 1st Pass Defense (128.23 ypg) 2nd Pass Efficiency Defense (91.37) 11th Rushing Defense (91.23 ypg) Tied-15th Interceptions (17)

2007

3rd Scoring Defense (16.07 ppg) 4th Total Defense (293.31 ypg) 5th Pass Efficiency Defense (99.12) 5th Rushing Defense (86.64 ypg) 5th Sacks (3.36) Tied-8th Interceptions (22) Tied-13th Turnovers Gained (31)

2008

Tied-4th Turnovers Gained (34) 7th Total Defense (279.43 ypg) Tied-8th Interceptions (20) 9th Scoring Defense (16.71 ppg) 14th Rushing Defense (104.43 ypg)

2009

8th Pass Efficiency Defense (99.21) 9th Scoring Defense (15.62 ppg) 11th Pass Defense (167.08) 12th Total Defense (295.46 ypg) 13th Turnover Margin (.69) 14th Sacks (2.77 spg) Tied-15th Tackles For Loss (7.08 pg)

2010

1st Turnover Margin (1.36) Tied-2nd Interceptions (23) Tied-8th Turnovers Gained (32) 15th Pass Efficiency Defense (122.45)

2011

7th Scoring Defense (17.64 ypg) 10th Total Defense (304.64 ypg) 12th Sacks (2.93) 14th Pass Efficiency Defense (112.05) 14th Rushing Defense (104.07 ypg)

2012

Tied-9th Tackles For Loss (7.62 pg) 14th Pass Efficiency Defense (108.89)

2013

4th Total Defense (283.2 ypg) 5th Pass Efficiency Defense (100.48) 6th Interceptions (19) 7th Sacks (3.00 spg) 8th Pass Defense (172.3 ypg) 10th Rushing Defense (110.9 ypg) 11th Scoring Defense (19.3 ppg) 15th Tackles For Loss (7.4 pg)

2014

3rd Tackles For Loss (8.4 pg)
3rd Sacks (3.69 spg)
4th Third Down Conv. Pct. Defense (.288)
6th Red Zone Defense (.714 pct)
10th First Downs Defense (216)
14th Pass Efficiency Defense (109.17)
14th Scoring Defense (20.2 ppg)
14th Defensive Touchdowns (14)
8th Fourth Down Conv. Pct. Defense (.278)

*co-coordinator in 1995

TECH'S BOWL HISTORY NATIONAL CHAMPIONSHIP APPEARANCE HIGHLIGHTS BOWL STREAK FOR THE HOKIES

The Virginia Tech bowl tradition dates back to 1947 when the Hokies first appeared in the Sun Bowl. In the 67 years since, well over one million fans have passed through the turnstiles to witness Tech compete in 27 bowl games in 13 different stadiums across seven states. The closest distance Tech has traveled for a bowl game was to Annapolis, Md., which is 314 miles from Lane Stadium, while in 2003, the Hokies traveled to San Francisco for their farthest game, 2.440 miles away.

No matter the mileage, members of the Hokie Nation have always shown up in droves to show their support. Tech's invitation to the Military Bowl in Annapolis, Md., extended its bowl appearance streak to 22 consecutive years, the second-longest active streak in the country.

1947 SUN BOWL

The first bowl bid that Tech received followed the 1946 season, when the Hokies played Cincinnati in the Sun Bowl in El Paso, Texas. An early snow covered Blacksburg that year and threatened to end all football practices. Bulldozers and snowplows were used to clear a practice area on the Drillfield and the Hokies got in their bowl preparations. The Tech team encountered more snowy weather when it reached El Paso. The Cincinnati team handled the weather and the Hokies, winning 18-6.

1966 LIBERTY BOWL

It was not until 1966 that Tech received another bowl bid. The Hokies were chosen to participate in the Liberty Bowl in Memphis, Tenn., against Miami (Fla.). The Hokies were 8-1-1 entering the contest and were led by All-American defensive back Frank Loria.

Miami, ranked ninth nationally, won 14-7 in a hard-hitting defensive struggle. The Hokies scored first on a 2-yard plunge by Tommy Francisco, but the Miami defense held Tech to only one first down in the last three quarters.

1968 LIBERTY BOWL

Tech returned to the Liberty Bowl two years later in 1968 and squared off against Mississippi. The Hokies were 7-3 after a rocky 2-3 start and were led by another defensive All-American, linebacker Mike Widger. Ole Miss had a quarterback by the name of Archie Manning and he sparked the Rebels to a 34-17 victory after



Tech had taken a 17-0 first-quarter lead.

A member of Tech's 1966 and '68 bowl teams was none other than current head coach Frank Beamer, who was a starting defensive back. He was credited with three tackles in the 1968 game.

1980 PEACH BOWL

Tech next went bowling against Miami following the 1980 season and lost 20-10 in a hard-fought Peach Bowl contest. That Hokie team sported an 8-3 record and featured one of the finest defensive units in college football.

Tech tailback Cyrus Lawrence emerged as one of the biggest stars of the game. He rushed for 134 yards and scored the lone Hokie touchdown. Ashley Lee, then a freshman linebacker, had 15 tackles for the Techmen.

1984 INDEPENDENCE BOWL

In Tech's first trip to the Independence Bowl in 1984, Outland Trophy winner Bruce Smith led Tech against the Air Force Falcons. Tech's powerful defensive unit held Air Force to only three first downs in the first half, but the Falcons got rolling in the second half. Quarterback Bart Weiss, named the game's Most Valuable Player, was the ringleader as Air Force won the battle, 23-7.

1986 PEACH BOWL

Who will ever forget "The Kick"? It ended perhaps the most stirring bowl game of the 1986 season as Virginia Tech's Chris Kinzer booted a 40-yard field goal to vault the Hokies past North



1993 Independence Bowl

Carolina State in the New Peach Bowl. The 25-24 victory came with no time showing on the clock and provided Tech with one of its top moments in football history.

1993 INDEPENDENCE BOWL

Almost as dynamic was Tech's 45-20 win over Indiana of the Big Ten Conference in the 1993 Independence Bowl game.

The last minute of the first half of the Independence Bowl will be most remembered for its unbelievable action-packed ending. Virginia Tech was leading Indiana, 14-13, with only 35 seconds left until halftime. Indiana had the ball on the Tech 49-yard line, when DeWayne Knight exploded through the IU offensive line to cause a fumble. That is when Lawrence Lewis got "the world's greatest bounce," returning the loose ball 20 yards for a touchdown to give Tech a 21-13 lead over the Hoosiers.

The Hokies, however, were not finished with their dramatics. Tech's Jeff Holland blocked a Hoosiers' field goal try with no time left in the first half and Antonio Banks settled under the ball and raced 80 yards for a score to give the Hokies a 28-13 halftime lead.

1994 GATOR BOWL

At the end of the 1994 season, the Hokies fell to a tough Tennessee team, 45-23, in a transplanted Gator Bowl contest that was held at Florida Field in Gainesville.

The high-powered Volunteer offense totaled 495 yards in the affair behind another Manning, this time Archie's son Peyton, and highly touted tailback James (Little Man) Stewart. Stewart, Tennessee's all-time leading rusher, ran for three touchdowns and threw for another score en route to earning the game's Most Valuable Player award.

Tech's Dwayne Thomas would not be outdone, dazzling the 62,200 fans in attendance by rushing 19 times for 102 yards and one touchdown. Thomas had a 1-yard burst for a score in the second quarter and rambled 27 yards to set up Maurice DeShazo's 7-yard touchdown run in the third quarter.

HISTORY

final record and marked the third time in four years that Tech had posted 10 or more victories. Tech quarterback Bryan Randall was named the game's most valuable offensive player. He completed 18 of 23 passes for 177 yards and did not have any turnovers.

2003 INSIGHT BOWL

Following the 2003 season, the Hokies made the trip out to Arizona, where they were downed by the California Bears 52-49 in the 2003 Insight Bowl, which was held in front of 42,364 fans at Bank One Ballpark in Phoenix. Cal kicker Tyler Frederickson made a 35-yard field goal on the final play of the game that lifted the Bears past the Hokies. The Hokies, who were playing in their 11th consecutive bowl game, finished the season 8-5 overall.

The loss overshadowed a brilliant game by Tech's offense. Randall had four touchdown passes and a rushing TD, while Keith Willis became the first Tech player ever to catch two touchdown passes in a bowl game. Ernest Wilford broke Antonio Freeman's career mark for receptions, and Kevin Jones, who played in his final game as a Hokie before heading to the NFL, led the Hokie rushing attack with 16 carries for 153 yards and a touchdown.

2005 NOKIA SUGAR BOWL

In the 2004 season, Tech capped its improbable run to the Atlantic Coast Conference title by beating Miami, which led to a berth in the Nokia Sugar Bowl for the third time. Like in 1995 and 1999, Tech fans came out in droves to support their Hokies as the game was a sellout and resulted in a an economic impact of \$209.92 million for the city and state.

Randall had a pair of touchdown passes, but the third-ranked Auburn Tigers held on for a 16-13 win over the Hokies in a hard-fought battle in New Orleans. Randall's final toss, an 80-yarder to freshman Josh Morgan, broke the Tech career touchdown passing mark. The loss couldn't take away from a dream season which saw the Hokies win the ACC title in their first year in the league while posting a 10-3 mark and a final national ranking of No. 10.

Bryan Still was named MVP of the 1995 Sugar Bowl after Tech beat Texas 28-10 and the Hokies jumped into the national limelight.

1995 NOKIA SUGAR BOWL

Tech's 28-10 Nokia Sugar Bowl victory over Texas in 1995 stands alone as the Hokies' biggest win in football postseason play.

The 1995 Sugar Bowl was special, indeed. It was, at the time, the most prestigious bowl appearance for the Hokies and they made the most of it. Tech overcame a 10-point deficit to beat Texas and earn one of the most stirring victories in the school's athletic history.

The momentum changed dramatically when game MVP Bryan Still returned a punt 60 yards for a Tech touchdown with 2:34 left in the first half.

Tech gained a lead in the third quarter (14-10) on a 1-yard plunge by Marcus Parker. Then Still hauled in a 54-yard touchdown pass from quarterback Jim Druckenmiller on a play that spelled doom for the Longhorns.

It was Tech's defense that accounted for the team's final touchdown with 5:06 left in the game. All-American Cornell Brown picked up his second sack of the game, causing a fumble, and tackle Jim Baron scooped up the ball and ran 20 yards to score.

1996 FEDEX ORANGE BOWL

In 1996, the Hokies played Nebraska in another Alliance bowl, the FedEx Orange Bowl. That game, too, was a pressure cooker from start to finish. Nebraska won, 41-21, but led by only three points at 24-21 late in the third quarter.

A crowd of 51,212 at Pro Player Stadium saw Tech quarterback Jim Druckenmiller throw three touchdown passes despite a fierce rush by Cornhusker defenders.

1998 GATOR BOWL

The Hokies made their second trip to the Gator Bowl following the 1997 season to face North Carolina.

The Tar Heels impressed a crowd of 54,116 at Alltel Stadium by holding Tech to a total of 185 yards, its lowest total of the season, and beating the Hokies, 42-3. Tech's only points came on a 40-yard field goal by Shayne Graham late in the third quarter.

1998 MUSIC CITY BOWL

Tech bounced back strong in 1998 by capping a 9-3 season with an eye-opening 38-7 victory over Alabama in the inaugural Music City Bowl in Nashville. A sellout crowd braved freezing rain and a wind chill that dipped below 15 degrees to watch Tech post its first ever win against the Crimson Tide.

Tech clung to a 10-7 lead at halftime before pulling away in the second half behind the defensive and special teams play of bowl MVP Corey Moore. The junior defensive end forced an interception that set up a Tech touchdown midway through the third quarter. Minutes later, he blocked an Alabama punt to pave the way for another Hokie TD. Tech went on to secure the win with two more touchdowns in the fourth quarter.

2000 NOKIA SUGAR BOWL

In the 1999 season, after a perfect 11-0 regular season campaign, the Hokies returned to the Nokia Sugar Bowl - this time to play for the national championship.

Tech once again put on a great show after a furious comeback led by quarterback Michael Vick. The Hokies led heavily favored Florida State heading into the fourth quarter before falling to the top-ranked Seminoles, 46-29.

2001 GATOR BOWL

For the second time in school history, the Hokies appeared in the same bowl back-to-back when they made the trip to the Gator Bowl in both 2001 and 2002.

Nearly 20,000 Hokie faithful watched Vick play his last game in a Tech uniform in the 2001 game in Jacksonville, Fla., against Clemson. Tailback Lee Suggs ran for three scores and the defense limited the Tigers to 88 yards rushing as the Hokies earned the fifth bowl win in school history. Tech capped its 10-1 season with 41-20 victory over Clemson.

2002 GATOR BOWL

Despite André Davis' 158 receiving yards in his final game as a Hokie, Tech was unable to hold off Florida State and lost the 2002 Gator Bowl, 30-17. The senior class that joined Davis in its last game

at the Gator Bowl went down as the winningest class in school history, at the time, with a 39-9 record.

2002 DIAMOND WALNUT SAN FRANCISCO BOWL

The Hokies took their show to the West Coast following the 2002 season and captured a win in the Diamond Walnut San Francisco Bowl. Tech's 20-13 victory over Air Force gave the Hokies a 10-4



2000 Nokia Sugar Bowl

hokiesports.com





Sun BowL Cincinnati 18, Virginia Tech 6



LIBERTY BOWL Miami (Fla.) 14, Virginia Tech 7



LIBERTY BOWL Mississippi 34, Virginia Tech 17



PEACH BOWL Miami (Fla.) 20, Virginia Tech 10



INDEPENDENCE BOWL Air Force 23, Virginia Tech 7





INDEPENDENCE BOWL Virginia Tech 45, Indiana 20

TECH'S BOWL HISTORY

2006 TOYOTA GATOR BOWL

Although the Hokies got off to a slow start in the Toyota Gator Bowl after the 2005 campaign, they twice rallied from an 11-point deficit to beat Louisville, 35-24, on Jan. 2, 2006, to break a two-game bowl losing streak.

The high-powered Cardinals' offense scored on both of its first two possessions to take a 14-3 lead, but Tech cut that margin to 17-10 at the half. Louisville built the lead back to 11 at 24-13 before the Hokies scored 22 fourth-quarter points capped by an interception return for a touchdown by linebacker James Anderson - to rally for the win. Cedric Humes was named the game's MVP, and the defense gave up 343 yards of total offense to finish the season ranked No. 1 in the nation in total defense.

2006 CHICK-FIL-A BOWL

The Chick-fil-A Bowl matchup with Georgia on Dec. 30, 2006 was a tale of two halves, with the Bulldogs emerging by a score of 31-24 to halt the Hokies' six-game winning streak. At the intermission, it looked as if Tech might waltz to an easy victory after holding Georgia to 47 yards of offense while building a 21-3 lead.

The Hokies collapsed in the second half, however, as their opponent racked up 28 unanswered points and Tech turned the ball over on four straight possessions. Despite the loss, the Hokies ended the season with at least 10 wins for the ninth time in their history, and finished as the nation's top-ranked defense for the second-straight year.

2008 FEDEX

ORANGE BOWL

After winning the ACC championship, the Hokies were awarded a bid to the 2008 FedEx Orange Bowl, their 15th consecutive bowl game. Tech trimmed a 17-point first-half deficit to three points in the second half, but couldn't quite get over the hump, falling to the Kansas Jayhawks 24-21.

With the loss, Tech's season ended at 11-3 overall, and the Hokies saw their five-game winning streak snapped.

It certainly was not the best of evenings for the Hokies. Tech turned the ball over three times and those three turnovers led to 17 Kansas points. The Hokies also had a field goal blocked, allowed a first down on a fake punt that ultimately led to a score, and gave up five sacks.

Even with the loss, Tech's 20 seniors finished as the winningest class in school history, recording a 42-11 overall record.

2009 FEDEX ORANGE BOWL

The Hokies earned a return trip to the FedEx Orange Bowl after beating Boston College for the second straight season in the ACC Championship Game. This time Tech approached its bowl preparation in a different manner and it paid off with a convincing 20-7 victory over No. 12 Cincinnati.

After giving up a touchdown on UC's first drive, Tech manhandled the BIG EAST champion Bearcats for the final 57 minutes of the game. The Hokies controlled the football for nearly 40 minutes, piling up 258 yards on the ground.

Redshirt freshman tailback Darren Evans spearheaded the rushing attack, carrying the football 28 times for 153 yards on the way to MVP honors in the game. Evans and quarterback Tyrod Taylor ran for touchdowns, while kicker Dustin Keys contributed a pair of field goals.

The defense stalled the highpowered Cincinnati offense and intercepted a Tech bowl-record four passes. One of those interceptions, a pick by end Orion Martin at the UC 10-yard line early in the fourth quarter, was the play of the game for the Hokies.

The win capped a 10-4 season for the Hokies and vaulted them to No. 15 in the final AP poll.

2009 CHICK-FIL-A BOWL

Tech played a near-flawless second half on the way to an impressive 37-14 victory over the University of Tennessee in the Chick-fil-A Bowl. The win capped a late-season run that saw the Hokies win their final five games to finish 10-3 and earn the No. 10 spot in the final AP poll.

Record-setting tailback Rvan Williams helped Tech bolt to a 14-0 lead early in the game with a pair of short touchdown runs. The Volunteers managed to tie the game in the second quarter, but with just 18 seconds remaining in the half, the Hokies stole the Vols' momentum. With the ball at its own 33-yard line, Tech gambled, and quarterback Tyrod Taylor connected with end Jarrett Boykin on a 63-yard pass that set up a Matt Waldron field goal as time expired.

Taylor's play set the tone for what would be a dominating second half for the Hokies. Williams carried the football on seven straight plays on Tech's opening possession of the second half. On the eighth play, Taylor scored from a yard out to give Tech a 24-14 lead.

The Hokies' offense scored on four of five second-half possessions, with Waldron booting two more field goals and true freshman David Wilson adding a final touchdown. Waldron's three field goals were a Tech record for a bowl game.

Defensively, the Hokies were relentless, posting six QB sacks, intercepting a pass, causing and recovering a fumble and holding UT to just 240 total yards. Tennessee managed only 5 yards rushing on 31 attempts and converted just four third downs into first downs. The Tech defense finished the season without allowing a point in the second half of the final five games.

2011 DISCOVER ORANGE BOWL

Stanford scored touchdowns on its first four possessions of the second half to break open a close game and down the Hokies 40-12 in the Discover Orange Bowl played in front of 65,453 fans at Sun Life Stadium. The loss snapped an 11-game winning streak, leaving Tech with an 11-3 overall record.

Stanford quarterback Andrew Luck led the Cardinal attack, which posted 534 yards of total offense. Luck completed 18-of-23 for 287 yards and four touchdowns.

Tech's lone touchdown came early in the second quarter. Trailing 7-2 at the time, the Hokies went 75 yards in 10 plays in a drive that ended with a miraculous play by Tyrod Taylor. The



senior from Hampton, Va., scrambled to his left, avoided a Stanford defender, made a pirouette, and fired an 11-yard touchdown pass to tailback David Wilson, who managed to get a foot down before falling out of bounds. Taylor completed 16 of 31 passes for 222 yards, with a touchdown and interception.

Tech's other scores came on a safety and a field goal by Chris Hazley right before halftime. The Hokies trailed just 13-12 heading into the second half but a pair of missed opportunities by Tech, coupled with a number of long plays by the No. 5 ranked Cardinal, quickly put Stanford in charge.

2012 ALLSTATE SUGAR BOWL

Michigan kicker Brendan Gibbons booted a game-winning 37-yard field goal in overtime, as the Wolverines knocked off Virginia Tech 23-20 in a wild Sugar Bowl game played at the Superdome.

The game certainly wasn't without its share of controversy, but the biggest call of the night went against the Hokies.

Tech lost the coin flip in overtime, and Michigan decided to play defense first. On third-and-5 from the Michigan 20, Tech quarterback Logan Thomas appeared to have thrown a touchdown pass to receiver Danny Coale in the corner of the end zone. Officials originally ruled the play a touchdown, but reviewed it, and then reversed the call, saying Coale didn't maintain control of the ball.

The reversal forced Tech to attempt a field goal, and Justin Myer, subbing for starting kicker Cody Journell, pushed a 37-yard attempt wide right. That meant Michigan only needed a field goal to win.

The Wolverines (11-2) ran the ball three straight times to set up Gibbons' attempt. He nailed it, giving Michigan the victory.

For the Hokies, it marked a bitter end to a game in which they dominated statistically. They finished 377 yards of offense and held the Wolverines to just 184. Tech's defense kept elusive Michigan quarterback Denard Robinson under wraps. Robinson rushed for just 13 yards and completed only 9 of 21 attempts, though he did throw two touchdown passes compared to one interception.

Still, the Hokies showed resiliency, coming back to tie the game twice. Trailing 17-6, Tech got a field goal from Myer with 4:48 left in the third and a 1-yard touchdown from Thomas with 10:22 left in the game. Thomas' pass to Marcus Davis gave the Hokies the needed two points to tie the game at 17.

2012 RUSSELL ATHLETIC BOWL

Virginia Tech kicker Cody Journell drilled a 22-yard field goal in overtime, and Rutgers kicker Nick Borgese misfired from 42-yards out on the Scarlet Knights' possession, enabling the Hokies to rally for a 13-10 overtime victory in the Russell Athletic Bowl played at the Florida Citrus Bowl.

Plagued by an inconsistent, struggling offense, Tech entered the fourth quarter down 10-0 and with just 79 yards of offense. But the Hokies' defense got stop after stop in the second half, and both sides of the ball came up with huge plays.

The first came when Logan Thomas completed a 32-yard pass to Dyrell Roberts and followed that with a 25yard completion to Corey Fuller. Those two plays set up a 25-yard field goal from Journell that cut the Rutgers lead to 10-3 with 12:14 left in the game.

The second – and arguably the biggest – came moments later when cornerback Antone Exum intercepted a pass by Rutgers quarterback Gary Nova and returned it 32 yards to the Rutgers 21. The interception marked the fifth of the season for Exum, who was named the game's MVP.

Tech capitalized on the Exum interception. On third-and-10 from the 21, Thomas threw a perfect pass to Fuller toward the corner of the end zone, and Fuller hauled it in for the touchdown. Journell's extra point tied things at 10 with 10:56 left in the game.

Journell nearly won the game in regulation for the Hokies, but his 51yard attempt with 2:20 remaining came up just short, and the game ultimately went into overtime.

2013 SUN BOWL

Virginia Tech quarterback Logan Thomas went down with an injury in the second quarter, and the Hokies never recovered, falling 42-12 to 17thranked UCLA in the Sun Bowl played at Sun Bowl Stadium in El Paso, Texas.

Tech trailed 14-7 at the time of Thomas' departure, and while the Hokies cut the lead to 14-10 in the

third quarter, they got no closer as UCLA pulled away in the fourth quarter.

UCLA quarterback Brett Hundley rushed for 161 yards and two scores, including an 86-yard scramble to give the Bruins the lead for good. He also threw for 226 yards and two touchdowns.

Offensively, Tech finished with 319 yards. Thomas led the Hokies in rushing with 49 yards on three carries. Mark Leal completed 12 of 25 passes for 130 yards in relief of Thomas as the Hokies finished the season 8-5.

2014 MILITARY BOWL

J.C. Coleman set a new Virginia Tech bowl record for rushing yards and Joey Slye booted four field goals as the Virginia Tech football squad wrapped up the 2014 season with a 33-17 win over the University of Cincinnati to claim the Military Bowl at Navy-Marine Corps Memorial Stadium. The win gave the Hokies their seventh win of the season and assured them of their 22nd straight winning season.

Cincinnati got off to a hot start offensively, moving up and down the field, but could only convert its 300 yards of first-half offense into 10 points. Leading 13-10, the Hokies got the ball first in the second half and went right down the field as Michael Brewer hit tight end Ryan Malleck from 1-yard out to give Tech a 20-10 lead. With the Bearcats on the move. Tech's defense swung the momentum to its side for good as linebacker Deon Clarke came blitzing up the middle to sack Gunnar Kiel. The ball popped loose and was scooped up by defensive tackle Nigel Williams. Williams rumbled 26 yards, but fumbled the ball and freshman Greg Stroman picked it up, returning it to the goal line before being driven into the end zone for a wild score.

Coleman was named MVP after running for 157 yards and a touchdown on 25 carries. The 157 yards set a new Tech bowl record for yards, surpassing Kevin Jones and Darren Evans, who each ran for 153 yards in a game.

Tech's defense allowed 489 yards of UC offense, but intercepted Kiel twice and clamped down in big situations to thwart drives.

Slye's four field goals tied the school record for made field goals in a bowl game. Justin Meyer hit four field goals in the 2012 Sugar Bowl against Michigan.



ORANGE BOWL

Virginia Tech 20, Cincinnati 7

2002 2002 2003 2005 2006 2006 2008 DIAMOND SAN EDANGICCO BOWL Insight GATOR BOWL **ORANGE BOWL** GATOR BOWL SAN FRANCISCO BOWL INSIGHT BOWL SUGAR BOWL CHICK-FIL-A BOWL Kansas 24, Florida State 30 Virginia Tech 20. California 52 Auburn 16 Virginia Tech 35 Georgia 31 Virginia Tech 21 Virginia Tech 17 Air Force 13 Virginia Tech 49 Virginia Tech 13 Louisville 24 Virginia Tech 24

hokiesports.com

FOOTBALL TEAM AWARDS PLAYERS WHO HAVE LED THE HOKIES UNDER COACH BEAMER

Most Valuable Player

most	valuable Player
1989	Scott Hill, Randy Cockrell
1990	Jimmy Whitten, Will Furrer
1991	Phil Bryant
1992	Jerome Preston
1993	Maurice DeShazo
1994	Cornell Brown
1995	Cornell Brown
1996	Jim Druckenmiller
1997	Al Clark, Marcus Parker
1998	Corey Moore, Al Clark
1999	Michael Vick
2000	Lee Suggs
2001	Ben Taylor
2002	Lee Suggs
2003	Kevin Jones
2004	Bryan Randall
2005	Darryl Tapp
2006	Branden Ore
	Xavier Adibi
2008	Victor "Macho" Harris
	Ryan Williams
	Tyrod Taylor
	Logan Thomas, David Wilson
	Logan Thomas
2013	Logan Thomas

Outstanding Senior

HISTORY

Sean Lucas
arwin Herdman
Greg Daniels
1ark Poindexter
Steve Sanders
Kevin Martin
Bryan Still
/averly Jackson,
Bryan Jennings
Michael Stuewe
Loren Johnson
Carl Bradley
Cory Bird

2001	Browning Wynn
2002	Lee Suggs
2003	Nathaniel Adibi, Jake Grove
2004	Richard Johnson
2005	Jeff King, Darryl Tapp
2006	Noland Burchette
2007	Xavier Adibi
2008	Orion Martin
2009	Cody Grimm
2010	John Graves
2011	Danny Coale
2012	Bruce Taylor
2013	Jack Tyler

Outstanding Defensive Lineman

outstanding be	
1989	Scott Hill
1990	Jimmy Whitten
1991	Wooster Pack
1992	Jerome Preston
1993	J.C. Price
1994	Cornell Brown
1995	J.C. Price
1996	Cornell Brown
1997	Kerwin Hairston
1998	John Engelberger
1999	Corey Moore
2000	David Pugh
2001	David Pugh
2002	Nathaniel Adibi
2003	Nathaniel Adibi
2004	Jim Davis
2005	Jonathan Lewis
2006	Noland Burchette
2007	Chris Ellis
2008	Jason Worilds
2009	Jason Worilds
2010	Steven Friday
2011	Derrick Hopkins
2012	Derrick Hopkins
2013	Derrick Hopkins

Outstanding Linebacker

1989	Randy Cockrell
	Archie Hopkins
	P.J. Preston
	Ken Brown
1993	Ken Brown
1994	George DelRicco
1995	George DelRicco
1996	Myron Newsome
1997	Steve Tate
1998	Jamel Smith
1999	Jamel Smith
2000	Ben Taylor
2001	Ben Taylor
2002	Mikal Baaqee
2003	Vegas Robinson
2004	Mikal Baaqee
2005	Vince Hall
2006	Vince Hall
2007	Xavier Adibi
2008	Brett Warren
2009	Cody Grimm
2010	Bruce Taylor
	Tariq Edwards
2012	Jack Tyler
2013	Jack Tyler

Outstanding Defensive Back

1989	Damien Russell
1990	Damien Russell
1991	Damien Russell
1992	Tyronne Drakeford
1993	Scott Jones
1994	William Yarborough
1995	William Yarborough
1996	Torrian Gray
1997	Pierson Prioleau
1998	Pierson Prioleau
1999	Anthony Midget
2000	Ronyell Whitaker
2001	Ronyell Whitaker
	Willie Pile, Kevin McCadam

2002	Willie Pile
2003	Michael Crawford
2004	Vincent Fuller,
	Eric Green, Jimmy Williams
2005	Jimmy Williams
2006	Brandon Flowers
2007	Brandon Flowers
2008	Victor "Macho" Harris
2009	Rashad Carmichael
2010	Jayron Hosley
2011	Kyle Fuller
2012	Anton Exum
2013	Kendall Fuller

Outstanding Specialist

	Mickey Thomas
1990	Chris Baucia, Marcus Mickel
	Bo Campbell
1992	James Depoy, Brian Reaves
1993	Robbie Colley
1994	Robbie Colley
1995	Atle Larsen
1996	Shawn Scales
1997	Shayne Graham
1998	Jimmy Kibble
1999	Shayne Graham
2000	Carter Warley
	Wayne Ward
	Vinnie Burns
2003	James Anderson,
	Vinnie Burns
	Vinnie Burns
	Brandon Pace, Nic Schmitt
	Brandon Pace
	Jud Dunlevy
	Dustin Keys
	Matt Waldron
	Chris Hazley
	Danny Coale, Justin Myer
	Cody Journell
2013	A.J. Hughes

Outsta	nding Offensive Lineman
1989	Eugene Chung
1990	Eugene Chung
1991	Eugene Chung
	Jim Pyne
1993	Jim Pyne
1994	Jay Hagood, Chris Malone
1995	Billy Conaty
1996	Billy Conaty
1997	Gennaro DiNapoli
1998	Derek Smith
1999	Keith Short
2000	Matt Lehr
2001	Matt Wincek, Steve DeMasi
2002	Jake Grove
2003	Jake Grove
2004	Will Montgomery
2005	Jimmy Martin
2006	Duane Brown
	Duane Brown
2008	Ryan Shuman
	Ed Wang
	Greg Nosal
2011	Blake DeChristopher
2012	Nick Becton
2013	Andrew Miller

Outstanding Offensive Lineman

Outstanding Offensive Back

outota	namy enemere baek
1989	Vaughn Hebron
1990	Vaughn Hebron, Phil Bryant
1991	Phil Bryant
1992	Tony Kennedy
1993	Dwayne Thomas
1994	Dwayne Thomas
1995	Dwayne Thomas
1996	Ken Oxendine,
	Brian Edmonds
1997	Ken Oxendine
1998	Shyrone Stith
1999	Shyrone Stith
2000	Lee Suggs

FOOTBALL LOCKER ROOM





In November of 2010, the Virginia Tech football team moved into its new locker room – a locker room that ranks as one of the best in the nation.

The \$18 million building is nearly 42,000 square feet. The locker room, which is on the first floor of the building and was named in honor of longtime coach Frank Beamer thanks to the generosity of several donors, is 14,800 square feet and has lockers that are among the biggest in the nation. The lockers, which are 42 inches wide and made of wood, include a ventilation system to keep football pads and helmets dry, as well as individual safes for players to store valuables. Each locker also has electrical outlets for cell phone chargers and other electrical equipment.

At the entrance to each small hallway of lockers are words that define the Virginia Tech football program. These words include family, loyalty, trust and consistency.

The locker room also includes showers, a cold tub, a hot tub, a steam room and a sauna that is used extensively to help players recover from injuries and everyday aches and pains. The coaches also have their own locker room, which is adjacent to the large room with the hot and cold tubs, and the steam room and sauna.

The locker room has a definite Virginia Tech feel to it. It features a time clock and a lunch pail as soon as a player walks through the main entrance. These two things signify hard work and that one needs to put in the time to reap the rewards.

The second floor of the building is 12,900 square feet and includes a players' lounge and a study room. The lounge area has multiple 65-inch high definition televisions, pool tables and couches for players to sit and re-hydrate after practice. The study area features 12 study stations, with a computer at each station.

Adjacent to the lounge area is a 2,900 square-foot balcony that overlooks the Steve Johnson Practice Fields. Grills on the balcony allow for team cookouts, while also providing an area for recruits to gather on game day.

The building contains a third floor, but that floor was constructed for the wrestling program, which uses it as a wrestling room for practices. The floor also holds the wrestling team's locker room and coaches' offices.

2001	Jarrett Fergusoi
2002	Lee Sugg
2003	Kevin Jone
2004	Bryan Randa
2005	Cedric Humes, Marcus Vic
2006	Branden Or
2007	Tyrod Taylo
2008	Darren Evan
2009	Ryan William
2010	Darren Evans, Tyrod Taylo.
2011	David Wilson
2012	Logan Thoma
2013	Trey Edmund

Outstanding Receiver

outotalla	ing ite cerver
1989	Myron Richardsor
1990	Nick Culler
1991	Bo Campbel
1992	Antonio Freemar
1993	Antonio Freemar
1994	Bryan Stil
1995	Jermaine Holmes
1996	Bryan Jennings
1997	Shawn Scales
1998	Ricky Hal
1999	André Davis
2000	Emmett Johnsor
2001	André Davis
2002	Ernest Wilford
2003	Ernest Wilford
2004	Jeff King
2005	Jeff King
2006	Josh Morgar
2007J	osh Morgan, Justin Harpe
	Greg Boone
2009	Jarrett Boykir
2010	Andre Smith
2011	Jarrett Boykir
	Corey Fulle
2013	Willie Byrr
	1

Blacksburg Sports Club Paul Frederick Cobb Award

This award is given in memory of former Tech player Freddie Cobb. who was awarded the Navy Cross for heroism in Vietnam. It goes to the most spirited player.

1993	Jim Petrovich
1994	William Ferrell
1995 La	wrence Lewis, Jim Baron
	Shaine Miles
	Danny Wheel
	Jimmy Kibble
	'
2000	Tee Butler, Benny Wolfe
2001	Brian Welch
2002	Ronyell Whitaker
2003	Steve Canter
2004	James Griffin
2005	Jason Murphy
2006	Ryan Hash
2007	Scott King
2008	Jonas Houseright
2009	Greg Boone
2010	
2011	Eddie Whitley
	George George
	Derrick Hopkins

John William Schneider Award

This is given in memory of former player William Schneider, who was killed in an automobile crash. It goes to a player who excels in athletics, scholarship and leadership.

1989	Rich Fox
1990	Lamar Smith
1991	Will Furrer
1992	Kirk Alexander
1993	Marcus McClung
1994	Chris Peduzzi
1995 Chr	ris Malone, Jeff Holland
1996	Brandon Semones
1997	Korey Irby
1998	Ken Handy
1999 Greg	shockley, Steven Hunt
	Dave Kadela
2001	Bob Slowikowski
2002	Willie Pile
2003	Keith Willis
2004	Kevin Lewis
	James Anderson
2006	Nick Leeson

2007	Carlton Weatherford
2008	Dustin Pickle
2009	Cam Martin
2010	Beau Warren
2011	Chris Drager
2012	Antoine Hopkins
2013	Trev Gresh

Lawrence R. White Award

This award is given in honor of the
late Lawrence White, a former Tech
linebacker who excelled in the weight
room and was a positive role model
for all Tech football players. It is
given to the team's most outstanding
strength and conditioning athlete.
1997Todd Washington
1998 Dwight Vick
1999Michael Hawkes
2000Josh Redding
2001Larry Austin
2002Anthony Davis
2003 Cols Colas
2004Brandon Manning
2005 Will Montgomery
2006Jesse Allen
2007 Carlton Weatherford
2008 Devin Perez
2009 Demetrius Taylor
2010 Kenny Younger
2011 Jaymes Brooks
2012Joey Phillips
2013 Derrick Hopkins

Wes Worsham Award

Named for long-time Tech su	рро	rter
Wes Worsham, this award is g	give	n to
a player who exceeds expec	tati	ons
and surprises everyone w	ith	his
performance.		
1997 Brad	Bay	/lor
1998 Ryar	n Sm	nith
1999Tim Sch	inec	ker
2000Josh R	edd	ing
2001Dan Wi	lkins	son
2002Lama	nr Co	obb

2003	. Chris Shreve, Garnell Wilds
2004	Jon Dunn
2005	Tim Sandidge
2006	Brenden Hill
2007	Jud Dunlevy
2008	Purnell Sturdivant
2009	Matt Reidy
2010	Brian Saunders
2011	Cris Hill
2012	Corey Fuller
2013	J.R. Collins

Edward G. Ferrell Award

This award is given in honor of the late Eddie Ferrell, whose hard work, sense of humor, devotion and unselfishness touched thousands of athletes during his 28-year career as a trainer at Tech. It is given to the player who best exemplifies hard work and unselfishness. Lamont Pegues 1998

1990	Lamont regues,
	Angelo Harrison
1999	Nathaniel Williams
2000	Anthony Lambo
2001	Chad Beasley
2002	Luke Owens
2003	Doug Easlick
2004	Jason Lallis
2005	Justin Hamilton
2006	Cory Price
2007	D.J. Parker
2008	Cory Holt
2009	Richard Graham
2010	Davon Morgan
2011Josh Ogl	esby, Barquell Rivers
2012	Alonzo Tweedy
2013 Logan T	homas, Tyrel Wilson

Williams-Moss Award

Named in honor of John E. Williams, a former Dean of the College, and Joseph S. Moss, a former player and coach at Tech. The award goes to the player who demonstrates the highest quality of leadership and character.

1999 Chris Cyrus	
2000 Nick Sorensen	
2001Jarrett Ferguson	
2002Billy Hardee	
2003Jacob Gibson	
2004 Mike Daniels	
2005Jordan Trott, Blake Warren	
2006Nic Schmitt	
2007 Eddie Royal	
2008 Brett Warren	
2009Nekos Brown	
2010 Tyrod Taylor	
2011 Greg Nosal	
2012 Michael Via	
2013Kyle Fuller	

Paul Torgersen Award

Given in honor of former Tech President Paul Torgersen who has served the university with distinction for three decades in a variety of capacities. The award goes to a player who shows a commitment to hard work and great effort every time he takes the field. 1999John Engelberger

2000	Cullen Hawkins
2001	Jake Houseright
2002	Shawn Witten
2003	Ernest Wilford
2004	James Miller
2005	Mike Imoh
2006	Cary Wade
2007	Duane Brown
2008	Sean Glennon
2009	Cordarrow Thompson
2010	Chris Hazley
2011	Andrew Lanier
2012	Martin Scales
2013	Tony Gregory, James Gayle

HISTORY

EVE JOHNSON PRACTICE FIELDS

The Virginia Tech football practice fields, located between Lane Stadium and Cassell Coliseum, were renamed the Steve Johnson Practice Fields in recognition of the accomplishments and philanthropy of alumnus Steve Johnson of Bristol, Va.

A standout tight end for the Hokies in the mid- and late-1980s, Johnson earned a bachelor's of secondary education from Virginia Tech in 1988. Following his college career, Johnson played for the Dallas Cowboys and New England Patriots, and currently serves as president and owner of Bristol, Va.-based Johnson Commercial Development, one of the largest commercial developers in the southeastern United



States. Johnson Commercial Development is currently developing the Pinnacle, a 1 million-square-foot upscale retail development under construction in Bristol, Tenn.

Johnson is a generous supporter of the underconstruction Virginia Tech facility, indoor practice having made a \$1 million pledge toward construction. He previously contributed to the university to support construction of the Merryman Athletic Facility, which includes a room for speed and agility training that also bears his name. Johnson is a member of the Ut Prosim Society, a select

group of Virginia Tech's most generous supporters.

The new indoor facility, located on the east side of the practice field, was completed this past summer.

HOME OF THE HOKIES LANE STADIUM/WORSHAM FIELD

Rising high into the mountainous sky of the New River Valley, Virginia Tech's Lane Stadium enters its 51st year of football competition in 2015. The Tech football team has enjoyed over two decades of success, going to 22 straight bowl games and winning 10 or more games eight straight seasons from 2004-11. A big part of that success is the home-field advantage the Hokies enjoy at Lane Stadium/Worsham Field.

Billed as the toughest place in college football for opponents to play by Rivals.com in 2005 and one of the scariest places to play by ESPN.com in 2007, the Hokies play not only on one of the best playing surfaces in the nation, but with the south end zone and west side additions, the Hokies compete in one of the best stadiums in the nation.

Sitting at roughly 2,057 feet above sea level, the stadium is the second-highest among all FBS schools in the eastern United States, trailing only Appalachian State (3,300).

Completed in 1965, Lane Stadium/Worsham Field has gone through numerous changes, renovations and additions. But through it all, it has always been regarded as one of the finest places to watch - and toughest places for opponents to play – a college football game.

A TOWERING NEW LOOK

The third in a series of upgrades was completed at Lane Stadium/Worsham Field prior to the 2006 season, finishing off a magnificent project on the west side of the stadium.

Ground was broken in November of 2004 for the project and crews began building around the former press box, laying the above and below ground settings, as well as removing the two light towers on that side of the stadium.

At the conclusion of the 2004 season, the old press box was removed and the structure was filled in to match what was built up during the 2004 season.

A new press area on the west side, toward the south end zone, with a dining area and improved overall facilities, were a few of the additions.

Additional luxury suites, a new President's area, four private club seating areas, new concession stands, a ticket office, athletic fund offices, an athletics memorabilia area and a new student academic services area were also included in this project.

In addition, the fencing that surrounded the stadium was removed and the area on the west side exterior of the newly renovated stadium was landscaped with walkways and a weekday parking lot for ticket patrons and Hokie Club visitors. A flag plaza was installed near the southwest entrance. Dedicated to former football player and current Hokie Club supporter John Moody, it is a terrific meeting place with the U.S. flag flying alongside the commonwealth of Virginia flag and a Tech flag.

In the summer of 2003, \$1.9 million was raised

to fund the ongoing planning of the west side expansion, allowing for the ground breaking of the west side project.

In 2005, the inside of the stadium was also given a new look as Hokie Stone was added to the walls in each of the end zones, so there's no question as to where the game is being played for fans watching on television.

With continuous additions and improvements, Lane Stadium has kept up its reputation as one of the best places for college football.

THE SOUTH END ZONE

Prior to the 2002 season, Tech added 11,120 seats in the south end zone to enclose that end of the stadium. The double-deck structure is similar to the Cleveland Browns' "Dawg Pound" section and has bleacher, bench-back and club seats. The structure is enclosed, but has gaps between the existing structure and the new one. This is because of new building codes and a desire to get fans closer to the field.

Below the south end zone stands are several features: A football visitor's locker room which can be divided and used for other sports' visiting teams in the winter and spring.

The June Oblinger Shott Media Center, which houses a press room, two press conference areas, three radio rooms, a photo work room and several storage rooms.

The outside of the facility also received a new look, making the entrance more inviting. Walkways and landscaping give the south and west sides a more appealing entrance for fans and teams.

Another addition to the facility is the turf and drainage system that was replaced in the summer of 2001 as Tech became the first collegiate football team to have a new state-ofthe-art GreenTech ITM natural Bermuda grass sports field system. It provides excellent drainage with irrigation lines and a vacuum system that can handle up to 16 inches of rain an hour. In the winter of 2003-04, a heating system was installed to keep the grass at an optimum temperature during the winter months.

This innovative system is in place in just a handful of other stadiums in the world and makes Worsham Field one of the finest playing surfaces around.

A WINNING TRADITION

On Sept. 22, 1994, Tech won its 100th game in Lane Stadium in memorable fashion before a national television audience on ESPN with a 34-6 win over rival West Virginia.

On Nov. 1, 2003, Tech upset No. 2 Miami 31-7 to pick up its 150th all-time win at Lane Stadium, marking the highest-ranked opponent the Hokies have ever defeated.

Tech's overall record at Lane Stadium is 208 wins, 76 losses and six ties in 50 years of play. The Hokies are 134-39-1 at home during Coach Frank Beamer's tenure at Virginia Tech and more impressively, are 113-25 in Blacksburg during the past 22 seasons.

Score

23-21

13-10

17-13

8-14

21-14

10-22

31-11

31-11

38-13

7-16

55-7

34-6

34-6

47-0

31-11

52-10

43-0

31-7

41-17

23-13

41-20

62-0

9-7

LANE STADIUM HISTORIC MILESTONES

	Date	Opponent	Result
First Win at Lane Stadium	Oct. 2, 1965	William & Mary	W
First Televised Game	Oct. 29, 1966	Florida State	W
25th Win at Lane Stadium	Oct. 11, 1975	Florida State	W
50th Win at Lane Stadium	Oct. 3, 1981	Memphis State	W
First CBS Game	Sept. 18, 1982	Miami (Fla.)	L
First Night Game	Nov. 25, 1982	Virginia	W
First Game Under Coach Beamer	Sept. 12, 1987	Clemson	L
First Win Under Coach Beamer	Oct. 3, 1987	Navy	W
75th Win at Lane Stadium	Oct. 3, 1987	Navy	W
First ESPN Game	Nov. 24, 1990	Virginia	W
First BIG EAST Game	Sept. 26, 1992	West Virginia	L
First BIG EAST Win	Oct. 16, 1993	Temple	W
100th Win at Lane Stadium	Sept. 22, 1994	West Virginia	W
First Thursday Night Game	Sept. 22, 1994	West Virginia	W
Program's 1,000th Game	Sept. 4, 1999	James Madison	W
125th Win at Lane Stadium	Sept. 23, 1999	Clemson	W
First ESPN GameDay Appearance	Oct. 16, 1999	Syracuse	W
Frank Beamer's 100th Win at Tech	Sept. 1, 2001	Connecticut	W
Tech's 600th win	Sept. 6, 2003	James Madison	W
150th win at Lane Stadium	Nov. 1, 2003	Miami	W
First ACC Game and Win	Sept. 18, 2004	Duke	W
250th game at Lane Stadium	Nov. 6, 2008	Maryland	W
200th win at Lane Stadium	Oct. 13, 2012	Duke	W
Musicia Taskis all times us and at Law	- Ct - diama 200 70 0	(50	

Virginia Tech's all-time record at Lane Stadium: 208-76-6 (50 years)

Longest Winning Streak at Lane Stadium: 16 games

(first, 47-0, James Madison, 1999 - last, 34-20, Boston College, 2001)

HISTORY

HISTORY

SERIES RECORDS

Following is a list of the 65 schools that Virginia Tech has faced in Lane Stadium and a breakdown of the Hokies' home record against those teams since the stadium opened in 1965.

	w	L	т	East Carolina	6	3	0	Miami (Fla.)	7	5	0	Syracuse	6	2	0
Akron	4	0	0	East Tennessee State	2	0	0	Miami (Ohio)	0	1	0	Temple	6	1	0
Alabama	0	1	0	Florida A&M	1	0	0	Navy	1	0	0	Texas A&M	1	1	0
Alabama-Birmingham	2	0	0	Florida State	4	5	1	Nebraska	1	0	0	Tulane	2	0	0
Appalachian State	4	0	0	Furman	1	0	0	Northeastern	1	0	0	Tulsa	1	2	0
Arkansas State	4	0	0	George Washington	1	0	0	North Carolina	4	1	0	Vanderbilt	3	0	0
Auburn	0	1	0	Georgia Tech	4	2	0	North Carolina State	2	1	1	Villanova	3	0	0
Austin Peay	1	0	0	Houston	0	1	1	Ohio University	3	0	0	Virginia	16	6	1
Boston College	6	4	0	James Madison	6	1	0	Oklahoma State	1	0	0	VMI	5	2	0
Bowling Green	3	0	0	Kansas State	0	1	0	Pittsburgh	5	1	0	Wake Forest	5	4	0
Buffalo	1	0	0	Kent State	2	0	0	Richmond	8	1	0	West Virginia	11	6	1
Central Florida	2	0	0	Kentucky	2	3	0	Rhode Island	1	0	0	Western Carolina	1	0	0
Central Michigan	1	0	0	Louisville	3	0	0	Rutgers	6	0	0	Western Kentucky	1	0	0
Cincinnati	3	2	0	LSU	1	0	0	South Carolina	1	4	1	Western Michigan	3	0	0
Clemson	2	6	0	Marshall	4	0	0	SMU	1	0	0	William & Mary	13	2	0
Connecticut	2	0	0	Maryland	3	1	0	Southern Miss	4	2	0	Totals	208	75	6
Duke	7	1	0	Memphis State	2	1	0	SW Louisiana	1	0	0	2015 home oppon	ents in b	old ty	ıpe

Since joining the ACC prior to the 2004 season, Tech has accumulated a record of 53-14 at home. including a conference mark of 32-12. The Hokies went 32-9 at Lane Stadium/Worsham field while a member of the BIG EAST.

A large part of that impressive record is the home-field environment created by the fans as Lane Stadium was sold out for 94 consecutive games, starting with the final home game of the 1998 season against Virginia and running through last season.

LANE AND WORSHAM

On Sept. 5, 1992, Worsham Field was officially dedicated in honor of Wes and Janet Worsham, longtime Hokie supporters from Kilmarnock, Va. The Worshams pledged \$1 million to the university's Second Century Campaign. The Campaign raised over \$18.6 million, almost \$1.7 million more than the original goal, thanks to the support of people like the Worshams.

The stadium is named for the late Edward H. Lane, a graduate of the university and a former member of the Board of Visitors. Lane headed an educational foundation project which raised more than \$3 million for the original construction. Lane's personal donation was the first received by the fund.

The original cost was \$3.5 million, compared with \$3.2 million spent for the addition on top of the east stands. The stadium's original capacity was 40,000, but the addition, completed in 1980, raised that number to 52,500. The relocation of bleacher seats dropped the total capacity to under 50,000.

Lane Stadium, featuring a modern lighting system and a seating capacity of 65,632 for this season after a new section of club seats were replaced on the west side in 2012, ranks as one of the nation's finest collegiate football facilities.

Before moving to Lane Stadium, Tech played its home games in Miles Stadium, which had a seating capacity of 17,000. The late Stuart K. Cassell proposed the new stadium as a part of a general plan for a number of new facilities for the school.

THROUGH THE YEARS

Original construction of Lane Stadium began in April, 1964 and was completed four years later. The Hokies did not wait for completion, playing their first game in the stadium on Oct. 2, 1965. Tech defeated William & Mary, 9-7, that day with only the west stands and the center section of

the east bleachers completed. Official dedication ceremonies took place Oct. 23 before a 22-14 win over Virginia.

Through the years, the stadium has seen several changes and renovations. In 1982, the lighting system was added to the facility. The system was first used in Tech's nationally televised 21-14 Thanksgiving Day victory over Virginia that season. The game was broadcast on WTBS and was the first nationally televised game from Lane Stadium.

Prior to the 1989 season, Lane Stadium underwent further improvements. Tech received



HOME OF THE HOKIES

LANE STADIUM/WORSHAM FIELD

a donation of 16 flags with the "VT" logo for the stadium. Lane Stadium also received a new paint job which included the addition of maroon and orange stripes around the inner walls of the facility.

In 1991, a new scoreboard bearing BIG EAST Conference logos replaced the old scoreboard at the south end of the stadium, while a new auxiliary scoreboard was placed at the north end. In the spring of 1994, renovations were completed on seven lower sections of the east stands. Renovations included replacing concrete risers and the addition of wheelchair seating.

Before the 1994 season, plaques bearing retired jerseys of Tech heroes Bruce Smith, Carroll Dale, the late Frank Loria and Jim Pyne were added to the wall in the north end zone. With the addition of the north end zone seats, the four retired numbers now fly on flag poles above those stands.

In 2002, three more flags – those bearing the names and numbers of Frank Beamer, Michael Vick and Cornell Brown – were added, retiring their jerseys, but not their numbers. In 2006, a banner for center Jake Grove was added to that collection, as well as one for Corey Moore in 2009.

In 2008, banners were placed on both the east and west sides on beams honoring conference player of the year and national award honorees, including Bronko Nagurski Trophy and Lombardi Award winner Corey Moore and Outland Trophy honoree Bruce Smith.

Prior to the 1998 season, the oldest bleachers were replaced with new locust wood and the stands were waterproofed and top coated. On the east side, the roof on the former visitors' locker room was replaced along with the wooden bleachers in the three sections above the dressing room. Also, additional handicapped seating was added.

In addition to the seats in the north end zone constructed before the 1999 season, the interior block walls and concourse tunnels were seal-coated to match the exterior of Cassell Coliseum and the Merryman Center.

Before the 2000 season, a new scoreboard, complete with "HokieVision" was installed behind the north end zone bleachers. That

board was replaced by a massive structure prior to the 2013 season.

The south end zone construction project eliminated the old wooden bleachers in that area. But the north end zone bleachers were expanded down to the field, adding close to 600 new, permanent seats to make the north end zone look similar to the new south end zone. This is where The Marching Virginians – one of Tech's two marching bands – sit. These moves cut the capacity to 53,662.

Prior to the 2000 season, approximately 3,000 permanent bleacher seats were added in the north end zone, and, prior to the 1999 season, 2,100 permanent seats were added in the same end zone. In 2003, permacaps were installed over all the wooden seats to enhance fan comfort.

In the 2013-14 academic year, a distributive antennae system (DAS) was erected behind the east stands as part of a campus-wide upgrade of cellular phone service. It increases cell phone capacity across campus and particularly on game days when nearly 60,000 people — many with smart phones — enter the stadium.

LONGTIME COMMUNICATIONS GURU RETIRES AFTER 40 YEARS AT TECH

Dave Smith, Virginia Tech's associate AD for athletics communications, retired from his post June 1 after nearly 40 years of working for the athletics department in the communications office.

Smith, a 1970 graduate of the school, started working at Tech in 1975 and toiled as an assistant for 23 years. He worked with nearly every sport at the beginning of his career before eventually becoming the primary contact for men's basketball and baseball.

In 1998, then-AD Jim Weaver named Smith the leader of the communications office after Jack Williams retired. In addition to running the dayto-day operations of the office, Smith remained as the media contact for the baseball program and assumed the duties as the primary contact for the football program. He handled all media requests for head football coach Frank Beamer during his final 17 years, and the Roanoke, Virginia, native helped produced game notes, game recaps and media guides as well during that time.

The College Sports Information Directors of America honored Smith with a Lifetime Achievement Award at the annual convention in Orlando, Florida, on June 15. This award goes to the CoSIDA member who has served at least 25 years in the profession and is retiring or leaving the profession. In 2013, the Virginia Sports Information Directors presented Smith with a Distinguished Service Award, which goes to individuals who have promoted college athletics and the concept of the student-athlete and who have worked for a minimum of 20 years.



The athletics department honored Smith a couple times over his final year, presenting him with a football jersey before the Hokies' last home game in 2014 and showing a video tribute of his career during a departmental staff meeting.

Smith and wife Debbie, a math instructor at Tech, plan on remaining in Blacksburg for the foreseeable future, while mixing in vacations to Charleston, South Carolina, and Hilton Head, South Carolina, and trips to concerts to watch their favorite bands.

LANE STADIUM RECORDS

TOP PERFORMANCES (1965-2014)

Best Record: 7-0, 1996 Worst Record: 0-3-1, 1969 Most Points Scored: Tech - 77 vs. Akron, 1995; Opponent - 49, Houston, 1974 Highest Combined Score: 104 pts., 77-27 win against Akron, 1995 Lowest Combined Score: 3 pts., 3-0 win against Villanova, 1967 Longest Run from Scrimmage: Tech – 86 yds., tb J.C. Coleman vs. Duke, 2012; Opponent - 89 yds., rb Wes McFadden of Clemson, 1987 Longest Pass Completion: Tech – 91 yds., qb Steve Casey to wb Sidney Snell vs. VMI, 1979; Opponent - 97 yards, qb Tim Hasselbeck to wr Dedrick Dewalt, Boston College, 1999 Longest Interception Return: Tech – 98 yds., ilb Jamel Smith vs. Rutgers, 1998; Opponent - 99 yds., db Marcus Mauney of West Virginia, 1974 Longest Kickoff Return: Tech – 99 yds., Eddie Hunter vs. South Carolina, 1986; Opponent - 100 yds., Jimmy Stewart of Tulsa, 1976 Longest Punt Return: Tech – 95 yds., Frank Loria vs. Miami (Fla.), 1967; Opponent - 88 yds., Larry Carter of Kentucky, 1978 Longest Field Goal: Tech - 61 yds., Wayne Latimer vs. Florida State, 1975; Opponent – 56 yds., Kenny Stadlin of Virginia, 1984 Most Yards Rushing by an Individual: Tech – 253, Darren Evans vs. Maryland, 2008; Opponent - 241, Josh Harris of Wake Forest, 2010 Most Yards Rushing by a Team: Tech - 467, vs. William & Mary, 1985; Opponent - 441, Kentucky, 1974 Fewest Yards Rushing by a Team: Tech - minus 1, vs. Syracuse, 1987; Opponent – minus 28, Arkansas St., 1997 Most Yards Passing by an Individual: Tech - 527, Don Strock vs. Houston, 1972; Opponent - 498, Scott Milanovich of Maryland, 1993 Most Yards Passing by a Team: Tech - 527, vs. Houston, 1972; Opponent - 498, Maryland, 1993 Fewest Yards Passing by a Team: Tech - 11, vs. Richmond, 1975; Opponent - 15, Kentucky, 1974 Most Passing Attempts by an Individual: Tech - 53, Sean Glennon vs. Georgia Tech, 2006 and Don Strock vs. Houston, 1972; Opponent - 54, Dean May of Louisville, 1983 Most Passing Attempts by a Team: Tech - 54, vs. Georgia Tech, 2006; Opponent – 57, Appalachian State, 1982 and Maryland, 1993 Most Pass Completions by an Individual: Tech - 34, Don Strock vs. Houston, 1972; Opponent - 31, Byron Leftwich of Marshall, 2002 Most Pass Completions by a Team: Tech - 34, vs. Houston, 1972; Opponent - 36, Marshall, 2002 Most Pass Receptions by an Individual: Tech – 13, Nick Cullen vs. Southern Miss, 1990; Opponent - 13, Ron Sellers of Florida State, 1966 and Andre Callender of Boston College, 2007 Most Yards on Pass Receptions by an Individual: Tech – 194, Antonio Freeman vs. Temple, 1993; Opponent - 180, Herman Moore of Virginia, 1990 Most Total Offense by an Individual: Tech - 516 yds., Don Strock vs. Houston, 1972; Opponent - 516 yds., Scott Milanovich of Maryland, 1993 Most Total Offense by a Team: Tech - 641 yds., vs. Maryland, 1993; Opponent - 649 yds., Maryland, 1993 Most Combined Total Offense: 1,290 yds., Tech (641 yds.) vs. Maryland (649 yds.), 1993 Most Touchdowns by a Team: Tech - 11, vs. Akron, 1995; Opponent - 7, Houston, 1974 Most Points Scored by an Individual: Tech – 26, fb George Constantinides vs. Richmond, 1967; Opponent – 24, rb Mike Dingle of South Carolina, 1990 Most Rushing Touchdowns by an Individual: Tech – 4, five times (most recent: tb Ryan Williams vs. NC State, 2009); Opponent - 3, three times (most recent: rb Terrell Willis of Rutgers, 1993) Most Rushing Touchdowns by a Team: Tech - 8, vs. Akron, 1995; Opponent - 5, Kentucky, 1974 Most Touchdown Passes by an Individual: Tech – 4, three times (most recent: Bryan Randall vs. Florida A&M, 2004) Opponent - 4, three times (most recent: John Turman of Pittsburgh, 2000) Most Touchdown Passes by a Team: Tech - 5, vs. Temple, 1993; Opponent - 4, five times (most recent: Miami, 2011) Most Touchdown Receptions by an Individual: Tech – 3, Antonio Freeman vs. Maryland, 1993; Opponent - 3, two times (most recent: Larry Fitzgerald of Pittsburgh, 2002) Most Field Goals Made by an Individual: Tech - 6, Mickey Thomas vs. Vanderbilt, 1989; Opponent - 5, Rafael Garcia of Virginia, 1994 Most Points Kicking by an Individual: Tech - 18, Mickey Thomas vs. Vanderbilt, 1989; Opponent - 18, Rafael Garcia of Virginia, 1994

Most Interceptions by an Individual: Tech - 3, eight times (most recent: cb Kendall Fuller vs. Duke, 2013); Opponent - 3, Aaron Beasley of West Virginia, 1994 Most Interceptions by a Team: Tech - 6, vs. Rutgers, 1998; Opponent - 5, Virginia, 1992 & 1994 Most Interception Yardage by an Individual: Tech - 182, fs Ashley Lee vs. Vanderbilt, 1983; Opponent - 99, db Marcus Mauney of West Virginia, 1974 Most Interception Yardage by a Team: Tech - 182, vs. Vanderbilt, 1983; Opponent – 107, by East Carolina, 1991 Most Punts by an Individual: Tech - 12, two times (most recent: Gene Fisher vs. Miami, 1967); Opponent – 13, Bill Rudison of Akron, 1989 and Matt Schulte of Ohio, 2007 Most Punt Returns by an Individual: Tech – 10, two times (most recent: Bo Campbell vs. Akron, 1989); Opponent - 7, Rahsaan Vanterpool of West Virginia, 1994 Most Punt Returns by a Team: Tech - 10, two times (most recent: vs. Akron, 1989); Opponent - 8, Houston, 1974 Most Punt Return Yardage by an Individual: Tech - 164, Antonio Freeman vs. Pittsburgh, 1994; Opponent - 127, Larry Carter of Kentucky, 1978 Most Punt Return Yardage by a Team: Tech - 164, vs. Pittsburgh, 1994; Opponent - 127, Kentucky, 1978 Most Kickoff Returns by an Individual: Tech - 6, Marcus Mickel vs. Clemson, 1989; Opponent - 6, four times (most recent: Tyrone Walker of Western Michigan, 2004) Most Kickoff Returns by a Team: Tech - 8, vs. Houston, 1974 and vs. Virginia, 1994; Opponent - 9, George Washington, 1966 and Maryland, 1993 Most Kickoff Return Yardage by an Individual: Tech - 214. Marcus Mickel vs. Clemson, 1989: Opponent - 142, Phil Mosser of William & Mary, 1971 Most Kickoff Return Yardage by a Team: Tech – 245, vs. South Carolina, 1973; Opponent - 189, Rutgers, 1993 Most First Downs: Tech – 35, vs. Wake Forest, 2010; Opponent – 34, William & Mary, 1971 Fewest First Downs: Tech - 3, vs. Miami (Fla.), 1967; Opponent - 5, Virginia, 2006 and Ohio, 2007 Most Fumbles: Tech – 11, vs. Tulsa, 1976; Opponent – 8, Richmond, 1975 Most Fumbles Lost: Tech - 5 vs. Tulsa, 1976; Opponent - 5, two times (most recent: Clemson, 1985) Most Combined Fumbles: 17, Tech (11) vs. Tulsa (6), 1976 Most Combined Fumbles Lost: 10, Tech (5) vs. Tulsa (5), 1976 Most Yards Penalized: Tech - 163 vs. Wake Forest, 1983; Opponent - 160, Miami (Fla.), 1992 Largest Crowd: 66,233, 40 times (most recent: vs. North Carolina, 2011)+

Largest Crowd: 66,233, 40 times (most recent: vs. North Carolina, 2011 Smallest Crowd: 10,000, vs. VMI, 1977

+capacity of Lane Stadium was reduced to 65,632 in 2012

HALL OF FAME MUSEUM

Since the start of the 2008 football season, fans have had the opportunity to visit Virginia Tech's Hall of Fame museum located on the west side of the football stadium. Covering two stories, the museum features all Hokie sports with galleries, display cases and interactive screens. Individual athletes honored include All-Americans,



Academic All-Americans and Tech's Hall of Fame members. Fans can review the history of Tech athletics through a photo timeline. The museum is open to the public Monday through Friday between 9 a.m., and 3 p.m. It is closed on weekends and on game days.



MERRYMAN FOOTBALL MEMORABILIA ROOM

Overlooking the Steve Johnson Practice Field, the football memorabilia room offers visitors several exciting exhibits on Virginia Tech's proud past. Among the many displays are spots dedicated to Tech's rich bowl history, legendary coach Frank Beamer, the Hokies' uniforms, the program's standout players and trophies from championships and awards earned over the years.

PRIDE AND JOY OF VIRGINIA TECH FOOTBALL

Special teams are an integral part of Hokie football and one of the units is called "Pride and Joy." These NFL players and Tech support staff are also a source of pride and joy due to their commitment to Virginia Tech on and off the field. Virginia Tech has a prominent display in the Hall of Legends in the Merryman Athletic Center to honor such former players.

John Engelberger was a dominating defensive end who went from walk-on, to four-year starter at Tech, to second-round NFL Draft pick, earning All-America honors and his college degree along the way.

Waddey Harvey was a standout who started three seasons at defensive tackle and won the coveted Williams Award for leadership and character before joining the Buffalo Bills. Frank and Cheryl Beamer sponsored Harvey for recognition on the Pride and Joy display.

Before starting an NFL career, Jim Pyne, a powerful center in the early 1990s, started 41 games and allowed just one sack in over 2,700 snaps on his way to becoming the Hokies' first unanimous All-American.

Michael Vick was an electrifying quarterback who made a lasting impact on college football

while helping Virginia Tech to a national championship game and back-to-back 11-1 seasons before becoming the top NFL Draft pick in 2001.

A two-time All-American, Cornell Brown became the first Virginia Tech football player to gain consensus All-America honors as a junior when he was named to five first teams in 1995. He was selected National Defensive Player of the Year by Football News in 1995.

Lester Karlin is a veteran member of the Virginia Tech staff who made his first contribution to Hokie athletics as a student assistant in the football equipment room from 1971-73 and then as the equipment manager from 1978 until retiring in 2014.

Pierson Prioleau saw action on more than 2,000 plays at rover and on special teams, while starting 36 consecutive games for the Hokies from 1995 through 1998. After helping Tech to two bowl championships, Prioleau began a productive NFL career that included a Super Bowl title with New Orleans in 2010.

Mickey Fitzgerald was a bruising tight end and fullback at Virginia Tech in the late 1970s who earned the nickname "The Incredible Hulk" with his physical style of play. In 1977, Fitzgerald became the first Tech back of the modern era to rush for over 100 yards in each of his first four starts as a running back.

Shayne Graham is a local product out of Dublin, Va., who earned All-BIG EAST honors as a place-kicker. He helped lead the Hokies to the 1999 National Championship game, kicking a game-winner as time expired to beat West Virginia and keep the perfect season alive. He has gone on to become one of the most accurate kickers in NFL history.

Nick Cullen played in 35 games as a wide receiver over a four-year career from 1987-1990 for the Hokies. In his senior season, he flourished, catching 37 passes for 568 yards and three touchdowns, including 13 passes in a single game against Southern Miss, which still stands as a school record for most receptions in a single game.

Steve Johnson is a long-time contributor to the Tech program and has the practice fields named in his honor. The tight end had eight touchdown catches in his Tech career and played two seasons in the NFL with the New England Patriots.

HOKIES IN THE PROS

SEAHAWKS

11



Xavier Adibi



James Anderson



Nick Becton



Jarrett Boykin



HOKIES IN THE NFL

Tennessee Titans

Ike Charlton New York Giants

Eugene Chung Indianapolis Colts

David Clowney Carolina Panthers

Billy Conaty Dallas Cowboys

John Cowne..... Washington Redskins

Ray CrittendenSan Diego Chargers

Carroll Dale Minnesota Vikings

André Davis Houston Texans

Anthony Davis St. Louis Rams

Jim Davis Jacksonville Jaguars

Gennaro DiNapoli Dallas Cowboys

Tyronne Drakeford Washington Redskins

Jim Druckenmiller San Francisco 49ers

Doug EaslickMiami Dolphins

Bill Ellenbogen. New York Giants

Chris Ellis Buffalo Bills

John EngelbergerDenver Broncos

Antone Exum, Jr. Minnesota Vikings Mike Faulkner New York Jets

Mickey Fitzgerald New York Giants

Brandon Flowers San Diego Chargers

Antonio Freeman Green Bay Packers

Jacksonville Jaguars

Jacksonville Jaguars

New York Jets

Buffalo Bills

New England Patriots

New England Patriots

Green Bay Packers Los Angeles Rams

New England Patriots **Cleveland Browns**

Tampa Bay Buccaneers

Tennessee Titans Oakland Raiders

New Orleans Saints San Francisco 49ers

San Francisco 49ers

Indianapolis Colts

Atlanta Falcons

Kansas City Chiefs

Philadelphia Eagles

Buffalo Bills

Seattle Seahawks

These former Hokies either are/were members of a National Football League team or a United States Football League (USFL) team, appearing in at least one game, or dressing on the active roster for a majority of the year, with the listed squad: (The players in **bold** were active as of June 1, 2015)

Xavier Adihi

Minnesota Vikings Houston Texans
James Anderson Atlanta Falcons Tennessee Titans Chicago Bears Carolina Panthers
Antonio Banks Minnesota Vikings
Ken Barefoot Washington Redskins
Chad BeasleyCleveland Browns
Tom Beasley Washington Redskins Pittsburgh Steelers

Nick Becton	lew Orleans Saints San Diego Chargers
Cory Bird	. Indianapolis Colts
Andy Bowling	Atlanta Falcons
Jarrett Boykin	Carolina Panthers Green Bay Packers
Gene Breen	. Los Angeles Rams Green Bay Packers

Pittsburgh Steelers

Cornell Brown Baltimore Ravens
Duane BrownHouston Texans
Ken Brown Denver Broncos
Robert Brown Green Bay Packers
Roger Brown New England Patriots New York Giants
Phil Bryant Philadelphia Eagles Buffalo Bills Kansas City Chiefs

John Burke	San Diego Chargers
	New York Jets
	New England Patriots
Rashad Carmichael	Philadelphia Eagles Houston Texans
Keion Carpenter	Atlanta Falcons Buffalo Bills


Al ChambleeTampa Bay Buccaneers

Kam Chancellor Seattle Seahawks



Kam Chancellor





John Engelberger



Antone Exum



Brandon Flowers



2015 VIRGINIA TECH FOOTBALL

PROS


156













Joshua Morgan

shoen Jarrett	Washington Redskins
yan Jennings	San Diego Chargers
ike Johnson	Detroit Lions Cleveland Browns Baltimore Stars
eve Johnson	New England Patriots
ck Jones	Phoenix Cardinals Cleveland Browns
e Jones	Indianapolis Colts
vin Jones	Chicago Bears Detroit Lions
ctor Jones	Detroit Lions Tampa Bay Buccaneers
we Kadela	Carolina Panthers Atlanta Falcons
ff King	Arizona Cardinals Carolina Panthers
att Lehr	New Orleans Saints Tampa Bay Buccaneers Atlanta Falcons Dallas Cowboys
nathan Lewis	Jacksonville Jaguars Arizona Cardinals
nny Lewis	New York Jets
vin McCadam	Carolina Panthers Atlanta Falcons
oug McDougald	New England Patriots
thony Midget	.Tampa Bay Buccaneers
ill Montgomery	Chicago Bears Denver Broncos Washington Redskins New York Jets Carolina Panthers
sh Morgan	New Orleans Saints Chicago Bears Washington Redskins San Francisco 49ers
rey Moore	Miami Dolphins Buffalo Bills
zz Nutter	Baltimore Colts Pittsburgh Steelers

ny Paige Niami Dolphins **Detroit Lions** New York Jets

New York Jets

E.	Brandon Frye Seattle Seahawks Miami Dolphins	Waverly Jackson Indianapolis Colts
	Corey Fuller Detroit Lions	Kyshoen Jarrett Washington Redskins
	Kyle Fuller Chicago Bears	Bryan JenningsSan Diego Chargers
		Mike Johnson Detroit Lions
	Vincent Fuller Detroit Lions	Cleveland Browns
	Tennessee Titans	Baltimore Stars
	Will Furrer Houston Oilers Chicago Bears	Steve Johnson New England Patriots
		Jock Jones Phoenix Cardinals
	James GayleWashington Redskins	Cleveland Browns
	Laurence GibsonDallas Cowboys	Joe Jones Indianapolis Colts
	Shayne GrahamNew Orleans Saints	Kevin Jones Kevin Jones
	Cleveland Browns	Detroit Lions
		Detroit Lions
	Houston Texans	
	Baltimore Ravens	Victor Jones Detroit Lions
	Miami Dolphins	Tampa Bay Buccaneers
	•	Tallipa Day Buccalleers
	New England Patriots	
	New York Giants	Dave Kadela Carolina Panthers
	Cincinnati Bengals	Atlanta Falcons
	6	Alidiila Falcoiis
and a second	Carolina Panthers	
	Buffalo Bills	Jeff King Arizona Cardinals
		Carolina Panthers
		Carolina Fantiers
	John GranbyDenver Broncos	
2		Matt LehrNew Orleans Saints
	Torrian Gray Minnesota Vikings	Tampa Bay Buccaneers
		Atlanta Falcons
	Eric Green Arizona Cardinals	Dallas Cowboys
-		
	Cody Grimm Tampa Bay Buccaneers	Jonathan Lewis Jacksonville Jaguars
		Arizona Cardinals
100 C	Jake Grove	
	Oakland Raiders	Kenny Lewis New York Jets
	Jay Hagood New York Jets	Kevin McCadam Carolina Panthers
	, 0	Atlanta Falcons
	DeAngelo Hall Washington Redskins	
	Oakland Raiders	Doug McDougaldNew England Patriots
	Atlanta Falcons	
		Anthony MidgetTampa Bay Buccaneers
10.00	Ricky Hall Benver Broncos	, , ,
1		Will Montromony Chicago Boon
	Kansas City Chiefs	Will Montgomery Chicago Bears
A		Denver Broncos
R	Justin Hamilton Washington Redskins	Washington Redskins
M.	Cleveland Browns	New York Jets
		Carolina Panthers
-		Carolina Fantiers
	Billy Hardee Baltimore Stars	
	New York Jets	Josh Morgan New Orleans Saints
	Denver Broncos	Chicago Bears
	Denver broneos	
		Washington Redskins
7	Justin Harper Baltimore Ravens	San Francisco 49ers
	Victor "Macho" Harris Washington Redskins	Corey Moore
	Philadelphia Eagles	, Buffalo Bills
100		Buildio Bills
	Waddey Harvey Buffalo Bills	Buzz Nutter Baltimore Colts
		Pittsburgh Steelers
	Mishaal Hawkaa	
0		Don Oakes Boston (N.E.) Patriots
	Michael Hawkes Carolina Panthers	
	Vaughn Hebron Denver Broncos	Philadelphia Eagles
	Vaughn Hebron Denver Broncos	
		Philadelphia Eagles
	Vaughn Hebron Denver Broncos Philadelphia Eagles	
	Vaughn Hebron Denver Broncos	Philadelphia Eagles
	Vaughn Hebron Denver Broncos Philadelphia Eagles	Philadelphia Eagles Ken Oxendine Atlanta Falcons
	Vaughn Hebron Denver Broncos Philadelphia Eagles Jayron Hosley New York Giants	Philadelphia Eagles Ken Oxendine Atlanta Falcons Tony PaigeMiami Dolphins
	Vaughn Hebron Denver Broncos Philadelphia Eagles	Philadelphia Eagles Ken Oxendine Atlanta Falcons



Corey Fuller



Kyle Fuller



James Gayle






Shayne Graham hokiesports.com



Vinston Painter Cleveland Browns Denver Broncos	Nick Sorensen Cleveland Browns Jacksonville Jaguars St. Louis Rams
Jesse Penn Dallas Cowboys	
Willie PileDallas Cowboys Kansas City Chiefs	Bryan Still Atlanta Falcons San Diego Chargers
	Shyrone Stith Indianapolis Colts
Carlton Powell Atlanta Falcons	Jacksonville Jaguars
George Preas Baltimore Colts	Don Strock Cleveland Browns Miami Dolphins
Pierson PrioleauNew Orleans Saints	Lee SuggsMiami Dolphins
Jacksonville Jaguars	Cleveland Browns
Washington Redskins	
Buffalo Bills San Francisco 49ers	Darryl Tapp Detroit Lions Washington Redskins
David Pugh Indianapolis Colts	Philadelphia Eagles Seattle Seahawks
Jim PynePhiladelphia Eagles	Ben Taylor Green Bay Packers
Cleveland Browns	Cleveland Browns
Detroit Lions	
Tampa Bay Buccaneers	Tyrod TaylorBuffalo Bills Baltimore Ravens
Rick RazzanoCincinnati Bengals	
Bill Renner Green Bay Packers	Logan Thomas Arizona Cardinals
Jimmy Richards New York Jets	Mark Udinski Pittsburgh Maulers (USFL)
	Dwight Vick Baltimore Ravens
George Roberts Atlanta Falcons	
San Diego Chargers Miami Dolphins	Marcus VickMiami Dolphins
	Michael Vick New York Jets
Aaron Rouse New York Giants	Philadelphia Eagles
Green Bay Packers	Atlanta Falcons
Eddie Royal Chicago Bears San Diego Chargers	David WangSt. Louis Rams
Denver Broncos	Ed Wang Oakland Raiders Buffalo Bills
Damien Russell San Francisco 49ers	T.J. Washington Carolina Panthers
Ricky Scales Houston Oilers	Todd WashingtonHouston Texans
Shawn Scales Pittsburgh Steelers	Tampa Bay Buccaneers
San Francisco 49ers	Ronyell Whitaker Minnesota Vikings
Bob Schweickert New York Jets	Tampa Bay Buccaneers
Mike Shaw Pittsburgh Maulers (USFL)	Garnell WildsCarolina Panthers Washington Redskins
Dave Smigelsky Washington Redskins Atlanta Falcons	Ernest Wilford Jacksonville Jaguars Miami Dolphins
Andre SmithCleveland Browns	
Dallas Cowboys	Chase Williams Oakland Raiders
Chicago Boars	

Jimmy Williams	Atlanta Falcons
Ryan Williams	Dallas Cowboys Arizona Cardinals



Jason Worilds	;	. Pittsburgh Steelers
---------------	---	-----------------------



Logan Thomas



Michael Vick







Chase Williams



Ryan Williams



Vinston Painter



Pierson Prioleau

Chicago Bears

Buffalo Bills

Bruce Smith..... Washington Redskins

Derek Smith..... Washington Redskins

Gary Smith.....Cincinnati Bengals



Eddie Royal



Darryl Tapp



Tyrod Taylor

PROS

HOKIES IN THE NFL DRAFT

Year	Player	Pos.	Round	Pick	Overall	Team	Year	Player	Pos.	Round	Pick	Overall	Team
1937	Herman "Foots" Dickerson	в	7	3	63	Chicago Cardinals	1999	Derek Smith	OT	5	32	165	Washington
1944	John Maskas	Т	14	11	142	Boston *	2000	John Engelberger	DT	2	4	35	San Francisco
1948	Frank Ballard	G	15		95	Buffalo (AAFC)	2000	Ike Charlton	CB	2	21	52	Seattle
1951	Sterling Wingo	В	28	9	337	L.A. Rams	2000	Corey Moore	LB	3	27	89	Buffalo
1953	Madison "Buzz" Nutter	С	12	3	136	Washington	2000	Anthony Midget	CB	5	5	134	Atlanta
1954	Tom Hughes	Т	25	11	300	Cleveland	2000	Shyrone Stith	RB	7	37	243	Jacksonville
1955	George Preas	G	5	2	51	Baltimore	2001	Michael Vick	QB	1	1	1	Atlanta
1955	Johnny Dean	В	7	9	82	San Francisco	2001	Cory Bird	S	3	29	91	Indianapolis
1955	Howie Wright	В	21	1	242	Chicago Cardinals	2001	Matt Lehr	OG	5	6	137	Dallas
1955	Jim Locke	Т	27	2	315	Baltimore	2002	André Davis	WR	2	15	47	Cleveland
1955	Tom Petty	Е	30	2	351	Washington	2002	Ben Taylor	LB	4	13	111	Cleveland
1957	Bob Wolfenden	В	13	2	147	L.A. Rams	2002	Kevin McCadam	SS	5	13	148	Atlanta
1957	Hilmer Olson	С	16	10	191	Detroit	2002	David Pugh	DT	6	10	182	Indianapolis
1957	Tom Dalzell	Т	22	11	264	Chicago Bears	2002	Bob Slowikowski	TE	6	39	211	Dallas
1958	Russ Moon	Т	24	4	281	Chicago Bears	2002	Chad Beasley	DT	7	7	218	Minnesota
1959	Jim Burks	Т	26	2	302	Philadelphia	2002	Derrius Monroe	DE	7	13	224	New Orleans
1960	Carroll Dale	Е	8	2	26	L.A. Rams #	2002	0	FB	7	40	251	Buffalo
1961	Don Oakes	Т	3	14	42	Philadelphia ‡	2003	Lee Suggs	RB	4	18	115	Cleveland
1961	Mike Zeno	G	16	4	214	L.A. Rams @	2003		FS	7	38	252	Kansas City
1961	Bernie Vishneski	Т	16	11	221	N.Y. Giants	2004	DeAngelo Hall	DB	1	8	8	Atlanta
1963	Gene Breen	Т	15	14	210	Green Bay ^	2004	Kevin Jones	RB	1	30	30	Detroit
1964	Jake Adams	E	13	9	177	St. Louis §	2004	Jake Grove	С	2	13	45	Oakland
1965	Bob Schweickert	В	3	1	29	San Francisco †	2004	Ernest Wilford	WR	4	24	120	Jacksonville
1965	Sonny Utz	FB	6	5	75	Dallas ‡‡	2004	Nathaniel Adibi	DE	5	13	145	Pittsburgh
1967	Andy Bowling	LB	4	25	105	St. Louis	2005	Eric Green	DB	3	11	75	Arizona
1967	Tommy Francisco	HB	14	6	347	Denver	2005	Vincent Fuller	S	4	7	108	Tennessee
1967	Donnie Bruce	G	16	16	409	Oakland	2005	Jon Dunn	OT	6	7	217	Cleveland
1968	Ken Barefoot	TE	5	2	113	Washington	2006	Jimmy Williams	DB	2	5	37	Atlanta
1968	Jim Richards	DB	8	18	210	N.Y. Jets	2006	, ,,	DE	2	31	63	Seattle
1969	Jim "Waddey" Harvey	Т	8	1	183	Buffalo	2006	James Anderson	LB	3	24	88	Carolina
1969	Rick Piland	G	13	24	335	Kansas City	2006	•	TE	5	23	155	Carolina
1970	Ken Edwards	RB	6	4	134	Buffalo	2006		DT	6	8	177	Arizona
1971	Jack Simcsak	Р	17	9	425	Denver	2006		DB	7	14	222	Cleveland
1973	Don Strock	QB	5	7	111	Miami	2006		OT	7	19	227	San Diego
1975	Ricky Scales	WR	13	15	327	Houston	2006	• ·	OL	7	26	234	Carolina
1975	Ken Lambert	DB	16	12	402	Houston	2006		RB	7	32	240	Pittsburgh
1976	Phil Rogers	RB	7	21	203	St. Louis	2007	Aaron Rouse	S	3	26	89	Green Bay
1977	Tom Beasley	DT	3	4	60	Pittsburgh	2007	David Clowney	WR	5	20	157	Green Bay
1980	Doug McDougald	DE	5	14	124	New England	2007	Brandon Frye	OT	5	26	163	Houston
1980	Kenny Lewis	RB	5	15	125	Oakland	2008		OT	1	26	26	Houston
1982	Robert Brown	LB	4	15	98	Green Bay	2008		DB	2 2	4	35	Kansas City
1984	Mike Johnson	LB	1		upplemental	Cleveland	2008	,	WR		11	42	Denver
1984	Tony Paige	FB	6	9	149	N.Y. Jets	2008		DE	3	9 19	72	Buffalo
1985	Bruce Smith	DE	1 2	1 16	1	Buffalo	2008		LB	4 5	19	118	Houston
1985	Jesse Penn	LB			44	Dallas	2008		DT	5	13	148 174	Denver San Francisco
1985	Ashley Lee	DB	8	10	201	Atlanta Dallas	2008	•	WR WR	7	8 8		San Francisco Baltimore
1985 1985	Joe Jones Al Young ††	TE DB	10 11	18 19	270 299		2008 2009	Justin Harper Victor "Macho" Harris		5	ہ 21	215 157	Philadelphia
1985	Eddie Hunter	RB	8	19	299 196	N.Y. Giants	2009		DB DE	2	21	52	
1987	Curtis Taliaferro	LB	8	13	208	N.Y. Jets Atlanta	2010		FS	2	20	133	Pittsburgh Seattle
			-				2010		OT	5	2	133	Buffalo
1988	Steve Johnson	TE	6 12	17 1	154	New England		•	P	6	3		
1988 1988	Carter Wiley Victor Jones	DB LB	12 12	5	306 310	Atlanta Tampa Bay	2010 2010		LB	7	4	172 211	Tampa Bay Tampa Bay
1988	Jock Jones	LB	8	19	212	Cleveland	2010	Ryan Williams	RB	2	6	38	Arizona
1990	Roger Brown	DB	ہ 8	22	212	Green Bay	2011	Rashad Carmichael	СВ	4	30	38 127	Houston
1990	Al Chamblee	LB	ہ 12	8	314	Tampa Bay	2011	Tyrod Taylor	QB	4	15	127	Baltimore
1991	Eugene Chung	OT	12	° 13	13	New England	2011	David Wilson	RB	0	32	32	N.Y. Giants
1992	Will Furrer	QB	4	23	13	Chicago	2012	Jayron Hosley	CB	3	31	94	N.Y. Giants
1992	Damien Russell	DB	4	25 11	107	San Francisco	2012	Danny Coale	WR	5	17	152	Dallas
1992	William Boatwright	G	7	19	187	Philadelphia	2012	Corey Fuller	WR	6	3	171	Detroit
1992	John Granby	DB	, 12	26	334	Denver	2013	Vinston Painter	OT	6	5	171	Denver
1994	Tyronne Drakeford	CB	2	33	62	San Francisco	2013	Kyle Fuller	CB	1	1	14	Chicago
1994	John Burke	TE	4	18	121	New England	2014	Logan Thomas	QB	4	20	120	Arizona
1994	Jim Pyne	C	7	6	200	Tampa Bay	2014	Antone Exum	S	6	6	182	Minnesota
1995	Antonio Freeman	WR	3	26	90	Green Bay	2015	Kyshoen Jarrett	DB	6	5	181	Washington
1995	Ken Brown	LB	4	26	124	Denver	2015	Laurence Gibson	OT	7	26	243	Dallas
1995	Bryan Still	WR	4	11	41	San Diego				,		275	
1996	J.C. Price	DT	3	27	88	Carolina	* 1/1	askas was also drafted by	the Rufi	alo franc	hise of	the All-Am	erica Football Conference (AAFC) in
1997	Jim Druckenmiller	QB	1	26	26	San Francisco		e 10th round with the 74t				CIC AITAIN	
1997	Torrian Gray	S	2	19	49	Minnesota		le was also drafted by the				of the NEI ;	n 1960
1997	Antonio Banks	CB	4	17	113	Minnesota							e 21st round of the 1961 draft.
1997	Cornell Brown	DE	6	31	194	Baltimore							
1998	Todd Washington	C	4	12	104	Tampa Bay				-	-		fourth round of the 1961 draft.
1998	Gennaro DiNapoli	G	4	17	109	Oakland							the 16th round of the 1963 draft.
1998	Ken Oxendine	FB	7	12	201	Atlanta						-	in the 12th round of the 1964 draft.
1998	Marcus Parker	RB	, 7	13	202	Cincinnati		-					the fourth round of the 1965 draft.
1999	Pierson Prioleau	S	4	15	110	San Francisco		z was also araftea by the ung only played basketba		-		. m the 13th	h round of the 1965 draft.
								ang only played baskelba		mina recili			

hokiesports.com

159

Outlook

Statt

Hokles

Ces

Keviev

SUPER BOWL AND **PRO BOWL HOKIES**

TECH PLAYERS IN THE SUPER BOWL

Game

Super Bowl I (1) Super Bowl II (2) Super Bowl III (3) Super Bowl VIII (8) Super Bowl XIII (13) Super Bowl XIV (14) Super Bowl XVI (16) Super Bowl XVII (17) Super Bowl XIX (19) Super Bowl XXV (25)

Super Bowl XXVI (26) Super Bowl XXVII (27) Super Bowl XXVIII (28) Super Bowl XXIX (29) Super Bowl XXXI (31)

Super Bowl XXXII (32)

Super Bowl XXXIII (33)

Super Bowl XXXV (35) Super Bowl XXXVI (36) Super Bowl XXXVII (37)

Super Bowl XLIII (43) Super Bowl XLIV (44) Super Bowl XLV (45)

Super Bowl VLVII (47) Super Bowl XLVIII (48)

Super Bowl XLIX (49)

(IA) - inactive for the game * - Super Bowl champion

Player, Pos. Carroll Dale, WR Carroll Dale, WR Jim Richards, S Carroll Dale, WR Tom Beasley, DT Tom Beasley, DT Rick Razzano, LB Don Strock, QB Don Strock, QB Roger Brown, CB Bruce Smith, DE Bruce Smith, DE Bruce Smith, DE Bruce Smith, DE Tyronne Drakeford, CB John Burke, TE Antonio Freeman, WR Antonio Freeman, WR Vaughn Hebron, RB Vaughn Hebron, RB Ken Oxendine, RB Cornell Brown, LB Nick Sorensen, S Todd Washington, OL Eric Green, CB Pierson Prioleau, S Chris Ellis, DE Jason Worilds, OLB Tyrod Taylor, QB

Kam Chancellor, S Vinston Painter, OT Kam Chancellor, S

Green Bay Packers * Green Bay Packers * New York Jets * Minnesota Vikings Pittsburgh Steelers * Pittsburgh Steelers * **Cincinnati Bengals** Miami Dolphins Miami Dolphins New York Giants * **Buffalo Bills Buffalo Bills Buffalo Bills Buffalo Bills** San Francisco 49ers * New England Patriots Green Bay Packers * Green Bay Packers * Denver Broncos * Denver Broncos * Atlanta Falcons Baltimore Ravens * St. Louis Rams Tampa Bay Buccaneers Arizona Cardinals (IA) New Orleans Saints * Pittsburgh Steelers (IA) Pittsburgh Steelers (IA) Baltimore Ravens *

Seattle Seahawks *

Seattle Seahawks


Denver Broncos (IA)

Team

HOKIES IN THE PRO BOWL

Name	Pos.	Team	Year
Duane Brown	OT	Houston	2012 (All-Pro - 1st)
	OT	Houston	2013
	OT	Houston	2014
Kam Chancellor	S	Seattle	2011
	S	Seattle	2013 (All-Pro - 2nd)
	S	Seattle	2014 (All-Pro - 2nd)
Carroll Dale	WR	Green Bay	1968
		Green Bay	1969
		Green Bay	1970
Brandon Flowers	CB	Kansas City	2013
Antonio Freeman	WR	Green Bay	1998 (All-Pro - 1st)
Shayne Graham	РК	Cincinnati	2005 (All-Pro - 2nd)
DeAngelo Hall	CB	Atlanta	2005
		Atlanta	2006
		Washington	2010
Mike Johnson	LB	Cleveland	1989
		Cleveland	1990
Buzz Nutter	С	Pittsburgh	1962
Don Oakes	Т	Boston	1968
Bruce Smith	DE	Buffalo	1987 (All-Pro - 1st)
		Buffalo	1988 (All-Pro - 1st)
		Buffalo	1989 (All-Pro - 2nd)
		Buffalo	1990 (All-Pro - 1st)
		Buffalo	1992 (All-Pro - 1st)
		Buffalo	1993 (All-Pro - 1st)
		Buffalo	1994 (All-Pro - 1st)
		Buffalo	1995 (All-Pro - 1st)
		Buffalo	1996 (All-Pro - 1st)
		Buffalo	1997 (All-Pro - 1st)
		Buffalo	1998 (All-Pro - 2nd)
Michael Vick	QB	Atlanta	2002*
		Atlanta	2004
		Atlanta	2005
		Philadelphia	2010

* was voted to the Pro Bowl, but did not participate due to injury.





Duane Brown

ATLANTIC COAST CONFERENCE

ACC TRADITION OF EXCELLENCE

DIRECTORY

Commissioner - John D. Swofford Executive Assistant to the Commissioner - Cecelia DiAmico

Senior Associate Commissioners

Amy Yakola, Chief of External Affairs Brad Hostetter, Chief of Internal Affairs Jeff Elliott, Chief Financial Officer Michael Strickland, Football Paul Brazeau, Men's Basketball Nora Lynn Finch, Women's Basketball Kris W. Pierce, Championships and Senior Woman Administrator Tim Lynde, Brand Marketing

Associate Commissioners

Mike Finn, Football Communications W. Scott McBurney, Advanced Media Brian Morrison, Men's Basketball Communications

Assistant Commissioners

Matt Burgemeister, Compliance & Governance Lee Butler, Men's Basketball Operations Brandon Neff, Championships Ben Tario, Football, Multimedia & Legal Affairs

Coordinators of Officials John Clougherty, Men's Basketball Charlene Curtis, Women's Basketball Doug Rhoads, Football

Directors

Shamaree Brown, Student-Athlete Programs & Compliance Kelly Campbell, Compliance Alyssa Francona, Football Operations & Event Management Brad Hecker, Women's Basketball Operations Lynne Herndon, Business Operations Donald Moore, Championships Christina L. Tracey, Information Systems Kara Tyree, Men's Basketball Operations Mailing: P.O. Drawer ACC Greensboro, NC 27417-6724

Shipping: 4512 Weybridge Lane Greensboro, NC 27407 Administrative Phone: (336) 854-8787 Fax: (336) 316-6097

Communications and Advanced Media Phone: (336) 851-6062 Fax: (336) 854-8797

Associate Directors

Steve Phillips, Communications Amy Ufnowski, Communications Steve "Slim" Vollinger, Advanced Media

Assistant Directors Ashley Champigny, Championships

Alyssa Duke, Women's Basketball Operations George Lane, Communications Ken Marra, Marketing Marianne Schroer, External Affairs

Office Coordinator & Desktop Publishing Emily Watkins

Website Coordinator Heather Hirschman

Coordinators

Susan Anthony, Finance & Administration Jennie Barrett, Championships T.C. Gammons, Operations Tracey Haith, Student-Athlete Programs, Compliance & Governance, Human Resources Emily Watkins, Office Coordinator/Desktop Publishing

Assistant Coordinator Eden Cassidy - Men's Basketball Operations & Officiating

Football and Basketball Video Assistant Allen Franklin

HOKIE FOOTBALL IN THE ACC

Bruce Tyalor, LB Davon Morgan, S Brian Saunders, P Honorable Mention Beau Warren, C Andre Smith, TE

2011: 11-3, 7-1 ACC (Coastal Division Champions) First Team Blake DeChristopher, OT (Jacobs Award for outstanding blocker) David Wilson, TB (Player of the Year, Offensive Player of the Year) Second Team Jaymes Brooks, OG Logan Thomas, QB Kyle Fuller, DB Eddie Whitley, DB Honorable Mention J.R. Collins, DE Antone Exum, DB Cody Journell, PK Greg Nosal, OG Bruce Taylor, LB

2012: 7-6, 4-4 ACC ACSMA Second Team James Gayle, DE Jack Tyler, LB Antone Exum, CB Honorable Mention Kyle Fuller, CB Antoine Hopkins, DT Bruce Taylor, LB

2013: 8-5, 5-3 ACC ACSMA Second Team Derrick Hopkins, DT Jack Tyler, LB Kendall Fuller. CB A.J. Hughes, P Third Team Luther Maddy, DT Kyle Fuller, CB Brandon Facyson, CB Honorable Mention Andrew Miller, OG David Wang, C James Gayle, DE Kyshoen Jarrett, S

2014: 7-6, 3-5 ACC ACSMA First Team Kendall Fuller, CB Second Team Dadi Nicolas, DE Third Team Bucky Hodges, TE Ken Ekanem, DE Corey Marshall, DT Honorable Mention Isaiah Ford, WR Luther Maddy, DT Nigel William, DT

2004: 10-3, 7-1 ACC (ACC Champions; Beamer COY) First Team Brandon Pace, PK Bryan Randall, QB (POY; Offensive POY) Darryl Tapp, DE Jimmy Williams, DB Second Team Jim Davis. DT Jon Dunn, OT Jeff King, TE Honorable Mention Vincent Fuller. DB Jonathan Lewis, DT Jimmy Martin, OT Will Montgomery, C

2005: 11-2, 7-1 ACC (Coastal Division Champions; Beamer COY) First Team Will Montgomery, C Jason Murphy, OG Darryl Tapp, DE Marcus Vick, QB Jimmy Williams, DB Second Team Vince Hall, LB Jeff King, TE Jonathan Lewis, DT Jimmy Martin, OT Honorable Mention Brandon Pace, PK

2006: 10-3, 6-2 ACC First Team Brandon Flowers, DB Vince Hall, LB Branden Ore, TB Second Team Xavier Adibi, LB Duane Brown, OT Brandon Pace, PK Eddie Royal, Spec.

2007: 11-3, 7-1 ACC

(ACC Champions) First Team Xavier Adibi, LB Chris Ellis, DE Victor "Macho" Harris, DB Eddie Royal, Spec. Second Team Barry Booker, DT Duane Brown, OT Brandon Flowers, DB Honorable Mention Vince Hall, LB D.J. Parker, DB Carlton Powell, DT

2008: 10-4, 5-3 ACC (ACC Champions) First Team

Victor "Macho" Harris, DB Second Team Darren Evans, RB Sergio Render, OG Orion Martin, DE Jason Worilds, DE Honorable Mention Dustin Keys, PK

2009: 10-3, 6-2 ACC First Team Ryan Williams, RB (Rookie) Cody Grimm, LB Matt Waldron, PK Brent Bowden, P Second Team Greg Boone, TE Ed Wang, OT Sergio Render, OG Jason Worilds. DE Kam Chancellor S Honorable Mention Blake DeChristopher, OT Beau Warren, C Rashad Carmichael, CB

2010: 11-3, 8-0 ACC

(ACC Champions) First Team Tyrod Taylor, QB (*Player of the Year, Offensive Player of the Year*) Chris Hazley, PK Jayron Hosley, CB Second Team Blake DeChristopher, OT Jaymes Brooks, OT David Wilson, SP Steven Friday, DE John Graves, DT

U V V V

ACC STANDINGS & HONORS

2014 ALL-ACC FOOTBALL TEAM

As voted by the Atlantic Coast Sports Media Association (ACSMA)

FIRST TEAM

Offense

WR – Rashad Greene, Sr., Florida State (157)
WR – Rashad Greene, Sr., Florida State (150)
WR – Tyler Boyd, So., Pitt (149)
TE – Nick O'Leary, Sr., Florida State (131)
T – Cameron Erving, r-Sr., Florida State (133)
T – T.J. Clemmings, r-Sr., Pitt (90)
G – Laken Tomlinson, r-Sr. Duke (114)
G – Tre' Jackson, Sr., Florida State (121)
C – Andy Gallik, r-Sr., Boston College (105)
QB – Jameis Winston, r-So., Florida State 142)
RB – James Conner, So., Pitt (164)
RB – Duke Johnson, Jr., Miami (159)
K – Roberto Aguayo, r-So., Florida State (153)
Sp. – Jamison Crowder, Sr., Duke (86)

SECOND TEAM

Offense

- WR Phillip Dorsett, r-Sr., Miami (96)
 WR Mike Williams, So., Clemson (84)
 WR Artavis Scott, Fr., Clemson (80)
 TE Clive Walford, r-Sr., Miami (101)
 T Ereck Flowers, Jr., Miami (69)
 T Jamon Brown, Sr., Louisville (50)
 G Shaquille Mason, Sr., Georgia Tech (102)
 G Josue Matias, Jr., Florida State (48)
 C Cameron Erving, r-Sr., Florida State (71)
 QB Marquise Williams, Jr., North Carolina (89)
 RB Zach Laskey, Sr., Georgia Tech (69)
 RB Dalvin Cook, So., Florida State (63)
- K Ian Frye, r-Jr., Virginia (67)
- Sp. Tyler Boyd, So., Pitt (58)

THIRD TEAM

Offense

- WR DeAndre Smelter, r-Sr., Georgia Tech (72)
 WR DeVante Parker, Sr., Louisville (62)
 WR Ryan Switzer, So., North Carolina (54) **TE Bucky Hodges, r-Fr., Virginia Tech (38)**T Sean Hickey, Sr., Syracuse (48)
 T (tie) Bobby Hart, Sr., Florida State (42)
 T (tie) Seth Betancourt, r-Sr., Boston College (42)
 T (tie) Takoby Cofield, r-Sr., Duke (42)
 G Landon Turner, Jr., North Carolina (42)
 G Matt Rotheram, r-Sr., Pitt (42)
 C Matt Skura, r-Jr., Duke (44)
 QB Justin Thomas, So., Georgia Tech (35)
 RB Kevin Parks, Sr., Virginia (60)
 RB Jon Hilliman, Fr., Boston College (51)
- K Ross Martin, Jr., Duke (48

VIRGINIA TECH HONORABLE MENTIONS (20 or more points)

WR – Isaiah Ford, Virginia Tech (24) DT – Luther Maddy, Virginia Tech (33) DT – Nigel Williams, Virginia Tech (29)

Defense

- DE Vic Beasley, r-Sr., Clemson (159)
- DE Mario Edwards Jr., Jr., Florida State (112)
- DT Eddie Goldman, Jr., Florida State (129)
- DT Grady Jarrett, Sr., Clemson (127)
- LB Denzel Perryman, Sr., Miami (145)
- LB David Helton, Sr., Duke (104)
- LB Stephone Anthony, Sr., Clemson (101)
- CB Kendall Fuller, So., Virginia Tech (119)
- CB P.J. Williams, Jr., Florida State (105)
- S Gerod Holliman, r-So., Louisville (132)
- S Jalen Ramsey, So., Florida State (92)
- P Wil Baumann, Sr., NC State (108)

Defense

DE – Dadi Nicolas, r-Jr., Virginia Tech (101)

- DE Eli Harold, Jr., Virginia (65)
- DT Adam Gotsis, Jr., Georgia Tech (48)
- DT Tylor Harris, Jr., Wake Forest (43)
- LB Terrance Smith, r-Jr., Florida State (82)
- LB Lorenzo Mauldin, Sr., Louisville (79) LB (tie) – Henry Coley, r-Sr., Virginia (68)
- LB (tie) Quayshawn Nealy, r-Sr., Georgia Tech (68)
- CB Garry Peters, Sr., Clemson (63)
- CB Maurice Canady, Jr., Virginia (56)
- S Jeremy Cash, r-Jr., Duke (83)
- S Quin Blanding, Fr., Virginia (71)
- P Alex Kinal, r-Jr., Wake Forest (86)
- Sp. DeVon Edwards, So., Duke (48)

Defense

- DE Sheldon Rankins, Jr., Louisville (45)
- DE Ken Ekanem, Jr., r-So., Virginia Tech (40)
- DT Corey Marshall, r-Jr., Virginia Tech (41)
- DT Connor Wujciak, Jr., Boston College (41)
- LB Reggie Northrup, Jr., Florida State (54)
- LB Cameron Lynch, Sr., Syracuse (45)
- LB Max Valles, So., Virginia (45)
- CB Ronald Darby, Jr., Florida State (51)
- CB Charles Gaines, r-Jr., Louisville (47)
- S Anthony Harris, Sr., Virginia (56)
- S Jamal Golden, Jr., Georgia Tech (43)
- P Justin Vogel, So., Miami (40)

ACC

2014 INDIVIDUAL AWARDS

COACH OF THE YEAR Paul Johnson, Georgia Tech

ACC PLAYER OF THE YEAR James Conner, RB, So., Pitt

ACC OFFENSIVE PLAYER OF THE YEAR James Conner, RB, So., Pitt

ACC DEFENSIVE PLAYER OF THE YEAR Vic Beasley, DE, Sr., Clemson

ROOKIE OF THE YEAR Brad Kaaya, QB, Miami

OFFENSIVE ROOKIE OF THE YEAR Brad Kaaya, QB, Miami

DEFENSIVE ROOKIE OF THE YEAR

Quin Blanding, S, Virginia

2014 FINAL STANDINGS Atlantic Division

School	ACC	Overall
Florida State	8-0	13-1
Clemson	6-2	10-3
Louisville	5-3	9-4
Boston College	4-4	7-6
NC State	3-5	8-5
Syracuse	1-7	3-9
Wake Forest	1-7	3-9
Coastal Division		

School	ACC	Overall
Georgia Tech	6-2	11-3
Duke	5-3	9-4
North Carolina	4-4	6-7
Pitt	4-4	6-7
Virginia Tech	3-5	7-6
Miami	3-5	6-7
Virginia	3-5	5-7

2014 ALL-ACC HOKIES

As voted by the ACC Coaches*

First Team Kendall Fuller, CB

Second Team Dadi Nicolas, DE Corey Marshall, DT

Honorable Mention Luther Maddy, DT

*In 2012, for the first time under the auspices of the ACC, the league's head football coaches voted for an All-ACC football team. Coaches were not allowed to vote for their own players. ACC



2015 OPPONENTS' COMPOSITE SCHEDULE

NOV. 28	at Michigan		Indiana	Cincinnati	Miami	North Carolina	at Pittsburgh (11/27)	at Wake Forest	at Syracuse	Georgia	at NC State	Virginia Tech
NOV. 21	Michigan State	at Wofford	at Iowa	at UCF	Louisville	Syracuse	Georgia Tech	at Virginia	Notre Dame	at Miami	at Virginia Tech	Duke
NOV. 14	at Illinois	Mercer	at Northwestern	Open	at Duke	at Florida State	at North Carolina	Pittsburgh	Open	Virginia Tech (11/12)	Miami	at Louisville
NOV. 7	Minnesota	at Western Carolina	Illinois	USF	Notre Dame	at Boston College	Virginia	at North Carolina	NC State	Open	Duke	at Miami
OCT. 31	Open	at Samford	Nebraska	at UConn (10/30)	UNC	Clemson	at Duke	Miami	Virginia Tech	at Virginia	at Pittsburgh (10/29)	Georgia Tech
OCT. 24	at Rutgers	The Citadel	Open	Temple (10/22)	at Syracuse	at Wake Forest	Clemson	at Virginia Tech	at Louisville	Florida State	Virginia	at North Carolina
OCT. 17	Penn State	Open	at Wisconsin	Tulsa	at Georgia Tech	Open	Virginia Tech	Open	at Clemson	Pittsburgh	Wake Forest	Syracuse
OCT. 10	Maryland	at Chattanooga	Minnesota	at BYU	Virginia	at Virginia Tech (10/9)	at Florida State	at Army	Wake Forest	at Clemson	Open	at Pittsburgh
ост. з	at Indiana	South Carolina State	at Michigan State	at SMU	at Virginia Tech	Louisville	at Cincinnati (10/1)	Boston College	at Duke	North Carolina	at Georgia Tech	Open
SEPT. 26	Western Michigan	IMΛ	Bowling Green	Virginia Tech	Open	at South Alabama	Open	Georgia Tech	Northern Illinois	at Duke	Delaware	Boise State (9/25)
SEPT. 19	Northern Illiinois	at UCF	Virginia Tech	at Navy	at Iowa	at Old Dominion	Nebraska	Northwestern	Florida State (9/18)	at Notre Dame	Illinois	William & Mary
SEPT. 12	Hawaii	at Virginia Tech	Indiana State	at Florida	at Akron	Eastern Kentucky	at FAU (9/11)	NC Central	Howard	Tulane	NC A&T	Notre Dame
SEPT. 5	at Virginia Tech (9/7)	Coastal Carolina	at Marshall	Towson	Youngstown State	Troy	Bethune- Cookman	at Tulane (9/3)	Maine	Alcorn State (9/3)	South Carolina (9/3)	at UCLA
					Putt	ZO				Ŀ		

ACC

BOWL INFORMATION

The ACC has agreements with nine bowls in 2015. They are highlighted in **bold type** below.



2015-16 FOOTBALL BOWL GAMES

(Dates and times are tentative and subject to change, 6/9/15)

Date	Game	Location	TV	Time	Matchup
lan. 11	Championship Game	Glendale, Ariz.	ESPN	8:30 p.m.	Winners of semifinals
Dec. 31	Orange	Miami Gardens, Fla.	ESPN	4/8 p.m.	TBD
Dec. 31	Cotton	Arlington, Texas	ESPN	4/8 p.m.	TBD
NON-PL	AYOFF GAMES				
Jan. 2	Cactus	Phoenix, Ariz.	ESPN	10:15 p.m.	Big 12 vs. Pac-12
lan. 2	Valero Alamo	San Antonio, Texas	ESPN	6:45 p.m.	Big 12 vs. Pac-12
lan. 2	Liberty	Memphis, Tenn.	ESPN	3:20 p.m.	Big 12 vs. SEC
lan. 2	TaxSlayer	Jacksonville, Fla.	ESPN	Noon	ACC/Notre Dame/Big Ten vs. SEC
lan. 1	Sugar	New Orleans, La.	ESPN	8:30 p.m.	At Large/Group of 5 vs. At Large/Group of
lan. 1	Rose	Pasadena, Calif.	ESPN	5 p.m.	Big 10 vs. Pac-12
lan. 1	Fiesta	Glendale, Ariz.	ESPN	1 p.m.	At Large/Group of 5 vs. At Large/Group of
an. 1	Outback	Tampa, Fla.	ESPN2	Noon	Big Ten vs. SEC
lan. 1	Outback	Tampa, Fla.	ESPN2	Noon	Big Ten vs. SEC
lan. 1	Citrus	Orlando, Fla.	ABC	1 p.m.	Big Ten vs. SEC
Dec. 31	Peach	Atlanta, Ga.	ESPN	Noon	At Large/Group of 5 vs. At Large/Group of
Dec. 30	Holiday	San Diego, Calif.	ESPN	10:30 p.m.	Pac-12 vs. Big 12
Dec. 30	Music City	Nashville, Tenn.	ESPN	7 p.m.	ACC/Big Ten vs. SEC or Big Ten
Dec. 30	Belk	Charlotte, N.C.	ESPN	3:30 p.m.	ACC/Notre Dame vs. SEC
Dec. 30	Birmingham	Birmingham, Ala.	ESPN	Noon	SEC vs. American
Dec. 29	Texas	Houston, Texas	ESPN	9 p.m.	Big 12 vs. SEC
Dec. 29	Russell Athletic	Orlando, Fla.	ESPN	5:30 p.m.	ACC/Notre Dame vs. Big 12
Dec. 29	Armed Forces	Fort Worth, Texas	ESPN	2 p.m.	Big Ten vs. MWC
Dec. 29	Arizona	Tucson, Ariz.	CBSSN	TBA	C-USA vs. MWC
Dec. 28	Quick Lane	Detroit, Mich.	ESPN2	5 p.m.	ACC/Notre Dame vs. Big Ten
Dec. 28	Military	Annapolis, Md.	ESPN	2:30 p.m.	ACC/Notre Dame vs. American
Dec. 26	Foster Farms	Santa Clara, Calif.	ESPN	9:15 p.m.	Pac-12 vs. Pac-12
Dec. 26	Independence	Shreveport, La.	ESPN	5:45 p.m.	ACC/Notre Dame vs. SEC
Dec. 26	Pinstripe	Bronx, N.Y.	ESPN	3:30 p.m.	ACC/Notre Dame vs. Big Ten
Dec. 26	Heart of Dallas	Dallas, Texas	ESPN	2:20 p.m.	Big 12 vs. C-USA
Dec. 26	Sun	El Paso, Texas	CBS	2 p.m.	ACC/Notre Dame vs. Pac-12
Dec. 26	St. Petersburg	St. Petersburg, Fla.	ESPN	11 a.m.	American vs. C-USA
Dec. 24	Hawaii	Honolulu, Hawaii	ESPN	8 p.m.	American vs. MWC or BYU
Dec. 24	Bahamas	Nassau, Bahamas	ESPN	Noon	C-USA vs. MAC
Dec. 23	GoDaddy	Mobile, Ala.	ESPN	8 p.m.	MAC vs. Sun Belt
Dec. 23	Poinsettia	San Diego, Calif.	ESPN	4:30 p.m.	MWC vs. Army
Dec. 22	Boca Raton	Boca Raton, Fla.	ESPN	7 p.m.	MAC vs. American
Dec. 22	Famous Idaho Potato	Boise, Idaho	ESPN	3:30 p.m.	MAC vs. MWC
Dec. 21	Miami Beach	Miami, Fla.	ESPN	2:30 p.m.	C-USA vs. American
Dec. 19	New Orleans	New Orleans, La.	ESPN	9 p.m.	Sun Belt vs. C-USA
Dec. 19	Camellia	Montgomery, Ala.	ESPN	5:30 p.m.	MAC vs. Sun Belt
Dec. 19	Las Vegas	Las Vegas, Nev.	ABC	3:30 p.m.	MWC vs. Pac-12
Dec. 19	New Mexico	Albuqurque, N.M.	ESPN	2 p.m.	MWC vs. Pac-12
Dec. 19	Cure	Orlando, Fla.	CBSSN	Noon	American vs. Sun Belt

OPPONENTS' QUICK FACTS

OHIO STATE BUCKEYES

Location: Columbus, Ohio Stadium: Ohio Stadium Capacity: 102,329 Coach: Urban Meyer Record at OSU: 38-3 (three years) Career Record: 142-26 (13 years) Conference: Big Ten 2014 Record/Big Ten Record: 14-1/8-0 Letterwinners Returning/Lost: 44/22 Starters Returning/Lost: 14/8 Football Contact: Jerry Emig Phone/Fax: (614) 292-4095/(614) 292-8547 E-mail: emig.2@osu.edu Athletics Website: www.ohiostatebuckeyes.com

FURMAN PALADINS

Location: Greenville, S.C. Stadium: Paladin Stadium Capacity: 16,000 Coach: Bruce Fowler Record at Furman: 20-28 (four years) Career Record: Same Conference: SoCon 2014 Record/SoCon Record: 3-9/2-5 Letterwinners Returning: 47 Starters Returning: 19 Football Contact: Hunter Reid Phone/Fax: 864-294-2061 E-mail: Hunter.Reid@Furman.edu Athletics Website: www.furmanpaladins.com

PURDUE BOILERMAKERS

Location: Purdue, Ind. Stadium: Ross-Ade Stadium Capacity: 57,236 Coach: Darrell Hazell Record at Purdue: 4-20 (two years) Career Record: 20-30 (four years) Conference: Big Ten 2014 Record/Big Ten Record: 3-9/1-7 Letterwinners Returning/Lost: 49/17 Starters Returning/Lost: 16/10 Football Contact: Matt Rector Phone/Fax: (765) 494-3196 E-mail: rector@purdue.edu Athletics Website: www.purduesports.com

EAST CAROLINA PIRATES

Location: Greenville, N.C. Stadium: Dowdy-Ficklen Capacity: 50,000 Coach: Ruffin McNeill Record at ECU: 37-27 (five seasons) Career Record: *38-27 (five seasons) Conference: Conference USA 2014 Record/CUSA Record: 8-5/5-3 Letterwinners Returning/Lost: 61/18 Starters Returning/Lost: 61/18 Starters Returning/Lost: 14/14 Football Contact: Tom McClellan Phone/Fax: (252) 737-1274/(252) 737-4528 E-mail: mcclellant@ecu.edu Athletics Website: www.ecupirates.com

* Includes victory over Michigan State as Texas Tech's interim head coach during the 2010 Valero Alamo Bowl

PITTSBURGH PANTHERS

Location: Pittsburgh, Pa. Stadium: Heinz Field Capacity: 65,050 Coach: Pat Narduzzi Record at Pittsburgh: 0-0 Career Record: Same Conference: Atlantic Coast 2014 Record/ACC Record: 13-13/6-9 Letterwinners Returning/Lost: 17-7 Football Contact: E.J. Borghetti Phone/Fax: (412) 648-8240/(412) 648-8248 E-mail: eborghetti@athletics.pitt.edu Athletics Website: www.PittsburghPanthers.com

NC STATE WOLFPACK

Location: Raleigh, N.C. Stadium: Carter-Finley Stadium Capacity: 57,600 Coach: Dave Doeren Record at NC State: 11-14 (two seasons) Career Record: 34-18 (four seasons) Conference: Atlantic Coast 2014 Record/ACC Record: 8-5/3-5 Letterwinners Returning/Lost: 43/22 Starters Returning/Lost: 14/10 Football Contact: Annabelle Myers Phone/Fax: 919.515.1181 E-mail: annabelle_myers@ncsu.edu Athletics Website: www.gopack.com

MIAMI HURRICANES

Location: Coral Gables, Fla. Stadium: Sun Life Stadium Capacity: 74,916 Coach: Al Golden Record at Miami: 28-22 (four seasons) Career Record: 55-56 (eight seasons) Conference: Atlantic Coast 2014 Record/ACC Record: 6-7/3-5 Letterwinners Returning/Lost: 42/24 Starters Returning/Lost: 12/12 Football Contact: Tom Symonds Phone/Fax: (305) 284-3248 E-mail: symonds@miami.edu Athletics Website: www.hurricanesports.com

DUKE BLUE DEVILS

Location: Durham, N.C. Stadium: Wallace Wade Stadium Capacity: 33,941 Coach: David Cutcliffe Record at Duke: 40-48 (seven seasons) Career Record: 74-77 (14 seasons) Conference: Atlantic Coast 2014 Record/ACC Record: 9-4/5-3 Letterwinners Returning/Lost: 51/28 Starters Returning/Lost: 15/10 Football Contact: Art Chase Phone/Fax: (919) 684-2614/(919) 684-2489 E-mail: chasea@duaa.duke.edu Athletics Website: www.goduke.com

BOSTON COLLEGE EAGLES

Location: Chestnut Hill, Mass. Stadium: Alumni Stadium Capacity: 44,500 Coach: Steve Addazio Record at BC: 14-12 (two season) Career Record: 27-33 (four seasons) Conference: Atlantic Coast 2014 Record/ACC Record: 7-6/4-4 Letterwinners Returning/Lost: 41/21 Starters Returning/Lost: 11/13 Football Contact: Zanna Ollove Phone/Fax: (617) 552-2004/(614) 552-4903 E-mail: ollove@bc.edu Athletics Website: www.bceagles.com

GEORGIA TECH YELLOW JACKETS

Location: Atlanta, Ga. Stadium: Bobby Dodd Stadium/Grant Field Capacity: 55,000 Coach: Paul Johnson Record at GT: 58-35 (seven seasons) Career Record: 165-74 (18 seasons) Conference: Atlantic Coast 2014 Record/ACC Record: 11-3/6-2 Letterwinners Returning/Lost: 50/17 Starters Returning/Lost: 16/8 Football Contact: Chris Yandle Phone/Fax: (404) 894-5445 E-mail: cyandle@athletics.gatech.edu Athletics Website: www.ramblinwreck.com

NORTH CAROLINA TAR HEELS

Location: Chapel Hill, N.C. Stadium: Kenan Stadium Capacity: 60,000 Coach: Larry Fedora Record at UNC: 21-17 (three seasons) Career Record: 55-36 (seven seasons) Conference: Atlantic Coast 2014 Record/ACC Record: 6-7/4-4 Letterwinners Returning/Lost: 47/18 Starters Returning/Lost: 18/8 Football Contact: Kevin Best Phone/Fax: (919) 962-8916/(919) 962-0612 E-mail: kbest@uncaa.unc.edu Athletics Website: www.GoHeels.com

VIRGINIA CAVALIERS

Location: Charlottesville, Va. Stadium: Carl Smith Center, home of David A. Harrison III Field at Scott Stadium Capacity: 61,500 Coach: Mike London Record at Virginia: 23-38 (five seasons) Career Record: 47-43 (seven seasons) Conference: Atlantic Coast 2014 Record/ACC Record: 5-7/3-5 Letterwinners Returning/Lost: 45/25 Starters Returning/Lost: 12/13 Football Contact: Vincent Briedis Phone/Fax: (434) 982-5533/(434) 982-5525 E-mail: briedis@virginia.edu Athletics Website: www.virginiasports.com

ACC

SERIES vs. 2015 OPPONENTS

OHIO STATE	1938	aL	0-	7	1986	nW 24	25-	24	1948	nL1	0-	7	1972	aL	20-	24	
Tech leads 1-0-0	1939	nL4	6-	13	1989	aW	25-	23	1949	aL	7-	55	1973	hW	27-	15	1
2014 aW 34- 21	1945	nL1	0-	14	1990	hW	20-	16	1950	nL5	6-	47	1974	aL	27-	28	
	1946 1998	aT nL25	14- 3-	14 42	1991 1992	aL hT	0- 13-	7 13	1951 1969	nL4 nW4	6- 48-	55 12	1975 1976	hW aW	24- 14-	17 10	
FURMAN	2004	aW	27-	24	2004	hL	16-	17	1981	aL	-7-	14	1970	hT	14-	10	4
Tech leads 5-0-0	2005	hW	30-	3	2005	aW	20-	16	1982	aW	22-	21	1978	aL	7-	17	Staff
1939 hW 20- 7	2006	aW	35-	10	2009	hW	38-	10	1983	hW	27-	14	1979	aL	18-	20	S.
1940 hW 38-21 1942 aW 7-6	2007	hW	17-	10	2010	aW	41-	30	1984	hW	27-	0	1980	hW	30-	0	
1942 aw 7- 6 1947 hW 20- 6	2008	aW	20-	17					2004	hW	41-	17	1981	aW	20-	3	
2008 hW 24- 7	2009	hL	17-	20	MIAI				2005	aW	45-	0	1982	hW	21-	14	
2000 21 /	2010	aW	26-	10	Miami I	eads 19-13 ⁻	-0		2006	hW	36-	0	1983	aW	48-	0	i
PURDUE	2011	hW	24-	21	1953	aL	0-	26	2007	aW	43-	14	1984	hL	23-	26	
First Meeting	2012 2013	aL hW	34- 27-	48 17	1966	nL26	7-	14	2008 2009	hW aW	14- 34-	3 26	1985	aW	28-	10	
	2013	aW	34-	17	1967	hL	7-	14	2009	hW	54- 44-	20	1986	hW	42-	10	Se
EAST CAROLINA	2014		34	17	1968	aL	8- 7-	13 14	2010	aW	14-	10	1987	aL	13-	14	. <u> </u>
Tech leads 13-6-0	PIT	ISBUR	GH		1974 1980	aL nL24	7- 10-	14 20	2012	hW	41-	20	1988 1989	hL aL	10- 25-	16 32	Hokies
1956 nW6 37- 2		eads 8-6-0			1980	aL	10-	20	2013	hL	10-	13	1989	hW	38-	13	-
1987 hL 23-32	1993	aW	63-	21	1982	hL	8-	14	2014	aW	17-	16	1991	aL	0-	38-	
1988 hW 27- 16	1994	hW	45-	7	1987	aL	13-	27					1992	hL	38-	41	
1989 aL 10- 14 1990 aW 24- 23	1995	aW	26-	16	1992	hL	23-	43	VIRG	JINIA			1993	aW	20-	17	1
1990 aW 24-23 1991 hL 17-24	1996	hW	34-	17	1993	aL	2-	21		ads 54-37			1994	hL	23-	42	
1992 aL 27- 30	1997	aL	23-	30	1994	aL	3-	24	1895	aL	0-	38	1995	aW	36-	29	S
1993 hW 31- 12	1998	hW	27-	7	1995	hW	13-	7	1896	aL	0-	44	1996	hW	26-	9	ervices
1994 aW 27- 20	1999 2000	aW hW	30- 37-	17 34	1996	aW	21-	7	1899 1900	aL aL	0- 5-	28 17	1997	aL	20-	34	l :
1996 hW 35- 14	2000	aL	37- 7-	34 38	1997	hW	27-	25	1900	aL hL	5- 0-	17	1998	hL	32-	36	
1998 hW 38- 3	2001	hL	, 21-	28	1998 1999	aW (ot) hW	27- 43-	20 10	1901	aL	0-	6	1999	aW	31-	7	Ň
2000 aW 45- 28	2003	aL	28-	31	2000	aL	45- 21-	41	1903	nL2	0-	21	2000 2001	hW aW	42- 31-	21 17	
2007 hW 17- 7	2012	aL	17-	35	2000	hL	24-	26	1904	nL2	0-	5	2001	hW	21-	9	
2008 nL9 22- 27	2013	hW	19-	9	2002	aL	45-	56	1905	aW	11-	0	2002	aL	21-	35	1.1.1
2009 aW 16- 3 2010 hW 49- 27	2014	aL	16-	21	2003	hW	31-	7	1923	aW	6-	3	2004	hW	24-	10	
2010 NW 49- 27 2011 aW 17- 10					2004	aW	16-	10	1924	hL	0-	6	2005	aW	52-	14	
2013 aW 15- 10	NC	STATE			2005	hL	7-	27	1925	aL	0-	10	2006	hW	17-	0	eview
2014 hL 21- 28		eads 26-18-			2006	aW	17-	10	1926 1927	hW	6- 0-	0 7	2007	aW	33-	21	
	1900	aW	18-	2	2007	hW	44-	14	1927	aL hW	20-	0	2008	hW	17-	14	U U U
GEORGIA TECH	1902	nW	11-	6	2008	aL	14-	16	1929	aW	32-	12	2009	aW	42-	13	
Virginia Tech leads 8-4-0	1903	hW	21-	0	2009	hW	31-	7	1929	hW	32- 34-	12	2010	hW	37-	7	
1990 aL 3- 6	1906	nW 2	6-	0	2010	aW	31-	17					2011	aW	30-	0	
1990 aL 3-6 2004 aW 34-20	1906 1908	nW 2 nL 4	6- 5-	0 6	2010 2011	aW hW	31- 38-	17 35	1930	hW	34-	13	2011 2012	aW hW	30- 17-	0 14	
1990 aL 3- 6 2004 aW 34- 20 2005 hW 51- 7	1906	nW 2	6-	0	2010	aW	31-	17	1930 1931 1932 1933	hW aT hW aT	34- 0- 13- 6-	13 0 0 6	2011 2012 2013	aW hW aW	30- 17- 16-	0 14 6	
1990 aL 3- 6 2004 aW 34- 20 2005 hW 51- 7 2006 hL 27- 38	1906 1908 1909	nW 2 nL 4 nW 4	6- 5- 18-	0 6 5	2010 2011 2012	aW hW aL	31- 38- 12-	17 35 30	1930 1931 1932 1933 1934	hW aT hW aT hW	34- 0- 13- 6- 19-	13 0 0 6 6	2011 2012	aW hW	30- 17-	0 14	
1990 aL 3- 6 2004 aW 34- 20 2005 hW 51- 7 2006 hL 27- 38 2007 aW 27- 3	1906 1908 1909 1910	nW 2 nL 4 nW 4 nL 4	6- 5- 18- 3-	0 6 5 5	2010 2011 2012 2013	aW hW aL aW	31- 38- 12- 42-	17 35 30 24	1930 1931 1932 1933 1934 1935	hW aT hW aT hW aT	34- 0- 13- 6- 19- 0-	13 0 6 6 0	2011 2012 2013 2014	aW hW aW hW	30- 17- 16- 24-	0 14 6	bry
1990 aL 3- 6 2004 aW 34- 20 2005 hW 51- 7 2006 hL 27- 38 2007 aW 27- 3 2008 hW 20- 17	1906 1908 1909 1910 1911	nW 2 nL 4 nW 4 nL 4 nW 4	6- 5- 18- 3- 3- 3- 40-	0 6 5 0 0 0	2010 2011 2012 2013 2014	aW hW aL aW	31- 38- 12- 42- 6-	17 35 30 24 30	1930 1931 1932 1933 1934 1935 1936	hW aT hW aT hW aT hW	34- 0- 13- 6- 19- 0- 7-	13 0 6 6 0 6	2011 2012 2013 2014	aW hW aW	30- 17- 16- 24-	0 14 6	story
1990 aL 3- 6 2004 aW 34- 20 2005 hW 51- 7 2006 hL 27- 38 2007 aW 27- 3	1906 1908 1909 1910 1911 1914 1916 1917	nW 2 nL 4 nW 4 nL 4 nW 4 nW 1 nW 4 nW 4 nT 4	6- 5- 18- 3- 3- 40- 7-	0 6 5 0 0 0 7	2010 2011 2012 2013 2014 BOS	aW hW aL aW hL	31- 38- 12- 42- 6-	17 35 30 24 30	1930 1931 1932 1933 1934 1935 1936 1937	hW aT hW aT hW aT hW aW	34- 0- 13- 6- 19- 0- 7- 14-	13 0 6 0 6 7	2011 2012 2013 2014	aW hW aW hW	30- 17- 16- 24-	0 14 6	History
1990 aL 3- 6 2004 aW 34- 20 2005 hW 51- 7 2006 hL 27- 38 2007 aW 27- 3 2008 hW 20- 17 2009 aL 23- 28	1906 1908 1909 1910 1911 1914 1916 1917 1918	nW 2 nL 4 nW 4 nL 4 nW 4 nW 1 nW 4 nT 4 nW 4	6- 5- 18- 3- 3- 3- 40- 7- 25-	0 6 5 0 0 0 7 0	2010 2011 2012 2013 2014 BOS	aW hW aL aW hL	31- 38- 12- 42- 6-	17 35 30 24 30	1930 1931 1932 1933 1934 1935 1936 1937 1938	hW aT hW aT hW aT hW aW hL	34- 0- 13- 6- 19- 0- 7- 14- 6-	13 0 6 6 0 6 7 14	2011 2012 2013 2014	aW hW aW hW	30- 17- 16- 24-	0 14 6	History
1990 aL 3- 6 2004 aW 34- 20 2005 hW 51- 7 2006 hL 27- 38 2007 aW 27- 3 2008 hW 20- 17 2009 aL 23- 28 2010 hW 28- 21	1906 1908 1909 1910 1911 1914 1916 1917 1918 1919	nW 2 nL 4 nW 4 nL 4 nW 4 nW 1 nW 4 nT 4 nW 4 nL 4	6- 5- 18- 3- 3- 40- 7- 25- 0-	0 6 5 0 0 0 7 0 3	2010 2011 2012 2013 2014 BOS Tech le: 1993 1994	aW hW aL aW hL TON C ads 15-8-0 aL aW	31- 38- 12- 42- 6- OLL 34- 12-	17 35 30 24 30 EGE 48 7	1930 1931 1932 1933 1934 1935 1936 1937	hW aT hW aT hW aT hW aW	34- 0- 13- 6- 19- 0- 7- 14-	13 0 6 0 6 7	2011 2012 2013 2014	aW hW aW hW IEUT SITI	30- 17- 16- 24-	0 14 6	History
1990 aL 3- 6 2004 aW 34- 20 2005 hW 51- 7 2006 hL 27- 38 2007 aW 27- 3 2008 hW 20- 17 2009 aL 23- 28 2010 hW 28- 21 2011 aW 37- 26 2012 hW (ot) 20- 17 2013 aW 17- 10	1906 1908 1909 1910 1911 1914 1916 1917 1918 1919 1920	nW 2 nL 4 nW 4 nW 4 nW 1 nW 4 nT 4 nW 4 nL 4 nL 4	6- 5- 18- 3- 3- 40- 7- 25- 0- 6-	0 6 5 0 0 0 7 0 3 14	2010 2011 2012 2013 2014 BOS ³ Tech let 1993 1994 1995	aW hW aL aW hL TON C ads 15-8-0 aL aW hL	31- 38- 12- 42- 6- OLL 34- 12- 14-	17 35 30 24 30 EGE 48 7 20	1930 1931 1932 1933 1934 1935 1936 1937 1938 1939	hW aT hW aT hW aW hL aW	34- 0- 13- 6- 19- 0- 7- 14- 6- 13-	13 0 6 6 0 6 7 14 0	2011 2012 2013 2014	aW hW aW hW	30- 17- 16- 24- RAL ES	0 14 6	History
1990 aL 3- 6 2004 aW 34- 20 2005 hW 51- 7 2006 hL 27- 38 2007 aW 27- 3 2008 hW 20- 17 2009 aL 23- 28 2010 hW 28- 21 2011 aW 37- 26 2012 hW (ot) 20- 17	1906 1908 1909 1910 1911 1914 1916 1917 1918 1919 1920 1921	nW 2 nL 4 nW 4 nL 4 nW 4 nW 1 nW 4 nT 4 nW 4 nL 4 nL 4 nW 4	6- 5- 18- 3- 3- 3- 40- 7- 25- 0- 6- 7-	0 6 5 0 0 0 7 0 3 14 3	2010 2011 2012 2013 2014 BOS ³ Tech let 1993 1994 1995 1996	aW hW aL aW hL TON C (ads 15-8-0 aL aW hL aW	31- 38- 12- 42- 6- OLL 34- 12- 14- 45-	17 35 30 24 30 EGE 48 7 20 7	1930 1931 1932 1933 1934 1935 1936 1937 1938 1939 1940	hW aT hW aT hW aW hL aW nW4	34- 0- 13- 6- 19- 0- 7- 14- 6- 13- 6-	13 0 6 6 0 6 7 14 0 0	2011 2012 2013 2014	aW hW aW hW IEUT SITI Roanoke Richmond ynchburg Norfolk	30- 17- 16- 24- RAL ES	0 14 6 20	History
1990 aL 3- 6 2004 aW 34- 20 2005 hW 51- 7 2006 hL 27- 38 2007 aW 27- 3 2008 hW 20- 17 2009 aL 23- 28 2010 hW 37- 26 2012 hW (ot) 20- 17 2013 aW 17- 10 2014 hL 24- 27	1906 1908 1909 1910 1911 1914 1916 1917 1918 1919 1920 1921 1922	nW 2 nL 4 nW 4 nW 4 nW 1 nW 4 nT 4 nW 4 nL 4 nW 4 nW 4 nW 4	6- 5- 18- 3- 3- 40- 7- 25- 0- 6- 7- 24-	0 6 5 0 0 0 7 0 3 14 3 0	2010 2011 2012 2013 2014 BOS ⁵ Tech lex 1993 1994 1995 1996 1997	aW hW aL aW hL aW ads 15-8-0 aL aW hL aW hW	31- 38- 12- 42- 6- OLLL 34- 12- 14- 45- 17-	17 35 30 24 30 EGE 48 7 20 7 7	1930 1931 1932 1933 1934 1935 1936 1937 1938 1939 1940 1941 1942 1945	hW aT hW aT hW aW hL aW nU4 nU4 nU4	34- 0- 13- 6- 19- 0- 7- 14- 6- 13- 6- 0- 20- 13-	13 0 6 6 7 14 0 34 14 31	2011 2012 2013 2014	aW hW aW hW HEUT SITI Roanoke Richmond .ynchburg Norfolk Winston-Si	30- 17- 16- 24- RAL ES	0 14 6 20	History
1990 aL 3- 6 2004 aW 34- 20 2005 hW 51- 7 2006 hL 27- 38 2007 aW 27- 3 2008 hW 20- 17 2009 aL 23- 28 2010 hW 37- 26 2012 hW (ot) 20- 17 2013 aW 37- 26 2014 hL 24- 27	1906 1908 1909 1910 1911 1914 1916 1917 1918 1919 1920 1921 1922	nW 2 nL 4 nW 4 nL 4 nW 4 nW 1 nW 4 nT 4 nW 4 nL 4 nL 4 nW 4	6- 5- 18- 3- 3- 3- 40- 7- 25- 0- 6- 7-	0 6 5 0 0 0 7 0 3 14 3	2010 2011 2012 2013 2014 BOS Tech lex 1993 1994 1995 1996 1997 1998	aW hW aL aW hL aW ads 15-8-0 aL aW hL aW hL aW hW aW	31- 38- 12- 42- 6- OLL 34- 12- 14- 45- 17- 17-	17 35 30 24 30 EGE 48 7 20 7 7 7 0	1930 1931 1932 1933 1934 1935 1936 1937 1938 1939 1940 1941 1942 1945 1946	hW aT hW aT hW aW hL aW nU4 nU4 nU4 nU1 nT1	34- 0- 13- 6- 19- 0- 7- 14- 6- 13- 6- 0- 20- 13- 21-	13 0 6 6 7 14 0 34 14 31 21	2011 2012 2013 2014	aW hW aW hW IEUT SITI Roanoke Richmond ynchburg Norfolk	30- 17- 16- 24- RAL ES	0 14 6 20	History
1990 aL 3- 6 2004 aW 34- 20 2005 hW 51- 7 2006 hL 27- 38 2007 aW 27- 3 2008 hW 20- 17 2009 aL 23- 28 2010 hW 87- 26 2011 aW 37- 26 2012 hW (ot) 20- 17 2013 aW 17- 10 2014 hL 24- 27	1906 1908 1909 1910 1911 1914 1916 1917 1918 1919 1920 1921 1922 1923	nW 2 nL 4 nW 4 nL 4 nW 4 nW 1 nW 4 nT 4 nL 4 nL 4 nW 4 nW 4 nW 4 nW 4	6- 5- 18- 3- 3- 40- 7- 25- 0- 6- 7- 24- 16-	0 6 5 0 0 0 7 0 3 14 3 0 0	2010 2011 2012 2013 2014 BOS' Tech lea 1993 1994 1995 1996 1997 1998 1999	aW hW aL aW hL aW ads 15-8-0 aL aW hL aW hL aW hW aW hW	31- 38- 12- 6- OLL 34- 12- 14- 45- 17- 17- 38-	17 35 30 24 30 EGE 48 7 20 7 7 7 0 14	1930 1931 1932 1933 1934 1935 1936 1937 1938 1939 1940 1941 1942 1945 1946 1947	hW aT hW aT hW aW hL aW nU4 nL4 nV4 nL1 nT1 nL1	34- 0- 13- 6- 19- 0- 7- 14- 6- 13- 6- 0- 20- 13- 21- 7-	13 0 6 6 7 14 0 0 34 14 31 21 41	2011 2012 2013 2014	aW hW aW hW NW IEUT SITI Soanoke Richmond .ynchburg Soarokk Winston-S; Bluefield, N Sedford staunton	30- 17- 16- 24- RAL ES	0 14 6 20	
1990 aL 3- 6 2004 aW 34- 20 2005 hW 51- 7 2006 hL 27- 38 2007 aW 27- 3 2008 hW 20- 17 2009 aL 23- 28 2010 hW 28- 21 2011 aW 37- 26 2012 hW (ot) 20- 17 2013 aW 17- 10 2014 hL 24- 27 NORTH CAROLINA Tech leads 20-11-6 1895 nL9 5- 32	1906 1908 1909 1910 1911 1914 1916 1917 1918 1919 1920 1921 1922 1923 1924	nW 2 nL 4 nW 4 nW 4 nW 1 nW 4 nT 4 nL 4 nL 4 nW 4 nW 4 nW 4 nW 4 aL	6- 5- 18- 3- 3- 40- 7- 25- 0- 6- 7- 24- 16- 3-	0 6 5 0 0 0 7 0 3 14 3 0 0 6	2010 2011 2012 2013 2014 BOS Tech lex 1993 1994 1995 1996 1997 1998	aW hW aL aW hL aW ads 15-8-0 aL aW hL aW hL aW hW aW	31- 38- 12- 42- 6- OLL 34- 12- 14- 45- 17- 17-	17 35 30 24 30 EGE 48 7 20 7 7 7 0	1930 1931 1932 1933 1934 1935 1936 1937 1938 1939 1940 1941 1942 1945 1946 1947 1948	hW aT hW aT hW aT hW aW hL aW nW4 nL4 nL1 nT1 nL1 nL1	34- 0- 13- 6- 19- 0- 7- 14- 6- 13- 6- 0- 20- 13- 21- 7- 0-	13 0 6 6 7 14 0 34 14 31 21 41 28	2011 2012 2013 2014	aW hW aW hW IEUT SITI Roanoke Richmond ynchburg Norfolk Winston-Si Bluefield, N Bedford Staunton Charlotte,	30- 17- 16- 24- RAL ES	0 14 6 20	
1990 aL 3- 6 2004 aW 34- 20 2005 hW 51- 7 2006 hL 27- 38 2007 aW 27- 3 2008 hW 20- 17 2010 hW 28- 21 2011 aW 37- 26 2012 hW (ot) 20- 17 2013 aW 17- 10 2014 hL 24- 27 NORTH CAROLINA Tech leads 20-11-6 1895 nL9 5- 32 1896 nT10 0- 0	1906 1908 1909 1910 1911 1914 1916 1917 1918 1919 1920 1921 1922 1923 1924 1925	nW 2 nL 4 nW 4 nW 4 nW 1 nW 4 nT 4 nL 4 nL 4 nW 4 nW 4 nW 4 nW 4 aL hT	6- 5- 18- 3- 3- 40- 7- 25- 0- 6- 7- 24- 16- 3- 0-	0 6 5 0 0 7 0 3 14 3 0 0 6 0	2010 2011 2012 2013 2014 BOS Tech lea 1993 1994 1995 1996 1997 1998 1999 2000	aW hW aL aW hL TON C ads 15-8-0 aL aW hL aW hW aW hW aW	31- 38- 12- 42- 6- OLLL 34- 12- 14- 45- 17- 17- 38- 48-	17 35 30 24 30 EGE 48 7 20 7 7 7 0 14 34	1930 1931 1932 1933 1934 1935 1936 1937 1938 1939 1940 1941 1942 1945 1946 1947 1948 1949	hW aT hW aT hW aT hW aW hL aW nU4 nU4 nU4 nU1 nL1 nL1 nL1	34- 0- 13- 6- 19- 0- 7- 14- 6- 13- 6- 0- 20- 13- 21- 7- 0- 0- 0-	13 0 6 6 7 14 0 34 14 31 21 41 28 26	2011 2012 2013 2014 2014	aW hW aW hW IEUT Soanoke Richmond .ynchburg Norfolk Winston-S: Bluefield, N Sedford Stauton Charlotte, Danville	30- 17- 16- 24- RAL ES	0 14 6 20	Pros History
1990 aL 3- 6 2004 aW 34- 20 2005 hW 51- 7 2006 hL 27- 38 2007 aW 27- 3 2008 hW 20- 17 2009 aL 23- 28 2010 hW 28- 21 2011 aW 37- 26 2012 hW (ot) 20- 17 2013 aW 17- 10 2014 hL 24- 27 NORTH CAROLINA Tech leads 20-11-6 1895 nL9 5- 32	1906 1908 1909 1910 1911 1914 1916 1917 1918 1919 1920 1921 1922 1923 1924 1925 1934 1935 1936	nW 2 nL 4 nW 4 nW 4 nW 4 nW 4 nT 4 nW 4 nL 4 nW 4 nW 4 nW 4 aL hT nW 21	6- 5- 18- 3- 3- 40- 7- 25- 0- 7- 24- 16- 3- 0- 7- 0- 0- 0-	0 6 5 0 0 7 0 3 14 3 0 6 0 6 6 13	2010 2011 2012 2013 2014 BOS Tech lea 1993 1994 1995 1996 1997 1998 1999 2000 2001	aW hW aL aW hL TON C ads 15-8-0 aL aW hL aW hW aW hW aW hW aW	31- 38- 12- 42- 6- OLLL 34- 12- 14- 45- 17- 17- 38- 48- 34-	17 35 30 24 30 EGE 48 7 20 7 7 7 0 14 34 20	1930 1931 1932 1933 1934 1935 1936 1937 1938 1939 1940 1941 1942 1945 1946 1947 1948 1949 1950	hW aT hW aT hW aT hW aW hL aW nU4 nL4 nU4 nL1 nL1 nL1 nL1 nL1	34- 0- 13- 6- 19- 0- 7- 14- 6- 13- 6- 0- 20- 13- 21- 7- 0- 0- 0- 6-	13 0 6 6 7 14 0 34 14 31 21 41 28 26 45	2011 2012 2013 2014 2014	aW hW aW hW IEUT SITI Roanoke Richmond ynchburg Norfolk Winston-Si Bluefield, N Bedford Staunton Charlotte,	30- 17- 16- 24- RAL ES	0 14 6 20	
1990 aL 3- 6 2004 aW 34- 20 2005 hW 51- 7 2006 hL 27- 38 2007 aW 27- 3 2008 hW 20- 17 2009 aL 23- 28 2010 hW 28- 21 2011 aW 37- 26 2012 hW (ot) 20- 17 2013 aW 17- 10 2014 hL 24- 27 NORTH CAROLINA Tech leads 20-11-6 Tach leads 20-11-6 1895 nL9 5- 32 1896 nT10 0- 0 1897 nW10 4- 0	1906 1908 1909 1910 1911 1914 1916 1917 1918 1919 1920 1921 1922 1923 1924 1925 1934 1935 1936 1937	nW 2 nL 4 nW 4 nW 4 nW 4 nW 4 nW 4 nL 4 nW 4 nW 4 nW 4 nW 4 aL hT nW 21 nL 21 aL aL	6- 5- 18- 3- 3- 40- 7- 25- 0- 6- 7- 24- 16- 3- 0- 7- 0- 0- 7- 0- 7-	0 6 5 0 0 7 0 3 14 3 0 0 6 6 6 13 13	2010 2011 2012 2013 2014 BOS Tech lex 1993 1994 1995 1996 1997 1998 1999 2000 2001 2002 2003 2005	aW hW aL aW hL TON C ads 15-8-0 aL aW hL aW hW aW hW aW hW aW hW aW	31- 38- 12- 42- 6- OLLL 34- 12- 14- 45- 17- 38- 34- 34- 28- 27- 30-	17 35 30 24 30 EGE 48 7 20 7 7 7 0 14 34 20 23 34 10	1930 1931 1932 1933 1934 1935 1936 1937 1938 1939 1940 1941 1942 1945 1946 1947 1948 1949	hW aT hW aT hW aT hW aW hL aW nU4 nU4 nU4 nU1 nL1 nL1 nL1	34- 0- 13- 6- 19- 0- 7- 14- 6- 13- 6- 0- 20- 13- 21- 7- 0- 0- 0-	13 0 6 6 7 14 0 34 14 31 21 41 28 26	2011 2012 2013 2014 2014	aW hW aW hW IEUT SITI Roanoke Richmond ynchburg Norfolk Minston-Si Bluefield, N Bedford Staunton Charlotte, Danville, T Columbia, Huntington	30- 17- 16- 24- RAL ES alem, N.C W. Va. N.C. Tenn. S.C. n, W. Va.	0 14 6 20	
1990 aL 3- 6 2004 aW 34- 20 2005 hW 51- 7 2006 hL 27- 38 2007 aW 27- 3 2008 hW 20- 17 2009 aL 23- 28 2010 hW 28- 21 2011 aW 37- 26 2012 hW (ot) 20- 17 2013 aW 17- 10 2014 hL 24- 27 NORTH CAROLINA Tech leads 20-11-6 1895 nL9 5- 32 1895 nL9 5- 32 1896 n110 0- 0 1897 nW10 4- 0 1898 nL5 6- 28	1906 1908 1909 1910 1911 1914 1916 1917 1918 1919 1920 1921 1922 1923 1924 1925 1934 1935 1936 1937 1938	nW 2 nL 4 nW 4 nW 4 nW 4 nW 4 nW 4 nL 4 nW 4 nW 4 nW 4 nW 4 aL hT nW 21 nL 21 aL aL hW	6- 5- 18- 3- 3- 40- 7- 25- 0- 6- 7- 24- 16- 3- 0- 7- 0- 0- 0- 7- 7- 7-	0 6 5 0 0 7 0 3 14 3 0 0 6 6 13 13 0	2010 2011 2012 2013 2014 BOS Tech lex 1993 1994 1995 1996 1997 1998 1999 2000 2001 2002 2003 2005 2006	aW hW aL aW hL aW ads 15-8-0 aL aW hL aW hW aW hW aW hW aW hW aW hW aW hW aW hW aW	31- 38- 12- 42- 6- OLLL 34- 12- 14- 45- 17- 17- 17- 38- 34- 28- 27- 30- 3-	17 35 30 24 30 EGE 48 7 20 7 7 7 0 14 34 20 23 34 10 22	1930 1931 1932 1933 1934 1935 1936 1937 1938 1939 1940 1941 1942 1945 1946 1947 1948 1949 1950 1951	hW aT hW aT hW aW hL aW nW4 nL4 nU4 nU4 nU4 nU1 nL1 nL1 nL1 nL1 nL1	34- 0- 13- 6- 19- 0- 7- 14- 6- 13- 6- 0- 20- 13- 21- 7- 0- 0- 6- 0-	13 0 6 6 0 6 7 14 0 0 34 14 31 21 41 28 26 45 33	2011 2012 2013 2014 2014	aW hW aW hW IEUT SITI Roanoke Richmond ,ynchburg Norfolk Winston-Si Bluefield, N Sedunton Stautotte, Darlotte, Columbia, Huntingtor Birmingha	30- 17- 16- 24- RAL ES alem, N.C <i>N</i> . Va. N.C. Fenn. S.C. 1, W. Va. m, Ala.	0 14 6 20	
1990 aL 3- 6 2004 aW 34- 20 2005 hW 51- 7 2006 hL 27- 38 2007 aW 27- 3 2008 hW 20- 17 2009 aL 23- 28 2010 hW 37- 26 2011 aW 37- 26 2012 hW (ot) 20- 17 2013 aW 17- 10 2014 hL 24- 27 NORTH CAROLINA Tech leads 20-11-6 1895 nL9 5- 32 1896 nT10 0- 0 1897 nW10 4- 0 1898 nL5 6- 28 1900 aT 0- 0 1902 nT1 0- 0 1903 nW4 21-	1906 1908 1909 1910 1911 1914 1916 1917 1918 1919 1920 1921 1922 1923 1924 1925 1934 1935 1936 1937 1938 1941	nW 2 nL 4 nW 4 nW 4 nW 4 nW 4 nW 4 nL 4 nW 4 nW 4 nW 4 aL hT nW 21 nW 21 aL aL hW nW 5	6- 5- 18- 3- 3- 3- 40- 7- 25- 0- 6- 7- 24- 16- 3- 0- 7- 0- 7- 0- 7- 7- 14-	0 6 5 0 0 7 0 3 14 3 0 0 6 6 13 13 0 13	2010 2011 2012 2013 2014 BOS Tech lex 1993 1994 1995 1996 1997 1998 1999 2000 2001 2000 2001 2002 2003 2005 2006 2007	aW hW aL aW hL aW TON C ads 15-8-0 aL aW hL aW hW aW hW aW hW aW hW aW hW aW hL hW aL hL	31- 38- 12- 42- 6- OLLL 34- 12- 14- 45- 17- 17- 38- 48- 34- 27- 30- 3- 10-	17 35 30 24 30 EGE 48 7 20 7 7 7 0 14 34 20 23 34 10 22 14	1930 1931 1932 1933 1934 1935 1936 1937 1938 1939 1940 1941 1942 1945 1946 1947 1948 1949 1950 1951 1952	hW aT hW aT hW aT hW aW hL aW nL4 nW4 nL1 nL1	34- 0- 13- 6- 19- 0- 7- 14- 6- 13- 6- 0- 20- 13- 21- 7- 0- 6- 0- 0- 0- 0-	13 0 6 6 7 14 0 34 14 31 21 41 28 26 45 33 42	2011 2012 2013 2014 2014 2014 2014 2014 2014	aW hW aW hW IEUT SITI Roanoke Richmond ynchburg Norfolk Minston-Si Bluefield, N Bedford Staunton Charlotte, Danville, T Columbia, Huntington	30- 17- 16- 24- RAL ES alem, N.C <i>N</i> . Va. N.C. Tenn. S.C. 1, W. Va. m, Ala. o, N.C.	0 14 6 20	
1990 aL 3- 6 2004 aW 34- 20 2005 hW 51- 7 2006 hL 27- 3 2007 aW 27- 3 2008 hW 20- 17 2009 aL 23- 28 2010 hW 37- 26 2012 hW (ot) 20- 17 2013 aW 37- 10 2014 hL 24- 27 NORTH CAROLINA Tech leads 20-11-6 1895 nL9 5- 32 1896 nT10 0- 0 1897 nW10 4- 0 1898 nL5 6- 28 1900 aT 0- 0 1902 nT1 0- 0 1903 nW4 21- 0	1906 1908 1909 1910 1911 1914 1916 1917 1918 1919 1920 1921 1922 1923 1924 1925 1934 1935 1936 1937 1938 1941 1945	nW 2 nL 4 nW 4 nW 4 nW 4 nW 4 nT 4 nW 4 nL 4 nW 4 nW 4 nW 4 aL hT nW 21 nL 21 aL aL hW nW 5 aL	6- 5- 18- 3- 3- 3- 40- 7- 25- 0- 6- 7- 24- 16- 3- 0- 7- 0- 7- 7- 7- 14- 0-	0 6 5 0 0 7 0 3 14 3 0 0 6 0 6 13 13 0 13 6	2010 2011 2012 2013 2014 BOS Tech lex 1993 1994 1995 1996 1997 1998 1999 2000 2001 2002 2003 2005 2006 2007 2007	aW hW aL aW hL aW ads 15-8-0 aL aW hL aW hW aW hW aW hW aW hW aW hW aW hW aW hL hW aL hL nW25	31- 38- 12- 42- 6- OLLL 34- 12- 14- 45- 17- 17- 38- 48- 34- 27- 30- 3- 10- 30-	17 35 30 24 30 EGE 48 7 20 7 7 7 0 14 34 20 23 34 10 22 14 16	1930 1931 1932 1933 1934 1935 1936 1937 1938 1939 1940 1941 1942 1945 1946 1947 1948 1949 1950 1951 1952 1953 1954 1955	hW aT hW aT hW aT hW aW hL aW nU4 nU4 nL1 nU1 nW1	34- 0- 13- 6- 19- 7- 14- 6- 13- 6- 0- 20- 13- 21- 7- 0- 0- 6- 0- 0- 20- 6- 17-	13 0 6 6 7 14 0 0 34 14 21 41 22 21 41 22 33 42 6 0 13	2011 2012 2013 2014 2014	aW hW aW hW IEUT SIL Roanoke Richmond ynchburg Norfolk Minston-Si Bluefield, N Bedford Staunton Charlotte, Danville, Cnoxville, T Columbia, Huntingtor Birmingha Greensbor Diarrisha	30- 17- 16- 24- RAL ES alem, N.C W. Va. N.C. Tenn. S.C. n, W. Va. m, Ala. o, N.C. , W. Va. Ky.	0 14 6 20	
1990 aL 3- 6 2004 aW 34- 20 2005 hW 51- 7 2006 hL 27- 3 2007 aW 27- 3 2008 hW 20- 17 2009 aL 23- 28 2010 hW 37- 26 2012 hW (ot) 20- 17 2013 aW 37- 26 2014 hL 24- 27 NORTH CAROLINA Tech leads 20-11-6 1895 nL9 5- 32 1896 nT10 0- 0 1897 nW10 4- 0 1898 nL5 6- 28 1900 aT 0- 0 1992 nT1 0- 0 1902 nT1 0- 0 1903 nW4 21- <	1906 1908 1909 1910 1911 1914 1916 1917 1918 1919 1920 1921 1922 1923 1924 1925 1934 1935 1936 1937 1938 1941 1945 1946	nW 2 nL 4 nW 4 nW 4 nW 4 nW 4 nT 4 nW 4 nL 4 nW 4 nW 4 nW 4 aL hT nW 21 nL 21 aL aL hW nW 5 aL hW	6- 5- 18- 3- 3- 40- 7- 25- 0- 6- 7- 24- 16- 3- 0- 7- 0- 0- 7- 7- 14- 0- 14-	0 6 5 0 0 7 0 3 14 3 0 0 6 0 6 13 13 0 13 6 6	2010 2011 2012 2013 2014 BOS Tech lea 1993 1994 1995 1996 1997 1998 1999 2000 2001 2002 2003 2005 2006 2007 2007 2008	aW hW aL aW hL TON C ads 15-8-0 aL aW hL aW hW aW hW aW hW aW hW aW hW aW hW aW hW aU hL nW25 aL	31- 38- 12- 42- 6- OLLL 34- 12- 14- 45- 17- 17- 38- 48- 34- 28- 30- 3- 10- 30- 23-	17 35 30 24 30 EGE 48 7 20 7 7 7 0 14 34 20 23 34 10 22 14 16 28	1930 1931 1932 1933 1934 1935 1936 1937 1938 1939 1940 1941 1942 1945 1946 1947 1948 1949 1950 1951 1952 1953 1954 1955 1956	hW aT hW aT hW aT hW aW hL aW nU4 nU4 nU1 nL1 nW1 nW1	34- 0- 13- 6- 19- 7- 14- 6- 13- 6- 0- 20- 13- 21- 7- 0- 0- 6- 0- 20- 6- 17- 14-	13 0 6 6 7 14 0 0 34 14 14 21 41 21 41 22 45 33 42 6 0 13 7	2011 2012 2013 2014 2014	aW hW aW hW W IEUT SITI Roanoke Richmond ynchburg Norfolk Winston-Si Bluefield, N Badford Staunton Stauntonte, Darville, Tooxville, Columia, Huntingtor Birminghai Greensbor Charleston Jouisville, Nashingto	30- 17- 16- 24- RAL ES alem, N.C <i>N</i> . Va. N.C. N.C. M. Va. M. Ala. o, N.C. , W. Va. M, Ala. o, N.C. , W. Va. Ky. n, D.C.	0 14 6 20	
1990 aL 3- 6 2004 aW 34- 20 2005 hW 51- 7 2006 hL 27- 38 2007 aW 27- 3 2008 hW 20- 17 2009 aL 23- 28 2010 hW 28- 21 2011 aW 37- 26 2012 hW (ot) 20- 17 2013 aW 17- 10 2014 hL 24- 27 NORTH CAROLINA Tech leads 20-11-6 1895 nL9 5- 32 1896 nT10 0- 0 1897 nW10 4- 0 1898 nL5 6- 28 1900 aT 0- 0 1902 nT1 0- 0 1903 nW4 21-	1906 1908 1909 1910 1911 1914 1916 1917 1918 1919 1920 1921 1922 1923 1924 1925 1934 1935 1936 1937 1938 1941 1945	nW 2 nL 4 nW 4 nW 4 nW 4 nW 4 nW 4 nL 4 nW 4 nW 4 nW 4 nW 4 aL hT nW 21 nL 21 aL aL bW nW 5 aL hW nW 5 aL	6- 5- 18- 3- 3- 3- 40- 7- 25- 0- 6- 7- 24- 16- 3- 0- 7- 0- 7- 7- 7- 14- 0-	0 6 5 0 0 7 0 3 14 3 0 0 6 0 6 13 13 0 13 6	2010 2011 2012 2013 2014 BOS Tech lea 1993 1994 1995 1996 1997 1998 1999 2000 2001 2002 2003 2005 2006 2007 2007 2008 2008	aW hW aL aW hL TON C ads 15-8-0 aL aW hL aW hW aW hW aW hW aW hW aW hW aW hW aU hL hW aL hL nW25 aL nW31	31- 38- 12- 42- 6- OLLL 34- 12- 14- 45- 17- 17- 38- 48- 34- 27- 30- 30- 30- 30-	17 35 30 24 30 EGE 48 7 20 7 7 7 0 14 34 20 23 34 10 22 14 16 28 12	1930 1931 1932 1933 1934 1935 1936 1937 1938 1939 1940 1941 1942 1945 1946 1947 1948 1949 1950 1951 1952 1953 1954 1955 1956 1957	hW aT hW aT hW aT hW aW hL aW nL4 nW4 nL1 nW1 nW1 nW1	34- 0- 13- 6- 19- 0- 7- 14- 6- 13- 6- 0- 20- 13- 21- 7- 0- 0- 6- 0- 0- 6- 17- 14- 7-	13 0 6 6 7 14 0 34 14 21 41 21 41 22 45 33 42 6 0 13 7 38	2011 2012 2013 2014 2014 2014 2014 2014	aW hW aW hW NW IEUT SIL Soanoke Richmond , ynchburg Vorfolk Winston-S: Bluefield, V Sedford Staunton Charlotte, Danville Staunton Charlotte, Danville Streensbor Charleston .ouisville, NAshingto Rashingto Rashingto Rashingto Rashingto Rashingto Rashingto	30- 17- 16- 24- RAL ES alem, N.C M. Va. N.C. Tenn. S.C. n, W. Va. m, Ala. Ky. n, D.C. C.	0 14 6 20	Pros
1990 aL 3- 6 2004 aW 34- 20 2005 hW 51- 7 2006 hL 27- 38 2007 aW 27- 3 2008 hW 20- 17 2009 aL 23- 28 2010 hW 28- 21 2011 aW 37- 26 2012 hW (ot) 20- 17 2013 aW 17- 10 2014 hL 24- 27 NORTH CAROLINA Tech leads 20-11-6 1895 nL9 5- 32 1896 nT10 0- 0 1897 nW10 4- 0 1898 nL5 6- 28 1900 aT 0- 0 1902 nT1 0- 0 1903 nW4 21-	1906 1908 1909 1910 1911 1914 1916 1917 1918 1919 1920 1921 1923 1923 1924 1925 1934 1935 1936 1937 1938 1931 1941 1945 1946 1949 1950	nW 2 nL 4 nW 4 nW 4 nW 1 nW 4 nW 4 nL 4 nW 4 nW 4 nW 4 nW 4 aL hT nW 21 aL aL hW nW 5 aL hW nU 5 aL hW nL 4 aL	6- 5- 18- 3- 3- 40- 7- 25- 0- 6- 7- 24- 16- 3- 0- 7- 7- 14- 0- 0- 7- 14- 14- 13- 6-	0 6 5 0 0 7 0 3 14 3 0 6 6 13 13 6 6 14 34	2010 2011 2012 2013 2014 BOS Tech le 1993 1994 1995 1996 1997 1998 1999 2000 2001 2002 2003 2005 2006 2007 2007 2007 2008 2008 2008 2009	aW hW aL aW hL TON CO aL aW hL aW hW aW hW aW hW aW hW aW hW aW hW aW hW aW hW aW hW aW hW aW hW aW hW aW hW aW hW	31- 38- 12- 42- 6- OLLL 34- 12- 14- 45- 17- 17- 38- 34- 34- 34- 34- 30- 3- 10- 30- 32- 30- 48-	17 35 30 24 30 EGE 48 7 20 7 7 7 0 14 34 20 23 34 10 22 14 16 28 12 14	1930 1931 1932 1933 1934 1935 1936 1937 1938 1939 1940 1941 1942 1945 1946 1947 1948 1949 1950 1951 1952 1953 1954 1955 1956 1957 1958	hW aT hW aT hW aT hW aW hL aW nL4 nW4 nL1 nW1 nW1 nW1 nW1	34- 0- 13- 6- 19- 0- 7- 14- 6- 13- 6- 0- 20- 13- 21- 7- 0- 0- 6- 0- 0- 6- 0- 20- 17- 14- 7- 22-	13 0 6 6 7 14 0 34 14 21 41 21 41 28 26 45 33 42 6 0 13 7 38 13	2011 2012 2013 2014 2014	aW hW aW hW W IEUT SITI Roanoke Richmond ynchburg Norfolk Winston-Si Bluefield, N Badford Staunton Stauntonte, Darville, Tooxville, Columia, Huntingtor Birminghai Greensbor Charleston Jouisville, Nashingto	30- 17- 16- 24- RAL ES alem, N.C W. Va. N.C. Tenn. S.C. n, W. Va. m, Ala. o, N.C. N, W. Va. Ky. n, D.C. C. Ia.	0 14 6 20	Pros
1990 aL 3- 6 2004 aW 34- 20 2005 hW 51- 7 2006 hL 27- 38 2007 aW 27- 3 2008 hW 20- 17 2009 aL 23- 28 2010 hW 28- 21 2011 aW 37- 26 2012 hW (ot) 20- 17 2013 aW 17- 10 2014 hL 24- 27 NORTH CAROLINA Tech leads 20-11-6 1895 nL9 5- 32 1896 nT10 0- 0 1897 nW10 4- 0 1898 nL5 6- 28 1900 aT 0- 0 1902 nT1 0- 0 1903 nW4 21-	1906 1908 1909 1910 1911 1914 1916 1917 1918 1919 1920 1921 1922 1923 1924 1925 1934 1925 1934 1935 1936 1937 1938 1941 1945 1946 1949	nW 2 nL 4 nW 4 nW 4 nW 4 nW 4 nW 4 nL 4 nW 4 nW 4 nW 4 nW 4 aL hT nW 21 nL 21 aL aL bW nW 5 aL hW nW 5 aL	6- 5- 18- 3- 3- 40- 7- 25- 0- 7- 24- 16- 3- 0- 7- 0- 7- 7- 14- 0- 14- 13-	0 6 5 0 0 7 0 3 14 3 0 0 6 6 13 13 0 13 6 6 14	2010 2011 2012 2013 2014 BOS Tech le 1993 1994 1995 1996 1997 1998 1999 2000 2001 2002 2003 2005 2006 2007 2007 2008 2008 2008 2009 2010	aW hW aL aW hL TON C ads 15-8-0 aL aW hL aW hW aW hW aW hW aW hW aW hW aW hW aU hL hW aL hL nW25 aL nW31	31- 38- 12- 42- 6- OLLL 34- 12- 14- 45- 17- 17- 38- 48- 34- 27- 30- 30- 30- 30-	17 35 30 24 30 EGE 48 7 20 7 7 7 0 14 34 20 23 34 10 22 14 16 28 12	1930 1931 1932 1933 1934 1935 1936 1937 1938 1939 1940 1941 1942 1945 1946 1947 1948 1949 1950 1951 1952 1953 1954 1955 1956 1957 1958 1959	hW aT hW aT hW aT hW aW hL aW nL4 nW4 nL1 nW1 nW1 nW1 nW2	34- 0- 13- 6- 19- 0- 7- 14- 6- 13- 6- 0- 20- 13- 21- 7- 0- 0- 6- 0- 20- 6- 17- 14- 7- 22- 40-	13 0 6 6 7 14 0 0 34 14 21 21 28 26 45 33 42 6 0 13 7 38 13 14	2011 2012 2013 2014 2014	aW hW aW hW W IEUT SITI Roanoke Richmond ynchburg Norfolk Winston-Si Bluefield, N Sedford Staunton Charlotte, Danville (nozville), Cozville, Cozville, Cozville, Charlotte, Danville Greensbor Charleston Juntingtor Charleston Juntingtor Charleston Ocusiville, Nashingto Raeligh, N. Drlando, F Portsmout Alexandria	30- 17- 16- 24- RAL ES alem, N.C W. Va. N.C. N.C. N. Va. M. Va. M. Ala. o, N.C. N. W. Va. M. Ala. o, N.C. N. W. Va. M. Ala. O, N.C. N. C. In M. C. S.C. N. C. N. C. N.C. N. C. N.C. N.C. N.C	0 14 6 20	
1990 aL 3- 6 2004 aW 34- 20 2005 hW 51- 7 2006 hL 27- 38 2007 aW 27- 3 2008 hW 20- 17 2009 aL 23- 28 2010 hW 28- 21 2011 aW 37- 26 2012 hW (ot) 20- 17 2013 aW 17- 10 2014 hL 24- 27 NORTH CAROLINA Tech leads 20-11-6 1895 nL9 5- 32 1896 n110 0- 0 1897 nW10 4- 0 1898 nL5 6- 28 1900 aT 0- 0 1902 nT1 0- 0 1903 nW4 21-	1906 1908 1909 1910 1911 1914 1916 1917 1918 1919 1920 1921 1922 1923 1924 1925 1934 1935 1936 1937 1938 1941 1945 1946 1950 1951	nW 2 nL 4 nW 4 nW 4 nW 1 nW 4 nW 4 nW 4 nW 4 nW 4 nW 4 nW 4 nW 4	6- 5- 18- 3- 3- 40- 7- 25- 0- 6- 7- 24- 16- 3- 0- 7- 7- 7- 14- 13- 6- 14-	0 6 5 0 0 7 0 3 14 3 0 6 6 13 13 0 13 6 6 14 34 19	2010 2011 2012 2013 2014 BOS Tech le 1993 1994 1995 1996 1997 1998 1999 2000 2001 2002 2003 2005 2006 2007 2007 2007 2008 2008 2008 2009	aW hW aL aW hL TON C(ads 15-8-0 aL aW hL aW hW aW hW aW hW aW hW aW hW aW hL hW aL hL nW25 aL nW31 hW aW	31- 38- 12- 42- 6- OLLL 34- 12- 14- 45- 17- 17- 38- 34- 28- 27- 30- 3- 10- 30- 30- 23- 30- 48- 19-	17 35 30 24 30 EGE 48 7 20 7 7 7 0 14 34 20 23 34 10 22 14 16 28 12 14 0	1930 1931 1932 1933 1934 1935 1936 1937 1938 1939 1940 1941 1942 1945 1946 1947 1948 1949 1950 1951 1952 1953 1954 1955 1956 1957 1958 1959 1960	hW aT hW aT hW aT hW aW hL aW nL4 nW4 nL1 nW1 nW1 nW2 nW1	34- 0- 13- 6- 19- 0- 7- 14- 6- 13- 20- 13- 21- 7- 0- 0- 6- 0- 0- 20- 6- 17- 14- 7- 20- 17- 17- 14- 40-	13 0 6 6 0 7 14 0 0 34 14 31 21 41 28 26 45 33 42 6 0 13 7 38 13 14 6	2011 2012 2013 2014 2014	aW hW aW hW NW IEUT Storn Stor	30- 17- 16- 24- RAL ES alem, N.C M. Va. S.C. N. W. Va. M. Ala. o, N.C. Ienn. S.C. N, W. Va. M, Ala. h. Ky. La. h Md.	0 14 6 20	Pros
1990 aL 3- 6 2004 aW 34- 20 2005 hW 51- 7 2006 hL 27- 38 2007 aW 27- 3 2008 hW 20- 17 2009 aL 23- 28 2010 hW 28- 21 2011 aW 37- 26 2012 hW (ot) 20- 17 2013 aW 17- 10 2014 hL 24- 27 NORTH CAROLINA Tech leads 20-11-6 1895 nL9 5- 32 1896 n110 0- 0 1897 nW10 4- 0 1898 nL5 6- 28 1900 aT 0- 0 1902 nT1 0- 0 1903 nW4 21-	1906 1908 1909 1910 1911 1914 1916 1917 1918 1919 1920 1921 1922 1923 1924 1925 1934 1935 1936 1937 1938 1941 1945 1946 1949 1950 1951 1954	nW 2 nL 4 nW 4 nW 4 nW 4 nW 4 nW 4 nW 4 nW 4 nW	6- 5- 18- 3- 3- 40- 7- 25- 0- 6- 7- 24- 16- 3- 0- 7- 7- 7- 14- 0- 14- 13- 6- 14- 13- 6- 14- 30-	0 6 5 5 0 0 7 0 3 14 3 0 0 6 6 13 13 0 13 6 6 14 34 19 21	2010 2011 2012 2013 2014 BOS Tech let 1993 1994 1995 1996 1997 1998 1999 2000 2001 2002 2003 2005 2006 2007 2007 2007 2008 2008 2009 2010 2011	aW hW aL aW hL TON C ads 15-8-0 aL aW hL aW hW aW hW aW hW aW hW aW hL hW aL hL nW25 aL nW311 hW aW hW	31- 38- 12- 42- 6- OLLL 34- 12- 14- 45- 17- 17- 38- 34- 28- 27- 30- 3- 30- 30- 23- 30- 23- 30- 23- 30- 23- 30- 23- 30- 23- 23- 23- 23- 23- 23- 23- 23- 23- 23	17 35 30 24 30 EGE 48 7 20 7 7 7 0 14 34 20 23 34 10 22 14 16 28 12 14 0 14	1930 1931 1932 1933 1934 1935 1936 1937 1938 1939 1940 1941 1942 1945 1946 1947 1948 1949 1950 1951 1952 1953 1954 1955 1956 1957 1958 1959	hW aT hW aT hW aT hW aW hL aW nL4 nW4 nL1 nW1 nW1 nW1 nW2	34- 0- 13- 6- 19- 0- 7- 14- 6- 13- 6- 0- 20- 13- 21- 7- 0- 0- 6- 0- 20- 6- 17- 14- 7- 22- 40-	13 0 6 6 7 14 0 0 34 14 21 21 28 26 45 33 42 6 0 13 7 38 13 14	2011 2012 2013 2014 2014	aW hW aW hW W IEUT SITI Roanoke Richmond ynchburg Norfolk Winston-Si Bluefield, N Sedford Staunton Charlotte, Danville (nozville), Cozville, Cozville, Cozville, Charlotte, Danville Greensbor Charleston Juntingtor Charleston Juntingtor Charleston Ocusiville, Nashingto Raeligh, N. Drlando, F Portsmout Alexandria	30- 17- 16- 24- RAL ES alem, N.C W. Va. N.C. Tenn. S.C. n, W. Va. m, Ala. o, N.C. Tenn. S.C. n, W. Va. M, Va. M, Va. M, M. A. Md. a.	0 14 6 20	Pros
1990 aL 3- 6 2004 aW 34- 20 2005 hW 51- 7 2006 hL 27- 38 2007 aW 27- 3 2008 hW 20- 17 2009 aL 23- 28 2010 hW 28- 21 2011 aW 37- 26 2012 hW (ot) 20- 17 2013 aW 17- 10 2014 hL 24- 27 NORTH CAROLINA Tech leads 20-11-6 1895 nL9 5- 32 1896 nT10 0 0 1897 nW10 4- 0 1898 nL5 6- 28 1900 aT 0 0 1902 nT1 0- 0 1903 nW4 21- <	1906 1908 1909 1910 1911 1914 1916 1917 1918 1919 1920 1921 1922 1923 1924 1935 1936 1937 1938 1941 1945 1946 1949 1950 1951 1954 1955 1956 1957	nW 2 nL 4 nW 4 nW 4 nW 4 nW 4 nT 4 nW 4 nL 4 nW 4 nW 4 nW 4 aL hT nW 21 nW 21 nL 21 aL hW nW 5 aL hW nW 5 aL hW nL 4 aL hW nW 5 aL hW nW 5 aL hW nL 4 aL hW nU 4 nW 5 aL hW nU 4 aL hL hL hL hL hL hL hL hL hL hL hL hL hL	6- 5- 18- 3- 3- 40- 7- 25- 0- 6- 7- 24- 16- 3- 0- 7- 7- 14- 0- 14- 13- 6- 14- 13- 6- 14- 13- 6- 14- 13- 6- 14- 13- 6- 7- 7- 7- 25- 0- 7- 25- 0- 7- 25- 10- 7- 10- 7- 10- 7- 10- 10- 7- 10- 10- 10- 10- 10- 10- 10- 10- 10- 10	$\begin{array}{c} 0 \\ 6 \\ 5 \\ 5 \\ 0 \\ 0 \\ 7 \\ 0 \\ 3 \\ 14 \\ 3 \\ 0 \\ 0 \\ 6 \\ 0 \\ 6 \\ 13 \\ 13 \\ 6 \\ 6 \\ 14 \\ 34 \\ 19 \\ 21 \\ 26 \\ 6 \\ 12 \end{array}$	2010 2011 2012 2013 2014 BOS Tech lex 1993 1994 1995 1996 1997 1998 1999 2000 2001 2002 2003 2005 2006 2007 2007 2008 2008 2008 2009 2010 2011 2012	aW hW aL aW hL TON C ads 15-8-0 aL aW hL aW hW aW hW aW hW aW hW aW hW aW hL hW aL hL nW25 aL nW25 aL nW31 hW aW hW aW (ot)	31- 38- 12- 42- 6- OLLL 34- 12- 14- 45- 17- 17- 38- 48- 28- 27- 30- 3- 30- 30- 23- 30- 23- 30- 30- 23- 30- 30- 30-	17 35 30 24 30 EGE 48 7 20 7 7 7 0 14 34 20 23 34 10 22 14 16 28 12 14 0 14 23	1930 1931 1932 1933 1934 1935 1936 1937 1938 1939 1940 1941 1942 1945 1946 1947 1948 1949 1950 1951 1952 1953 1954 1955 1956 1957 1958 1959 1960 1961	hW aT hW aT hW aT hW aW hL aW nL4 nW4 nL1 nW1 nW1 nW2 nW1	34- 0- 13- 6- 19- 7- 14- 6- 13- 6- 0- 20- 13- 21- 7- 0- 0- 6- 0- 20- 6- 17- 14- 7- 22- 40- 40- 20-	13 0 6 6 7 14 0 0 34 14 21 41 21 41 21 41 23 33 42 6 0 13 7 38 13 14 6 0 13 7 38 14 0 0 13 7 14 14 15 15 16 16 16 16 16 16 16 16 16 16	2011 2012 2013 2014	aW hW aW hW W IEUT SITI Roanoke Richmond ynchburg Norfolk Winston-Si Bluefield, N Saedford Staunton Charlotte, Danville (nozville) Groensbor Charlotte, Danville Greensbor Charlotte, Nashingto Birminghal Greensbor Charlotte, Nashingto Birminghal Greensbor Charlotte, Nashingto Raeligh, N. Drlando, F Portsmout Alexandria Baltimore, Atlanta, Ga	30- 17- 16- 24- RAL ES alem, N.C X. Va. N.C. Y. Va. M. Va. M. Va. N.C. Y. Va. Ky. n, D.C. C. Ia. h Md. a. e, Fla. Tenn.	0 14 6 20	Pros
1990 aL 3- 6 2004 aW 34- 20 2005 hW 51- 7 2006 hL 27- 38 2007 aW 27- 3 2008 hW 20- 17 2009 aL 23- 28 2010 hW 28- 21 2011 aW 37- 26 2012 hW (ot) 20- 17 2013 aW 17- 10 2014 hL 24- 27 NORTH CAROLINA Tech leads 20-11-6 1895 nl9 5- 32 1896 nT10 0- 0 1897 nW10 4- 0 1898 nL5 6- 28 1900 aT 0- 0 1902 nT1 0- 0 1903 nW2 35-	1906 1908 1909 1910 1911 1914 1916 1917 1918 1919 1920 1921 1922 1923 1924 1935 1936 1937 1938 1941 1945 1946 1949 1950 1951 1954 1955 1956 1957 1958	nW 2 nL 4 nW 4 nW 4 nW 4 nW 4 nT 4 nW 4 nL 4 nW 4 nW 4 nW 4 aL hT nW 21 nL 21 aL hW nW 5 aL hW nW 5 aL hW nU 5 aL hW nW 5 aL hW nW 5 aL hW nW 5 aL hW nU 4 aL hZ hL hW nW 5 aL hZ hL hZ hL hZ hL hZ hL hZ hL hZ hL hZ hL hZ hL hZ hZ hZ hZ hZ hZ hZ hZ hZ hZ hZ hZ hZ	6- 5- 18- 3- 3- 40- 7- 25- 0- 6- 7- 24- 16- 3- 0- 7- 0- 7- 7- 14- 13- 6- 14- 13- 6- 14- 13- 6- 14- 13- 6- 14- 14- 14- 14- 14- 14- 14- 14- 14- 14	$\begin{array}{c} 0 \\ 6 \\ 5 \\ 5 \\ 0 \\ 0 \\ 7 \\ 0 \\ 3 \\ 14 \\ 3 \\ 0 \\ 0 \\ 6 \\ 13 \\ 13 \\ 6 \\ 6 \\ 14 \\ 34 \\ 19 \\ 21 \\ 26 \\ 6 \\ 12 \\ 14 \\ \end{array}$	2010 2011 2012 2013 2014 BOS Techle, 1993 1994 1995 1996 1997 1998 1999 2000 2001 2002 2003 2005 2006 2007 2007 2008 2008 2008 2009 2010 2011 2012 2011 2012 2013 2014	aW hW aL aW hL TON C ads 15-8-0 aL aW hL aW hW aW hW aW hW aW hW aW hW aW hW aW hL hL nW25 aL nW31 hW aW hW aW hL aL hL nW31 hW aW hL aW hL	31- 38- 12- 42- 6- OLLL 34- 12- 14- 45- 17- 17- 38- 48- 34- 27- 30- 30- 23- 30- 30- 23- 30- 48- 30- 30- 23- 30- 30- 23- 30- 23- 30- 23- 30- 23- 30- 23- 30- 23- 30- 23- 30- 23- 30- 23- 30- 23- 30- 23- 30- 23- 30- 23- 30- 23- 30- 23- 30- 23- 30- 23- 30- 23- 30- 23- 30- 30- 23- 30- 30- 30- 30- 30- 30- 30- 30- 30- 3	17 35 30 24 30 EGE 48 7 20 7 7 0 14 34 20 23 34 10 22 14 16 28 12 14 16 28 12 14 0 14 23 34	1930 1931 1932 1933 1934 1935 1936 1937 1938 1939 1940 1941 1942 1945 1946 1947 1948 1949 1950 1951 1952 1953 1954 1955 1956 1957 1958 1959 1960 1961 1962 1963 1964	hW aT hW aT hW aT hW aW hU aW nU4 nU4 nL1 nU1 nW1 nW1 nW1 nW2 nW1 nW1 nW1 nW1 nW1 nW1	34- 0- 13- 6- 19- 0- 7- 14- 6- 13- 6- 0- 20- 13- 21- 7- 0- 0- 6- 0- 0- 6- 17- 14- 7- 22- 40- 40- 20- 20- 10- 17-	13 0 6 6 7 14 0 0 34 14 21 41 28 26 45 33 42 6 0 13 7 38 13 7 38 13 14 6 0 15 5 5 6 14 14 15 15 16 15 16 16 16 16 16 16 16 16 16 16	2011 2012 2013 2014	aW hW aW hW aW hW IEUT States States Stat	30- 17- 16- 24- RAL ES Alem, N.C M. Va. N.C. Tenn. S.C. n, W. Va. m, Ala. o, N.C. I, W. Va. M, Ala. o, N.C. La. h Md. a. e, Fla. Tenn. xas	0 14 6 20	Pros
1990 aL 3- 6 2004 aW 34- 20 2005 hW 51- 7 2006 hL 27- 38 2007 aW 27- 3 2008 hW 20- 17 2009 aL 23- 28 2010 hW 28- 21 2011 aW 37- 26 2012 hW (ot) 20- 17 2013 aW 17- 10 2014 hL 24- 27 NORTH CAROLINA Tech leads 20-11-6 189 1895 nL9 5- 32 1896 nT10 0- 0 1897 nW10 4- 0 1898 nL5 6- 28 1900 aT 0- 0 1902 nT1 0- 0 1903 nW4 21- <td>1906 1908 1909 1910 1911 1914 1916 1917 1918 1919 1920 1921 1922 1923 1924 1935 1936 1937 1938 1941 1945 1946 1949 1950 1951 1954 1955 1956 1957 1958 1959</td> <td>nW 2 nL 4 nW 4 nW 4 nW 4 nW 4 nT 4 nW 4 nL 4 nW 4 nW 4 nW 4 aL hT nW 21 nL 21 aL aL aL aL hW nW 5 aL hW nW 5 aL hW nW 5 aL hW nW 5 aL hW nW 5 aL hW nW 4</td> <td>6- 5- 18- 3- 3- 40- 7- 25- 0- 6- 7- 24- 16- 3- 0- 7- 0- 7- 7- 14- 13- 6- 14- 13- 34- 35- 0- 14- 13-</td> <td>$\begin{array}{c} 0 \\ 6 \\ 5 \\ 5 \\ 0 \\ 0 \\ 7 \\ 0 \\ 3 \\ 14 \\ 3 \\ 0 \\ 0 \\ 6 \\ 13 \\ 13 \\ 6 \\ 6 \\ 13 \\ 13 \\ 6 \\ 6 \\ 14 \\ 19 \\ 21 \\ 26 \\ 6 \\ 12 \\ 14 \\ 15 \end{array}$</td> <td>2010 2011 2012 2013 2014 BOS Tech lex 1993 1994 1995 1996 1997 1998 1999 2000 2001 2002 2003 2005 2006 2007 2007 2008 2008 2008 2009 2010 2011 2012 2013 2014 BOK</td> <td>aW hW aL aW hL TON Co ads 15-8-0 aL aW hL aW hW aW hW aW hW aW hW aW hW aW hW aW hW aW hW aW hW aU hL nW25 aL nW31 hW aW hW aW hL aL aL hL aL hL aL hL hL aL hL hL aL hL hL hL aL hL hL hL hL hL hL hL hL hL hL hL hL hL</td> <td>31- 38- 12- 42- 6- OLLL 34- 12- 14- 45- 17- 17- 38- 48- 34- 27- 30- 3- 30- 30- 23- 30- 48- 19- 30- 23- 30- 30- 23- 30- 30- 23- 30- 30- 23- 30- 30- 23- 30- 30- 23- 30- 30- 23- 30- 30- 23- 30- 30- 23- 30- 30- 23- 30- 30- 23- 30- 30- 23- 30- 30- 30- 30- 23- 30- 30- 30- 30- 30- 30- 30- 30- 30- 3</td> <td>17 35 30 24 30 EGE 48 7 20 7 7 0 14 34 20 23 34 10 22 14 16 28 12 14 16 28 12 14 0 14 23 34</td> <td>1930 1931 1932 1933 1934 1935 1936 1937 1938 1939 1940 1941 1942 1945 1946 1947 1948 1949 1950 1951 1952 1953 1954 1955 1956 1957 1958 1959 1960 1961 1962 1963 1964 1965</td> <td>hW aT hW aT hW aT hW aW hL aW nW4 nL4 nU4 nU4 nU4 nU1 nL1 nL1 nL1 nL1 nL1 nL1 nL1 nL1 nL1 nL</td> <td>34- 0- 13- 6- 19- 0- 7- 14- 6- 13- 6- 0- 20- 13- 21- 7- 0- 0- 0- 6- 0- 0- 0- 6- 17- 14- 7- 20- 10- 17- 22- 40- 40- 20- 20- 10- 17- 22-</td> <td>13 0 6 6 7 14 0 34 14 0 34 14 21 41 22 41 22 41 23 42 6 0 13 7 38 13 14 6 0 13 7 38 13 14 6 0 13 14 13 13 14 13 13 14 13 13 14 13 13 14 13 13 14 13 13 14 13 13 14 13 13 14 13 13 13 14 13 13 13 14 13 13 13 13 13 13 13 13 13 13</td> <td>2011 2012 2013 2014</td> <td>aW hW aW hW w No Context and the second stant of the second stant of the second the seco</td> <td>30- 17- 16- 24- RAL ES alem, N.C W. Va. S.C. N, W. Va. M. Va. M. Va. N, W. Va. M, W. Va. Ky. n, D.C. C. Ia. h Md. a. e, Fla. Tenn. xas n, La.</td> <td>0 14 6 20</td> <td>Pros</td>	1906 1908 1909 1910 1911 1914 1916 1917 1918 1919 1920 1921 1922 1923 1924 1935 1936 1937 1938 1941 1945 1946 1949 1950 1951 1954 1955 1956 1957 1958 1959	nW 2 nL 4 nW 4 nW 4 nW 4 nW 4 nT 4 nW 4 nL 4 nW 4 nW 4 nW 4 aL hT nW 21 nL 21 aL aL aL aL hW nW 5 aL hW nW 5 aL hW nW 5 aL hW nW 5 aL hW nW 5 aL hW nW 4	6- 5- 18- 3- 3- 40- 7- 25- 0- 6- 7- 24- 16- 3- 0- 7- 0- 7- 7- 14- 13- 6- 14- 13- 34- 35- 0- 14- 13-	$\begin{array}{c} 0 \\ 6 \\ 5 \\ 5 \\ 0 \\ 0 \\ 7 \\ 0 \\ 3 \\ 14 \\ 3 \\ 0 \\ 0 \\ 6 \\ 13 \\ 13 \\ 6 \\ 6 \\ 13 \\ 13 \\ 6 \\ 6 \\ 14 \\ 19 \\ 21 \\ 26 \\ 6 \\ 12 \\ 14 \\ 15 \end{array}$	2010 2011 2012 2013 2014 BOS Tech lex 1993 1994 1995 1996 1997 1998 1999 2000 2001 2002 2003 2005 2006 2007 2007 2008 2008 2008 2009 2010 2011 2012 2013 2014 BOK	aW hW aL aW hL TON Co ads 15-8-0 aL aW hL aW hW aW hW aW hW aW hW aW hW aW hW aW hW aW hW aW hW aU hL nW25 aL nW31 hW aW hW aW hL aL aL hL aL hL aL hL hL aL hL hL aL hL hL hL aL hL hL hL hL hL hL hL hL hL hL hL hL hL	31- 38- 12- 42- 6- OLLL 34- 12- 14- 45- 17- 17- 38- 48- 34- 27- 30- 3- 30- 30- 23- 30- 48- 19- 30- 23- 30- 30- 23- 30- 30- 23- 30- 30- 23- 30- 30- 23- 30- 30- 23- 30- 30- 23- 30- 30- 23- 30- 30- 23- 30- 30- 23- 30- 30- 23- 30- 30- 23- 30- 30- 30- 30- 23- 30- 30- 30- 30- 30- 30- 30- 30- 30- 3	17 35 30 24 30 EGE 48 7 20 7 7 0 14 34 20 23 34 10 22 14 16 28 12 14 16 28 12 14 0 14 23 34	1930 1931 1932 1933 1934 1935 1936 1937 1938 1939 1940 1941 1942 1945 1946 1947 1948 1949 1950 1951 1952 1953 1954 1955 1956 1957 1958 1959 1960 1961 1962 1963 1964 1965	hW aT hW aT hW aT hW aW hL aW nW4 nL4 nU4 nU4 nU4 nU1 nL1 nL1 nL1 nL1 nL1 nL1 nL1 nL1 nL1 nL	34- 0- 13- 6- 19- 0- 7- 14- 6- 13- 6- 0- 20- 13- 21- 7- 0- 0- 0- 6- 0- 0- 0- 6- 17- 14- 7- 20- 10- 17- 22- 40- 40- 20- 20- 10- 17- 22-	13 0 6 6 7 14 0 34 14 0 34 14 21 41 22 41 22 41 23 42 6 0 13 7 38 13 14 6 0 13 7 38 13 14 6 0 13 14 13 13 14 13 13 14 13 13 14 13 13 14 13 13 14 13 13 14 13 13 14 13 13 14 13 13 13 14 13 13 13 14 13 13 13 13 13 13 13 13 13 13	2011 2012 2013 2014	aW hW aW hW w No Context and the second stant of the second stant of the second the seco	30- 17- 16- 24- RAL ES alem, N.C W. Va. S.C. N, W. Va. M. Va. M. Va. N, W. Va. M, W. Va. Ky. n, D.C. C. Ia. h Md. a. e, Fla. Tenn. xas n, La.	0 14 6 20	Pros
1990 aL 3- 6 2004 aW 34- 20 2005 hW 51- 7 2006 hL 27- 38 2007 aW 27- 3 2008 hW 20- 17 2009 aL 23- 28 2010 hW 28- 21 2011 aW 37- 26 2012 hW (ot) 20- 17 2013 aW 17- 10 2014 hL 24- 27 NORTH CAROLINA Tech leads 20-11-6 1895 nL9 5- 32 1896 nT10 0- 0 1897 nW10 4- 0 1898 nL5 6- 28 1900 aT 0- 0 1902 nT1 0- 0 1903 nW4 21-	1906 1908 1909 1910 1911 1914 1916 1917 1918 1919 1920 1921 1922 1923 1924 1925 1936 1937 1938 1941 1945 1946 1949 1950 1951 1954 1955 1956 1957 1958 1959 1960	nW 2 nL 4 nW 4 nW 4 nW 1 nW 4 nW 4 nW 4 nW 4 nW 4 nW 4 nW 4 aL hT nW 21 aL aL hW nW 5 aL hW nW 5 aL hW nW 5 aL hW nW 5 aL hW nW 5 aL hW nW 5 aL hL hL hL hL hL hL hL hL hL hL hL hL hL	6- 5- 18- 3- 3- 40- 7- 25- 0- 6- 7- 24- 16- 3- 0- 7- 0- 0- 7- 7- 14- 13- 14- 30- 34- 14- 35- 0- 14- 13- 14- 13- 14- 13- 14- 13-	0 6 5 5 0 0 7 0 3 14 3 0 6 6 13 13 0 6 6 13 13 6 6 14 34 19 21 26 6 12 14 15 29	2010 2011 2012 2013 2014 BOS Tech lea 1993 1994 1995 1996 1997 1998 1999 2000 2001 2002 2003 2006 2007 2005 2006 2007 2008 2008 2008 2009 2010 2011 2012 2013 2014 BOK Tech lea 1995 1996	aW hW aL aW hL TON CO at aW hL aW hW aW hW aW hW aW hW aW hW aW hW aW hW aW hW aW hW aW hW aU hL nW25 aL nW31 hW aW (ot) aL aW aW hL aW aW hL aW aW hL aW aW hL aW aW hL aW aW hL aW aW hL aW hL aW hL aW hL aW hL aW hL aW hL aW hL aW hL aW hL aW hC aW aW hL aL aL hL aL aL hL aL hL aL hL aL hL aL hL aL hL aL hL aL hL aL hL aN AL hL aL hL aN AL hL aN AL hL aW hL aM hL aN AL hL aM AL hL aW hL aM AL hL aM AL hL aM AL hL aM AL hL aM AL hL aM AL hL aM AL hL aM AL hL aM AL AL AL AL AL AL AL AL AL AL AL AL AL	31- 38- 12- 42- 6- OLLL 34- 12- 14- 45- 17- 17- 38- 48- 34- 27- 30- 30- 30- 48- 19- 30- 30- 30- 30- 23- 31-	17 35 30 24 30 EGE 48 7 20 7 7 7 0 14 34 20 23 34 10 22 14 16 28 12 14 16 28 12 14 33 33	1930 1931 1932 1933 1934 1935 1936 1937 1938 1939 1940 1941 1942 1945 1946 1947 1948 1949 1950 1951 1952 1953 1954 1955 1956 1957 1958 1959 1960 1961 1962 1963 1964 1965 1966	hW aT hW aT hW aT hW aW hL aW nL4 nW4 nL1 nW1 nW1	34- 0- 13- 6- 19- 0- 7- 14- 6- 13- 6- 0- 20- 13- 21- 7- 0- 0- 6- 0- 0- 6- 0- 0- 6- 17- 14- 7- 22- 40- 40- 20- 10- 17- 22- 24-	13 0 6 6 7 14 0 34 14 21 41 22 43 24 33 42 6 0 13 7 38 13 14 6 0 13 7 38 13 14 6 0 13 7 38 13 14 6 0 13 7 38 13 14 6 0 20 14 7 14 13 13 13 13	2011 2012 2013 2014	aW hW aW aW hW IEUT SIL Roanoke Richmond ynchburg Norfolk Vinston-Si Bluefield, N Sedford Staunton Charlotte, Danville (noxville, i Columbia, Huntingtor Birminghai Greensbor Charlotte, Danville, i Columbia, Huntingtor Charlotte, Danville, i Columbia, Huntingtor Sirensbor Charlotte, Danville, i Columbia, Huntingtor Sirensbor Charlotte, Danville, i Charlotte, Danville, i Charlotte, Danville, i Charlotte, Staunton Birminghai Greensbor Charlotte, Danville, i Charlotte, Danville, i Charlotte, Situanton Birminghai Greensbor Charlotte, Danville, i Charlotte, Danville, i Charlotte, Dansbor Birminghai Greensbor Charlotte, Dansbor Birminghai Greensbor Charlotte, Dansbor Charlotte, Charlott	30- 17- 16- 24- RAL ES alem, N.C W. Va. ES N.C. Y. W. Va. M. Ala. o, N.C. Y. W. Va. M, Ala. o, N.C. Y. W. Va. Ky. n, D.C. C. Ia. h Md. a. e, FIa. Tenn. xas ns, La. dens, FIa. Tenn.	0 14 6 20	ACC Pros
1990 aL 3- 6 2004 aW 34- 20 2005 hW 51- 7 2006 hL 27- 38 2007 aW 27- 3 2008 hW 20- 17 2009 aL 23- 28 2010 hW 28- 21 2011 aW 37- 26 2012 hW (ot) 20- 17 2013 aW 17- 10 2014 hL 24- 27 NORTH CAROLINA Tech leads 20-11-6 1895 129 5- 32 1895 nL9 5- 32 1896 1895 nL9 5- 32 1896 1897 nW10 4- 0 1898 1900 aT 0- 0 1901 1902 nT1 0- 0 1900	1906 1908 1909 1910 1911 1914 1916 1917 1918 1919 1920 1921 1922 1923 1924 1935 1936 1937 1938 1941 1945 1946 1949 1950 1951 1954 1955 1956 1957 1958 1959	nW 2 nL 4 nW 4 nW 4 nW 4 nW 4 nT 4 nW 4 nL 4 nW 4 nW 4 nW 4 aL hT nW 21 nL 21 aL aL aL aL hW nW 5 aL hW nW 5 aL hW nW 5 aL hW nW 5 aL hW nW 5 aL hW nW 4	6- 5- 18- 3- 3- 40- 7- 25- 0- 6- 7- 24- 16- 3- 0- 7- 0- 7- 7- 14- 13- 6- 14- 13- 34- 35- 0- 14- 13-	$\begin{array}{c} 0 \\ 6 \\ 5 \\ 5 \\ 0 \\ 0 \\ 7 \\ 0 \\ 3 \\ 14 \\ 3 \\ 0 \\ 0 \\ 6 \\ 13 \\ 13 \\ 6 \\ 6 \\ 13 \\ 13 \\ 6 \\ 6 \\ 14 \\ 19 \\ 21 \\ 26 \\ 6 \\ 12 \\ 14 \\ 15 \end{array}$	2010 2011 2012 2013 2014 BOS Tech lex 1993 1994 1995 1996 1997 1998 1999 2000 2001 2002 2003 2005 2006 2007 2007 2008 2008 2008 2009 2010 2011 2012 2013 2014 BOK	aW hW aL aW hL TON Co ads 15-8-0 aL aW hL aW hW aW hW aW hW aW hW aW hW aW hW aW hW aW hW aW hW aU hL nW25 aL nW31 hW aW hW aW hL aL aL hL aL hL aL hL hL aL hL hL aL hL hL hL aL hL hL hL hL hL hL hL hL hL hL hL hL hL	31- 38- 12- 42- 6- OLLL 34- 12- 14- 45- 17- 17- 38- 48- 34- 27- 30- 3- 30- 30- 23- 30- 48- 19- 30- 23- 30- 30- 23- 30- 30- 23- 30- 30- 23- 30- 30- 23- 30- 30- 23- 30- 30- 23- 30- 30- 23- 30- 30- 23- 30- 30- 23- 30- 30- 23- 30- 30- 23- 30- 30- 30- 30- 23- 30- 30- 30- 30- 30- 30- 30- 30- 30- 3	17 35 30 24 30 EGE 48 7 20 7 7 0 14 34 20 23 34 10 22 14 16 28 12 14 16 28 12 14 0 14 23 34	1930 1931 1932 1933 1934 1935 1936 1937 1938 1939 1940 1941 1942 1945 1946 1947 1948 1949 1950 1951 1952 1953 1954 1955 1956 1957 1958 1959 1960 1961 1962 1963 1964 1965	hW aT hW aT hW aT hW aW hL aW nW4 nL4 nU4 nU4 nU4 nU1 nL1 nL1 nL1 nL1 nL1 nL1 nL1 nL1 nL1 nL	34- 0- 13- 6- 19- 0- 7- 14- 6- 13- 6- 0- 20- 13- 21- 7- 0- 0- 0- 6- 0- 0- 0- 6- 17- 14- 7- 20- 10- 17- 22- 40- 40- 20- 20- 10- 17- 22-	13 0 6 6 7 14 0 34 14 0 34 14 21 41 22 41 22 41 23 42 6 0 13 7 38 13 14 6 0 13 7 38 13 14 6 0 13 14 13 13 14 13 13 14 13 13 14 13 13 14 13 13 14 13 13 14 13 13 14 13 13 14 13 13 13 14 13 13 13 14 13 13 13 13 13 13 13 13 13 13	2011 2012 2013 2014	aW hW aW hW aW hW IEUT Solution Roanoke Richmond ynchburg Norfolk Winston-Si Bluefield, N Sorfolk Winston-Si Bluefield, N Sorfolk Winston-Si Bluefield, N Sorfolk Columbia, Columbia, Columbia, Sreensbor Charleston Columbia, Faretson Columbia, Bartingha Saltinore, Atlanta, Ga Saltimore, Atlanta, Ga Saltimore, Atlanta, Ga Saltimore, Tanson, Tei Sortsmout Memphis, El Paso, Tei New Orlea Miami Gar	30- 17- 16- 24- RAL ES alem, N.C W. Va. ES N.C. Y. W. Va. M. Ala. o, N.C. Y. W. Va. M, Ala. o, N.C. Y. W. Va. Ky. n, D.C. C. Ia. h Md. a. e, FIa. Tenn. xas ns, La. dens, FIa. Tenn.	0 14 6 20	Pros

Outlook

FUTURE FOOTBALL SCHEDULES

2016

- Sept. 3 Liberty Blacksburg, Va. Sept. 10 vs. Tennessee Bristol, Tenn. Sept. 17 East Carolina Blacksburg, Va. Nov. 19 at Notre Dame Notre Dame, Ind. Home ACC Georgia Tech Blacksburg, Va. Miami Blacksburg, Va. **Boston College** Blacksburg, Va. Virginia Blacksburg, Va. Away ACC at Duke Durham, N.C. at North Carolina Chapel Hill, N.C. Pittsburgh, Pa. at Pittsburgh at Syracuse Syracuse, N.Y. 2017
- Sept. 2 vs. West Virginia FedExField, Landover, Md. Sept. 9 Delaware Blacksburg, Va. Sept. 16 at East Carolina Greenville, N.C. Sept. 23 Old Dominion Blacksburg, Va. Home ACC Duke Blacksburg, Va. North Carolina Blacksburg, Va. Pittsburgh Blacksburg, Va. Clemson Blacksburg, Va. Atlanta, Ga. Away ACC at Georgia Tech at Miami Miami Gardens, Fla. at Virginia Charlottesville, Va. at Boston College Chestnut Hill, Mass.

2018

Sept. 1 William & Mary Blacksburg, Va. Sept. 15 East Carolina Blacksburg, Va. Sept. 22 at Old Dominion Norfolk, Va. Oct. 13 Notre Dame Blacksburg, Va. Home ACC Georgia Tech Blacksburg, Va. Miami Blacksburg, Va. Virginia Blacksburg, Va. **Boston College** Blacksburg, Va. Away ACC at Duke Durham, N.C. at North Carolina Chapel Hill, N.C. at Pittsburgh Pittsburgh, Pa. at Florida State Tallahassee, Fla.

2019

Aug. 31 Furman Blacksburg, Va. Sept. 7 Old Dominion Blacksburg, Va. Sept. 21 at East Carolina Greenville, N.C. Nov. 2 at Notre Dame Notre Dame, Ind. Home ACC Duke Blacksburg, Va. North Carolina Blacksburg, Va. Pittsburgh Blacksburg, Va. Wake Forest Blacksburg, Va. Away ACC at Georgia Tech Atlanta, Ga. at Miami Miami Gardens, Fla. Charlottesville. Va. at Virginia at Boston College Chestnut Hill, Mass.

2020

Sept. 5 Liberty Blacksburg, Va. Sept. 12 Penn State Blacksburg, Va. Sept. 19 at Michigan Ann Arbor. Mich. Sept. 26 East Carolina Blacksburg, Va. Home ACC Georgia Tech Blacksburg, Va. Miami Blacksburg, Va. Virginia Blacksburg, Va. Blacksburg, Va. **Boston College** Away ACC at Duke Durham, N.C. Chapel Hill, N.C. at North Carolina at Pittsburgh Pittsburgh, Pa. at Louisville Louisville, Ky.

2021

Sept. 4	Richmond	Blacksburg, Va.
Sept. 11	Michigan	Blacksburg, Va.
Sept. 18	at West Va.	Morgantown, W.Va.
Oct. 9	Notre Dame	Blacksburg, Va.
Home ACC	Duke	Blacksburg, Va.
	North Carolina	Blacksburg, Va.
	Pittsburgh	Blacksburg, Va.
	Syracuse	Blacksburg, Va.
Away ACC	at Georgia Tech	Atlanta, Ga.
	at Miami	Miami Gardens, Fla.
	at Virginia	Charlottesville, Va.
	at Boston College	Chestnut Hill, Mass.



2022

Sept. 3

Sept. 10

Sept. 17

Sept. 24

TBD

at Old Dominion

East Carolina

West Virginia

Norfolk, Va.

Blacksburg, Va.

Blacksburg, Va.

Aug. 30 Old Dominion Sept. 6 at Penn State Sept. 13 Wisconsin Sept. 20 at East Carolina

Blacksburg, Va. State College, Pa. Blacksburg, Va. Greenville, N.C.




Virginia Tech will play at historic Notre Dame Stadium in 2016 and 2019.

ACC

UNIVERSITY AND MEDIA INFORMATION

ล ล ล ล ล ล







ABOUT VIRGINIA TECH

Dedicated to its motto, *Ut Prosim* (That I May Serve), Virginia Tech takes a hands-on, engaging approach to education, preparing scholars to be leaders in their fields and communities. As the commonwealth's most comprehensive university and its leading research institution, Virginia Tech offers 240 undergraduate and graduate degree programs to more than 31,000 students and manages a research portfolio of more than \$496 million. The university fulfills its land-grant mission of transforming knowledge to practice through technological leadership and by fueling economic growth and job creation locally, regionally and across Virginia.

LEARNING


Virginia Tech's challenging academic standards and hands-on, mindson teaching philosophy attract high-achieving students. More degree programs are available through the university's eight colleges (Agriculture and Life Sciences, Architecture and Urban Studies, Engineering, Liberal Arts and Human Sciences, Natural Resources and Environment, Pamplin College of Business, Science, and Virginia-Maryland Regional College of Veterinary Medicine) and Graduate School than at any other university in the commonwealth. Some 93 percent of all departments offer e-learning courses.

DISCOVERY

The university's groundbreaking research transforms lives and communities. Virginia Tech ranks 38 among the top research universities in the United States, and with more than 100 research centers and seven university-wide research institutes, the university also consistently ranks among the top institutions in industry-supported research. Tech's nationally and internationally recognized faculty and motivated students are involved in thousands of research projects in fields ranging from biotechnology to materials, from the environment and energy to food and human health, and from transportation to computing information. The university also boasts an award-winning research park that is home to more than 170 companies.

ENGAGEMENT

As part of Virginia Tech's outreach mission and in adherence to its motto, the university serves and engages the citizens of the commonwealth, the nation and the world. The university is involved in a multitude of economic and community development projects and encourages faculty members to develop global course content and study-abroad opportunities for students. Virginia Cooperative Extension, operated jointly by Virginia Tech and Virginia State University, has been helping people improve their economic, cultural and social well-being for nearly a century.



2015 VIRGINIA TECH FOOTBALL



AT A GLANCE


- Located in Blacksburg, Virginia

- Main campus includes more than 135 buildings, 2,600 acres, and an airport
- Computing and communications complex for worldwide information access
- Ranked 38th in university research in the
- Has adjacent corporate research center




Virginia Tech is consistently recognized for its value and the quality of its programs. These rankings represent a few of the broader measures of excellence that the university garners.

- In March 2015, U.S. News & World Report again ranks Virginia Tech's engineering graduate program among nation's best (21)
- U.S. News ranks Tech's master of information technology degree program No. 2 in nation
- U.S. News rankings of undergraduate programs placed Virginia Tech at 27th overall among public universities and 71st among all national universities
- Virginia Tech among 150 Best Value Colleges on The Princeton Review's 2014 list
- In 2015, Kiplinger's Personal Finance magazine again ranked Virginia Tech among the best values in public education (26)
- Virginia Tech climbs National Science Foundation research rankings to 38th, remains No. 1 research university in Virginia
- Virginia Tech is among the top 100 schools in PayScale.com's comparison of earnings for graduates
- In 2015, Princeton Review ranks Tech at #1 Best Campus Food, #2 Town-Gown Relations are Great, #3 Their Students Love These Colleges, #5 Best Quality of Life, Happiest Students, and Best Alumni Network; and #13 Colleges that Pay You Back
- Virginia-Maryland Regional College of Veterinary Medicine cited among most affordable veterinary schools (September 2013) by Veterinary Information Network
- Virginia Tech's interior design program ranks in the top five nationally for 2015 by DesignIntelligence
- Alumni Factor survey ranks Virginia Tech among top schools in alumni loyalty, enthusiasm, and success



Joseph G. Tront, PhD., professor of electrical and computer engineering in the College of Engineering at Virginia Tech, is the university's faculty chairman of athletics.



MEDIA

hokiesports.com

TIMOTHY D. SANDS UNIVERSITY PRESIDENT

@VTSandsman

Timothy D. Sands is the 16th president of Virginia Polytechnic Institute and State University. Throughout his distinguished academic career he has served as scientist, researcher, inventor, educator, and a leader at several of America's foremost universities.

"I am delighted and honored to serve this great university. Virginia Tech is a truly a special place. The spirit of community and service exhibited by students, faculty, staff and alumni is unlike anything I've seen. Our motto, Ut Prosim (That I May Serve) and our drive to 'Invent the Future' constantly motivate us to seek answers to the most challenging questions facing Virginia and the nation," said Sands.

Appointed to his position on June 1, 2014, Sands marked the first year of his presidency on Twitter by sending a note to students about how he had grown as a "freshman". "I no longer need a lanyard for my keys and Hokie Passport, and have grown fond of the ballad 'Enter Sandman'," Sands tweeted. "I now know that 'grey dolomite-limestone' is an insufficient description of our beloved Hokie Stone. I feel like I've been a Hokie for 143 years every time I see the Corps of Cadets Pass in Review. What is a Hokie? Now I know and understand."

During his first year, President Sands began laying the groundwork for advancing Virginia Tech to a new level of excellence. One of his first initiatives was the creation of InclusiveVT, a university-wide effort to advance inclusion and diversity on in the university's many communities. President Sands is personally leading this effort through the President's Inclusion and Diversity Executive Council. University deans, vice presidents and other senior leaders are developing initiatives for improvement with feedback from students, employees and community members. "Inclusion and diversity are the keys to innovation," Sands said. "We need fresh voices and new perspectives that will challenge us to think differently and develop new ideas. This will also prepare our students to compete and thrive in a rapidly changing global environment."

Virginia Tech continues to grow, receiving a record number of freshman applications for the class of 2019. In response to this growing interest and in keeping with the university's desire to be accessible to qualified Virginia students, President Sands has proposed increasing the university's undergraduate enrollment 2,000 by 2018 and as much as 5,000 over the next seven years.

In May of 2015 President Sands announced that the Virginia Tech community would engage in a year-long visioning process to advance the university's status as an internationally recognized, global land-grant institution and to strategically address the challenges and opportunities presented by the changing landscape of higher education. The initiative will provide a framework for charting the university's course toward its 175th anniversary in 2047 and inform the next strategic planning effort.

"I believe that Virginia Tech is poised to become a 21st century, global land-grant university leader," Sands said. "By building upon our traditional focus and range of disciplinary excellence, we are positioned to advance the university and the Commonwealth by promoting an educated and engaged society, knowledge creation, strategic business partnerships and job creation – the fruits of a modern research university."

Throughout his academic career and administrative leadership positions, President

Sands has remained connected to students. He continued this practice during his first year at Virginia Tech by attending Hokie Camp and helping students carry their belongings during Move-In days. He frequently visits the dining halls and during finals week he and his wife, Dr. Laura Sands, made grilled cheese sandwiches for students studying in Newman Library. He stays in regular contact with students via Twitter, where he tweets as @VTSandsman.

Before taking the helm at Tech, President Sands, 57, served as Executive Vice President for Academic Affairs and Provost at Purdue University in West Lafayette, Indiana. He served as Purdue's acting president during the Fall semester of 2012.

As Purdue's chief academic officer, he led efforts to elevate student success, resulting in the highest first-to-second year retention and four-year graduation rates in Purdue's history. He initiated a move toward full-year utilization of facilities that will enhance opportunities for student internships while allowing students to maintain academic progress during the summer.

President Sands earned a bachelor's degree with highest honors in engineering physics and a master's degree and doctorate in materials science from the University of California, Berkeley. He joined the Purdue faculty in 2002 as the Basil S. Turner Professor of Engineering in the schools of materials engineering and electrical and computer engineering. Prior to becoming provost, he served as the Mary Jo and Robert L. Kirk Director of the Birck Nanotechnology Center in Purdue's Discovery Park. From 1993-2002, Sands was a professor of materials science and engineering at the University of California, Berkeley, and before that, he performed research and directed research groups at Bell Communications Research (Bellcore) in Red Bank, New Jersey. Throughout his career, he has participated in and led research teams and academic programs that have been characterized by open collaboration across a wide array of disciplines.

President Sands has published more than 250 refereed papers and conference proceedings and has been granted 20 patents in electronic and optoelectronic materials and devices. His recent research efforts have been directed toward the design and development of novel nanocomposite materials for environmentally friendly and cost-effective solid-state lighting, direct conversion of heat to electrical power and thermoelectric refrigeration. He is a fellow of the Institute of Electrical and Electronics Engineers (IEEE), the Materials Research Society (MRS) and the National Academy of Inventors (NAI).

President Sands is joined in Blacksburg by his wife, Dr. Laura Sands, a professor of gerontology in the Department of Human Development at Virginia Tech. All four of their children graduated from Purdue.

Despite a daunting schedule, President Sands maintains his long-establish fitness regimen which includes early-morning pick-up basketball in War Memorial Gym and exploration of the region's scenic biking and hiking trails.


172

MEDIA



ACC

MEDIA



Whit Babcock was officially announced as Virginia Tech's Director of Athletics on Jan. 24, 2014. Babcock, a former college baseball player at James Madison University, joined the Hokies following two and a half years at the University of Cincinnati, where he served as the Director of Athletics, and five years at the University of Missouri, where he served as the executive associate director of athletics.

Now in his second year at Tech, Babcock continues making his mark in all facets of the department. His approach is to ensure that the programs continue their recent string of successes, while he also remains sharply focused on the areas of academics, student-athlete experience, fan engagement and fundraising.

The Hokies have enjoyed success both in the playing venues and in the classroom during Babcock's brief tenure. In 2015, Virginia Tech won ACC championships in the sports of men's track and field and wrestling – the school's 19th and 20th ACC team titles since joining the league. During the 2014-15 academic year, seven teams qualified for NCAA competition, including women's cross country, men's golf, women's soccer, softball, men's tennis, women's tennis and wrestling.

Men's indoor track and field claimed an ACC championship, while wrestling won the ACC dual title in 2015. Both men's tennis (18th) and women's tennis

(30th) registered their highest-ever finishes in the final ITA standings, as well.

In addition, the Hokies' track and field and swimming and diving teams sent several individuals to the NCAA Championships in those respective sports, including Irena Sediva, who won the 2015 national title in the javelin, breaking her own school and ACC record in the process. Virginia Tech once again exceled in the Learfield Sports Director's Cup standings in 2014-15, finishing with its highest-ever point total at 640.50 and tying for its best-ever finish at No. 35.

Academically, 50 percent of Tech's student-athletes maintain a cumulative grade-point average 3.0 or better. The average team cumulative GPA is 3.06, and 13 teams maintain a 3.0 cumulative GPA or better.

Babcock also unveiled the "Pylons of Promise," a landmark document that sets forth the university's and the athletics department's commitment to student-athletes during their times at Virginia Tech. This document served as Virginia Tech's response to the changes in the NCAA governance landscape. The Pylons of Promise is based on the ideals emblazoned on the eight pylons at the Virginia Tech War Memorial Court.

Babcock and his staff launched several initiatives in Year No. 2, with the announcement of the 110% Hokie Campaign and the Twenty4You initiative. He recognized Tech's student-athletes giving 110 percent, so the 110% Hokie Campaign calls for donors to do the same, increasing their annual contributions by 10 percent to help offset Tech's commitment in paying the cost-of-attendance "gap" for its student-athletes.

The Twenty4You initiative is a 24-point plan designed to improve the gameday experience at Lane Stadium based on fan feedback following the 2014 season. This plan looked at everything from ticketing to parking to concessions and music and much, much more, and will be implemented for the 2015 season.

Babcock also made his mark on Tech's facilities in his second year, as he and his staff oversaw the completion of a new \$21.3 million indoor practice facility behind the Jamerson Athletics Center. This facility will be used by the football program, and also other sports, including the men's and women's soccer, baseball, softball and lacrosse programs. He also has a vision for future improvements to Rector Field House, Tech Softball Park, English Field, Cassell Coliseum and the Burrows-Burleson Tennis Center.

Babcock's inaugural year at Virginia Tech was a busy one, as he hired a new basketball coach in Buzz Williams, who took Marquette University to the NCAA Tournament five times in six seasons. He also signed both longtime football coach Frank Beamer and defensive coordinator Bud Foster to contract extensions, and he oversaw the launching of a new mission statement and core values for the athletics department.

Babcock and his staff formed a committee to vet a new mission statement and core values, and an inclusive process sought input from university president Dr. Timothy Sands, the University Athletic Council, the university's Board of Visitors, student-athletes and coaches. The mission statement and the core values – integrity, service, honor, excellence, and strong together – represent the foundation of the department and every decision that is made.

Continued on page 174



Whit Babcock and his wife Kelly with sons (I-r) Brett, Eli and Andrew.

hokiesports.com

WHIT **BABCOCK** Continued from page 173

In Babcock's inaugural year, department officials renewed an emphasis on the fan experience. They enhanced some of their game day features, adding fan amenities, customer initiatives, a gameday app and new interactive video scoreboard elements, as well as the free Hokie Village fan festival. Virginia Tech also made significant investments in a new lighting system and sound system for Cassell Coliseum and will unveil Courtside at Cassell VIP seating for events at the facility beginning in 2015-16.

Babcock's background in fundraising, marketing, promotions, ticket sales, licensing and multimedia partnerships were key attributes in support of his hiring. In his introductory press conference, Babcock cited three guiding principles for his vision for the athletics department's future: commitment to comprehensive excellence, centering the department's focus on the studentathlete experience, and engaging the community.

During his two-year stint as the AD at Cincinnati, Babcock initiated a new administrative structure within the department, proposed a comprehensive vision and capital campaign for athletics facility enhancement, including an \$86-million renovation and expansion to Nippert Stadium, the school's football stadium. He also set forth a scholarship enhancement plan for Olympic sports, crafted a three-year strategic plan for all facets of the program, hired head coaches in football, baseball, men's track and field, lacrosse, volleyball and women's soccer and implemented numerous external relations strategies to connect and engage with Bearcats' alumni, donors, fans and students.

The Cincinnati athletics department operated under Babcock's ONE TEAM philosophy that centered on the core values of integrity, respect, determination and excellence working together as 547 student-athletes, 150 staff, 19 sports and ONE TEAM.

He also implemented numerous changes in Cincinnati's academic area aimed at enhancing the student-athlete experience; reinstated and enhanced scholarship funding to Olympic sports; added men's indoor track and field as the department's 19th sport and streamlined his executive team to ensure better lines of communications across the department and university community.

Babcock's last full season at Cincinnati (2012-13) was a successful one for the Bearcats that saw the football team win its fourth conference championship in five seasons and the men's basketball squad earn a spot in the NCAA Tournament for the third straight year. Cincinnati was one of just six schools in the nation to have both its football and men's basketball programs be nationally ranked at the end of the year. Those competitive successes led to Cincinnati's highest finish in the Learfield Sports Directors' Cup standings.

Academically, Cincinnati transitioned from an academic calendar of guarters to semesters, and the Bearcats had a departmental GPA of 3.028, marking their eighth consecutive grading period with a 3.0 GPA or higher and 14 of the last 15 quarters in which the department had a 3.0 GPA or higher. Overall, 11 of 17 teams achieved a GPA of 3.0 or higher.

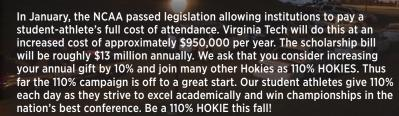
Babcock's first year at UC was also certainly full of notable highlights, both on the field and in the classroom. The football team won the BIG EAST Conference title and defeated Vanderbilt University in the Liberty Bowl. The men's basketball team reached the title game of the BIG EAST Tournament and advanced to the NCAA Sweet 16.

Over the past five years, both while at Cincinnati and Virginia Tech, Babcock has been active on the local and national speaking circuits. He has presented before the National Association of Collegiate Directors of Athletics (NACDA), National Association of Collegiate Women Athletics Administrators (NACWAA) and the 1-A Athletic Directors Association annual institute. He is a past president of the National Association of Athletic Development Directors (NAADD).

Prior to his time at Cincinnati, Babcock's 22-year career path included stops at Missouri, West Virginia, Auburn, and James Madison.

A native of Harrisonburg, Virginia, Babcock lettered four seasons in baseball at James Madison University and served as team captain his senior year. He earned his bachelor's degree from JMU in 1992. In 1996, he received his master's in sports management from West Virginia University.

He and his wife, Kelly, have three sons: Andrew, Brett and Eli.



Donors make gifts in outright forms such as cash and stock, or through planned or deferred gifts. Jim Pearman of Salem, Va., is the current president of the Athletic Fund and Sandra Davis of Blacksburg, Va., is the vice president.



TI

161

100

NSP

Visit the Hokie Club site for more information: www.hokieclub.com Phone: (540) 231-6618

Fax: (540) 231-3260

LIKE US ON AND FOLLOW US ON 💓 @HOKIECLUB

DEPARTMENT DIRECTORY

Directory updated June 24, 2015

ATHLETICS EXECUTIVE STAFF



Whit Bahcock Director of Athletics

EXECUTIVE STAFF

ADMINISTRATIVE SUPPORT

ATHLETIC FUND

Vickie Graham Receptionist



Desiree **Reed-Francois** Executive Associate Director of Athletics/ Senior Woman

Administrator

Desiree Reed-Francois . Executive Associate Director of Athletics/

Sports Programs

Carmela Smith Assistant to the Athletics Director

Women's Soccer)

Theresa Repass Coordinator, Sports Medicine

Sandy Weber Office Manager, Sports Medicine

Diana Adkins Alumni Program Coordinator Angelique Baldwin . . Fiscal Technician Brandy Barrow Fiscal Technician

Jane Broadwater . . . Executive Secretary

Trey Frazier Annual Giving Officer

Scott Hughes Annual Giving Officer

Senior Woman Administrator

Chris Helms Senior Associate Athletics Director for Administration &

Maryanne Baffi Administrative Assistant, Olympic Sports (Baseball, Softball,

Jean Ann Bailey . . . Administrative Assistant, Marketing and Promotions Erin Couch Administrative Assistant, Olympic Sports (Men's Soccer,

M/W Track & XC, Women's Golf)

Lisa Maddox Administrative Assistant, Olympic Sports (M/W Tennis, M/W Swimming & Diving) Penny Martin Administrative Coordinator to SWA and External Affairs

Alison Whittaker . . . Administrative Assistant, Olympic Sports (Lacrosse, Volleyball, Wrestling) Shelby Smith Administrative Assistant, Facilities & Operations (Golf)

Joyce Wynn Administrative Assistant, Athletic Performance

Bill Lansden Senior Associate Athletics Director for Development and Executive Director of Hokie Club Steve Adams Associate Director of Development for Intercollegiate Athletics

Terry Bolt Director of Development for Special Gifts and the Athletic Annual Fund

Scott Davis Associate Director of Development for Intercollegiate Athletics David Everett Director of Major Gifts for Intercollegiate Athletics

Ben Hill Associate Director of Development for Intercollegiate Athletics

Tom Gabbard Senior Associate Athletics Director for Facilities & Operations

Tim Parker. Senior Associate Athletics Director for Compliance & Governance

Lisa Rudd Senior Associate Athletics Director for Finance & Administration Reyna Gilbert-Lowry . . Associate Athletics Director for Student-Athlete Development

Whit Babcock Director of Athletics

Tom Gabbard Senior Associate Athletics Director for Facilities & Operations



Associate Athletics Director for Student Athlete Development



Tim Parker Chris Helms Senior Associate Senior Associate Athletics Director Athletics Director for Administration & for Compliance Sports Programs & Governance



Lisa Rudd

Senior Associate

Athletics Director

for Finance &

Administration



Carmela Smith Assistant to the Athletics Director

MEDIA



David Jackson Senior Director, Strength & Conditioning for Basketball Programs

- Brian Jardine Assistant Director of Strength & Conditioning for Olympic Sports
- Ryan Shuman Associate Director, Strength & Conditioning for Football
- Jennie Zabinsky Senior Director, Sports Nutrition
- Joyce Wynn Administrative Assistant

ATHLETICS COMMUNICATIONS Pete Moris Associate Athletics Director for Strategic Communications

April Goode Director of Social Communications Bryan "BJ" Johnston . . . Director of Content Strategy Jimmy Robertson Director of Content Creation Bill Dyer Associate Director Marc Mullen Assistant Director, Inside Hokie Sports Donna Smith Administrative Assistant

BASEBALL

Pat Mason Head Coach
Ryan Connolly Assistant Coach
Robert Woodard Assistant Coach
Austin Hartsook Operations Director
Robby Price Volunteer Assistant Coach

BASKETBALL (MEN'S)

Buzz Williams H	ead Coach
Isaac Chew As	ssistant Coach
Steve Roccaforte As	ssistant Coach
Jamie McNeilly As	ssistant Coach
Jeff Reynolds D	irector, Operations
Devin Johnson D	irector, Player Personnel
Steve Thomas D	irector, Student-Athlete Development
Lyle Wolf As	ssistant to Head Coach
Cara Jacobson A	dministrative Assistant

BASKETBALL (WOMEN'S)

Dennis Wolff Head Coach
Morgan Valley Assistant Coach
Heather Vulin Assistant Coach
Britney Anderson Assistant Coach
Bill Old Director, Operations
LaTanya Collins Assistant to the Head Coach/
Dir. of Student-Athlete Development
Dianne Santolla Administrative Assistant

BUSINESS OFFICE

Lisa Rudd Senior Associat	e A.D., Finance & Administration
Stuart Cochran Associate Direc	tor, Admin. Services
Michelle Collins Senior Director	, Finance
Duane French Coordinator, Fi	nance
Pam Linkous Senior Director	of Human Resources
Kellie Shaver Coordinator, Tr	avel
Gary Steck Associate Direc	tor, Finance

CENTERPLATE CONCESSIONS

Doug Dodson

COMPLIANCE

Tim Parker Senior Associate A.D., Finance & Administration
Derek Gwinn Assistant A.D. for Compliance
Bridget Brugger McSorley Director, Compliance
and Athletics Title IX
Heather LaFon Director of Compliance

EQUIPMENT SERVICES

Erik Lewis	Assistant Director, Football
Shawn Fizer	Assistant Director
Reuben Moguel	Assistant Director

hokiesports.com

ATHLETIC PERFORMANCE

FACILITIES, GAME OPERATIONS AND GROUNDS

FOOTBALL

Frank Beamer Head Coach Coaching Staff Shane Beamer, Cornell Brown, Bud Foster, Torrian Gray, Scot Loeffler, Stacy Searels, Zohn Burden, Bryan Stinespring, Charley Wiles John Ballein Senior Associate A.D., Football Operations Chuck Cantor Director of Player Personnel Bruce Garnes Senior Director, Football Operations Thomas Guerry Director, High School Relations Tom Booth $\ . \ . \ .$. Director, Coaching Video & Technology Tyler Terry. Coordinator, Coaching Video Diana Clark Executive Secretary to Head Coach Kristie Verniel Administrative Assistant

GOLF (MEN'S)

Jay Hardwick			.Head Coach
Brian Sharp .			.Associate Head Coach

GOLF (WOMEN'S)

Carol Robertson		.Head Coach
Russell Abbott .		.Assistant Coach

HOKIEVISION

Megan Caligiuri Senior Director, Visual and
Broadcast Communications
Scott Bradshaw Associate Director, Engineering
Chris Bullard Associate Director,
Creative Services
Jed Castro Associate Director, Big Screens
Nolan Nichols Assistant Director, Production
Brian Walls Associate Director, Broadcast Ops

HOUSEKEEPING

OOSENEE		
Connie A	mos	.Cassell/Jamerson/Merryman
Kelly Cah	ill	.Stadium Coordinator
Kathy Ca	rter	.Cassell/Jamerson/Merryman
Donna C	ooper	.Stadium
Tree Dov	e	.Coordinator, Cassell/Jamerson/ Merryman
Sandra D	uncan	.Stadium Coordinator
Paul Farr	ier	.Cassell/Jamerson/Merryman
Chester I	Handy	.Cassell/Jamerson/Merryman
Mary Ma	rtin	.Cassell/Jamerson/Merryman/ Hahn-Hurst
Eddie Ma	ataj	.Stadium
Lisa Reed	1	.Stadium
Pandoria	Ross	.Cassell/Jamerson/Merryman
Susan Sla	de	.Cassell/Jamerson/Merryman

IMG COLLEGE

Brandon Forbis General Manager
Mike Sage Associate General Manager
Kyler Pilling Senior Account Executive
Eric Yopp Senior Account Executive
Chris Saccoccia Partner Services Coordinator
John Laaser
Andrew Allegretta Assistant Director of Broadcasting
Mike Burnop Broadcast Commentator/
New River Office Supply

INFORMATION SYSTEMS

Tommy Regan.	·	·	·	.Senior Director
Chris Mayer				.Assistant Director
Tim Roberts				.Assistant Director

LACROSSE (WOMEN'S)

Megan Burker	.Head Coach
Kim Kolarik	.Assistant Coach
Mallory Poole	Assistant Coach

MARKETING & PROMOTIONS

Lauren Belisle Director, Marketing
& Strategic Business Development
Grant Duncan Director, Marketing
& Creative Strategies
JC Whidden Associate Director,
Marketing & Branding
Evan Massengill Marketing & Promotions Assistant
Jean Ann Bailey Administrative Assistant

MONOGRAM CLUB/FAN ENGAGEMENT

Carly Northup	 .Assistant Athletics Director
	for External Engagement

PUBLICATIONS

Anne Panella Assistant Athletics Director
for Publications
Dave Knachel Director, Photography
Damian Salas Senior Director, Internet Services/
Web Site
John Sours Assistant Director, Design
Stacey Wells Assistant Director, Design

SOCCER (MEN'S)

Mike Brizendine		.Head Coach
Patrick McSorley		.Assistant Coach
Jeff Kinney		.Assistant Coach

SOCCER (WOMEN'S)

Chugger Adair	Head Coach
Matt Gwilliam	Assistant Coach
Andrew Kopp	. Assistant Coach

SOFTBALL

Scot Thomas	.Head Coach
Angela O'Brien	.Assistant Coach
Justin Miller	.Assistant Coach
Whitney Davis	.Director of Operations

SPIRIT (CHEER, DANCE, HOKIEBIRD MASCOT)

Perren Young	Spirit Coach
	HokieBird Information
Jessica Curtis	Assistant Dance Coach
Josh Larrick	Assistant Coach

SPORTS MEDICINE/ATHLETIC TRAINING

Mike Goforth Associate A.D. for Sports Medicine
Anne Bryan Director, Sports Medicine
Sean Collins Director, Sports Medicine
Keith Doolan Senior Director, Sports Medicine
Dave Dietter Director, Sports Medicine
Ernest Eugene Assistant A.D. for Sports Medicine
Brett Griesemer Director, Sports Medicine
Jimmy Lawrence Director, Sports Medicine
Freddy Purnell Director, Sports Medicine
Erin Variano Director, Sports Medicine
Greg Beato, D.O.
Gunnar Brolinson, D.O Physician
Mark Rogers, D.O., M.A Physician
Brad McCrady, D.O Physician
Greg Tilley, D.C.

STUDENT-ATHLETE DEVELOPMENT

Reyna Gilbert-Lowry	Associate Athletics Director
	for Student-Athlete Development
Danny White	. Assistant A.D. for Student-Athlete
	Development
Natalie Forbes	.Coordinator for Student-Athlete
	Development

STUDENT-ATHLETE ACADEMIC SUPPORT

Matt Mayotte Director of Student-Athlete
Academic Support Services
Sarah Armstrong Associate Director
Cory Byrd Assistant Director/Tutor
Coordinator
Kendrick Gholston Associate Director
Tim Moore Assistant Director
Mike Swanhart Assistant Director
Nick Vaccaro Assistant Director
Emily ClinkhammerLearning Specialist
Ryndee Ruch Tutor Coordinator
Terrie Repass Administrative Assistant

SWIMMING & DIVING (MEN'S & WOMEN'S)

Ned Skinner	.Director of Men's and Women's
	Swimming and Diving Program
Ron Piemonte	.Head Men's and Women's
	Diving Coach
Sarah Stockwell	.Assistant Coach
Reed Robelot	.Assistant Coach
Aaron Bell	.Assistant Coach

TENNIS (MEN'S)

Jim Thompson	·	·	·	.Head Coach
Stephen Huss .				.Assistant Coach

TENNIS (WOMEN'S)

Terry Ann Zawacki-Woods Head Coach Freddy Gomez Assistant Coach

TICKET OFFICE

Sandy Smith Assistant A.D.
for Ticketing Services
Stephen Medley Associate Director
Nancy Rodriguez Assistant Director
Corey Pelot Assistant Director
Chris Bales Assistant Director
George Daniels Ticket Office Assistant
Sara Davis

TRACK & FIELD AND CROSS COUNTRY (M&W)

Dave Cianelli	.Director of Track & Field
	and Cross Country
Greg Jack	Associate Head Coach,
	Men's Track & Field
Charles Foster	Assistant Coach, Track & Field
Eric Johannigmeier .	Assistant Cross Country
	& Distance Coach
Ben Thomas	.Head Coach, Cross Country
	& Distance
Paul Zalewski	.Assistant Track & Field Coach/
	Technical Director

VOLLEYBALL (WOMEN'S)

Chris Riley	.Head Coach
Shelbylynn Adair .	.Associate Head Coach

WRESTLING

Kevin Dresser	.Head Coach
Tony Robie	Associate Head Coach
David Hoffman	Assistant Head Coach.

VIRGINIA TECH ATHLETICS DIRECTORY SERVICE 540.231.6796

176

NCAA COMPLIANCE

VIRGINIA TECH ATHLETICS: WINNING THE RIGHT WAY INFORMATION FOR PROSPECTS 7. An "evaluation" is any off-campus activity by a vour ju

AND THEIR PARENTS

Compliance with NCAA rules is a neverending process that requires diligence on the part of the Virginia Tech Department of Athletics and the entire university community. Below is a brief summary of the basic issues that may face a potential student-athlete during his/her recruitment by a Division I college or university.

- For NCAA rules purposes, you become a "prospective student-athlete" – commonly referred to as a prospect – once you have started classes for the ninth grade (seventh grade for men's basketball).
- A "representative of an institution's athletics interests" (commonly referred to as a booster) is defined by the NCAA as anyone who:
 - Is now, or previously has been, a member of any organization promoting the institution's intercollegiate athletics program;
 - Has made a financial contribution to the athletics program or an athletics booster organization;
 - Has helped arrange any employment for a student-athlete;
 - Has been involved, in any way, in the promotion of the athletics program.
- 3. Please be aware that any former Virginia Tech student or former or current member of the Hokie Club is automatically considered a Virginia Tech booster. According to NCAA rules, once an individual is identified as a booster, he/she retains that status forever.
- 4. A booster may not solicit the enrollment of a prospect with the goal of athletics participation in any manner (no phone calls, letters or in-person encounters). On those occasions when a booster unavoidably comes into contact with a prospect, conversation must be limited to normal civility. The conversation must conclude quickly, and no recruitment may occur.
- 5. It is not permissible for you (or your family) to receive any benefit, inducement or arrangement such as cash, clothing, cars, improper expenses, transportation, gifts or

Tim Parker

Associate AD for

tparker@vt.edu

Compliance & Governance

loans to encourage you to sign a National Letter of Intent or to attend any college.

6. A "contact" is any off-campus, face-to-face encounter between you or your parent(s) or a legal guardian and a member of a college coaching staff during which any dialogue occurs beyond an exchange of greeting. NCAA rules do not permit contacts until July 1 prior to a prospect's senior year. (In men's and women's basketball, contact is permitted on a prospect's first day of classes their junior year.)

- 7. An "evaluation" is any off-campus activity by a member of a college coaching staff designed to assess your academic qualifications or athletic ability, including any visit to your high school (during which no contact occurs) or the observation of any practice or competition in which you participate.
- 8. The timing for phone calls depends on the sport that is recruiting you. Football coaches may begin on April 15 of the prospect's junior year (one call between April 15 and May 31 is permitted). After May 31, regular calls not to exceed one per week may begin for football on September 1 of their senior year.

If you are a prospect, unlimited calls to you or your family may be made under the following circumstances:

- During the five days immediately before your official (paid) visit to a collegiate institution;
- On the day of a coach's off-campus contact with you;
- During the time beginning with the initial National Letter of Intent signing date in your sport, through the two days after the signing date; and
- In the sport of football only, during the 48 hours prior to and 48 hours after 7 a.m., on the initial signing date for the National Letter of Intent.
- In the sport of football, baseball, men's & women's basketball, cross country/track & field, women's lacrosse, softball and volleyball, during the permissible off-campus contact periods.
- The calendar day after you sign a National Letter of Intent or Virginia Tech's written offer of admission and/or financial aid; or Virginia Tech received a financial deposit in response to your offer of admission.
- In men's basketball, coaches may make unlimited phone calls at any time starting June 15 after a prospect's sophomore year.
- In women's basketball, coaches may make unlimited phone calls at any time starting September 1 at the beginning of a prospect's junior year.

Coaches also may accept collect calls, and athletics departments are permitted to utilize a toll-free number to receive telephone calls from you (or your family) on or after July 1 following your junior year. You or your family may call a college coach at your expense at any time.

- 9. In all sports except men's and women's basketball, letters to you from coaches are permitted beginning September 1 at the beginning of your junior year in high school. A Division I school may provide you with any nonpersonalized, unbound materials that are 8½ x 11 or less in size. These materials must be sent via regular first-class mail service and may include any of the following:
 - General correspondence, including letters, U.S. Postal Service postcards and institutional note cards;
 - Game programs which may not include posters and one Student-Athlete Handbook;
 - NCAA educational information;
 - Pre-enrollment information after signing a National Letter of Intent or other written commitment to the university;
 - Official academic, admissions and student services publications published or videotapes produced by the institution and available to all students;
 - Schedule and business cards;
 - Questionnaires which may be provided at any time; and
 - Camp brochures, which may be provided at any time (provided it is not at a competition).
- 10. An "Official Visit" is a visit by a prospect to a college where the college pays for some or all of the prospect's expenses. These expenses may include transportation, lodging, meals and/or entertainment. Official Visits are permissible once a prospect has started classes for their senior year.

The purpose of the Virginia Tech Compliance Office is to help make you aware of relevant NCAA rules and assist you in guarding your eligibility. Ultimately, however, you are responsible for protecting your eligibility. This page is provided as a quick-reference guide to give you a basic understanding of NCAA recruiting rules. We encourage you to visit our webpage at www.athletics.vt.edu/compliance for additional information and links providing comprehensive guidance concerning the full range of NCAA regulations. Also, please feel free to call or e-mail any member of the Hokie Compliance Team if you have any questions.

COMPLIANCE TEAM



Derek Gwinn Assistant AD for Compliance gwinn@vt.edu



Heather LaFon Director of Compliance herobert@vt.edu



Bridget McSorley Director of Compliance & Athletics Title IX mcsorlbb@vt.edu



MEDIA

HOKIEVISION

ON THE CUTTING EDGE OF SPORTS AND ENTERTAINMENT VIDEO

Led by Megan Caligiuri, senior director of visual and broadcast communications, the HokieVision staff is on the cutting edge of entertainment both online and in games. The full-time staff of six, plus scholarship student workers, has worked together to put out top-notch work that highlights the best of Virginia Tech Athletics.

The group's accomplishments from the 2014-15 athletic year include:

- The production over 30 in-house ESPN3 broadcasts streamed on watchespn.com
- The production of live streams of press conferences and athletic events on HokiesXtra
- The production of 100 percent of the content shown on HokieVision at football and basketball, including popular in-game entertainment pieces such as "Name That Tune," "Shout video/Horse on a Treadmill," "This is Virginia Tech Football," "Who Tweeted It," "Get to Know ...," "Enter Sandman" team intro, and hype videos
- The production of social media pieces like bad lip-reading to engage fans
- The production of video to supplement department initiatives such as the 110%

Hokie campaign, philanthropical causes (Lone Survivor), This Is Home campaign and Monogram Club

- Highlight student athlete accomplishments outside of competition
- Producing an in-house signing day live show for football
- Producing all the video content on hokiesports.com including weekly features such as "5 Things," "Nutrition Tip," "Play of the Week" and "The Rundown"
- Running the video boards and fascia LEDs during game day
- Shooting game highlights of every home football, basketball and Olympic sport contest
- Conducting player and coach interviews

The stadium video display, which was installed in 2013, replaced a 13-year-old structure in the north end zone of Lane Stadium. Complete with a new Daktronics line array sound system, this true high-definition video board measures 45-by-95 feet with a display that takes up approximately 4,275 square feet to make it one of the largest video boards in an on-campus stadium.



A production studio with state-of-the-art equipment was built in Merryman Athletic Center for the use of the staff to run the video board in Lane Stadium, plus the two boards in Cassell Coliseum. From this master control room, HokieVision has the ability to produce network quality broadcasts that air on ESPN3 and hokiesports.com.

The video staff can use the LED display and the accompanying for on-field presentations, graduation ceremonies and other stadium events.



The video display in Lane Stadium is operated from a production studio in Merryman Athletic Center.



Megan Caligiuri Senior Director, Visual and Broadcast Communications



Scott Bradshaw Associate Director, Engineering

HOKIEVISION STAFF



Christopher Bullard Associate Director, Creative Services and Digital Programming



Jed Castro Associate Director, Production and Big Screens Entertainment



Brian Walls Associate Director, Production and Broadcast Operations



Nolan Nichols Assisstant Director, Production

178

VIRGINIA TECH IMG SPORTS MARKETING

IMG College, a national leader in the collegiate sports marketing industry, is in its 19th year as the exclusive worldwide multimedia and advertising rights holder for Virginia Tech Athletics through its 2010 acquisition of ISP Sports.

In this partnership with the athletics program, Virginia Tech IMG Sports Marketing develops, produces and sells an extensive range of sports marketing opportunities for Tech. Radio play-byplay and call-in shows, television coaches shows and other related programming, Lane Stadium and Cassell Coliseum venue signage, video board and promotions, along with print and Internet advertising are available.

During its very successful partnership with Virginia Tech, IMG College has developed the Virginia Tech IMG Sports Network into the largest collegiate sports radio network in Virginia. Broadcast coverage includes the commonwealth of Virginia, as well as portions of Maryland, North Carolina, Tennessee, Kentucky, Washington, D.C., and West Virginia.

The network's television coverage of Tech athletics is centered around Virginia Tech Sports Today, a Sunday morning magazine show aired on a network of affiliates throughout the region, including WDBJ-7 in Roanoke, Comcast

VIRGINIA TECH IMG SPORTS MARKETING STAFF



Brandon Forbis General Manager





Mike Sage Associate General Manager



Eric Yopp Senior Account Executive





Chris Saccoccia Partner Services Coordinator

SportsNet in the mid-Atlantic region, and FoxSports South in the Southeast. The 30-minute show features an action-packed, magazine-style format. With its superior production, animation and videography, it has the look and feel of a national sports telecast. Virginia Tech Sports Today airs from mid-August until mid-March.

IMG College also offers Hokie Playback, a weekly re-broadcast of Virginia Tech football games.

Other advertising and marketing opportunities managed by Virginia Tech IMG Sports Marketing include the state-of-the-art videoscreens ("HokieVision") in both Lane Stadium and Cassell Coliseum, venue signage, ribbon board LED advertising and promotion, pre-game hospitality events and a wide array of print and digital opportunities across all sports.

The company provides a wide variety of sponsorship opportunities for Tech supporters at every level, through not only football and basketball but every other Virginia Tech varsity sport as well.

So, whether your interest is in radio or television media, print, promotions, signage, video board, event impact or digital ... Virginia Tech IMG Sports Marketing is your corporate connection to Virginia Tech athletics.



Virginia Tech Sports Today can be seen every Sunday on a network of television stations throughout the mid-Atlantic region and Southeastern U.S.

Roanoke	WDBJ 7	11:30 a.m.			
Roanoke	MY 19	6:00 p.m.			
Bristol	WCYB 5	9:30 a.m.			
Harrisonburg	WHSV 3	Noon			
Norfolk	WAVY 10	Noon			
Richmond	WRIC 8	Noon			
CSN Washingto	10:30 a.m.				
Re-airs Saturdays at 11:30 a.m.					
FoxSports Sout	9:30 a.m.				



See the game again! With Hokie Playback, Tech fans can see the re-broadcast of Virginia Tech football games.



Sundays 1:00 p.m. Wednesdays Noon

VIRGINIA TECH IMG SPORTS NETWORK 2015 FOOTBALL RADIO AFFILIATES

Abingdon	WFHG-AM	980 AM	
Blacksburg	WBRW-FM	105.3 FM	
Blackstone	WBBC-FM	93.5 FM	
Bluefield, WV	WHKX-FM	106.3 FM	
Bristol	WFHG-FM	92.9 FM	
Charlottesville	WKAV-AM	1400 AM	
Clifton Forge	WJVR-FM	101.9 FM	
Clinchco	WDIC-AM	1430 AM	
Clintwood	WDIC-FM	92.1 FM	
Danville/Gretna	WMNA-FM	106.3 FM	
Galax	WWWJ-AM	1360 AM	
Greenville, NC	WECU-AM	1570 AM	
Harrisonburg	WSIG-FM	96.9 FM	
Lebanon	WLRV-AM	1380 AM	
Lynchburg	WLNI-FM	105.9 FM	
Marion	WOLD-FM	102.5 FM	
Martinsville	WMVA-AM	1450 AM	
Morningside, MD	WJFK-AM	1580 AM	
New Bern, NC	WWNB-FM	103.9 FM	
Norfolk	WNIS-AM	790 AM	
Onley	WESR-FM	103.3 FM	
Richmond	WRNL	910 AM	
Richmond (night games)	WRVA	1140 AM	
Richmond (night games)	WRVA	98.5 FM	
Roanoke	WSNV-FM	93.5 FM	
Staunton	WTON-AM	1240 AM	
Tazewell	WHQX-FM	107.7 FM	
Warsaw	WNNT-FM	107.5 FM	
Washington, DC	WJFK-FM	106.7 FM	
White Stone	WIGO-FM	104.9 FM	
Winchester	WINC-AM	1400 AM	
Wytheville	WXBX-FM	95.3 FM	

Stations & airtimes subject to change. Check www.hokiesports.com for latest listings.

LISTEN ONLINE: Virginia Tech IMG Sports Network broadcasts are on HokiesXtra & TuneIn.

LISTEN ON YOUR MOBILE DEVICE OR TABLET: Virginia Tech IMG Sports Network radio broadcasts, including games, talk shows, press conferences and daily interviews are available through the Hokies' mobile app, HokiesXtra. The app is free to download from the iPhone App Store or Android Market.

LISTEN ON SATELLITE RADIO: Virginia Tech football games can be heard each week on SiriusXM Satellite Radio, ACC on XM 193 & 194.



Every Monday at 7 p.m.

VIRGINIA TECH IMG SPORTS MARKETING 250 South Main St., Suite 224 Blacksburg, VA 24060 Phone: (540) 961-7604 E-mail: hokipoki@vt.edu

MEDIA

VIRGINIA TECH IMG SPORTS NETWORK



Jon Laaser (pronounced "laser") was officially named "The Voice of the Hokies" on June 23. The Chaska, Minn., native brings a wide range of football, basketball and baseball announcing experience to Blacksburg. He joins Virginia Tech after spending the last four years working as a television and radio broadcaster for VCU basketball. His resume includes work with the Richmond Flying Squirrels, the Double-A affiliate of the San Francisco Giants and television assignments including partnering with analyst John Feinstein on Comcast Sportsnet Washington.

Recognized by his peers as an emerging talent, longtime FOX Sports and Cincinnati Reds broadcaster Thom Brennaman was one of several prominent sports figures who endorsed Laaser along with "Voice of the Minnesota Vikings" Paul Allen and San

Francisco Giants general manager Bobby Evans.

Working for Hampton Roads Sports Network in 2014-15, Lasser served as lead play-by-play broadcaster for college, high school football and basketball telecasts featuring schools throughout Virginia. He was also "The Voice of the Buccaneers" for the football and basketball programs of Charleston Southern from 2008-09, in addition to baseball broadcasting duties with the Myrtle Beach Pelicans, which at the time was the Class A Advanced Affiliate of the Atlanta Braves.

His extensive minor league baseball background also includes stints with the Altoona Curve (Pirates AA affiliate), Yakima Bears (Diamondbacks short-season A affiliate), St. Paul Saints (independent) and St. Cloud River Bats (Northwoods League). Laaser's professional career began in Minnesota with stints working for KFAN Radio in Minneapolis and KXSS Radio in St. Cloud as well with the NFL's Minnesota Vikings. Laaser is a graduate of Brown College in the Twin Cities.



Mike Burnop, Virginia Tech's Hall of Fame network analyst, was also provided a multi-year contract extension. Burnop, a former star tight end for the Hokies, enters his 33rd season in the booth as a football analyst. He still holds the Virginia Tech record for receptions in a season by a tight end with 46. Burnop owns New River Office Supply; a business operating in Blacksburg, Pearisburg and Salem, Va.

In addition to his role as analyst, Burnop handles all post-game interviews from Tech's locker room. He has shown his versatility as a broadcaster by shining as the analyst on Tech's basketball broadcasts over the years.



Andrew Allegretta is in his fifth season as the assistant director of broadcasting for the Virginia Tech IMG Sports Network. He serves as the playby-play broadcaster for Virginia Tech's women's basketball and baseball teams, anchors the coverage of Tech Olympic sports broadcasts on the Hokies' digital platforms, and contributes to Virginia Tech football and men's basketball radio broadcasts. He's also a contributor to Virginia Tech Sports Today, the network's weekly regional television program. A native of Yarmouth, Maine, Allegretta graduated from Syracuse University with a degree in broadcast journalism.

@LazePXP • @MikeBurnopVT • @AAllegretta

WHAT IS A HOKIE?

That's a frequently asked question in Virginia Tech athletics, and the answer leads all the way back to 1896 when Virginia Agricultural and Mechanical College changed its name to Virginia Polytechnic Institute. With the change came the necessity for writing a new cheer, and a contest for that purpose was held by the student body. Senior O.M. Stull won first prize for his "Hokie" yell which is still used today. Later, when asked if "Hokie" had any special meaning, Stull explained the word was solely the product of his imagination and was used only as an attention-getter for his yell. It soon became a nickname for all Virginia Tech teams and those people loyal to Tech athletics. The official school colors - Chicago maroon and burnt orange - also were introduced in 1896. They were chosen because they made a "unique combination" not worn elsewhere at the time.





LU MERRITT oversaw the Virginia Tech Athletic Fund – better known to many as

the "Hokie Club" – for more than 20 years before deciding to retire at the end of June. A native of Roanoke, Virginia, Merritt came to Tech in 1994 after working in the banking industry. His ability to build relationships, honed from years of working in the financial sector and also being a Hokie Rep, served him well. In addition, being a graduate (Class of 1968) and a former student-athlete didn't hurt either!

Over the course of Merritt's career at Tech, the scope of athletics fundraising grew by more than 600 percent. Major projects on which he played a key fundraising role included expansions to Lane Stadium and the construction of the Hahn-Hurst Basketball Practice Center, football locker room facility, and the new indoor practice facility.

Merritt received the Lifetime Achievement Award from the National Association of Athletic Development Directors on June 16, 2015, at the organization's annual convention for his efforts over his career.

Merritt and his wife, Brynda, plan traveling during retirement, but will live in Blacksburg and will remain fixtures at Tech athletics events.

VIRGINIA TECH **ATHLETICS** COMMUNICATIONS

All media members coming to campus

Media interested in Tech athletics, be it an interview or press credential request, are encouraged to contact the Athletics Communications Office.

Hokie coaches and athletes work closely with the Communications staff in servicing media requests. Please, don't hesitate to give us a call.

All interview requests for Virginia Tech coaches, student-athletes and administrators should be directed to an appropriate member of the Athletics Communications staff.

The Athletics Communications Office is located on the fourth floor of the Jamerson Athletic Center, which is connected to Cassell Coliseum and the Merryman Athletic Center. The office is next to the Bowman Room.

during the week need to stop by the Visitor and Undergraduate Admissions Center at 925 Prices Fork Road to obtain a parking pass.

Media will be responsible for paying any fines they incur while on campus.

THE PRESS BOX

The press box at Lane Stadium/Worsham Field comprises seven levels. Newspaper, radio and television reporters work on the fifth level.

The media area of the press box is accessible via elevators Nos. 4 & 5, which are located on the west side, in the south tower.

Admission to the press box is by credential only. Smoking is not allowed in the stands or in any enclosed area of Lane Stadium, including the press box and rest rooms.

JUST VIRGINIA TECH, PLEASE

While the full name of the school is Virginia Polytechnic Institute and State University, the school is commonly referred to as "Virginia Tech." Founded in 1872, as Virginia Agricultural and Mechanical College, the university changed its named to Virginia Polytechnic Institute in 1896. Fans of the athletics department, as well as media covering the Hokies, shortened the name to VPI, but it eventually became Virginia Tech. The "State University" was added in 1970 to bring the official title to what it is today.

Those covering Hokie athletics are asked to refer to the university as simply "Virginia Tech." Virginia Tech University, VPI and SU, VPI&SU, "Vah Tech," VT or VA Tech are not recognized names and should not be used.



ANNE PANELLA Assistant Athletics Director, Publications apanella@vt.edu 540.231.7684 Education: Virginia Tech ('74); South Carolina (MLIS '11) Hometown: Pembroke, VA



DAMIAN SALAS Senior Director & Webmaster, hokiesports.com dsalas@vt.edu 540.231.8816 Education: Virginia Tech Hometown: Poquoson, VA





Assistant Director, Athletics Communications marcm@vt.edu 540.231.1894, Education: Bloomsburg ('98); Duquesne (MA '01) Hometown: North Catasauqua, PA

MARC MULLEN



BRYAN JOHNSTON Director, Content Strategy blj@vt.edu 540.231.3387 Education: South Carolina ('99) Hometown: Chesapeake, VA

jrob@vt.edu 540.231.4134

PETE MORIS Associate A.D.,

morisvt@vt.edu 540.231.9965

APRIL GOODE

a.goode@vt.edu

Marshall (MA '05)

540.231.8823

Strategic Communications

Education: Loras College ('93)

Director, Social Communications

Hometown: Meadow Bridge, WV

Education: High Point ('03);

Hometown: Mt. Hope, WI

JIMMY ROBERTSON **Director of Content Creation** Education: Roanoke College, ('94) Hometown: Christiansburg, VA

BILL DYER Associate Director, Athletics Communications wdver@vt.edu 540.231.8852 Education: James Madison ('84) Hometown: Danville, VA



DONNA SMITH Administrative Assistant sidsec@vt.edu 540.231.6726 Education: Christiansburg High School ('91) Hometown: Floyd, VA



DAVE KNACHEL **Director, Photography** dknachel@vt.edu 540.231.1838 Education: Virginia Tech Hometown: Christiansburg, VA

STACEY WELLS

swells86@vt.edu

540.231.6756

Director

Assistant Publications

Education: Ferris State ('09)

Hometown: Rockford, MI



Assistant Publications Director jsours@vt.edu 540.231.6329 Education: South Florida ('79) Hometown: Roanoke, VA

PHONE & FAX (540) 231-6726 - Phone (540) 231-6984 - Fax

MAILING ADDRESS Virginia Tech Athletics Communications 460 Jamerson Athletic Center (0502) Blacksburg, VA 24061



MEDIA

MEDIA INFORMATION

REAL-TIME TRANSMISSION

The "real-time" transmission of digital images, audio and data, including live game play-by-play and statistics, of any home game or any Techsponsored media event is the exclusive property of Virginia Tech and/or its rights holder(s). "Realtime" is defined as "live continual coverage or description of an event."

Media members blogging or using Twitter from the press box are subject to all of Virginia Tech's real-time policies.

The Atlantic Coast Conference has adapted an Internet Real-Time Policy. Virginia Tech adheres to this policy.

RIGHTS RESTRICTION

Virginia Tech is and shall be the sole owner of any and all copyrights, intellectual property rights and proprietary rights for images, sounds and data arising from or during Virginia Tech home athletics contests and Tech-sponsored media events.

The use of photographs, video and/or audio for purposes other than traditional news coverage is forbidden. No redistribution is permitted.

GETTING TO CAMPUS

The campus is located in Blacksburg, Va., about 40 miles southwest of Roanoke, Va. To reach the campus from Interstate 81, take Exit 118-B (Christiansburg) onto U.S. Route 460 West. Follow the 460 Blacksburg Bypass and turn right onto Rt. 314.

BY AIR

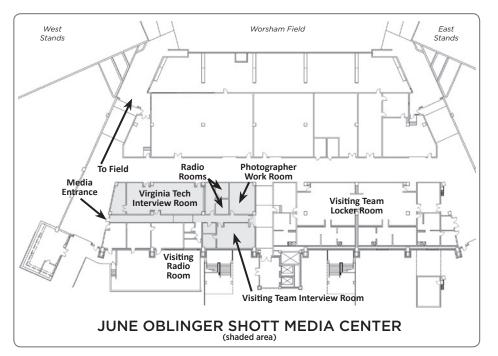
Roanoke Regional Airport in Roanoke, Va., is served by major domestic airlines. Limousine services provide transportation between the airport and campus. Private planes may land at the Virginia Tech Airport, on campus.

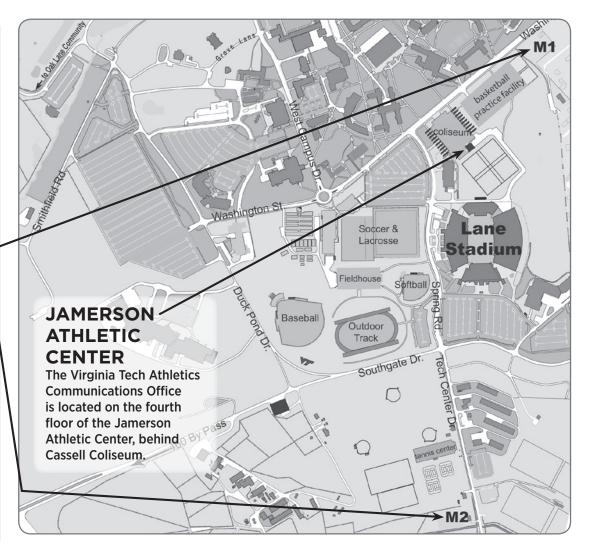
GAME DAY MEDIA PARKING (MEDIA PARKING PASS REQUIRED)

Media parking will be assigned in one of these two locations (M1 or M2).

VISITOR PARKING PERMITS (NON-GAME DAYS)

Visitor parking permits are available at the Visitor Center on 965 Prices Fork Road, Monday-Friday 7:30 a.m.-6 p.m., Saturday 8:30 a.m. -2:30 p.m., and Sunday 1 p.m. -5 p.m. Visitor permits must be signed and dated by an authorized official and displayed 7 a.m. - 5 p.m., Monday through Friday, unless otherwise noted by a sign.







The men's soccer team is not a freek a four-game winning streak ONLINE PUBLICATION featuring quick updates about athletics at Virginia Tech



SEPTEMBER 10, 2016 BALLE BRISTOL









Y

@BattleAtBristol @VT_Football

160,000 Capacity of Bristol Motor Speedway

115,109 Current college football single-game record set in 2013 – Notre Dame at Michigan

Arrent

107,517 Attendance for Tech's 2014 win at Ohio State

236 MILES Distance between Blacksburg & Knoxville

1937

Last time the Hokies and the Volunteers met in the regular season

37-14

Result of last meeting between two schools, a Virginia Tech win in the 2009 Chick-fil-A Bowl

8,500 TONS

Amount of rock needed to form base of field

8 DAYS

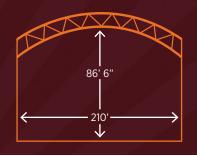
Transformation time from NASCAR infield to college football playing surface

VIRGINIA TECH'S INDOOR PRACTICE FACILITY



86' 6"

Over 86 feet from the field to the bottom of the truss – a must for the kicking game!



1,200 Tons of specially engineered steel were utilized

737 jets can fit inside the building (nose to tail)

60,000

Square feet of precast concrete panels with the majority of weighing over

18 TONS

26,500 Square feet of glass and translucent panels, which is just over half an acre







Porticoes feature the same values as the eight pylons of Virginia Tech's War Memorial: Brotherhood, Honor, Leadership, Sacrifice, Service, Loyalty, Duty and Ut Prosim





The Statue of Liberty could easily fit inside the facility

305 400' **-**

7,905,108 Cubic feet of space, enough room to fill

89 OLYMPIC POOLS

2015 SCHEDULE





COLLEGE FOOTBALL



WITH




COLLEGE FOOTBALL'S BIGGEST EVER!

SEPTEMBER

10, 2016

Arran



9

@BattleAtBristol