



2014 VIRGINIA TECH FOOTBALL

2014 SCHEDULE

Aug. 30 WILLIAM & MARY

Sept. 6 at Ohio State

13 EAST CAROLINA WHITE EFFECT

20 GEORGIA TECH

27 WESTERN MICHIGAN

HOMECOMING/ORANGE EFFECT

Oct. 4 at North Carolina

16 at Pittsburgh (Thursday, ESPN)

23 MIAMI (Thursday, ESPN)

MAROON EFFECT/HOKIES FOR THE HUNGRY

Nov. 1 BOSTON COLLEGE HALL OF FAME

15 at Duke

22 at Wake Forest

28 VIRGINIA (Friday)

Dec. 6 ACC Championship

Atlantic vs. Coastal Champions

(Charlotte, N.C.)

ON THE COVERS:

Front cover: Virginia Tech's Lane Stadium hosts its 50th year of competition in 2014. A big part of the football team's success is the home-field advantage the Hokies enjoy at Lane Stadium/Worsham Field.

Featured on the inside front cover is Virginia Tech's indoor practice facility, now under construction on the east side of the Steve Johnson Practice Fields. The facility is scheduled to be completed before the 2015 season.

The inside back cover features the 2014 Hokie seniors, and the outside back cover shows head coach Frank Beamer and the Virginia Tech players taken in the 2014 NFL Draft.

CONTENTS & CREDITS

2014 Outlook
MEET THE FOOTBALL STAFF
Frank Beamer
Coaching Staff23-32
Associate Athletics Director John Ballein 33
Football Support Staff
MEET THE HOKIES
Spring Football Award Winners
Pronunciation Guide
Player Profiles
Walk-ons at Virginia Tech83
· ·
STUDENT SERVICES
Academic Support Services
Student-Athlete Development
Strength & Conditioning88-90
Sport Psychology91
Sports Nutrition91
Sports Medicine92-93
Head Impact Research94
2013 SEASON REVIEW
Tech in the 2013 NCAA Rankings95
Season in Review96
2013 Start Chart96
Game-by-Game Box Scores97-99
Hyundai Sun Bowl100
2013 Superlatives 101
2013 Statistics102-103
HISTORY & THE RECORD BOOK
Scoring106-107
Tech's NCAA Marks107
Tech's NCAA Marks
Tech's NCAA Marks 107 Rushing 108-109 Passing 110
Tech's NCAA Marks 107 Rushing 108-109 Passing 110 Receiving 111
Tech's NCAA Marks 107 Rushing 108-109 Passing 110 Receiving 111 Total Offense 112
Tech's NCAA Marks 107 Rushing 108-109 Passing 110 Receiving 111 Total Offense 112 Interceptions 113
Tech's NCAA Marks 107 Rushing 108-109 Passing 110 Receiving 111 Total Offense 112
Tech's NCAA Marks 107 Rushing 108-109 Passing 110 Receiving 111 Total Offense 112 Interceptions 113 Punt Returns 114
Tech's NCAA Marks 107 Rushing 108-109 Passing 110 Receiving 111 Total Offense 112 Interceptions 113 Punt Returns 114 Kickoff Returns 115 Punting & Place-kickers 116 Team Defense 117
Tech's NCAA Marks 107 Rushing 108-109 Passing 110 Receiving 111 Total Offense 112 Interceptions 113 Punt Returns 114 Kickoff Returns 115 Punting & Place-kickers 116 Team Defense 117 Individual Records 118
Tech's NCAA Marks 107 Rushing 108-109 Passing 110 Receiving 111 Total Offense 112 Interceptions 113 Punt Returns 114 Kickoff Returns 115 Punting & Place-kickers 116 Team Defense 117 Individual Records 118 Team Records 119
Tech's NCAA Marks 107 Rushing 108-109 Passing 110 Receiving 111 Total Offense 112 Interceptions 113 Punt Returns 114 Kickoff Returns 115 Punting & Place-kickers 116 Team Defense 117 Individual Records 118 Team Records 119 Season Records 120
Tech's NCAA Marks 107 Rushing 108-109 Passing 110 Receiving 111 Total Offense 112 Interceptions 113 Punt Returns 114 Kickoff Returns 115 Punting & Place-kickers 116 Team Defense 117 Individual Records 118 Team Records 119 Season Records 120 Miscellaneous Records 121
Tech's NCAA Marks 107 Rushing 108-109 Passing 110 Receiving 111 Total Offense 112 Interceptions 113 Punt Returns 114 Kickoff Returns 115 Punting & Place-kickers 116 Team Defense 117 Individual Records 118 Team Records 119 Season Records 120 Miscellaneous Records 121 Last Time/Longest Yards 122
Tech's NCAA Marks 107 Rushing 108-109 Passing 110 Receiving 111 Total Offense 112 Interceptions 113 Punt Returns 114 Kickoff Returns 115 Punting & Place-kickers 116 Team Defense 117 Individual Records 118 Team Records 119 Season Records 120 Miscellaneous Records 121
Tech's NCAA Marks 107 Rushing 108-109 Passing 110 Receiving 111 Total Offense 112 Interceptions 113 Punt Returns 114 Kickoff Returns 115 Punting & Place-kickers 116 Team Defense 117 Individual Records 118 Team Records 119 Season Records 120 Miscellaneous Records 121 Last Time/Longest Yards 122 Lettermen Since 1932 123-127
Tech's NCAA Marks 107 Rushing 108-109 Passing 110 Receiving 111 Total Offense 112 Interceptions 113 Punt Returns 114 Kickoff Returns 115 Punting & Place-kickers 116 Team Defense 117 Individual Records 118 Team Records 119 Season Records 120 Miscellaneous Records 121 Last Time/Longest Yards 122 Lettermen Since 1932 123-127 Hokie All-Americans 128-130 Tech's National Award Winners 131 Retired Numbers & Jerseys 132
Tech's NCAA Marks 107 Rushing 108-109 Passing 110 Receiving 111 Total Offense 112 Interceptions 113 Punt Returns 114 Kickoff Returns 115 Punting & Place-kickers 116 Team Defense 117 Individual Records 118 Team Records 119 Season Records 120 Miscellaneous Records 121 Last Time/Longest Yards 122 Lettermen Since 1932 123-127 Hokie All-Americans 128-130 Tech's National Award Winners 131 Retired Numbers & Jerseys 132 Year-by-Year Scores 133-137
Tech's NCAA Marks 107 Rushing 108-109 Passing 110 Receiving 111 Total Offense 112 Interceptions 113 Punt Returns 114 Kickoff Returns 115 Punting & Place-kickers 116 Team Defense 117 Individual Records 118 Team Records 119 Season Records 120 Miscellaneous Records 121 Last Time/Longest Yards 122 Lettermen Since 1932 123-127 Hokie All-Americans 128-130 Tech's National Award Winners 131 Retired Numbers & Jerseys 132
Tech's NCAA Marks 107 Rushing 108-109 Passing 110 Receiving 111 Total Offense 112 Interceptions 113 Punt Returns 114 Kickoff Returns 115 Punting & Place-kickers 116 Team Defense 117 Individual Records 118 Team Records 119 Season Records 120 Miscellaneous Records 121 Last Time/Longest Yards 122 Lettermen Since 1932 123-127 Hokie All-Americans 128-130 Tech's National Award Winners 131 Retired Numbers & Jerseys 132 Year-by-Year Scores 133-137

2014 OUTLOOK

Editors - Bryan Johnston, Dave Smith Graphic Designer - John Sours Photography Manager - Dave Knachel **Production Manager -** Anne Panella

Contributors - Associate Vice-President for University Relations Larry Hincker, Rachel Perreault, Matthew Shaughnessy, Jimmy Robertson, Bill Roth

Printing - Worth Higgins & Associates of Richmond, Va.

Record vs. All Opponents	138
Tech and the AP Rankings	139
BeamerBall	
Blocked Kicks Under Beamer	142
Tech's Defense Under Foster	143
Tech's Bowl History	144-147
Tech's Bowl Timeline	
Football Team Awards	148-149
Football Locker Room	148
Steve Johnson Practice Fields	149
Lane Stadium/Stadium Records	150-153
50 Years of Lane Stadium	152
Pride and Joy	154
HOKIES IN THE PROS	
Hokies in the Pros	156-158
Tech Players in the NFL Draft	159
Super Rowl/Pro Rowl Hokies	160

THE ACC & OPPONENTS

The Atlantic Coast Conference	162
Hokie Football Honors in the ACC	. 162
ACC Standings and All-ACC	163
ACC/Opponents Composite Schedule	. 164
Tech Travel Accommodations	164
2014-2015 Bowl Information	. 165
Opponents' Quick Facts & Media Info	. 166
Series vs. 2014 Opponents	. 167
NCAA Compliance	. 168

MEDIA INFORMATION	
The University	170-171
President Timothy D. Sands	172
Director of Athletics Whit Babcock	173
Athletics Staff Directory	174-176
Virginia Tech Head Coaches	177
Athletic Fund (Hokie Club)	177
IMG College	178-179
Football Radio Affiliates	179
Athletics Communications Staff	180
Media Information	181-183
Driving Directions and Parking	182
Media Center Map	183
Keeping Up With the Hokies	184

Photo Credits - Many of the pictures on the covers of this year's Virginia Tech Football Media Guide were taken by Dave Knachel, photography manager for Athletics Communications. NFL photos on the cover and throughout the guide were taken by various photographers and provided by NFL teams.

Knachel provided most of the photographs inside the book with assistance from Grant Pearrell and Lauren Rakes. Other photographic contributors include Brittany Tatum, Michael Shroyer, Whitney Davis, Sarah Wright, Laura Wolff, Ivan Morozov, Woody Veasey, Gene Dalton, John Cook, Jack Gaking and Wayne Scarberry of The Roanoke Times, Bill Setliff, Jim Baninger, Jim Hudelson, David Silverman, Tom Wolf, Robert L. Smith, Damian Salas, Tyler Henderson, Scott Cunningham, Dan Grogan, J.C. Ridley, Frank DiBrango, Lee Coleman, Harry Scull, Jr., Pro Football Hall of Fame, NFL Communications, Jennifer Bolling of Picsee Studio, Fallon Kreye Photography, Metzger Studios and the photographers of Virginia Tech Visual Communications.

Virginia Tech does not discriminate against employees, students, or applicants on the basis of age, color, disability, gender, national origin, political affiliation, race, religion, sexual orientation, genetic information, veteran status, or any other basis protected by law.

Anyone having questions concerning discrimination or accessibility should contact the Office of Equity and Access in Human Resources, North End Center, Suite 2300 (0138), 300 Turner Street NW, Blacksburg, VA 24061, (540) 231-9331.



TECH QUICK FACTS

Location: Blacksburg, Va.

Founded: 1872

Enrollment: 31,000+ full-time students

President: Dr. Timothy D. Sands Director of Athletics: Whit Babcock Office Phone: (540) 231-3977

Faculty Athletics Representative:

Dr. Larry Killough

Ticket Manager: Sandy Smith Office Phone: (540) 231-6731

Media Relations: Dave Smith (540) 231-6726 Sports Information Fax: (540) 231-6984 Nickname: Hokies

Colors: Chicago maroon and burnt orange Conference: Atlantic Coast (Coastal Division)

Football Began: 1892 All-Time Football Record: 705-445-46 (120 seasons)

Stadium: Lane Stadium/Worsham Field

Capacity: 65,632

Turf: natural grass (Patriot Bermuda)

Head Coach: Frank Beamer (Virginia Tech, '69)

Best Way To Contact:

Through Athletics Communications Office

Beamer's Record at Tech: 224-109-2 (27 years)

Beamer's Overall Record: 266-132-4 (33 years)

Hokies' 2013 Record: 8-5 (Hyundai Sun Bowl)

Conference Record: 5-3 Offensive System: Multiple Defensive System: 4-2-5 Lettermen Returning: 52

Lettermen Lost: 21 Starters Returning: 13 Starters Lost: 9

Tech Athletics on the Internet: www.hokiesports.com

University Home Page: www.vt.edu/

Tech Football on Twitter: @VT_Football

WHO HAVE

TO COME.,

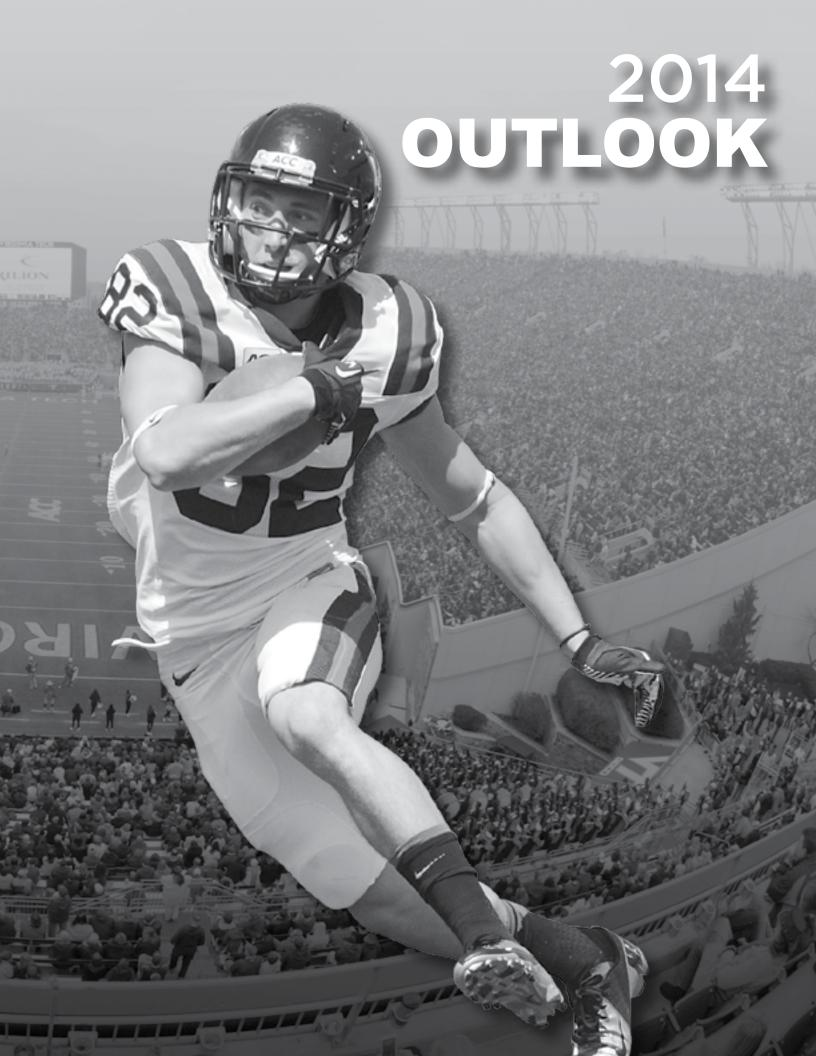
FOR EXCELLENCE

The HokieBird -Virginia Tech's lovable mascot

WHAT IS A HOKIE?

That's a frequently asked question in Virginia Tech athletics, and the answer leads all the way back to 1896 when Virginia Agricultural and Mechanical College changed its name to Virginia Polytechnic Institute. With the change came the necessity for writing a new cheer, and a contest for that purpose was held by the student body. Senior O.M. Stull won first prize for his "Hokie" yell which is still used today. Later, when asked if "Hokie" had any special meaning, Stull explained the word was solely the product of his imagination and was used only as an attention-getter for his yell. It soon became a nickname for all Virginia Tech teams and those people loyal to Tech athletics. The official school colors – Chicago maroon and burnt orange – also were introduced in 1896. They were chosen because they made a "unique combination" not worn elsewhere at the time.





2014 VIRGINIA TECH ROSTERS

No.	Name	vl	Pos.	Ht.	Wt.	CI.	Hometown	High School
87	Dewayne Alford	1	DE	6-2	243	r-So.	Suffolk, Va.	Nansemond River
	Kevin Asante	1	WR	6-0	184	r-Jr.	Charlotte, N.C.	Mallard Creek
	Erikk Banks	-	СВ	5-9	171	r-Fr.	Coeburn, Va.	Eastside
60	Woody Baron	1	DT	6-1	264	So.	Nashville, Tenn.	Brentwood Academy
55	Brent Benedict ³	2	OL	6-5	302	r-Sr.	Jacksonville, Fla.	The Bolles School
8	Detrick Bonner	3	FS	6-0	194	r-Sr.	McDonough, Ga.	Luella
38	Michael Branthover	2	PK	5-9	202	Sr.	Dayton, Md.	DeMatha
12	Michael Brewer ⁶	-	QB	6-0	202	r-Jr.	Lake Travis, Texas	Lake Travis
53	Drew Burns	1	LB	6-3	214	r-So.	Chesapeake, Va.	Grassfield
82	Willie Byrn	2	WR	5-10	183	r-Sr.	Virginia Beach, Va.	First Colonial
15	Joel Caleb	-	TB	6-2	205	r-So.	- ·	Clover Hill
							Midlothian, Va.	
61	Kyle Chung	-	OL	6-3	281	r-Fr.	Ponte Vedra Beach, Fla.	Ponte Vedra
19	Chuck Clark	1	DB	6-0	208	So.	Suffolk, Va.	King's Fork
40	Deon Clarke	-	LB	6-2	221	Jr.	Richmond, Va.	L.C. Bird
89	Kalvin Cline	1	TE	6-4	243	So.	Boca Raton, Fla.	Pine Crest
4	J.C. Coleman	2	TB	5-7	191	Jr.	Chesapeake, Va.	Oscar Smith
72	Augie Conte	1	OL	6-6	293	r-So.	Richmond, Va.	Blessed Sacrament Huguenot
59	Eddie D'Antuono	1	LS	6-6	265	r-So.	Alexandria, Va.	Bishop Ireton
41	Derek Di Nardo	3	OLB	6-0	207	r-Sr.	Virginia Beach, Va.	Cox
43	Seth Dooley	-	DE	6-5	245	r-Fr.	Salem, Va.	Glenvar
39	Daniel Dyer	3	TB	5-10	208	r-Sr.	Salem, Va.	Salem
	Josh Eberly	-	LB	5-7	219	r-So.	Broadway, Va.	Broadway
14	Trey Edmunds	1	TB	6-1	217	r-So.	Danville, Va.	Dan River
4	Ken Ekanem	1	DE	6-3	245	r-So.	Centreville, Va.	Centreville
31	Brandon Facyson	1	CB	6-2	191	So.	Newnan, Ga.	Northgate
79	Caleb Farris	2	OL	6-3	303	Sr.	Lexington, Va.	Rockbridge
17	Andrew Ford	-	QB	6-3	195	Fr.	Camp Hill, Pa.	Cedar Cliff
26	Desmond Frye	2	ROV	6-2	202	Jr.	Chester, Va.	Thomas Dale
11	Kendall Fuller	1	СВ	5-11	195	So.	Baltimore, Md.	Our Lady Of Good Counsel
47	Greg Gadell	1	FB	5-10	214	r-Sr.	Vienna, Va.	Bishop O'Connell
	Johnathan Galante ⁷	_	FS	5-11	202	So.	Blacksburg, Va.	Christiansburg
	Laird Gardner	_	DE	6-1	227	Jr.	Monroe Township, N.J.	Monroe Township
63	Laurence Gibson 1	2	OL	6-6	274	r-Sr.	Sierra Vista, Ariz.	Buena
23	Der'Woun Greene	1	DB	5-10	189	r-So.	Portsmouth, Va.	Woodrow Wilson
23	Wade Hansen⁴	-	DT	6-6	291	r-Jr.	Troy, N.Y.	Tamarac
	Jeremy Haynes	_	DE	6-3	222	r-So.	South County, Va.	South County
	Remington Hinshaw ⁵	-	PK	5-8	178	r-30. r-Jr.	Roanoke, Va.	Patrick Henry
16	Griffin Hite	-		5-11	234			•
46			FB			r-Jr.	Blacksburg, Va.	Blacksburg
7	Bucky Hodges	-	TE	6-6	243	r-Fr.	Virginia Beach, Va.	Salem
56	Sean Huelskamp	-	LB	6-1	212	r-Fr.	Centreville, Va.	Chantilly
27	A.J. Hughes	2	P	6-1	212	Jr.	Terre Haute, Ind.	Terre Haute North Vigo
49	Dakota Jackson	-	TE	6-3	256	r-So.	Roanoke, Va.	Northside
34	Kyshoen Jarrett	3	ROV	5-11	191	Sr.	Tannersville, Pa.	East Stroudsburg South
	Austin Jones	-	WR	6-2	193	r-So.	Mason, Ohio	Cincinnati Hills Christian Academy
	Greg Jones	-	FS	6-2	203	r-So.	Lorton, Va.	Lake Braddock
80	Demitri Knowles	2	WR	6-1	178	r-Jr.	Freeport, Bahamas	Liberty Christian (Va.) Academy
	Eric Kristensen	1	PK	5-11	162	So.	Ann Arbor, Mich.	Pioneer
6	Mark Leal	3	QB	6-1	218	r-Sr.	Greenacres, Fla.	Atlantic
30	Mitchell Ludwig	1	Р	5-11	195	So.	Abingdon, Va.	Abingdon
92	Luther Maddy	3	DT	6-1	291	Sr.	Delray Beach, Fla.	Atlantic
88	Ryan Malleck	2	TE	6-4	241	r-Jr.	Point Pleasant, N.J.	Point Pleasant Borough
28	Chris Mangus	1	TB	6-0	182	r-So.	Raleigh, N.C.	Broughton
96	Corey Marshall	2	DT	6-1	257	r-Jr.	North Dinwiddie, Va.	Dinwiddie
22	Shai McKenzie	-	TB	5-11	212	Fr.	Washington, Pa.	Washington
35	Dahman McKinnon	1	LB	6-1	208	r-So.	Hope Mills, N.C.	South View
71	Jonathan McLaughlin ²	1	OL	6-5	314	So.	Mauldin, S.C.	Mauldin
83	Charley Meyer	1	WR	6-1	211	r-So.	Richmond, Va.	Benedictine
99	Vinny Mihota	_	DT	6-5	249	Fr.	Fredericksburg, Va.	Massaponax
50	Jamieon Moss	_	LB	6-1	212	r-Fr.	Elizabeth City, N.C.	Northeastern
9	Brenden Motley	_	QB	6-4	219	r-So.	Christiansburg, Va.	Christiansburg
54	Andrew Motuapuaka	_	LB	5-11	241	r-Fr.	Virginia Beach, Va.	Salem
20	Deon Newsome	_	WR	5-11	186	r-Fr.	Hampton, Va.	Hampton
90	Dadi Nicolas	2	DE	6-3	224	r-Jr.	Delray Beach, Fla.	Atlantic
67	Parker Osterloh	-	OL	6-8	321	r-Fr.	Williamsburg, Va.	Warhill
16	Carlis Parker	1	WR	6-3	195	So.	Statesville, N.C.	Statesville
		-		6-5	307			
74	Braxton Pfaff	-	OL	0-5	307	Fr.	Lynchburg, Va.	Liberty Christian Academy

2014 NUMERICAL ROSTER
2 Donovan RileyCB

No.	Name	vl	Pos.	Ht.	Wt.	CI.	Hometown	High School
18	David Prince	-	WR	6-1	185	r-Fr.	Roanoke, Va.	Patrick Henry
33	Darius Redman	1	TE	6-4	272	r-Jr.	Washington, D.C.	H.D. Woodson
2	Donovan Riley	2	CB	5-11	207	Jr.	Reistertown, Md.	Baltimore Poly
45	Sam Rogers	1	FB	5-10	215	So.	Mechanicsville, Va.	Hanover
24	Anthony Shegog	-	ROV	6-1	211	r-Fr.	Stafford, Va.	North Stafford
69	Mark Shuman	1	OL	6-7	312	r-Sr.	Fork Union, Va.	Fork Union
75	Alston Smith	1	OL	6-2	281	r-So.	Virginia Beach, Va.	Cox
	Zach Snell	-	ROV	5-10	205	r-So.	Christiansburg, Va.	Christiansburg
65	Joe St. Germain	2	LS	6-0	220	r-Sr.	Los Alamitos, Calif.	Mater Dei
5	Joshua Stanford	1	WR	6-1	196	r-So.	Mississauga, Ontario, Canada	Martin Luther King (Ga.)
70	Adam Taraschke	-	OL	6-5	302	r-So.	Fredericksburg, Va.	Riverbend
	Colton Taylor	-	LS	6-0	207	r-Fr.	Salem, Va.	Salem
	Quinton Taylor	-	OLB	6-1	208	r-So.	Chester, Va.	Thomas Dale
57	Wyatt Teller	-	OL	6-5	296	r-Fr.	Bealeton, Va.	Liberty
29	Terrence Travis	-	CB	5-10	179	r-Fr.	Blacksburg, Va.	Blacksburg
32	Josh Trimble	2	OLB	6-0	222	r-Jr.	Ashburn, Va.	Bishop O'Connell
44	Devin Vandyke	-	LB	6-0	218	r-So.	Lorton, Va.	South County
37	Ronny Vandyke	1	OLB	6-3	204	r-Jr.	Lorton, Va.	South County
	Mike Wandey	-	FB	5-11	223	r-Fr.	Oak Hill, Va.	Oakton
76	David Wang	3	OL	6-2	298	r-Sr.	Ashburn, Va.	Stone Bridge
62	Ross Ward	-	OL	6-3	313	r-Jr.	Virginia Beach, Va.	Kellam
	R.J. Warfel	-	PK	5-10	164	r-Fr.	Paeonian Springs, Va.	Woodgrove
86	Jack Willenbrock	1	TE	6-2	215	r-So.	Glenmoore, Pa.	Downingtown East
	Andrew Williams	-	OL	6-0	268	r-Fr.	Daleville, Va.	Lord Botetourt
36	Chase Williams	3	LB	6-2	215	r-Sr.	Leesburg, Va.	Loudoun County
42	Marshawn Williams	-	TB	5-11	224	Fr.	Hampton, Va.	Phoebus
95	Nigel Williams	1	DT	6-2	289	r-So.	Richmond, Va.	Benedictine
25	Jerome Wright	1	ТВ	6-2	224	So.	Richmond, Va.	Highland Springs

¹ Also attended Hargrave Military Academy (Va.)

Name	vl	Pos.	Ht.	Wt.	CI.	High School	Hometown
Jaylen Bradshaw	-	WR	6-1	180	Fr.	Chesapeake, Va.	Oscar Smith
Kevin Bronson	-	DE	6-3	258	Fr.	Boynton Beach, Fla.	Village Academy
Xavier Burke	-	TE	6-3	245	Fr.	Lawrenceville, Va.	Brunswick
Chris Durkin	-	QB	6-4	235	Fr.	Poland, Ohio	Ursuline
Terrell Edmunds	-	DB	6-1	185	Fr.	Danville, Va.	Dan River
Holland Fisher	-	DB	6-1	195	Fr.	Richmond, Va.	Midlothian
Isaiah Ford	-	WR	6-2	180	Fr.	Jacksonville, Fla.	Trinity Christian
Eric Gallo	-	OL	6-3	285	Fr.	Richboro, Pa.	Council Rock South
Kendrick Holland	-	WR	6-3	190	Fr.	Winter Haven, Fla.	Winter Haven
Melvin Keihn	-	LB	6-2	215	Fr.	Towson, Md.	Gilman School
Travon McMillian	-	QB/ATH	6-0	200	Fr.	Woodbridge, Va.	C.D. Hylton
Raymon Minor	-	LB	6-3	215	Fr.	Ashland, Va.	Benedictine
Billy Ray Mitchell	-	OL	6-4	280	Fr.	Westwood, N.J.	Paramus Catholic
Shawn Payne	-	DB	6-3	176	Fr.	Chesterfield, Va.	L.C. Bird
Colt Pettit	-	OL	6-4	260	Fr.	Deshler, Ohio	Patrick Henry
Cam Phillips	-	WR	6-1	185	Fr.	Laurel, Md.	DeMatha
C.J. Reavis	-	DB	6-0	190	Fr.	Chester, Va.	Thomas Dale
D.J. Reid	-	RB	6-0	190	Fr.	Chester, Va.	Thomas Dale
Michael Santamaria	-	PK	5-8	150	Fr.	Athens, Ga.	Athens Academy
Tyrell Smith	-	OL	6-3	260	Fr.	North Brunswick, N.J.	Don Bosco Prep
Steve Sobczak	-	DT	6-1	285	Fr.	Milford, Va.	Massaponax
Greg Stroman	-	СВ	5-11	165	Fr.	Bristow, Va.	Stonewall Jackson
Tabyus Taylor	-	RB	6-1	215	Fr.	Hopewell, Va.	Hopewell

VIRGINIA TECH'S 2014 RECRUITING CLASS

2	Donovan RileyCB
4	J.C. ColemanTB
5	Ken EkanemDE Joshua Stanford WR
6	Mark Leal QB
7	Bucky HodgesTE
8	Detrick Bonner FS
9	Brenden Motley QB
11	Kendall FullerCB
12 14	Michael Brewer QB Trey EdmundsTB
15	Joel CalebTB
16	Carlis Parker WR
17	Andrew FordQB
18	David Prince WR
19	Chuck Clark DB
20	Deon Newsome WR
22	Shai McKenzieTB Der'Woun Greene DB
24	Anthony Shegog ROV
25	Jerome WrightTB
26	Desmond FryeROV
27	A.J. HughesP
28	Chris MangusTB
29	Terrence TravisCB
30	Mitchell LudwigP Brandon FacysonCB
32	Josh TrimbleOLB
33	Darius RedmanTE
34	Kyshoen Jarrett ROV
35	Dahman McKinnon LB
36	Chase WilliamsLB
37	Ronny VandykeOLB
38	Michael Branthover PK
39 40	Daniel DyerTB Deon ClarkeLB
41	Derek Di NardoOLB
42	Marshawn Williams TB
43	Seth DooleyDE
44	Devin VandykeLB
45	Sam Rogers FB
46	Griffin HiteFB
47 49	Greg GadellFB
50	Dakota Jackson TE Jamieon Moss LB
53	Drew BurnsLB
54	Andrew Motuapuaka LB
55	Brent BenedictOL
56	Sean HuelskampLB
57 59	Wyatt TellerOL Eddie D'AntuonoLS
60	Woody BaronDT
61	Kyle ChungOL
62	Ross WardOL
63	Laurence GibsonOL
65	Joe St. GermainLS
67	Parker OsterlohOL
69 70	Mark ShumanOL
70	Adam TaraschkeOL Jonathan McLaughlinOL
72	Augie ConteOL
74	Braxton PfaffOL
75	Alston SmithOL
76	David WangOL
79	Caleb FarrisOL
80	Demitri Knowles WR
82	Willie Byrn WR Charley Meyer WR
86	Jack WillenbrockTE
87	Dewayne AlfordDE
88	Ryan MalleckTE
89	Kalvin ClineTE
90	Dadi NicolasDE
92	Luther MaddyDT Nigel WilliamsDT
95 96	Corey MarshallDT
99	Vinny MihotaDT
23	•
	7

DL

6-2

265

Fr.

Hampton, Va.

Bethel

Ricky Walker

² Also attended Fork Union Military Academy (Va.)

³ Also attended the University of Georgia

⁴ Also attended Rensselaer Polytechnic Institute

⁵ Also attended the University of Richmond

⁶ Also attended Texas Tech University

⁷ Also attended Bluefield College

OFFENSIVE **LINE**

HEADLINES

Key Losses: guard Andrew Miller

Key Returnees: center David Wang; guard Brent Benedict; guard Caleb Farris; tackle Jonathan McLaughlin; tackle Laurence Gibson

Wang, McLaughlin and Farris started every game last season, while Benedict started seven and Gibson five.

Point of Interest: Stacy Searels is the Hokies' third different offensive line coach in as many seasons. His message, however, is the same ... the best five guys are going to play.

Player to Watch: Augie Conte's determination showed in the weight room and on the practice field during the spring. He has put himself in position to start at right guard with a work ethic that is second to none.

TACKLE

Laurence Gibson (r-Sr.) – Started five games at right tackle last fall ... Mixes good athletic ability with talent and power ... Coaches want him to add some weight during the summer after dropping to 274 in the spring ... Has the frame to carry it.

Mark Shuman (r-Sr.) – Worked at different spots along the line during the spring ... Saw action in just three games in 2013 ... Has the size and physical ability to play tackle or guard but has been hounded by injuries ... Has an opportunity to step up when practice resumes.

Jonathan McLaughlin (So.) — An athletic, young player with outstanding potential ... Started all 13 games in 2013 ... Became the first true freshman to start a game at left tackle during the Beamer era ... Named second-team Freshman All-America by College Football News ... Has size and a desire to succeed.

Parker Osterloh (r-Fr.) – A young player with a big frame ... Needs to take advantage of the weight room and make a good summer preparation ... Moved around early in his first year with the Hokies ... Needs to show consistency.

GUARD

Wyatt Teller (r-Fr.) – Is a work in progress but has the potential to see a lot of action ... Works hard and always gives top effort ... Excels in the weight room ... Moved from tackle to guard ... Needs to concentrate on his techniques and assignments over the summer.

Augie Conte (r-So.) – Put himself in line for playing time with a good spring ... Was named the most improved offensive player of spring workouts ... Has the frame and work ethic coaches love ... A weight room warrior ... Moved to guard after a redshirt year at tackle in 2012.

Alston Smith (r-So.) – Is still adjusting after moving from defensive tackle to the offensive line early last season ... Missed time in the spring due to an ankle injury ... Is tough and quick ... His athleticism, football IQ and work ethic will be plusses as he competes for playing time.

Braxton Pfaff (Fr.) – A promising young player... Did not arrive in Blacksburg until January after

RETURNERS Pos. No. Name 55 **Brent Benedict** r-Sr. OG Kyle Chung r-Fr. С 72 **Augie Conte** r-So. OG 79 Caleb Farris Sr. OG/C 63 Laurence Gibson r-Sr. OT 71 Jonathan McLaughlin ОТ So. 67 Parker Osterloh r-Fr. OT 74 **Braxton Pfaff** Fr. OG 69 Mark Shuman r-Sr. OT 75 Alston Smith OG r-So. 70 Adam Taraschke r-So. C 57 Wyatt Teller r-Fr. OG 76 David Wang r-Sr. С Ross Ward OG r-Jr. Andrew Williams r-Fr. NEWCOMERS Name Pos. Erik Gallo Fr. OL

suffering an injury during a high school all-star game ... Went through the offseason program ... Started spring as a tackle but settled in at guard.

OL

OΙ

Fr.

Fr.

Fr.

Billy Ray Mitchell

Colt Pettit

Tyrell Smith

Brent Benedict (r-Sr.) — A tough, hard working lineman who has seen a lot of action ... Started seven games at right tackle last fall and six at right guard in 2012 ... Missed the spring game in April with an ankle injury and his status for the fall is uncertain.


CENTER

Caleb Farris (Sr.) – Started every game at guard last season, playing the most snaps on the offensive line (930) ... Picked up five starts at center in 2012 ... Is smart, mature and tough ... Has benefitted from the strength and conditioning progam ... Was honored for putting the team first during spring workouts ... Will be looked to for leadership.

David Wang (r-Sr.) – Will have a leadership role this season after starting every game at center last fall and 10 games at left guard in 2012 ... Has got to stay healthy ... Was in and out of the lineup during the spring ... Is smart, quick and athletic.

COACH **SEARELS**ON THE **OFFENSIVE LINE**:

The thing I keep coming back to is we want consistency and a high level of competition every day regardless of the situation, whether we are behind or ahead. We want to play the same way every day. It all fits like a glove. You can't have individuals on the offensive line. We've all got to fit together.



RECEIVERS & TIGHT ENDS

WIDE RECEIVER

Joshua Stanford (r-So.) — A young guy who can make plays ... Possesses speed and runs good routes ... Was named the offensive MVP of the spring ... Has become more consistent ... Will be an important part of the offense after catching 40 balls last season.

Demitri Knowles (r-Jr.) – Is coming off a good spring ... Did a nice job getting behind the defense ... Also drew praise for the effort he showed when it came to blocking in the running game ... A speedster with big-play ability ... Caught a career-best 45 passes in 2013 ... Needs to have a big year.

Willie Byrn (r-Sr.) — Stepped up big-time last season ... Caught 51 balls after entering the season with one career catch ... Got better and better as the year went along ... A smart player who knows how to get open ... Will be used as the slot receiver ... Needs to fill a leadership role.

Carlis Parker (So.) – A converted quarterback who has turned heads as a receiver ... Got a lot of reps in the spring ... Shows toughness ... Possesses natural athletic ability and some wide receiver instincts ... Has a chance to be a good player this fall, but needs to polish his game.

Deon Newsome (r-Fr.) – A tough, talented player with a good work ethic ... Picked up a better understanding of the offense during the spring and showed flashes of big-time ability ... Needs to continue polishing his game over the summer to become an everyday player.

Charley Meyer (r-So.) – Got a lot of reps in the spring ... Fits in as a backup to Byrn in the slot ...



The kind of player you want in your program ... Runs good routes and is consistent ... Catches the ball naturally.

COACH MOOREHEAD ON THE WIDE RECEIVERS:

We've got to go from a group that's not just making the plays we're supposed to make to a group that's helping out the quarterback and making the plays that you're not supposed to make. We're hoping we have a nice vertical passing attack. We should be greatly improved, and as an offense, we need to have that to be successful.

TIGHT END

Ryan Malleck (r-Jr.) – Missed the entire 2013 season following a preseason shoulder injury that required surgery ... Was held out of scrimmage work in the spring but benefited from going through drills ... A big target who can get downfield ... Will be an important part of the Hokies' offense when he returns to form.

Kalvin Cline (So.) — A good athlete who was thrust into a starting role as a true freshman ... Responded by catching 26 passes ... Has excellent hand-eye coordination and adjusts to the ball well ... Concentrated on basketball in high school and played just one year of football ... Nursed a knee injury during the spring but still managed to get adequate work.

Darius Redman (r-Jr.) – Got some valuable work during the spring ... Gives the Hokies size and experience ... Fits into the role of a blocker in traditional pro-set formations, with an ability to catch passes when needed.

Bucky Hodges (r-Fr.) – Opened a lot of eyes during the spring with his transition from quarterback to tight end ... The measurables – 6-6, 245, runs 4.4 – speak for themselves ... Showed a willingness to be physical and mix it

HEADLINES

Key Losses: wide receiver D.J. Coles

Key Returnees: wide receiver Willie Byrn; wide receiver Demitri Knowles; wide receiver Joshua Stanford; tight end Ryan Malleck; tight end Kalvin Cline.

Byrn had a breakout season in 2013 with a team-leading 51 catches, while Knowles and Stanford contributed 45 and 40 grabs, respectively. True freshman Cline was one of the biggest surprises of the season, stepping in for the injured Malleck and contributing 26 catches.

Point of Interest: Redshirt freshman tight end Bucky Hodges and sophomore wide receiver Carlis Parker are two of the Hokies' top upand-coming receivers. Ironically, both of them started their Tech careers as quarterbacks.

Players to Watch: Redshirt freshman Deon Newsome joined fellow freshman Hodges and sophomore Parker in turning heads during spring practice.

up ... Is still working on his footwork and running his routes ... Can be a weapon.

COACH STINESPRING ON THE TIGHT ENDS:

I really like the talent level of this group ... I love the depth of this group. I think in some regards we are in a better position than we've been in quite some time to have a good combination of talent, experience and depth. Between Bucky, Ryan and Kalvin, they enable us to be flexible and be in different sets based on what they can do. That is a great commodity to have."

RETURNERS

No.	Name	Class	Pos.
	Kevin Asante	r-Jr.	WR
82	Willie Byrn	r-Sr.	WR
89	Kalvin Cline	So.	TE
49	Dakota Jackson	r-So.	TE
7	Bucky Hodges	r-Fr.	TE
	Austin Jones	r-So.	WR
83	Charley Meyer	r-So.	WR
80	Demitri Knowles	r-Jr.	WR
88	Ryan Malleck	r-Jr.	TE
20	Deon Newsome	r-Fr.	WR
16	Carlis Parker	So.	WR
18	David Prince	r-Fr.	WR
33	Darius Redman	r-Jr.	TE
5	Joshua Stanford	r-So.	WR
51	Jack Willenbrock	r-So.	TE

NEWCOMERS

Name	Class	Pos.
Jaylen Bradshaw	Fr.	WR
Xavier Burke	Fr.	TE
Isaiah Ford	Fr.	WR
Kendrick Holland	Fr.	WR
Cam Phillips	Fr.	WR

RUNNING BACKS & QBS

HEADLINES

Key Loss: quarterback Logan Thomas

Key Returnees: tailback **Trey Edmunds**; tailback **J.C. Coleman**; fullback **Sam Rogers**

The loss of Thomas leaves the Hokies with four inexperienced candidates and a transfer vying for the starting quarterback duties. Meanwhile, Edmunds returns to action at tailback after breaking his leg last season in the Virginia game.

Point of Interest: The Hokies' depth and talent levels at tailback and quarterback will increase come August with the return of starting tailback Trey Edmunds and prize freshman RB recruit Shai McKenzie from injuries and the arrival of QB prospects Michael Brewer, Chris Durkin and Travon McMillian.

Player to Watch: True freshman tailback Marshawn Williams drew plenty of attention after joining the Hokies straight from high school in January. His determined, punishing style of running was the talk of spring workouts.

TAILBACK

Trey Edmunds (r-So.) – A hard-nosed runner who led the team in rushing (709 yds.) and scoring (72 pts.) while starting 10 games in 2013 ... Combines power with speed ... Rushed for 132 yards against Alabama in his first collegiate game ... Made steady progress during the season ... Suffered a broken fibula at Virginia in the regular-season finale ... Is expected to be 100 percent in August.

J.C. Coleman (Jr.) – Took on a leadership role in the spring mentoring a stable of young backs ... Played with a lot of effort and energy ... Impressed the coaches with his consistency ... Was slowed by an injury early last season but did a nice job when he returned ... Had an outstanding off-season.

Marshawn Williams (Fr.) – A big, bruising tailback who entered school in December ... Is hard to bring down ... His balance and vision give him an uncanny ability to make people miss ... Picked up on the offense during the spring and was named the top offensive newcomer of the spring ... Needs to keep his weight down and make a good summer preparation.

FULLBACK

Sam Rogers (So.) – A walk-on who earned a starting job and a scholarship in a short amount of time ... Knows the offense and has versatility as a runner, receiver and a blocker ... Showed great leadership during the spring ... Makes plays ... One of Tech's better pure football players on offense.

Greg Gadell (r-Sr.) – One of just two seniors among the running backs ... Has worked hard to get in a position to play ... Is solid, dependable and dedicated to the weight room ... Works hard ... A good athlete who plays an important role on special teams.

Jerome Wright (So.) – Has shuffled back-and-forth between fullback and tailback ... Played tailback in the Sun Bowl and did a good job ... Catches the ball well and has good running skills ... Gives Tech some flexibility in the backfield.

COACH **SHANE BEAMER**ON THE **RUNNING BACKS**:

We've got a top three coming out of spring at tailback, and we want those top guys working with the first-group offensive line [in August], so they'll get the majority of the work. Then the rest of the guys will work with the next group. At fullback, Sam Rogers is going to get every single ounce out of his ability and body that he can. He's just a really good football player.

QUARTERBACK

Brenden Motley (r-So.) – Showed flashes of both talent and inexperience during the spring, while getting his first real reps ... Is athletic and can run the football ... Was 12 for 20 passing in one scrimmage for 163 yards and a touchdown ... Made improvement but will need to make more.

Mark Leal (r-Sr.) — A fifth-year senior ... Has the most reps of the returning QBs ... Has the ability to make all the throws ... Knows what it takes to play at Tech but has yet to put it all together.

Andrew Ford (Fr.) – Enrolled at Tech in January straight out of high school ... A smart player with a good work ethic and toughness ... Picked up valuable reps in the spring ... Completed 12 of 15 passes for 150 yards in one of the scrimmages ... Needs to work some on his technique and get bigger.

RETURNERS


No.	Name	Class	Pos.
15	Joel Caleb	r-So.	TB
4	J.C. Coleman	Jr.	TB
39	Daniel Dyer	r-Sr.	TB
14	Trey Edmunds	r-So.	TB
17	Andrew Ford	Fr.	QB
47	Greg Gadell	r-Sr.	FB
46	Griffin Hite	r-Jr.	FB
6	Mark Leal	r-Sr.	QB
28	Chris Mangus	r-So.	TB
22	Shai McKenzie	Fr.	TB
9	Brenden Motley	r-So.	QB
45	Sam Rogers	So.	FB
	Mike Wandey	r-Fr.	FB
42	Marshawn Williams	Fr.	TB
25	Jerome Wright	So.	TB/FB

NEWCOMERS

Class	Pos.
r-Jr.	QB
Fr.	QB
Fr. Q	B/ATH
Fr.	TB
Fr.	ТВ
	r-Jr. Fr. Fr. Q Fr.

COACH **LOEFFLER**ON THE **QUARTERBACKS**:

We've got a lot of work to do to get where we need to be at the quarterback position. You can't rep five guys. I'd like to get down to two guys who I think have a shot and rep them to death and see where this thing goes. We want a guy who can first throw the football, but not just throw the ball. We want a guy who can throw, extend the play, have some athleticism to run some spread runs and go from there.



DEFENSIVE **LINE**

HEADLINES

Key Losses: tackle Derrick Hopkins; end James Gayle; end J.R. Collins

Key Returnees: tackle Luther Maddy; end Dadi Nicolas

Senior **Luther Maddy** has 29 career starts and is coming off his best season, but the rest of the returning linemen have a combined total of six collegiate starts.

Point of Interest: After battling back from injuries suffered his senior year in high school, and early time at Tech, end Ken Ekanem will finally get to show why he was such a highly rated recruit when he signed with the Hokies. Ekanem, at full strength for the first time in Blacksburg, came out of spring practice with a starting job at defensive end.

Player to Watch: Tackle Corey Marshall, who sat out last season, was named the defensive MVP of the spring and will be a welcome addition to a depth-shy front four.



END

Dadi Nicolas (r-Jr.) — Is expected to start at one end position ... Has freakish ability ... Is tough physically and mentally ... Plays the game with passion ... Coaches hope he will continue to get bigger ... Needs to be a little more consistent with his fundamentals and technique ... Was named the defensive player who had an exceptional spring.

Ken Ekanem (r-So.) — Really stepped up in the spring and moved into a starting role ... Impressed the coaches with his physical play and his approach to the game ... Has good size and mobility ... Can pressure the passer ... Needs to show he can sustain his energy and level of play over a season and be productive.

Dewayne Alford (r-So.) – A young player who is long and physical ... Quietly had a good spring ... Played in all 13 games last season, mostly on special teams ... Is coachable and plays with good effort ... Needs to keep working on his strength over the summer ... Has a chance to help this fall.

Seth Dooley (r-Fr.) — Has generated some buzz with his 6-foot-5 frame and athletic ability ... Is exactly what you are looking for body-wise at end ... Runs well and has a lot of ability ... Will need to be more consistent and play harder when fall rolls around ... If he does that, he can be a really good player.

TACKLE

Luther Maddy (Sr.) – Tech's most experienced lineman ... Started every game in 2013 and played at a high level ... Was fifth on the team in tackles (55) and tops in sacks (6.5) ... Named third-team All-ACC ... The more he plays, the better he gets ... Will be looked to for leadership.

Corey Marshall (r-Jr.) – An explosive player who provides a lot of playmaking ability inside ... Sat out the 2013 season but has experience with four starts at end in 2012 and one at tackle in 2011 ... Was the defensive MVP in the spring ... Showed a great attitude and was very team-oriented ... A key addition.

Nigel Williams (r-So.) — A valuable backup last season, seeing action in all 13 games ... Got off to a slow start in the spring, but finished strong ... Has the ability to be a starter ... Can run and make plays ... Is exactly what you are looking for at the position ... Must continue working on his upper body strength.

Woody Baron (So.) – Gave the Hokies good reps last season while seeing action in all 13 games ... Started on special teams and was a second-team tackle ... Underwent ankle surgery after the season and missed contact work during the spring ... Should be ready to go when practice resumes.

Vinny Mihota (Fr.) – A highly recruited player who entered Tech straight from high school in January ... Has already benefited from that decision ... Got his first look at end but the coaches felt tackle would be his best spot ... Is tough and athletic ... Runs well and plays hard ... Needs to get bigger.

COACH WILES ON THE DEFENSIVE LINE:

What we've got to get is more production out of our second unit. You see a lot of dropoff from the first group to the second group in terms of playmaking. That's my message to my guys. We need to make more plays. Don't be just a guy holding up in your gap. We've got to make more tackles and affect the game more. We're close, but there's still a dropoff there.

RETURNERS

No.	Name	Class	Pos.
87	Dewayne Alford	r-So.	DE
60	Woody Baron	So.	DT
43	Seth Dooley	r-Fr.	DE
4	Ken Ekanem	r-So.	DE
	Laird Gardner	Jr.	DE
	Wade Hansen	r-Jr.	DT
	Jeremy Haynes	r-So.	DE
92	Luther Maddy	Sr.	DT
96	Corey Marshall	r-Jr.	DT
99	Vinny Mihota	Fr.	DT
90	Dadi Nicolas	r-Jr.	DE
95	Nigel Williams	r-So.	DT

NEWCOMERS

Name	Class	Pos
Kevin Bronson	Fr.	DE
Steve Sobczak	Fr.	DT
Ricky Walker	Fr.	DT

LINEBACKERS

HEADLINES

Key Losses: mike linebacker **Jack Tyler**; backer **Tariq Edwards**

Key Returnees: whip linebacker Ronny Vandyke; mike linebacker Chase Williams

Vandyke missed the entire 2013 season and worked on the side during the spring. Williams has the tough task of trying to replace Tyler, Tech's leading tackler the past two seasons.

Point of Interest: Replacing mike linebacker Jack Tyler will be one of the toughest tasks on the Tech defense this fall, but **Chase Williams** is ready to take on the challenge. Williams, who has put in his dues as a redshirt senior, had an outstanding spring.

Player to Watch: Coach Bud Foster believes Deon Clarke has the potential to be the next in a line of playmakers at the backer position. He labels Clarke as an explosive athlete and a dynamic speed rusher at a playmaking position.

MIKE

Chase Williams (r-Sr.) — Is coming off of an outstanding spring ... Played really well and assumed a leadership role ... Has played both mike and backer positions ... Is fundamentally sound ... His knowledge of the defense is extremely valuable ... Does a good job of getting the defense lined up ... Has worked extremely hard to get where he is.

Andrew Motuapuaka (r-Fr.) — Was having a strong spring until suffering a fractured shoulder blade in the final scrimmage ... Learned a lot and made a strong push for playing time ... Has good foot quickness and change of direction ... Is physical in the running game but still picking up pass coverage ... Has lots of potential.

RETURNERS

No.	Name	Class	Pos.
	Drew Burns	r-So.	ILB
40	Deon Clarke	Jr.	ILB
41	Derek Di Nardo	r-Sr.	OLB
	Josh Eberly	r-So.	ILB
	Johnathan Galante	So.	OLB
56	Sean Huelskamp	r-Fr.	ILB
35	Dahman McKinnon	r-So.	ILB
50	Jamieon Moss	r-Fr.	ILB
54	Andrew Motuapuaka	r-Fr.	ILB
	Quinton Taylor	r-So.	OLB
32	Josh Trimble	r-Jr.	OLB
44	Devin Vandyke	r-So.	ILB
37	Ronny Vandyke	r-Jr.	OLB
36	Chase Williams	r-Sr.	ILB

NEWCOMERS

Name	Class	Pos.
Melvin Keihn	Fr.	ILB
Raymon Minor	Fr.	ILB



Devin Vandyke (r-So.) – Was really showing good signs and impressing the coaches last fall before suffering a torn ACL ... Limited to non-contact work during the spring ... Is tough, intelligent and athletic ... Coaches are hopeful he can return by fall ... Has a big upside if he can return to form.

BACKER

Deon Clarke (Jr.) – Really stepped up in the spring ... Has tremendous ability and can be explosive ... Was very active and made a lot of plays in the blitz game ... Is showing maturity ... May have gained a slight edge for the starting spot during the final week of the spring.

Dahman McKinnon (r-So.) — Has gotten some exposure to all three linebacker spots ... Battled for the backer job during the spring and made a lot of plays ... One of the fastest players on the team ... Is around the ball a lot ... Has the skills to be effective against both the run and the pass ... Will resume fighting for the top spot in the fall.

COACH FOSTER ON THE INSIDE LINEBACKERS:

Chase Williams had his best spring since he's been here. We've got him at the mike spot. He's played both positions, but having him at one spot and having him get all those reps ... he played really, really well. He did a good job of getting us lined up and being fundamentally sound. I'm pleased with were he is. At backer, we've just got to be consistent. I think we've got two really good players right there. Both of those kids can really run. We're going to keep it where it is right now as far as that competition.

WHIF

Ronny Vandyke (r-Jr) — A big, physical player who can cover slot receivers as well as blitz and pressure ... Is coming back from shoulder surgery performed last August ... Was limited during the spring ... Has shown improvement movementwise ... Coaches look for him to work hard during the offseason and get himself ready to be a factor in the fall.

Josh Trimble (r-Jr.) – Started five games and got a lot of reps at the position during the fall ... Played faster in the spring and was more productive ... Is strong and physical enough in run situations and also good enough in coverage to handle tight ends.

Derek Di Nardo (r-Sr.) – A player the coaches like and trust ... Has worked at a number of positions and grown as a player ... His ability to do a lot of things makes him a valuable asset ... Has shown he can perform.

COACH **BROWN** ON THE **WHIP LINEBACKERS**:

Josh (Trimble) and Derek (Di Nardo) are interchangeable, they trade out back and forth. They both give us good, consistent play. I'm also really encouraged about where Ronny Vandyke is right now. I look for him to work hard during the offseason and get himself ready to come back and contribute and be a factor on this defense.

DEFENSIVE **SECONDARY**

CORNERBACK

Kendall Fuller (So.) — Is coming off a great freshman year that saw him earn Atlantic Coast Conference Defensive Rookie of the Year honors ... Was a freshman A-A pick and earned second-team All-ACC recognition ... Had seven starts at corner and five as the nickel back ... Led the team with six interceptions and was fourth in tackles with 58 ... A leader and a good communicator on the field ... Is off the charts mentally, and has a good physical skill set that should continue to get better.

Brandon Facyson (So.) — Missed all but one practice in the spring due to a stress reaction in his left leg ... Is expected to be ready come August ... Started nine games as a true freshman and picked off five passes ... Has great ball skills and is both athletic and physical ... Should improve as a tackler as he gets stronger.

Donovan Riley (Jr.) – Picked up a lot of reps during the spring and exhibited much-improved consistency ... Showed he can be a playmaking cornerback ... Has athletic ability and toughness ... Excels in the strength and conditioning program ... Also a key contributor on special teams.

Chuck Clark (So.) — Played well as a true freshman, starting two games as the nickel back ... Had a lot thrown at him during his first year ... Worked at corner during the spring and has also seen some time at free safety ... Has a good mind and football IQ ... Will play a key role this fall.

FREE SAFETY

Detrick Bonner (r-Sr.) – Impressed the coaches with his play during the spring ... Put an emphasis on being a leader ... Does a good job of communicating on the field ... Has started 30

HEADLINES

Key Losses: cornerback **Kyle Fuller**; cornerback **Antone Exum**

Key Returnees: rover Kyshoen Jarrett; safety Detrick Bonner; cornerback Kendall Fuller; cornerback Brandon Facyson

The four top returnees combined for 47 starts last season. Kendall Fuller was a first-team freshman All-America pick and the ACC Defensive Rookie of the Year.

Point of Interest: Coach Torian Gray's top eight returning players have been a productive group, having combined for 18 interceptions and 64 passes defensed. Even better news for the Hokies is that only two of the players are seniors.

Players to Watch: Gray liked what he saw from cornerbacks Donovan Riley and Chuck Clark during the spring and is looking for good things from both. Riley showed he can be a playmaking corner, while Clark continued to display his versatility, backing up Kendall Fuller and piling up a bunch of reps as the fifth back in the Hokies' nickel package.

games over the past three seasons ... Possesses excellent speed and is good in coverages.

Desmond Frye (Jr.) – One of the most improved players in the secondary ... Has seen brief playing time at free safety and rover over the past two seasons ... Held down the starting duties at rover this past spring ... Made the most of his reps and held up well in run support

despite being long and lanky ... A smart player who can be productive.

ROVER

Kyshoen Jarrett (Sr.) – Missed the entire spring following shoulder surgery in January ... Has started 26 consecutive games at the rover position ... Was second on the team in tackles (83) in 2011 and third (71) last season ... Coaches know what he can do ... Already has a lot of reps and will be sharpe mentally ... Expected to be ready to go in the fall.

Der'Woun Greene (r-So.) — Worked at free safety last season ... Moved to corner during the spring and showed a good feel for the position ... Is tough and has the ability to make plays ... A versatile player who has improved his technique and fundamentals ... Is slated to be at rover when practice resumes.

COACH **GRAY**ON THE **SECONDARY**:

I'm pleased with the depth and the direction we're headed. Hopefully, we can get everyone healthy at one time, but you never know. That may not happen. We were never healthy last year, but obviously the young guys played a huge role for us. You have a different caliber of players, but I think our depth would be able to sustain a couple of injuries if that were to happen like it did last year.

RETURNERS

Name	Class	Pos.
Erikk Banks	r-Fr.	СВ
Detrick Bonner	r-Sr.	FS
Chuck Clark	So.	CB
Brandon Facyson	So.	CB
Desmond Frye	Jr.	FS
Kendall Fuller	So.	СВ
Der'Woun Greene	r-So.	ROV
Greg Jones	r-So.	FS
Kyshoen Jarrett	Sr.	ROV
Donovan Riley	Jr.	CB
Anthony Shegog	r-Fr.	ROV
Zach Snell	r-So.	ROV
Terrence Travis	r-Fr.	СВ
	Erikk Banks Detrick Bonner Chuck Clark Brandon Facyson Desmond Frye Kendall Fuller Der'Woun Greene Greg Jones Kyshoen Jarrett Donovan Riley Anthony Shegog Zach Snell	Erikk Banks r-Fr. Detrick Bonner r-Sr. Chuck Clark So. Brandon Facyson So. Desmond Frye Jr. Kendall Fuller So. Der'Woun Greene r-So. Greg Jones r-So. Kyshoen Jarrett Sr. Donovan Riley Jr. Anthony Shegog r-Fr. Zach Snell r-So.

NEWCOMERS

Name	Class	Pos.
Terrell Edmunds	Fr.	DB
Holland Fisher	Fr.	DB
Shawn Payne	Fr.	DB
C.J. Reavis	Fr.	DB
Greg Stroman	Fr.	DB



SPECIAL TEAMS

HEADLINES

Key Losses: place-kicker **Cody Journell**; holder **Trey Gresh**

Key Returnees: punter A.J. Hughes; snapper Eddie D'Antuono; punt returner Kyshoen Jarrett; kickoff returner Demitri Knowles

Hughes, a second-team All-ACC pick last fall, gives Tech a weapon in the punting game, but the Hokies will have to find someone new for the all-important place-kicking duties.

Point of Interest: None of the kickers have separated themselves from the pack, which will make the competition all the more interesting when a pair of freshmen are added to the mix in August.

Player to Watch: Senior Michael Branthover was the top kicker on the depth chart for much of spring practice and booted a 52-yard field goal in the final scrimmage. If he can improve his consistency, he might return to that top spot.


PLACE-KICKER

Michael Branthover (Sr.) – A contender for the place-kicking and kickoff duties ... Possesses a strong leg but has struggled to maintain consistency ... Was 4 for 5 on field goals during the last two spring scrimmages, including one from 52 yards ... He missed his only attempt in the spring game ... Had 17 kickoffs last season for an average of 62.1 yards.

Mitchell Ludwig (So.) – Handled the majority of the kickoffs last season ... Had 39 kicks, including 13 for touchbacks ... Averaged 61.5 yards per kickoff ... Has some pop in his leg ... Made both of the field goals he attempted in the two major spring scrimmages ... Also in line to be the backup punter.

Remington Hinshaw (r-Jr.) – Competed for the job in the spring after transferring from the University of Richmond and sitting out the fall

RETURNERS						
No.	Name	Class	Pos			
38	Michael Branthover	Sr.	P/PK			
59	Eddie D'Antuono	r-Sr.	LS			
	Remington Hinshaw	r-Jr.	PK			
27	A.J. Hughes	Jr.	Р			
	Eric Kristensen	So.	PK			
30	Mitchell Ludwig	So.	P/PK			
65	Joe St. Germain	r-Sr.	LS			
	Colton Taylor	r-Fr.	LS			
	R.J. Warfel	r-Fr.	PK			
	NEWCOM	ER				
	Michael Santamaria	Fr.	PK			



... Saw some action during his two seasons at UR ... Was 15 of 22 on FGs and made all four of his PATs ... Made two of his three field goal tries in Tech's last two scrimmages.

Eric Kristensen (So.) — A walk-on who joined the team at mid-season last fall and was pressed into action in the Maryland game ... Started two games and was 4 for 5 on field goals and made all four of his PAT attempts ... Made two of three field goals in major spring scrimmages and booted a 28-yarder in the spring game.

PUNTER

A.J. Hughes (Jr.) – One of the top punters in the nation ... A two-year starter who was named second-team All-ACC last season ... Averaged 44.1 yards on 78 punts in 2013 ... Had 22 punts of 50 or more yards and 24 downed inside the 20.

SNAPPER

Eddie D'Antuono (r-So.) — Won the snapping duties last fall ... Gives the Hokies a bigger guy on field goals ... Needs to concentrate on his snap placement ... Will have competition in the fall.

Joe St. Germain (r-Sr.) – Handled all the snapping duties during the 2012 season ... Saw only brief action last fall ... Really worked hard in the offseason ... Is back in the thick of the battle this season.

HOLDER

A.J. Hughes (r-Jr.) – handled all of the snaps during the spring and is expected to continue this fall ... **Mark Leal** will handle the backup duties.

RETURN MEN

Kyshoen Jarrett (Sr.), Willie Byrn (r-Sr.), Demitri Knowles (r-Jr.), Deon Newsome (r-Fr.), J.C. Coleman (Jr.), Der'Woun Greene (r-So.), Chris Mangus (r-So.) — Jarrett returned a team-high 26 punts last season and ranked ninth nationally in punt returns the year before ... Knowles ranks sixth all-time in kickoff return yards at Tech with 1,075 ... He had an 88-yard return against Maryland last fall ... Beamer is looking for return men who can catch the ball, take a quick step and go.

COACH FRANK BEAMER ON THE SPECIAL TEAMS:

None of the kickers have separated themselves, and that's what I was hoping would happen. All of them have had their moments and all of them are good kickers, but none of them have set themself apart. You want that guy who can't wait to celebrate. If we've got that guy, then we'll be OK. We've got two coming in here this summer, and I'll give them a chance to separate themselves. If a kicker has it, he can come in and play quickly.

DEPTH CHART (as of June 13; preseason depth chart is subject to change)

Off	ense	(Pro-Set/Multiple)
SE	5	Joshua Stanford

SE	5	Joshua Stanford	6-1	196	r-So.
	16	Carlis Parker	6-3	195	So.
TE	88	Ryan Malleck	6-4	241	r-Jr.
	89	Kalvin Cline	6-4	243	So.
LT	69	Mark Shuman	6-7	312	r-Sr.
	71	Jonathan McLaughlin	6-5	314	So.
LG	57	Wyatt Teller	6-5	296	r-Fr.
	75	Alston Smith	6-2	281	r-So.
С	79	Caleb Farris	6-3	303	Sr.
	76	David Wang	6-2	298	r-Sr.
RG	72	Augie Conte	6-6	293	r-So.
	74	Braxton Pfaff	6-5	307	Fr.
RT	63	Laurence Gibson	6-6	274	r-Sr.
	67	Parker Osterloh	6-8	321	r-Fr.
ТВ	14	Trey Edmunds	6-1	217	r-So. OR
	4	J.C. Coleman	5-7	191	Jr.
	42	Marshawn Williams	5-11	224	Fr.
FB	45	Sam Rogers	5-10	215	So.
	47	Greg Gadell	5-10	214	r-Sr.
QB	9	Brenden Motley	6-4	219	r-So.
	6	Mark Leal	6-1	218	r-Sr.
FL	80	Demitri Knowles	6-1	178	r-Jr.
	82	Willie Byrn	5-10	183	r-Sr.

Defense (4-2-5)

		\ · = -/			
DE	90	Dadi Nicolas	6-3	224	r-Jr.
	87	Dewayne Alford	6-2	243	r-Sc
DT	96	Corey Marshall	6-1	257	r-Jr.
	60	Woody Baron	6-1	264	So.
DT	92	Luther Maddy	6-1	291	Sr.
	95	Nigel Williams	6-2	289	r-Sc
DE	4	Ken Ekanem	6-3	245	r-Sc
	43	Seth Dooley	6-5	245	r-Fr
LB	36	Chase Williams	6-2	215	r-Sr
	54	Andrew Motuapuaka	5-11	241	r-Fr
LB	40	Deon Clarke	6-2	221	Jr.
	35	Dahman McKinnon	6-1	208	r-Sc
OLB	37	Ronny Vandyke	6-3	215	r-Jr.
	32	Josh Trimble	6-0	222	r-Jr.
ROV	34	Kyshoen Jarrett	5-11	191	Sr.
	23	Der'Woun Greene	5-10	189	r-Sc
CB	31	Brandon Facyson	6-2	191	So.
	19	Chuck Clark	6-0	208	So.
FS	8	Detrick Bonner	6-0	194	r-Sr
	26	Desmond Frye	6-2	202	Jr.
CB	11	Kendall Fuller	5-11	195	So.
	2	Donovan Riley	5-11	207	Jr.

Specialists

Specialists	•				
P	27	A.J. Hughes	6-1	212	Jr.
	30	Mitchell Ludwig	5-11	195	So.
FG/PAT		Remington Hinshaw	5-8	178	r-Jr.
		Eric Kristensen	5-11	162	So.
Punt Snap	59	Eddie D'Antuono	6-6	265	r-So.
	65	Joe St. Germain	6-0	220	r-Sr.
FG/PAT Snap	59	Eddie D'Antuono	6-6	265	r-So.
	65	Joe St. Germain	6-0	220	r-Sr.
FG/PAT Hold	27	A.J. Hughes	6-1	212	Jr.
	6	Mark Leal	6-1	218	r-Sr.
KO	30	Mitchell Ludwig	5-11	195	So.
	38	Michael Branthover	5-9	202	Sr.
KR	80	Demitri Knowles	6-1	178	r-Jr.
	4	J.C. Coleman	5-8	191	Jr.
PR	34	Kyshoen Jarrett	5-11	191	Sr.
	82	Willie Byrn	5-10	183	r-Sr.

LETTERWINNERS & RETURNING STARTERS FOR 2014

(2013 starters listed in bold)

LETTERWINNERS/STARTERS **RETURNING (52/13)%**

OFFENSE (25/8)

		2013	Career
Pos	Name	Starts	Starts
WR	Willie Byrn	7	7
WR	Demitri Knowles	6	9
WR	Charley Meyer	3	3
WR	Carlis Parker	1	1
WR	Joshua Stanford	12	12
TE	Kalvin Cline	7	7
TE	^Ryan Malleck	0	7
TE	Darius Redman	1	1
TB	J.C Coleman	1	7
TB	Daniel Dyer	0	0
TB	Trey Edmunds	10	10
TB	Greg Gadell	0	0
TB	Chris Mangus	2	2
FB	Sam Rogers	2	2
FB/TB	Jerome Wright	0	0
QB	Mark Leal	0	0
OG	Augie Conte	0	0
OG	Caleb Farris	13	18
OG	Alston Smith	0	0
OT	+Brent Benedict	7	13
OT	Laurence Gibson	5	5
OT	Jonathan McLaug	hlin 13	13
OT	Mark Shuman	0	0
С	*David Wang	13	23
С	Jack Willenbrock	0	0
	(-)		

DEFENSE (21/5)

	2013	Career			
Pos.	Name	Starts	Starts		
DE	Dewayne Alford	0	0		
DE	Ken Ekanem	0	0		
DE	Dadi Nicolas	1	1		
DT	Woody Baron	0	0		
DT	Luther Maddy	13	29		
DT	^Corey Marshall	0	5		
DT	Nigel Williams	0	0		
ILB	Drew Burns	Drew Burns 0			
ILB	Dahman McKinnoi	0			
ILB	Chase Williams 0		1		
OLB	Derek Dinardo	0			
OLB	Josh Trimble 5		5		
OLB	^Ronny Vandyke 0		2		
OLB/NB	Chuck Clark	2			
СВ	Brandon Facyson 9		9		
CB/NB	Kendall Fuller 12		12		
CB	Donovan Riley	0	0		
ROV	Kyshoen Jarrett 13		26		
FS	Detrick Bonner 13		30		
FS	Desmond Frye 0		0		
FS	Der'woun Greene 0		0		

SPECIALISTS (6/3)

	2013	Career
Name	Starts	Starts
A.J. Hughes	13	26
Eric Kristensen	2	2
Michael Branthove	er 3	13
Mitchell Ludwig	8	8
Joe St. Germain	5	18
Eddie D'Antuono	13	13
	A.J. Hughes Eric Kristensen Michael Branthove Mitchell Ludwig Joe St. Germain	NameStartsA.J. Hughes13Eric Kristensen2Michael Branthover3Mitchell Ludwig8Joe St. Germain5

- ^ a previous letterman who did not play/letter in 2013
- + started six games at OG in 2012
- * started 10 games at OG in 2012
- % specialists not included in total starters

LETTERWINNERS/STARTERS LOST (21/9)%

OFFENSE (10/3)

		2013	Career
Pos.	Name	Starts	Starts
WR	D.J. Coles	7	11
WR	E.L. Smiling	0	0
TE	Zack McCray	0	0
TB	Tony Gregory	0	2
TB	Maurice Taylor	0	0
FB	Fuller Hoepner	0	0
QB/H	Trey Gresh	0	0
QB	Logan Thomas	13	40
С	^Matt Arkema	0	2
OG	Andrew Miller	13	34

DEFENSE (11/6)

		2013	Career
Pos.	Name	Starts	Starts
DE	@J.R. Collins	12	35
DE	James Gayle	13	39
DE	Tyrel Wilson	0	5
DT	Derrick Hopkins	13	40
DE	Matt Roth	0	0
ILB	Tariq Edwards	13	28
ILB	Jack Tyler	13	31
СВ	Nick Bush	0	0
СВ	Chris Caver	0	0
СВ	Antone Exum	3	35
CB/NB	Kyle Fuller	8	41

SPECIALISTS (1/1)

		2013	Career
Pos.	Name	Starts	Starts
PK	#Cody Journell	9	34

[^] a previous letterman who did not play/letter in 2013 @ started one game at defensive tackle in 2011 # previous letterwinner who did not letter in 2013







When Frank Beamer accepted the job as head football coach at his alma mater in 1987, his goal was for the Virginia Tech football program to reach a consistent level of excellence. The Hokies have come a long way since then, and, along the way, Beamer has become one of the most respected and successful coaches on the college football scene. Now in his 28th campaign in Blacksburg, Beamer is the winningest active coach in the FBS with 266 career wins.

Under Beamer, Tech football has enjoyed unprecedented success with 21 consecutive bowl appearances, four ACC titles, five ACC Coastal Division crowns, three BIG EAST Conference titles, six BCS appearances, two "major" bowl victories and a trip to the national championship game. Under his guidance, the Hokies have finished in the Top 20 in 16 of the past 21 seasons, including four top-10 finishes during the last 10 years.

The Hokies couldn't have asked for anyone better to guide their football program into the ACC. In 2004 – Tech's first season in the league – Beamer and his staff led a young team picked to finish sixth in the league to an ACC title and a BCS Bowl. That team also won the league's 2004 Fall Sportsmanship Award for football, yet another tribute to the program Beamer and his staff have built. A year later, the Hokies produced an 11-2 record, won the ACC Coastal Division title, earned a spot in the inaugural league championship contest and appeared in a bowl game. Beamer was named the ACC Coach of the Year both seasons.

After the 2006 squad went 10-3 with a bowl appearance, Beamer's 2007 Tech team won the conference title and played Kansas in the Orange Bowl. Beamer was named the 2007 Southeast Coach of the Year by Sports Unlimited magazine and was a finalist for both the Paul "Bear" Bryant and Eddie Robinson Coach of the Year awards.

The Hokies went 11-3 and finished ninth in the final national polls.

The 2008 season may have been Beamer's finest effort as he took one of the youngest teams in his tenure, played one of the toughest schedules and, despite several setbacks and disappointing losses, led the Hokies to an ACC title and a 20-7 win over Cincinnati in the FedEx Orange Bowl. In 2009, the Hokies kept rolling, winning 10 games including an impressive victory over Tennessee in the Chick-fil-A Bowl.

In 2010, after an unexpected 0-2 start, he led Tech to 11 wins, an ACC title and a berth in the Discover Orange Bowl to cap off another impressive season. He was also named the winner of the inaugural Joseph V. Paterno Coach of the Year Award, recognizing Beamer for his team's performance on the field, in the classroom and in the community.

In 2011, Beamer led the Hokies to 11 wins and an appearance in the ACC championship game after capturing another Coastal Division crown. The Hokies finished with an 11-3 overall mark, including a berth in the Allstate Sugar Bowl against Michigan, Tech's eighth "major" bowl game appearance. In 2012, the Hokies won their final three games, including a victory over Rutgers in the Russell Athletic Bowl, to finish with their 20th-straight winning season and last year, Beamer led Tech to a berth in the Hyundai Sun Bowl after the Hokies won eight games in the regular season.

Beamer, who was the consensus National Coach of the Year in 1999, is the active leader among Division I FBS coaches in victories with 266 wins over 33 seasons as a head coach. Now in his 28th year at the Tech helm, his overall record as the head man of the Hokies stands at 224-109-2. He became Tech's winningest football coach during the 1997 campaign. Counting six years as

head coach at Murray State prior to joining the Hokies, Beamer's overall record is 266-132-4.

A spot in the Nokia Sugar Bowl to play top-ranked Florida State for the national championship focused widespread attention on Virginia Tech and its football program following the 1999 season. Although the Hokies fell short in their bid for the national title, they proved that they belong among the top teams in the college ranks.

For his part in the Hokies' magical 1999 season, Beamer earned eight national coach of the year awards. He was named the Bobby Dodd Coach of the Year, the GTE Coach of the Year, the Eddie Robinson Coach of the Year, the Paul 'Bear' Bryant Coach of the Year, The Associated Press Coach of the Year, the Walter Camp Football Foundation/Street & Smith's Coach of the Year, the Maxwell Football Club Coach of the Year and the Woody Hayes Coach of the Year. He also was named the BIG EAST Conference Coach of the Year for the third time.

Tech won the BIG EAST title in 1995 and 1999 and shared it in '96. Beamer was voted BIG EAST Coach of the Year by the league's coaches each of those seasons.

There have been plenty of other accolades for the Hokies' coach. Prior to the 2005 season, a Seattle Times poll of more than 40 coaches voted Frank Beamer as the current head coach for whom they had the most respect. When BIG EAST Conference football celebrated its first 10 years of existence in 2000, Beamer was voted the Coach of the Decade by the league's media. In 1997, he was inducted into The Virginia Tech Sports Hall of Fame.

The rise of the Tech football program has made Beamer a man in demand. It has opened doors to places he may never have dreamed of as a youngster growing up in Southwest Virginia.

VT COACH BEAMER'S PROFILE

PERSONAL

Born: 10/18/46, Mt. Airy, N.C. Hometown: Hillsville, Va. Wife: former Cheryl Oakley Children: Shane, Casey

EDUCATION

High School: Hillsville High School (1965) College: Virginia Tech (1969) Postgraduate: Radford University (1972)

PLAYING EXPERIENCE

Virginia Tech (1966-68)

COACHING EXPERIENCE

1972 Graduate Assistant, Maryland 1973-76 Assistant Coach, The Citadel Defensive Coordinator, The Citadel 1977-78 1979-80 Defensive Coordinator, Murray State

1981-86 **Head Coach, Murray State**

1981 (8-3) 1982 (4-7) 1983 (7-4) 1984 (9-2) 1985 (7-3-1)

1986 (7-4-1) Ohio Valley co-champion

Record at Murray State: 42-23-2 (six years)

Head Coach, Virginia Tech 1987-

1987 (2-9) 1988 (3-8) 1989 (6-4-1) 1990 (6-5) 1991 (5-6) 1992 (2-8-1)

1993 (9-3) Independence Bowl champion

1994 (8-4) Gator Bowl

1995 (10-2) BIG EAST champion, Sugar Bowl champion 1996 (10-2) BIG EAST co-champion, Orange Bowl

1997 (7-5) Gator Bowl

1998 (9-3) Music City Bowl champion 1999 (11-1) BIG EAST champion, Sugar Bowl

2000 (11-1) Gator Bowl champion

2001 (8-4) Gator Bowl

2002 (10-4) San Francisco Bowl champion

2003 (8-6) Insight Bowl

2004 (10-3) ACC champion, Sugar Bowl

2005 (11-2) ACC Coastal champion, Gator Bowl champion

2006 (10-3) Chick-fil-A Bowl

2007 (11-3) ACC champion, Orange Bowl

2008 (10-4) ACC champion, Orange Bowl champion

2009 (10-3) Chick-fil-A Bowl champion 2010 (11-3) ACC champion, Orange Bowl 2011 (11-3) ACC Coastal champion, Sugar Bowl 2012 (7-6) Russell Athletic Bowl champion

2013 (8-5) Sun Bowl

Record at Virginia Tech: 224-109-2 (27 years) Overall head coaching record: 266-132-4 (33 years)

BOWL/PLAYOFF EXPERIENCE

Player

1966 Liberty (Virginia Tech vs. Miami) 1968 Liberty (Virginia Tech vs. Mississippi)

Coach

1979 Division I-AA Playoffs (Murray State, semifinals)

1993 Independence (vs. Indiana) 1994 Gator (vs. Tennessee) 1995 Sugar (vs. Texas) 1996 Orange (vs. Nebraska)

1997 Gator (vs. North Carolina) 1998 Music City (vs. Alabama)

1999 Sugar (vs. Florida State [national championship])

2000 Gator (vs. Clemson) 2001 Gator (vs. Florida State) 2002 San Francisco (vs. Air Force) 2003 Insight (vs. California)

2004 Sugar (vs. Auburn) 2005 Gator (vs. Louisville)

2006 Chick-fil-A (vs. Georgia) 2007 Orange (vs. Kansas) 2008 Orange (vs. Cincinnati)

2009 Chick-fil-A vs. Tennessee) 2010 Orange (vs. Stanford)

2011 Sugar (vs. Michigan) 2012 Russell Athletic (vs. Rutgers)

2013 Sun (vs. UCLA)

In September 2000, Beamer was invited to the White House where he joined a select group that stood in the Rose Garden behind then-President Bill Clinton as he made remarks on the Conservation and Reinvestment Act. Beamer was one of the keynote speakers at the American Football Coaches Association Convention in 2000; and, in April 2001, he joined former Prime Minister of Great Britain Lady Margaret Thatcher as one of the featured speakers at SUCCESS 2001, one of the nation's most popular business seminars.

In April 2004, Beamer was presented with a Humanitarian Award by the National Conference for Community and Justice for his contributions to fostering justice, equity and community in the Roanoke Valley. An avid NASCAR fan, Beamer has been the official starter for races at Bristol Motor Speedway and Richmond International Raceway.

In 1990, Beamer received a new contract and a substantial pay raise. He refused the raise, however, until a time that all classified and faculty employees of the university could have the same opportunity for pay raises. Most state salaries had been frozen at the time. When

offered a pay increase in 2006, he did not sign the agreement until his assistant coaches were taken care of first.

Another indication of Beamer's love for the university came on the night he was inducted into The Virginia Tech Sports Hall of Fame. He called it the biggest honor of his entire career. With the induction, he became the first active coach at the university to be honored in that fashion.

The 65-year-old Beamer, the first alumnus to guide the Hokies since the 1940s, took over the Tech reins from Bill Dooley in January 1987. He began work a few days after the Hokies had beaten North Carolina State in the Peach Bowl. It took a while for him to get the Hokies moving in the right direction because the football program was hit with NCAA sanctions at the time.

But everything came together in the 1990s. The Techmen finished 9-3 in 1993 after beating Indiana, 45-20, in a wild Independence Bowl game. Tech followed up with an 8-4 season in 1994, losing to Tennessee, 45-23, in the Gator Bowl.

The Tech teams in 1995 and 1996 were among the best in school history. The 1995 team swept the BIG EAST Conference championship outright, and the 1996 club tied for the title with Syracuse and Miami.

The 1995 team was 9-2 during the regular season and then came up with a stirring 28-10 victory over Texas in the Sugar Bowl. The 1996 team went 10-1 during the regular season and lost to powerful Nebraska, 41-21, in the Orange Bowl after giving the Cornhuskers a fierce battle for three quarters.

The Hokies fell to 7-5 in 1997 and were beaten badly by North Carolina in the Gator Bowl, 42-3. But they came right back with a 9-3 mark in 1998 that included an impressive 38-7 victory over Alabama in the inaugural Music City Bowl in Nashville, Tenn.

The two winningest seasons in school history followed in 1999 and 2000 with the Hokies posting back-to-back 11-1 records. Tech registered its first-ever 11-0 regular-season record in '99 before losing its national championship battle with FSU.

In 2000, the Hokies' only blemish was a loss at Miami in the ninth game of the season. Both seasons, Tech climbed as high as No. 2 in The Associated Press poll, finishing No. 2 in '99 and No. 6 in 2000. The Hokies climbed as high as No.

STABILITY AT THE TOP EQUALS SUCCESS

One of the keys to the continuing success of Virginia Tech football has been the stability of the program. That stability begins at the top with head coach Frank Beamer, whose 27 years at the Hokie helm have helped the program develop a sense of the stability and consistency currently enjoyed by just a handful of other Division I-A schools. None of the 125 Division I-A head football coaches has been at their current schools consecutively longer than Beamer, who enters his 28th season at the helm of the Hokies.

COACHING EXCELLENCE

Virginia Tech defensive coordinator Bud Foster won the prestigious Broyles Award as the nation's top assistant coach following the 2006 season. Foster was a finalist for the award in 1999, 2001 and 2005. He was also named the No. 1 defensive coordinator in Division I-A by rivals.com prior to the 2005 season.

THE HIGHEST COMPLIMENT

In a Seattle Times poll of more than 40 Division I-A head football coaches prior to the 2005 season, Virginia Tech's Frank Beamer was picked as the most respected coach among current I-A head coaches.



Coach Frank Beamer reads to youngsters to promote the power of reading and literacy across the commonwealth of Virginia through Herma's Readers, a non-profit organization he formed as a tribute to his late mother, Herma Beamer.



NCAA LEADERS ACTIVE CAREER COACHING WINS

Minimum five years as FBS head coach; record at four-year colleges only

Coach	School	Years	Won	Lost	Tied
1. Frank Beamer	Virginia Tech	33	266	132	4
2. Steve Spurrier	South Carolina	24	219	79	2
3. Brian Kelly	Notre Dame	23	208	72	2
4. Bill Snyder	Kansas State	33	178	83	1
5. Larry Blakeney	Troy	23	175	104	1
5. Gary Pinkel	Missouri	23	175	100	3



Frank Beamer and his wife, Cheryl, with their daughter, Casey, and her husband, Canaan Prater.

5 in the 2001 AP poll and finished 18th. In 2002, Tech was ranked as high as No. 3 in the AP poll after posting consecutive wins over nationally ranked LSU (14th), Marshall (16th) and Texas A&M (19th). The Hokies' youthful team finished the season ranked 18th.

During the 2003 season, the Hokies ended No. 2 Miami's 39-game regular-season winning streak with a 31-7 victory. The 'Canes were the highestranked opponent Tech had ever beaten on the gridiron. The Hokies climbed as high as No. 3 in the polls before falling victim to inconsistent play during the final month of the season. Still, Tech earned eight wins for the 10th time in 11 seasons.

The 2004 season saw the Hokies bounce back to win their last eight games of the regular season, including victories against three nationally ranked teams – No. 6 West Virginia, No. 16 Virginia and No. 9 Miami.

Beamer's early Tech teams also registered many exciting victories. One of the most impressive came in 1990 when the Hokies capped the year with a 38-13 victory over arch-rival Virginia. During the 1989 season, Tech knocked off ninthranked West Virginia, 12-10, in Morgantown.

During his undergraduate days at Tech, Beamer started three years as a cornerback and played on the Hokies' 1966 and 1968 Liberty Bowl teams.

He received a B.S. in distributive education from Tech in 1969 and a master's in guidance from Radford in 1972. Then came the start of the Beamer coaching career.

He began as an assistant at Radford High School from 1969 through 1971. Then, after one season as a graduate assistant at the University of Maryland, he went to The Citadel where he worked five seasons under Bobby Ross and one year under Art Baker. His last two years at The Citadel, Beamer was the defensive coordinator. In 1979, he went to Murray State as the defensive coordinator under Mike Gottfried. He was named head coach at MSU in 1981 and went on to compile a six-year record of 42-23-2.

The Tech coach was born in Mt. Airy, N.C., and grew up in Hillsville, Va. At Hillsville High, he earned 11 varsity letters as a three-sport athlete in football, basketball and baseball.

Beamer is married to the former Cheryl Oakley of Richmond, Va. They have two children, Shane, a former member of his dad's football team at Tech and now the associate head coach at Virginia Tech; and daughter Casey, a 2003 graduate of Tech. He has two granddaughters, Sutton and Olivia, and a grandson, Hunter, all children of Shane and his wife, Emily.

ACCOMPLISHMENTS

Frank Beamer, the first Tech alumnus to guide the Hokies' football program since the 1940s, has won more games at Tech than any other head football coach. Prior to Beamer, no other grid coach in Virginia Tech history had served more than 10 seasons as head coach. Beamer is also the most-tenured active FBS head coach, having been at his current school consecutively longer than any other coach in the nation.

With last season's visit to the Hyundai Sun Bowl, head coach Frank Beamer has led the Hokies to 21 straight bowl games, making him one of four coaches all-time in college football history to accomplish that.

NATIONAL COACH OF THE YEAR

Coach Frank Beamer was tabbed the consensus national football coach of the year for 1999 after leading the Hokies to an 11-0 regular season and a berth in the national championship game.



UNDER THE DIRECTION OF COACH BEAMER AND HIS STAFF, THE HOKIES HAVE ...

- played for the national championship for the first time in school history.
- become one of only two Division I schools to go to bowl games each of the last 21 seasons.
- become one of only six programs in college football *history* to go to a bowl in at least 20 straight years, Nebraska (35), Michigan (33), Florida State (32; active), Alabama (25), Florida (22) and Tech (21; active).
- earned seven conference titles and eight "major" bowl bids in a 21-year span.
- become one only four teams in the history of the Division I level to produce 10 or more wins eight seasons or more in a
- compiled a school-record streak in the Associated Press Top 25 Poll at 84 consecutive weeks.
- posted 11 wins in a season for the first time.
- registered the program's first back-to-back 11-win seasons.
- produced the school's first 11-0 regular-season record in football.
- won Sugar Bowl and Orange Bowl titles.
- won four Atlantic Coast Conference titles.
- won an ACC Championship in their first season of competition.
- played in five ACC Championship games.
- produced the ACC Coach of the Year and Player of the Year during their inaugural ACC season.
- been the first team in BIG EAST history to win all the league's major awards in the same season.

- earned the highest national rankings in school football history, including five top-10 finishes and back-to-back top-6 finishes.
- won more games (224) than under any other coaching staff in school history.
- been to five times as many bowl games (21) than under any other
 staff
- won more bowl games (9) than under any other coaching staff.
- posted 21 straight seasons of seven or more wins for the first time in school history.
- had 197 of their last 230 games televised (86%).
- compiled a 149-56 record in televised games since the start of the 1995 season.
- blocked more kicks in the 1990s than any other Division I-A team.
- become one of only eight Division I-A schools ever to lead the nation in both scoring offense and defense in the same season.
- had at least one player from every defensive position score a touchdown.
- produced a No. 1 pick in the National Football League draft.
- had 81 players taken in the NFL Draft and more than 180 players sign with NFL teams.
- had two players who entered the program as walk-ons drafted in the top four rounds of the NFL draft.
- had 18 different players earn AP All-America honors over the last 16 seasons.
- had players win 16 major conference individual awards in the last 16 years, including three in 2011.

TECH OFFENSE

"The guys have got to understand exactly where they're at and what we need to do to improve. The great football teams that I've been on and been a part of, the senior leadership grabs that group, and they find a way to get better. We've got to get to the point as an offense where we're playing every game like the Miami game last year. The run game has to get going and then the passing game is easy after that. In college football, it's hard to have six 13-play drives, so we have to make some explosive plays. Turnovers, running the football and making big plays, that's what we've got to change."

Scot Loeffler
Offensive Coordinator and Quarterbacks Coach





Born: 11/1/74, Barberton, Ohio Hometown: Barberton, Ohio Wife: former Amie Roland Children: Luke, Alexis

EDUCATION

High School: Barberton High School College: Michigan (1998)

PLAYING EXPERIENCE

Michigan (1993-96)

COACHING EXPERIENCE

1996-97 Michigan (student assistant) 1998-99 Michigan (graduate assistant) 2000-01 Central Michigan (quarterbacks) 2002-07 Michigan (quarterbacks)

2008 Detroit Lions (quarterbacks)2009-10 Florida (quarterbacks)

2011 Temple (offensive coordinator/ quarterbacks)

2012 Auburn (offensive coordinator/ quarterbacks)

2013 Virginia Tech (off. coordinator/ quarterbacks)

BOWL EXPERIENCE

Plaver

1993 Hall of Fame (Michigan vs. NC State)

1994 Holiday (Michigan vs. Colorado State)1995 Alamo (Michigan vs. Texas A&M)

1996 Outback (Michigan vs. Alabama)

Coach

1997 Rose (Michigan vs. Washington State) national championship team

1998 Citrus (Michigan vs. Arkansas)

1999 Orange (Michigan vs. Alabama)

2002 Outback (Michigan vs. Florida)

2003 Rose (Michigan vs. Southern Cal)

2004 Rose (Michigan vs. Texas)

2005 Alamo (Michigan vs. Nebraska)

2006 Rose (Michigan vs. Southern Cal)

2007 Capital One (Michigan vs. Florida)

2009 Sugar (Florida vs. Cincinnati)2010 Outback (Florida vs. Penn State)

2011 New Mexico (Temple vs. Wyoming)

2013 Sun (vs. UCLA)

Scot Loeffler, in his second year as Virginia Tech's offensive coordinator, brings 16 years of coaching experience on the collegiate and NFL levels to the Hokies' staff. Loeffler, who served as offensive coordinator and quarterbacks coach at Auburn in 2012 and in the same role at Temple in 2011, has tutored seven college quarterbacks who went on to play in the NFL: Tom Brady, Tim Tebow, Brian Griese, Chad Henne, Drew Henson, John Navarre and Logan Thomas.

In Loeffler's first year in Blacksburg, Thomas finished off a stellar career by breaking career records for passing yards, attempts, touchdown passes and rushing touchdowns by a quarterback and a young wide receiving trio became the first group of receivers in program history to each record 40 or more receptions in a season. Thomas was drafted in the fourth round of the 2014 NFL Draft by Arizona.

At Auburn, his pro-style offense produced a 1,000-yard rusher in Tre Mason, who started six games after mid-season. Under Loeffler, Mason became the first non-QB to lead Auburn in total offense for a season since Bo Jackson in 1985.

At Temple, Loeffler guided the 9-4 Owls' offense that was seventh nationally in rushing averaging 256.5 yards per game and 39th nationally in scoring (30.6 ppg). Running back Bernard Pierce was sixth nationally in rushing, averaging 123.4 yards a game.

Loeffler spent the 2009 and 2010 seasons at Florida as the quarterbacks coach. He led a Florida quarterback unit that led the nation in pass efficiency (167.3) in 2009, after they passed for 3,305 yards for 28 touchdowns with just five interceptions. In his first season at Florida,

the Gators ranked second in the SEC in passing offense with an average of 236.1 yards per game. Loeffler guided Tim Tebow in his final season at Florida, during which he passed for 2,895 yards and 21 touchdowns, finishing his senior year with a passing efficiency of 164.17. Tebow left Florida with five NCAA, 14 SEC and 28 UF records.

Loeffler spent the 2008 season with the NFL's Detroit Lions, where he guided a quarterback unit that threw for 2,960 yards.

For six seasons (2002-07), Loeffler coached the quarterbacks at Michigan, his alma mater, including second-round NFL draft pick Chad Henne, who became the first true freshman quarterback to lead his team to a Big Ten title and start in a BCS bowl game. Henne set school marks in career passing yards (9,715), touchdowns (87), completions (828) and attempts (1,387). Loeffler also helped develop John Navarre into Michigan's first All-Big Ten first-team quarterback since 1997. The quarterbacks he coached at Michigan have gone on to play in 318 regular-season NFL games, including 291 starts and four Super Bowl rings as pros.

Loeffler served as Central Michigan's quarterback coach for two seasons in 2000-01.

A quarterback for the Wolverines from 1993-96, Loeffler received his bachelor's degree in 1996. As a student and graduate assistant coach at Michigan, he worked with two future NFL quarterbacks in Tom Brady and Brian Griese and was part of the Wolverines' 1997 undefeated national championship season.

Loeffler, a native of Barberton, Ohio, and his wife, Amie, have two children, son Luke and daughter Alexis.



PERSONAL

Born: 3/31/77, Charleston, S.C. Hometown: Blacksburg, Va. Wife: former Emily Gladney Children: Sutton, Olivia, Hunter

EDUCATION

High School: Blacksburg High School College: Virginia Tech (1999) Postgraduate: Tennessee (2003)

PLAYING EXPERIENCE

Virginia Tech (1995-99)

COACHING EXPERIENCE Georgia Tech (graduate assistant) 2000

2001-03 Tennessee (graduate assistant) 2004-05 Mississippi State (cornerbacks) Mississippi State (running backs/ 2006 recruiting coordinator) 2007 South Carolina (outside linebackers/ co-special teams coordinator) 2008 South Carolina (cornerbacks) 2009-10 South Carolina (Spurs/strong

safeties/special teams/ recruiting coordinator) 2011-

Virginia Tech (associate head coach/running backs)

BOWL/PLAYOFF EXPERIENCE Plaver

1995 Sugar (vs. Texas)

1996 Orange (vs. Nebraska)

1997 Gator (vs. North Carolina)

1998 Music City (vs. Alabama)

1999 Sugar (vs. Florida State)

Coach

2000 Peach (Georgia Tech vs. LSU)

2001 Citrus (Tennessee vs. Michigan)

2002 Peach (Tennessee vs. Maryland)

2003 Peach (Tennessee vs. Clemson)

2008 Outback (S. Carolina vs. Iowa) 2009 Papajohns.com (S. Carolina vs. UConn)

2010 Chick-fil-A (S. Carolina vs.

Florida State)

2011 Sugar (vs. Michigan)

2012 Russell Athletic (vs. Rutgers)

2013 Sun (vs. UCLA)

Former Virginia Tech long snapper and receiver Shane Beamer is in his fourth season on the Hokies' coaching staff as the associate head coach and running backs coach after spending four seasons at the University of South Carolina.

In his first year back in Blacksburg, he provided mentorship to David Wilson, who broke the school's single-season rushing record and was named both an AP All-American and the ACC's Player of the Year and went on to be taken in the first round of the NFL Draft by the New York Giants. Last year, his group of running backs didn't fumble the ball in 350 combined attempts, marking the first time under head coach Frank Beamer's tenure that feat has happened.

Beamer coached several spots for the Gamecocks, including the spurs and strong safeties, as well as serving as the special teams coordinator in both 2009 and 2010. Beamer was also Carolina's recruiting coordinator, duties he took on following the conclusion of the 2008 regular season.

In 2009, Beamer's special team units recorded five blocked kicks, tying for the SEC lead and tying for the eighth-highest total in the nation. Beamer helped coach a defense that ranked third in the SEC and 15th in the country in total defense and second in the league and eighth in the land in passing defense.

Beamer's first class as the recruiting coordinator (2009) was ranked the nation's 12th-best class by both Rivals.com and Scout.com and the 2010 and 2011 recruiting classes were again ranked among the nation's top 25. Beamer was nominated for the 2009 Frank Broyles Assistant Coach of the Year award following the season.

Beamer joined the South Carolina staff in 2007, coaching the outside linebackers and serving as the co-coordinator of special teams in his first season in Columbia. He worked with the cornerbacks in his second campaign. That 2008 unit was one of the most productive on the field as they were part of a defensive squad that finished the regular season ranked second in the nation in pass defense and 13th in total defense.

Beamer went to South Carolina after spending the previous three seasons at Mississippi State University. He was hired by Sylvester Croom in January 2004 to coach the Bulldog cornerbacks under defensive coordinator Ellis Johnson. In his first two seasons at MSU he guided three defensive backs to Freshman All-SEC accolades. He made the move to running backs coach in the spring of 2006. He also served as the program's recruiting coordinator.

Beamer went to Mississippi State from the University of Tennessee, where he spent three seasons as a graduate assistant helping with the cornerbacks, coaching the place-kickers, punters and long snappers and assisting in all special teams areas.

He also oversaw game opponent scouting while at UT and earned a master's degree in sport science in December 2003.

Prior to joining the staff at Tennessee, Beamer worked one season (2000) as a graduate assistant at Georgia Tech, helping with the Yellow Jacket quarterbacks and wide receivers.

Beamer earned his bachelor's degree from Virginia Tech in 1999 and was the Hokies' starting long snapper for three seasons. He also contributed as a wide receiver. He played on four bowl teams and three Big East Conference championship squads.

He concluded his college playing career by helping the 1999 Hokies to a No. 2 final regularseason ranking and a berth in the national championship game played against Florida State in the Sugar Bowl.

Born in Charleston, S.C., Beamer is the son of longtime Virginia Tech head football coach Frank Beamer. He is married to the former Emily Gladney, a Starkville, Miss., native. The couple has two daughters, Sutton and Olivia, and a son, Hunter.



THE COACH MOOREHEAD FILE

PERSONAL

Born: 11/5/80, Aurora, Colo. Hometown: Deerfield. III.

EDUCATION

High School: Deerfield High School College: Illinois (2003)

PLAYING EXPERIENCE

University of Illinois (1999-02) Indianapolis Colts (2003-07)

COACHING EXPERIENCE

2009 New Mexico (graduate assistant)2010-12 Stanford (offensive assistant for wide receivers)

2013- Virginia Tech (wide receivers)

BOWL/PLAYOFF EXPERIENCE Player

1999 MicronPC (Illinois vs. Virginia)

2001 Sugar (Illinois vs. LSU)

2003 NFL Playoffs (AFC championship)

2004 NFL Playoffs (AFC semifinals)

2005 NFL Playoffs (AFC semifinals)2006 Super Bowl XLI (Indianapolis

Chicago)

vs. Chicago)

2007 NFL Playoffs (AFC semifinals)

Coach

2010 Orange (Stanford vs. Virginia Tech)

2011 Fiesta (Stanford vs. Oklahoma State)

2012 Rose (Stanford vs. Wisconsin)

2013 Sun (vs. UCLA)

Former Illinois standout and Super Bowl champion Aaron Moorehead is in his second season on the Virginia Tech coaching staff after spending the previous three seasons as an offensive assistant at Stanford.

Handed a young and inexperienced group when he arrived in 2013, Moorehead worked tirelessly to turn the group into one that could be counted on for big plays. Joshua Stanford, Willie Byrn and Demitri Knowles became the first trio in program history to each record 40 or more receptions in a season. Byrn finished with 51 catches, tied for the fifth-most in program history, and Stanford was named a freshman All-American.

At Stanford, Moorehead worked with the wide receivers, helping coach a team to three-straight BCS games, including wins in the Orange and Rose Bowls. Under his tutelage, the duo of Doug Baldwin and Ryan Whalen combined for 99 catches for 1,296 yards and 10 touchdowns in 2010, leading to NFL roster spots for both. Additionally, Chris Owusu was picked up by the Tampa Bay Buccaneers in 2012 following his senior season at Stanford and Drew Terrell was second on the team in touchdowns catches in 2012 for the Cardinal.

Prior to his time at Stanford, Moorehead spent the 2009 season as a graduate assistant coach at

the University of New Mexico, where he worked with the wide receivers.


Following his collegiate career at Illinois, Moorehead spent five seasons (2003-07) in the NFL with the Indianapolis Colts, including an appearance in Super Bowl XLI when the Colts beat the Chicago Bears. In five seasons with the Colts, Moorehead appeared in 36 games, including one start, catching 31 passes for 330 yards and one touchdown.

Moorehead's father, Emery, played 12 seasons (1977-88) in the NFL with the New York Giants, Denver Broncos and Chicago Bears and was part of the Bears Super Bowl-winning team following the 1985 season. The Mooreheads are the only father-son combination to play in, and win, a Super Bowl.

A four-year letterwinner at Illinois from 1999-2002, Moorehead caught 85 passes for 1,293 yards and nine touchdowns.

A native of Deerfield, III., Moorehead attended Deerfield High School where he participated in football, baseball and track, finishing fourth in the state 110-meter high hurdles as a senior. He is the cousin of Brad Daugherty, the former North Carolina and NBA standout.

Aedia



COACHING EXPERIENCE

1992-93 Auburn (graduate assistant)

1994-00 Appalachian State (offensive line)

2001-02 Cincinnati (offensive line) 2003-06 LSU (offensive line)

2007-09 Georgia (offensive line)

Georgia (offfensive line/running 2010 game coordinator)

2011-12 Texas (offensive line)

2013 Texas (asst. head coach/

offensive line)

2014-Virginia Tech (offensive line)

BOWL/PLAYOFF EXPERIENCE Player

1983 Sugar (Auburn vs. Michigan)

1984 Liberty (Auburn vs. Arkansas)

1985 Cotton (Auburn vs. Texas A&M)

1986 Citrus (Auburn vs. Southern Cal)

1987 Sugar (Auburn vs. Syracuse)

2000 NFL Playoffs (AFC divisional playoffs)

Coach

1994 Division I-AA Playoffs (ASU, quarterfinals)

1995 Division I-AA Playoffs

(ASU, quarterfinals)

1998 Division I-AA Playoffs

(ASU, quarterfinals)

1999 Division I-AA Playoffs

(ASU, first round) 2000 Division I-AA Playoffs (ASU, semifinals)

2001 Motor City (Cincinnati vs. Toledo)

2002 New Orleans (Cincinnati

vs. North Texas)

2003 Sugar (LSU vs. Oklahoma)

national championship team

2004 Capital One (LSU vs. lowa)

2005 Peach (LSU vs. Miami) 2006 Sugar (LSU vs. Notre Dame)

2007 Sugar (Georgia vs. Hawaii)

2008 Capital One (Georgia

vs. Michigan State) 2009 Independence (Georgia

vs. Texas A&M)

Liberty (Georgia vs. UCF)

2011

Holiday (Texas vs. Cal) Alamo (Texas vs. Oregon State) 2012

Alamo (Texas vs. Oregon)

Stacy Searels, the former offensive line coach at Texas, Georgia and LSU, and an All-America offensive lineman as a player at Auburn, was named the offensive line coach at Virginia Tech in January, 2014. Just prior to the 2012 Alamo Bowl, Searels was promoted to assistant head coach for the Longhorns.

In 2013, his final season in Austin, Searels' line enabled the Longhorns to finish 36th in the country in rushing offense and 17th in sacks allowed per game. In 2012, the offensive line, which was without a senior starter, allowed the opposition to post just 4.1 tackles for loss per game, which ranked tied for third in the country.

During his first season at Texas, Searels helped the Longhorns rank 21st nationally and third in the Big 12 with 210.4 rushing yards per game.

Searels joined the Longhorns after coaching the offensive line at Georgia for four seasons (2007-10). He added the duties of running game coordinator in 2009. During his time in Athens, the Bulldogs ranked in the top 25 in the nation in fewest sacks allowed three times, including ranking sixth and leading the SEC in 2009 with just 12.

Searels arrived at Georgia in January 2007, after serving four years coaching the offensive line at LSU from 2003-06. During that time, the Tigers won a National Championship (2003), a SEC Championship (2003), and two SEC West titles (2003 and 2005), while compiling a 44-8 record.

Searels made a habit of producing All-America linemen for LSU. He coached two first-team All-Americans in Stephen Peterman and Rimington Award winner Ben Wilkerson and a second-team All-America selection in Andrew Whitworth. Five of his Tigers' linemen earned spots on NFL rosters.

Searels joined the staff at LSU after a two-year stint as offensive line coach at Cincinnati. Prior to joining Cincinnati, Searels served as an assistant coach at Appalachian State from 1994-2000, helping the I-AA Mountaineers to five playoff appearances and a pair of Southern Conference titles. While at Appalachian State, Searels was presented with the NCAA Award of Valor, recognizing him for his act of courage following a head-on collision involving a van carrying members of the Mountaineers' football team and support staff on Sept. 30, 2000.

Searels got his start in coaching as a graduate assistant at Auburn in 1992, working with a Tigers squad that posted a perfect 11-0 mark in 1993.

A three-year starter on the offensive line at Auburn, Searels earned first-team All-America honors from both The Associated Press and Football News as a senior in 1987. He blocked for Heisman Trophy winner Bo Jackson in 1985 and All-American Brent Fullwood in 1986 before becoming a fourth-round draft pick by the San Diego Chargers in 1988. He played two seasons with the Chargers before moving to the Miami Dolphins in 1990, where they made the playoffs that season. He ended his professional career in 1991 with the New York/New Jersey Knights of the World League of American Football.

A native of Trion, Ga., Searels graduated from Auburn with a degree in marketing and transportation in 1990. He added a master's degree in higher education administration from Auburn in 1995.

Searels is married to the former Patricia Hale, and they have two daughters, Taylor and Savannah.



High School: Clifton Forge High School College: James Madison University (1986) Postgraduate: Virginia Tech (1992)

COACHING EXPERIENCE

1986-88 Lexington High School Patrick Henry High School 1989 1990-91 Virginia Tech (graduate assistant)

1992 Virginia Tech

(director of sports programs)

Virginia Tech (tight ends/ 1993 assistant offensive line)

1994-97 Virginia Tech (tight ends/ assistant offensive line/ recruiting coordinator)

1998-00 Virginia Tech (offensive line/ recruiting coordinator)

2001 Virginia Tech (assistant head coach/OL/recruiting)

2002-05 Virginia Tech (offensive coordinator/offensive line)

2006-10 Virginia Tech (offensive coordinator/tight ends)

2011-12 Virginia Tech (offensive coordinator/tight ends/tackles)

Virginia Tech (recruiting 2013coordinator/tight ends)

BOWL EXPERIENCE

Coach

1993 Independence (vs. Indiana)

1994 Gator (vs. Tennessee) 1995 Sugar (vs. Texas)

1996 Orange (vs. Nebraska) 1997 Gator (vs. North Carolina)

1998 Music City (vs. Alabama)

1999 Sugar (vs. Florida State)

2000

Gator (vs. Clemson) Gator (vs. Florida State) 2001

2002 San Francisco (vs. Air Force)

Insight (vs. California) 2003

Sugar (vs. Auburn) 2004 2005

Gator (vs. Louisville)

2006 Chick-fil-A (vs. Georgia)

2007 Orange (vs. Kansas)

Orange (vs. Cincinnati) 2008 Chick-fil-A (vs. Tennessee) 2009

2010 Orange (vs. Stanford)

2011 Sugar (vs. Michigan) Russell Athletic (vs. Rutgers) 2012

Sun (vs. UCLA)

Bryan Stinespring, an integral member of the Virginia Tech staff as both a coach and recruiter, is in his second season as recruiting coordinator at Virginia Tech while also overseeing the tight ends.

Stinespring was Tech's offensive coordinator from December 2001 through the end of the 2012 season.

The 2014 season marks Stinespring's 22nd year as a full-time coach on Frank Beamer's staff at Tech. In 2006, he returned to coaching the tight ends after eight seasons as the offensive line coach.

After losing a reliable veteran in the preseason last year to a season-ending injury, Stinespring took a raw true freshman in Kalvin Cline and made him into a receving threat as he finished the season with 26 receptions, tied for the second-most under head coach Frank Beamer for a tight end.

During his time as the offensive line coach, one of Stinespring's star pupils, center Jake Grove, won the 2003 Rimington Trophy and became the university's third unanimous All-American. He was the first center taken in the 2004 NFL Draft.

In 2011, junior tailback David Wilson broke the school's single-season rushing record en route to ACC Player of the Year honors and becoming an NFL first-round draft pick. His offense also featured the top two receivers in school history and Jacobs Blocking Trophy recipient Blake DeChristopher at tackle.

In 2010, Stinespring's offense flourished and was led by ACC Player of the Year Tyrod Taylor who quarterbacked the Hokies to an ACC title. In 2009, Ryan Williams led a rushing offense that ranked 14th in the country; and, in 2007, Stinespring had four players from his offense taken in the NFL Draft, including offensive tackle Duane Brown in the first round. In 2005, three of his linemen were named to the All-ACC team with two of them earning first-team honors.

Stinespring took over the offensive line duties in the spring of 1998 and helped mold Tech's young line into a unit that showed steady improvement during the '98 season. Two members of that line - tackle Derek Smith and guard Dwight Vick went on to sign with NFL teams.

In 1999 and 2000, the offensive line helped clear the way as the Hokies set new BIG EAST rushing marks in back-to-back seasons. Center Keith Short, guard Matt Lehr and tackle Dave Kadela all earned second-team All-BIG EAST honors in '99. Lehr repeated as a second-team pick in 2000, while Kadela moved to first team. In 2002, tackle Anthony Davis earned all-conference honors as the offensive front cleared the way for record-setting tailbacks Lee Suggs and Kevin Jones, who combined for over 2,100 yards.

Prior to taking over the O-line duties, Stinespring coached Tech's tight ends and assisted with the offensive line for five seasons. He was the Hokies' recruiting coordinator for eight years (1994-2001) and continues to be instrumental in helping attract top high school talent to campus. In 2001, he served as Tech's assistant head coach along with his other duties.

Stinespring initially joined the Tech staff in 1990 as a graduate assistant coach and spent two seasons in that capacity helping with the offensive line. After serving as the director of sports programs in 1992, he was elevated to a full-time coaching position prior to the 1993

A native of Clifton Forge, Va., Stinespring was a walk-on player for James Madison University in the early 1980s. He is married to the former Shelley Franklin of Richmond, Va. Bryan and Shelley have a son, Daniel, twin daughters, Caroline and Olivia, and another daughter, Ella.

TECH DEFENSE

"I really thought, as a defense, we made strides in a lot of areas and at a lot of positions coming out of spring practice. We had a lot of holes to fill defensively (going into spring practice). We got to replace five of our front six. They were all playmakers. Our first-line guys have really come along, and I'm pleased with them. I feel real good about where we've come from. I think we're faster than what we were a year ago. We're not as deep in some spots, but may be a little bit more athletic. Sometimes, the greatest teacher is that experience. I'm sure there will be some growing pains as we gain experience, but as far as ability, I like where we are right now."

Bud Foster

Defensive Coordinator and Inside Linebackers Coach





Hometown: Nokomis, III. Wife: former Jacqueline Travis Children: Amy, Grant, Hillary

EDUCATION

High School: Nokomis High School College: Murray State University (1981)

PLAYING EXPERIENCE

Murray State (1977-80)

COACHING EXPERIENCE

1981-82 Murray State (graduate assistant) 1983-85 Murray State (outside linebackers) 1986 Murray State (linebackers/ special teams)

1987 Virginia Tech (inside linebackers) 1988-92 Virginia Tech (outside linebackers)

1993 Virginia Tech (linebackers/

special teams)

1994 Virginia Tech (inside backers/

special teams)

1995 Virginia Tech (co-defensive coordinator/inside linebackers)

Virginia Tech (defensive

1996coordinator/inside linebackers)

BOWL/PLAYOFF EXPERIENCE

Player

1979 Division I-AA Playoffs (Murray State, semifinals)

Coach

Division I-AA Playoffs 1986 (Murray State, quarterfinals)

1993 Independence (vs. Indiana)

Gator (vs. Tennessee) 1994

1995 Sugar (vs. Texas)

1996 Orange (vs. Nebraska)

1997 Gator (vs. North Carolina) 1998

Music City (vs. Alabama) 1999 Sugar (vs. Florida State)

2000 Gator (vs. Clemson)

2001

Gator (vs. Florida State)

2002 San Francisco (vs. Air Force)

2003 Insight (vs. California)

2004 Sugar (vs. Auburn) 2005 Gator (vs. Louisville)

2006 Chick-fil-A (vs. Georgia)

2007 Orange (vs. Kansas)

2008 Orange (vs. Cincinnati)

2009 Chick-fil-A (vs. Tennessee)

2010 Orange (vs. Stanford) Sugar (vs. Michigan)

2012 Russell Athletic (vs. Rutgers)

Sun (vs. UCLA)

Regarded as one of the top defensive minds in the game, Bud Foster is in his 28th season at Virginia Tech. The 2006 Broyles Award winner has helped mold nationally ranked defenses on a yearly basis during his 19 years as a coordinator.

Foster, who was a finalist three previous times (1999, 2001, 2005) for the award given to the nation's top assistant football coach, has gained a well-deserved reputation as one of the nation's most respected defensive coaches while serving on Frank Beamer's football staff at Tech.

Foster's 2013 unit was one of his best team units, finishing fourth in the country in total defense and finishing in the top 15 of six other major team categories. A pair of All-Americans and the league's defensive rookie of the year helped lead a unit that placed eight players on one of the two All-ACC teams.

After an off year by Foster's standards in 2010, the Hokies roared back to form in 2011 despite starting nine freshmen or sophomores for most of the season after injuries claimed three starters for the year. His defense finished seventh in the country in scoring defense and 10th in total defense. The 2012 squad finished the season strong, placing 14th in pass efficiency defense and 18th in total defense.

In 2008, despite losing seven starters to NFL camps from the 2007 team, his young and inexperienced group finished seventh in the nation in total defense and in the top 20 of five other categories. In 2009, his group rounded into form late and finished 12th in the country in total defense and was led by All-American Cody Grimm. His young group led the nation in 2010 in turnover margin and tied for second in the country in passes intercepted (23) with All-American Jayron Hosley leading the way as the Hokies claimed another ACC title.

The 2007 group was also among the nation's elite, featuring a pair of first-team All-Americans in Brandon Flowers and Xavier Adibi, along with six all-conference selections.

The 2006 unit led the nation in total defense for the second straight year. The unit also led the nation in passing and scoring defense. The 2005 squad led the country in total defense

and ranked among the top three teams in three other categories. It produced two first-team All-Americans along with four all-conference players. Tech's 2004 defense ranked in the top five nationally in total defense, pass defense, scoring defense, interceptions and turnovers gained.

After helping Tech to the national championship game in 1999, Foster was recognized as the 2000 Division I-A Defensive Coordinator of the Year by American Football Coach magazine. Tech's 1999 defensive unit led Division I-A in scoring defense and ranked third in two other categories.

Following numerous seasons, Foster has been pursued by big-time programs for their defensive coordinator position, but he has opted to continue his long-standing football association with Beamer. That association dates back to 1979 when Foster was a strong safety and defensive end at Murray State and Beamer was the defensive coordinator. Foster began his coaching career as a graduate assistant at MSU in 1981, Beamer's first season as the head coach.

Since coming to Tech in 1987, Foster has worn several coaching hats. He coached the inside linebackers for one year in 1987, then tutored the outside linebackers for the next five seasons. Foster assumed responsibility for both sets of linebackers prior to the 1993 season and also took over special teams coaching that year. The following year, he coached the inside linebackers and special teams. Foster assumed the position of co-defensive coordinator in 1995 and took over as the sole defensive coordinator in '96. The inside linebackers continue to be his primary responsibility.

A 1981 graduate of Murray State, Foster was an outstanding strong safety and outside linebacker from 1977 to 1980. After two years as a graduate assistant at his alma mater, Foster was elevated to a full-time staff position. The Nokomis, Ill., native coached outside linebackers for three seasons before taking over the inside and outside linebackers in 1986. He also served as MSU's recruiting coordinator and worked with special

Foster and his wife Jacqueline have three children: Amy Porter, Grant and Hillary. Daughter Amy has a 6-year-old daughter, Jaiden Olivia.

For more information on Virginia Tech's defense under Bud Foster, see page 143



THE COACH BROWN FILE

PERSONAL

Born: 3/15/75, Englewood, N.J. Hometown: Lynchburg, Va.

EDUCATION

High School: E.C. Glass High School College: Virginia Tech (1997) Postgraduate: Virginia Tech (2007)

PLAYING EXPERIENCE

Virginia Tech (1993-96) Baltimore Ravens (1997-2004)

COACHING EXPERIENCE

2005 Cologne [NFL-E] (linebackers)
2006-07 Frankfurt [NFL-E] (defensive line)
2006-07 Virginia Tech (graduate assistant)
2008-10 Calgary [CFL] (defensive line)
2011- Virginia Tech (outside linebackers)

BOWL/PLAYOFF EXPERIENCE

Player

1993 Independence (vs. Indiana)

1994 Gator (vs. Tennessee)

1995 Sugar (vs. Texas)

1996 Orange (vs. Nebraska)

2000 Super Bowl XXXV (Baltimore vs. NYG)

2001 NFL Playoffs (AFC semifnals)

2003 NFL Playoffs (AFC semifinals)

Coach

2006 NFL-Europe World Bowl champions

2007 NFL-Europe World Bowl

2008 CFL Grey Cup champions

2009 CFL Playoffs (conference semifinals)

2010 CFL Playoffs (conference semifinals)

2011 Sugar (vs. Michigan)

2012 Russell Athletic (vs. Rutgers)

2013 Sun (vs. UCLA)

Former Virginia Tech All-American and Tech Sports Hall of Fame member Cornell Brown is in his fourth season on the Hokies' coaching staff, working with the outside linebackers and helping out with the defensive ends.

Last season, in limited action, Josh Trimble started five games at outside linebacker and recorded 20 tackles and a sack for a defense that finished fourth nationally in total defense and in the top15 of six other major team categories.

The Lynchburg, Va., native joined the coaching ranks in 2005 as a coaching assistant working with linebackers for the Cologne Centurions in the NFL-Europe League. Brown became a full time defensive line coach for the Frankfurt Galaxy the following year and helped the team to back-to-back World Bowl appearances, winning the league title in 2006. While coaching the defensive line, he helped develop free-agent tackle Remi Ayodele of the Super Bowl Champion New Orleans Saints.

NFL-Europe's schedule allowed Brown to also work as a graduate assistant coach at Virginia Tech during the Hokies' 2006 and 2007 seasons. He helped develop defensive units that led the nation in total defense and scoring defense in '06 and were ranked third and fourth, respectively, in those categories in 2007. He had a helping hand in developing draft choices Chris Ellis, Carlton

Powell and Jason Worilds.

Brown attended Virginia Tech and played defensive end from 1993 through 1996, helping the Hokies to a bowl game each season.

Brown became the first Virginia Tech football player to gain consensus All-America honors as a junior when he was named to five first teams in 1995. Brown was a first-team A-A pick by AP, UPI, the Football Writers Association, The Sporting News and Football News. He finished the year with 103 total tackles, including a BIG EAST-leading 14 sacks.

He was selected National Defensive Player of the Year by Football News and was one of five finalists for the Defensive Player of the Year. In 1996, Brown missed three games, but still earned first-team honors from Walter Camp and secondteam recognition from AP. He posted eight sacks, five other tackles behind the line, 19 quarterback hurries and 58 total tackles during the '96 season.

Brown had his Tech jersey retired on Nov. 20, 2002, during the West Virginia game. He was also inducted into the Virginia Sports Hall of Fame in April of 2013.

A sixth-round draft pick of the Baltimore Ravens, Brown played seven seasons in the NFL and was a member of the Ravens' Super Bowl XXXV championship team.



THE COACH GRAY FILE

PERSONAL

Born: 3/18/74, Lakeland, Fla. Hometown: Lakeland, Fla. Children: Tori

EDUCATION

High School: Kathleen High School College: Virginia Tech (1996)

PLAYING EXPERIENCE

Virginia Tech (1992-96) Minnesota Vikings (1997-1999)

COACHING EXPERIENCE

2000-02 Maine (defensive backs) 2002-04 Connecticut (defensive backs)

2004-05 Chicago Bears

(assistant defensive backs)

2006-12 Virginia Tech

(defensive secondary)

2013- Virginia Tech

(defensive secondary/ passing game coordinator)

BOWL/PLAYOFF EXPERIENCE

Player

1993 Independence (vs. Indiana)

1994 Gator (vs. Tennessee)

1995 Sugar (vs. Texas)

1996 Orange (vs. Nebraska)

1997 NFL Playoffs (NFC Wild Card)

1998 NFL Playoffs

(NFC Wild Championship)

1999 NFL Playoffs (NFC semifinals)

Coach

2001 Division I-AA Playoffs

(Maine, quarterfinals)

2005 NFL Playoffs (NFC semifinals)

2006 Chick-fil-A (vs. Georgia)

2007 Orange (vs. Kansas)

2008 Orange (vs. Cincinnati)

2009 Chick-fil-A (vs. Tennessee)

2010 Orange (vs. Stanford)2011 Sugar (vs. Michigan)

2012 Russell Athletic (vs. Rutgers)

2013 Sun (vs. UCLA)

Former Virginia Tech defensive standout and NFL product Torrian Gray, who is in his ninth season as the Hokies' defensive secondary coach and second season as the passing game coordinator, has made a big impact on Tech's defense.

The 2013 season may have been Gray's finest as he relied on a pair of true freshman for most of the season as his seniors were sidelined with injuries. The duo of Kendall Fuller and Brandon Facyson combined for 11 interceptions and finished first and second, respectively, in the ACC Defensive Rookie of the Year voting. Despite missing almost all of the final five games, Kyle Fuller was named a second-team All-American and helped lead a group that finished fifth nationally in pass efficiency defense, sixth in interceptions and eighth in passing defense. Kyle Fuller was the 14th overall pick in the 2014 NFL Draft by the Chicago Bears and Antone Exum was selected in the sixth round by Minnesota.

In 2011, all four members of his secondary made the All-ACC squad. That secondary helped Tech finish 14th in the country in pass efficiency defense and tied for 18th nationally in passes intercepted. Kyle Fuller led the team with 14.5 tackles for loss and the secondary combined for 10 of Tech's 16 picks. In 2012, the secondary helped pace a defense that finished 14th in pass efficiency defense once again and 24th in passing defense.

In 2010, the defense – led by first-team All-American Jayron Hosley – finished tied for second in the country in passes intercepted. Hosley led the nation with nine picks and combined with Rashad Carmichael for 13 total interceptions, the most in the nation for a cornerback combo. Carmichael went on to be drafted by the Houston Texans in 2011 and Hosley was taken by the New York Giants in the third round of the 2012 Draft.

His 2009 group finished 11th in the country in pass defense and eighth in pass efficiency defense and was led by eventual NFL Pro Bowler Kam Chancellor. In 2008, led by All-American Victor Harris, Gray's secondary was ranked among the nation's leaders in pass defense (129.1 ypg) and interceptions (20).

In 2007, Gray oversaw a pass efficiency defense ranked fifth in the country, led by three All-ACC performers in Harris, Brandon Flowers and D.J. Parker. Flowers thrived under Gray, earning All-America honors for the second time, including first-team honors en route to becoming a second-round pick in the NFL Draft. In 2006, Gray led a secondary that ranked as the nation's No. 1 pass defense and the No. 2 team in pass efficiency defense.

Prior to coming to Blacksburg, Gray spent the previous two seasons as assistant defensive backs coach with the NFL's Chicago Bears. During the 2005 season, the Bears ranked fifth in the NFL in passing defense and finished tied for second in interceptions (24) as defensive backs Nathan Vasher and Mike Brown were both elected to the Pro Bowl.

Gray began his coaching career at the University of Maine, serving as defensive backs coach for two seasons (2000-01). Gray spent the 2002 and 2003 seasons as defensive backs coach at the University of Connecticut.

During his playing career at Virginia Tech (1992-96), Gray helped the Hokies to four consecutive bowls for the first time in school history. He played on 97 percent of the Hokies' defensive plays over his last three seasons, starting at rover in 1994 and '95, and handling the starting free safety duties in 1996.

Gray was named All-BIG EAST all three seasons and helped Tech to conference championships his last two years. He shared the team lead in interceptions in both 1993 and 1994 and was named the Hokies' Outstanding Defensive Back in 1996. Gray earned a bachelor's degree in consumer studies from Tech.

He was drafted in the second round of the 1997 NFL Draft (49th overall) by the Minnesota Vikings. He started five games as a rookie, including two playoff contests. He contributed as a starter in the nickel package and as a special teams player before retiring in the spring of 2000 due to a knee injury. The Vikings advanced to the playoffs in each of his three seasons.

A native of Lakeland, Fla., Gray has a daughter, Tori



PERSONAL

Born: 5/4/64, Nashville, Tenn. Hometown: DeLand, Fla. Wife: former Andrea Wilder Children: Kendell, Eric

EDUCATION

High School: DeLand High School College: Murray State University (1987) Postgraduate: Virginia Tech (1989)

PLAYING EXPERIENCE

Murray State (1983-86)

COACHING EXPERIENCE

2013- Virginia Tech (defensive line/ running game coordinator)

BOWL/PLAYOFF EXPERIENCE Player

1986 Division I-AA Playoffs (Murray State)

Coach

1995 Division I-AA Playoffs (Murray State)

1996 Orange (vs. Nebraska)

1997 Gator (vs. North Carolina)

1998 Music City (vs. Alabama)

1999 Sugar (vs. Florida State)

2000 Gator (vs. Clemson)

2001 Gator (vs. Florida State)

2002 San Francisco (vs. Air Force)

2003 Insight (vs. California)

2004 Sugar (vs. Auburn)

2005 Gator (vs. Louisville)

2006 Chick-fil-A (vs. Georgia)

2007 Orange (vs. Kansas)

2008 Orange (vs. Cincinnati)

2009 Chick-fil-A (vs. Tennessee)

2010 Orange (vs. Stanford)

2011 Sugar (vs. Michigan)

2012 Russell Athletic (vs. Rutgers)

2013 Sun (vs. UCLA)

Charley Wiles, a former All-America player for Frank Beamer at Murray State, has produced five All-Americans of his own since joining Beamer's Virginia Tech staff as defensive line coach in 1996. Last year, he added the title of running game coordinator for a defense that has been stout against the rush, finishing in the top 30 nationally the past three seasons.

Among the top players Wiles has helped develop during his 19 seasons directing the Tech line are ends Corey Moore and Cornell Brown.

In 2012, he started four underclassmen for the most part along the line, and that group played a big part in finishing 19th in the country in sacks per game and tied for ninth in tackles for loss per game. Last year, tackle Derrick Hopkins earned All-America honors and helped lead a group that finished 10th nationally in rushing defense, seventh in sacks and 15th in tackles for loss.

In 1999, Moore won the Mike Fox/Bronko Nagurski Award as the nation's best defensive player and the Lombardi Award as the best lineman. He also became Tech's second unanimous All-American and was chosen the BIG EAST Defensive Player of the Year two consecutive years. Brown was a two-time All-America pick, taking consensus honors as a junior in 1995 when he was named the National Defensive Player of the Year by Football News and the BIG EAST Defensive Player of the Year.

In 2005, Wiles helped mold end Darryl Tapp into a first-team All-America selection, a first-team All-ACC selection, and a Hendricks and Lott Awards finalist. Tapp now plays on Sundays for the Detroit Lions.

Wiles also coached John Engelberger, who was named to the second team on The Associated Press All-America team, and tackle David Pugh, who was a third-team All-America pick by The Sporting News. In 2008, end Chris Ellis and tackle Carlton Powell were both taken in the NFL Draft. In 2009, Jason Worilds flourished under his guidance and was drafted in the second round

by the Pittsburgh Steelers. Two other players also signed NFL free agent deals.

In all, 22 of Wiles' players have won all-conference honors, including Tapp, who was a first-team All-ACC pick during each of the Hokies' first two seasons in the league. In 2013, eall four starting linemen made one of the two All-ACC squads.

During the 1999 season, Wiles coached a veteran line which he helped mold into what The Sporting News rated as the best Division I-A defensive line in the college ranks prior to the season. That line helped the Hokies finish first in the nation in scoring defense and third in rushing defense and total defense. Tech's 2001 defensive line was rated as the fourth-best in Division I-A by The Sporting News.

Wiles is on his second tour of duty at Tech. He originally joined Beamer's Tech staff as a graduate assistant in 1987 and worked in that capacity for two years. Wiles first had a player-coach relationship with Beamer, when Beamer was the head man at Murray State. Wiles won Kodak Division I-AA All-America honors as an offensive lineman in 1986.

When he left Tech after the 1988 season, Wiles spent a year on the staff at East Tennessee State. He then returned to Murray State for a six-year coaching tenure, winding up as the Racers' co-defensive coordinator. In 1995, he helped coach the Racers to an 11-0 regular-season mark and a berth in the NCAA Division I-AA playoffs. Wiles also served as MSU's recruiting coordinator, helping land many of the Racers' top players.

When Wiles rejoined Beamer at Tech in 1996, he fulfilled a goal he had set during his first stint in Blacksburg. The Hokies have competed in bowl games during each season since he rejoined the staff.

A native of DeLand, Fla., and a three-sport star at DeLand High School, Wiles is married to the former Andrea Wilder of Booneville, Ind. They have a daughter, Kendell, and a son, Eric.

Media

DR. JOHN BALLEIN

ASSOCIATE ATHLETICS DIRECTOR FOR FOOTBALL OPERATIONS

The Virginia Tech athletics department could choose no better person to head up football operations than associate athletics director for football operations Dr. John Ballein, whose rich history with the university makes him the perfect person for the job. Ballein, who received his doctorate of education from Virginia Tech in 2006 and worked on Coach Frank Beamer's first Virginia Tech staff in 1987 as a graduate assistant coach, handles all administrative and operational duties dealing with the football program and is considered Coach Beamer's right-hand man.

Ballein served as departmental recruiting coordinator prior to being promoted to assistant director of athletics for football operations in 1996 and, in 2000, received another promotion to his current position for his excellent work throughout the years with Tech football.

A native of Bentleyville, Pa., Ballein's accomplishments as a multifaceted athlete at Bentworth High School in football, baseball and wrestling, led to his 2013 induction into the Pennsylvania Sports Hall of Fame (Washington-Greene Chapter). Ballein excelled at football

where he starred on the defensive side of the ball, setting several Bearcats records, including single-game tackles, single-season tackles and most points earned on defense for tackles, assists and interceptions. Ballein was named Bentworth's Outstanding Defensive Player, and was a Tri-County all-star and the winner of the Paul Silver All-Around Athlete of the Year award in 1979.

Ballein went on to play linebacker at Indiana University of Pennsylvania, where he graduated with a degree in health and physical education in 1983. He later earned his master's in education from Old Dominion University in 1987. In 1983-84, Ballein served as a teacher and a football coach at Woodrow Wilson High School in Portsmouth, Va., and then at Western Branch High in Chesapeake, Va., in 1985-86.

What makes Ballein so important is the rapport he has with all the players. His office, adjacent to Coach Beamer's, is a preferred hangout for the players, and he is one of the most beloved and respected members of the staff.

"It can be intimidating making the transition from high school to college," said former Hokie



cornerback and 2014 first-round NFL Draft pick Kyle Fuller. "But something my brother [Vincent] told me stuck with me. He said that if I had any issues, whether it was football-related, academics, private life or if I simply just needed somebody to talk to, find John Ballein. I promise you that I was in his office more than once. The players respect John because they know he cares, and that he wants what's best for them as people. My brother Kendall is still in the program, and now that I'm gone, I told him that if he had any concerns at all, find John Ballein!"

Ballein is married to the former Stephanie Green, a Hokie basketball player in her undergraduate days, now the senior woman administrator/associate athletics director at Radford University. They have two daughters, Jordan Gray, 18, and Jalyn Ann, 16.



John Ballein pictured with his wife, Stephanie, and daughters Jalyn (I) and Jordan.

FOOTBALL SUPPORT STAFF



BRUCE GARNES DEPUTY DIRECTOR OF FOOTBALL OPERATIONS

Bruce Garnes, a 1994 graduate of Virginia Tech, is in his 16th year assisting with operations for the Hokies' football

office and his third as deputy director.

For 15 years, he has served as the liaison between the academic community and football and has helped the Hokies with their recruiting efforts. Garnes also assists Dr. John Ballein, the associate athletics director for football operations, with Tech's coaching clinics.

A native of Martinsville, Va., Garnes graduated from Tech with a bachelor's degree in sport management. He received a master's at Tech in counseling education in 1996.

A 1989 graduate of Magna Vista High School in Ridgeway, Va., Garnes, 43, was married to the former Ashleigh Waddle this past summer and enjoys golf, jogging and watching all Virginia Tech athletic teams compete.



Dave Gittings Team Chaplain




Diana ClarkExecutive Secretary
To Coach Beamer



Lisa Marie Administrative Assistant



Kristie Verniel
Administrative
Assistant



GRADUATE ASSISTANT COACHES



Justin King



Greg Nosal



Joe Perri



Drew Terrell

VIDEOGRAPHY

GIVING COACHES AND PLAYERS AN EDGE IN PREPARATION

To help prepare athletes for game day, the video office equips Hokie football players and coaches with everything required to scout opponents and to improve personal performance.

Virginia Tech's XOS Technology, a system also utilized by NFL teams, gives the coaching staff a wealth of information at its disposal in a matter of seconds. The department gathers video of Tech practices and games in addition to opponent footage and labels every play in terms of down, distance, formation, protection and end result. This information is matched with video and then entered into a computer database accessible to coaches and players at any time.

"Players at this level have to realize that there is a lot more involved than just playing the game," Tech defensive coordinator Bud Foster said. "(The XOS Technology) has been a great tool. Besides the quality, it's right there at your fingertips."

Every meeting room is equipped with high-definition laptops and projectors to provide the best quality video for the team. Each meeting room is connected to the computer database, giving coaches and players 24-hour, easy access to information. All of the coaches' offices are also equipped with computers, so that each member of the staff can instantaneously pull up footage of any scenario. In addition to the video provided in the meeting rooms, the players and coaches also have access to video of practice, teaching tapes and opponent games via iPads, which allows them to study video anytime and anywhere.

"The greatest teaching tool is the ability to show someone what they're doing, right or wrong," head coach Frank Beamer said. "With our video equipment, we can do that quickly. The ease with which we can do these things and the way we can put certain plays and scenarios together makes us more efficient in preparing for games on Saturday."

The video staff is also responsible for the stadium video display, HokieVision, which was installed in 2013, replacing a 13-year-old structure in the north end zone of Lane Stadium. Complete with a new Daktronics line array sound system, this true 19mm 1080i high-definition Panasonic video board measures 45-by-95 feet with a video board that takes up approximately 4,275 square feet to make it the 11th-largest video board for an on-campus stadium.

A production studio with state-of-the-art equipment was built in Merryman Athletic Center for the use of the staff to run the video board in Lane Stadium, plus the two boards in Cassell Coliseum

The video staff can use the LED display for on-field presentations, graduation ceremonies and other stadium events.





The video display in Lane Stadium is operated from a production studio in Merryman Athletic Center.

VIDEOGRAPHY STAFF



Tom BoothDirector of Video Operations



Jed Castro *Producer*



Brian WallsProducer



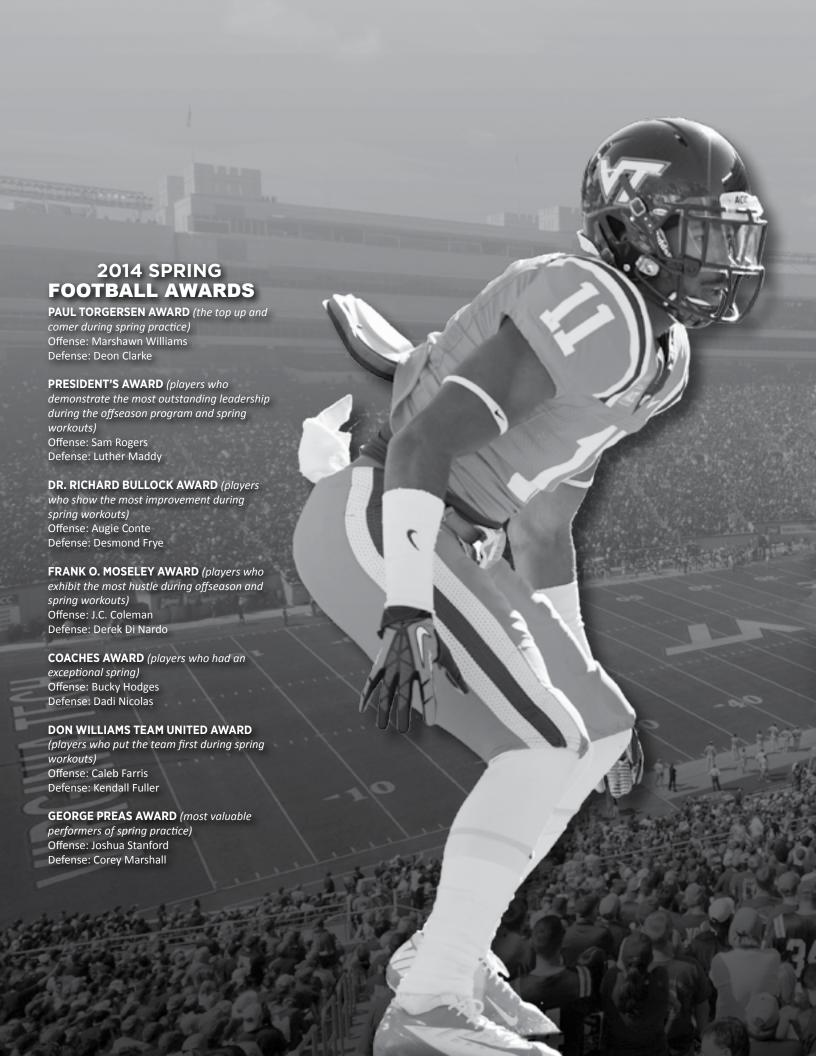
Megan Caligiuri Graphic Artist

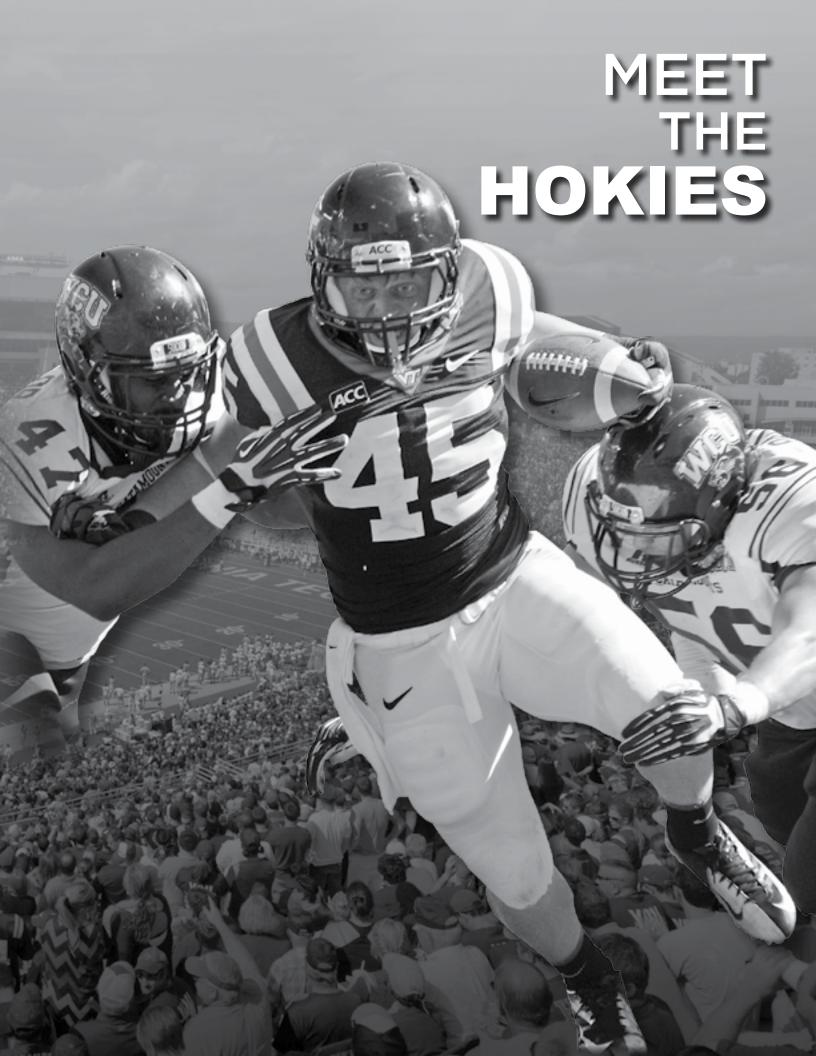


Chris Bullard Live Event and Video Editor

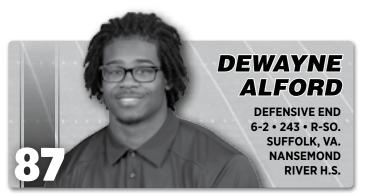
hokiesports.com

35





PLAYER **PROFILES**




2013-14: Played in all 13 games ... Logged eight offensive snaps, 19 defensive snaps and 119 special teams plays, making one tackle ... Was in on 13 special teams plays in the season opener against Alabama ... Saw action on defense and on special teams against Western Carolina ... Was in on special teams at East Carolina ... Made a tackle while in on 12 special teams plays against Marshall, and eight at Georgia Tech ... Saw action on offense and on special teams in the win over North Carolina ... Was in on 20 special teams plays against Pittsburgh ... Saw action on special teams against Duke, at Boston College and at Miami ... Was in on special teams against Maryland and at Virginia ... Was in briefly on defense and in for 14 snaps on special teams in the Sun Bowl ... Posted a career-best 460-pound front squat and a 340-pound power clean in spring max testing.

2012-13: Worked at defensive end while redshirting ... Posted a 360-pound bench press, a 365-pound front squat and a 290-pound push jerk in fall scout team testing ... Recorded a 34.5-inch vertical jump.

2011-12: Enrolled in January after signing with the Hokies in 2011 and deferring his enrollment ... Went through winter workouts ... Posted a 340-pound bench press ... Contributed a sack in one of the spring scrimmages.

High School: Played his final two seasons at Nansemond River under Coach Tracey Parker ... Listed as the No. 30 prospect in Virginia by Rivals ... Rated the No. 32 prospect in Virginia by The Roanoke Times ... Ranked as the No. 38 player in the state on the Virginia 43 by SuperPrep ... Listed as the No. 123 defensive end in the country by Scout ... Ranked as the No. 192 defensive end in the country by ESPN.com/Scouts, Inc. ... Selected to the inaugural National Underclassmen Combine All-World Gridiron Classic ... A second-team All-Tidewater selection by The Virginian Pilot as a senior after posting 90 tackles, including 12 tackles for loss and five sacks ... An honorable mention all-region selection by PrepStar ... Had more than 25 sacks his final three seasons ... Played running back his sophomore year at Portsmouth Christian, then transferred to Nansemond River ... Had 61 tackles and six sacks as a junior.


Personal: Dewayne Alford, Jr. ... Born 1/12/93 ... Son of Dewayne and Linda Alford ... Majoring in communication with a concentration in multimedia journalism.



2013-14: Joined the team in the middle of the season and took a redshirt year while working with the scout team as a wide receiver ... Was moved to cornerback for spring practice ... Posted a 305-pound front squat in spring max testing.

High School: Lettered four times for Coach Matthew Hamilton at Eastside High ... Was named the Cumberland District Player of the Year in football as a senior, earning first-team all-district honors ... Earned secondteam All-Group A all-state honors at linebacker ... Also earned all-district and all-region honors as a running back ... Played basketball for three seasons and ran track ... Won the district title in the 4X1, 4X4, 110 hurdles and long jump ... Graduated fourth in his senior class ... Earned the Gene Pappy Thompson Award ... A member of the National Honor Society.

Personal: Erikk De'Ron Banks ... Born 3/13/95 in Charleston, SC ... Son of Omar Banks and Desire Banks ... Has a younger brother, Justin ... Majoring in physics.



2013-14: Played in all 13 games ... Was in on 129 plays at defensive tackle, adding 70 special teams plays ... Had eight tackles and added four hurries in his debut season ... Assisted on a tackle while in on 18 defensive snaps in his collegiate debut against Alabama ... Was in on defense against Western Carolina ... Made a tackle while in at tackle at East Carolina ... Had one tackle while in on defense against Marshall ... Was in at tackle at Georgia Tech ... Made two tackles while in on defense and special teams against North Carolina ... Made a tackle while in on defense and special

PRONUNCIATION GUIDE

NAMES
Kevin ASANTE uh-SAHN-tay
DETRICK Bonner DEE-trick
MICHAEL BRAINARD BRAY-nerd
Michael BRANTHOVER BRAN-oh-ver
Willie BYRN Burn
Augie CONTECON-tee
Eddie D'ANTUONO dan-TWAHN-oh
Ken EKANEM ee-CAN-um
Brandon FACYSON . FAY-sun (rhymes with Jason)
Greg GADELL guh-DELL

Johnathan GALANTE guh-LAHN-tay	/
DER'WOUN Greene DARE-ee-on	1
Sean HUELSKAMP HULES-camp)
KYSHOEN Jarrett KY-shawn	1
Melvin KEIHN KINE	-
Mark LEAL lee-AL	_
Scot LOEFFLER LEFF-ler	r
DAHMAN McKinnonduh-MAHN	ı
Andrew MOTUAPUAKA	
mo-TOO-uh-noo-WAH-kuh	1

DADI Nicolas like Daddy

HULES-camp	1
KY-shawn	,
KINE	
lee-AL	
LEFF-ler	
duh-MAHN	
OO-uh-poo-WAH-kuh	

Parker OSTERLOH OH-ster-low Stacy SEARELS Surls (rhymes with curls) Anthony SHEGOG shih-GOG Adam TARASCHKE..... tuh-RASH-kee

HOMETOWNS

MISSISSAUGA, Ontario (Stanford)

..... miss-ih-SAW-guh Portsmouth, Va. (Greene) PORTS-muth Terre Haute, Ind. (Hughes)..... TARE-uh HOTE



2013-14: Played in 11 games, making seven starts ... Totaled 610 plays, with 569 coming on offense and 41 on special teams, making 31 knockdown blocks ... Was in on five offensive snaps as well as two special teams plays against Alabama ... Was in on 62 offensive snaps against Western Carolina ... Earned the start at East Carolina and was in on all 77 offensive snaps ... Was in on all 89 offensive snaps at right tackle against Marshall ... Remained as the starter at right tackle and was in on 40 offensive plays at Georgia Tech ... Saw action on 60 snaps in the win over North Carolina ... Made the start at right tackle, contributing on 49 offensive snaps as well as special teams against Pittsburgh ... Played all 87 snaps at right tackle against Duke ... Played 61 snaps at Boston College ... Dressed but did not play at Miami due to an ankle injury... Was in on 17 offensive plays at Virginia ... Saw action on 22 offensive snaps and on special teams in the Sun Bowl ... Earned Super Iron Hokie honors in summer max testing after posting a personal-best 440-pound bench press, 450-pound front squat, 355-pound power clean and a 360-pound push jerk ... Followed that up in the spring with another Super Iron Hokie honor after posting a 340-pound push jerk, a 585-pound back squat and a 350-pound power clean ... Missed the spring game with a left ankle injury.

2012-13: Played in all 13 games, making six starts ... Totaled nearly 700 plays throughout the season, over 600 on offense and over 60 more on special teams ... Saw time on special teams in the season-opening win over Georgia Tech ... Totaled six knockdowns on 27 offensive snaps against Austin Peay ... Played 32 snaps at Pittsburgh ... Saw time on 41 offensive snaps against Bowling Green ... Contributed on 45 offensive snaps as well as on special teams against Cincinnati ... Made his first career start against Duke ... Tallied five knockdowns while in on 79 snaps at Clemson ... Graded out at 82 percent while in on 81 plays at Miami ...

Contributed on 55 offensive snaps, as well as on special teams against Florida State ... Graded out at 81 percent while in on 60 offensive snaps at Boston College ... Saw action on 86 snaps on offense, while also contributing on special teams against Virginia ... Started in the Russell Athletic Bowl win over Rutgers ... Earned Super Iron Hokie honors during the off-season program ... Spent time working at both guard positions during spring drills.

2011-12: Sat out the season per NCAA rules after transferring ... Practiced with the team ... Earned Super Iron Hokie honors during spring testing ... Had a 440-pound front squat ... Switched to guard for spring practice.

Georgia: Redshirted as a true freshman while undergoing rehabilitation for a knee injury suffered in high school ... A recipient of the Walter C. Troutman Football Scholarship Endowment.

High School: A highly ranked offensive line product for Coach Corky Rogers at The Bolles School ... A SuperPrep All-American and member of the All-Dixie team ... Named to PrepStar's Top 150 Dream Team ... Ranked the No. 89 player in the country, the No. 10 offensive tackle in the country, the No. 29 player in the south and the No. 13 player in the state of Florida by Scout ... Rated as the No. 76 player in the country, the No. 12 offensive tackle in the country and the No. 5 player in Florida by Rivals ... Ranked as the No. 19 in the ESPNU150 ... A member of the Mobile Press-Register Super Southeast 120 ... Selected to play in the Under Armour All-America game ... Missed part of senior season due to injury.

Personal: Brent Edward Benedict ... Born 1/18/92 ... Son of Ed and Holly Benedict ... Majoring in apparel, housing and resource management with a concentration in residential property management.



teams against Pittsburgh ... Was in on defense and special teams against Duke and at Boston College ... Had a hurry in the win at Miami ... Made two tackles while in on defense and special teams against Maryland ... Saw action on defense and special teams at Virginia ... Had a quarterback hurry in the Sun Bowl ... Earned Iron Hokie honors in summer max testing ... Missed the spring after undergoing right ankle surgery after the bowl game.

2012-13: Signed with Tech in 2012, but deferred his enrollment until January of 2013 ... Joined the team in January and went through spring workouts ... Worked at tackle during spring practices ... Contributed three tackles in the spring game.

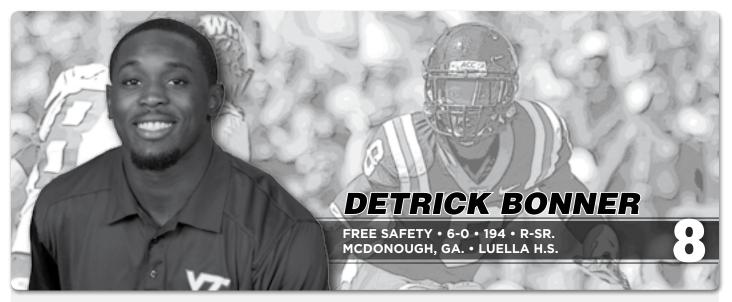
High School: A two-time first-team all-state selection by the Tennessee Sports Writers Association for Coach Ralph Potter ... A finalist for Tennessee Mr. Football as a senior after recording 40 tackles, including 15 for a loss, and eight sacks despite being slowed with a knee injury ... Named to the All-Midstate first team by The Tennessean following his senior season

... A Division II-AA Mr. Football Lineman finalist following both his junior and senior seasons ... Tallied 50 tackles, including 31 for loss and 17 sacks as a junior ... Ranked as the No. 40 strongside defensive end in the country and the No. 17 player in his state by 247Sports ... Listed as the No. 19 prospect in Tennessee by Rivals ... Ranked as the No. 20 player in the state in Tennessee by SuperPrep ... Ranked as the No. 55 defensive end in the country, the No. 226 player in his region and the No. 14 player in the state by ESPN Recruiting Nation ... Listed as the No. 91 defensive end in the country by Scout.

Personal: William Dennis Baron ... Born 8/8/93 in Chicago ... Son of William Laboy and Jessica Baron ... Has an older brother and a younger brother ... The nephew of former Tech defensive tackle Jim Baron ... Enrolled in university studies.

Tackles	G	UT	ΑT	Tot.	Loss	Sacks
2013	13	4	4	8	0- 0	0- 0

hokiesports.com 39



2013-14: Started all 13 games ... Was in on 822 plays on defense, as well as 50 on special teams, totaling 872 ... Made 48 tackles, including two for loss, while also adding a pair of interceptions and five breakups ... Made two tackles in the season opener against Alabama ... Intercepted two passes and returned them for a total of 72 yards, scoring a touchdown on a 37-yard return, against Western Carolina ... Made five tackles and added a breakup at East Carolina ... Had seven tackles in the triple overtime win over Marshall ... Made one tackle for a 4-yard loss, also broke up a pass at Georgia Tech ... Had six tackles in the win over North Carolina ... Made four tackles in the win over Pittsburgh ... Had two tackles and a breakup against Duke ... Made 11 tackles at Boston College ... Tallied four tackles in the win at Miami ... Made two tackles against Maryland ... Broke up two passes and made two tackles in the win at Virginia ... Had five tackles in the Sun Bowl against UCLA ... Posted a personal-best 305-pound bench press in summer max testing.

2012-13: Started all 13 games at free safety ... Was in on 830 snaps on defense and 56 special teams plays for a total of 886 plays ... Was fourth on the team in tackles with 60 ... Included in that total were 3.0 tackles for loss and a sack ... Also had an interception, which he returned 39 yards ... Had 10 pass break-ups and a fumble recovery ... Tallied four tackles as a starter in the season-opener against Georgia Tech ... Made three tackles against Austin Peay ... Totaled five solo tackles at Pittsburgh ... Added five tackles, recovered a fumble and broke up a pass against Cincinnati ... Made seven tackles at North Carolina ... Returned an interception for 39 yards against Duke ... Had five tackles, including one for loss at Clemson ... Made four tackles at Miami ... Broke up two passes and made seven tackles against Florida State ... Made four tackles at Boston College ... Led the defense with a career-high 10 tackles, also breaking up two passes against Virginia ... Broke up three passes and had a sack for an 8-yard loss against Rutgers in the Russell Athletic Bowl ... Turned in the top 40 time among the defensive backs during the offseason with a timing of 4.39 ... Had five tackles and broke up a pass during the first spring scrimmage ... Shared the Coaches Award which goes to the players who had exceptional springs.

2011-12: Played in 13 games, picking up four starts, including two at corner and one at whip linebacker ... Played over 308 snaps on defense and 93 on special teams for a total of over 400 ... Had 27 tackles, 3.5 tackles for loss, three pass break-ups, an interception and a fumble recovery on the season ... Had two tackles in first collegiate action against Appalachian State ... Saw action during seven plays at East Carolina, including four on special teams ... Was in on two defensive snaps and four special teams plays against Arkansas State ... Had a solo tackle in 12 defensive plays at Marshall, while also working eight special teams plays ... Saw brief action on special teams against Miami ... Stepped in at corner for an injured Jayron Hosley during the first quarter of the Wake Forest game ... Tied for team lead with eight tackles, including five solo stops ... Also had a tackle for loss and a break-up during 49 snaps on defense ... Made first career start against Boston College

at corner ... Had five tackles, two break-ups and recovered a fumble in the fourth quarter ... Saw brief action in the secondary at Duke, while working six plays on special teams ... Worked 10 plays on special teams at Georgia Tech while also seeing 16 snaps at corner ... Started at whip linebacker against UNC and worked 47 defensive snaps ... Posted two tackles and assisted on a tackle for loss ... Earned the start again at whip at Virginia and notched his first career interception in the third quarter while adding two stops ... Filled in for 60 snaps at corner during the ACC Championship Game against Clemson when Jayron Hosley was injured ... Registered six tackles, including two for seven lost yards ... Got the start in the Sugar Bowl against Michigan, picking up a tackle and a pass break-up ... Won the Dr. Richard M. Bullock Award, given to the defensive player who shows the most improvement during the spring workouts.

2010-11: Helped out on the scout team while redshirting ... Posted a 38-inch vertical jump during fall testing ... Had a 340-pound front squat in off-season work ... Posted five tackles and broke up a pass in the team's first full spring scrimmage ... Picked up three tackles in the last scrimmage ... Contributed five tackles, a tackle for loss and a pass break-up during the Maroon-White game ... Also returned two kickoffs for 42 yards in that game.

High School: A versatile player for Coach Paul Burgdorf at Luella High ... Ranked the No. 88 cornerback in the country and the No. 81 player in the state by Scout ... Ranked as the No. 78 player on the Dixie 296 by SuperPrep ... A member of the SuperPrep Dixie Team ... Named to PrepStar's All-Southeast Region Team as a defensive back ... Finished with 74 tackles and three interceptions his senior year, earning first-team all-district honors at defensive back ... A preseason All-Dixie Region selection by SuperPrep ... Caught 24 passes for 504 yards and four touchdowns on offense and had one interception and 26 total tackles as a junior ... Earned first-team All-Region 2-AAAAA honors his junior season.

Personal: Detrick Derrell Bonner ... Born 2/15/92 in Miami, FL ... Son of Demetrius and Deshawn Bonner ... Has six siblings ... Younger brother Alvin Hill plays defensive back for the University of Maryland ... Graduated with a degree in human development.

Tackles	G	UT	ΑT	Tot.	Loss	Sacks
2011	13	17	10	27	3.5- 10	0- 0
2012	13	41	19	60	3.0- 9	1.0- 8
2013	13	33	15	48	2.0- 6	0- 0
Career	39	71	44	135	8.5- 25	1.0- 8
Interception	ıs G	No.	Yds.	Avg.	TD I	.G PBU
2011	13	1	0	0.0	0	0 4
2012	13	1	39	39.0	0	39 10
2013	13	2	72	36.0	1	37 5
Career	39	4	111	27.8	1	39 19





2013-14: Played in five games ... Logged 20 plays on the year, kicking off 16 times with a 61.9 yard average ... Made debut against Duke, kicking off twice and averaging 61.0 yards ... Averaged 62.3 yards on six kickoffs at Boston College ... Had one tackle and averaged 62.1 yards on 7 kickoffs at Miami ... Had a 59-yard kickoff at Virginia, also recovering a successful on-side kick ... Handled the kicking duties in the Sun Bowl, making his lone PAT and 1 of 2 field goals ... Also kicked off once.

2012-13: Appeared in four games for a total of 20 plays on the kickoff unit ... Averaged 59.7 yards on kickoffs with eight touchbacks ... Had a 59.3-yard average on three kickoffs against Georgia Tech ... Averaged 62.3 yards on seven kickoffs against Austin Peay ... Had a 60.3-yard average and two touchbacks on four kickoffs at Pittsburgh ... Kicked off six times for a 56.6-yard average at Boston College ... Had two punts for an average of 39 yards during the first spring scrimmage ... Punted five times for a 37.6-yard average in the spring game, placing two inside the 20-yard line ... Also averaged 59 yards on two kickoffs.

2011-12: Played in six games ... Punted 25 times for 915 yards (36.6 yard average) ... One of seven true freshmen to play for the Hokies ... Saw first collegiate action as the starting punter in the win

over Miami ... Punted twice for 84 yards, including a long of 52 ... Punted seven times for 295 yards, including a long of 58 yards at Wake Forest ... Downed three punts inside the 20 ... Punted five times for a 31-yard average against BC ... Boomed a 75-yard punt at Duke, which tied for the second longest in Tech history ... Totaled six punts for a 37-yard average, including one downed inside the 20 ... Had two punts for 69 yards against Georgia Tech, including a punt downed at the Yellow Jacket 6-yard line ... Punted three times for 90 yards against UNC ... Averaged 38.9 yards on eight punts during spring scrimmages ... Made one of three field goal tries.

High School: A standout kicker for Coach Bill McGregor at DeMatha High ... A first-team all-state selection, as well as first-team All-Met by The Washington Post, his senior season ... Connected on 7 of 8 field goals with a long of 49 yards and had 59 touchbacks that year ... Selected to the Chesapeake Bowl, an all-star game played in Maryland ... Also named first-team all-state and All-Met his junior season after hitting on 6 of 7 field goals with a long of 44 yards and recording 34-consecutive touchbacks ... Contributed as a punter, as well.

Personal: Michael Joseph Branthover ... Born 10/15/92 ... Son of Brian and Jean Branthover ... Majoring in finance.



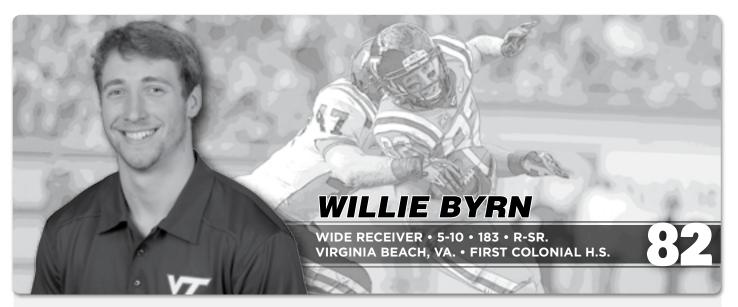
2013-14: Played in four games at Texas Tech University, going 7 of 10 for 65 yards ... Had a touchdown pass without throwing an interception with a 70.0 completion percentage ... Entered as a backup in the first quarter and rushed twice for 9 yards during Tech's 37-23 upset victory over No. 14 Arizona State in the National University Holiday Bowl at Qualcomm Stadium in San Diego ... Entered as backup in fourth quarter at Texas, going 7 of 8 for 65 yards with an 11-yard touchdown ... Made his season debut as a backup in fourth quarter at Kansas ... Missed opening four games of the year due to injury.

2012-13: An Academic All-Big 12 second-team selection ... Played in nine games and went 34 of 48 for 375 passing yards with four touchdowns and zero interceptions with a 70.8 completion percentage ... Played in all three non-conference games and the bowl game while making an appearance in five Big 12 games, including three at home (Oklahoma, West Virginia and Kansas) ... Also rushed nine times for 20 yards ... Made career debut in season opener going 10 of 13 for 122 yards with two passing touchdowns against Northwestern State ... Became the first Red Raider in over 18 years to pass for two touchdowns in career debut ... Went 5 of 6 for 54 yards with one touchdown pass in half a quarter of work against No. 24 Oklahoma State ... Went 4 of 5 with 68 yards (long 36) against No. 14 Oklahoma ... Entered in the third quarter in a backup role and finished the game 6 of 10 for 37 yards passing against New Mexico ... Went 7 of 11 for 72 yards (long 24) at Texas State ... Threw a 13-yard touchdown against Minnesota in the Meineke Car Care Bowl of Texas at Reliant Stadium ... Enrolled at Virginia Tech in May of 2014 after graduating from TTU.

2011-12: Redshirt season.

High School: Attended Lake Travis High School for Coach Chad Morris ... A three-star prospect by Rivals and ranked as the No. 43 best player (12th ranked dual-threat quarterback) in Texas ... A member

hokiesports.com



2013-14: Played in all 13 games, making seven starts ... Was in on 560 plays, 525 coming at receiver and 35 on special teams ... Caught a team-high 51 passes for a team-high 635 yards, scoring two touchdowns \dots His 51 receptions are tied for the fifth-most in a single season at Tech ... Saw action on offense and special teams in the season opener against Alabama ... Caught four passes for 58 yards against Western Carolina ... Racked up 63 yards on seven catches at East Carolina ... Scored his first career touchdown in his first start, finishing the day with two catches for 15 yards, against Marshall ... Caught four passes for 44 yards at Georgia Tech ... Connected with Logan Thomas on an 83-yard reception as part of a four-catch, 123-yard outing against North Carolina ... Caught four passes for 46 yards against Pittsburgh ... Brought in four passes for 26 yards against Duke ... Hauled in five passes for 49 yards at Boston College ... Notched the second 100-plus yard receiving game of his career with 105 yards on six catches at Miami ... Scored a touchdown, finishing the Maryland game with six catches for 69 yards ... Caught three passes for 37 yards at Virginia ... Got the start in the Sun Bowl, catching two passes for 25 yards ... Also returned punts in the game.

2012-13: Played in six games ... Was in on 20 total plays, 12 on offense and eight on special teams ... Saw time on special teams against Austin Peay ... Was in on eight offensive plays against Bowling Green ... Was in on two offensive snaps against Duke ... Saw action on special teams against Florida State ... Returned a punt 4 yards against Rutgers in the Russell Athletic Bowl ... Posted a 35-inch vertical jump in offseason workouts ... Had an 18-yard reception during the last spring scrimmage ... Contributed a 9-yard reception and a 5-yard punt return in the spring game.

2011-12: Played in four games, totaling 18 offensive snaps ... Saw first collegiate action at wide receiver at Marshall ... Picked up two plays

against BC on offense ... Saw brief action on offense at Georgia Tech ... Made first collegiate reception for 15 yards at Virginia.

2010-11: Redshirted during the fall, while working as a flanker ... His NFL shuttle time of 4.04 was the second-best among the receivers and fifth- best on the team ... Caught three passes for 29 yards during the third scrimmage of spring practice ... Returned a kickoff 19 yards during the Maroon-White game ... Also ran a reverse in that game for a 9-yard gain.

High School: Saw action as a free safety, running back and receiver for Coach Bill McIntyre at First Colonial ... Also picked up some work as a return man and holder ... Was named first-team All-Beach District as a punt returner ... Was second-team All-Tidewater District as an athlete ... Earned the All-Around Pure Football Player Award at a summer combine.

Personal: William Spencer Byrn ... Born 6/14/92 in Long Beach, CA ... Son of Spencer and Kim Byrn ... Graduated with a degree in communication with a concentration in multimedia journalism.

G	No.	Yds.	Avg.	TD	LG
4	1	15	15.0	0	15
6	0	0	0.0	0	0
13	51	660	12.9	2	83
23	52	675	13.0	2	83
G	No.	Yds.	Avg.	TD	LG
6	2	14	7.0	0	10
13	10	37	3.7	0	10
19	12	51	4.3	0	10
	4 6 13 23 G 6 13	4 1 6 0 13 51 23 52 G No. 6 2 13 10	4 1 15 6 0 0 13 51 660 23 52 675 G No. Yds. 6 2 14 13 10 37	4 1 15 15.0 6 0 0 0.0 13 51 660 12.9 23 52 675 13.0 G No. Yds. Avg. 6 2 14 7.0 13 10 37 3.7	4 1 15 15.0 0 6 0 0 0.0 0 13 51 660 12.9 2 23 52 675 13.0 2 G No. Yds. Avg. TD 6 2 14 7.0 0 13 10 37 3.7 0




of Texas Football Top 300 ... PrepStar Top 150 Dream Team ... Ranked No. 54 on SuperPrep Texas 120 ... Was part of four consecutive state championship teams at Lake Travis High School ... As a senior he threw for 2,865 yards despite missing games due to an injury ... Named all-state as a senior ... Averaged 220 yards per game and tossed 26 touchdown passes ... As a junior, threw for 4,437 yards along with 41 touchdown passes ... Rushed for 593 yards as a junior and 743 yards his senior season ... Only lost one game as a starting quarterback.

Personal: Robert Michael Brewer ... Born 11/13/92 in Austin, Texas ... Son of Robert and Laura Brewer ... Has a younger sister, Katie, and a younger brother, Charlie ... Father played quarterback at Texas, grandfather, Charlie, played quarterback at Texas, uncle, played quarterback at Texas, great uncle, Robert, played quarterback at Texas Tech and great uncle, George, played running back at Oklahoma ...

Graduated from Texas Tech with a degree in personal financial planning ... Majoring in curriculum and instruction at Virginia Tech.

Passing	G	Att-	Comp	Pct.	Yds.	TD	Int
2012 (TTU)	9	48-	34	70.8	375	4	0
2013 (TTU)	4	10-	7	70.0	65	1	0
Career	13	58-	41	70.7	440	5	0
Rushing	G	No.	Yds.	Avg.	TD	LG	
Rushing 2012 (TTU)	G 9	No. 9	Yds. 20	Avg. 2.2	TD 0	LG 12	
	-			-			

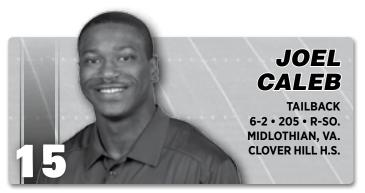


2013-14: Played in four games ... Saw action on 27 special teams plays ... Was in on six special teams plays in the season opener against Alabama ... Saw time on special teams against Western Carolina and at East Carolina ... Was in on special teams against Duke ... Had surgery on Nov. 5 to repair a broken arm, missing the remaining four games of the season as well as the bowl.

2012-13: Worked at linebacker while taking a redshirt year ... Recorded a 300-pound bench press, a 330-pound front squat and a 270-pound push jerk in fall scout team testing ... Improved on all three lifts during the offseason program ... Ran a 4.65 in the 40, top among the inside linebackers ... Was in on four tackles and had a fumble recovery in the first spring scrimmage ... Posted two tackles during the spring game.

High School: Lettered three times for Coach Marty Asprey at Grassfield High ... Earned first-team All-Southeastern District honors and second-team All-Eastern Region honors ... MVP of his team.

Personal: David Andrew Burns ... Born 2/10/94 in Norfolk, VA ... Son of Tracie and Lynn Burns ... Has three younger siblings ... Majoring human nutrition, foods and exercise.



2013-14: Played in 11 games, making one start ... Made the move from receiver to tailback early in fall camp ... Was in on 87 plays, logging 50 on offense and 37 on special teams ... Ran the ball eight times for 41 yards on the year ... Scored a touchdown on a 13-yard run, finishing the game with 36 yards on six rushes against Western Carolina ... Was in on special teams and offense at Georgia Tech and against North Carolina ... Caught a 3-yard pass in his first career start against Pittsburgh ... Was in at tailback and on special teams against Duke ... Was in on seven special teams plays at Boston College ... Saw action on special teams and offense in the win at Miami ... Was in on special teams against Maryland ... Played 11 snaps on offense and seven on special teams in the Sun Bowl ... Had the lone touchdown in the Spring Game, a 27-yard run in the first quarter.

2012-13: Worked at wide receiver while taking a redshirt year ... Caught a 24-yard touchdown pass during the team's second spring scrimmage ... Had two receptions for 12 yards in the final scrimmage of the spring.

High School: An ESPNU 150 member for Coach Sean O'Hare at Clover

Hill High ... A SuperPrep and PrepStar All-American ... A member of the PrepStar Dream Team ... A National Underclassmen Combine East Regional Honorable Mention All-America selection ... Played in the U.S. Army All-American Bowl ... A second-team Group AAA all-state selection at quarterback by the Virginia High School Coaches Association ... A first-team All-Met selection at defensive back by The Richmond Times-Dispatch ... Played six different positions ... As a quarterback, rushed for 747 yards and 12 touchdowns and threw for 846 yards and seven touchdowns ... Season was shortened by a knee injury ... A member of the National Underclassmen Combine preseason East Regional Second-Team All-American Team ... Passed for 1,343 yards and 20 touchdowns and also picked up 843 yards and scored eight more times with his feet as a junior ... Ranked as the No. 52 overall player in the country and the No. 5 "athlete" in the country by PrepStar ... Listed as the No. 84 overall prospect in the country, the No. 7 "athlete" in the country and the No. 3 prospect in Virginia by Rivals ... Rated the No. 2 prospect in Virginia by The Roanoke Times ... Ranked as the No. 4 player in the state of Virginia by SuperPrep ... Ranked as the No. 160 player in the country overall, the No. 21 wide receiver in the country and the No. 4 player in his state by 247Sports ... Listed as the No. 204 overall player in the country and the No. 31 wide receiver in the country by Scout ... Ranked as the No. 83 overall prospect in the country, the No. 9 "athlete" in the country, the No. 10 player in his region and the No. 1 player in the state by ESPN Recruiting Nation ... Ranked as the No. 40 overall prospect in the country and the No. 4 "athlete" in the country by Tom Lemming on MaxPreps.

Personal: Joel Xavier Caleb ... Born 2/21/94 in Richmond, VA ... Son of Keven Caleb and Annette Bailey ... Has three older brothers and an older sister ... One older brother, Brandon, played football at Oklahoma ... Majoring in human development.

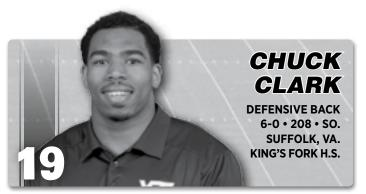
Rushing	G	No.	Yds.	Avg.	TD	LG
2013	11	8	41	5.1	1	13
Receiving	G	No.	Yds.	Avg.	TD	LG
2013	11	2	1	0.5	0	3



2013-14: Redshirted while working with the scout team on the offensive line ... Bench pressed 325 pounds and posted a 27.5-inch vertical jump in fall scout team max testing ... Had surgery to repair a torn left labrum and missed most of the spring session.

High School: Played for Coach Mike Loyd at Ponte Vedra High ... Ranked as the No. 23 tight end-Y in the country, the No. 460 player in his region and the No. 168 player in the state by ESPN Recruiting Nation ... Rated the No. 29 tight end in the country and the No. 100 player in Florida by 247Sports ... Listed as the No. 49 tight end in the country by Scout ... Was a selection to the Times-Union's Super 24 team ... Also played lacrosse.


Personal: Kyle Eugene Chung ... Born 1/6/95 in Falmouth, MA ... Son of Eugene and Liza Chung ... Father was an All-American offensive lineman at Virginia Tech and an NFL player who now coaches in the NFL with the Kansas City Chiefs ... Has a younger brother ... Majoring in business.



2013-14: Played in 12 games, making two starts ... Was in on 145 plays on defense, adding action on 154 special teams plays to total 299 plays ... Made 22 tackles in his debut season ... Made four tackles while in on 13 special teams plays in his collegiate debut against Alabama ... Made two tackles while in on defense and special teams against Western Carolina ... Added two tackles while in on 12 special teams plays at East Carolina ... Was in on 12 special teams plays in the triple overtime win over Marshall ... Made a tackle while in at corner and on special teams at Georgia Tech ... Was in on special teams and defense in the win over North Carolina ... Made three tackles while in on special teams against Pittsburgh ... Earned his first career start against Duke, finishing the game with three tackles ... Saw action on special teams at Boston College ... Did not travel for the Miami game due to a sprained ankle ... Made two tackles while in on special teams against Maryland ... Had two tackles during action on defense and special teams at Virginia ... Got the start in the Sun Bowl, seeing action on 58 snaps ... Recorded three tackles in the game ... Earned Super Iron Hokie honors in spring max testing ... Posted a personal-best 320-pound bench press.

High School: Played for former Hokie football player Joe Jones at King's Fork High ... Listed as the No. 29 prospect in Virginia by Rivals ... Rated the No. 21 prospect in Virginia by The Roanoke Times ... Ranked as the No. 22 player in Virginia in SuperPrep's preseason issue ... Ranked as the No. 26 cornerback in the country and the No. 14 player in his state by 247Sports ... Listed as the No. 62 cornerback in the country by Scout ... Ranked as the No. 68 safety in the country, the No. 145 player in his region and the No. 34 player in the state by ESPN Recruiting Nation ... A second-team Group AAA all-state selection by Virginia Preps ... A first-team All-Eastern Region selection at defensive back ... The Southeastern District Defensive Player of the Year both his junior and senior seasons ... A first-team All-Tidewater selection by The Virginian Pilot as a senior after picking off four passes, returning three of them for touchdowns ... A two-time All-Tidewater firstteam selection ... A first-team all-district defensive back and second-team running back ... First-team All-757 ... Had 57 tackles as a senior ... Returned six punts for 188 yards and a touchdown his senior year ... Recorded 58 tackles and recovered five fumbles as a junior ... Rushed for 788 yards and six touchdowns as a running back his junior season ... Also played basketball and ran track.

Personal: Charles Edward Clark, Jr. ... Born 4/19/95 in Philadelphia, PA ... Son of Charles, Sr., and Lashonda Clark ... Has an older brother and two younger sisters ... Majoring in human development.



2013-14: Played in nine games ... Was on 107 plays, 33 on defense and 74 on special teams ... Made 11 tackles on the year and added a hurry ... Saw action at linebacker in the season opener against Alabama ... Helped on four tackles, including one for loss against Western Carolina ... Made a tackle while in on special teams at East Carolina ... Was in on 14 special teams plays in the triple overtime win over Marshall ... Made a tackle and had a hurry while in at linebacker and on special teams at Georgia Tech ... Made a tackle in the win over North Carolina ... Helped on a pair of tackles while in on special teams against Pittsburgh ... Made two tackles while in on 10 special teams plays at Boston College ... Missed the final four games of the regular season due to suspension ... Saw action on special teams in the Sun Bowl ... Earned the Paul Torgersen Award (the top up and comer) during spring practice for the defense.

2012-13: Appeared in the first three games of the season ... Was in on 23 plays, nine coming on defense and 14 more on special teams ... Saw action on special teams in the win over Georgia Tech ... Appeared on nine snaps on defense as well as special teams against Austin Peay ... Was in on special teams at Pittsburgh ... Was injured and missed the rest of the season ... Had quarterback hurries in two of the three spring scrimmages ... Led the White team in the spring game with nine tackles, including one for a loss.

High School: A member of the PrepStar Dream Team and All-America squad for Coach David Bedwell at L.C. Bird High ... A first-team Group AAA allstate selection by the Virginia High School Coaches Association ... A secondteam Group AAA all-state selection at linebacker by VirginiaPreps ... A firstteam All-Met selection at linebacker by The Richmond Times-Dispatch as a senior ... A four-year starter on defense ... Picked up 98 tackles as a senior, including 19 tackles for loss and 14 sacks ... Was named Dominion District player of the year and was a repeat first-team All-Metro pick ... Recorded 98 tackles, including 19 for a loss, and 14 sacks in his junior season ... Also caused three fumbles and recovered two as a junior ... A three-time firstteam All-Dominion District and All-Central Region selection ... Was the Dominion District defensive player of the year as a junior ... Ranked as the No. 134 overall player in the country and the No. 13 outside linebacker in the country by PrepStar ... Ranked as the No. 187 player in the country overall, the No. 20 outside linebacker in the country and the No. 5 player in his state by 247Sports ... Listed as the No. 162 overall prospect in the country, the No. 13 outside linebacker in the country and the No. 6 prospect in Virginia by Rivals ... Rated the No. 14 prospect in Virginia by The Roanoke Times ... Ranked as the No. 15 player in the state of Virginia by SuperPrep ... Listed as the No. 68 middle linebacker in the country by Scout ... Ranked as the No. 69 outside linebacker in the country, the No. 76 player in his region and the No. 14 player in the state by ESPN Recruiting Nation.

Personal: Deontae Antoine Clarke ... Born 8/31/92 in Richmond, VA ... Son of Keith and Deborah Dixon ... Has three older brothers ... Majoring in human development with a concentration in child and adolescent development.




2013-14: Played in 12 games, making seven starts ... Logged 617 snaps on offense and three plays on special teams ... Caught 26 passes for 321 yards and two touchdowns in his debut season ... The 26 receptions are tied for the second-most by a Tech tight end in a season under head coach Frank Beamer ... Was scheduled to redshirt, but was bumped to the dressed squad for the second game ... Caught four passes for 46 yards in his collegiate debut against Western Carolina ... Caught a 4-yard pass against East Carolina ... Had two catches for 20 yards against Marshall ... Made his first start at tight end, catching three passes for 28 yards at Georgia Tech ... Had one catch in the win over North Carolina ... Scored his first career touchdown on a 27-yard pass from Logan Thomas, finishing the win over Pittsburgh with 65 yards on four receptions ... Caught two passes for 30 yards against Duke ... Caught three passes for 36 yards, scoring a touchdown at Boston College ... Brought in two passes for 8 yards in the win at Miami ... Made the start at tight end and caught two passes for 34 yards against Maryland ... Started at Virginia and caught a 12-yard pass in the win ... Started in the Sun Bowl and had a big 37-yard reception that set up Tech's first touchdown, but had to leave the game with an injury ... Was limited in spring ball with a left knee injury that required minor surgery on following the session.

High School: Played for Coach Jim Pletcher at Pine Crest School ... Committed to the Hokies after signing day, thus did not sign an NLI ... Played just one year of high school football ... Was named all-district as a defensive end ... Caught 19 passes for 411 yards and nine touchdowns, helping lead his team to a 9-2 record his senior year ... Was a standout at basketball for Pine Crest, lettering five times ... Was all-county and all-state, helping lead Pine Crest to a state title.

Personal: Kalvin Deschatelet Cline ... Born 1/29/94 in Ft. Lauderdale, FL ... Son of Mike and Francine Cline ... Father played football at Arkansas State and was drafted by the Green Bay Packers ... Has an older sibling, Khandis and a younger sibling, Kevin ... Majoring in human development.

Receiving G No. Yds. Avg. TD LG 2013 12 26 321 12.3 2 37



2013-14: Played in 10 games, starting one ... Was in on 289 plays, 262 coming at tailback and 27 on special teams ... Ran the ball 84 times for 284 yards and a touchdown, also catching 11 passes for 79 yards ... Did not dress for the opener against Alabama recovering from an ankle injury ... Ran for 38 yards on seven carries against Western Carolina ... Re-injured his ankle during the Western Carolina game and did not dress against East Carolina or Marshall ... Saw limited action on offense at Georgia Tech ... Ran for 26 yards on eight carries in the win over North Carolina ... Totaled 25 yards on six rushes in the win over Pittsburgh ... Ran for 28 yards on 10 carries, also grabbing three passes for 17 yards against Duke ... Caught two passes for 11 yards at Boston

College ... Ran the ball 22 times for 77 yards in the win at Miami ... Ran the ball five times for 13 yards against Maryland ... Rushed for 57 yards on 14 carries in the win at Virginia ... Got the start in the Sun Bowl, rushing nine times for 22 yards with a touchdown ... Also caught three passes for 29 yards in the game ... Earned Super Iron Hokie honors in summer max testing ... Posted personal bests in the bench press (340), front squat (420) and power clean (275) ... Set a new tailback front squat record with a 455-pound effort in spring max testing en route to Super Iron Hokie honors ... Earned the Frank O. Moseley Award (player who exhibits the most hustle during offseason and spring workouts) for the offense at the end of the spring session.

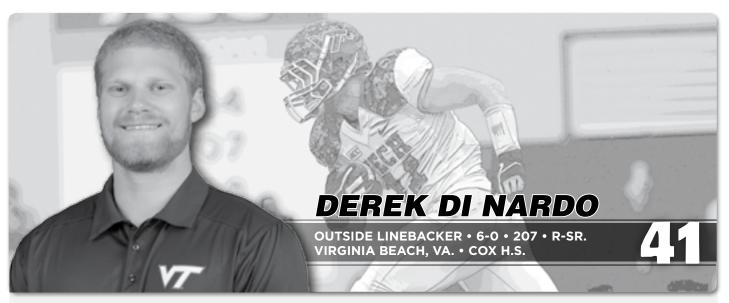
2012-13: Played in all 13 games, making six starts ... Saw action on 463 plays, including 391 at tailback and 72 more on special teams ... Was second on the team in carries (109) and rushing yards (492) and scored two touchdowns ... Also caught 21 passes for 132 yards and a score ... Ran for 25 yards on four carries in the season-opening win over Georgia Tech ... Rushed six times for 29 yards in first career start against Austin Peay ... Appeared on nine offensive snaps, while also returning three kickoffs for 69 yards at Pittsburgh ... Recorded four rushes for 45 yards against Bowling Green ... Ran the ball seven times to total 32 yards, while also returning two kickoffs for 37 yards ... Notched the team's first 100-yard rushing game of the season when he ran for 183 yards, including an 86-yard break against Duke ... Returned three kickoffs and ran the ball 12 times at Clemson ... Ran the ball five times for 23 yards at Miami ... Carried the ball 16 times for a total of 41 yards, also returning one kickoff for 34 yards against Florida State ... Tallied 48 yards rushing on 12 carries, also adding a 14-yard reception at Boston College ... Ran the ball 13 times for 36 yards against Virginia ... Caught five passes for 39 yards, also returning three kickoffs for 61 yards against Rutgers in the Russell Athletic Bowl ... Earned the President's Award during the spring as the offensive player who demonstrated the most outstanding leadership ... Caught three passes in the spring game.

2011-12: Did not sign NLI as he graduated from high school early and enrolled at Virginia Tech in January, 2012 ... Went through off-season workouts with the team ... Earned Iron Hokie honors and ran a 4.48 in the 40 ... Had four carries for 37 yards, including a 23-yard touchdown run during the team's final spring scrimmage.

High School: A SuperPrep and PrepStar All-American ... A National Underclassmen Combine East Regional First-Team All-America selection ... Rushed for 1,488 yards and 20 touchdowns as a senior despite missing three games with an ankle injury ... Led his team to the Group AAA Division 6 state title his senior season ... A two-time first-team All-Tidewater selection by The Virginian Pilot ... Named The Chesapeake Sports Club Player of the Year ... A first-team All-Southeastern District selection at tailback his senior season ... A member of the National Underclassmen Combine preseason East Regional First-Team ... Rushed for 1,402 yards and 21 touchdowns as a junior ... Finished his career with 4,416 yards rushing ... Scored 326 points in his career - fifth all time in the South Hampton Roads area ... Listed as the No. 101 overall prospect in the country, the No. 3 all-purpose back in the country and the No. 5 prospect in Virginia by Rivals ... Rated the No. 6 prospect in Virginia by The Roanoke Times ... Ranked as the No. 7 player in the state of Virginia by SuperPrep ... Ranked as the No. 10 all-purpose back in the country and the No. 10 player in his state by 247Sports ... Ranked as the No. 25 tailback in the country by Tom Lemming on MaxPreps ... Listed as the No. 32 running back in the country by Scout ... Ranked as the No. 24 running back in the country, the No. 49 player in his region and the No. 9 player in the state by ESPN Recruiting Nation.

Personal: Joel David Coleman ... Goes by "J.C." ... Born 1/13/94 in Norfolk, VA ... Son of Mychelle and Joel Coleman ... Majoring in psychology.

Rushing	G	No.	Yds.	Avg.	TD	LG
2012	13	109	492	4.5	2	86
2013	10	84	299	3.4	1	13
Career	23	193	791	4.1	3	86
Receiving	G	No.	Yds.	Avg.	TD	LG
2012	13	21	132	6.3	1	24
2013	10	11	79	7.2	0	13
Career	23	32	211	6.6	1	24
K.O.R.	G	No.	Yds.	Avg.	TD	LG
2012	13	19	410	21.6	0	34
2013	10	2	46	23.0	0	28
Career	23	21	456	21.7	0	34



2013-14: Played in all 13 games ... Made nine tackles, forcing and recovering a fumble while in on 129 special teams plays and 12 defensive plays ... Had three tackles while appearing on defense as well as special teams in the season opener against Alabama ... Was in on special teams against Western Carolina and at East Carolina ... Recovered a blocked punt and returned it 11 yards for a touchdown while seeing action on special teams and defense against Marshall ... Saw action on special teams at Georgia Tech and against North Carolina ... Was in on 12 special teams plays in the win over Pittsburgh ... Saw action on special teams against Duke ... Had a tackle while in on 16 special teams plays at Boston College ... Forced and recovered a fumble while in on special teams at Miami ... Made three tackles while in on special teams against Maryland ... Was in on 11 special teams plays at Virginia ... Had a tackle on special teams in the Sun Bowl against UCLA ... Earned Super Iron Hokie honors in summer max testing ... Earned the Frank O. Moseley Award (player who exhibits the most hustle during offseason and spring workouts) for the defense at the end of the spring session.

2012-13: Played in all 13 games, appearing for 74 plays on special teams ... Had one tackle ... Saw action on special teams in the opener against Georgia Tech, as well as against Austin Peay and at Pittsburgh ... Was in on six special teams plays against Cincinnati ... Contributed on special teams at North Carolina ... Saw action on special teams at Miami and against Florida State ... Contributed on six special teams plays at Boston College, adding three more against Virginia ... Saw time on special teams against Rutgers in the Russell Athletic Bowl ... Moved from backer to whip linebacker for spring practice ... Was in on three tackles during the second spring scrimmage.

2011-12: Played in all 14 games, mostly on special teams ... Played three snaps on defense and 77 on special teams for a total of 80 ... Had an assisted tackle and his first collegiate interception in the win over Appalachian State ... Saw action for three special teams plays in the wins against ECU, Arkansas State, and Marshall ... Worked five snaps on

special teams against Clemson and six more in the win over Miami ... Played 11 snaps on special teams at Wake Forest ... Picked up a tackle on coverage against BC ... Worked three special teams plays at Duke and 12 more at Georgia Tech ... Saw action for seven snaps on coverage against UNC and another at Virginia ... Tallied three plays on coverage in the ACC Championship Game against Clemson.

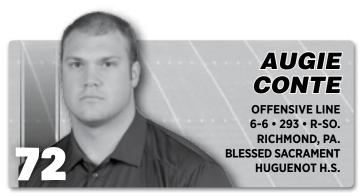
2010-11: Initially listed as a tight end ... Was moved to whip linebacker after four practices ... Redshirted while working on the scout team ... Bench pressed 330 pounds during off-season testing ... Moved to rover briefly after the first five practices in the spring ... Ended up at free safety for the last eight practices ... Had four tackles during the final spring scrimmage ... Intercepted a pass and added three tackles in the Maroon-White game.

High School: Was a quarterback and safety for Coach Bill Stachelski at Cox High ... Named second-team all-state as a senior and was named Beach District Offensive Player of the Year ... Rushed for over 900 yards and 17 touchdowns and added 366 yards passing ... Posted 36 tackles, three sacks and a pair of interceptions ... Picked off a school-record eight passes as a sophomore.

Personal: Derek James Di Nardo ... Born 4/1/92 in Virginia Beach, VA ... Son of Jimmy and Kathy Di Nardo ... Majoring in apparel, housing and resources management with a concentration in housing.

Tackles	G	UT	ΑT	Tot.	Lo	ss	Sacks
2011	14	1	1	2	0-	0	0- 0
2012	13	1	0	1	0-	0	0- 0
2013	13	3	6	9	0.5-	1	0- 0
Career	40	5	7	12	0.5-	1	0- 0
Intercepti	ons G	No.	Yds.	Avg.	TD	LG	PBU
2011	14	1	1	0.0	0	0	0
2012	13	0	0	0.0	0	0	0
2013	13	0	0	0.0	0	0	0
Career	40	1	1	0.0	0	0	0





2013-14: Played in five games ... Logged 31 plays, 13 on offense and 18 on special teams ... Was in on 13 offensive snaps against Western Carolina ... Was in on six special teams plays in the win at Miami ... Was in on special teams against Maryland, at Virginia and in the Sun Bowl ... Earned Super Iron Hokie honors in summer max testing after posting personal bests in the bench press (430), front squat (435) and push jerk (380) ... Recorded a teambest 380-pound push jerk in the spring, as well ... Set a new Tech offensive tackle record with a 380-pound power clean en route to Super Iron Hokie honors ... Earned the Dr. Richard Bullock Award (player who showed the most improvement during spring workouts) for the offense at the end of the spring session.

2012-13: Worked at offensive tackle while taking a redshirt year ... Recorded a 370-pound bench press, a 395-pound front squat and a 340-pound jerk to earn Hokie level honors in fall scout team testing ... Improved to the Super Iron Hokies level during off-season testing with a 410-pound bench, a 525-pound low box squat and a 370-pound jerk ... Spent most of his time at right tackle during the spring.

High School: A member of the PrepStar All-Atlantic Region squad for Coach Mike Henderson at Blessed Sacrament Huguenot High ... A first-team Virginia Independent Schools Division IV all-state selection as an offensive lineman his junior and senior seasons ... Also a first-team allstate selection as a defensive lineman as a senior ... A first-team All-Met selection at offensive tackle by The Richmond Times-Dispatch as a senior (honorable mention as a junior) ... Cleared the way for the Knights' run-first offense, which carried the ball for more than 2,300 yards his senior year ... BSH running backs went to his side about 80 percent of the time ... Had 49 tackles on defense ... Listed as the No. 54 offensive tackle in the country and the No. 14 prospect in Virginia by Rivals ... Ranked as the No. 64 offensive tackle in the country and the No. 26 player in his state by 247Sports ... Rated the No. 36 prospect in Virginia by The Roanoke Times ... Ranked as the No. 37 player in the state of Virginia by SuperPrep ... Listed as the No. 113 offensive tackle in the country by Scout ... Ranked as the No. 142 offensive tackle in the country, the No. 172 player in his region and the No. 37 player in the state by ESPN Recruiting Nation.

Personal: Joseph August Conte ... Born 6/12/93 in Richmond, VA ... Son of Tony and Mary Alice Conte ... Father played lacrosse at Hampden-Sydney ... Grandfather attended Virginia Tech ... Majoring in apparel, housing and resources management with a concentration in consumer studies.

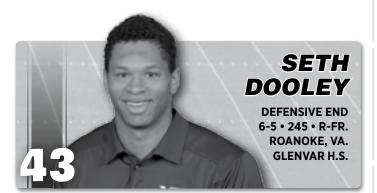


2013-14: Played in all 13 games ... Took over the primary snapping duties and logged 119 plays ... Was in on 13 special teams plays in the season opener against Alabama ... Saw action snapping three times against Western Carolina ... Was in on five special teams plays at East Carolina ... Was on to snap six times against Marshall and at Georgia Tech ... Handled the snapping duties on 12 special teams plays in the win over North Carolina ... Made a careerhigh two tackles while in on 12 special teams plays against Pittsburgh ... Was in to snap seven times against Duke ... Was in on eight special teams plays, snapping for both of Cody Journell's 56- and 47-yard field goals at Boston College ... Had one tackle while in on 11 plays, including five PAT attempts, in the win at Miami ... Logged 15 special teams plays against Maryland and nine more at Virginia ... Saw action on 12 plays in the Sun Bowl ... Recovered a fumble on a muffed punt in the bowl game which led to a Tech field goal.

2012-13: Dressed for nearly every game as the back-up long snapper, but ended up redshirting ... Put on some weight during the winter ... Saw work at both snapping spots during the spring.

High School: Lettered four times for Coach Tony Verducci at Bishop Ireton High ... A first-team all-state selection by the VISAA his senior year after making the second team as a junior.

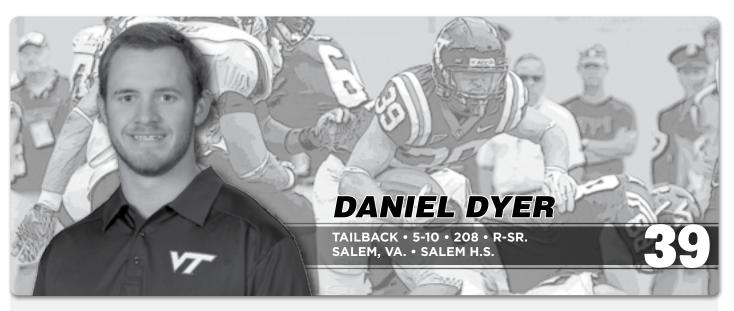
Personal: Stephen Edward D'Antuono, Jr. ... Born 3/4/94 in Alexandria, VA ... Son of Steve and Cathy D'Antuono ... His grandfather, father and uncle played college football ... Has two older sisters ... Majoring in finance.



2013-14: Was redshirted while working with the scout team as a defensive end ... Earned Iron Hokie honors in summer max testing ... Posted a 365-pound bench press in the summer max testing.

2012-13: Signed with Tech in 2012, but deferred his enrollment until January of 2013 ... Joined the team in January and went through spring workouts ... Worked at defensive end during spring practice ... Posted a quarterback sack in his first spring scrimmage.

High School: A member of the PrepStar All-Atlantic Region squad for Coach Kevin Clifford at Glenvar High ... A second-team Group A all-state selection at linebacker by VirginiaPreps ... A first-team All-Timesland selection by The Roanoke Times as a linebacker ... Led Glenvar to its second playoff berth since 1992 with 93 solo tackles, including 22 tackles for loss and four sacks ... Named first-team All-Three Rivers District and All-Region C ... Led his team in rushing with 782 yards and 11 touchdowns ... Registered 90 tackles, including 28.5 for a loss, his junior season ... Also had 8.5 sacks as a junior ...Listed as the No. 28 prospect in Virginia by Rivals ... Rated the No. 27 prospect in Virginia by The Roanoke Times ... Ranked as the No. 26 player in the state of Virginia by SuperPrep ... Ranked as the No. 69 weakside defensive end in the country and the No. 36 player in his state by 247Sports



2013-14: Played in eight games ... Was in on 63 special teams plays, making three tackles ... Saw action on special teams in the season opener against Alabama ... Appeared on seven special teams plays against Western Carolina and at East Carolina ... Made a tackle while in on special teams against North Carolina ... Was in on 16 special teams plays in the win over Pittsburgh ... Made a tackle while in on special teams against Duke ... Was in on special teams against Maryland ... Had a tackle on special teams in the Sun Bowl.

2012-13: Played in six games, mostly on special teams ... Hit the field for 14 plays, including four on offense and 10 on special teams ... Appeared on special teams against Austin Peay ... Was in on four offensive plays against Bowling Green, carrying the ball once for a yard ... Saw action on four plays at Clemson ... Contributed on special teams at Boston College ... Saw time on special teams against Rutgers in the Russell Athletic Bowl.

2011-12: Played in 11 games ... Played six snaps on offense and 30 on special teams for a total of 36 ... Rushed six times for 30 yards in first collegiate action against Appalachian State ... Saw action on two special teams plays at Marshall and five more against Clemson ... Was in on six special teams plays in the win over Miami and four more at Wake Forest ... Was in on a special teams snap against BC and three more at Duke ... Contributed on five special teams plays at Georgia Tech and two at

Virginia ... Made a solo tackle on special teams in the ACC championship game against Clemson.

2010-11: Joined the team as a walk-on ... Worked at tailback while redshirting ... Improved in all four major lifts during the off-season program ... Rushed three times for 10 yards in the first scrimmage work of the spring ... Picked up 70 yards on seven carries during the first full scrimmage ... Had a 46-yard run ... Picked up 14 yards on nine carries during the Maroon-White game and caught a 9-yard pass.

High School: Was a running back for Coach Stephen Magenbauer at Salem High ... Lettered three seasons, rushing for 793 yards and five touchdowns as a senior ... Also caught four TD passes ... Rushed for 212 yards in a game against Pulaski County ... Played fullback his junior year ... Also a four-year standout in lacrosse ... Named a Distinguished Scholar.


Personal: Daniel Huston Dyer ... Born 12/31/91 in Salem, VA ... Son of Reggie and Anna Dyer ... Graduated with a degree in human nutrition, foods and exercise with a concentration in exercise and health promotion.

Rushing	G	No.	Yds.	Avg.	TD	LG
2011	11	6	30	5.0	0	13
2012	6	1	1	1.0	0	1
2013	8	0	0	0.0	0	0
Career	25	7	31	4.4	0	13



... Listed as the No. 204 defensive end in the country by Scout ... Ranked as the No. 118 defensive end in the country, the No. 132 player in his region and the No. 24 player in the state by ESPN Recruiting Nation.

Personal: Seth Hunter Dooley ... Born 12/19/92 in Roanoke, VA ... Son of Hugh and Monique Dooley ... Has two older brothers ... Majoring in human development.

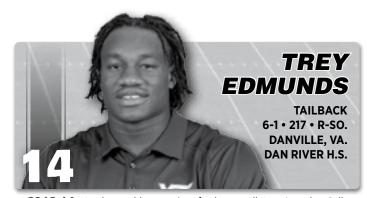


2013-14: Did not dress for any games ... Continued to work with the scout team as a linebacker ... Posted a 310-pound bench press and a 30-inch vertical jump in fall scout team max testing.

2012-13: Worked at both inside linebacker positions ... Recorded a 300-pound bench press, a 505-pound low box squat and a 320-pound push jerk in off-season team testing ... Was in on two tackles and forced a fumble during the second spring scrimmage ... Contributed six tackles for the White team in the spring game.

High School: Lettered three times for Coach Brad Lutz at Broadway High ... The state defensive player of the year as a senior who also earned all-state, all-region and all-district honors ... Region Player of the Year as a senior and a two-time district Player of the Year ... Lettered three times in baseball ... The Valley District and region Player of the Year as a senior who earned first-team all-state honors.

Personal: Joshua Daniel Eberly ... Born 10/14/93 in Harrisonburg, VA ... Son of Charles and Sonya Eberly ... Has three siblings ... Majoring in animal and poultry sciences.




2013-14: An honorable mention freshman All-American by College Football News ... Played in 12 games, starting 10 ... Was in on 516 plays at tailback in his debut season ... Led the team with 675 yards on 166 rushes, scoring 10 times on the ground ... Added two more touchdowns as part of his 17 receptions for 155 yards ... Scored his first career touchdown on a 77yard run, finishing the game with 132 yards on 20 carries, also adding a 6-yard reception in his collegiate debut against Alabama ... Scored two touchdowns, finishing the Western Carolina game with 68 yards on 15 carries ... Ran the ball 21 times for 42 yards at East Carolina ... Rushed 22 times for 110 yards in the triple overtime win over Marshall ... Carried the ball 14 times for 29 vards, scoring a touchdown against North Carolina ... Totaled 13 yards on nine rushes in the win over Pittsburgh ... Ran the ball 12 times for 44 yards against Duke ... Scored on the ground and in the air, catching four passes for 42 yards and running six times for 10 yards at Boston College ... Scored four rushing touchdowns in the win at Miami, rushing 14 times for 72 yards ... Ran the ball 16 times for 61 yards and a touchdown against Maryland ... Scored the Hokies' only touchdown on his only catch of the day, a 26-yard pass from Logan Thomas, finishing the game with 93 yards on 11 rushes at Virginia ... Suffered a broken left tibia in the Virginia game, undergoing surgery on Dec. 1 ... Missed all of spring practice.

2012-13: Worked at tailback while taking a redshirt year ... Used the off-season program to improve his strength and speed ... Ran 4.37 in the 40 and had a 375-pound front squat ... Rushed for 82 yards and a pair of touchdowns, including one of 50 yards, in the Hokies' final spring scrimmage ... Was honored as one of the top hustlers of off-season and spring workouts.

High School: A Parade All-American as a running back for Coach Ferrell Edmunds at Dan River High ... A SuperPrep and PrepStar All-American ... Named the Group A Offensive Player of the Year by VirginiaPreps ... Also a first-team Group A all-state selection at running back by VirginiaPreps ... Named the 2011 Danville Register & Bee All-Metro football offensive player of the year ... Rushed for 2,596 yards and 33 touchdowns on 283 carries, accounting for 61.5 percent of Dan River's offense ... Recorded 143 tackles (59 solo) and two sacks as a senior ... Also had four interceptions (two returned for touchdowns), two forced fumbles and a fumble recovery as a senior ... Rushed for 1,324 yards on 169 carries as a junior, scoring 13 touchdowns ... Recorded 124 tackles, 8.5 sacks and four forced fumbles as a junior ... Won a 200-meter dash state title in track and scored over 1,000 career points for his basketball team ... Listed as the No. 217 overall prospect in the country, the No. 16 outside linebacker and the No. 9 prospect in Virginia by Rivals ... Ranked as the No. 17 outside linebacker in the country by PrepStar ... Rated the No. 8 prospect in Virginia by The Roanoke Times ... Ranked as the No. 6 player in the state of Virginia by SuperPrep ... Ranked as the No. 40 outside linebacker in the country and the No. 11 player in his state by 247Sports ... Listed as the No. 42 middle linebacker in the country by Scout ... Ranked as the No. 68 "athlete" in the country, the No. 83 player in his region and the No. 17 player in the state by ESPN Recruiting Nation.

Personal: Ferrell Edmunds III ... Goes by "Trey" ... Born 12/30/94 in Danville, VA ... Son of Ferrell, Jr., and Felecia Edmunds ... Father was an NFL Pro Bowl tight end ... Has two younger brothers, one of whom is a freshman on the Tech football team ... Majoring in communication with a concentration in multimedia journalism.

Rushing	G	No.	Yds.	Avg.	TD	LG
2013	12	166	675	4.1	10	77
Receiving	G	No.	Yds.	Avg.	TD	LG
2013	12	17	155	9.1	2	26



2013-14: Played in 11 games ... Was in on 76 plays, 69 on special teams and seven more on defense, making three tackles on the year ... Saw action on special teams in the season opener against Alabama ... Appeared on defense and special teams, helping on a pair of tackles against Western Carolina ... Was in on special teams at Georgia Tech and against North Carolina ... Made a tackle while in on special teams against Pittsburgh ... Saw action on defense and special teams against Duke ... Was in on special teams at Boston College and Miami ... Saw action on special teams against Maryland, at Virginia and in the Sun Bowl.

2012-13: Worked at defensive end while taking a redshirt year ... Recorded a 320-pound bench press, a 350-pound front squat and a 270-pound push jerk in fall scout team testing ... Registered three tackles for loss, including a sack, during the first spring scrimmage ... Added a sack in the final scrimmage and added three tackles during the spring game.

High School: A SuperPrep and PrepStar All-American for Coach Chris Haddock at Centreville High ... A National Underclassmen Combine East Regional Second-Team All-America selection ... Named the Group AAA Defensive Player of the Year by VirginiaPreps ... Also a first-team Group AAA all-state selection at defensive line by VirginiaPreps ... The Co-Defensive Player of the Year and a first-team all-state selection at the Group AAA level by the Virginia High School Coaches Association ... The Northern Region Player of the Year ... A two-time All-Met selection by The Washington Post ... Made the first team his senior year as a defensive lineman ... Led Centreville to the Virginia Group AAA Division 6 title game ... Racked up 72 tackles his senior year, including 18 sacks, to go along with 32 quarterback pressures ... Also caught eight touchdown passes ... Had a 4.5-sack performance in the state semifinals against Hermitage ... Tore his ACL and meniscus in the state title game and underwent surgery in late December 2011 ... A member of the National Underclassmen Combine preseason East Regional Second-Team All-American Team ... Ranked as the No. 197 player in the country overall, the No. 13 weakside defensive end in the country and the No. 7 player in his state by 247Sports ... Listed as the No. 209 overall prospect in the country, the No. 15 outside linebacker in the country and the No. 8 prospect in Virginia by Rivals ... Ranked as the No. 18 outside linebacker in the country by PrepStar ... Rated the No. 4 prospect in Virginia by The Roanoke Times ... Ranked as the No. 2 player in the state of Virginia by SuperPrep ... Listed as the No. 23 defensive end in the country by Scout ... Ranked as the No. 17 outside linebacker in the country, the No. 27 player in his region and the No. 5 player in the state by ESPN Recruiting Nation ... Ranked as the No. 196 overall prospect in the country and the No. 19 defensive end in the country by Tom Lemming on MaxPreps ... Listed as the No. 202 player in the country and the No. 25 defensive end in the country by Scout.

Personal: Kenneth Ime Ekanem ... Born 4/8/94 in Centreville, VA ... Son of Ime and Mary Ekanem ... Has an older brother and an older sister ... Majoring in management with a concentration in entrepreneurship, innovation and technology management.

Tackles	G	UT	ΑT	Tot.	Loss	Sacks
2013	11	1	2	3	0- 0	0- 0



2013-14: Started all 13 games ... Was in on 930 offensive snaps, while also adding four special teams plays ... Had 54 knockdowns on the year ... Started at guard and was in on 60 snaps in the season opener against Alabama ... Was in on 58 plays on offense against Western Carolina ... Registered all 77 snaps at left guard at East Carolina ... Was in on all 89 plays in the triple overtime win over Marshall ... Didn't miss a play at left guard, in on all 55 snaps at Georgia Tech ... Was in on all 61 snaps on offense in the win over North Carolina ... Didn't miss a snap at left guard in the win over Pittsburgh ... Played 87 snaps at left guard and four special teams plays against Duke ... Was in on 72 offensive snaps at Boston College ... Played 79 snaps at left guard in the win at Miami ... Didn't miss a snap, in on all 70 offensive plays against Maryland ... Was in on 75 plays in the win at Virginia ... Played all 77 snaps in the Sun Bowl ... Earned the Don Williams TEAM UNITED Award (player who puts the team first during spring workouts) for the offense at the end of the spring session.

2012-13: Played in nine games, making five starts at center ... Played 428 plays, all of which came on offense ... Was in on 40 offensive snaps, grading out at 82 percent against Austin Peay ... Graded out at 88 percent, playing 35 offensive snaps against Bowling Green ... Was in on 44 offensive plays, grading out at 86 percent at North Carolina ... Earned first career start at Miami ... Graded out at 82 percent while in on 63 plays against Florida State ... Played 73 offensive snaps, grading out at 89 percent at Boston College ... Graded out at 86 percent while in on 95 offensive plays against Virginia ... Made the start in the Russell

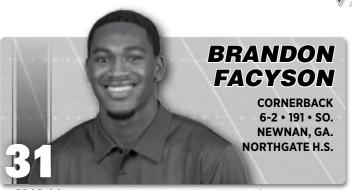
Athletic Bowl \dots Got some work at center and both guard positions during spring drills.

2011-12: Played in four games, totaling 29 offensive snaps ... One of seven true freshmen to see action against Appalachian State ... Saw action on 17 snaps at center ... Worked three snaps at Marshall and four more against BC ... Tallied five plays at Virginia.

2010-11: Entered school in January 2011 ... Went through the winter strength and conditioning program ... Opened spring working at right guard ... Switched to center after the first few practices.

High School: A quality lineman for Coach Jason White at Rockbridge County High ... Listed as the No. 25 offensive guard in the country and the No. 14 player in the state by Rivals ... Rated the No. 39 prospect in Virginia by The Roanoke Times ... Ranked the No. 35 offensive guard in the country and the No. 21 player in the state by Scout ... Listed as the No. 96 offensive guard in the country by ESPN/Scouts Inc. ... Ranked as the No. 35 player on the Virginia 37 by SuperPrep ... A member of the SuperPrep Mid-Atlantic Team ... Named to PrepStar's All-Atlantic Region Team as an offensive lineman ... Was selected to play in the 2010 Offense/Defense All-American Game in South Carolina ... Was hampered most of his senior season by a hamstring injury.

Personal: Caleb Nicholas-Wiloughby Farris ... Born 12/11/91 in Lexington, VA ... Son of Victor and Robin Farris ... Majoring in apparel, housing and resources management with a concentration in consumer studies.



2013-14: A third-team All-ACC selection by ACSMA ... A first-team Freshman All-American by 247Sports ... A second-team freshman All-American by College Football News ... Played in 12 games, starting nine ... Was in on 706 plays, 612 at corner and 96 on special teams ... Had 27 tackles, five interceptions and eight pass break ups in his first season ... Made the start at corner in his collegiate debut, finishing the opener against Alabama with a tackle ... Had an interception and two tackles against Western Carolina ... Made two interceptions and added

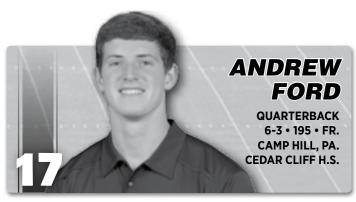
two tackles at East Carolina ... Had two tackles in the triple overtime win over Marshall ... Made three tackles, also forcing a fumble and intercepting a pass at Georgia Tech ... Had four tackles and a break up in the win over North Carolina ... Broke up a pass and added three tackles in the win over Pittsburgh ... Missed the Duke game due to a concussion ... Returned but saw limited action on defense and special teams at Boston College ... Made three tackles, including one for loss, at Miami ... Had an interception and made three tackles against Maryland ... Made two tackles at Virginia ... Had two tackles and a pass break up in the Sun Bowl against UCLA ... Earned Iron Hokie honors in summer max testing ... Sat out the spring with a stress reaction in his left leg ... Had a bone graft procedure to aid the healing process after spring concluded.

2012-13: Did not sign an NLI as he graduated from high school early and enrolled at Virginia Tech in January 2013 ... Went through off-season workouts with the team ... Was named the top defensive newcomer during spring practice ... Contributed four tackles and two pass breakups in the team's first spring scrimmage ... Intercepted a pass and added another breakup in scrimmage two, while posting a pair tackles and a break-up in the final scrimmage ... Was in on three tackles and broke up a pass in the spring game.

High School: Named 2012 All-Region 4B-AAAAA first team at cornerback ... Named to the 2012 Newnan Times-Herald All-County Team as a receiver ... Led Northgate High as a senior with 31 receptions for 439 yards and four touchdowns ... Finished with 27 tackles ... Added six pass break-ups and caused a fumble ... Played both ways as a junior, earning all-county honors at receiver (18 catches, 294 yards, 4 TDs) and all-region honors at defensive back (47 tackles, 3 interceptions) ... Listed as the No. 54 cornerback in the country and the No. 55 prospect in Georgia by Rivals ... Ranked as the No. 39 cornerback in the country and the No. 40 player in his state by 247Sports ... Listed as the No. 99 safety in the country by Scout ... Ranked as the No. 26 cornerback in the country, the No. 183 player in his region and the No. 39 player in the state by ESPN Recruiting Nation ... A member of the National Honor Society and Beta Club.

Personal: Brandon Lamar Facyson ... Born 9/8/94 in Jacksonville, FL ... Son of Karen Riggins-Taylor and Frederick Facyson ... His mother and stepfather are currently principals in Dubai ... Cousin is former North Carolina quarterback Oscar Davenport ... Majoring in biological sciences with a goal of becoming a heart surgeon.

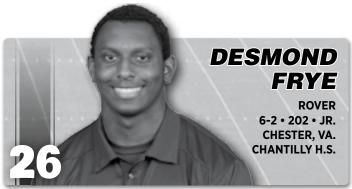
Tackles	G	UT	ΑT	Tot.	Lo	SS	Sacks	
2013	12	20	7	27	2.0-	8	0- 0	
Intercepti	ons G	No.	Yds.	Avg.	TD	LG	PBU	
2013	12	5	0	0.0	0	0	8	



2013-14: Enrolled in January 2014 after graduating from high school early ... Went through spring practice with the Hokies.

High School: Lettered three times for Coach Jim Cantafio at Cedar Cliff High ... The Gatorade State Player of the Year in Pennsylvania ... A Pennsylvania Class AAAA all-state selection to the first team ... Threw for 2,776 yards and 35 touchdowns as a senior, leading Cedar Cliff to a 9-2 record ... Completed 161 of 238 passes ... Was named the Mid-Penn Keystone Division's Offensive Player of the Year ... Participated in Elite 11 Quarterback Camp and Nike's The Opening ... Completed 225 of 339 attempts as a junior, throwing for 2,957 yards and 35 touchdowns ... Earned third-team all-state honors that season ... Listed as the No. 27 pro-style quarterback in the nation and the No. 16 prospect in Pennsylvania by Rivals ... Ranked as the No. 18 pro style quarterback in the country and the No. 9 player in his state by 247Sports ... Listed as the No. 53 quarterback in the country by Scout ... Ranked as the No. 40 pocket passing quarterback in the country, the No. 129 player in his region and the No. 27 player in the state by ESPN Recruiting Nation.

Personal: Andrew Walter Ford ... Born 10/27/95 in Camp Hill, PA ... Son of Pete and Grace Ford ... Has two younger siblings: Derek and Emily ... Enrolled in university studies.



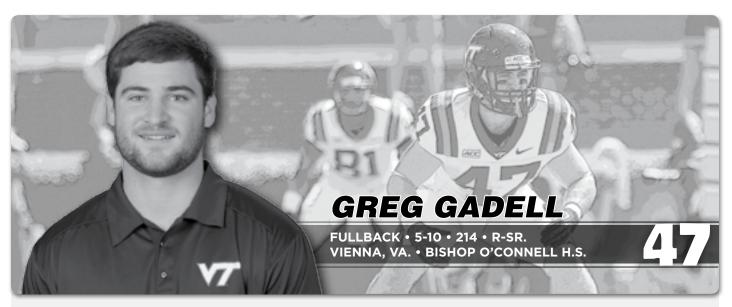
2013-14: Played in all 13 games ... Was in on 128 plays, 30 on defense and 98 on special teams, making seven tackles ... Made two tackles while in on defense and special teams in the season opener against Alabama ... Worked on defense and special teams, making two tackles, against Western Carolina ... Made a tackle while in on special teams at East Carolina ... Saw action on special teams at Georgia Tech ... Made a tackle while in at rover and on special teams against North Carolina ... Was in on 10 special teams plays in the win over Pittsburgh ... Saw action on special teams against Duke ... Was in on 12 special teams plays at Boston College ... Appeared on special teams in the win at Miami and against Maryland ... Was in on a tackle while on special teams at Virginia ... Saw action on 10 special teams plays in the Sun Bowl ... Earned the Dr. Richard Bullock Award (player who showed the most improvement during spring workouts) for the defense at the end of the spring session.

2012-13: Played in all 13 games, mostly on special teams ... Also worked at free safety ... Saw action on 108 special teams plays and 36 defensive snaps, totaling 144 plays ... Had five tackles and a pass break-up ... Played 13 snaps on defense, while also appearing on special teams against Austin Peay ... Saw time on special teams at Pittsburgh ... Had a tackle and a breakup while seeing time on special teams and defense against Bowling Green ... Appeared on special teams against Cincinnati ... Helped on a tackle while in on 11 special teams plays at North Carolina ... Saw action at both safety and on special teams against Duke ... Contributed on 10 special teams plays at Clemson ... Was in on 11 special teams plays at Miami ... Played six snaps at safety against Florida State, while also contributing on special teams ... Was in on 12 special teams plays at Boston College ... Had one tackle while in on 12 special teams plays and one defensive snap against Virginia ... Appeared on special teams against Rutgers in the Russell Athletic Bowl ... Moved to rover during spring practice ... Was in on four tackles, including one for loss during the first spring scrimmage.

High School: A National Underclassmen Combine East Regional First-Team All-America selection for Coach Kevin Tucker at Thomas Dale High ... A first-team All-Met selection at defensive back by The Richmond Times-Dispatch as a senior ... Finished with 91 tackles (46 solo) and three interceptions his senior season, returning two for touchdowns in the same game ... Also caught 16 passes as a receiver for 420 yards his senior year ... Was the Central District's defensive player of the year ... A first-team All-Central District choice both as a receiver and a defensive back ... A secondteam All-Central Region selection as both a wide receiver and defensive back ... A member of the National Underclassmen Combine preseason East Regional Second-Team All-American Team ... Registered 510 yards receiving and six touchdowns his junior season as a receiver ... Collected 50 tackles and had three interceptions from his safety position as a junior ... Ranked as the No. 23 safety in the country and the No. 14 player in his state by 247Sports ... Listed as the No. 21 prospect in Virginia by Rivals ... Rated the No. 18 prospect in Virginia by The Roanoke Times ... Ranked as the No. 21 player in the state of Virginia by SuperPrep ... Listed as the No. 93 wide receiver in the country by Scout ... Ranked as the No. 116 wide receiver in the country, the No. 113 player in his region and the No. 23 player in the state by ESPN Recruiting Nation.

Personal: Desmond Tyler Frye ... Born 3/30/94 in Newark, DE ... Son of Clinton and Allison Frye ... Has two older sisters and an older brother ... One of his older sisters (Alyssa) played basketball at the College of Charleston ... Majoring in apparel, housing and resources management.

Tackles	G	UT	ΑT	Tot.	Loss	Sacks
2013	13	3	5	8	0- 0	0- 0



2013-14: Played in all 13 games ... Was in on 113 plays, 106 coming on special teams and seven more on offense ... Saw time on special teams in the season opener against Alabama ... Was in on offense and special teams against Western Carolina and at East Carolina ... Saw action on eight special teams plays in the triple overtime win over Marshall ... Was in on special teams at Georgia Tech ... Saw action at fullback and on special teams in the win over North Carolina ... Logged 10 special teams plays in the win over Pittsburgh ... Saw action on special teams against Duke ... Was in on 13 special teams plays at Boston College ... Saw action on special teams at Miami and against Maryland ... Was in on six special teams plays in the win at Virginia ... Was on the field for 14 special teams plays in the Sun Bowl.

2012-13: Played in six games, seeing action on six offensive snaps at tailback and 11 special teams plays ... Played five offensive snaps against Austin Peay ... Saw time on special teams at Pittsburgh ... Was in on four special teams plays at Boston College ... Contributed on special teams against Virginia ... Appeared on special teams in the overtime win over Rutgers in the Russell Athletic Bowl ... Earned Super Iron Hokie

honors during the off-season program \dots Switched to fullback in the spring.

2011-12: Honed his skills on the scout team ... Worked at tailback ... Had the top front squat among the tailbacks with a lift of 385 pounds during spring testing.

2010-11: Was added to the roster for second semester as a walk-on defensive back ... Posted a 345-pound front squat during off-season strength and conditioning tests ... Moved to fullback during spring practice ... Had a 10-yard pass reception during the Maroon-White game.

High School: Played safety and running back for Coach Steve Trimble at Bishop O'Connell ... Earned second-team all-conference honors at both positions ... Also returned kicks, picking up honorable mention all-conference recognition.

Personal: Gregory Phillip Gadell ... Born 3/16/92 in Vienna, VA ... Son of Tom and Marty Gadell ... Graduated with a degree in mechanical engineering ... Pursuing a second degree in history.





2013-14: A second-team All-ACC selection by both the coaches and ACSMA ... The league's defensive rookie of the year by both groups ... A first-team Freshman All-American by the FWAA, Sporting News, 247Sports and College Football News ... Played in all 13 games, making 12 starts ... Was in on 851 plays, 757 at corner and 94 more on special teams ... Intercepted six passes and made 58 tackles in his first season ... Made the start at corner in his collegiate debut, finishing the opener against Alabama with four tackles ... Broke up the pass that led to a Detrick Bonner interception and touchdown, while also adding a pair of tackles and a hurry against Western Carolina ... Made five tackles and broke up a pass at East Carolina ... Added

an interception to his seven tackles against Marshall ... Made it back-to-back games with an interception, while also making three tackles at Georgia Tech ... Broke up a pass and made five tackles in the win over North Carolina ... Had three tackles, a break up and a hurry in the win over Pittsburgh ... Made three interceptions, adding three tackles and a break up against Duke ... Earned ACC co-Defensive Back of the Week honors for his play against Duke ... Had six tackles at Boston College ... Totaled three tackles in the win at Miami ... Made eight tackles, also forcing and recovering a fumble against Maryland ... Had an interception and four break ups, while helping lead the team with eight tackles at Virginia ... Named ACC Defensive Back for his play against Virginia ... Had two tackles in the Sun Bowl ... Earned the Don Williams TEAM UNITED Award (player who puts the team first during spring workouts) for the defense at the end of the spring session.

High School: Played for Coach Bob Milloy at Our Lady of Good Counsel ... A PARADE First-Team All-American as an athlete ... A U.S. Army All-America Game selection ... A second-team All-American by MaxPreps ... The Gatorade State Player of the Year in Maryland ... The U.S. Army All-American Defensive Player of the Year ... Listed as the No. 9 overall prospect in the country, the No. 2 cornerback in the nation and the No. 1 prospect in Maryland by Rivals ... Ranked as the No. 21 player in the country by PrepStar ... Ranked as the No. 1 player in the area of Maryland/D.C./Delaware/West Virginia in SuperPrep's preseason issue ... Ranked as the No. 31 player in the country, the No. 3



2013-14: Played in 12 games, making six starts ... Was in on 487 plays, 431 on offense and 56 on special teams ... Had 34 knockdowns on the season ... Made his first career start and was in on all 60 offensive snaps in the season opener against Alabama ... Was in on 51 offensive plays as well as special teams against Western Carolina ... Saw action on special teams against Marshall ... Was in on 21 offensive snaps, while also contributing on special teams at Georgia Tech ... Saw action on special teams against North Carolina ... Was in on 21 plays on offense, while also contributing on special teams in the win over Pittsburgh ... Was in on special teams against Duke ... Was in on 11 offensive snaps as well as special teams at Boston College ... Made the start and played 79 snaps on offense at Miami ... Didn't miss a snap, in on all 70 offensive plays as well as five special teams plays against Maryland ... Played 55 offensive snaps in the Sun Bowl as well as three on special teams ... Earned Iron Hokie honors in summer max testing.

2012-13: Played in 12 games, seeing action mostly on the field goal/PAT protect unit ... Saw action on 22 plays on offense ... Moved around between guard and tackle early on before settling as the backup at right tackle ... Appeared on special teams in the win over Georgia Tech ... Graded out at 90 percent while playing 10 offensive snaps against Austin Peay ... Saw time on special teams at Pittsburgh ... Graded out at 81 percent seeing time on offense, as well as special teams against Bowling Green ... Contributed on special teams against Cincinnati and at North Carolina ... Saw action on special teams at Miami and against Florida State ... Was in on six special teams plays at Boston College and four more against Virginia ... Appeared on special teams in the overtime win over Rutgers in the Russell Athletic Bowl ... Maintained his status

as a Super Iron Hokie in the weight room during the off-season ... Won the Dr. Richard Bullock Award as the most improved offensive player during spring workouts.

2011-12: Saw his first career action on the offensive line against Boston College, playing five snaps at guard with a knockdown ... Earned Super Iron Hokie honors in the spring testing ... Posted a 415-pound bench press and a 450-pound front squat ... His 346-pound clean was tops among the offensive linemen.

2010-11: Redshirted during the fall while continuing to work at right tackle ... Had a 435-pound front squat during off-season workouts ... Switch inside to guard for spring practice ... Continued to work on the right side.

2009-10: Entered school in January ... Went through winter workouts ... Posted a 375-pound bench press ... Spent the majority of spring practice at right tackle.

Prep School: Attended Hargrave Military Academy during the fall ... Played along the offensive line for Coach Robert Prunty ... Was listed the No. 2 prep school prospect in the country by Rivals.

High School: Played just two seasons at Buena High as an offensive lineman and defensive end ... Played for a different coach each year, including Kent Holland his senior season when he led the team in tackles four games from his defensive end position ... Also posted 14 pancake blocks in a game that year ... Had over 100 tackles to go with 27 sacks and 12 forced fumbles during his two seasons.

Personal: Laurence DeSean Gibson ... Born 3/19/91 at Fort Bragg, NC ... Son of Michelle Nash ... Has graduated with two degrees, one in sociology and one in psychology.

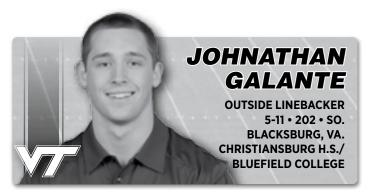


cornerback in the country and the No. 2 player in his state by 247Sports ... Listed as the No. 3 cornerback in the country by Scout ... Ranked as the No. 5 cornerback in the country, the No. 3 player in his region and the No. 1 player in the state by ESPN Recruiting Nation ... Rated as the No. 55 overall player in the country and the No. 3 cornerback by MaxPreps ... A member of the ESPN150, ranked 18th ... Participated in the Gridiron Kings and The Opening ... A preseason SuperPrep All-American ... The All-Met Offensive Player of the Year, as named by The Washington Post ... Had 44 receptions for 695 yards and seven touchdowns, including three in the WCAC championship game against rival DeMatha ... First-team All-WCAC ... Had three interceptions, eight pass breakups and 28 tackles, including a sack, as teams shied away from his side most of the season ... An All-Met selection at defensive back as a junior.

Personal: Kendall Christopher Fuller ... Born 2/13/95 in Baltimore, MD ... Son of Vincent Fuller and Nina Dorsey-Fuller ... Has three older brothers, all of whom played football for Tech – Vincent, Corey and Kyle ... Vincent played seven years in the NFL for the Tennessee Titans and Detroit Lions ... Corey is with the Detroit Lions and Kyle was drafted in the first round of the 2014 NFL Draft by the Chicago Bears ... Cousin of former Hokie football player Damien Russell ... Majoring in finance.

Tackles	G	UT	ΑT	Tot.	Lo	SS	Sacks
2013	13	38	20	58	2.5-	7	0.5- 3
Interceptio	ns G	No.	Yds.	Avg.	TD	LG	PBU
2013	13	6	1	0.2	0	3	11

hokiesports.com 53



2013-14: Joined the team in spring of 2014 as a walk-on after transferring from Bluefield College ... Went through spring practice as an outside linebacker and free safety.

Bluefield: Played the 2013 season for Coach Stacy Hairston at Bluefield (WV) College ... Started all season, averaging 9.2 tackles per game ... Had four sacks and forced three fumbles ... Played on every special teams unit.

High School: Lettered three times for Coach Tim Cromer at Christiansburg High ... An all-district selection at defensive end ... Helped lead team to a Virginia Group AA state runner-up finish ... Played quarterback, linebacker, defensive end, offensive guard and kicked during his high school career ... Also played basketball for Coach Shawn Good, a former Tech basketball player ... Team won the Virginia Group AA state title in 2012.

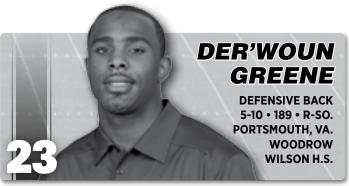
Personal: Johnathan Isaac Galante ... Born 5/27/94 in Birmingham, AL ... Son of Joe and Stephanie Galante ... Both parents went to Virginia Tech ... Has a younger sister, Isabel ... Majoring in management.



2013-14: Joined the team in spring 2014 as a walk-on.

High School: Played for Coach Christopher Beagan at Monroe Township High ... Played two years of varsity football at defensive end, defensive tackle and offensive tackle.

Personal: Laird Corey Kenley Gardner ... Born 8/3/93 in Orange, NJ ... Son of Lily and Lonsdale Gardner ... Has two older brothers – Lenneal and Lorwin – and a younger sister – Leandra ... Majoring in finance.



2013-14: Played in all 13 games ... Was in on 225 plays, 128 on defense and 97 on special teams ... Made eight tackles and broke up a pass during his debut season ... Saw action on defense and special teams, returning two kicks for 39 yards, in the season opener against Alabama ... Was in on defense as well as special teams against Western Carolina and at East Carolina ... Saw action on special teams against Marshall and at Georgia Tech ... Made a tackle while in on special teams against Pittsburgh ... Saw action on special teams against Duke and at Boston College ... Was in on 14 plays on defense and 11 special teams plays, making one tackle, at Miami ... Made four tackles and broke up a pass while in on 43 plays on defense and four special teams plays against Maryland ... Made a tackle while in on 60 defensive plays, also contributing on special teams, at Virginia ... Got three plays on defense and three more on special teams in the Sun Bowl.

2012-13: Got a brief look at wide receiver before switching to cornerback during a redshirt season ... Gained some much-needed weight during the off-season program and turned in a 35-inch vertical jump ... Moved to free safety for the spring ... Intercepted a pass and had four tackles during the first scrimmage ... Returned an interception 98 yards for a touchdown during the spring game ... Also contributed five tackles for the winning White team.

High School: A member of the PrepStar All-Atlantic Region squad for Coach Curtis Williams at Woodrow Wilson High ... A two-time first-team All-Eastern District choice as a defensive back ... As a senior, passed for 1,035 yards and eight touchdowns ... Also had 395 rushing yards and four scores ... On defense, recorded 32 tackles, four forced fumbles and had three fumble recoveries ... Listed as the No. 24 safety in the country and the No. 13 prospect in Virginia by Rivals ... Ranked as the No. 38 "athlete" in the country and the No. 17 player in his state by 247Sports ... Rated the No. 25 prospect in Virginia by The Roanoke Times ... Ranked as the No. 25 player in the state of Virginia by SuperPrep ... Listed as the No. 114 safety in the country by Scout ... Ranked as the No. 60 "athlete" in the country, the No. 79 player in his region and the No. 15 player in the state by ESPN Recruiting Nation.

Personal: Der'Woun T. Greene ... Born 6/13/94 in Portsmouth, VA ... Son of Derwood Greene and Latasha Sallee-Brown ... Has three younger brothers and two younger sisters ... Majoring in communication.

Tackles	G	UT	ΑT	Tot.	Loss	Sacks
2013	13	5	3	8	0-100	0- 0



2013-14: Sat out the year per NCAA rules after transferring from Rensselaer Polytechnic Institute ... Year served as his redshirt season ... Posted a 305-pound bench press and a 275-pound push jerk in fall scout team max testing.

RPI: Played in eight games as a sophomore ... Recorded 45 tackles, including 21 unassisted ... Had a team-high 9.5 tackles for a loss and 6.5 sacks ... Named the team's Defensive Player of the Week (9/22) ... An All-Liberty League Defensive Second-team selection ... Played nine games as a freshman ... Had 25 tackles, including 13 unassisted ... Posted 5.0 tackles for loss ... Recorded half a sack and a quarterback hurry ... Won the ream's Rookie of the Year Award.

High School: Played four years of football for Coach Erik Roadcap at Tamarac High ... A three-year starter (defensive end, tackle) and two-year captain ... Named all-conference first-team defensive end and offensive line in 2010 ... Named to The Times Union All-Area offensive line ... Named to The Troy Record All-Area squad ... A scholar-athlete ... Named second-team all-conference in 2009 ... A two-year basketball starter and captain ... Named to the Rensselaer Tip-Off Tournament All-Tournament Team ... Won the Leadership Award for physical education, athletics and academics.

Personal: Wade Edward Hansen ... Born 9/8/93 in Loudonville, NY ... Son of Craig and Pauline Hansen ... Has a younger sister, Hailey ... Majoring in history.

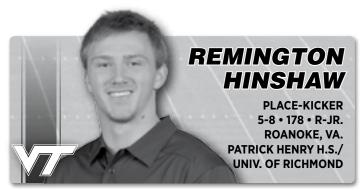


2013-14: Did not dress for any games ... Continued to work with the scout team as a defensive end ... Posted a 300-pound bench press and a 275-pound power clean in fall scout team max testing.

2012-13: Worked at defensive end while being redshirted ... Recorded a 285-pound bench press, a 295-pound front squat and a 225-pound push jerk in fall scout team testing ... Contributed a tackle for loss in the first spring scrimmage.

High School: Lettered three times for Coach Gerry Pannoni at South County High ... A two-time All-Patriot District player (second team as a junior DE, first team as a senior DE) ... Was also second-team all-district his senior year as a tight end ... A second-team All-Northern Region his senior year ... Had 11 sacks, five forced fumbles and scored a touchdown from his defensive end spot ... Led his team to a Group AAA, Division 5 state runner-up placement ... Also played basketball for two years.

Personal: Jeremy Lee Haynes ... Born 10/4/93 in Woodbridge, VA ... Son of Maria and Earl Haynes ... Has two older siblings ... Majoring in business.



2013-14: Sat out the season after transferring from the University of Richmond.

2012-13: The starter at UR ... College Sports Madness Second-Team All-CAA ... Appeared in all 11 games ... Converted 15 of 22 field goals and 36 of 42 PATs ... Set school records for most field goals in a game (4) and points by a kicker (17) in the win at VMI ... Hit both of his field goals in a victory over Gardner-Webb ... Connected on field goals from 23, 25, and 37 yards in the victory over Delaware ... Hit from 38 and 41 yards at No. 12/13 New Hampshire ... Connected on field goals from 24 and 39 yards in the win over Rhode Island ... Hit from 38 yards against No. 4 Old Dominion ... Connected from 20-yards out in the win over No. 2 James Madison.

2011-12: Played in three games as a place-kicker for Richmond, going 2 for 4 on field goal attempts and 3 for 4 on PAT's ... Made a career-long 35-yarder against William & Mary ... Contributed nine points on offense.

High School: Played for Coach Brad Bradley at Patrick Henry High ... A second-team all-state pick as a punter ... Named second-team All-Northwest Region as a kicker ... Patrick Henry High special team's MVP ... All honors came during his senior season ... Averaged 41.3 yards per punt.

Personal: Remington James Hinshaw ... Born 8/8/92 in Boston, MA ... Son of Lester and Malinda Hinshaw ... Father is a Virginia Tech alumnus ...Brother, Alec, attends Old Dominion University ... Majoring in marketing management.




2013-14: Did not see any action with the varsity squad ... Continued to work with the scout team.

2012-13: Played in one game, seeing action on two special teams plays against Austin Peay ... Had one tackle on kickoff coverage ... Recorded a 395-pound front squat in off-season testing.

2011-12: Was redshirted while working with the scout team ... Moved from linebacker to fullback for spring practice.

High School: A two-way player for Coach David Crist at Blacksburg High School ... A first-team all-district and second-team all-region selection his senior year ... Named co-MVP at the East/West all-star game ... Had three rushing touchdowns his senior year and recorded 98 tackles, including four sacks ... Had 101 tackles, two fumble recoveries, six TFLs and a sack his junior season.

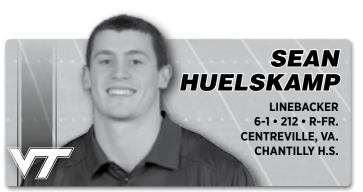
Personal: Griffin William Hite ... Born 10/7/92 in Blacksburg, VA ... Son of Anne and Billy Hite ... Father was the long-time running back coach for the Hokies ... Majoring in human development with a concentration in professional helping skills.



2013-14: Redshirted while working with the scout team as both a quarterback and tight end ... Bench pressed 315 pounds and posted a 365-pound front squat in fall scout team max testing ... Improved those numbers in spring testing, posting a 325-pound bench press, a 400-pound front squat, a 315-pound power clean and a 300-pound push jerk ... Made the permanent move to tight end for the spring ... Earned the Coaches Award for the offense for his exceptional spring session.

High School: Played for Coach Robert Jackson at Salem High ... Listed as the No. 171 overall player in the country, the No. 10 pro-style quarterback in the country and the No. 10 prospect in Virginia by Rivals ... Ranked as the No. 179 overall player in the country by PrepStar ... Rated the No. 4 prospect in Virginia by The Roanoke Times ... Ranked as the No. 5 player in Virginia in SuperPrep's preseason issue ... Ranked as the No. 114 overall player in the country, the No. 4 dual-threat quarterback in the country and the No. 7 player in his state by 247Sports ... Listed as the No. 43 quarterback in the country by Scout ... Ranked as the No. 15 dual-threat quarterback in the country, the No. 40 player in his region and the No. 14 player in the state by ESPN Recruiting Nation ... Rated as the No. 72 overall player in the country and the No. 5 combo quarterback by MaxPreps ... A member of the ESPN300, ranked 277th ... Participated in the Offense-Defense All-America Bowl ... A preseason SuperPrep All-American ... A first-team All-Eastern Region selection as an "athlete" ... A second-team All-Tidewater selection by The Virginian Pilot as a senior ... A first-team All-Beach District selection as an "athlete" and second-team selection at guarterback his senior year ... Second-team All-757 ... Completed 126 of 206 for 2,214 yards, with 18 touchdowns and six interceptions his senior season ... Also rushed for more than 505 yards and 11 touchdowns as a senior ... Completed 64 percent of his passes for 2,142 yards and 26 touchdowns, with six interceptions as a junior ... Ran for 434 yards and nine touchdowns his junior season.

Personal: Temuchin Hodges ... Goes by "Bucky" ... Born 8/8/95 in Virginia Beach, VA ... Son of Temuchin Hodges and Kimberly Thompson ... Has an older brother and a younger sister ... Majoring in human development with a concentration in child and adolescent development.




2013-14: Joined the team in the fall as an invited walk-on ... Was redshirted as he worked with the scout team as a linebacker ... Posted a 285-pound bench press and a 400-pound front squat in fall scout team max testing.

High School: Lettered three times for Coach Mike Lalli at Chantilly ... A first-team All-Group AAA selection by Virginia Preps and the Virginia High School Coaches' Association and the Concorde District Defensive Player of the Year. ... A second-team All-Met selection by The Washington Post as a senior ... Named all-region ... Rated the No. 91 player in the state of Virginia

by The Roanoke Times ... Had more than 600 yards receiving as a tight end his final season ... Also accounted for 140 tackles as a senior, close to 40 of them for loss ... Also lettered in basketball three times.

Personal: Sean Patrick Huelskamp ... Born 2/20/95 in Fairfax, VA ... Son of Ken and Colleen Huelskamp ... Brother, Trey, plays football at Davidson ... Majoring in business.



2013-14: A second-team All-ACC selection by ACSMA and the coaches ... An honorable mention Sophomore All-American by College Football News ... Played in all 13 games, logging 80 plays ... Punted 78 times for an average of 44.1 yards, placing 24 inside the 20 with 24 punts of 50 yards or longer ... Landed three of 13 punts inside the 20, averaging 45.1 yards against Alabama ... Punted twice and averaged 43.0 yards against Western Carolina ... Punted five times, landing two inside the 20, averaging 44.0 yards at East Carolina ... Averaged 44.2 yards on five punts against Marshall ... Placed three of six punts inside the 20, averaging 42.7 yards at Georgia Tech ... Averaged 46.1 yards on eight punts in the win over North Carolina ... Set a new career high, averaging 52.8 yards on four punts in the win over Pittsburgh ... Punted three times for a 36.7 average against Duke ... Averaged 46.7 yards on three punts at Boston College ... Made a tackle and landed two of his five punts inside the 20 at Miami ... Punted 10 times, setting a new career long of 64 yards against Maryland ... Punted five times for a 44-yard average against Virginia ... Punted nine times in the Sun Bowl for a 41.2-yard average ... Had a long of 53 yards and a career-best five punts downed inside the 20-yard line.

2012-13: Played in all 13 games, serving as Tech's punter for the entire year ... Earned USA Today and ESPN.com all-bowl team honors ... Averaged 40.6 yards on 76 punts for the year ... Had a long of 53 yards with 22 inside the 20-yard line and 15 punts of 50 yards or longer ... Punted six times for a 36.2-yard average and one touchback in the opener against Georgia Tech ... Averaged 44.0 yards on five punts against Austin Peay ... Punted four times for a 40.8-yard average, placing two inside the 20 against Pittsburgh ... Punted six times for a 39.2-yard average against Bowling Green ... Had a 45.9-yard average with a touchback on seven punts against Cincinnati ... Landed one punt inside the 20, averaging 40.5 yards on four punts against Duke ... Punted five times, landing two inside the 20 at Miami ... Averaged 44.5 yards on six punts, landing three inside the 20 against Florida State ... Punted seven times, placing two inside the 20 at Boston College, also making a tackle ... Averaged 39.9 yards on nine punts, landing three inside the 20 against Virginia, adding one tackle. ... Made a tackle and put four punts inside the 20, averaging 42.2 yards on 11 punts in the win over Rutgers in the Russell Athletic Bowl ... Averaged 42.8 yards on nine punts with a long of 53 yards during spring scrimmages ... Punted six times for a 41.0 average in the spring game with a long of 50 yards.

High School: Lettered three times for Coach Chris Barrett at Terre Haute North Vigo High ... An AP all-state selection his senior year ... A Wabash Valley Coaches Association All-Star team member ... Ranked the No. 11 punter in the nation by Kohls Kicking ... Had a 74-yard punt his senior season and placed 50 percent of his punts inside the 20-yard line ... Played at the same high school as starting New York Giants punter Steve Weatherford, who was part of the Super Bowl Championship squad ... A multiple-time state qualifier in the pole vault on the indoor and outdoor track & field squad.

Personal: Joseph Andrew Hughes ... Goes by "A.J." ... Born 12/7/93 in Jasper, IN ... Son of Reed and Lynn Hughes ... Majoring in marketing management.

Punts	G	No.	Yds.	Avg.	Long	120
2012	13	79	3,204	40.6	57	22
2013	13	78	3,442	44.1	64	24
Career	26	157	6,646	42.3	64	66



2013-14: A third-team All-ACC choice by the coaches and an honorable mention All-ACC selection by ACSMA ... Started all 13 games ... Was in on 911 plays, 801 on defense and 110 on special teams ... Made 71 tackles and two interceptions, adding a pair of hurries and breakups ... Returned 26 punts for 139 yards ... Tallied four tackles and two hurries on defense, also returning two punts for 42 yards in the season opener against Alabama ... Returned a career-high five punts, while adding seven tackles on defense against Western Carolina ... Made five tackles at East Carolina ... Made his first career interception late in the fourth quarter and added eight tackles in the triple overtime win over Marshall ... Had two tackles at Georgia Tech ... Returned his second interception of the year 13 yards and added nine tackles in the win over North Carolina ... Made five tackles on defense, while also returning six punts for 41 yards in the win over Pittsburgh ... Made a tackle against Duke ... Totaled 11 tackles at Boston College ... Made four tackles including one for loss at Miami ... Had four tackles against Maryland ... Made seven solo tackles in the win at Virginia ... Tallied four tackles in the Sun Bowl against UCLA ... Had off-season left labrum surgery in January and missed all of spring practice.

2012-13: Started all 13 games ... Played almost 900 snaps on defense and 55 special teams plays ... Was second on the team with 83 tackles ... Had 4.5 tackles for loss, a forced fumble and four pass breakups ... Also averaged 13.9 yards per punt return, ninth-best in the nation ... Made nine tackles in his first career start against Georgia Tech ... Totaled six tackles, including 1.5 for loss, while also returning two punts for 53 yards against Austin Peay ... Earned ACC Specialist of the Week honors after scoring a touchdown on a 94-yard punt return at Pittsburgh ... Made six tackles and broke up a pass, while also returning two punts against Bowling Green ... Had seven tackles, including one for loss against Cincinnati ... Made nine tackles at North Carolina ... Broke up a pass and made eight tackles against Duke ... Had nine tackles, including one for loss at Clemson ... Made five tackles at Miami and three against Florida State, while also contributing on special teams ... Recorded six tackles in the win at Boston College, also returning three punts for 32 yards ... Broke up a pass and had four tackles against Virginia ... Made six tackles and broke up a pass in the win over Rutgers in the Russell Athletic Bowl ... A Super Iron Hokie during off-season testing ... Shared a sack in the first spring scrimmage ... Returned two punts for 45 yards during the final scrimmage ... Won the Frank O. Moseley Award as the defensive player who showed the most hustle during the off-season and spring workouts.

2011-12: Played in all 14 games ... Played 25 snaps on defense and 139 on special teams ... One of seven true freshmen to see action ... Had two tackles in his collegiate debut against Appalachian State ... Was in on eight special teams plays at ECU ... Worked nine plays on special teams in the win over Arkansas State ... Credited with an assisted tackle on special

teams and returned a punt 9 yards in the win at Marshall ... Assisted on a special teams tackle and returned a punt three yards against Clemson ... Worked nine special teams plays in the win over Miami ... Picked up a tackle while seeing action on defense and special teams at Wake Forest ... Saw brief time at corner and worked 14 special teams plays against BC ... Added six plays on special teams at Duke and nine more at Georgia Tech and UNC ... Contributed for 14 total plays, including three at corner at Virginia ... Notched two solo stops in the ACC Championship Game against Clemson on 11 snaps ... Moved to safety during the spring and played both spots ... Returned a punt 88 yards for a touchdown during one spring scrimmage ... Intercepted a pass in another.

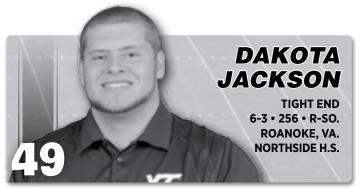
High School: An All-America selection by SuperPrep and PrepStar ... A unanimous selection for Mountain Valley Conference Most Valuable Player as a senior ... Had 36 tackles and four interceptions his senior season and also ran for 1,200 yards and 11 touchdowns ... Earned firstteam All-MVC honors at running back and defensive back his final year ... Selected to play in the prestigious Big 33 Football Classic ... A preseason All-American by SuperPrep and PrepStar ... A first-team All-MVC selection at defensive back as a junior ... Recorded 43 tackles, 16 pass break-ups, four interceptions and two forced fumbles that season ... Ranked as the No. 6 player in the state on the Pennsylvania 32 and the No. 12 defensive back in the country by SuperPrep ... Listed as the No. 175 player in the country, the No. 18 cornerback in the nation and the No. 5 player in the state of Pennsylvania by Rivals ... Listed as the No. 17 cornerback in the country by Scout ... Rated the No. 25 cornerback in the country by Tom Lemming on MaxPreps ... Ranked as the No. 38 cornerback in the country by ESPN.com/Scouts, Inc. ... Rated the No. 19 defensive back in the country and the No. 6 player in Pennsylvania in SuperPrep's preseason edition.

Personal: Kyshoen F. Jarrett ... Born 5/4/93 ... Son of Vinise Capers ... Majoring in human development with a concentration in professional helping skills.

Tackles	G	UT	ΑT	Tot.	Loss	Sacks	PBU
2011	14	4	3	7	0- 0	0- 0	0
2012	13	58	25	83	4.5- 9	0- 0	4
2103	13	41	30	71	1.0- 2	0- 0	2
Career	40	103	58	161	5.5- 1	0- 0	6
Interception	ns G	No.	Yds.	Avg.	TD L	G	
2013	13	2	13	6.5	0 1	13	
Punt Return	ı G	No.	Yds.	Avg.	TD L	G	
2011	14	2	12	6.0	0	9	
2012	13	18	250	13.9	1 9	94	
Career	27	20	262	13.1	1 9	94	



hokiesports.com 57

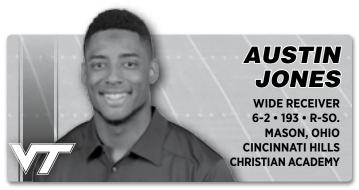


2013-14: Was in on two offensive snaps against Western Carolina, his first career action ... Bench pressed 360 pounds and posted a 275-pound power clean in fall scout team max testing.

2012-13: Worked at tight end while taking a redshirt year ... Recorded a 370-pound bench press, a 350-pound front squat and a 320-pound push jerk to earn Hokie level honors in fall scout team testing ... Upped his bench to 375 and his jerk to 335 during the off-season ... Had a 7-yard reception in the first spring scrimmage.

High School: Selected to play for USA Football's 2012 Junior National Team, which competed in the sport's junior world championship in the summer of 2012 ... A National Underclassmen Combine East Regional honorable mention All-America selection for Coach Burt Torrence at Northside High ... A member of the PrepStar All-Atlantic Region squad ... A first-team Group AA all-state selection at tight end by the Virginia High School Coaches Association ... A second-team Group AA all-state selection at tight end by VirginiaPreps ... A first-team All-Timesland selection by The Roanoke Times as a tight end ... A first-team All-Region III pick for his 11-1 team ... Caught 22 passes for 360 yards, including a game-winning touchdown late in the fourth quarter against Hidden Valley ... Also started at defensive end ... Hauled in 18 passes for 343 yards and four touchdowns his junior season ... Also had 14 tackles for a loss and 5.5 sacks his junior year ... A first-team All-Group AA tight end his junior season by The Associated Press and the Virginia High School Coaches Association ... Listed as the No. 17 prospect in Virginia by Rivals ... Rated the No. 22 prospect in Virginia by The Roanoke Times ... Ranked as the No. 20 player in the state of Virginia by SuperPrep ... Ranked as the No. 21 tight end in the country and the No. 25 player in his state by 247Sports ... Listed as the No. 42 tight end in the country by Scout ... Ranked as the No. 32 tight end in the country, the No. 86 player in his region and the No. 18 player in the state by ESPN Recruiting Nation.

Personal: Dakota Cole Jackson ... Born 10/5/93 in Roanoke, VA ... Son of Rodger and Gayle Jackson ... Majoring in apparel, housing and resources management.



2013-14: Did not dress for any games ... Battled mono for a good portion of the season, which held him back ... Posted a 275-pound bench press and a 330-pound bench press in spring max testing.

2012-13: Worked at wide receiver while taking a redshirt year ... Suffered a broken wrist early on in the season, which held him out of fall scout team testing and limited him in the off-season and spring ... Was scheduled to undergo surgery after spring practice.

High School: Lettered twice for Coach Eric Taylor at Cincinnati Hills Christian Academy ... Named all-state, all-league and all-city ... Was captain of his team.

Personal: Austin Samuel Jones ... Born 2/20/94 in Columbus, OH ... Son of Robert and Cleo Jones ... Majoring in marketing management.



2013-14: Was not part of the team ... Rejoined the program in January 2014 ... Recorded a 355-pound bench press and a 330-pound front squat in spring max testing ... Practiced at free safety and rover in the spring.

2012-13: Dressed early on, but ended up taking a redshirt ... Recorded a 350-pound bench press, a 320-pound front squat and a 260-pound clean to earn Iron Hokie honors during the off-season ... Was sidelined by a shoulder injury early in spring practices.

High School: Lettered twice for Coach Jim Poythress at Lake Braddock High ... A two-year starter who earned all-region honors his senior year ... Had eight interceptions ... Also played basketball, earning all-district honors.

Personal: Gregory Scott Jones ... Born 10/12/93 in Petersburg, VA ... Son of Karen and Scott Jones ... Grandfather played basketball at Virginia State University ... Has two sisters ... Majoring in human development.



2013-14: Saw action in three games as the top back-up ... Played 54 snaps at quarterback, most coming in the Sun Bowl ... Was in on five offensive snaps in the season opener against Alabama ... Went 3 for 4, throwing for 25 yards while in on 11 plays against Western Carolina ... Was thrust into action in the Sun Bowl after Logan Thomas was knocked out of the game with an injury ... Logged 38 snaps ... Completed 12 of 25 passes for 130 yards ... Had two interceptions.

2012-13: Played in two games as the back-up quarterback ... Completed three passes for 20 yards while in on 13 plays against Austin Peay ... Completed a 6-yard pass on 11 offensive snaps against Bowling Green ... Connected on 11 of 15 passes for 127 yards during the team's first spring scrimmage ... Threw a TD pass and an interception while completing 5 of 9 attempts in the second scrimmage ... Was 6 for 13 for 80 yards in the final scrimmage ... Tossed a 30-yard scoring pass in the spring game, going 3 for 8 for 60 yards.

2011-12: Served as the backup quarterback to Logan Thomas ... Played in three games, totaling 36 offensive snaps ... Tossed two touchdowns in his collegiate debut against Appalachian State ... Threw for 113 yards on 5 of 9 passing ... Saw action on three offensive snaps in the win at Marshall ... Was 3 of 4 passing for 40 yards at Virginia.


2010-11: Worked on the scout team while redshirting during the fall ... Improved on three of his four major lifts during off-season work ... Was 6 for 11 passing for 34 yards in the first full scrimmage of the spring ... Hit on 5 of 9 passes for 132 yards and a touchdown in the fourth scrimmage ... Connected on a 70-yard TD pass to Marcus Davis ... Completed a 17-yard TD pass to E.L. Smiling in the back corner of the end zone with two seconds remaining in the final spring scrimmage

 \dots Had 73 yards on 6 of 8 passing during that workout \dots Was 3 for 6 passing for 34 yards in the Maroon-White game.

High School: Named to PrepStar's All-Southeast Region Team as a quarterback for Coach Andre Thaddies at Atlantic High ... Rated as the No. 28 dual-threat quarterback in the country by Rivals ... Listed as the No. 55 quarterback in the country by ESPN/Scouts Inc. ... Ranked the No. 79 quarterback in the country by Scout ... Rushed for 218 yards and four scores and threw for 2,255 yards with 25 touchdowns as a senior ... Named first-team All-Palm Beach County for the Class 6A Offense ... Named to The Palm Beach Post's all-area second team ... Threw for 2,355 yards and 21 touchdowns as a junior to earn honorable mention all-area by The Palm Beach Post.

Personal: Mark Leal ... Born 1/4/92 ... Son of Orton and Jessica Trent ... Graduated with a degree in sociology ... Pursuing a second degree in philosophy.

Passing	G	Att-	Comp	Pct.	Yds.	TD	Int
2011	3	13-	9	69.2	153	2	0
2012	2	6-	4	66.7	26	0	0
2013	3	29-	15	51.7	155	0	2
Career	8	48-	28	58.3	334	2	2
Rushing	G	No.	Yds.	Avg.	TD	LG	
Rusillig	G	NO.	ius.	Avg.	יםו	LG	
2011	3	1	5	5.0	0	5	
2012	2	2	5	2.5	0	3	
2013	3	7	-16	-2.3	0	11	
Career	8	10	-6	-0.6	0	11	



2013-14: An honorable mention Sophomore All-American by College Football News ... Played in all 13 games, making six starts ... Was in on 86 plays, 638 at receiver and 48 on special teams ... Caught 45 passes for 641 yards, scoring three touchdowns ... Returned 22 kickoffs for 480 yards, averaging 21.8 yards per return ... Made the start at receiver in the season

opener against Alabama, while also returning four kickoffs for 57 yards ... Caught two passes for 20 yards against Western Carolina ... Grabbed a 30-yard touchdown pass as part of his 99 yards on eight catches at East Carolina ... Caught three passes for 21 yards against Marshall ... Totaled 67 yards on six receptions at Georgia Tech ... Scored Tech's first touchdown of the day on a 45-yard pass from Logan Thomas, finishing the North Carolina game with 57 yards on four catches ... Caught five passes for 79 yards in the win over Pittsburgh ... Returned two kickoffs for 41 yards, also catching four passes for 69 yards ... Caught two passes for 35 yards at Boston College ... Recovered a fumble in the end zone for a touchdown in the win at Miami ... Returned four kickoffs for 126 yards, including one for 88 yards, while also catching two passes for 43 yards against Maryland ... Caught four passes for 101 yards in the win over Virginia ... Had two catches for 22 yards in the Sun Bowl against UCLA.

2012-13: Played in all 13 games, making three starts ... Totaled over 410 plays, including 352 on offense and 62 on special teams ... Caught 19

hokiesports.com 59

passes for 240 yards and a touchdown ... Averaged 28.3 yards per kickoff return, 12th-best in the country ... Was in on just three offensive plays in the season opener against Georgia Tech, but hauled in a 42-yard pass to score his first career touchdown and put the Hokies ahead inside eight minutes to go in the OT thriller ... Ran the ball twice for a total of 21 yards against Austin Peay ... Returned three kicks for 77 yards against Cincinnati ... Scored a touchdown on a 93-yard kickoff return, also catching six passes for 83 yards at North Carolina ... Was in on kickoff return against Duke and at Clemson ... Returned four kickoffs for 145 yards, with a 57-yard long at Miami ... Caught two passes for 43 yards against Florida State ... Returned three kickoffs for 108 yards, including a 75-yard long in his first career start at Boston College ... Caught four passes for 33 yards against Virginia ... Made the start at receiver in the overtime win over Rutgers in the Russell Athletic Bowl ... Grabbed a 63-yard pass during the team's first spring scrimmage ... Hauled in two passes for 64 yards and a touchdown in the second scrimmage ... Added a 16-yard TD catch in the final scrimmage ... Caught two passes for 41 yards during the spring game.

2011-12: Dressed for several games but didn't play, preserving a redshirt year ... Turned in a 40-inch vertical jump and a team-best 4.28 clocking in the 40 during off-season strength and conditioning tests ... Caught five passes for 104 yards and two touchdowns during spring scrimmages ... Also blocked a punt and scored a TD on a reverse.

High School: A speedy player for Coach Frank Rocco at Lynchburg Christian Academy in Lynchburg, VA ... Ranked the No. 27 player in Virginia by The Roanoke Times ... Ranked as the No. 33 player in the state on the Virginia 43 by SuperPrep ... Grew up in The Bahamas ... Was named second-team all-state in Division I of the Virginia Independent Schools Athletic Association ... Had 25 receptions for 338 yards and six touchdowns ... Also a track star who was a VIS state champion in the 100m ... Rated the No. 1 sprinter in the Mid-Atlantic by MileStat ... Listed as the No. 183 wide receiver in the country by Scout.

Personal: Demitri Amahad Knowles ... Born 10/9/92 in The Bahamas ... Son of Keith and Jackie Knowles ... Majoring in apparel, housing and resources management with a concentration in consumer studies.

Receiving	G	No.	Yds.	Avg.	TD	LG
2012	13	19	240	12.6	1	42
2013	13	45	641	14.2	3	56
Career	26	64	881	13.8	4	56
Kick Return	G	No.	Yds.	Avg.	TD	LG
2012	13	21	595	28.5	1	94
2013	13	22	480	21.8	0	88



2013-14: Appeared for nine plays in two games ... Connected on 4 of 5 field goal attempts, going 3 for 4 from beyond 30 yards ... Made his collegiate debut against Maryland, connecting on all three PATs, and sailing a 31-yard field goal through the uprights ... Connected on all three field goal attempts, including a new long of 38 yards, adding a PAT after a Trey Edmunds touchdown at Virginia.

High School: Played three seasons for Coach Paul Test at Pioneer High ... Was first-team all-conference as a senior ... Made a career-long of 46 yards in a game, with no tee ... Hit from 63 yards in practice ... A 4.5-star rayed kicker by Chris Sailer Kicking ... Also played soccer, but did not play his senior season so he could focus on football ... His club team placed third at nationals in 2010.


Personal: Eric Kristensen ... Born 12/23/94 in Las Vegas ... Son of Daniel and Jo-Anne Kristensen ... Has an older sister, Ally ... Enrolled in university studies.



2013-14: Joined the team in the fall as an invited walk-on ... Played in 10 games, logging 39 plays ... Kicked off 39 times, averaging 61.5 yards per kick ... Kicked off three times for an average of 63.0 yards in the season opener against Alabama ... Averaged 62.6 yards on five kickoffs against Western Carolina ... Kicked off three times averaging 64.0 yards at East Carolina ... Averaged 65.0 yards on four kickoffs against Marshall ... Kicked off four times for an average of 63.5 yards at Georgia Tech ... Averaged 63.0 yards on five kickoffs against North Carolina ... Kicked off six times, averaging 63.5 per kick in the win over Pittsburgh ... Missed the Duke, Boston College and Miami games due to an injury to his kicking leg ... Returned for the Maryland game and kicked off four times, averaging 62.8 yards and also making a tackle ... Had three kickoffs at Virginia ... Kicked off twice in the Sun Bowl.

High School: A first-team all-state selection as a kicker by VirginiaPreps his senior season ... Averaged 42.5 yards per punt and dropped 48 percent of his punts inside the 20 yard line with just four touchbacks ... Was good on 11 field goals and also put 40 of his 46 kickoffs into the end zone for touchbacks ... Averaged 44 yards per punt as a junior while depositing over 70 percent of kickoffs into the end zone as a junior ... Converted 17 extra points as a junior and had seven field goals with a long of 49 yards ... Named first-team all-district and regional punter and second-team kicker ... A VirginiaPreps AA First-Team All-State punter and VirginiaPreps AA underclassmen first-team all-state punter ... Set five school kicking and punting records and one state record submitted (single game six punts for 50.33 yard average) ... Connected on four field goals and 36 extra points as a sophomore ... A Prokicker.com All-American in 2011.

Personal: Mitchell Robert Ludwig ... Born 8/10/94 in Charleston, WV ... Son of Val and Matt Ludwig ... Has a younger sister, Ellie ... Majoring in business.



2013-14: Sustained a left rotator cuff tear/labral tear during the preseason and missed the 2013 season ... Had surgery on Sept. 10, 2013 ... Was limited in spring practice.

2012-13: Played in all 13 games, making seven starts ... Played 576 plays, including 435 snaps at tight end and 141 special teams plays ... Caught 17 passes for 174 yards ... Made his first career start at tight end in the opener against Georgia Tech ... Caught a 25-yard pass against Austin Peay ... Caught two passes for 6 yards against Cincinnati ... Made two catches for 26 yards at North Carolina ... Hauled in a 30-yard pass on 40 offensive snaps against Duke ... Saw action on 63 plays at Clemson ... Caught four passes for 58 yards at Miami ... Was in on 47 offensive snaps, while also contributing on special teams against Florida State ... Caught two passes for 16 yards while

2013-14: A third-team All-ACC selection by ACSMA and the coaches ... Started all 13 games ... Was in for 672 plays, 664 at tackle and eight more on special teams ... Totaled 55 tackles, 13.5 for loss, 6.5 sacks and 16 hurries ... Finished the season opener against Alabama with four tackles, two for loss, and a sack ... Made three tackles and added a hurry against Western Carolina ... Had three QB hurries at East Carolina ... Made five tackles, including a sack, against Marshall ... Had five tackles and a hurry at Georgia Tech ... Made six tackles including a sack for a 5-yard loss in the win over North Carolina ... Added a break up and a hurry to his five-tackle outing against Pittsburgh ... Made eight tackles, including a sack, against Duke ... Had three tackles at Boston College ... Two of his three tackles were sacks in the win at Miami ... Made six tackles and added a hurry against Maryland ... Had two tackles and a hurry in the win at Virginia ... Recorded three tackles, two of which were for loss, in the Sun Bowl against UCLA ... Earned the President's Award (player who demonstrates the most outstanding leadership during the offseason program and spring workouts) for the defense at the end of the spring session.

2012-13: Played in all 13 games, making nine starts ... Totaled 464 plays on the year, including 461 defensive snaps and three special teams plays ... Recorded 35 tackles, including 6.5 for loss and 4.0 sacks ... Recovered a fumble ... Was in on 42 defensive snaps and made five tackles in the opener against Georgia Tech ... Saw action on 33 defensive snaps against Austin Peay ... Credited with two quarterback hurries and three tackles at Pittsburgh ... Had a hurry and three tackles against Bowling Green ... Sacked the quarterback twice for a 14-yard total loss against Duke ... Made it back-to-back games with a pair of sacks, this time totaling 16 yards in losses, as part of his five tackles at Clemson ... Had a QB hurry at Miami ... Made two tackles against Florida State ... Made two tackles and added two hurries at Boston College ... Recorded two hurries against Virginia ... Had seven tackles and a hurry in the win over Rutgers in the Russell Athletic Bowl ... Improved his bench press to 400 pounds during the off-season, earning Iron Hokie recognition ... Collected three tackles for loss during the Hokies' spring scrimmage ... Shared the Coaches Award for the defensive player who had an exceptional spring with safety Detrick Bonner.

2011-12: Played in 13 games, starting seven at defensive tackle ... Played nearly 350 snaps on defense and three on special teams ... Had 19 tackles, including two tackles for loss and a sack, along with six hurries and a forced fumble on the season ... One of seven true freshmen to see action ... Had two assisted tackles against Appalachian State ... Saw action on 12 defensive snaps at ECU and was credited with a quarterback hurry ... Posted a solo tackle in the win over Arkansas State ... Assisted on two tackles on 16 defensive snaps at Marshall ... Picked up five plays on the D-line against Clemson, while also working on special teams ... Worked seven plays at defensive tackle in the win over Miami ... Made first career start and had a tackle for loss during 21 snaps at Wake Forest ... Posted two solo stops against BC ... Started at Duke and forced his first career fumble, while picking up four tackles ... Did not see action at Georgia Tech, but started against UNC and made a tackle in 58 snaps ... Started at Virginia and had two tackles, a sack and three hurries Tallied another start in the ACC Championship Game against Clemson and made two solo stops to along with a hurry ... Had two tackles in the Sugar Bowl against Michigan ... Was given the George Preas Award, given to the defensive MVP of spring practice.

High School: Played for Coach Chris Bean at Atlantic High ... Rated as the No. 130 defensive tackle in the country by ESPN.com/Scouts, Inc. ... Ranked the No. 32 player in the area by The Palm Beach Post ... Recorded 78 tackles and 13 sacks his senior year ... Named a Class 6A-5A-3A football second-team All-Palm Beach County selection by The Sun-Sentinel ... Named first-team all-area as a defensive lineman by The Palm Beach Post.

Personal: Luther Maddy ... Born 1/18/93 ... Son of Jumelle and Muraline Maddy ... Majoring in apparel, housing and resources management with a concentration in residential property management.

G	UT	ΑT	Tot.	Loss	Sacks
13	10	9	19	2.0- 5	1.0- 1
13	15	20	35	6.5- 37	4.0-30
13	28	27	55	13.5- 64	6.5-47
29	63	56	109	22.0-106	11.5-78
	13 13 13	13 10 13 15 13 28	13 10 9 13 15 20 13 28 27	13 10 9 19 13 15 20 35 13 28 27 55	13 10 9 19 2.0- 5 13 15 20 35 6.5- 37 13 28 27 55 13.5- 64



hokiesports.com 61

in on 42 offensive snaps at Boston College ... Caught a 5-yard pass and saw action on special teams against Virginia ... Started at tight end in the win over Rutgers in the Russell Athletic Bowl ... Earned the Coaches Award for the offensive player who had an exceptional spring ... Had three catches for 45 yards in the spring game, including a 30-yard touchdown grab.

2011-12: Played in all 14 games, mostly on special teams ... Played 40 snaps on offense and 117 on special teams ... One of seven true freshmen to see action ... Saw action on 21 offensive snaps against Appalachian State ... Saw action on three special teams plays at ECU ... Was in on three offensive plays and three plays on special teams in the win over Arkansas State ... Worked 15 total plays, including 12 on special teams at Marshall ... Saw action for 14 plays on special teams against Clemson and eight more in the win over Miami ... Played briefly on offense at Wake Forest, while seeing action on 11 special teams plays ... Worked 16 total plays, including five at tight end against BC ... Picked up six plays on coverage at Duke and seven more at Georgia Tech ... Added eight plays on special teams against UNC and Virginia ... Also worked five plays at tight end at UVa ... Tallied 17 plays on special teams in the ACC Championship Game against Clemson.

High School: An All-Northeast Region selection for Coach Sean Henry by PrepStar ... Ranked as the No. 16 player in the state on the New Jersey 35 by SuperPrep ... Ranked as the No. 22 player in the state of New Jersey by Rivals ... Rated as the No. 40 tight end in the country by ESPN.com/ Scouts, Inc. ... Listed as the No. 48 tight end in the country by Scout ... Rated the No. 27 player in New Jersey in SuperPrep's preseason edition ... Selected to play in the Chesapeake Bowl ... Caught 36 passes for 652 yards and seven touchdowns as a senior ... Also had 63 tackles, including four sacks, 18 PBUs and three interceptions ... As a junior, caught 23 passes for 500 yards and three touchdowns and had four interceptions on defense, one of which he returned for a touchdown.

Personal: Ryan John Malleck ... Born 7/22/93 in Teaneck, NJ ... Son of Stephen and Karen Malleck ... Majoring in apparel, housing and resources management with a concentration in residential property management.

Reveiving	G	No.	Yds.	Avg.	TD	LG
2012	13	17	174	10.2	0	30
2013	W	as redsh	irted			
Career	13	17	174	10.2	0	30



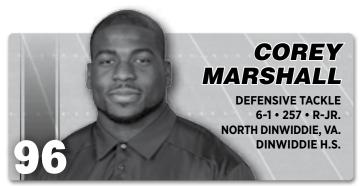
2013-14: Played in 12 games, making one start ... Made a brief move from tailback to receiver early in the preseason camp ... Was in on 149 plays, 115 on offense and 34 on special teams ... Caught nine passes for 72 yards, while also rushing 26 times for 141 yards and a touchdown ... Ran the ball five times for 15 yards in the season opener against Alabama ... Scored a touchdown on a 76-yard rush, finishing the Western Carolina game with 84 yards on five carries ... Caught a 7-yard pass at East Carolina ... Ran six times for 18 yards, while also catching three passes for 47 yards against Marshall ... Earned first start at tailback at Georgia Tech ... Saw action on offense and special teams against North Carolina ... Returned two kickoffs for 29 yards, also catching a 7-yard pass against Pittsburgh ... Caught a pass for 5 yards against Duke ... Was in on two offensive plays against Maryland ... Caught a 3-yard pass on his only play of the game at Virginia ... Carried the ball six times for 26 yards against UCLA in the Sun Bowl.

2012-13: Worked at tailback while taking a redshirt year ... Recorded a 290-pound bench press, a 370-pound front squat and a 285-pound clean in off-season testing ... Was slowed by a sprained left knee during spring drills.

High School: A member of the PrepStar All-Atlantic Region squad for Coach Chris Martin at Broughton High ... Rushed for 1,658 yards and 28 touchdowns his senior season ... Averaged 150.7 yards rushing per game as a senior ... Rushed for 1,312 yards and 13 touchdowns as a junior ... As a junior, was the CAP Eight Conference Offensive Player of the Year and earned first-team all-conference honors ... Had 1,184 yards rushing and 13 touchdowns his sophomore season ... Ranked the No. 25 wingback in the country by Tom Lemming on MaxPreps ... Listed as the No. 30 running back in the country and the No. 21 prospect in North Carolina by Rivals ... Ranked as the No. 32 running back in the country and the No. 20 player in his state by 247Sports ... Ranked as the No. 34 player in the state of North Carolina by SuperPrep ... Listed as the No. 46 running back in the country by Scout ... Ranked as the No. 47 running back in the country, the No. 456 player in his region and the No. 44 player in the state by ESPN Recruiting Nation ... Rated the No. 18 player in the state of North Carolina by The Charlotte Observer following his senior season ... Participated in track, competing in many of the sprints.

Personal: Christopher Jamal Mangus ... Born 12/2/93 in Raleigh, NC ... Son of Andrea Mangus ... Majoring in human development.

Rushing 2013	G 13	No. 26	Yds. 141	Avg. 5.4	TD	LG 76
Receiving 2013	G 13	No. 9	Yds. 72	Avg. 8.0	TD 0	LG
Kick Return	G	No.	Yds.	Avg.	TD	LG
2013	13	5	84	16.8	0	27



2013-14: Missed the first two games of the season after leaving the team in the preseason for personal reasons ... Returned to practice the week of the East Carolina game ... Was redshirted while working at defensive end on the scout team ... Earned the George Preas Award as the most valuable performer of spring practice for the defense.

2012-13: Played in all 13 games, making four starts ... Was in on 440 plays, including 392 defensive snaps and 58 special teams plays ... Recorded 26 tackles on the season, including 3.0 for loss and 1.5 sacks ... Tallied seven tackles in the opener against Georgia Tech ... Had one hurry and two tackles against Cincinnati ... Was in on 37 defensive snaps at North Carolina ... Had a QB hurry and four tackles at Clemson ... Had a tackle and a hurry at Miami ... His only tackle was a sack for an 11-yard loss against Florida State ... Had three hurries, while also helping on two tackles at Boston College ... Broke up a pass and made three tackles in the win over Rutgers in the Russell Athletic Bowl ... An Iron Hokie during off-season testing, registering a personal best 360-pound clean ... Worked mainly at end during the spring ... Was bothered late by sore knees and held out of the spring game.

2011-12: Played in all 14 games, starting one at defensive tackle ... Totaled over 240 snaps on defense ... Had 13 tackles, including three sacks, and three quarterback hurries on the season ... One of seven true freshmen to see action ... Had a solo tackle and a quarterback hurry in the win over Appalachian State ... Had two solo tackles and first collegiate sack at ECU ... Worked 22 defensive snaps in the win over Arkansas State ... Played 16 snaps on the defensive line at Marshall ... Credited with a quarterback hurry during five snaps against Clemson ... Picked up first career start at defensive tackle in the win over Miami, while assisting on a tackle during 25 defensive snaps ... Worked 25 snaps at Wake Forest and had two tackles ... Had five tackles and a sack for four lost yards against BC ... Assisted on a tackle at Duke ... Saw

brief action at defensive tackle at Georgia Tech and UNC ... Worked 14 snaps on defense at Virginia and 15 more in the ACC Championship Game against Clemson ... Added a QB hurry in the ACC Championship ... Had a sack in the Sugar Bowl against Michigan.

High School: An All-America selection for Coach Billy Mills by SuperPrep and PrepStar ... Selected to the inaugural National Underclassmen Combine All-World Gridiron Classic ... His senior year, had 122 tackles, including 27 for loss and 13.5 sacks ... Also had 19 hurries and six forced fumbles ... A first-team all-state selection as a defensive lineman by the AP and VirginiaPreps ... A first-team All-Metro selection by The Richmond Times-Dispatch and the Central District defensive player of the year ... A preseason All-American by SuperPrep and PrepStar ... Had 112 tackles, including 21 for loss, as a junior, earning first-team All-Metro honors from The Richmond Times-Dispatch ... Earned second-team All-Metro honors in 2008 ... Rated the No. 5 prospect in Virginia by The Roanoke Times ... Ranked as the No. 5 player in the state on the Virginia 43 and the No. 24 defensive lineman in the country by SuperPrep ... Ranked as the No. 7 player in the state and the No. 21 strongside defensive end in the country by Rivals ... Listed as the No. 17 defensive end in the country by Scout ... Ranked as the No. 90 defensive tackle in the country by ESPN.com/Scouts, Inc. ... Rated the No. 28 defensive lineman in the country in SuperPrep's preseason edition.

Personal: Corey Parker Marshall ... Born 5/18/93 in Richmond, VA ... Son of Joyce Combs-Marshall ... Majoring in human development.

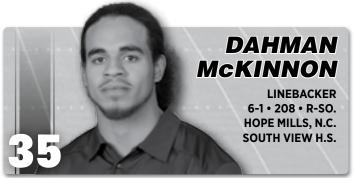
Tackles	G	UT	ΑT	Tot.	Loss	Sacks
2011	14	7	6	13	3.0- 13	3.0-13
2012	13	10	16	26	3.0- 14	1.5-12
2013	W	as redshii	ted			
Career	27	17	22	39	6.0- 27	4.5-25



2013-14: Enrolled in January, 2014 after graduating from high school early ... Went through spring practice with the Hokies in a limited role while still rehabbing the injured knee ... Was cleared for full activity at the end of spring practice.

High School: Lettered four times for Coach Mike Bosnic at Washington High ... Missed most of his senior season after tearing his right ACL in a Sept. 13 game at Charleroi ... On just 36 carries, rushed for 650 yards and 11 touchdowns ... Led the WPIAL in rushing with 2,689 yards as a junior ... Finished his career with 4,856 rushing yards ... Participated in Nike's The Opening ... Listed as the No. 25 running back in the nation and the No. 7 prospect in Pennsylvania by Rivals ... Ranked as the No. 245 player in the country, the No. 16 running back in the country and the No. 4 player in his state by 247Sports ... Listed as the No. 170 player in the country and the No. 18 running back in the country by Scout ... Ranked as the No. 53 running back in the country, the No. 57 player in his region and the No. 9 player in the state by ESPN Recruiting Nation.

Personal: Shai Avian McKenzie ... Born 9/19/95 in Washington, PA ... Son of Sean McKenzie and Misty Nolder ... Has four siblings: Darnel, Sean, Sheniah and Gabby ... Enrolled in university studies.



2013-14: Played in 12 games ... Was in on 83 special teams plays, making 11 tackles ... Made three tackles on special teams against Western Carolina ... Added a tackle while in on special teams at East Carolina ... Made two tackles on special teams against Marshall ... Saw action on special teams at Georgia Tech and against North Carolina ... Played on special teams in the win over Pittsburgh ... Made a tackle while in on 12 special teams plays at Boston College ... Saw action on 11 special teams plays at Miami ... Made a tackle while in on special teams plays at Virginia ... Set a new program record for inside linebackers with a 4.40 40-yard dash in spring testing.

2012-13: Worked at whip linebacker while taking a redshirt year ... Recorded a 385-pound bench press, a 390-pound front squat and a 310-pound push jerk to earn Super Iron Hokie honors in fall scout team testing ... Switched to the backer position for spring practice ... Was in on five tackles, including two for losses, during the final spring scrimmage ... Also in on two tackles behind the line in the spring game.

High School: A member of the PrepStar All-Atlantic Region squad for Coach Robert Ledford at South View High ... Selected to play in the Shrine Bowl of the Carolinas ... Named the All-Mid-South 4-A Conference defensive player of the year as a senior ... Recorded 155 tackles his senior season ... Tallied 144 tackles, five sacks and two interceptions as a junior ... Earned All-Mid-South 4-A Conference honors as a defensive back his junior year ... Registered 88 tackles and two interceptions as a sophomore ... Left high school holding the school record for career tackles with 389 ... Listed as the No. 38 safety in the country by Scout ... Listed as the No. 57 outside linebacker in the country and the No. 24 prospect in North Carolina by Rivals ... Ranked as the No. 59 outside linebacker in the country and the No. 23 player in his state by 247Sports ... Ranked as the No. 36 player in the state of North Carolina by SuperPrep ... Ranked as the No. 67 outside linebacker in the country, the No. 284 player in his region and the No. 23 player in the state by ESPN Recruiting Nation ... Rated the No. 23 player in the state of North Carolina by The Charlotte Observer following his senior season.

Personal: Dahman Jae McKinnon ... Born 10/20/93 in Fort Knox, KY ... Son of Rahman and Anna McKinnon ... Has a younger brother and a younger sister ... Majoring in human development.



2013-14: A second-team Freshman All-American by College Football News ... Started all 13 games ... Was in on 896 plays, 852 on offense and 44 on special teams ... Had 39 knockdown blocks ... Became the first true freshman to start the season opener at left tackle under Frank Beamer and was in on 60 offensive snaps against Alabama ... Logged 58 offensive snaps and the start at left tackle against Western Carolina ... Was in on all 77 snaps at East Carolina ... Didn't miss an offensive snap, logging 89 at left tackle

against Marshall ... Didn't miss a snap, in on all 55 plays at left tackle at Georgia Tech ... Was in on 64 plays between offense and special teams in the win over North Carolina ... Didn't miss a snap at left tackle, while also contributing on special teams against Pittsburgh ... Made the start and was in on 87 offensive snaps against Duke ... Was in on 72 snaps at left tackle at Boston College ... Logged 79 snaps on offense while also contributing on special teams in the win at Miami ... Didn't miss a snap on offense, in on all 70 plays against Maryland ... Was in on 75 snaps at left tackle at Virginia ... Played all 77 offensive snaps in the Sun Bowl.

2012-13: Enrolled at Virginia Tech in January 2013 after spending a semester at Fork Union Military ... Went through off-season workouts with the team ... Worked at the left tackle position during spring drills ... Earned the Paul Torgersen Award as the top offensive newcomer of spring practice.

Prep School: Spent one semester playing for Coach John Shuman at Fork Union Military ... Rated as the No. 14 prep player in the country by Rivals ... Ranked the No. 27 prep player in the country, the No. 3 prep offensive tackle and the No. 19 prep player in Virginia by 247Sports.

High School: A Shrine Bowl of the Carolinas selection his senior year of high school ... Was listed as the No. 19 player in South Carolina by Rivals ... Was rated the No. 69 offensive tackle in the country by Scout ... Was ranked as the No. 96 offensive tackle in the country and the No. 24 player in his state by 247Sports ... Was rated as the No. 92 offensive tackle in the country, the No. 372 player in his region and the No. 28 player in the state by ESPN Recruiting Nation.

Personal: Jonathan Lamont McLaughlin, Jr. ... Born 10/27/93 in Greensboro, NC ... Son of Jonathan, Sr., and Connie McLaughlin ... Has a younger brother and an older sister ... Cousin of former Hokie players Orion and Cam Martin ... Had perfect attendance for all 12 years of school ... Majoring in apparel, housing and resources management.



2013-14: Played in 11 games, making three starts ... Was in on 139 plays, 86 at receiver and 53 on special teams ... Was slowed by a pulled hamstring in the preseason, which cost him time early on ... Was in on seven plays at receiver against Western Carolina ... Caught a 5-yard pass at Georgia Tech ... Saw action at receiver in the wins over North Carolina and Pittsburgh ... Was in on offense and special teams against Duke ... Made his first career start at receiver, logging 15 snaps on offense at Boston College ... Was in on 11 offensive snaps and 11 special teams plays at Miami ... Made the start at receiver and was also in on special teams against Maryland ... Saw action at receiver and on special teams at Virginia ... Was in on both offense and special teams in the Sun Bowl ... Earned Iron Hokie honors in summer max testing.

2012-13: Worked at wide receiver while taking a redshirt year ... Coaches came close to playing him after a good preseason, but ended up letting him sit out the year to develop ... Recorded a 280-pound bench press, a 350-pound front squat, a 300-pound clean and a 255-pound push jerk in team testing ... Caught a 23-yard pass during the spring game ... Earned a Frank O. Moseley Award as one of the offensive players that showed the most hustle during the off-season and spring workouts.

High School: Lettered three times for Coach Greg Lilly at Benedictine ... A first-team All-VISAA all-state selection as a wide receiver as a senior ... Was second-team All-Metro ... Had 784 yards and seven touchdowns receiving ... Also had 45 yards rushing and three scores ... Named second-team all-state as a junior ... Also played lacrosse for two years.


Personal: Charles Murphy Meyer ... Born 9/21/93 in Richmond, VA ... Son of Charles Meyer and Eileen Murphy-Meyer ... Has a younger sister ... Majoring in history.



2013-14: Enrolled in January, 2014 after graduating from high school early ... Went through spring practice with the Hokies ... Started at defensive end, but was moved inside to tackle early on.

High School: Lettered four times at Massaponax High for Coach Eric Ludden ... Missed most of his senior season with a broken foot ... Was invited to the Offense-Defense All-American Bowl, but couldn't play due to injury ... Was ranked as the No. 29 player in the state of Virginia by The Roanoke Times ... Listed as the No. 27 strongside defensive end in the nation and the No. 19 prospect in Virginia by Rivals ... Ranked as the No. 14 strongside defensive end in the country and the No. 10 player in his state by 247Sports ... Listed as the No. 86 defensive end in the country by Scout ... Ranked as the No. 33 defensive end in the country, the No. 44 player in his region and the No. 13 player in the state by ESPN Recruiting Nation ... The district's defensive player of the year as a junior ... Named first-team all-area by The Fredericksburg Free Lance-Star and first-team all-state ... Threw the shot put and discus on the track team, advancing to regionals both years ... Played two years of ultimate frisbee as a forward, helping the team win the district title his sophomore year.


Personal: Vincent Jules Mihota ... Born 7/18/96 in Carmichaels, PA ... Son of John and Valerie Mihota ... His older brother, Anthony, was a starting center for Virginia's football team ... Has a younger brother, Louis ... Father was a Division III All-American at IUP and brother was an All-ACC selection ... Majoring in mathematics.



2013-14: Was redshirted ... Worked on the scout team as a linebacker ... Posted a 300-pound bench press and a 34.5-inch vertical jump in fall scout team max testing.

High School: Played at Northeastern High for Coach Antonio Moore ... Ranked as the No. 88 outside linebacker in the country and the No. 34 player in his state by 247Sports ... Listed as the No. 88 outside linebacker in the country by Scout ... Ranked as the No. 68 outside linebacker in the country, the No. 309 player in his region and the No. 30 player in the state by ESPN Recruiting Nation ... A two-time, first-team all-area selection by The Daily Advance ... Had 135 tackles, including 12 for loss, as a senior ... Recorded 107 tackles, including eight for a loss, and three sacks his junior season.

Personal: Jamieon Alexander Moss ... Born 1/13/95 in Ruston, LA ... Son of Ernest Winston and Aline Moss ... Has three younger sisters ... Majoring in English.

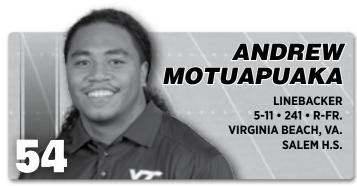


2013-14: Dressed for all 13 games as a back-up quarterback, but didn't see any game action ... Moved to the top of the depth chart midway through spring practice.

2012-13: Worked at quarterback while taking a redshirt year ... Recorded a 265-pound bench press, a 320-pound front squat and a 225-pound push jerk in fall scout team testing ... Suffered a torn meniscus in his left knee during the early stages of spring practice ... Did not participate in any scrimmages or the spring game.

High School: A member of the PrepStar All-Atlantic Region squad for Coach Tim Cromer at Christiansburg High ... A first-team Group AA all-state selection at defensive back by VirginiaPreps and a first-team utility selection by the Virginia High School Coaches Association ... A first-team All-Timesland selection by The Roanoke Times as a senior as a utility player ... Passed for 951 yards and 12 touchdowns his final year ... Ran for 646 yards and 13 scores with four alone coming in the Region IV Division 4 final ... Blocked a punt in state semifinal win at Broadway ... Had 17 tackles and forced a fumble in state final vs. Briar Woods ... Completed 50 of 93 passes for 982 yards and eight touchdowns as a junior ... Rushed for eight touchdowns as well his junior season ... Led Christiansburg to the Group AA Division 4 championship game appearance as a senior ... Also led the Blue Demons to the state semifinals as a junior ... Rated the No. 16 prospect in Virginia by The Roanoke Times ... Ranked as the No. 16 player in the state of Virginia by SuperPrep ... Ranked as the No. 50 "athlete" in the country and the No. 22 player in his state by 247Sports ... Listed as the No. 20 prospect in Virginia by Rivals ... Listed as the No. 80 quarterback in the country by Scout ... Ranked as the No. 105 "athlete" in the country, the No. 141 player in his region and the No. 26 player in the state by ESPN Recruiting Nation.

Personal: Brenden Curtis Motley ... Born 6/17/94 in Radford, VA ... Son of Andre and Brenda Motley ... Has an older sister, Daniella, who played basketball at Wofford ... The nephew of former Tech wide receiver Donald Wayne Snell ... Majoring in apparel, housing and resources management.

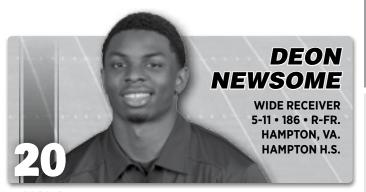


2013-14: Was redshirted ... Worked on the scout team as a linebacker ... Posted a 365-pound bench press, a 380-pound front squat and a 32.5-inch vertical jump in fall scout team max testing ... Suffered a fractured right scapula late in spring practice that required surgery.

High School: Played for Coach Robert Jackson at Salem High ... Listed as the No. 20 inside linebacker in the country and the No. 13 prospect in Virginia by Rivals ... Rated the No. 24 prospect in Virginia by The Roanoke Times ... Ranked as the No. 23 player in Virginia in SuperPrep's preseason issue ... Ranked as the No. 94 outside linebacker in the country and the No. 36 player in his state by 247Sports ... Listed as the No. 24 middle linebacker in the country by Scout ... Ranked as the No. 24 outside linebacker in

the country, the No. 48 player in his region and the No. 15 player in the state by ESPN Recruiting Nation ... Selected to play in the Chesapeake Bowl ... A second-team Group AAA all-state selection by Virginia Preps ... A first-team All-Tidewater selection by The Virginian Pilot as a senior after posting 115 tackles, including 21 tackles for loss and eight sacks ... Also had three interceptions and five forced fumbles ... A first-team All-Eastern Region selection at linebacker ... A first-team All-Beach District selection at linebacker ... First-team All-757 ... A two-time All-Tidewater selection ... Had 97 tackles and three interceptions his junior year ... Also played basketball and threw the shot put and discus for the track team.


Personal: Andrew Warren Motuapuaka ... Born 6/29/95 in Auckland, New Zealand ... Son of Siaosi and Manu Motuapuaka, who are from Tonga and went to school in New Zealand ... Has a younger brother and younger sister ... Family migrated to the U.S. and his father joined the U.S. Army ... Enrolled in university studies.



2013-14: Was redshirted ... Worked with the scout team as a wide receiver ... Posted a 300-pound bench press, a 365-pound front squat and a 37.5-inch vertical jump in fall max testing to earn Iron Hokie honors.

High School: Played for long-time coach Mike Smith at Hampton High ... Listed as the No. 28 prospect in Virginia by Rivals ... Ranked as the No. 509 overall player in the country by PrepStar ... Rated the No. 29 prospect in Virginia by The Roanoke Times ... Ranked as the No. 24 player in Virginia in SuperPrep's preseason issue ... Ranked as the No. 50 cornerback in the country and the No. 25 player in his state by 247Sports ... Listed as the No. 114 wide receiver in the country by Scout ... Ranked as the No. 120 "athlete" in the country, the No. 130 player in his region and the No. 32 player in the state by ESPN Recruiting Nation ... A first-team All-Eastern Region selection at defensive back and second-team at quarterback ... A first-team All-Peninsula District selection at both quarterback and defensive back ... Named to the Daily Press All-Star Squad as a first-team quarterback after accounting for 2,168 yards (1,141 rushing, 1,027 passing) and 29 touchdowns ... Firstteam All-757 ... Caught 15 passes for 462 yards and three touchdowns as a receiver his junior year ... Also played running back and carried the ball 40 times for 287 yards and two touchdowns his junior season.

Personal: Deon Javelle Newsome ... Born 2/5/95 in Newport News, VA ... Son of Myron Newsome and Aisha Rogers ... Father played football at Tech ... Has two younger brothers and also has two stepsisters and a stepbrother ... Cousin of former Hokie player Tyrel Wilson ... Enrolled in university studies.



2013-14: An honorable mention Sophomore All-American by College Football News ... Played in all 13 games, making one start ... Was in on 377 plays, with 313 coming on defense, 63 on special teams and one on offense ... Totaled 32 tackles, seven for loss, four sacks and 13 hurries ... Had a sack for a 10-yard loss as part of his three tackles in the season opener against Alabama ... Was in on one tackle and one QB hurry against Western Carolina ... Made three tackles, also adding two hurries, at East Carolina ... Added four tackles, a hurry and break up in the triple overtime win over Marshall ... Had one hurry while in on defense and special teams Georgia Tech ... Made a tackle and added two hurries in the win over North Carolina ... Had a career day against Pittsburgh, making three sacks for a 23-yard loss, as part of a seven-tackle outing ... Had an interception and made six tackles against Duke ... Made two tackles while in on defense and special teams at Boston College ... Had two hurries in the win at Miami ... Made a tackle while in on defense and special teams against Maryland ... Had a tackle and a break up at Virginia ... Tallied three tackles in the Sun Bowl against UCLA ... Broke the program's defensive end record with a 41-inch vertical jump in spring testing ... Also ran a 4.4 40-yard dash ... Earned the Coaches Award for the defense for his exceptional spring session.

2012-13: Played in 10 games, seeing action on 123 defensive snaps and nine special teams plays ... Tallied 17 tackles for the year, including 3.5 for loss and 2.0 sacks ... Also had a forced fumble and fumble recovery ... Was in on three tackles, including 1.5 for loss against Austin Peay ... Had two tackles on seven defensive plays against Bowling Green ... Made two tackles while in on 14 defensive snaps at North Carolina ... Forced a fumble and had a sack for an 8-yard loss against Duke ... Made four tackles and had two QB hurries at Miami ... Had three tackles, including a sack for an 8-yard loss against Florida State ... Made a tackle and broke up a pass at Boston College ... Registered a tackle in the overtime win over Rutgers in the Russell Athletic Bowl ... Clocked at 4.5 in the 40 during off-season testing ... Forced a fumble and was in on four tackles, two behind the line during the first spring scrimmage ... Posted six tackles, three for losses, in the second scrimmage ... Was in on two more tackles for loss in the spring game ... Won the Richard Bullock Award as the most improved defensive player during spring workouts.

2011-12: Was redshirted while working at defensive end ... Made some strides in the strength and conditioning program ... Posted a 38-inch vertical jump and ran a 4.63 in the 40 ... Collected four tackles, three behind the line during one of the Hokies' spring scrimmages.

High School: Played for Coach Chris Bean at Atlantic High ... Rated as the No. 140 defensive end in the country by ESPN.com/Scouts, Inc. ... Ranked the No. 35 player in the area by The Palm Beach Post ... Played just one year of high school football ... Was primarily a basketball player prior to the 2010 season and his senior season at Atlantic ... Had 70 tackles, including 11 sacks, four forced fumbles and two pass break-ups his senior year ... An honorable mention all-area selection by The Palm Beach Post ... Played in the 18th annual Palm Beach County-Treasure Coast All-Star Game.

Personal: Dadi Nicolas ... Born 9/29/92 in Port-au-Prince, Haiti ... Son of Esperanta Estime ... Majoring in sociology.

Tackles	G	UT	ΑT	Tot.	Loss		Sacks	
2013	13	22	10	32	7.0- 4	2	4.0-33	
Interception	ns G	No.	Yds.	Avg.	TD	LG	PBU	
2013	13	1	0	0.0	0	0	3	

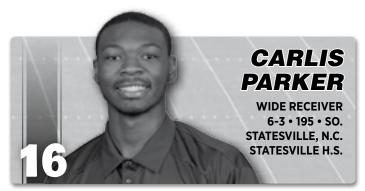


2013-14: Dressed for several games early on, but ended up redshirting while working with the scout team on the offensive line ... Bench pressed 320 pounds and posted a 315-pound power clean in fall scout team max testing.

2012-13: Did not sign an NLI as he graduated from high school early and enrolled at Virginia Tech in January, 2013 ... Went through off-season workouts with the team ... Got a look at both tackle spots during the spring.

High School: Named to the Daily Press All-Star Squad as a first-team offensive lineman ... A first-team All-Bay Rivers District selection ... Second-team All-757 ... Ranked as the No. 548 overall player in the country by PrepStar ... Rated the No. 28 prospect in Virginia by The Roanoke Times ... Ranked as the No. 29 player in the state of Virginia in SuperPrep's preseason issue ... Ranked as the No. 46 offensive tackle in the country and the No. 27 player in his state by 247Sports ... Listed as the No. 48 offensive tackle in the country by Scout ... Ranked as the No. 116 offensive tackle in the country, the No. 168 player in his region and the No. 38 player in the state by ESPN Recruiting Nation ... Caught seven passes for 265 yards as a tight end his junior season.

Personal: Jeffrey Parker Osterloh ... Born 9/1/94 in St. Louis, MO ... Son of Jeff and Betsy Osterloh ... Has a younger brother ... Majoring in environmental science with a concentration in water science and quality.



2013-14: Played in nine games, making one start ... Was in on 61 plays at receiver ... Moved to receiver full-time for the preseason camp ... Saw action at receiver in his collegiate debut against Alabama ... Was in on 16 offensive snaps at receiver against Western Carolina ... Saw action at receiver in the wins over North Carolina and Pittsburgh ... Was in on nine offensive snaps against Duke ... Saw time at receiver, making his first career start at Boston College ... Was in on eight snaps at receiver in the win at Miami ... Saw action on offense at Virginia ... Was a threat in the Sun Bowl running the jet sweep from the receiving spot ... Carried the ball six times for 40 yards.

2012-13: Did not sign an NLI as he graduated from high school early and enrolled at Virginia Tech in January 2013 ... Went through off-season workouts with the team, running the 40 in 4.45 ... Got a look at quarterback as well as wide receiver over the course of spring drills.

High School: Selected to play in the Shrine Bowl of the Carolinas ... Threw for 1,181 yards and 12 touchdowns his senior season ... Also rushed for 959 yards and 10 touchdowns as a senior ... Had 44 tackles as a safety on defense his senior year ... Listed as the No. 81 "athlete" in the country and the No. 21 prospect in North Carolina by Rivals ... Ranked as the No. 183 overall player in the country by PrepStar ... Ranked as the No. 22 player in

the state of North Carolina in SuperPrep's preseason issue ... Ranked as the No. 20 dual-threat quarterback in the country and the No. 18 player in his state by 247Sports ... Listed as the No. 137 wide receiver in the country by Scout ... Ranked as the No. 43 "athlete" in the country, the No. 163 player in his region and the No. 12 player in the state by ESPN Recruiting Nation ... Rated as the No. 8 combo quarterback in the country by MaxPreps ... Sat out nearly all of his junior season after tearing an ACL in the first game, but as a sophomore, threw for 1,892 yards and 11 touchdowns, while also rushing for 1,180 yards and 13 touchdowns.

Personal: Carlis Parker ... Born 11/24/93 in Statesville, NC ... Son of Teresa Vines and Carlis Parker, Sr. ... Has an older sister and a younger brother ... Enrolled in university studies.


Rushing G No. Yds. Avg. TD LG 2013 10 6 40 6.7 0 10



2013-14: Signed with the Hokies in 2013, but deferred his enrollment ... Enrolled at Tech in January 2014 and went through spring practices.

High School: Played at Liberty Christian Academy for Coach Frank Rocco ... A member of the ESPN300, ranked 254th ... Played in the Semper Fidelis All-American Bowl ... Selected to play in the Chesapeake Bowl ... A first-team all-state selection by Virginia Preps ... Led his team to two state titles ... Recruited by Cornell Brown.

Personal: Braxton Pfaff ... Born 9/22/94 in Lynchburg, VA ... Son of Darren and Fran Pfaff ... Has three younger brothers and a younger sister ... Majoring in business.

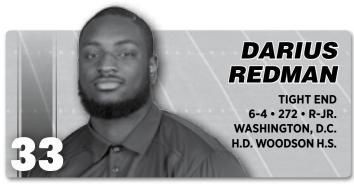


2013-14: Was redshirted ... Worked with the scout team as a wide receiver ... Posted a 270-pound front squat and a 32.5-inch vertical jump in fall max testing.

High School: Played for Coach Jeff Johnson at Patrick Henry High ... Listed as the No. 69 "athlete" in the country and the No. 23 prospect in Virginia by Rivals ... Ranked as the No. 372 overall player in the country by PrepStar ... Rated the No. 25 prospect in Virginia by The Roanoke Times ... Ranked as the No. 27 player in Virginia in SuperPrep's preseason issue ... Ranked as the No. 35 "athlete" in the country and the No. 21 player in his state by 247Sports ... Listed as the No. 98 wide receiver in the country by Scout ... Ranked as the No. 68 "athlete" in the country, the No. 66 player in his region and the No. 21 player in the state by ESPN Recruiting Nation ...

Selected to play in the Chesapeake Bowl ... A second-team All-Timesland selection at utility ... Threw for 764 yards and rushed for 772 yards as a quarterback his senior year ... Threw one touchdown his senior season, but led his team to an 8-2 regular-season record (lost in the first round of the playoffs) ... Completed 70 of 121 passes for 1,005 yards and nine touchdowns as a junior ... Rushed for 725 yards on 110 carries as well his junior season ... Was also all-state in track.

Personal: David Marcus Prince II ... Born 11/17/94 in Roanoke, VA ... Son of Monica Jones and stepfather Stark Jones ... Son of David Prince, Sr. ... Has one younger brother and two younger sisters ... Enrolled in university studies.



2013-14: Played in all 13 games, making two starts ... Was in on 370 plays, 186 at tight end and 184 on special teams ... Made three tackles while in on special teams ... Saw action at tight end and on special teams, making a tackle, in the season opener against Alabama ... Was in on special teams and offense against Western Carolina ... Made a tackle on special teams, also seeing action at tight end, at East Carolina. ... Was in on 16 special teams plays and 10 offensive snaps in the triple overtime win over Marshall ... Saw action at tight end and on special teams at Georgia Tech ... Was on the field for 20 special teams plays, while also seeing action at tight end in the win over North Carolina ... Contributed at tight end and on special teams against Pittsburgh ... Made his first career start against Duke ... Was in on 14 offensive snaps at tight end and 14 special teams plays at Boston College ... Logged 13 plays on offense and 15 special teams plays in the win at Miami ... Saw action on offense and made a tackle while in on special teams against Maryland ... Was in on 22 plays on offense and 12 on special teams at Virginia ... Forced into extended action in the Sun Bowl due to an injury and logged 54 total snaps (35 on offense).

2012-13: Played in five games, appearing on six offensive plays and 19 special teams plays ... Saw time on special teams in the season opener against Georgia Tech ... Was in on four offensive snaps against Austin Peay ... Appeared on special teams at Pittsburgh ... Saw limited action on offense against Bowling Green ... Contributed on special teams against Cincinnati ... Picked up two catches for 25 yards during the first spring scrimmage ... Caught a 9-yard pass during the spring game.

2011-12: Was redshirted and worked on the scout team ... Turned in the best 40 time among the tight ends (4.82) during spring testing ... Caught three passes for 49 yards during one spring scrimmage.

High School: An All-Atlantic Region selection by PrepStar ... A second-team All-Met selection by The Washington Post ... Caught 25 passes for 337 yards and five touchdowns his final year ... Also had five sacks and two blocked punts, one of which he returned for a score ... A preseason All-Atlantic Region selection as a tight end by PrepStar ... Caught 15 passes for 321 yards and three scores, including an 85-yarder, as a junior ... Ranked as the No. 17 player on the Mid-Atlantic 49 by SuperPrep ... Listed as the No. 65 tight end in the country by Scout ... Ranked as the No. 69 tight end in the country by ESPN.com/Scouts, Inc. ... Rated the No. 16 player in the DC/Delaware/Maryland/West Virginia area in SuperPrep's preseason edition.

Personal: Darius Walter Redman ... Born 5/9/93 in Washington, DC ... Son of Denise and Michael Redman ... Majoring in sociology.




2013-14: Played in all 13 games ... Was in on 182 plays, 30 on defense and 152 on special teams, making three tackles ... Made two tackles in the season opener against Alabama ... Saw action at corner and on special teams against Western Carolina ... Was in on nine special teams plays at East Carolina ... Saw action on special teams against Marshall and at Georgia Tech ... Was in on 12 special teams plays in the wins over North Carolina and Pittsburgh ... Saw action on special teams against Duke, at Boston College and at Miami ... Was in on 23 special teams plays against Maryland ... Saw action at corner and on special teams at Virginia ... Tallied a special teams tackle against UCLA in the Sun Bowl ... Earned Super Iron Hokie honors in summer max testing before the season after posting personal bests in the bench press (350), front squat (380) and power clean (275) ... Followed that up with Super Iron Hokie honors again in the spring after posting personal bests in the bench press (360) and front squat (400).

2012-13: Played in 12 games, appearing on 22 snaps on defense and over 90 special teams plays ... Played three special teams plays in the Georgia Tech game ... Played 13 snaps at cornerback against Austin Peay and had a solo tackle and an assist ... Saw action against Bowling Green, playing five snaps at cornerback and a limited number of special teams plays ... Was in on special teams at North Carolina ... Saw action on eight special teams plays against Duke and 10 at Clemson ... Recorded an interception and returned it for 5 yards against Florida State ... Was in on 12 special teams plays and on a defensive snap at Boston College ... Saw action on 12 special teams plays against Virginia ... Helped on a tackle in the overtime win over Rutgers in the Russell Athletic Bowl ... Turned in a 335-pound bench press and 365-pound front squat on the way the Super Iron Hokie honors during the off-season program ... Had four tackles in the first spring scrimmage ... Intercepted a pass and returned it 53 yards for a touchdown in the spring game.

High School: A member of the PrepStar All-Atlantic Region squad for Coach Roger Wrenn at Baltimore Polytechnic Institute ... Selected to play in the Chesapeake Bowl for the South (all stars from Maryland, Virginia, Washington, D.C. and West Virginia) against the North (all stars from Delaware, New Jersey and Pennsylvania) ... Recorded 48 tackles (18 solo) and five interceptions his senior season ... Was a first-team Baltimore Sun All-Met defensive back as a senior ... Was a consensus allstate selection ... Caught 18 passes for 340 yards and five touchdowns as a receiver his senior year ... A first-team big school all-state selection as a defensive back following his senior season ... As a junior, had 46 tackles and six interceptions as a defensive back, and offensively, caught 43 passes for 900 yards and six touchdowns ... Also returned two punts for touchdowns as a junior ... Had 16 career interceptions and 14 career touchdowns ... Was a second-team Baltimore Sun All-Met player as a junior ... Listed as the No. 22 prospect in Maryland by Rivals ... Ranked as the No. 20 player in the Maryland/D.C. area by SuperPrep ... Ranked as the No. 78 safety in the country and the No. 24 player in his state by 247Sports ... Listed as the No. 142 safety in the country by Scout ... Ranked as the No. 58 safety in the country, the No. 142 player in his region and the No. 22 player in the state by ESPN Recruiting Nation.

Personal: Donovan Riley ... Born 12/14/93 in Baltimore, MD ... Son of Reginald Riley and Leslie Byrd ... Has a younger sister ... Majoring in apparel, housing and resources management.

Tackles	G	UT	ΑT	Tot.	Lo	ss	Sacks
2012	12	2	2	4	0-	0	0- 0
2013	13	1	2	3	0-	0	0- 0
Career	25	3	4	7	0-	0	0- 0
Interception	ns G	No.	Yds.	Avg.	TD	LG	PBU
2012	12	1	5	5.0	0	5	0



2013-14: Joined the team as an invited walk-on for the fall camp and won the starting fullback job ... Played in all 13 games, making two starts ... Was in on 362 plays, 257 on offense and 105 on special teams ... Caught 12 passes for 78 yards, also running the ball five times for 9 yards ... Saw action on offense as well as special teams in the season opener against Alabama ... Made the start against Western Carolina at fullback and caught a 12-yard pass ... Was in on 26 snaps at fullback at East Carolina ... Caught a 5-yard pass and ran the ball once for 3 yards against Marshall ... Had an 8-yard reception at Georgia Tech ... Caught a 14-yard pass but saw limited action against North Carolina due to a sprained ankle ... Caught three passes for 7 yards, while also contributing on special teams against Pittsburgh ... Contributed on offense and special teams against Duke and at Boston College ... Caught a pass for 18 yards in the win at Miami ... Was in on 16 offensive plays, catching two passes for 7 yards, also contributing on special teams against Maryland ... Completed a 9-yard pass to Logan Thomas, also carrying the ball once for 3 yards, in the win at Virginia ... Caught two passes for 7 yards against UCLA in the Sun Bowl ... Earned the President's Award (player who demonstrates the most outstanding leadership during the offseason program and spring workouts) for the offense at the end of the spring session.

High School: Lettered four times for Coach Joshua Just at Hanover High ... Played quarterback, receiver, running back, and multiple positions on defense ... Rushed for 1,178 yards and 18 touchdowns and threw for 1,006 yards and six touchdowns as a senior ... Also caught five passes for 90 yards ... Earned first-team all-state as a utility player as a senior ... A two-time first-team All-Metro selection by The Richmond Times-Dispatch ... Was also first-team all-district and all-region ... As a junior, was a first-team all-district and second-team all-region tight end ... Was a first-team all-district and second-team All-Met quarterback selection as a sophomore and earned second-team all-district honors as a freshman ... Also played basketball, earning three letters, and lacrosse for a year.

Personal: Samuel Edward Rogers ... Born 4/12/95 in Mechanicsville, VA ... Son of Todd and Becky Rogers ... Brother, Ben, was an All-American center for Hampden-Sydney ... Enrolled in university studies.

Rushing	G	No.	Yds.	Avg.	TD	LG
2013	13	5	9	1.8	0	3
Receiving	G	No.	Yds.	Avg.	TD	LG
2013	13	12	78	6.5	0	18

2013-14: Played in five games ... Was in on 31 plays, 22 on offense and nine on special teams ... Dressed and traveled for the season opener against Alabama, but was still recovering from preseason knee surgery ... Made season debut in the win over North Carolina ... Was in on 17 plays in the win over Pittsburgh ... Was in for one snap on offense against Duke ... Saw action on five special teams plays against Maryland ... Was in on special teams at Virginia.

2012-13: Appeared in three games, playing 25 snaps on offense ... Saw time on 13 offensive snaps, grading out at 84 percent against Austin Peay ... Was in on 11 offensive snaps in the Bowling Green game ... Worked at both tackle spots during the spring before finishing at left guard.

2011-12: Played in two games, totaling 14 offensive snaps ... Saw first collegiate action on the offensive line at Marshall ... Worked 11 plays at Virginia ... Became the top backup at left tackle during the spring.

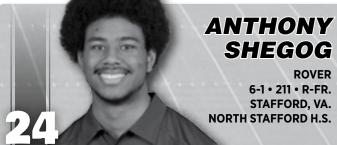
2010-11: Redshirted in the fall ... Worked at left tackle on the scout team ... Improved his mobility during the off-season ... Continued

to work at left tackle during spring drills.

High School: A SuperPrep All-American for Coach Micky Sullivan at Fork Union ... Rated the No. 7 prospect in Virginia by The Roanoke Times ... Listed as the No. 10 offensive guard in the country by ESPN/Scouts Inc. ... Ranked the No. 31 offensive tackle in the country and the No. 9 player in the state by Scout ... Listed as the No. 29 offensive tackle in the country and the No. 8 player in the state by Rivals ... Ranked as the No. 9 player on the Virginia 37 by SuperPrep ... A member of the SuperPrep Mid-Atlantic Team as an offensive lineman ... Named to PrepStar's All-Atlantic Region Team as an offensive tackle ... A preseason All-American by SuperPrep.

Personal: Mark Tyler Shuman ... Born 11/18/91 in Charlottesville, VA ... Son of John and Patricia Shuman ... Brother of former Hokie Ryan Shuman ... Graduated with a degree in sociology with a concentration in crime and deviance ... Pursuing a second degree in history.



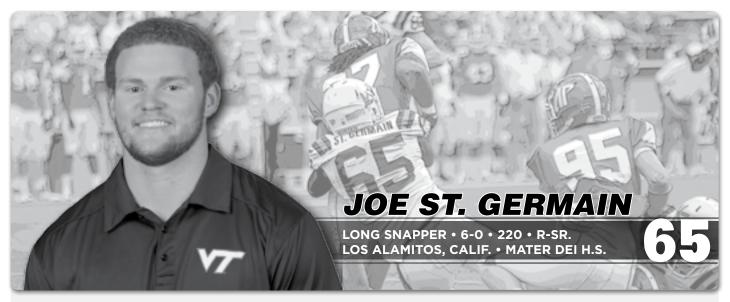


2013-14: Was redshirted ... Worked with the scout team ... Posted a 35-inch vertical jump in fall scout team max testing.

High School: Played for Coach Joseph Mangano at North Stafford ... Rated the No. 16 prospect in Virginia by The Roanoke Times ... Ranked as the No. 18 player in Virginia in SuperPrep's preseason issue ... Ranked as the No. 68 safety in the country and the No. 31 player in his state by 247Sports ... Ranked as the No. 46 "athlete" in the country, the No. 55 player in his region and the No. 17 player in the state by ESPN Recruiting Nation ... Listed as the

No. 62 safety in the country by Scout ... Committed to the Hokies on March 13, 2012 ... A first-team Group AAA all-state selection by Virginia Preps ... Named the All-Area Player of the Year by the Fredericksburg Free Lance-Star ... Scored 16 touchdowns his senior year, including two on defense and two on punt returns ... Compiled 1,111 yards of total offense, had 63 tackles, five forced fumbles, five fumble recoveries, two interceptions and blocked three extra point kicks ... Five of his eight rushing touchdowns covered 56 yards or more, including a 97-yard score against Potomac ... Had scoring touchdowns of 41 and 51 yards ... Earned first-team All-Commonwealth District and first-team All-Northwest Region honors two years in a row.

Personal: Anthony Darnell Shegog ... Born 7/24/95 in San Diego, CA ... Son of Darnell and Theresea Shegog ... Father serves in the Navy, and the family lived in San Diego and Hawaii before moving to northern Virginia to be closer to the Pentagon ... Has an older sister and an older brother ... Sister, Chay, was an All-ACC basketball player at the University of North Carolina ... Majoring in communication.



2013-14: Played in four games, logging 18 plays ... Was in on two special teams plays in the season opener against Alabama ... Logged seven special teams plays against Western Carolina ... Was in on six plays in the triple overtime win over Marshall ... Suffered a foot injury midway through the season and did not play any more, but still dressed for every game.

2012-13: Appeared in all 13 games, snapping over 130 times on punt, PATs and field goals ... Had the snaps on game-winning field goals over Georgia Tech, Virginia and Rutgers ... Was in on six plays in the season-opening win over Georgia Tech ... Appeared in 11 plays against Austin Peay and made one tackle in the game ... Was on the field for seven plays at Pittsburgh ... Contributed on 13 plays against Bowling Green ... Had a tackle while in on 11 special teams plays against Cincinnati ... Was in on nine plays at North Carolina ... Assisted on a tackle against Duke ... Was in on eight special teams plays at Clemson ... Saw action on 11 special teams plays both at Miami and against Florida

State ... Was in on 13 special teams plays at Boston College, and 14 more against Virginia ... Appeared on special teams in the overtime win over Rutgers in the Russell Athletic Bowl.

2011-12: Saw his first collegiate action snapping for a punt against Appalachian State ... Missed the majority of spring practice with a foot injury.

2010-11: Served as the backup snapper ... Dressed for games but did not see action ... Took a redshirt year ... Went through off-season program ... Continued to work on his snapping during spring practice.

High School: Was named the special team player of the year as a senior at Mater Dei ... Played for Coach Bruce Rollinson ... Had eight tackles on coverage his final season.

Personal: Joseph Edward St. Germain ... Born 12/17/91 in Orange County, CA ... Son of Terrie and Susan St. Germain ... Brother played soccer at Virginia Tech ... Graduated with a degree in finance ... Pursuing a second degree in marketing management.



2013-14: Played in all 13 games ... Was in on 75 plays, nine on offense, six on defense and 60 on special teams ... Was in on one tackle for loss ... Saw action on special teams in the season opener against Alabama ... Was in on one tackle against Western Carolina... Began working along the offensive line prior to the East Carolina game ... Was in on special teams at East Carolina, against Marshall and at Georgia Tech ... Saw his first action on offense while also contributing on special teams in the win over North Carolina ... Was in on special teams against Pittsburgh and Duke ... Saw action on special teams at Boston College and Miami ... Was in on special teams against Maryland, at Virginia and in the Sun Bowl.

2012-13: Worked at defensive tackle while redshirting ... Recorded a 395-pound bench press, a 385-pound front squat and a 270-pound push

jerk in fall scout team testing ... Upped his bench press to 420 on the way to Iron Hokie status during the off-season ... Contributed sacks in each of the first two spring scrimmages ... Collected two tackles during the spring game.

High School: A member of the PrepStar All-Atlantic Region squad for Coach Bill Stachelski at Frank W. Cox High ... A second-team All-Eastern Region selection as a defensive lineman as a senior ... Also, a first-team All-Beach District choice as a senior ... Recorded 42 tackles, including 13 for loss and four sacks, along with two fumble recoveries as a senior ... Missed two games with an injury ... Tallied 30 tackles, including four for a loss and six sacks as a junior ... Listed as the No. 24 prospect in Virginia by Rivals ... Rated the No. 25 prospect in Virginia by The Roanoke Times ... Ranked as the No. 30 player in the state of Virginia by SuperPrep ... Ranked as the No. 88 defensive tackle in the country and the No. 34 player in his state by 247Sports ... Listed as the No. 117 defensive tackle in the country by Scout ... Ranked as the No. 91 defensive tackle in the country, the No. 158 player in his region and the No. 31 player in the state by ESPN Recruiting Nation.

Personal: Alston Bernard Smith ... Born 2/28/94 in Norfolk, VA ... Son of Bruce and Carmen Smith ... Father is a former Hokie defensive lineman and NFL Hall of Famer ... Majoring in apparel, housing and resources management.



2013-14: Dressed for one game, but didn't see any game action ... Posted a 285-pound bench press and a 37-inch vertical jump in fall scout team max testing.

2012-13: Worked at rover while redshirting ... Recorded a 250-pound bench press and a 380-pound front squat in fall scout team testing ... Posted a 35-inch vertical jump during off-season testing ... Was in on two tackles during the first spring scrimmage ... Had a tackle in the spring game.

High School: Lettered three times for Coach Tim Cromer at Christiansburg High ... A first-team All-Timesland pick by The Roanoke Times as a kick returner ... Finished his senior season with 1,361 rushing yards an 22 touchdowns for the Division 4 state runner-up Blue Demons ... Played basketball for two seasons, winning a state title his senior year ... Also ran track for four seasons.

Personal: Zachary Albert Snell ... Born 7/3/94 in Christiansburg, VA ... Son of Donald Wayne and Debbie Snell ... Father (Donald Wayne) and uncle (Sidney) are both former Tech receivers ... Has an older sister ... Majoring in human development.



2013-14: An honorable mention freshman All-American by College Football News ... Played in all 13 games, making 11 starts ... Was in on 707 plays at receiver and one on special teams ... Caught 40 passes for 640 yards and a touchdown ... Both are Tech freshman records ... Made first career start against Alabama, catching a 16-yard pass ... Caught four passes for 46 yards against Western Carolina ... Grabbed three passes for 26 yards at East Carolina ... Caught four passes for 43 yards in the triple overtime win over Marshall ... Had a pair of receptions to total 32 yards at Georgia Tech ... Caught three passes for 59 yards in the win over North Carolina ... Finished the Pittsburgh game with 35 yards on two catches ... Caught two passes for 27 yards against Duke ... Logged his first 100-plus yard game with 171 yards on six receptions at Boston College ... Made it back-to-back 100-plus yard games, catching seven passes for 107 yards in the win at Miami ... Named ACC co-Receiver of the Week for his play at Miami ... Caught two passes for 29 yards against Maryland ... Caught a 15-yard pass in the win over Virginia ... Recorded three catches in the Sun Bowl against UCLA for 34 yards ... Earned the George Preas Award as the most valuable performer of spring practice for the offense.

2012-13: Caught one pass for 6 yards while in on 11 offensive plays in collegiate debut against Austin Peay ... Suffered a knee injury and missed the rest of the season ... Was granted a medical hardship waiver ... Recorded a 260-pound bench press, a 340-pound front squat and a 220-pound push jerk in fall scout team testing ... Caught seven passes for 106 yards during three spring scrimmages ... Had a 57-yard reception in the spring game and finished with three catches for 86 yards.

High School: As a senior, caught 56 passes for 1,018 yards for Coach Michael Carson at Martin Luther King High ... Had 12 touchdowns, 11 receiving and one on a return ... A first-team Group 2AAAAA all-region selection ... Played his senior year at Martin Luther King High after transferring from Duluth High ... Ranked as the No. 52 wide receiver in the country, the No. 173 player in his region and the No. 39 player in the state by ESPN Recruiting Nation ... Ranked as the No. 193 wide receiver in the country by Scout ... Ranked as the No. 280 wide receiver in the country and the No. 138 player in his state by 247Sports.

Personal: Joshua G. Stanford ... Born 7/25/94 in Toronto, Ontario ... Son of Michael and June Stanford ... Has an older brother ... Family still lives in Toronto ... Majoring in human development with a concentration in professional helping skills.

Receiving	G	No.	Yds.	Avg.	TD	LG
2012	1	1	9	9.0	0	9
2013	12	40	640	16.0	1	69
Career	13	41	649	15.8	1	69




2013-14: Left the program before the season started ... Returned to the program in January 2014.

2012-13: Worked at offensive tackle while redshirting ... Recorded a 385-pound bench press, a 515-pound low box squat and a 310-pound push jerk in off-season testing ... Got reps at left guard and left tackle during spring practice.

High School: A member of the PrepStar All-Atlantic Region squad for Coach Todd Campbell at Riverbend High ... A first-team All-Commonwealth District selection as an offensive lineman as a senior ... Named first-team all-Fredericksburg area by The Free Lance-Star ... Rated the No. 35 prospect in Virginia by The Roanoke Times ... Ranked as the No. 38 player in the state of Virginia by SuperPrep ... Listed as the No. 94 offensive tackle in the country by Scout ... Ranked as the No. 138 offensive tackle in the country and the No. 48 player in his state by 247Sports ... Ranked as the No. 158 offensive tackle in the country, the No. 229 player in his region and the No. 46 player in the state by ESPN Recruiting Nation.

Personal: Adam V. Taraschke ... Born 9/15/93 in Bethesda, MD ... Son of John and Chris Taraschke ... Has a younger brother and two younger sisters ... Majoring in business.

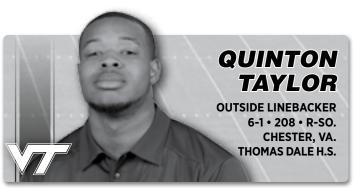


2013-14: Dressed for several games late in the season, but didn't see any action on the field ... Set a new specialist record for the program with a 36.5-inch vertical jump in spring testing.

2012-13: An invited walk-on graduated high school early and enrolled at Virginia Tech in January 2013 ... Went through off-season workouts with the team.

High School: Lettered three times for Coach Stephen Magenbauer at Salem High School.

Personal: Colton Austin Taylor ... Born 4/3/94 in Salem, VA ... Son of Greg and Jackie Taylor ... Has an older sister ... Majoring in human development.




2013-14: Did not see any varsity action, but continued to work with the scout team as an outside linebacker ... Posted a 330-pound bench press, a 365-pound front squat and a 33.5-inch vertical jump in fall scout team max testing.

2012-13: Worked at defensive back while redshirting ... Recorded a 300-pound bench press, a 330-pound low box squat and a 250-pound clean in off-season testing ... Had two tackles in the final spring scrimmage and added a tackle during the spring game.

High School: Lettered four times for Coach Kevin Tucker at Thomas Dale High ... Was first-team all-district and All Tri-Cities ... A two-year starter at quarterback who led his team to the 2009 Group AAA, Division 6 Virginia state championship ... Had nearly 3,000 all-purpose yards and 26 touchdowns in his final two seasons.


Personal: Quinton Emanuel Taylor ... Born 12/16/93 in Fredericksburg, VA ... Son of David and Laura Taylor ... Has two older brothers ... Cousin, Cornell Urquhart, played football at Virginia Tech (1982-84) ... Majoring in accounting and information systems.



2013-14: Started as a defensive end, but moved to offensive tackle in the preseason ... Dressed for several games early in the season, but ended up redshirting while working with the scout team on the offensive line ... Bench pressed 405 pounds, squatted 410 pounds and posted a 27.5-inch vertical jump in fall scout team max testing to earn Iron Hokie honors ... Followed that up in the spring with a monster showing in the spring max testing ... Earned Super Iron Hokie honors after posting a 370-pound push jerk, a team-high 600-pound back squat, a team-high 385-pound power clean and a 420-pound bench press ... Moved to offensive guard in the spring.

High School: Played for Coach Chris Watts at Liberty High ... Listed as the No. 59 overall prospect in the country, the No. 6 strongside defensive end overall and the No. 8 prospect in Virginia by Rivals ... Rated the No. 11 prospect in Virginia by The Roanoke Times ... Ranked as the No. 10 player in Virginia in SuperPrep's preseason issue ... Ranked as the No. 110 overall player in the country, the No. 9 strongside defensive end in the country and the No. 6 player in his state by 247Sports ... Listed as the No. 28 defensive tackle in the country by Scout ... Ranked as the No. 35 defensive tackle in the country, the No. 60 player in his region and the No. 19 player in the state by ESPN Recruiting Nation ... A U.S. Army All-America Game selection ... A second-team 247Sports All-American ... A preseason SuperPrep All-American ... The state's defensive player of the year for the Group AA level, as voted on by the VHSCA ... A first-team Group AA all-state selection by both the VHSCA and Virginia Preps ... Totaled over 120 total tackles, including 11 sacks, and forced four fumbles ... Earned Defensive Player of the Year honors in Region II and the Evergreen District ... Recorded 85 tackles, including 27 for a loss, 9.5 sacks and four forced fumbles his junior year ... Also had three interceptions and five blocked kicks his junior year.

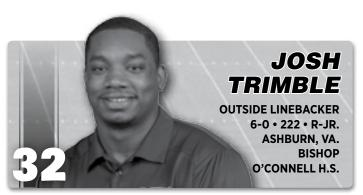
Personal: William Wyatt Teller ... Born 11/21/94 in Manassas, VA ... Son of Richard and Cheryl Teller ... Has an older brother and three older sisters ... Majoring in political science.



2013-14: Redshirted while working with the scout team as a wide receiver ... Posted a 250-pound bench press and a 39.5-pound vertical jump in the fall scout team max testing.

High School: Lettered three times for Coach Dave Crist at Blacksburg High ... Missed most of his senior season with an injury, but still put up nearly 2,000 yards of total offense ... Passed for over 1,000 yards and ran for nearly 1,000 yards his junior season ... Accounted for five touchdowns in a game against Patrick Henry H.S. (four passing, one rushing) ... A two-time state champion in the 4x400 relay in track ... Holds the school record in both the 400 and 4x400.

Personal: Terrence Michael Travis ... Born 11/14/92 in Blacksburg, VA ... Son of Charlene and Reginald Travis ... Both parents went to Virginia Tech ... Has two sisters, Joselyn and Rachel, and a brother, Marcus ... Brother, Marcus, played basketball for the Hokies ... Majoring in communication with a concentration in public relations.



2013-14: Played in 12 games, making five starts ... Was in on 365 plays, 189 on defense and 176 on special teams ... Made 20 tackles, including two for loss and a sack, and added six hurries ... Made three tackles, including one for loss, while in on defense and special teams in the season opener against Alabama ... Had three tackles against Western Carolina ... Made a pair of tackles at East Carolina ... Made a tackle while in on special teams against Marshall ... Did not make the trip to Georgia Tech due to a hip injury ... Saw limited action on defense while also contributing on special teams against North Carolina ... Earned his first career start against Pittsburgh ... Made a tackle in the Duke game ... Made the start at Boston College and had one QB hurry ... Made a tackle and had a hurry in the win at Miami ... Broke up a pass and made four tackles against Maryland ... Had three tackles, including a sack for a 15-yard loss, and three hurries at Virginia ... Recorded two tackles in the Sun Bowl against UCLA.

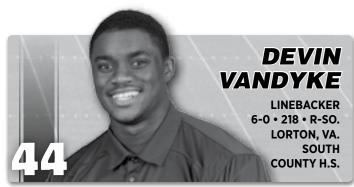
2012-13: Played in 11 games, appearing on 165 special teams plays and two defensive snaps ... Saw action on special teams in the opener against Georgia Tech, as well as against Austin Peay and at Pittsburgh ... Had one tackle on 14 special teams plays against Bowling Green ... Contributed on special teams against Cincinnati ... Had one tackle while in on 20 special teams plays at North Carolina ... Was in on 16 special teams plays at Clemson ... Was in on 24 special teams plays at Miami ... Recovered a fumble and made one tackle on 23 special teams plays against Florida State ... Saw action on 25 special teams plays at Boston College and against Virginia ... Moved to whip linebacker during spring practice ... Was in on six tackles during the spring game.

2011-12: Joined the team as a walk-on and was redshirted ... Worked at the rover position during the fall ... Switched to the backer position for spring practice ... Collected three tackles during one spring scrimmage and a sack in another.

High School: A multi-faceted player for Coach Steve Trimble at Bishop O'Connell High ... Played running back and strong safety in high school, earning first-team all-conference twice ... Was honorable mention All-Met by The Washington Post and a first-team All-DC Sports Fan selection ... Rushed for 763 yards and nine touchdowns and also caught six touchdown passes his senior season ... Defensively, recorded 94 tackles, including three sacks, with four interceptions and three fumble recoveries ... Returned three punts for touchdowns and four kickoffs for scores ... Rushed for 876 yards and six scores his junior season ... Recorded 75 tackles, three interceptions and a defensive touchdown that season ... Also played lacrosse.

Personal: Josh Taylor Trimble ... Born 7/14/92 in Fairfax, VA ... Son of Gretchen Trimble and the late Steve Trimble ... Majoring in apparel, housing and resources management with a concentration in consumer studies.

Tackles	G	UT	ΑT	Tot.	Loss	Sacks
2012	11	11	2	13	0- 0	0- 0
2013	13	5	15	20	2.0- 20	1.0-15
Career	24	16	17	33	2.0- 20	1.0-15

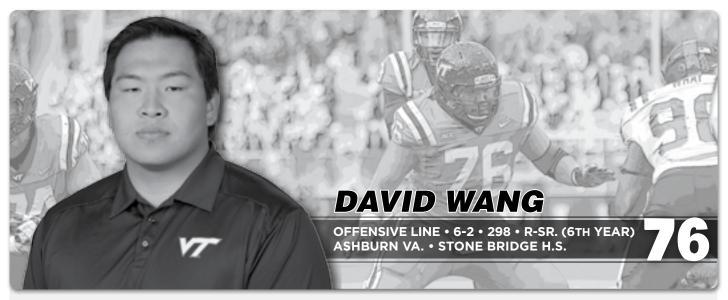


2013-14: Saw action on eight special teams plays against Western Carolina ... Suffered a torn left ACL against Western Carolina and missed the remainder of the season ... Had surgery on Oct. 8, 2013 ... Was limited in spring practice.

2012-13: Was slowed by knee issues during the fall and redshirted ... Recorded a 365-pound bench press in fall scout team testing ... Worked at the mike linebacker spot during the spring ... Posted three tackles behind the line during the spring game.

High School: A member of the PrepStar All-Atlantic Region squad for Coach Pete Bendorf at South County High ... A first-team Group AAA all-state selection at linebacker by both VirginiaPreps and the Virginia High School Coaches Association ... A first-team All-Met selection his senior year by The Washington Post ... Had 96 tackles, including 15.5 for loss and 4.5 sacks, to go along with three forced fumbles as his team made it to Virginia Group AAA Division 5 final ... The Patriot District defensive player of the year as a senior ... A first-team All-Patriot District and All-Northern Region choice as a linebacker his senior season ... Finished with 92 tackles as a junior ... Listed as the No. 41 outside linebacker in the country and the No. 11 prospect in Virginia by Rivals ... Rated the No. 13 prospect in Virginia by both The Roanoke Times and SuperPrep ... Ranked as the No. 45 outside linebacker in the country and the No. 12 player in his state by 247Sports ... Listed as the No. 66 outside linebacker in the country by Scout ... Ranked as the No. 35 outside linebacker in the country, the No. 44 player in his region and the No. 7 player in the state by ESPN Recruiting Nation.

Personal: Devin K. Vandyke ... Born 3/12/94 in Fairfax, VA ... Son of James Vandyke and Gifty Addy ... Has an older brother, Ronny, who plays football for the Hokies, as well as an older sister and a younger sister ... Majoring in marketing management.



2013-14: An honorable mention All-ACC selection by ACSMA and the coaches ... Started all 13 games, playing 895 plays on offense and tallying 63 knockdowns ... Started at center and was in on 55 snaps against Alabama in the season opener ... Was in on 58 offensive snaps against Western Carolina ... Logged all 77 snaps at center at East Carolina ... Was in on 87 offensive snaps in the triple overtime win over Marshall ... Was in at center on 49 offensive snaps at Georgia Tech ... Saw action on 53 offensive snaps in the win over North Carolina ... Was in on 53 snaps at center against Pittsburgh ... Played all 87 snaps against Duke ... Was in on 72 offensive plays at Boston College ... Was named ACC Offensive Lineman of the Week after tallying 16 knockdowns while in on 81 snaps at Miami ... Didn't miss a snap on offense, in on all 70 plays against Maryland ... Had 10 knockdowns while in on all 76 plays against Virginia ... Played all 77 offensive snaps in the Sun Bowl ... Was granted a sixth year of eligibility by the NCAA.

2012-13: Started 10 games at left guard, playing over 500 offensive snaps ... In his first start, was in on all 72 offensive snaps and graded out at 81 percent to help the Hokies top Georgia Tech ... Played 48 snaps and graded out at 85 percent against Austin Peay ... Saw limited action due to injury at Pittsburgh, but graded out at 88 percent, playing 30 snaps ... Missed the Bowling Green and Cincinnati games due to injury ... Returned to action at North Carolina but was only in on 43 offensive snaps ... Graded out at 89 percent while in on all 79 snaps at Clemson ... Was in on just 42 plays at Miami ... Had three knockdowns while in on 49 snaps against Florida State ... Was in on 71 snaps, grading out at 87 percent and adding four knockdowns at Boston College ... Was limited to just 25 plays in the win over Virginia ... Made the start against Rutgers in the Russell Athletic Bowl ... An Iron Hokie in off-season testing ... Saw work at guard and center during the spring ... Saw limited practice time during the spring due to ankle troubles ... Saw more work at center than guard ... Was held out of the spring game.

2011-12: Played in two games ... Totaled 37 snaps on offense and 12 on special teams for a total of 49 ... Played 29 snaps and graded 89 percent against Appalachian State ... Played eight snaps on offense and two on special teams at ECU before suffering a broken foot ... Was given the Coaches' Award for his exceptional spring.

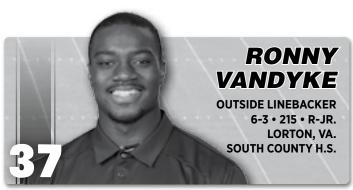
2010-11: Played in five games ... Saw his first four snaps in the East Carolina game ... Got 10 plays in the Central Michigan game ... Picked up 19 snaps with a knockdown block against Wake Forest ... Posted a knockdown while playing 25 snaps in the Duke game ... Played a three-snap series in the Virginia game ... Was a Super Iron Hokie during off-season workouts ... Turned in a 410-pound bench press and a 440-pound front squat ... Topped the offensive linemen with 380-pound clean, a 370-pound push jerk, a 35-inch vertical jump and a 4.29 timing in the NFL shuttle ... Worked in the top spot at left guard in the absence of starter Greg Nosal ... Earned the Dr. Richard Bullock Award after showing the most improvement among offensive players during spring workouts.

2009-10: Bench pressed 400 pounds after reporting in August ... Began practice working at right guard ... Suffered a shoulder injury in an early practice and underwent surgery ... Sat out the season and was redshirted ... Returned for off-season workouts and tied for the fourth-best back squat on the team at 530 pounds ... Had the top vertical jump among the offensive linemen at 34 inches ... Earned 100% Effort Awards for four of the team's six pre-spring 6 a.m. workouts ... Spent spring practice working at left guard.

High School: Helped lead Coach Mickey Thompson's team to a 2007 state title ... Ranked the No. 18 prospect in Virginia by The Roanoke Times ... Listed as the No. 44 defensive tackle nationally by ESPN/Scouts, Inc. ... Listed as the No. 59 defensive tackle prospect in the nation by Scout ... Rated the No. 44 defensive tackle prospect in the nation and the No. 23 player in the state by Rivals ... Ranked the No. 28 player in the state of Virginia by SuperPrep ... A member of SuperPrep's Mid-Atlantic Team ... Named to PrepStar's All-Atlantic Region Team as a defensive lineman ... An honorable mention selection to the All-Met team by The Washington Post ... A first-team All-Group AAA selection as an offensive lineman his junior season.

Personal: David Wang ... Born 10/28/90 in Reston, VA ... Son of Robert and Nancy Wang ... His parents were both members of the Chinese Olympic team in the 1970s ... Brother of former Hokie Ed Wang ... Graduated with a degree in management (2011) and a second degree in marketing (2013) ... Pursuing another degree in curriculum and instruction.





2013-14: Sustained a season-ending shoulder injury during the preseason after suffering a right labral tear in practice ... Had surgery on Oct. 1, 2013 ... Was limited in spring practice.

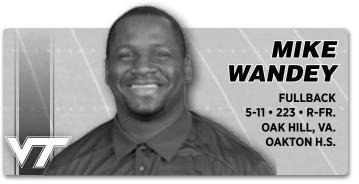
2012-13: Played in all 13 games, making two starts ... Was in on 391 plays, including 239 special teams plays and 152 defensive snaps ... Saw action on special teams in the opener against Georgia Tech ... Was in on 13 defensive snaps against Austin Peay ... Appeared on 10 special teams plays at Pittsburgh ... Had two tackles and a QB hurry against Bowling Green ... Notched two tackles while contributing on special teams and defense ... Made three tackles including one for loss at North Carolina ... Had three tackles against Duke ... Made two tackles at Clemson ... Had two tackles at Miami ... Saw limited action on defense but was in on 28 special teams plays against Florida State ... Made a tackle at Boston College ... Made five tackles in the win over Rutgers in the Russell Athletic Bowl ... Earned Super Iron Hokie honors during off-season testing ... Had three tackles in each of the last two spring scrimmages.

2011-12: Was redshirted after missing key practice time in the preseason with an injury ... Worked at the rover position when he returned to practice ... Switched to whip for the spring Won the Paul Torgersen Award as the top defensive newcomer of spring practice

High School: An All-America selection for Coach Pete Bendorf by SuperPrep and PrepStar ... A first-team all-state selection at the Group AAA level by The Associated Press and a second-team all-state selection as a defensive back by VirginiaPreps ... A first-team All-Met selection by The Washington Post ... Made 106 tackles, including 13 for loss, as a senior ... Intercepted three passes (returning two for touchdowns) and blocked three punts. ... A preseason All-American by SuperPrep and PrepStar ... Missed his entire junior season with a shoulder injury ... Rated the No. 7 safety in the country by Tom Lemming on MaxPreps ... Listed as the No. 21 safety in the country and the No. 8 player in the state by Rivals ... Rated the No. 11 player in the state of Virginia by The Roanoke Times ... Ranked as the No. 11 player in the state on the Virginia 43 and the No. 32 defensive back in the country by SuperPrep ... Listed as the No. 18 safety in the country by Scout ... Ranked as the No. 48 safety in the country by ESPN.com/Scouts, Inc. ... Rated the No. 42 defensive back in the country in SuperPrep's preseason edition.

Personal: Ronald K. Vandyke ... Born 11/3/92 in Fairfax, VA ... Son of Gifty Addy ... Younger brother, Devin, plays for the Hokies ... Majoring in psychology.


Tackles	G	UT	ΑT	Tot.	Loss	Sacks
2012	13	17	4	21	2.0- 4	0- 0
2013	W	as redshi	rted			
Career	13	17	4	21	2.0- 4	0- 0



2013-14: Redshirted while working with the scout team as a running back ... Bench pressed 320 pounds and posted a 350-pound front squat in fall scout team max testing.

High School: Lettered three times for Coach Jason Rowley at Oakton High ... Rushed for 1,000 yards in both his junior and senior seasons ... Earned all-district honors his last two seasons ... Rushed for 1,060 yards and 11 touchdowns his junior season and for 1,252 yards and 14 touchdowns his final year.

Personal: Mike Moluangauain Wandey ... Born 11/15/94 in Louvainla-Neuve, Belgium ... Son of Marie-Helene Wandey and Frederic Wandey ... Father played professional soccer in Europe ... Has three siblings ... Enrolled in university studies.



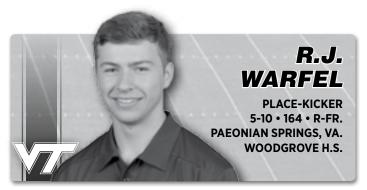
2013-14: Played in one game ... Was in on 13 offensive snaps against Western Carolina ... Benched 330 pounds in fall scout max testing while posting a 295-pound push jerk.

2012-13: Moved to the offensive line as a guard ... Worked with the scout team ... Recorded a 310-pound bench press, a 420-pound low box squat during off-season testing ... Continued to work at guard during the spring.

2011-12: Was redshirted while working on the scout team defense.

High School: A two-sport athlete at Floyd E. Kellam High School ... Started for three years for Coach Chris Dewitt playing both tight end and on the defensive line ... A three-time, second-team all-district pick in football ... Served as a team captain as a senior ... Ranked the No. 34 player for South Hampton Roads by The Virginian Pilot ... Also was a four-year starting center in basketball and was team captain for two years ... Helped Kellam to a 27-1 record, district and regional titles and a berth in the state tournament in 2011 ... Named honorable mention all-district as a senior in basketball.

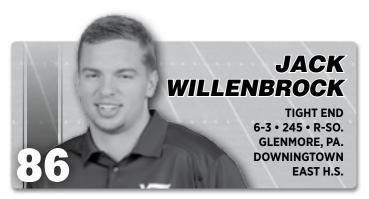
Personal: Rosley E. Ward ... Born on 6/2/93 in Norfolk, VA ... Son of Carroll and Alice Ward ... Majoring in finance.



2013-14: Was redshirted ... Posted a 275-pound front squat in fall scout team max testing.

High School: Lettered three times for Coach Mike Skinner at Woodgrove High ... A first-team All-Dulles District selection as a senior ... An All-Met honorable mention selection by The Washington Post.

Personal: Robert James Warfel ... Born 8/10/95 in Leesburg, VA ... Son of Rob and Melonie Warfel ... Father went to Virginia Tech ... Has a younger sibling ... Majoring in business information technology.




2013-14: Played in six games, logging 29 plays ... Made his collegiate debut on special teams against Duke ... Was in on special teams at Boston College and Miami ... Saw action on special teams against Maryland and at Virginia ... Was on the kickoff return team in the Sun Bowl.

2012-13: Worked on the offensive line while redshirting ... Recorded a 360-pound bench press and a 475-pound low box squat during off-season testing ... Was tried briefly at tight end during the spring before returning to center.

High School: A member of the PrepStar All-East Region squad for Coach Mike Matta at Downingtown East High ... A first-team choice to The Daily Local's all-area team as an offensive lineman his senior season ... Ranked as the No. 32 player in the state of Pennsylvania by SuperPrep ... Listed as the No. 73 offensive guard in the country by Scout ... Ranked as the No. 62 offensive guard in the country, the No. 106 player in his region and the No. 32 player in the state by ESPN Recruiting Nation ... Ranked as the No. 88 offensive guard in the country and the No. 52 player in his state by 247Sports.

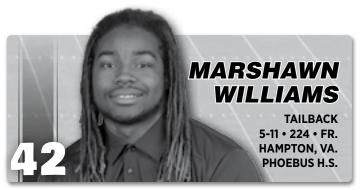
Personal: Jack Stefan Willenbrock ... Born 2/10/94 in West Chester, PA ... Son of Pete and Stephanie Willenbrock ... Has a younger sister and an older brother ... Majoring in apparel, housing and resources management.



2013-14: Redshirted while working with the scout team on the offensive line ... Bench pressed 430 pounds and posted a 410-pound front squat in fall scout team max testing.

High School: Lettered four times for Coaches Jamie Harless and Tater Benson at Lord Botetourt High ... An honorable mention Group AA all-state selection by the VHSCA as a senior ... A first-team all-district selection, a first-team all-region selection and honorable mention All-Timesland as an offensive lineman ... Named second-team all-district as a defensive lineman ... Selected for the 2013 Southwest/Central All-Star Football Game ... Named first-team all-district as a tight end as a sophomore ... Made the district academic team ... Also played basketball.

Personal: Andrew Todd Williams ... Born 10/12/94 in Roanoke, VA ... Son of Terry and Candy Williams ... Father attended Virginia Tech ... Has a twin sister, Brooke ... Majoring in engineering.



2013-14: Enrolled in January 2014 after graduating from high school early ... Went through spring practice with the Hokies ... Earned the Paul Torgersen Award (the top up and comer) during spring practice for the offense.

High School: Played his final season for Coach Jeremy Blunt at Phoebus High ... After rushing for 1,854 yards and 31 touchdowns his first three seasons at Hampton High, transferred to Phoebus for his senior season ... Rushed for 2,192 yards and 30 touchdowns (including eight in one game) on 265 carries, helping the Phantoms to a 10-2 record ... A first-team All-Group 4A South Region selection ... A Newport News Daily Press All-Star ... The player of the year, as selected by the newspaper ... The Conference 18/Ironclad Offensive Player of the Year ... A first-team selection, as well ... A first-team All-757 selection by Recruit757.com ... A second-team 4A allstate selection by VirginiaPreps at running back ... A 2013 American Family Insurance First-Team All-USA Virginia Football selection ... Ranked as the No. 17 player in the state of Virginia by The Roanoke Times ... Listed as the No. 29 running back in the nation and the No. 15 prospect in Virginia by Rivals ... Ranked as the No. 227 player in the country, the No. 15 running back in the country and the No. 8 player in his state by 247Sports ... Listed as the No. 64 running back in the country by Scout ... Ranked as the No. 74 running back in the country, the No. 93 player in his region and the No. 24 player in the state by ESPN Recruiting Nation ... Also ran track for two years, winning a district title in the shot put.

Personal: Marshawn Williams ... Born Jan. 6, 1996, in Hampton, VA ... Son of Solomon Bassett and Tracey Williams ... Has two older brothers and an older sister ... Enrolled in university studies.

2013-14: Played in 11 games ... Was in on 146 plays, 18 on defense and 128 on special teams ... Made 12 tackles, including half a sack, and recovered a fumble ... Assisted on a tackle for loss while seeing action on defense and special teams in the season opener against Alabama ... Made seven tackles while in at linebacker and on special teams against Western Carolina ... Was in on 10 special teams plays at East Carolina ... Saw action on 14 special teams plays in the triple overtime win over Marshall ... Made a tackle while in on special teams at Georgia Tech ... Recovered a muffed punt and had a tackle in the win over North Carolina ... Made a tackle while in on special teams against Pittsburgh ... Saw action on special teams against Duke ... Was in on eight special teams plays in the win at Miami ... Was in on 10 special teams plays against Maryland ... Had a tackle on special teams in the Sun Bowl against UCLA.

2012-13: Played in all 13 games, making one start ... Was in on 303 plays, including 220 special teams plays and 83 defensive snaps ... Tallied seven tackles, including one for a loss, and three quarterback hurries ... Saw time on special teams in the season-opening win over Georgia Tech ... Made first career start against Austin Peay ... Assisted on two tackles, while seeing time on special teams at Pittsburgh ... Made two tackles and added a hurry against Bowling Green ... Was in on 28 special teams plays against Cincinnati ... Saw action on 20 special teams plays at North Carolina ... Contributed on 13 special teams plays against Duke and 16 plays at Clemson ... Was in on 16 special teams plays at Miami ... Saw action on 17 special teams plays against Florida State ... Was in on 19 special teams plays at Boston College ... Made one tackle while in on 19 special teams plays against Virginia ... Saw plenty of action on special teams against Rutgers in the Russell Athletic Bowl ... Had three tackles and a QB hurry in the second spring scrimmage ... Was held out of the spring game.

2011-12: Played in all 14 games, mostly on special teams ... Played 13 snaps on defense and 171 on special teams ... Had a tackle in first collegiate action against Appalachian State ... Assisted on a tackle while seeing action for 12 special teams plays at ECU ... Worked 11 special teams plays in the win over Arkansas State ... Saw action on 13 special teams plays at Marshall and five against Clemson ... Picked up a solo tackle on special teams in the win over Miami ... Worked 18 special teams snaps at Wake Forest ... Made an unassisted tackle on coverage against BC ... Had two tackles on coverage at Duke ... Returned a kickoff

14 yards at Georgia Tech ... Notched two solo tackles on special teams against UNC ... Registered two more tackles on special teams at Virginia ... Worked 15 snaps on coverage in the ACC Championship Game against Clemson.

2010-11: Was redshirted after being slowed by a hamstring injury during the preseason ... Worked mainly at the backer spot but got a brief look at mike linebacker ... Had the third best NFL shuttle (4.37) among the inside linebackers during off-season workouts ... Spent six spring practices at backer, then moved to the mike spot ... Had three tackles and a hurry in Tech's third spring scrimmage ... Intercepted a pass in scrimmage four.

2009-10: Came to Tech in January directly from high school ... Was limited during winter workouts by a knee injury from his high school season ... Was in on six tackles during the team's first major scrimmage of the spring ... Had a sack and a fumble recovery in another scrimmage ... Posted four tackles, including two for losses, in the Maroon-White game.


High School: Named first-team all-state by The Associated Press and the VHSCA for the Group AA level ... A first-team All-Met selection by The Washington Post ... Posted 173 tackles as a senior for Coach Todd Hill at Loudoun County, including 24 for loss and 11 sacks ... Also had 12 forced fumbles ... Had 163 tackles on defense as a junior ... Also had 36 catches for 481 yards ... Finished his career with 27 straight double-digit tackling performances ... A postseason SuperPrep All-American ... Rated the No. 11 prospect in Virginia by The Roanoke Times ... Listed as the No. 12 inside linebacker in the country and the No. 13 player in the state by Rivals ... Ranked the No. 23 middle linebacker in the country and the No. 21 player in the state by Scout ... Listed as the No. 78 athlete in the country by ESPN/Scouts Inc. ... Ranked as the No. 12 player on the Virginia 37 by SuperPrep.

Personal: Chase Christopher Williams ... Born 10/16/91 in Houston, TX ... Son of Gregg and Leigh Ann Williams ... Graduated with a degree in marketing management.

Tackles	G	UT	ΑT	Tot.	Loss	Sacks
2011	14	6	4	10	0- 0	0- 0
2012	13	2	5	7	1.0- 3	0- 0
2013	11	3	9	12	0.5- 1	0- 0
Career	27	8	9	17	1.5- 4	0- 0



hokiesports.com 77



2013-14: Played in all 13 games ... Was in on 201 plays, 140 on defense and 61 on special teams ... Made 14 tackles, including seven for loss and two sacks, with four hurries in his debut season ... Made three tackles, including a sack for a 6-yard loss in the season opener against Alabama ... Made a tackle for a three-yard loss while in on defense and special teams against Western Carolina ... Had a tackle and two QB hurries at East Carolina ... Made two tackles while in on defense and special teams ... Had a sack for the 3-yard loss while seeing action on defense and special teams at Georgia Tech ... Made a tackle in the win over North Carolina ... Had one tackle for a 4-yard loss while contributing on defense and special teams against Pittsburgh ... Saw action on defense and special teams against Duke and at Boston College ... Logged 11 defensive plays, while also contributing on special teams at Miami ... Made a tackle while in on defense and special teams against Maryland. ... Saw action on defense and special teams at Virginia ... Had tackle in the Sun Bowl against UCLA.


2012-13: Worked at defensive tackle while redshirting ... Recorded a 400-pound low box squat and a 300-pound push jerk in off-season testing ... Registered a sack and three tackles in the first spring scrimmage ... Had a tackle during the spring game.

High School: A member of the PrepStar All-Atlantic Region squad for Coach Greg Lilly at Benedictine High ... A first-team Virginia Independent School Division I all-state selection as a defensive lineman following both his junior and senior seasons ... Also a first-team All VIS Division I choice as a tight end his senior year ... A first-team All-Met selection at tight end by The Richmond Times-Dispatch as a senior ... Was used as an H-back, fullback and tight end in the running game ... Had 13 receptions for 169 yards and two scores ... On defense, had 57 tackles (34 solo), including 20.5 for loss and eight sacks ... Recorded 17.5 tackles for a loss and 6.5 sacks as a junior ... Also caught 15 passes for 236 yards from his tight end position as a junior ... Ranked as the No. 35 defensive tackle in the country and the No. 16 player in his state by 247Sports ... Listed as the No. 49 defensive tackle in the country and the No. 15 prospect in Virginia by Rivals ... Rated the No. 11 prospect in Virginia by The Roanoke Times ... Ranked as the No. 12 player in the state of Virginia by SuperPrep ... Listed as the No. 82 defensive tackle in the country by Scout ... Ranked as the No. 100 defensive end in the country, the No. 110 player in his region and the No. 22 player in the state by ESPN Recruiting Nation.

Personal: Nigel L. Williams ... Born 12/20/93 in Richmond, VA ... Son of Lamar and Charlene Williams ... Has two younger brothers ... Enrolled in university studies.

 Tackles
 G
 UT
 AT
 Tot.
 Loss
 Sacks

 2013
 13
 7
 7
 14
 7.0- 23
 2.0- 9



2013-14: Played in 12 games ... Was in on 102 plays, 27 on offense and 75 on special teams ... Rushed seven times for 27 yards and caught three passes for 23 yards ... Caught a 4-yard pass, also contributing on special teams against Western Carolina ... Was in on special teams at East Carolina, against Marshall and at Georgia Tech ... Caught two passes for 19 yards in the win over North Carolina ... Saw action on offense and special teams in the win over Pittsburgh ... Was in on offense and special teams against Duke ... Saw action on special teams at Boston College and Miami ... Was in on special teams against Maryland and at Virginia ... Carried the ball seven times for 27 yards in the Sun Bowl.

2012-13: Signed with Tech in 2012, but deferred his enrollment until January of 2013 ... Joined the team in January and went through off-season workouts ... Got work at fullback during spring practice ... Had a tackle on special teams in the spring game.

High School: Joins a long line of "Springers" to come to Tech, including Derrick and Antoine Hopkins, Macho Harris, Cris Hill, Jim Davis and Noland Burchette ... A member of the PrepStar All-Atlantic Region squad ... Named the "Sleeper of the Year" in the state of Virginia by The Roanoke Times ... Ran for 607 yards and 15 touchdowns with a 13.0-yard rushing average as a senior ... Had 37 tackles, two sacks and an interception on defense his senior season ... An honorable mention All-Met selection at running back by The Richmond Times-Dispatch as a senior ... A first-team All-Capital District selection his final season ... Listed as the No. 29 prospect in Virginia by Rivals ... Ranked as the No. 35 player in the state of Virginia by SuperPrep ... Ranked as the No. 41 running back in the country, the No. 93 player in his region and the No. 21 player in the state by ESPN Recruiting Nation ... Ranked as the No. 90 "athlete" in the country and the No. 33 player in his state by 247Sports.

Personal: Jerome Elex Wright ... Born 1/30/94 in Richmond, VA ... Son of Jerome Wright, Jr., and Sonya Wright ... Has a younger sister ... Majoring in human development.

Rushing	G	No.	Yds.	Avg.	TD	LG
2013	12	7	27	3.9	0	13

2014 RECRUITING CLASS

JAYLEN BRADSHAW

WIDE RECEIVER • 6-1 • 180 • FR. CHESAPEAKE, VA. • OSCAR SMITH H.S.

High School: Played for Coach Richard Morgan at Oscar Smith High ... A first-team 6A all-state selection by VirginiaPreps at wide receiver ... A 2013 American Family Insurance First-Team All-USA Virginia Football selection ... A first-team All-Tidewater selection by The Virginian-Pilot in Norfolk ... Led South Hampton Roads' public school players in receiving during the regular season and finished with 65 catches for 1,102 yards and 18 touchdowns ... Helped lead Oscar Smith to the state title game ... The Conference 2 Tri-Offensive Player of the Year ... A first-team All-757 selection by Recruit757. com ... Had 35 catches and 10 touchdowns as a junior ... Ranked as the No. 20 player in the state of Virginia by The Roanoke Times ... Listed as the No. 88 wide receiver in the nation and the No. 20 prospect in Virginia by Rivals.

Personal: Jaylen D. Bradshaw ... Born 7/31/96 in Jacksonville, FL ... Son of Tracy Bradshaw ... Has an older brother and a younger sister.

KEVIN BRONSON

DEFENSIVE END • 6-3 • 258 • FR.
BOYNTON BEACH, FLA. • VILLAGE ACADEMY

High School: Played for Coach Donald Hanna at the Village Academy ... The Palm Beach Post Small Schools Defensive Player of the Year ... Finished his senior season with 58 tackles, including 24 tackles for loss and nine sacks, with six forced fumbles ... Ranked as the No. 98 weakside defensive end in the country and the No. 141 player in his state by 247Sports ... Listed as the No. 138 defensive end in the country by Scout ... Ranked as the No. 78 defensive end in the country, the No. 391 player in his region and the No. 137 player in the state by ESPN Recruiting Nation ... Also threw the shot put for the track & field team.

Personal: Kevin B. Bronson ... Born 10/23/95 in Boynton Beach, FL ... Son of Fiel and Thelma Bronson ... Has an older brother, Antonio.

XAVIER BURKE

TIGHT END • 6-3 • 245 • FR. LAWRENCEVILLE, VA. • BRUNSWICK H.S.

High School: Played for Coach Harold Lee Williams at Brunswick High ... A Semper Fidelis All-America Game selection ... Caught a touchdown pass in that game ... A first-team 2A all-state selection by VirginiaPreps at defensive end ... The defensive player of the year, as named by VirginiaPreps ... A first-team All-Conference 37 selection at defensive end ... A first-team Tri-Rivers District selection ... Helped lead his team to the state title game ... Finished the season with 95 tackles, including 18 for loss and 10 sacks, along with 20 quarterback hurries and four pass breakups ... Ranked as the No. 33 player in the state of Virginia by The Roanoke Times ... Listed as the No. 20 tight end in the country and the No. 18 prospect in Virginia by Rivals ... Ranked as the No. 21 tight end in the country and the No. 20 player in his state by 247Sports ... Also played basketball and participated in track, winning state titles in both sports.

Personal: Xavier Adrian Burke ... Born 10/24/95 in Petersburg, VA ... Son of Davie and Valerie Burke ... Has a younger sister, Alexis.

CHRIS DURKIN

QUARTERBACK • 6-3 • 230 • FR. POLAND, OHIO • URSULINE H.S.

High School: Played for Coach Larry Kempe at Ursuline High ... An Offense-Defense All-America Game selection ... Threw for more than 500 yards and rushed for more than 500 yards despite battling turf toe part of his senior season ... Passed for 887 yards and six touchdowns and ran for 722

yards and seven scores as a junior ... Listed as the No. 16 pro-style quarterback in the nation and the No. 20 prospect in Ohio by Rivals ... Ranked as the No. 19 pro-style quarterback in the country and the No. 15 player in his state by 247Sports.

Personal: Christopher Durkin, Jr. ... Born 2/15/95 in Youngstown, OH ... Son of Chris Durkin, Sr., and Doreen Durkin ... His stepmom is Rochelle Durkin ... Has two younger sisters, Hailey and Madison.

TERRELL EDMUNDS

DEFENSIVE BACK • 6-1 • 185 • FR. DANVILLE, VA. • DAN RIVER H.S.

High School: Played for Coach Ferrell Edmunds at Dan River High ... A second-team Class 2A all-state selection by VirginiaPreps at running back his senior season ... Also a Class 2A West All-Region first-team selection as a running back ... The Offensive Back of the Year in the Courthouse Conference 37 ... An All-Conference 37 first-team selection his senior year ... Had 171 carries, rushing for 1,753 yards and 25 TDs while catching nine passes for 111 yards and a TD ... Had a career-high 344 yards and five touchdowns in a 32-28 victory at Martinsville ... Had 53 tackles, including two for loss and two interceptions ... Scored 29 total touchdowns his final season ... A second-team Group A Division 2 all-state pick as a junior at defensive back ... Ranked as the No. 24 player in the state of Virginia by The Roanoke Times ...Ranked as the No. 42 safety in the country, the No. 74 player in his region and the No. 19 player in the state by ESPN Recruiting Nation.

Personal: FeDerius Terrell Edmunds ... Born 1/20/97 in Danville, VA ... Son of Ferrell, Jr., and Felecia Edmunds ... Father was an NFL Pro Bowl tight end ... His older brother, Trey, plays foootball for the Hokies ... Skipped a grade of school when he was younger.

HOLLAND FISHER

DEFENSIVE BACK • 6-2 • 210 • FR.
RICHMOND, VA. • MANCHESTER H.S./FORK UNION

Fork Union: Signed with Virginia Tech in 2013, but spent a year at Fork Union ... Was rated the No. 1 prep player in the country and the No. 1 safety in the country by 247Sports.

High School: Played for Coach Tom Hall at Manchester High ... A member of the ESPN 150, ranked 98th ... An Under Armour All-America Game selection ... Participated in the Gridiron Kings and The Opening ... A preseason SuperPrep All-American ... Had 72 tackles, including 11 for a loss and five sacks, with five forced fumbles and one interception in an injury-shortened senior season ... Recorded 93 tackles, including 11 for a loss, and four sacks as a junior ... Also caught 10 passes for 207 yards and three touchdowns as a tight end his junior season ... Listed as the No. 3 outside linebacker in the country by Scout ... Rated as the No. 83 overall player in the country, the No. 10 safety in the country and the No. 7 prospect in Virginia by Rivals ... Ranked as the No. 160 player in the country by PrepStar ... Rated the No. 8 prospect in Virginia by The Roanoke Times ... Ranked as the No. 9 player in Virginia in SuperPrep's preseason issue ... Ranked as the No. 36 overall player in the country, the No. 4 outside linebacker in the country and the No. 3 player in his state by 247Sports ... Ranked as the No. 8 safety in the country, the No. 16 player in his region and the No. 7 player in the state by ESPN Recruiting

Personal: Holland Tyrone Fisher, Jr. ... Born 10/12/94 in Lancaster, VA ... Son of Melissa Fisher and Holland Fisher Sr. ... Has an older brother and a younger brother.

hokiesports.com 79



ISAIAH FORD

WIDE RECEIVER • 6-2 •180 • FR. JACKSONVILLE, FLA. • TRINITY CHRISTIAN

High School: Played for Coach Verlon Dorminey at Trinity Catholic ... A first-team Class 3A all-state selection as a wide receiver his senior season ... Named first-team All-First Coast by The Jacksonville Times-Union after his senior season ... Had 717 yards receiving and 12 touchdowns as a senior ... Also rushed for 201 yards and four touchdowns and passed for a touchdown ... A member of the Times-Union Super 24 Team ... Rated as the No. 54 player in the state of Florida by the Orlando Sentinel ... Listed as the No. 67 wide receiver in the nation and the No. 68 prospect in Florida by Rivals ... Ranked as the No. 196 player in the country, the No. 30 wide receiver in the country and the No. 25 player in his state by 247Sports ... Also played basketball, averaging 37 points per game a a senior ... Scored 59 points in one game ... Was named first-team All-First Coast and scored over 1,500 career points.

Personal: Isaiah Alexander Ford ... Born 2/9/96 in Jacksonville, FL ... Son of Aaron Ford and Jocelyn Grissett ... Has two older siblings: Delvron and Jamell.

ERIC GALLO

OFFENSIVE LINE • 6-3 • 285 • FR. RICHBORO, PA. • COUNCIL ROCK SOUTH H.S.

High School: Played for Coach Vince Bedesem at Council Rock South High ... A Semper Fidelis All-America Game selection ... A Pennsylvania Class AAAA all-state selection to the first team following his senior season ... Earned first-team All-SOL National Conference as an interior offensive and defensive lineman ... Ranked as the No. 8 center in the country and the No. 26 player in his state by 247Sports ... Rated as the No. 38 player in the state of Pennsylvania by Rivals ... Ranked as the No. 30 offensive guard in the country, the No. 65 player in his region and the No. 12 player in the state by ESPN Recruiting Nation.

Personal: Eric Francis Gallo ... Born 10/18/95 in Philadelphia, PA ... Son of Pat and Patty Gallo ... Has an older brother, a younger brother and a younger sister.

KENDRICK HOLLAND

WIDE RECEIVER • 6-3 • 190 • FR.
WINTER HAVEN, FLA. • WINTER HAVEN H.S.

High School: Played for Coach Charlie Tate at Winter Haven High ... A second-team Class 6A all-state selection as a wide receiver his senior season ... Had 50 catches for 770 yards as a junior, helping Winter Haven High to a 10-2 record and a playoff berth despite playing with a torn labrum ... Rated as the No. 33 player in the state of Florida by the Orlando Sentinel ... Ranked as the No. 70 wide receiver in the country and the No. 75 player in his state by 247Sports ... Ranked as the No. 71 wide receiver in the country, the No.

238 player in his region and the No. 90 player in the state by ESPN Recruiting Nation ... Also played basketball.

Personal: Kendrick Eugene Holland ... Born 1/22/95 in Marietta, GA ... Lives with his grandmother, Karen Brooks... Has an older brother, an older sister and a younger brother.

MELVIN KEIHN

LINEBACKER • 6-2 • 215 • FR. TOWSON, MD. • GILMAN SCHOOL

High School: Played for Coach Biff Poggi at the Gilman School ... An Under Armour All-America Game selection ... Named to the Baltimore Sun All-Metro first team his junior and senior seasons ... A two-time consensus all-state selection ... Had 85 tackles, including 16 for loss and nine sacks, and two forced fumbles as a senior ... Listed as the No. 226 overall prospect in the country, the No. 16 outside linebacker in the nation and the No. 4 prospect in Maryland by Rivals ... Ranked as the No. 20 weakside defensive end in the country and the No. 9 player in his state by 247Sports ... Listed as the No. 55 outside linebacker in the country by Scout ... Ranked as the No. 53 outside linebacker in the country, the No. 77 player in his region and the No. 12 player in the state by ESPN Recruiting Nation ... Also played basketball, winning four state titles, and ran track.

Personal: Melvin Manneh Keihn ... Born 6/21/95 in Monrovia, Liberia ... Son of Bainda and Satta Keihn ... Father lives in the States, but his mother still lives in Liberia ... Left Liberia when he was 8 years old and hasn't been back ... Has two younger brothers and a younger sister in the States.

TRAVON MCMILLIAN

QUARTERBACK/ATHLETE • 6-0 • 200 • FR. WOODBRIDGE, VA. • C.D. HYLTON H.S.

High School: Played for Coach Tony Lilly at Hylton High ... A first-team 6A all-state selection by VirginiaPreps at quarterback as a senior ... The state's offensive player of the year ... A dangerous dual threat quarterback ... Completed 97 of 169 passes for 1,472 yards and 17 touchdowns while rushing for 1,537 yards and 20 scores on 166 attempts ... Totaled 3,009 yards and 37 touchdowns for his school ... An All-Met honorable mention selection by The Washington Post ... Ranked as the No. 14 player in the state of Virginia by The Roanoke Times ... Listed as the No. 30 "athlete" in the nation and the No. 16 prospect in Virginia by Rivals ... Rated as the No. 16 dual-threat quarterback in the country and the No. 18 player in his state by 247Sports ... Listed as the No. 208 player in the country and the No. 12 quarterback in the country by Scout ... Ranked as the No. 44 "athlete" in the country, the No. 41 player in his region and the No. 13 player in the state by ESPN Recruiting Nation.

Personal: Travon Delonté McMillian ... Born 2/5/96 in Woodbridge, VA ... Son of Yolanda McMillian-Vaughan and Howard Vaughan ... Has three younger sisters and an older brother ... Older brother, Charles, played at Shenandoah University.

2014 RECRUITING CLASS

RAYMON MINOR

LINEBACKER • 6-3 • 215 • FR. ASHLAND, VA. • BENEDICTINE H.S.

High School: Played for Coach Greg Lily at Benedictine ... A first-team all-state linebacker by the VISAA ... A second-team All-Metro selection by The Richmond Times-Dispatch as a linebacker following his senior season ... Had 54 total tackles, including 11 for loss and a sack, forced two fumbles and recovered a fumble ... Had 28 catches for 570 yards and five TDs ... As a junior, had 31 catches for 571 yards ... Before reclassifying at Benedictine, attended Patrick Henry for three years ... During his final year at Patrick Henry, had 21 catches for 203 yards and 11 total touchdowns ... Also played basketball ... Is one of three males in Patrick Henry history to score 1,000 points or more ... Ranked as the No. 13 player in the state of Virginia by The Roanoke Times ... Listed as the No. 20 "athlete" in the nation and the No. 10 prospect in Virginia by Rivals ... Ranked as the No. 29 athlete in the country and the No. 12 player in his state by 247Sports ... Listed as the No. 100 overall player in the country and the No. 7 outside linebacker by Scout ... Ranked as the No. 100 athlete in the country, the No. 138 player in his region and the No. 36 player in the state by ESPN Recruiting Nation ... Also played basketball.

Personal: Raymon Leroy Minor ... Born 9/17/94 in Richmond, VA ... Son of Kimberly Lee and Sonny Minor ... Has a younger brother, Isaiah.

BILLY RAY MITCHELL

OFFENSIVE LINE • 6-4 • 280 • FR. WESTWOOD, N.J. • PARAMUS CATHOLIC H.S.

High School: Played for Coach Chris Partridge at Paramus Catholic High ... An Offense-Defense All-America Game selection ... A 2013 All-New Jersey first-team selection ... Helped team roll up 4,258 yards of total offense en route to a second straight Non-Public, Group 4 state title ... A three-year starter ... Ranked as the No. 35 offensive guard in the country and the No. 17 player in his state by 247Sports ... Rated as the No. 34 player in the state of New Jersey by Rivals ... Ranked as the No. 52 offensive guard in the country, the No. 139 player in his region and the No. 28 player in the state by ESPN Recruiting Nation.

Personal: William Ray Mitchell ... Born 4/11/96 in Teaneck, NJ ... Son of Russell and Diane Mitchell ... Dad played football at Ole Miss in the early 1980s ... Has a younger brother.

SHAWN PAYNE

DEFENSIVE BACK • 6-3 • 176 • FR. CHESTERFIELD, VA. • L.C. BIRD H.S.

High School: Played for Coach David Bedwell at L.C. Bird High ... Helped lead his team to a state title as a senior ... Caught 22 passes for 331 yards and four touchdowns his final season ... Ranked as the No. 35 player in the state of Virginia by The Roanoke Times ... Ranked as the No. 110 safety in the country and the No. 40 player in his state by 247Sports ... Ranked as the No. 147 "athlete" in the country, the No. 205 player in his region and the No. 40 player in the state by ESPN Recruiting Nation.

Personal: Born 6/17/96 in Killeen, TX (Fort Hood) ... Son of Christy Brown, who used to serve in the military ... Has a younger brother and sister.

COLT PETTIT

OFFENSIVE LINE • 6-4 • 260 • FR. DESHLER, OHIO • PATRICK HENRY H.S.

High School: Played for Coach Bill Inselmann at Patrick Henry High ... A first-team Associated Press Division VI All-Ohio team selection at defensive tackle as a senior ... The Co-Defensive Player of the Year in the state his senior season ... A first-team Division V all-Ohio selection as an offensive lineman as a junior ... Listed as the No. 60 prospect in Ohio by Rivals ... Ranked as the No. 38

offensive guard in the country and the No. 32 player in his state by 247Sports ... Listed as the No. 84 offensive guard in the country by Scout ... Ranked as the No. 25 offensive guard in the country, the No. 58 player in his region and the No. 17 player in the state by ESPN Recruiting Nation.

Personal: Colt Thomas Pettit ... Born 2/19/96 in Hamilton, OH ... Son of Gregg and Fawn Pettit ... Father played football at Kent State and Eastern Kentucky ... Has an older brother and has an older sister ... Brother, Cody, played football at Central Michigan.

CAM PHILLIPS

WIDE RECEIVER • 6-1 • 185 • FR. LAUREL, MD. • DEMATHA H.S.

High School: Played football for Coach Elijah Brooks at DeMatha High ... An Offense-Defense All-America Game selection ... A first-team all-state selection who was named the state's offensive player of the year by the media ... A Maryland Consensus All-State selection ... Named the Prince George Gazette's Player of the Year ... An All-Met first-team selection by The Washington Post ... Caught 68 passes for 1,233 yards and 15 touchdowns as a senior and 34 passes for 632 yards and eight touchdowns as a junior ... Listed as the No. 43 wide receiver in the nation and the No. 7 prospect in Maryland by Rivals ... Ranked as the No. 48 wide receiver in the country and the No. 6 player in his state by 247Sports ... Also competed in the high jump in track.

Personal: Cameron Darnell Phillips ... Born on 12/16/95 in Charlotte, NC ... Son of Raymond Phillips and Toeleesar Nicholson ... Father played football at NC State.

C.J. REAVIS

DEFENSIVE BACK • 6-0 • 190 • FR. CHESTER, VA. • THOMAS DALE H.S.

High School: Played football for Coach Kevin Tucker at Thomas Dale High ... An Offense-Defense All-America Game selection ... Participated in Nike's The Opening ... A 2013 American Family Insurance First-Team All-USA Virginia Football selection ... A second-team 6A all-state selection by VirginiaPreps at defensive back ... A first-team All-Metro selection by The Richmond Times-Dispatch as a defensive back ... Played safety, recording four interceptions and 12 pass break-ups ... Had 87 tackles, a sack, a fumble recovery and a forced fumble ... Named Conference 3 Defensive Player of the Year ... Ranked as the No. 15 player in the state of Virginia by The Roanoke Times ... Listed as the No. 26 safety in the nation and the No. 11 prospect in Virginia by Rivals ... Ranked as the No. 33 "athlete" in the country and the No. 14 player in his state by 247Sports ... Listed as the No. 38 safety in the country by Scout.

Personal: Cary Sidney Reavis II ... Born 11/27/95 in Chester, VA ... Son of Cary and Shawnequa Reavis ... Has a younger sister, Imani.

D.J. REID

RUNNING BACK • 6-0 • 190 • FR.
CHESTER, VA. • THOMAS DALE H.S./FORK UNION

Fork Union: Signed with Virginia Tech in 2013, but spent a year at Fork Union ...Ranked as the No. 4 prep athlete in the country, the No. 1 prep running back in the country and the No. 4 prep player in the state of Virginia by 247Sports.

High School: Played for Coach Kevin Tucker at Thomas Dale High ... Selected to play in the Chesapeake Bowl ... An honorable mention All-Metro selection at running back by The Richmond Times-Dispatch ... Rushed for 1,159 yards on 170 carries and scored 10 touchdowns his senior year ... Also caught 10 passes for 190 yards and a score ... Rushed for 1,072 yards on 140 carries and scored 10 touchdowns as a junior ... Listed as the No. 55 "athlete" in the country and the No. 16 prospect in Virginia by Rivals ... Rated the No. 22 prospect in Virginia by The Roanoke Times ... Ranked as the No. 28 player in Virginia in SuperPrep's preseason issue ... Ranked as the No.

2014 RECRUITING CLASS

234 overall player in the country, the No. 12 "athlete" in the country and the No. 11 player in his state by 247Sports.

Personal: Daniel Lee Reid, Jr. ... Born 10/12/94 in Virginia Beach, VA ... Son of Daniel and Wilma Reid ... Has two older sisters and two older brothers.

MICHAEL SANTAMARIA

PLACE-KICKER • 5-8 • 150 • FR. ATHENS, GA. • ATHENS ACADEMY

High School: Played for Coach Michael Gunn at Athens Academy ... A 2012 Chris Sailer Kicking Top 12/Event Elite honoree ... Participated in the inaugural FCA All-Star game, making field goals from 33 and 48 yards ... Seventy-eight percent of his kickoffs went for touchbacks as a senior ... Also saw time at quarterback, wide receiver, tailback and free safety ... As a senior, earned Region 8A All-Purpose Player of the Year honors for his performance ... As a junior, was 44 of 45 on extra points, 5 of 8 on field goals with a long of 46 ... A GACA all-state selection as a junior ... As a sophomore, was 13 of 13 on extra points and 7 of 9 on field goals with a long of 38 yards ... Named all-region and all-area as a sophomore and junior ... Ranked as the No. 14 kicker in the country and the No. 179 player in Georgia by 247Sports ... Ranked as the No. 53 kicker in the country, the No. 629 player in his region and the No. 130 player in the state by ESPN Recruiting Nation ... Rated as a 5-star recruit and ranked No. 13 nationally by Chris Sailer Kicking.

Personal: Michael Pablo Santamaria ... Born 6/11/95 in Atlanta ... Son of Pablo and Cyndye Santamaria ... Has a younger sister, Kendall.

TYRELL SMITH

OFFENSIVE LINE • 6-3 • 260 • FR.
NORTH BRUNSWICK, N.J. • DON BOSCO PREP

High School: Played for Coach Greg Toal at Don Bosco Prep ... A 2013 All-New Jersey second-team selection ... A first-team all-state selection by the Star-Ledger following his senior season ... A second-team all-state choice by MSG Varsity as a senior ... Listed as the No. 27 prospect in New Jersey by Rivals ... Ranked as the No. 125 offensive tackle in the country and the No. 44 player in his state by 247Sports ... Listed as the No. 56 offensive guard in the country by Scout ... Ranked as the No. 84 offensive tackle in the country, the No. 140 player in his region and the No. 29 player in the state by ESPN Recruiting Nation.

Personal: Tyrell Allen Smith ... Born 6/22/96 in New Brunswick, NJ ... Son of Fred Smith and Sandra Robinson ... Has a younger sister, Tiana.

STEVE SOBCZAK

DEFENSIVE TACKLE • 6-1 • 285 • FR. MILFORD, VA. • MASSAPONAX H.S.

High School: Played for Coach Eric Ludden at Massaponax High ... An Offense-Defense All-America Game selection ... A second-team 5A all-state selection by VirginiaPreps as a defensive lineman his senior season ... Named first-team all-area by The Fredericksburg Free-Lance Star ... A 5A-North All-Region first-team selection ... Finished his senior season with 21 tackles for loss and recovered a pair of fumbles ... A key offensive lineman for a dominant option offense ... Named second-team all-area by The Fredericksburg Free Lance-Star as a junior ... Ranked as the No. 41 player in the state of Virginia by The Roanoke Times ... Listed as the No. 84 defensive tackle in the country and the No. 42 player in his state by 247Sports ... Rated as the No. 120 defensive tackle in the country, the No. 247 player in his region and the No. 47 player in the state by ESPN Recruiting Nation.

Personal: Steven John Sobczak, Jr. ... Born 4/8/96 in Newport News, VA ... Son of Steve and Yahsa Sobczak ... Father played football at JMU for two years before finishing his career at Newport News Apprentice ... Has an older sister, Roseann.

GREG STROMAN

CORNERBACK • 5-11 • 165 • FR.
BRISTOW, VA. • STONEWALL JACKSON H.S.

High School: Played football for Coach Mike Dougherty at Stonewall Jackson High ... An Offense-Defense All-America Game selection ... A first-team 6A all-state selection by VirginiaPreps at "athlete" as a senior ... The Conference 8 offensive player of the year as well ... An All-Met honorable mention selection by The Washington Post ... Rushed for 1,233 yards and 15 touchdowns on 133 carries while passing for 1,544 yards and 17 touchdowns on 92 of 167 passes ... Totaled 2,777 yards and 32 touchdowns ... Ranked as the No. 22 player in the state of Virginia by The Roanoke Times ... Ranked as the No. 127 athlete in the country and the No. 45 player in his state by 247Sports ... Listed as the No. 61 cornerback in the country by Scout ... Ranked as the No. 174 athlete in the country, the No. 228 player in his region and the No. 44 player in the state by ESPN Recruiting Nation ... Also ran track.

Personal: Gregory O'Neill Stroman, Jr. ... Born 3/8/96 in Warrenton, VA ... Greg, Sr., and Priscilla Stroman ... Has a younger brother, John, and a younger sister, Leyla.

TABYUS TAYLOR

RUNNING BACK • 6-1 • 215 • FR. HOPEWELL, VA. • HOPEWELL H.S.

High School: Played for Coach Ricky Irby at Hopewell High ... A first-team All-Metro selection by The Richmond Times-Dispatch as a utility player following his senior season ... An All-Met selection as a junior as a wide receiver ... Moved to quarterback as a senior and threw for 1,037 yards ... Scored 29 touchdowns and shared the honor for Offensive Player of the Year in the 3A East Region ... Played linebacker, defensive end and safety on defense ... Ranked as the No. 30 player in the state of Virginia by The Roanoke Times ... Ranked as the No. 71 "athlete" in the country and the No. 29 player in his state by 247Sports ... Ranked as the No. 74 "athlete" in the country, the No. 92 player in his region and the No. 24 player in the state by ESPN Recruiting Nation ... Also played basketball, earning all-district honors twice

Personal: Tabyus Lamont Taylor ... Born 11/24/95 in Hopewell, VA ... Son of Orlando and Vannette Taylor ... Has two older sisters and two younger brothers.

RICKY WALKER

DEFENSIVE LINE • 6-2 • 265 • FR. HAMPTON, VA. • BETHEL H.S.

High School: Played for Coach Bubba Hooker at Bethel High ... A member of the ESPN300 ... A Semper Fidelis All-America Game selection ... A second-team 6A all-state selection by VirginiaPreps at offensive lineman ... A Newport News Daily Press All-Star two straight years ... Missed two games his senior season due to injury ... Recorded 73 tackles, including 15 for loss and 11 sacks, his final season ... A first-team All-757 selection by Recruit757.com ... Had 70 tackles and 11 s acks as a junior ... Ranked as the No. 10 player in the state of Virginia by The Roanoke Times ... Listed as the No. 19 defensive tackle in the nation and the No. 9 prospect in Virginia by Rivals ... Ranked as the No. 25 defensive tackle in the country and the No. 11 player in his state by 247Sports ... Listed as the No. 38 defensive tackle in the country by Scout ... Ranked as the No. 299 overall player in the country, the No. 23 defensive tackle in the country, the No. 31 player in his region and the No. 11 player in the state by ESPN Recruiting Nation.

Personal: Richard Dano Walker, Jr. ... Born 4/18/96 in Newport News, VA ... Son of Richard Walker, Sr., and Asia Garcia ... Has an older brother, a younger brother and two younger sisters.

WALK-ONS AT **VIRGINIA TECH**

From walk-on to NFL draftee. Sound improbable? Not at Virginia Tech, where it's happened numerous times.

Take John Engelberger for example. The San Francisco 49ers selected Engelberger as the 35th overall pick in the 2000 NFL Draft.

Engelberger, who arrived in Blacksburg as a walk-on in 1995, was following in the footsteps of tight end John Burke, who graduated from Tech's walk-on program as a fourth-round draft pick to the New England Patriots in 1994.

Seven years ago, Will Montgomery was taken by the Carolina Panthers in the seventh round and ended up starting four games at offensive guard as a rookie and almost every game for the Washington Redskins in each of the past four seasons. He'll suit up for the Denver Broncos in 2014.

And in April of 2010, Cody Grimm completed his fairy tale story by being selected in the seventh round by Tampa Bay. He arrived at Tech as an undersized walk-on who played special teams for three years, earning a scholarship along the way for his hard work. But he had a breakout senior season, one in which he earned All-America honors and caught the eyes of NFL scouts in the end. He started several games at safety for the Bucs in his first three seasons, returning an interception for a touchdown.

Walk-on players are an important part of Virginia Tech football. With scholarship reductions, not all high school football players earn scholarships to compete in college. But that doesn't mean there isn't an opportunity for those individuals, especially at Virginia Tech, where walk-on athletes have a history of contributing.

The walk-ons at Virginia Tech are treated in the same first-class manner as the rest of the squad. Former walk-ons have eventually earned scholarships, earned starting positions, gained all-conference and All-America honors and some eventually played pro football.

"The important thing for a walk-on is to know he's going to be given a chance," Tech head coach Frank Beamer said. "The way you track that is to look at programs around the country to see how many scholarships are given to walk-ons.

Will Montgomery

"We're one of the top two or three programs in the country in that category. So for a guy who's interested in walking on, there's not a better place than right here at Virginia Tech. We give people a chance and we treat them the same as everybody else."

Engelberger was a recruited walk-on, meaning he was invited to try out for the team. He arrived in Blacksburg in 1995 as a 6-foot-4, 210-pound tight end and got into the weight room, transforming his body into that of a bigtime college football player. After his redshirt year, he earned a scholarship for his tireless work ethic. Thanks to endless hours of work on the practice field and in the weight room, Engelberger finished his career as one of the best defensive ends in Tech history. His dedication to the game paid off as he played nine years in the NFL as a starting defensive end for the San Francisco 49ers and Denver Broncos.

Burke walked on in 1989 and eventually earned a starting position for the Hokies. He was a four-year letterman at Virginia Tech (1990-93) where he caught 21 passes for 303 yards and two touchdowns. Burke was drafted by the New England Patriots in 1994 and was a member of the Patriots' 1997 Super Bowl XXXI team. He also saw action with the New York Jets, the San Diego Chargers and the Oakland Raiders.

Burke, Engelberger, Grimm and Montgomery aren't the only Hokies to excel in the walk-on program. Tech had five walk-on players start or see playing time in the 1996 Orange Bowl against Nebraska. All five of those former walk-ons earned scholarships and paid big dividends for Tech in the 1996 season.

None of these players would have lived their dream and reached their potential if Virginia Tech hadn't extended the opportunity they were seeking. Their eventual success has become a cherished part of the Hokie football tradition and heritage.

"Our walk-on program is so successful for two reasons," said Dr. John Ballein, the associate athletics director for football operations, who directs the program. "First, our coaches work at it. When they're out on the road, they're looking for players who can fit into our program. Secondly, we have

a head coach in Coach Beamer who is loyal to each player in this program."

Tech's walk-on program has provided countless young men a chance to play collegiate football and prove that the evaluation and recruiting process is far from flawless. It allows a young man to mature physically, improve his football skills and contribute to the success of Virginia Tech football.

"No one really knows the difference between a walk-on and a scholarship player because each person is treated exactly the same," Ballein said. "Players know they have an opportunity to earn a scholarship and that they'll be in the best weight program in the country. Combine all those factors and you have the reason why Tech's walk-on program has been successful."

There are two types of walk-ons at Virginia Tech: the invited walk-on and the true walk-on. The invited walk-ons are players recruited by coaches to come into the Tech program. The true walk-ons are students already enrolled at Tech who try to earn a spot in the program. Tech has two workouts (one in the spring and one in the fall) for these players. From there, some are invited back to try and earn a spot on the team.

Hokie walk-ons not only get the chance to play in one of the best programs in the nation, they get a chance to play for one of the best coaches in college football as well.

"I think our walk-on program is successful because we work at it," Beamer said. "We work at recruiting guys who will have a chance to be a player in our program. We evaluate them very carefully. We only have so many spots for walk-ons now and so it is very important that we get kids who have a chance to earn a scholarship.

"I've always liked walk-ons because a lot of them have something to prove and they work harder and they go right by some scholarship guys as far as playing time."

The success of the Tech walk-on program continues to grow right along with the success of the football program. This year the Hokies will welcome another class of walk-ons who are anxious to prove they could be the next great walk-on story at Virginia Tech.

hokiesports.com











STUDENT SERVICES





STUDENT-ATHLETE ACADEMIC SUPPORT SERVICES PROVIDING TOOLS FOR ACADEMIC SUCCESS

Student-Athlete Academic Support Services (SAASS) is committed to providing a comprehensive academic and personal development program with counseling and advising for student-athletes, offering academic counseling to ensure students receive a complete system of support consistent with university and NCAA policies.

Student-athletes have access to the department's spacious facilities, located in the West Side of Lane Stadium. Opened during the 2006-07 academic year, the SAASS suite, located in the Quillen Family Academic Center, features 17 private tutor rooms, a state-of-the-art classroom, a 36-station computer


lab with printer access, a conference room, three quiet areas for reading and studying and a reference library. To accommodate the busy schedules of all of Tech's student-athletes, the SAASS office is open and available for students to access from 8 a.m., until 10 p.m., during the weekdays and from 6 p.m., to 10 p.m., on the weekends. The SAASS office offers a tutor program available to Tech's student-athletes in both individual and group settings. Tutor services are availble six days a week and the staff assures options for nearly every subject a student-athlete could request assistance in. The collection of SAASS programs housed in Lane Stadium guarantees that all student-athletes achieve success during their time at Virginia Tech.

Tech's football student-athletes have always seen great success in the classroom much in part to the help of the SAASS office. Since 2001, over 93 percent of Hokie seniors have earned their degree, and the 2013-14 academic years and the football toam earn its highest score ever in the Academic Progrees.

Tech's football student-athletes have always seen great success in the classroom much in part to the help of the SAASS office. Since 2001, over 93 percent of Hokie seniors have earned their degree, and the 2013-14 academic year saw the football team earn its highest score ever in the Academic Progress Rate (APR). Tech has also graduated at least 70 percent of its football class in 11 of the past 13 years, with former Hokie standouts Danny Coale and Chris Drager earning Academic All-America honors following the 2011 season.

Amongst FBS schools, Tech has ranked in the top three nationally over the past two years in number of graduated players on a current roster. Current Tech seniors Laurence Gibson and David Wang help highlight these impressive numbers as both enter their final season at Tech having each already earned two undergraduate degrees.





ACADEMIC SERVICES

ATHLETIC TRANSITIONS

Freshman student-athletes – An optional course designed to ease the transition from high school to college.

ORIENTATION

Freshman and transfer student-athletes – SAASS schedules team and individual sessions to acclimate new students to Virginia Tech.

TUTORING

All student-athletes – Individual and group tutoring appointments are available on-site.

ACADEMIC PROGRESS

All student-athletes – Professors send academic progress reports to his/her athletic advisors twice a semester.

SAASS COMPUTER LAB

All student-athletes – The lab features computer and printer access conveniently located in Lane Stadium.

ACADEMIC RECOGNITION

Qualified student-athletes – SAASS recognizes each student-athlete with a GPA of 3.0 and above at the end of each semester on the Athletic Director's Honor Roll.

STUDY HALL

Freshman student-athletes and upperclassmen with a GPA below the team requirement – Study Hall is mandatory for all freshmen, transfers and currently enrolled students with an overall GPA below 2.30.

ADVISING/COUNSELING

All student-athletes – SAASS works closely with each student's academic advisor within the college of their major.

ACADEMIC AND ATHLETIC ELIGIBILITY

All student-athletes – The department monitors each student-athlete's academic record to ensure that they are making progress toward their degree.

For more information, visit the website: saass.vt.edu

OFFICE OF STUDENT-ATHLETE DEVELOPMENT

FOCUSING ON PERSONAL DEVELOPMENT

At Virginia Tech, student-athletes don't just play sports. With help from the Office of Student-Athlete Development, Hokie student-athletes work outside the athletic venue to develop into responsible adults who are assets to their communities.

Led by the Virginia Tech Student-Athlete Advisory Committee, Hokie student-athletes volunteered countless hours in the local community last year. In addition, almost 400 Virginia Tech student-athletes and support group members earned a 3.00 gradepoint average during one or both semesters, while achieving great success within athletics as well.

Inspired by the NCAA Student-Athlete Affairs commitment areas, the Office of Student-Athlete Development creates programs designed to enhance student-athletes in five areas: athletic excellence, academic excellence, personal and leadership development, community outreach and career development. In 2006, the program was recognized as a Division I-A "Program of Excellence" for establishing student welfare as the cornerstone of its operating principles.

STUDENT-ATHLETE ADVISORY COMMITTEE

The Student-Athlete Advisory Committee (SAAC) is a committee made up of student-athletes assembled to provide insight on the student-athlete experience. It also offers input on the rules, regulations and policies that affect student-athletes' lives on NCAA member institution campuses. Two members of each sports team serve on SAAC each academic year.

PERSONAL DEVELOPMENT

The Office of Student-Athlete Development aims to help student-athletes lead balanced lifestyles, encouraging emotional well-being, personal growth and decision-making skills. Each team is required to attend two personal development programs during the year to educate student-athletes.

CAREER DEVELOPMENT

Virginia Tech student-athletes go through their collegiate athletic experiences with the understanding that they will need to secure a job upon graduation. The Office of Student-Athlete Development works to enhance student-athlete career development by collaborating with the Virginia Tech Career Services Office. Student-athletes also receive assistance in learning about majors and minors, preparing for career fairs, and obtaining postgraduate scholarships and internships.

ACADEMIC EXCELLENCE

The Office of Student-Athlete Development is also responsible for nominating student-athletes for academic honors and awards. Athletes are nominated for on-campus, Atlantic Coast Conference and national awards. Student-athletes with a 3.0 GPA are rewarded and honored on the Athletic Director's Honor Roll. In 2013-14, 378

student-athletes and 153 members of support groups were named to this prestigious list, which was a large increase from the 395 who were honored during 2012-13.

COMMUNITY OUTREACH

Virginia Tech student-athletes are now involved more than ever in the local community. In conjunction with the mission of the Office of Student-Athlete Development and the Ut Prosim motto, student-athletes are encouraged to volunteer throughout their college experience. Each team partners with a local community organization and volunteers time at community-wide events. Along with large volunteer efforts, student-athletes engage in community support with visits to local hospitals and elementary and middle schools. Community organizations can also request Tech student-athletes to attend local outreach events. Involvement in this program helps maintain and improve the positive relationship between studentathletes and the surrounding community.

In 2013-14, the Virginia Tech football team once again partnered with The United Way of Montgomery, Radford and Floyd to raise funds for local programs and services, with Trey Gresh attending the annual Campaign Kick-Off event.

Student-athletes Ronny and Devin Vandyke, Antone Exum, Kyshoen Jarrett, Luther Maddy and T.J. Shaw visited students at the New River Valley Juvenile Detention Home in July. As has been tradition in recent years, the team assisted the more than 9,000 students and their families move into the campus residence halls during move-in week in August through Hokie Helpers move-in campaign. Members of the team also visited pediatric patients at the El Paso Children's Hospital prior to competing in the 2013 Hyundai Sun Bowl.

At the Sept. 7 home game against Western Carolina, fans donated new and used books to Herma's Readers, a non-profit organization formed as a tribute to head coach Frank Beamer's late mother that promotes the power of reading and literacy to youngsters. Those books, along with proceeds from a helmet auction and a personal donation from Beamer, made it possible for over 20,000 books to be donated to elementary school children across Virginia.



Danny White Assistant Athletics Director for Student-Athlete Development



Johanna Smith Assistant Director, Career Services/ Career Services Liaison for Athletics



REYNA GILBERT-LOWRY

ASSOCIATE ATHLETICS DIRECTOR FOR STUDENT-ATHLETE DEVELOPMENT

Responsibilities: Recently promoted to associate athletics director, Gilbert-Lowry develops programs geared to enhance student-athletes' personal development, career awareness and community service endeavors. This includes coordinating each team's philanthropic projects, working with the Student-Athlete Advisory Committee and nominating student-athletes for academic awards. Her staff plans the annual Athletics Director Honors Breakfast and the All Sports Banquet.

Joined VT Staff: 2008; seventh year. Prior to Virginia Tech: Before joining the Hokies, Gilbert-Lowry served as the compliance coordinator and CHAMPS/Life Skills coordinator at Nova Southeastern University in Ft. Lauderdale, Fla. In 2005, she was also the coordinator of athletic academic services. Prior to NSU, Gilbert-Lowry served as an academic advisor at the University of Central Florida.

Education: Northern Illinois University, 2001 (psychology), where she lettered four years on the women's gymnastics team and was named MVP her senior year; Ball State University, 2004, earning a master's in sport and exercise psychology, and a minor in counseling.

Personal: A native of Orlando, Fla., Gilbert-Lowry lives in Christiansburg with her husband, Spencer, and their daughter, Brooklyn.

ATHLETIC PERFORMANCE

ONE OF THE NATION'S TOP PROGRAMS HELPS STUDENT-ATHLETES GET BIGGER, FASTER AND STRONGER

Before the lights ever come on, before the players run out of the tunnel for the first game and before the first touchdown is ever scored, college football players work on getting themselves physically and mentally prepared for the rigors of a five-month season. Crucial to this process is the athletic performance program, which includes strength and conditioning, sports nutrition and sport psychology.

Thanks to the direction of Associate Athletics Director for Athletic Performance Mike Gentry, the Virginia Tech athletic performance program is among the best in the nation, helping to make the football program one of the best as well.

One of the main support centers of Tech football is the strength and conditioning program. The results of hard work by the staff and the student-athletes have paid huge dividends as the Hokies have pushed their streak to 21 consecutive bowl game appearances.

The Tech football strength program centers around four major lifts. The bench press and squat are lifts for building all-around strength; the push jerk and power clean help players develop explosive power. Gentry's program also includes conditioning and speed development, which the players do in the speed and agility room, Rector Field House (Tech's indoor practice

facility) and on the Hokies' track facilities.

Each player has personal goals which he works to achieve. The team is broken down into four groups based on positions relevant to the players' body size. The players work to progress from Maroon, Orange, Hokie, Iron Hokie and Super Iron Hokie status to the Excalibur Award.

The Excalibur Award was created in 2000 in order to recognize the elite performers in a comprehensive battery of physical performance tests. These tests include: the previously mentioned weightlifting exercises, as well as 10- and 40-yard sprints, vertical jump, stand and reach flexibility test and the five-ten-five yard shuffle. All players are evaluated in this system during each evaluation period and ranked from superior to poor in each event. Players achieving a mean score of superior across all events earn the Excalibur Award.

Assisting Gentry in the weight rooms this year are seven full-time assistant strength and conditioning coaches. Former football players Jarrett Ferguson and Keith Short serve as the director and coordinator, respectively, of strength and conditioning for football. The graduate assistants for football's strength and conditioning program are Nick Acree and Brian Jardine.

DR. MIKE GENTRY ASSOCIATE ATHLETICS DIRECTOR FOR ATHLETIC PERFORMANCE

Responsibilities: As associate athletics director for athletic performance, Gentry's duties include overseeing the strength and conditioning training of athletes in all 22 varsity sports at Virginia Tech, and he is directly involved in training the football team. Gentry also supervises the sports nutrition and sport psychology programs.

Joined VT Staff: 1987; 28th season.

Record at Virginia Tech: Gentry was inducted into the USA Strength and Conditioning Coaches Hall of Fame in 2010. He was named the second-annual Samson Strength & Conditioning Coach of the Year in the March 2005 issue of American Football Monthly.

In May 2003, Gentry was honored by the Collegiate Strength and Conditioning Coaches when he was named a Master Strength and Conditioning Coach. Gentry was one of only 36 coaches in the country to have received the CSCC's highest award when he was honored. In 1995 and 1996, Gentry was recognized by the National Strength and Conditioning Association as a finalist for the National Strength and Conditioning Professional of the Year.

Prior to Virginia Tech: Gentry worked as an assistant strength coach at UNC and as the head strength and conditioning coach at East Carolina University prior to coming to Virginia Tech in February 1987.

Education: Western Carolina, 1979 (physical education); UNC Chapel Hill, 1981 (master's degree); Virginia Tech, 1999 (doctorate; curriculum and instruction with emphasis in motor behavior).

Family: Gentry has a son, Roy Christopher (Bo), a former member of the Hokie football team from 2008-2011. Gentry is married to the former Wendy Ann Williams.



The football strength staff for 2014: (I-r) Brian Jardine, Keith Short, Jarrett Ferguson Mike Gentry, and Nick Acree.

THE FOOTBALL PROGRAM BOASTS TOP-OF-THE-LINE FACILITIES AND TRAINING PROGRAMS

- The team trains in the 17,000-square foot training center on the first level of the Merryman Athletic Center. The weight room facility features free-weight equipment, a full line of Hammer Strength equipment, 12 platforms and a 6,000-square foot state-of-the-art speed and agility room.
- Tech also uses a 10-by-40-yard sand pit located outdoors and adjacent to the weight room for resistive running drills to improve speed. The Hokies also have the practice fields for use in running drills.
- Players can also train in a new, state-of-the-art weight room located on the second floor of Cassell Coliseum. The new weight room, opened in 2012, is a two-level, 7,800-square foot facility that cost \$1 million to build. It features 10 weight stations, a new sound system, televisions, a plyometrics and agility platform, new offices and the latest in weight room flooring. With the two facilities, the Hokies have more than 24,800-square feet of strength and conditioning training space.

POSITION	BENCH PRESS	FRONT SQUAT	BACK SQUAT	POWER CLEAN	PUSH JERK	VERTICAL JUMP	40 YD TIME
Tight Ends	D. Carter 420 '99	G. Boone 495 '08	G. Boone 620 '09	J. Kinzer 360 '05	J. Kinzer 366 '05	B. Hodges 38.5" '14	K. Willis 4.58 '01
Offensive Tackles	N. Acree 505 '13	V. Painter 500 '12	B. Frye 705 '06	A. Conte 380 '14	B. DeChristopher 395 '09	W. Flowers 36" '96	V. Painter 4.74 '12
Offensive Guards	J. Redding 500 '99	T. Barfield 515 '12	W. Boatwright 755 '91	N. Marshman 391 '08	W. Montgomery 410 '05	D. Wang 35" '11	A. Lambo 4.75 '99
Centers	J. Grove 500 '03	A. Miller 410 '11	T. Washington 680 '97	J. Grove 376 '00	A. Miller 390 '12	J. Grove 35" '99	K. Short 4.81 '98
Quarterbacks	S. Glennon 375 '07	T. Taylor 405 '10	B. Randall 575 '03	T. Gresh 330 '13	B. Randall 331 '03	M. Vick 41" '00	M. Vick 4.25 '00
Fullbacks	W. Briggs 450 '01	K. Younger 500 '10	D. Easlick 640 '03	J. Allen 395 '05	W. Briggs 401 '01	J. Spence 40.0" '02	E. Jones 4.37 '86
Tailbacks	D. Evans 405 '10	J.C. Coleman 455 '14	C. Humes 590 '05	D. Wilson 351 '11	J. Oglesby 361 '11	K. Jones 41.5" '03	L. Suggs 4.27 '00
Wide Receivers	E. Royal 390 '06	D.J. Coles 450 '11	E. Wilford 555 '03	J. Boykin 354 '10	E. Wilford 346 '03	M. Davis 44" '11	E. Royal 4.22 '06
Defensive Tackles	D. Taylor 475 '09	D. Hopkins 505 '11	P. Moronta 700 '88	K. Robertson 405 '07	D. Taylor 410 '09	C. Marshall 37" '12	C. Bradley 4.64 '98
Defensive Ends	A. Chamblee 475 '89	T. Wilson 440 '12	D. Tapp 660 '04	J. Gayle 370 '13	J. Engelberger 401 '99	D. Nicolas 41" '14	C. Moore 4.38 '99
Inside Linebackers	J. Houseright 425 '01	P. Sturdivant 450 '08	R. Cockrell 670 '90	M. Muncey 360 '07	B. Rivers 380 '10	V. Robinson 40.5" '02	X. Adibi 4.41 '06
Whip Linebackers	D. McGreevy 420 '07	W. Brown 435 '11	J. Anderson 555 '05	C. Grimm 326 '09	J. Anderson 370 '05	P. Summers 42" '98	A. Tweedy 4.33 '11
Rovers	C. Bird 400 '00	D. Porch 450 '08	C. Bird 575 '00	C. Bird 341 '00	C. Bird 390 '00	P. Prioleau 43.5" '97	P. Prioleau 4.39 '98
Cornerbacks	A. Banks 400 '96	A. Exum 420 '12	R. Whitaker 555 '02	A. Exum 324 '12	L. Austin 341 '01	L. Austin 42.5" '00	D. Hall 4.15 '03
Free Safeties	K. Chancellor 380 '09	K. Chancellor 450 '08	M. Daniels 550 '04	K. Chancellor 346 '09	K. McCadam 316 '00	R. Cooper 41.5" '08	D. Russell 4.23 '90
Specialists	C. Anders 400 '99	J. Eadie 400 '10	N. Schmitt 605 '04	N. Schmitt 360 '05	N. Schmitt 370 '05	C. Taylor 36.5" '14	V. Burns 4.35 '01

 $\textbf{\textit{Bold}} \ type \ indicates \ records \ set \ in \ 2013/2014 \ school \ year \ testings; \ as \ of \ 6/1/14$

SUPER IRON HOKIES

Malcolm Blacken1988
Horatio Moronta1989
Myron Richardson1989
Karl Borden1989,90
David Hackbirth1989
Sean Lucas1989
Frank Mooney1989,90
Scott Rice1990
Marvin Arrington1990
Al Chamblee1990
Phil Bryant1991
William Boatwright1991
Jon Jeffries1991
Kirk Gray1991
Chris Peduzzi1991,93,94
Jim Pyne1992,93
P.J. Preston1992,93
Hank Coleman1992,93
John Burke1992,93
Joe Swarm1992
George DelRicco 1992,93,94,95
Rafael Williams 1992,94,95
Jim Druckenmiller1993,94,95,96
Waverly Jackson1994,95,96
Keith Gray1994
Ken Oxendine1995,96,97
Jim Baron1995
Danny Wheel1995,96,97
Antonio Banks1995,96
Myron Newsome1996
Cornelius White1996
Billy Conaty1996
Torrian Gray1996
Steve Tate1996,97
Brian Edmonds1996

Ryan Smith1996,97,98	
Cory Bird1996,97,98,99,00	
Gennaro DiNapoli1997	
Corey Moore1997,98,99	
Shawn Scales1997	
Al Clark1997	
ason Buckland1997	
ohn Engelberger1997,99	
Brad Baylor1997	
Fodd Washington1997	
Brian Welch1997,98,99,01	
Wayne Briggs 1997,98,99,00,01	
Tyron Edmond1998	
osh Redding1998,99	
Pierson Prioleau1998	
Carl Bradley1998,99	
Daniel Nihipali1998,99	
Terrell Parham1998,99,00,01	
Rick Wright1998,99	
arrett Ferguson1999,00,01	
André Kendrick1999	
Derrius Monroe1999	
Matt Lehr1999,00	
Browning Wynn1999,00	
Shyrone Stith1999	
Ricky Hall1999	
Chad Beasley1999	
ake Houseright1999	
ke Charlton1999	
ake Grove1999,00	
Mike Davis1999,00	
arry Austin2000,01	
Tee Butler2000	
Dave Meyer2000	
Michael Vick2000	

André Davis	2000
ee Suggs	2000,01,02
rnest Wilford	
osh Spence	
Cols Colas	
egas Robinson	2001,02,03
ason Lallis	
Brandon Manning	2001,02,03,04
Bryan Randall	2002,03
Ooug Easlick	2002,03
Mikal Baaqee	2002,03,04
(en Keister	2002
(evin Jones	2003
ames Anderson	2002,03,04,05
Richard Johnson	2002,03
Brandon Gore	
Will Montgomery	
esse Allen	
Chris Clifton	2003,04
ustin Hamilton	2003,04,05
Nathaniel Adibi	2003
Darryl Tapp	2003,04
Nic Schmitt	
Cedric Humes	
Лike Imoh	2003, 04, 05
ason Meyers	
ravis Conway	
ohn Kinzer	
Chris Burnette	
ohn Candelas	2004,05
eff King	
Omar Hashish	
Nick Leeson	
immy Martin	
Brandon Frye	2005,06

Duane Brown	2005
Corey Gordon	.2005,06,07
Danny McGrath	
Greg Boone2005,	06,07,08,09
Devin Perez20	05,06,07,08
Demetrius Taylor . 2005,	06,07,08,09
Josh Morgan	.2005,06,07
Noland Burchette	2006
Nick Marshman	.2006,07,08
Jake Patten	2006
Scott King	2006,07
Dustin Pickle	2006
Eddie Royal	
Ryan Shuman	
Carlton Weatherford	
Kenny Younger2006,	07,08,09,10
Kam Chancellor	
Matt Davidson	
Josh Hyman	2007
Zach Luckett	2007,08
Dylan McGreevy	
Dorian Porch	
Barquell Rivers	
Purnell Sturdivant	
Blake DeChristopher.20	
Jonas Houseright	
Josh Oglesby2007,	
Jason Worilds	
Mark Muncey	
Tyrod Taylor	
Kenny Jefferson	
Josh Call	
Jake Johnson	
Joey Phillips20	
Danny Coale	2009

Marcus Davis	2009.10.11
James Brown	
Tim Richardson	
Jeff Wardach	
Mark Carter	
Davon Morgan	
Kwamaine Battle	
James Gayle	
Eddie Whitley	
Rashad Carmichae	
Riley Beiro	2010.11.12
Vinston Painter	
Tyler Barfield	2011
David Wang	2011
Wiley Brown	
D.J. Coles	2011,13
Antone Exum	2011,12
Cris Hill	2011
Logan Thomas	2011
Martin Scales	2011
Nick Acree	2012
Brent Benedict	2012,13
Laurence Gibson	2012,13
Dahman McKinno	n2012
Augie Conte	2013
Greg Gadell	2013
Brian Rody	2013
Nick Bush	2013
Kyshoen Jarrett	2013
Donovan Riley	2013
Ronny Vandyke	2013
Kyle Fuller	
J.C. Coleman	2013
Derek Di Nardo	2013

HOKIE FOOTBALL ALL-TIME WEIGHT ROOM RECORDS

BENCH PRESS	BACK SQUAT	POWER CLEAN
N. Acree 505, '12	W. Boatwright 755 '91	K. Robertson 405 '07
J. Grove 500 '03	N. Marshman 710 '06	J. Allen 395 '05
J. Redding 500 '99	B. Frye 705 '06	N. Marshman 391 '08
B. Frye 485 '06	P. Moronta 700 '89	D. Taylor 390 '08
S. Render 480 '06	M. Lehr 700 '00	W. Montgomery 390 '05
A. Chamblee 475 '89	A. Nelson 700 '02	W. Teller 385 '14
M. Udinski 475 '82	C. Burnett 700 '04	D. Perez 380 '07
D. Taylor 475 '09	J. Redding 685 '99	A. Conte 380 '14
W. Jackson 475 '96	T. Washington 680 '97	D. Wang 380 '11
V. Painter 465 '11	R. Cockrell 670 '88	J. Grove 376 '00

PUSH JERK	VERTICAL JUMP	40 YARD DASH
D. Taylor 410 '09	M. Davis 44" '11	D. Hall 4.15 '03
W. Montgomery 410 '05	P. Prioleau 43.5" '97	K. Burnell 4.21 '02
C. Burnett 405 '05	L. Austin 42.5" '00	E. Royal 4.22 '06
W. Briggs 401 '01	I. Charlton 42" '98	D. Russell 4.23 '03
J. Engelberger 401 '99	P. Summers 42" '97	M. Vick 4.25 '00
D. Wang 400, '11	K. Jones 41.5" '03	R. Carmichael 4.26 '09
B. DeChristopher 395 '09	J. Anderson 41.5" '04	L. Austin 4.26 '00
C. Bird 390 '00	G. Wilds 41.5" '02	L. Suggs 4.27 '00
A. Miller 390 '12	A. Midget 41.5" '99	T. Drakeford 4.28 '92
J. Martin 390 '05	R. Cooper 41.5" '08	B. Dillard 4.28 '08

Bold type indicates records set in 2013/2014 school year testings

hokiesports.com 89

ATHLETIC PERFORMANCE

MAJOR IMPROVEMENTS HIGHLIGHT THE SUMMER FOR STRENGTH AND NUTRITION FACILITIES

Keeping Tech among the best in the nation in facilities and student-athlete care, the Athletic Performance department has make several upgrades over the past year. The Nutrition Oasis has moved into a bigger space, now occupying the front two-thirds of the former football lounge area. The newly renovated Nutrition Oasis acts as a fueling station for athletes to "bookend" their training with pre-exercise and recovery fuel. By upgrading and quadrupling in size, this space offers a smoothie bar, recovery beverages, fresh fruit, nuts, bagels and Gatorade products, as well as space for nutrition education and food demos.

The strength and conditioning department has also made improvements. Tech replaced the floors in the 17,000 square foot training center to match that of the W.A. and Mae Street Olympic Sports Complex that opened two years ago in Cassell Coliseum. Everlast UltraTile is the latest in weight room flooring and now covers the floor and weight rack areas of both of Tech's weight rooms. The Hokies now have more than 30,000 square feet of strength and conditioning space through the two performance centers and a 6,000 square foot agility room, which had a new Mondo turf floor installed to revamp the room and change the color and design as well. This is the first time that either area has been resurfaced.





The Tech football team has access to some of the best athletic performance facilities in the country.

EXCALIBUR AWARD WINNERS

James Gayle • defensive end • 2011

Jason Worilds • defensive end • 2007, 2008

Purnell Sturdivant • linebacker • 2007

Kenny Younger • fullback • 2007, 2008

John Kinzer • fullback • 2005

Chris Burnett • defensive tackle • 2004

Brandon Frye • offensive lineman • 2004, 2005, 2006

Jimmy Martin • offensive lineman • 2004

Will Montgomery • offensive lineman • 2004, 2005

Darryl Tapp • defensive end • 2004

James Anderson • linebacker • 2003, 2004, 2005

Cols Colas • defensive end • 2002

Vegas Robinson • linebacker • 2002

Josh Spence • fullback • 2002

Ernest Wilford • wide receiver • 2002, 2003

Larry Austin • defensive back • 2001

Jarrett Ferguson • fullback • 2000, 2001

Matt Lehr • offensive lineman • 2000

Browning Wynn • tight end • 2000



2014 VIRGINIA TECH FOOTBALL

ATHLETIC PERFORMANCE

SPORT PSYCHOLOGY

The Virginia Tech Athletics Department contracts with the Thomas E. Cook Counseling Center to provide psychological services for its student-athletes through the Sport Psychology Office. Dr. Gary Bennett coordinates the sport psychology department, which offers psychological and performance enhancement services for student-athletes. The mission of the sport psychology office is to promote student-athlete learning and development. Consistent with the university's mission to "educate the whole person," the Sport Psychology Program promotes the academic, intellectual, social, emotional, athletic, and personal development of student-athletes.

On average, Bennett conducts over 50 individual sessions per week and meets weekly with teams as the need arises.

The response to the sport psychology program has been positive. The student-athletes are very receptive to the services offered by the doctors. The sport psychology office reaches out to student-athletes who may not have considered going to the counseling service that is offered to all students at Virginia Tech.



DR. GARY BENNETT

SPORT PSYCHOLOGIST

Responsibilities: Bennett meets with student-athletes on an individual basis for personal counseling and to discuss the mental aspects of the game. He also works on team building, communication and performance enhancement. Bennett has taught and supervised pre-doctoral level interns.

Joined VT Athletics Staff: 2000 (full time since 2007); 15th year.

Record at Virginia Tech: Bennett began working at Virginia
Tech in 1995 at the Cook Counseling Center. Now, as the sport
psychologist, he also serves on the committees for nutrition,
performance and substance abuse; and the planning committee for
the "Summit for Student-Athlete Success" events. He also works
with various teams in the area of performance enhancement.

Education: Centre (Ky.) College, 1981, B.A. English, where he played baseball; University of Kentucky, 1988, master's in rehabilitation counseling; UK, 1995, Ph.D. in counseling psychology.

Of Note: Bennett is licensed as a clinical psychologist and has additional training in sport psychology. He is certified as a sport psychology consultant by the Association of Applied Sport Psychology and is a member of Division 47 (exercise and sport psychology) of the American Psychology Association.

Personal: Bennett lives in Blacksburg and enjoys playing golf and basketball, as well as hiking and skiing, in his spare time.

SPORTS NUTRITION

Eating healthy and making food functional for athletic performance are important aspects of a Virginia Tech student-athlete's life, and that's why the athletics department implemented the sports nutrition program in July of 2002. Jennie Zabinsky is the department's director of sports nutrition.

The sports nutrition program offers a wide variety of services that aim to enhance the performance of each student-athlete. Services include individual assessments, team talks, body composition analysis using the Bod Pod, grocery store tours, supplement management and education, disordered eating counseling, travel meal arrangements, and football training table menu planning and management. Zabinsky works closely with coaches, team physicians, athletic trainers, strength coaches and the sport psychologist to address any performance concerns. She directs the nutrition and performance committee that meets monthly to discuss student-athletes of concern.

The sports nutrition staff manages two facilities, the Nutrition Oasis and Fueling Station, that provide athletes fuel in between workouts, classes and meals. Each facility provides recovery beverages, Gatorade products, smoothies, and a variety of high performance snack options as well as nutrition education resources.

JENNIE ZABINSKY, MAEd, RD

SPORTS NUTRITIONIST



Responsibilities: Zabinsky is responsible for all nutrition and performance related concerns for varsity student-athletes including individual counseling, team talks, body composition analysis using the Bod Pod, recovery nutrition plans, grocery store tours, training table menu planning, travel meal arrangements, managing the Nutrition Oasis and Fueling Stations, and supplement education.

Joined VT Staff: 2011; fourth year.

At Virginia Tech: Zabinsky worked as the sports nutrition graduate assistant under former director Amy Freel, before being hired as director. She directs the nutrition and performance committee.

Education: Roanoke College, 2005 (B.A., in sociology) while competing in basketball for four years; Virginia Tech, 2009 (B.S., in human nutrition, foods and exercise: dietetics option); Virginia Tech, 2010 (dietetic internship); Virginia Tech, 2013 (master of arts in education).

Of Note: Zabinsky is in her fourthw year as director. She is a member of the Collegiate and Professional Sports Dietitians Association (CPSDA) and Academy of Nutrition and Dietetics.

Family: A native of Centreville, Va., Zabinsky and her husband Sam live in Christiansburg.

hokiesports.com

SPORTS MEDICINE

PROVIDING THE HOKIES WITH EXPERIENCED, PROFESSIONAL CARE

The Sports Medicine Department at Virginia Tech is constantly evolving to incorporate new ideas utilizing state-of-the-art resources for the betterment of all Hokie student-athletes. Under the leadership of Associate Athletics Director for Sports Medicine Mike Goforth, the department is constantly improving and developing new strategies to provide the most current and comprehensive care.

The team of certified athletic trainers, orthopaedic surgeons, Board Certified primary care physicians, chiropractors, physical therapists, acupuncturists, brace consultants, sport psychologists, nutritionists, massage therapists and orthotists are available on site to manage the health care needs of Tech athletes. The staff continually looks for ways to enhance the services provided for its athletes as evidenced by its participation in local and national projects pertaining to related topics such as concussion management, hypertension, platelet rich plasma, prevention of antibiotic resistant types of staph infection (MRSA), high ankle sprains and collegiate health care management strategies. Research is considered instrumental to the sports medicine department. The department has participated in several projects with the College of Engineering and the School of Education.

Following the 10th full year in the 4,300-square-foot Eddie Ferrell Memorial Training Room, the space was expanded in 2013 to create a facility that unites the training and medical staffs in a centralized area to care for the needs of all Virginia Tech student-athletes. The new space converted the current training room into a functional rehabilitation space for preventative and post-injury care, adding doctors' offices adjacent to a new treatment area. There is top-of-the-line equipment and a unique style of architecture, developed by Glenn Reynolds, AIA and Larry Perry as the consulting engineer.

Tech now has more than 10,000 square feet dedicated to sports medicine, placing it in the top five percent nationally. The addition of the rehabilitation area makes Tech the first school to install the new Pavi Gym Customized flooring and X-Lab Fitness Rack, while also adding numerous pieces of equipment to address strength, flexibility, proprioception and cardiovascular endurance. This space is directly joined with the new training area that is home to dozens of training tables, two cold tubs, whirlpools, an underwater treadmill and a Biodex System 3. The training room now has offices for the staff, as well as a fully functional physician suite equipped with four state-of-the-art exam rooms, X-ray, diagnostic ultrasound and fluroscan equipment.

In addition, a training room has been constructed in Rector Field House to serve the football team when it practices indoors, and the Gordon Family Mobile Sports Medicine Unit is a portable training room that can be transported to various venues.

Athletes have many options to help prevent or protect them from injuries. The sports medicine staff takes great pride in treating athletes year-round. Special attention is paid to offseason activity. The staff will analyze past injury data from each participant and construct a preventative program that is followed over a nine-week period between the end of the season and the beginning of spring practice. This same procedure is followed during the summer.

A vital part of student-athlete medical services is access to the LewisGale Hospital at Montgomery's SWVA Center for Orthopaedics and various specialty services offered through HCA Southwest Virginia and its affiliated hospitals.

"We are privileged to have access to the finest physicians and services that HCA has at its disposal," Goforth said. "It is comforting knowing that our local hospital has the best care available in this region of the country for our student-athletes."

If physical therapy is needed, student-athletes can be seen in the Ferrell Training Room by physical therapists Chris Rogers, Erin Gibson, Jen McCrady, Jordan Chang and Kelly Wilson, who play a large role in the overall program developed to return an injured athlete to 100 percent. Team chiropractor, Dr. Greg Tilley, provides Tech athletes with specialized treatment for spine-related conditions and plays a huge role in performance enhancement through various chiropractic techniques.

"As certified athletic trainers, for us to have the resources of folks like Erin Gibson, Chris Rogers, Mario Travis, Jen McCrady, Jordan Chang, Kelly Wilson, Greg Tilley and Gary Bennett is a tremendous asset," Goforth said. "The knowledge and skills that they bring are invaluable."



MIKE GOFORTH

ASSOCIATE ATHLETICS DIRECTOR FOR SPORTS MEDICINE

Responsibilities: As associate athletics director for sports medicine, Goforth oversees healthcare needs of all student-athletes and organizes all trainers and doctors while supervising all other services Tech offers.

Joined VT Staff: 1998; 16th year.

Prior to Virginia Tech: Goforth came to Tech from the Hamilton Medical Center/Bradley Wellness Center in Dalton, Ga., where he was the director of wellness and sports medicine. He has an extensive background in sports medicine, working at East Tennessee State University, William Fleming High School, Tusculum College, Greene County Sports Medicine/Industrial Cooperative and Pioneer Sports Medicine/Physical Therapy Clinic. He also has numerous opportunities to consult on program development throughout the country.

Education: East Tennessee State University, 1991, physical education; Virginia Tech, 1995, master's in sport management.

Family: Goforth and his wife, Tracy, a teacher at Blacksburg Middle School, have two sons – Ethan, 17, and Luke, 13.

Team orthopaedic surgeons Dr. Tony McPherron and Dr. James Farmer bring a wealth of experience and skill to assist when athletes need orthopaedic consultation for certain types of sports-related injuries. Both surgeons bring a unique skill set and have an excellent bedside manner that ensures that athletes and parents alike are comfortable and confident whenever surgery may be indicated.

Over the past 15 years, Tech has developed the reputation for producing top-level certified athletic trainers. Graduates are now employed in positions across the country at various levels of the profession.

SPORTS MEDICINE

EXPANSION, IMPROVEMENTS BENEFIT ALL STUDENT-ATHLETES



The expanded sports medicine suite unites the training and medical staffs in a centralized area. The training room includes a functional rehabilitation space with doctors' offices adjacent to a new treatment area.

SPORTS MEDICINE STAFF



Gunnar Brolinson, DO Team Physician



Tony McPherron, D.O. Team Surgeon



Mark Rogers, DO Head Team Physician



Marc Siegel, M.D.



James Farmer, M.D. Team Physician/Surgeon Team Physician/Surgeon



Dr. Greg Tilley Team Chiropractor



David Dietter, ATC Athletic Trainer



Keith Doolan, ATC Athletic Trainer



Brett Griesemer, ATC Athletic Trainer

SPORTS MEDICINE STAFF NOT PICTURED:

Drs. Newman, Blacks	tock & Associates
& Dr. Patrick Curran.	Optometrists
Dr. Jose Rivero	Cardiologist
Dr. John Robertson	Dentist
Dr. Jay Bass	Dentist
Dr. Greg Beato	Team Physician
Dr. Brad McCrady	Team Physician
Frin Gibson	Physical Theranist

Chris Rogers	Physical Therapist
Jen McCrady	Physical Therapist
Jordan Chang	Physical Therapist
Kelly Wilson	Physical Therapist
Mario Travis	Massage Therapist
Aaron Gresham	Brace Consultant
Todd Gerl	Orthotist
John Thacker	Acupuncturist

SPORTS MEDICINE

VIRGINIA TECH LEADING THE WAY IN HEAD IMPACT RESEARCH

In 2003, Virginia Tech was the first school to use the HIT System to monitor head impacts experienced by its football players. The HIT System consists of a sensor array that integrates into existing football helmets. This device measures head acceleration for every impact that players experience during each game and practice that they participate in. After each impact is recorded, data is sent to a computer on the sideline for real-time feedback.

While researchers have used the HIT System to better understand the biomechanics of concussion and head impact exposure in football, the athletic training and medical staff have used the system as another tool improve concussion identification in athletes. The 2014 football season will be the 12th year that Virginia Tech has collected head impact data from its players. To date, over 200,000 head impacts have been collected and analyzed. The head acceleration data collected at Virginia Tech using the HIT System has allowed researchers to quantify the head impact exposure that collegiate football players experience. In addition, these data have produced valuable insight to the head accelerations associated with concussion.

Beginning in 2013, the sports medicine staff started a new study looking at different biomarker levels found in the blood of its athletes. These levels are measured before and after the season, as well as in the unlikely event of a concussion being diagnosed. Researchers are looking for correlations between the force

each of these athletes sustain over the course of a season (through using the HIT System) and the changes they find in the levels of these specific biomarkers.

Knowing the location, severity, and frequency of head impacts experienced during a season of collegiate football, Virginia Tech researchers developed the STAR, an acronym for the Summation of Tests for the Analysis of Risk. Evaluation System. This system evaluates the ability of football helmets to reduce the probability of concussion, and disseminates the results to the public so that consumers can make informed decisions when purchasing helmets.

The STAR Evaluation System involves a series of 20 drop tests consisting of different impact locations and energies that represents impacts experienced by collegiate football players. Each drop




As part of his research, biomedical engineering professor Stefan Duma tests football helmets to reduce the risk of concussions to players.

test is weighted based on how often a player experiences that impact scenario throughout a season of play. For each test, risk of concussion is determined based on the head acceleration produced by each helmet.

An overall predicted incidence of concussion is calculated for each helmet for the given impact exposure to assess helmet performance. This is the first tool to assess helmet performance and

make the results available to the public, allowing consumers to make informed decisions when purchasing a new helmet. Led by Dr. Stefan Duma, this work has resulted in a paradigm shift in the way consumers purchase helmets, as well as how helmets are designed. Duma's work and data has been featured nationally on ESPN and NBC, as well as in the New York Times and other nationally recognized media outlets.





2013 SEASON IN REVIEW

HOKIES EXTEND STREAK OF WINNING SEASONS TOPPED BY BOWL GAMES

Virginia Tech began its season against the No. 1-ranked team in the country in front of a packed Georgia Dome and finished the year with a berth in the Hyundai Sun Bowl, continuing its streak of winning seasons and bowl appearances.

The season kicked off with excitement as the Hokies battled top-ranked and two-time defending national champion Alabama in the Chick-fil-A College Kickoff Game in Atlanta. Tailback Trey Edmunds rushed for over 100 yards in his collegiate debut, but the Tide's special teams and defense help spark Alabama to the 35-10 win. Edmunds had the play of the game for the Hokies when he busted a 77-yard touchdown run early in the game on his way to 132 rushing yards, the most ever for a Tech player in his first game.

Looking to bounce back, Virginia Tech played its home opener against Western Carolina a week later, earning a 45-3 win. In the lop-sided affair, Tech allowed only 162 yards of total offense, compared to its 462 yards and three forced turnovers. The Hokies' rushing attack recorded 237 rushing yards and defensive back Detrick Bonner had two interceptions, one of which he returned for a touchdown.

In search of back-to-back wins, the Hokies traveled to Greenville, N.C., to face East Carolina on Sept. 14. The back-and-forth game was sealed when James Gayle got a sack in the end zone for a safety to extend the lead and eventually give the Hokies a 15-10 win. Gayle was named the Atlantic Coast Conference Defensive Lineman of the Week for his stellar effort. Logan Thomas and the offense had to battle back after going down seven early, but the senior quarterback delivered when the Hokies needed him, finishing the game with 258 yards passing and two touchdowns. Demitri Knowles also contributed 99 receiving yards on eight catches.

In the last non-conference game of the season, the Hokies returned home to face Marshall in heavy rain at Lane Stadium. Big plays and three overtimes allowed Tech to sneak past the Thundering Herd, 29-21. The Hokies' offense struggled for most of the game, but Tech drove the field in the final minutes of regulation and scored on a fourth-and-goal touchdown pass to Willie Byrn. Tech's offense finished with 382 total yards on the day, led by Edmunds who rushed for 110 yards, while Tech's defense allowed no points in the second half or overtime.

After a short week, the Hokies traveled back to Atlanta to play Georgia Tech to open ACC play in a primetime Thursday night game. Led by defensive takeaways and returns, the Hokies gained the lead early and never let go en route to a 17-10 win. Thomas passed for 221 yards and a touchdown and added 58 yards on the ground to pace the Hokies' rushing attack that finished with 276 yards. Following the win, Andrew Miller was named the ACC

Offensive Lineman of the Week, Derrick Hopkins was named Defensive Lineman of the Week, and Brandon Facyson earned Co-Rookie of the Week honors after recovering a fumble and intercepting a pass.

Looking to extend the four-game winning streak, the Hokies returned home to battle North Carolina on Oct. 5. Thomas became Virginia Tech's all-time passing leader after throwing for 293 yards and three touchdowns to give Tech a 27-17 win. Byrn led the Hokies in receiving with a careerhigh 123 yards.

Moving into the rankings, No. 24 Tech hosted Pittsburgh in another ACC showdown. The Hokies picked up a 19-9 win after the defense recorded eight sacks and kicker Cody Journell hit four field goals, including one from 48 yards. Journell's effort earned him ACC Specialist of the Week honors. The defense allowed just 23 rushing yards, stifling Pitt and giving Tech its sixth straight win.

After a huge jump in the rankings, the No. 16 Hokies remained at home to play ACC foe Duke. Despite the 13-10 loss, Tech out-gained Duke 387 yards to 198 yards and held the ball for 39 of the 60 minutes. Kendall Fuller recorded three interceptions, becoming the first Tech freshman to have five in a single season. Fuller was named Co-Defensive Back of the Week by the ACC for his performance.

Looking to bounce back, the Hokies went on the road to face Boston College. Plagued by 17 points off turnovers, Tech lost its third game of the season, 34-27. The Hokie offense finished with 446 total yards, led by Thomas, who threw for a career-high 391 yards, and Joshua Stanford, who had a career-high 171 receiving yards.

In a Coastal Division clash, Tech headed south to face No. 14 Miami in what would prove to be Tech's best game of the year. Notching a season-high 549

yards of total offense, the Hokies knocked off the Hurricanes 42-24 at Sun Life Stadium. Edmunds and J.C. Coleman combined for 142 yards rushing while Thomas passed for 366 yards and became Tech's all-time leader in touchdown passes with 50 in his career. Thomas was named ACC Offensive Back of the Week, David Wang was named Offensive Lineman of the Week, and Stanford was named Co-Receiver of the Week.

The Hokies then returned home for Senior Day to face Maryland. The overtime thriller ended when the Terrapins scored a late touchdown to earn a hard-fought 27-24 win. Thomas finished with 210 yards and two touchdowns and Edmunds tallied 66 rushing yards, but it was Maryland signal caller C.J. Brown who ended it with a 3-yard scamper in the extra frame.

Hoping to retain the Commonwealth Cup, Tech traveled to take on Virginia in the regular season finale. The Hokies picked up their 10th straight win against Virginia by a 16-6 score after Tech's defense led the way, holding Virginia scoreless in the second half. Knowles tallied a career-high 101 receiving yards and Miller was named ACC Offensive Lineman of the Week while Kendall Fuller earned ACC Defensive Back of the Week honors after recording eight tackles and his teamleading sixth interception of the year to set a new Tech freshman record.

Battling No. 17 UCLA in the Hyundai Sun Bowl, the Hokies fell 42-17. Tech had a great drive end in a Coleman touchdown run in the first quarter to tie the game at seven, but after an injury to Thomas and some big plays from UCLA quarterback Brett Hundley, the Hokies didn't muster much offense and the Bruins took control in the fourth quarter, outscoring Tech 28-0 in the final quarter. With the loss, the Hokies finished the season with an 8-5 record for their 21st consecutive winning season.

2013 STARTERS GAME BY GAME

Offense	FL	LT	LG	С	RG	RT	TE	QB	FB	ТВ	SE
Alabama	Knowles	McLaughlin	Farris	Wang	Miller	Gibson	Perez-Means	Thomas	Coles (WR)	Edmunds	Stanford
W. Carolina	Knowles	McLaughlin	Farris	Wang	Miller	Gibson	Perez-Means	Thomas	Rogers	Edmunds	Stanford
E. Carolina	Coles	McLaughlin	Farris	Wang	Miller	Benedict	Perez-Means	Thomas	Mangus (TB)	Edmunds	Stanford
Marshall	Byrn	McLaughlin	Farris	Wang	Miller	Benedict	Perez-Means	Thomas	Coles (WR)	Edmunds	Stanford
Georgia Tech	Knowles	McLaughlin	Farris	Wang	Miller	Benedict	Cline	Thomas	Coles (WR)	Mangus	Stanford
North Carolina	Knowles	McLaughlin	Farris	Wang	Miller	Benedict	Cline	Thomas	Byrn (WR)	Edmunds	Stanford
Pittsburgh	Knowles	McLaughlin	Farris	Wang	Miller	Benedict	Cline	Thomas	Byrn (WR)	Caleb (WR)	Stanford
Duke	Byrn	McLaughlin	Farris	Wang	Miller	Benedict	Redman	Thomas	Rogers	Edmunds	Coles
Boston College	Byrn	McLaughlin	Farris	Wang	Miller	Benedict	Parker (WR)	Thomas	Meyer (WR)	Edmunds	Stanford
Miami	Meyer	McLaughlin	Farris	Wang	Miller	Gibson	Cline	Thomas	Coles (WR)	Edmunds	Stanford
Maryland	Meyer	McLaughlin	Farris	Wang	Miller	Gibson	Cline	Thomas	Coles (WR)	Edmunds	Stanford
Virginia	Knowles	McLaughlin	Farris	Wang	Miller	Gibson	Cline	Thomas	Byrn (WR)	Edmunds	Stanford
UCLA	Coles	McLaughlin	Farris	Wang	Miller	Gibson	Cline	Thomas	Byrn (WR)	Coleman	Stanford
Defense	DE	DT	DT	DE	ILB	ILB	WHIP	СВ	ROVER	FS	СВ
Alabama	Gayle	Hopkins	Maddy	Collins	Tyler	Edwards	Ke. Fuller (NB)	Facyson	Jarrett	Bonner	Ky. Fuller
W. Carolina	Gayle	Hopkins	Maddy	Collins	Tyler	Edwards	Ke. Fuller (NB)	Facyson	Jarrett	Bonner	Ky. Fuller
E. Carolina	Gayle	Hopkins	Maddy	Collins	Tyler	Edwards	Ke. Fuller (NB)	Facyson	Jarrett	Bonner	Ky. Fuller
Marshall	Gayle	Hopkins	Maddy	Collins	Tyler	Edwards	Ke. Fuller (NB)	Facyson	Jarrett	Bonner	Ky. Fuller
Georgia Tech	Gayle	Hopkins	Maddy	Collins	Tyler	Edwards	Ky. Fuller (NB)	Facyson	Jarrett	Bonner	Ke. Fuller
North Carolina	Gayle	Hopkins	Maddy	Collins	Tyler	Edwards	Ke. Fuller (NB)	Facyson	Jarrett	Bonner	Ky. Fuller
Pittsburgh	Gayle	Hopkins	Maddy	Collins	Tyler	Edwards	Trimble	Ke. Fuller	Jarrett	Bonner	Ky. Fuller
Duke	Gayle	Hopkins	Maddy	Nicolas	Tyler	Edwards	Clark (NB)	Ke. Fuller	Jarrett	Bonner	Exum
Boston College	Gayle	Hopkins	Maddy	Collins	Tyler	Edwards	Trimble	Ke. Fuller	Jarrett	Bonner	Exum
Miami	Gayle	Hopkins	Maddy	Collins	Tyler	Edwards	Trimble	Ke. Fuller	Jarrett	Bonner	Exum
Maryland	Gayle	Hopkins	Maddy	Collins	Tyler	Edwards	Trimble	Facyson	Jarrett	Bonner	Ke. Fuller
Virginia	Gayle	Hopkins	Maddy	Collins	Tyler	Edwards	Trimble	Facyson	Jarrett	Bonner	Ke. Fuller
UCLA	Collins	Hopkins	Maddy	Collins	Tyler	Edwards	Clark (NB)	Facyson	Jarrett	Bonner	Ke. Fuller

29

2013 GAME-BY-GAME



No. 1 Alabama Tops Hokies in Chick-fil-A Kickoff



GEORGIA DOME • ATLANTA, GA. Aug. 31, 2013 • Attendance: 73,114

Alabama (1)		14	14	7	0	_	35			
Virginia Tech		7	3	0	0	_	10			
UA	(13:21 re 1st) - Jones 72 punt return (Foster kick)						ick)			
UA	(1:53 re 1st)	- Yel	- Yeldon 2 run (Foster kick)							
VT	(1:37 re 1st)	- Ed	- Edmunds 77 run (Journell kick)							
UA	(14:04 re 2nd)	- Su	nseri 38	interd	eption	return	(Foster kick)			
VT	(3:39 re 2nd)	- FG	Journe	II 39						
UA	(3:25 re 2nd)	- Jor	- Jones 94 kickoff return (Foster kick)							
UA	(3:43 re 3rd)	- Jor	- Jones 38 pass from McCarron (Foster kick)							

Team Stats	UA	VT
First downs	11	7
Rushing yds.	38-96	33-153
Passing yds.	110	59
Return yds.	157	52
Passes	10-24-1	5-26-1
Punts-avg.	9-46.4	13-45.1
Fumbles-lost	0-0	0-0
Penalties-yds.	4-25	7-35
Time of poss.	30:45	29:15
Sacks by	1-4	4-23

Individual Totals

iliulviuuai lotais	
Rushing — UA, Yeldon 17-75, Tenp	enny
6-24, Hart 5-15, Sims 2-7, Fowler	2-1,
Black 1-0, Henry 2-(-3), McCarron	4-(-
23); VT, Edmunds 20-132, Mangus	5-15,
Rogers 1-3, Thomas 5-2, Coles 2-1	
Passing — UA, McCarron 10-23-1-1	110,
Sims 0-1-0-0; VT, Thomas 5-26-1-5	59.
Receiving — UA, Cooper 4-38, Jone	es
2-47, White 2-14, Norwood 1-11,	
Fowler 1-0; VT, Knowles 2-3, Coles	s 1-34,
Stanford 1-16. Edmunds 1-6.	

3 45

(Journell kick)

Defense Stifles High-Powered ECU in Tough Road Win



DOWDY-FICKLEN STADIUM • GREENVILLE, N.C. Sept. 14, 2013 • Attendance: 50,096

Virginia Tech	7	0	6	2	_	15		
East Carolina	7	0	3	0	_	10		
ECU (13:21 re 1st)	- Wil	liams 2	22 pass	from	Carden	(Harvey kick)		
VT (3:42 re 1st)	- Kno	- Knowles 30 pass from Thomas (Journell kick)						
ECU (8:49 re 3rd)	- FG	- FG Harvey 44						
VT (4:09 re 3rd)	- Col	- Coles 3 pass from Thomas (kick failed)						
VT (1:31 re 4th)	- Tea	- Team safety						

Team Stats	VT	ECU
First downs	18	15
Rushing yds.	34-53	23-46
Passing yds.	258	158
Return yds.	21	19
Passes	25-43-1	19-31-3
Punts-avg.	5-44.0	5-43.6
Fumbles-lost	0-0	1-0
Penalties-yds.	6-53	4-20
Time of poss.	36:43	23:17
Sacks by	7-36	2-9

Individual Totals

1-21, Ray 1-5.

12-10, Hunter 2-9, Team 1-(-1). Passing — VT, Thomas 25-43-1-258; ECU, Carden 19-31-3-158. Receiving — VT, Knowles 8-99, Byrn 7-63, Coles 3-39, Stanford 3-26, Edmunds 2-20, Mangus 1-7, Cline 1-4; ECU, Hardy 6-31, Cooper 5-52, Williams 2-28, Webster 2-15, Grayson 2-6, Wiggins

Rushing — VT, Edmunds 21-42, Thomas

8-10, Caleb 1-2, Mangus 2-0, Rogers 1-0,

Team 1-(-1); ECU, Cooper, 8-28, Carden

Western Carolina

Tech Rolls Past Western Carolina in Home Opener



LANE STADIUM/WORSHAM FIELD • BLACKSBURG, VA. Sept. 7, 2013 • Attendance: 61,335

Virgir	iia Tech	7	14	14	10	_	45	
VT	(6:14 re 1st)	- Bon	ner 37	inter	ception	return	(Journell	kic
VT	(11:50 re 2nd)	- Edm	unds	1 run	(Journe	ell kick)		
VT	(4:35 re 2nd)	- Cole	s 19 p	ass fr	om Tho	mas (Jo	ournell kic	k)
VT	(10:51 re 3rd)	- Mar	igus 7	6 run	(Journe	ell kick)		
WCU	(5:46 re 3rd)	- FG S	igmor	า 28				
VT	(2:51 re 3rd)	- Edm	unds	1 run	(Journe	ell kick)		
VT	(12:12 re 4th)	- FG J	ourne	II 30				
VT	(2:02 re 4th)	- Cale	b 13 r	un (Jo	urnell l	kick)		

Team Stats	wcu	VT
First downs	8	24
Rushing yds.	40-111	34-237
Passing yds.	52	225
Return yds.	2	93
Passes	4-14-3	20-35-2
Punts-avg.	8-41.1	3-45.0
Fumbles-lost	2-0	1-1
Penalties-yds.	4-16	3-15
Time of poss.	30:26	29:34
Sacks by	0-0	1-2

Individual Totals

Rushing — WCU, Lewis 19-45, Sullivan 9-41, Police 1-9, Giron 4-8, Duggan 4-5, Grady 2-4, Brown 1-(-1); VT, Mangus 5-84, Edmunds 15-68, Coleman 7-38, Caleb 6-36, Leal 1-11. Passing — WCU, Sullivan 4-14-3-51; VT, Thomas 17-31-2-200, Leal 3-4-0-25. Receiving — WCU, Helms 1-15, Goodman 1-15, Moore 1-11, Benson 1-10; VT, Byrn 4-58, Stanford 4-46, Cline 4-46, Knowles 2-20, Coles 1-19, Rogers 1-12, Edmunds 1-9, Mangus 1-8, Wright 1-4, Caleb 1-3.

Hokies Battle Back For Wild Overtime Win Over Marshall



LANE STADIUM/WORSHAM FIELD • BLACKSBURG, VA. Sept. 21, 2013 • Attendance: 64,060

Mar	shall	7	14	0	0	0	0	0	_		
Virginia Tech		14	0	0	7	0	0	8	_		
VT	(9:25 re 2nd)	- Co	- Coleman 10 pass from Thomas (Journell kick)								
VT	(6:42 re 2nd)	- Ro	- Roberts 42 pass from Thomas (Journell kick)								
VT	(1:10 re 2nd)	- Th	- Thomas 1 run (Journell kick)								
VT	(8:58 re 3rd)	- Ho	- Holmes 2 run (Journell kick failed)								
VT	(13:30 re 4th)	- FG	- FG Journell 35								

- Scales 4 run (Journell kick)

Team Stats	MU	V
First downs	22	23
Rushing yds.	46-133	53-201
Passing yds.	228	181
Return yds.	37	83
Passes	19-41-2	18-34-2
Punts-avg.	5-35.8	5-44.2
Fumbles-lost	2-1	2-0
Penalties-yds.	11-66	4-45
Time of poss.	26:39	33:21
Sacks by	2-15	4-33

(9:22 re 4th)

Individual Totals

Rushing — MU, Taliaferro 26-105, Cato 15-46, Watson 1-0, Butler 1-(-4), Team 1-(-14); VT, Edmunds 22-110, Thomas 23-58, Mangus 6-18, Hughes 1-12, Rogers 1-3.

Passing — MU, Cato 19-41-2-228; VT, Thomas 18-34-2-181.

Receiving — MU, Shuler 10-120, Smith 4-68, Evans 3-16, Hoskins 1-13, Frohnapfel 1-11; VT, Stanford 4-43, Mangus 3-47, Knowles 3-21, Coles 2-32, Cline 2-20, Byrn 2-15, Rogers 1-5, Caleb 1-(-2).

Thomas, Defense Lead Hokies to Big ACC Road Win at Georgia Tech



BOBBY DODD STADIUM • ATLANTA, GA. Sept. 26, 2013 • Attendance: 50,214

Virginia Tech	7	7	0	3	_	17
Georgia Tech	0	3	7	0	_	10

VT (12:23 re 1st) - Coles 21 pass from Thomas (Journell kick)

(11:25 re 2nd) - Thomas 5 run (Journell kick) VT

(7:21 re 2nd) - FG Butker 49

(3:16 re 3rd) - Sims 2 run (Butker kick)

(10:25 re 4th) - FG Journell 39

Team Stats	VT	GT
First downs	14	16
Rushing yds.	27-55	42-129
Passing yds.	221	144
Return yds.	-2	-2
Passes	19-25-0	7-24-2
Punts-avg.	6-42.7	4-45.8
Fumbles-lost	0-0	3-1
Penalties-yds.	10-69	9-66
Time of poss.	28:38	31:22
Sacks by	1-3	2-18

Individual Totals

Rushing — VT, Thomas 16-58, Knowles 1-3, Edmunds 6-1, Mangus 2-(-2), Team 2-(-4); GT, Laskey 7-43, Sims 12-37, Lee 18-35, Bostic 1-10, Godhigh 4-4.

Passing - VT, Thomas 19-25-0-221; GT,Lee 7-24-2-144.

Receiving — VT, Knowles 5-67, Byrn 4-44, Cline 3-28. Coles 2-34. Stanford 2-32. Rogers 1-8, Meyer 1-5, Edmunds 1-3; GT, Smelter 3-76, Waller 3-28, Godhigh

Defense Shuts Down Pitt as Hokies Become Bowl Eligible



LANE STADIUM/WORSHAM FIELD • BLACKSBURG, VA. Oct. 12, 2013 • Attendance: 64,954

Pittsburgh	0	3	0	6	_	9
Virginia Tech (24)	10	0	6	3	_	19

- Cline 27 pass from Thomas (Journell kick) (10:11 re 1st)

- FG Journell 48 (4:29 re 1st) (0:14 re 2nd) - FG Blewitt 47 VT (9:50 re 3rd) - FG Journell 37 (3:36 re 3rd) - FG Journell 42 (3:27 re 4th) - FG Journell 23

(2:01 re 4th) - Savage 9 run (Savage run failed)

Team Stats	P	VT
First downs	11	17
Rushing yds.	26-23	38-76
Passing yds.	187	239
Return yds.	19	45
Passes	13-29-0	19-34-0
Punts-avg.	8-44.9	4-52.8
Fumbles-lost	0-0	2-0
Penalties-yds.	7-53	4-45
Time of poss.	25:49	34:11
Sacks by	3-23	8-49

Individual Totals

Rushing — P, Bennett 7-31, Ibrahim 5-17, Boyd 1-3, Conner 2-1, Savage 11-(-29); VT, Thomas 16-27, Coleman 6-25, Edmunds 9-13, Knowles 1-12, Caleb 1-3, Rogers 1-0, Team 4-(-4).

Passing — P, Savage 13-28-0-187, Team 0-1-0-0; VT, Thomas 19-34-0-239.

Receiving - P, Street 5-104, Weatherspoon 3-50, Boyd 2-20, Garner 2-17, Bennett 1-(-4); VT, Knowles 5-79, Cline 4-65, Byrn 4-46, Rogers 3-7, Stanford 2-35, Mangus 1-7.



Hokies Take Down Tar Heels on Homecoming



LANE STADIUM/WORSHAM FIELD • BLACKSBURG, VA. Oct. 5, 2013 • Attendance: 65,632

North Carolina 7 3 17 Virginia Tech 7 14 0 6 27 (4:17 re 1st) - Knowles 45 pass from Thomas (Journell kick) VT (12:56 re 2nd) - Coles 9 pass from Thomas (Journell kick) NC. (9:09 re 2nd) - Ebron 6 pass from Williams (Moore kick) - Coles 5 pass from Thomas (Journell kick) (2:44 re 2nd) (3:38 re 3rd) - FG Moore 36 NC - Edmunds 1 run (kick blocked) VT (4:06 re 4th) - Davis 24 pass from Williams (Moore kick)

Team Stats	NC	VT
First downs	18	14
Rushing yds.	38-99	34-48
Passing yds.	277	293
Return yds.	18	1
Passes	23-35-2	19-28-0
Punts-avg.	6-45.7	8-46.1
Fumbles-lost	3-1	1-0
Penalties-yds.	11-79	5-24
Time of poss.	29:22	30:38
Sacks by	2-21	2-7

(1:09 re 4th)

Individual Totals

Rushing - NC, Williams18-56, Logan 5-25, Blue 6-11, Francis 4-9, Morris 2-2, Thorpe 3-(-4); VT, Edmunds 14-27, Coleman 8-26, Thomas 9-2, Team 3-(-7). Passing - NC, Williams 23-35-2-277; VT, Thomas 19-28-0-293.

Receiving — NC, Davis, 6-94, Ebron 6-70, Tapley 3-30, Thorpe 2-29, Howard 2-17, Switzer 1-17, Francis 1-8, Logan 1-8, Blue 1-4; VT, Byrn 4-123, Knowles 4-57, Stanford 3-59, Wright 2-19, Coles 2-14, Rogers 1-14, Coleman 1-4, Edmunds 1-2, Cline 1-1.

Duke Takes Down Hokies to End Long Losing Streak



LANE STADIUM/WORSHAM FIELD • BLACKSBURG, VA. Oct. 26, 2013 • Attendance: 63,326

Duke n 6 7 n 13 0 Virginia Tech (16) 0 10

(12:27 re 2nd) - FG Martin 51 (0:00 re 2nd) - FG Martin 53

D - Boone 9 run (Martin kick) (6:14 re 3rd) VT (0:11 re 3rd) - Thomas 5 run (Journell kick)

(9:23 re 4th) - FG Journell 42

Team Stats	D	VT
First downs	13	19
Rushing yds.	28-91	46-173
Passing yds.	107	214
Return yds.	28	6
Passes	7-26-4	21-38-4
Punts-avg.	6-37.7	3-36.7
Fumbles-lost	1-0	0-0
Penalties-yds.	6-26	6-67
Time of poss.	20:33	39:27
Sacks by	0-0	1-18

Individual Totals

Rushing — D, Boone 11-44, Duncan 7-38, Connette 2-10, Snead 4-5, Powell 1-0, Team 3-(-6); VT, Thomas 24-101, Edmunds 12-44, Coleman 10-28.

Passing — D, Boone 7-25-4-107, Team 0-1-0-0: VT. Thomas 21-38-4-214.

Receiving - D, Crowder 4-28, Deaver 2-29, Powell 1-40; VT, Knowles 4-69, Byrn 4-26, Coles 3-30, Coleman 3-17, Cline 2-30, Stanford 2-27, Edmunds 2-10, Mangus 1-5.

Turnovers Hurt Hokies on the Road



ALUMNI STADIUM • CHESTNUT HILL, MASS. Nov. 2, 2013 • Attendance: 30,129

Virg	inia Tech	0	10	7	10	_	27	
Bost	on College	7	0	10	17	_	34	
ВС	(1:25 re 1st)	- Williams 19 run (Freese kick)						
VT	(5:15 re 2nd)	- Edmunds 1 run (Journell kick)						
VT	(0:01 re 2nd)	- FG Journell 56						
BC	(10:27 re 3rd)	- FG Freese 25						
VT	(6:13 re 3rd)	- Cli	ne 1 pa	ss fro	m Thon	nas (Joi	urnell kick)	
BC	(1:20 re 3rd)	- Sinkovec 2 pass from Rettig (Freese kick)						
VT	(13:08 re 4th)	- FG Journell 47						
BC	(8:45 re 4th)	- FG Freese 43						
BC	(7:00 re 4th)	- Pierre-Louis 33 interception return (Freese kick)						
BC	(4:35 re 4th)	- Williams 62 run (Freese kick)						

Team Stats	VT	ВС
First downs	18	13
Rushing yds.	29-55	42-196
Passing yds.	391	93
Return yds.	13	91
Passes	24-41-2	11-14-0
Punts-avg.	3-46.7	6-40.8
Fumbles-lost	3-2	0-0
Penalties-yds.	6-50	1-5
Time of poss.	28:15	31:45
Sacks by	0-0	4-24

(2:54 re 4th)

Individual Totals

- Edmunds 22 pass from Thomas (Journell kick)

Rushing — VT, Thomas 20-38, Edmunds 6-10, Coleman 3-7; BC, Williams 33-166, Rettig 2-20, Willis 4-14, Team 3-(-4).

Passing — VT, Thomas 24-41-2-391; BC, Rettig 11-14-0-93.

Receiving — VT, Stanford 6-171, Byrn 5-49, Edmunds 4-42, Cline 3-36, Coles 2-47, Knowles 2-35, Coleman 2-11; BC, Amidon 3-53, Sinkovec 3-19, Jackson 2-15, Miller 1-12, Crimmins 1-3, Willis 4-4-10.

GAME

Tech Stumbles in Overtime on Senior Day



LANE STADIUM/WORSHAM FIELD • BLACKSBURG, VA. Nov. 16, 2013 • Attendance: 64,686

Maryland		0	14	7	0	6	_	27	
	Virgi	nia Tech	7	0	7	7	3	_	24
	VT	(8:47 re 1st)	- Edmunds 3 run (Kristensen kick)						
	MD	(7:47 re 2nd)	- Lik	- Likely 63 punt return (Craddock kick)					
	MD	(0:17 re 2nd)	- Brown 1 run (Craddock kick)						
	MD	(12:58 re 3rd)	- King 16 pass from Brown (Craddock kick)						
	VT	(10:03 re 3rd)	- Coles 1 pass from Thomas (Kristensen kick)						
	VT	(9:32 re 4th)	- Byrn 5 pass from Thomas (Kristensen kick)						
	VT	(OT)	- FG Kristensen 31						
	MD	(OT)	- Bro	own 3 r	un				

Team Stats	MD	VT
First downs	15	15
Rushing yds.	39-184	38-54
Passing yds.	135	210
Return yds.	106	13
Passes	12-26-1	19-31-0
Punts-avg.	10-41.5	10-44.4
Fumbles-lost	3-1	1-0
Penalties-yds.	4-39	4-35
Time of poss.	26:00	34:00
Sacks by	7-48	3-19

Individual Totals

Rushing — MD, Brown 23-122, Ross 11-73, Veii 1-(-1), Reid 3-(-3), Team 1-(-7); VT, Edmunds 16-61, Coleman 5-13, Knowles 1-3, Team 3-(-6), Thomas 13-(-17).

Passing — MD, Brown 12-25-1-135, Team 0-1-0-0; VT, Thomas 19-31-0-210.

Receiving — MD, King 6-60, Etta-Tawo 4-69, Culmer 1-7, Ross 1-(-1); VT, Byrn

4-69, Culmer 1-7, Ross 1-(-1); VT, Byrn 6-69, Knowles 2-43, Cline 2-34, Stanford 2-29, Edmunds 2-20, Coles 2-13, Rogers 2-7, Mangus 1-(-5).



Offense Rebounds With Big Performance in Upset Road Win

SUN LIFE STADIUM • MIAMI GARDENS, FLA. Nov. 9, 2013 • Attendance: 49,267

Virgi	nia Tech	14	14	7	7	_	42	
Miar	ni (14)	7	7	10	0	_	24	
UM	(11:35 re 1st)	- Co	- Coley 81 pass from Morris (Goudis kick)					
VT	(7:37 re 1st)	(7:37 re 1st) - Edmunds 10 run (Journell kick)						
VT	(5:12 re 1st)	- Edmunds 1 run (Journell kick)						
VT	(13:01 re 2nd)	- Ed	munds	4 run (Journe	ell kick)		
UM	(8:30 re 2nd)	- Cra	awford	2 run (Goudi	s kick)		
VT	(2:58 re 2nd)	- Sta	nford 3	32 pass	from	Thomas	(Journell kick)	
UM	(6:02 re 3rd)	- FG	Goudi	s 49				
VT	(2:35 re 3rd)	- Knowles 0 fumble recovery (Journell kick)						
UM	(1:31 re 3rd)	- Hurns 84 pass from Morris (Goudis kick)						
VT	(11:32 re 4th)	- Ed	munds	1 run (Journe	ell kick)		

Team Stats	VT	UM
First downs	26	12
Rushing yds.	47-183	24-28
Passing yds.	366	324
Return yds.	5	39
Passes	25-31-0	16-29-0
Punts-avg.	5-41.6	5-55.2
Fumbles-lost	2-0	3-2
Penalties-yds.	11-71	2-10
Time of poss.	39:30	20:30
Sacks by	3-20	2-11

Individual Totals

Rushing — VT, Edmunds 14-74, Coleman 22-68, Thomas 10-42, Team 1-(-1); UM, Crawford 10-37, Edwards 7-13, Hagens 1-3, Morris 5-(-11), Team 1-(-14).

Passing — VT, Thomas 25-31-0-366; UM, Morris 16-29-0-324.

Receiving — VT, Stanford 7-107, Byrn 6-105, Coles 3-68, Knowles 2-25, Coleman 2-18, Edmunds 2-17, Cline 2-8, Rogers 1-18; UM, Watford 5-23, Hurns 4-142, Crawford 3-41, Waters 2-18,

Coley 1-81, Lewis 1-19.

12

Tech Beats UVa For 10th Straight Time



REVIEW

SCOTT STADIUM • CHARLOTTESVILLE, VA. Nov. 30, 2013 • Attendance: 52,069

Virg	inia Tech	6	10	0	0	_	16	
Virg	inia	3	3	0	0	_	6	
VT	(9:45 re 1st)	- FG	Kristen	sen 22	<u>)</u>			
VA	(6:14 re 1st)	- FG	Vozeni	lek 36				
VT	(2:59 re 1st)	- FG	Kristen	sen 30)			
VA	(12:05 re 2nd)	- FG	Vozeni	lek 29				
VT	(2:32 re 2nd)	- FG	Kristen	sen 38	3			
VT	(0:21 re 2nd)	- Ed	munds	26 pas	s from	Thoma	as (Kristen:	sen kick)

Team Stats	VT	VA
First downs	21	15
Rushing yds.	42-126	27-109
Passing yds.	238	176
Return yds.	9	13
Passes	14-30-1	17-40-1
Punts-avg.	5-44.0	6-38.2
Fumbles-lost	1-1	0-0
Penalties-yds.	1-1	0-0
Time of poss.	34:09	25:51
Sacks by	3-33	5-49

Individual Totals

Rushing — VT, Edmunds 11-93, Coleman 14-57, Rogers 1-3, Team 1-(-1), Thomas 15-(-26); VA, Parks 17-105, Watford 7-37, Lambert 3-(-33).

Passing — VT, Thomas 13-29-1-229, Rogers 1-1-0-9; VA, Watford 13-23-0-122, Lambert 4-16-1-54, Team 0-1-0-0.

Receiving — VT, Knowles 4-101, Byrn 3-37, Coles 2-35, Edmunds 1-26, Stanford 1-15, Cline 1-12, Thomas 1-9, Mangus 1-3; VA, McGee 4-65, Parks 3-18, Dockins 2-32, Jennings 2-21, Terrell 1-11, Mizzell 1-9, Skrobacz 1-6, Scott 1-6, Johnson 1-5, Shepherd 1-3.

Madis

2013 SUN **BOWL**

EL PASO, Texas – Virginia Tech saw its quarterback go down with an injury in the second quarter, and the Hokies never recovered, falling 42-12 to 17th-ranked UCLA in the Hyundai Sun Bowl.

With the loss, the Hokies finished the season with an 8-5 record. UCLA closed its season with a 10-3 mark.

Tech quarterback Logan Thomas made his 40th consecutive start and had been as durable as any Tech player in his career, but he took a shot from UCLA linebacker Jordan Zumwalt in the second quarter and did not return.

Tech trailed 14-7 at the time of Thomas' departure, and while the Hokies cut the lead to 14-10 in the third quarter, the Bruins pulled away with 28 points in the fourth stanza.

The Hokies' normally stout defense couldn't contain UCLA quarterback Brett Hundley in the first half, and for the game, the Hokies allowed 197 yards rushing. Hundley rushed for 168 yards on just six carries in the first 30 minutes. He scored on a 7-yard run less than two minutes into the game, and in the second quarter, he gave UCLA the lead for good on an 86-yard touchdown run. The 86-yard run by Hundley was the longest run from scrimmage against the Hokies in a bowl game.

Hundley finished with 161 yards on 10 carries for the game. He also threw for 226 yards and two touchdowns.

Playing in just his third game of the season, Mark Leal completed 12 of 25 passes for 130 yards with two interceptions.

Offensively, Tech finished with 319 yards. Thomas led the Hokies in rushing with 49 yards on three carries. He completed 3 of 11 passes for 46 yards in the final game of his Tech career.



Hokies Fall to UCLA in Sun Bowl



SUN BOWL STADIUM • EL PASO, TEXAS Dec. 31, 2013 • Attendance: 47,912

Virgini	a Tech	7	0	3	2	_	12
UCLA		7	7	0	28	_	42
	(13:26 re 1st)		,	,	Fairbairn	,	
VT	(8:14 re 1st)	- Coi	eman	1 run	(Brantho	ver kick)	
UCLA	(9:17 re 2nd)	- Hundley 86 run (Fairbairn kick)					
VT	(3:53 re 3rd)	- FG Branthover 22					
UCLA	(14:20 re 4th)	- Perkins 5 run (Fairbairn kick)					
UCLA	(13:22 re 4th)	- Jack 24 interception return (Fairbairn kick)					
VT	(9:38 re 4th)	- Team Safety					
UCLA	(7:31 re 4th)	- Du	arte 8	pass fr	om Hund	dley (Fai	rbairn kick)
UCLA	(5:49 re 4th)	- Eva	ns 59	pass fr	om Hund	dley (Fai	rbairn kick)

Team Stats	VT	UCLA
First downs	17	22
Rushing yds.	38-143	36-197
Passing yds.	176	255
Return yds.	0	73
Passes	15-36-2	17-28-0
Punts-avg.	9-41.2	6-43.5
Fumbles-lost	1-0	3-1
Penalties-yds.	13-109	8-75
Time of poss.	35:20	24:40
Sacks by	2-11	3-25

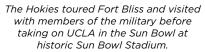
Individual Totals

Rushing — VT, Thomas 3-49, Parker 6-40, Wright 7-27, Mangus 6-26, Coleman 9-22, Knowles 1-6, Leal 6-(-27); UCLA, Hundley 10-161, Manfro 5-37, James 5-9, Perkins 8-3, Thigpen 1-2, Jack 1-0, Covington 1-(-3), Jones 2-(-3), Fafaul 3-(-9).

Passing — VT, Leal 12-25-2-130, Thomas 3-11-0-46; UCLA, Hundley 16-27-0-226, Fafaul 1-1-0-29.

Receiving — VT, Stanford 3-34, Coleman 3-29, Byrn 2-25, Coles 2-22, Knowles 2-22, Rogers 2-7, Cline 1-37; UCLA, Evans 4-92, James 3-35, Payton 2-24, Lucien 2-41, Perkins 1-10, Duarte 1-8, Fuller 1-7, Manfro 1-9, Sweet 1-29, Thigpen 1-0.











2013 SUPERLATIVES

INDIVIDUA	L GA	ME HIGHS
Rushes	24	Logan Thomas vs Duke (Oct 26, 2013)
Yards Rushing	132	Trey Edmunds vs Alabama (Aug 31, 2013)
TD Rushes	4	Trey Edmunds at Miami (Nov 09, 2013)
Long Rush	77	Trey Edmunds vs Alabama (Aug 31, 2013)
Pass attempts	43	Logan Thomas at East Carolina (Sep 14, 2013)
Pass completions	25	Logan Thomas at East Carolina (Sep 14, 2013)
		Logan Thomas at Miami (Nov 09, 2013)
Yards Passing	391	Logan Thomas at Boston College (Nov 02, 2013)
TD Passes	3	Logan Thomas vs North Carolina (Oct 05, 2013)
Long Pass	83	Logan Thomas vs North Carolina (Oct 05, 2013)
Receptions	8	Demitri Knowles at East Carolina (Sep 14, 2013)
Yards Receiving	171	Joshua Stanford at Boston College (Nov 02, 2013)
TD Receptions	2	D.J. Coles vs North Carolina (Oct 05, 2013)
Long Reception	83	Willie Byrn vs North Carolina (Oct 05, 2013)
Field Goals	4	Cody Journell vs Pittsburgh (Oct 12, 2013)
Long Field Goal	56	Cody Journell at Boston College (Nov 02, 2013)
Punts	13	A.J. Hughes vs Alabama (Aug 31, 2013)
Punting Avg	52.8	A.J. Hughes vs Pittsburgh (Oct 12, 2013)
Long Punt	64	A.J. Hughes vs Maryland (Nov 16, 2013)
Punts inside 20	5	A.J. Hughes vs UCLA (Dec 31, 2013)
Long Punt Return	43	Kyshoen Jarrett vs Alabama (Aug 31, 2013)
Long Kickoff Return	88	Demitri Knowles vs Maryland (Nov 16, 2013)
Tackles	11	Jack Tyler vs Western Carolina (Sep 07, 2013)
		Tariq Edwards vs North Carolina (Oct 05, 2013)
		Jack Tyler vs North Carolina (Oct 05, 2013)
		Kyshoen Jarrett at Boston College (Nov 02, 2013)
		Jack Tyler at Boston College (Nov 02, 2013)
		Jack Tyler vs Maryland (Nov 16, 2013)
Sacks	3.0	Dadi Nicolas vs Pittsburgh (Oct 12, 2013)
Tackles For Loss	3.0	Dadi Nicolas vs Pittsburgh (Oct 12, 2013)
		Luther Maddy at Miami (Nov 09, 2013)
Interceptions	3	Kendall Fuller vs Duke (Oct 26, 2013)

TEA	м	CA	ME	ш	CHC
IEA	IVI	GA	ME	н	GHS

TEAM GAN	IE HIC	פחס
Rushes	53	vs Marshall (Sep 21, 2013)
Yards Rushing	237	vs Western Carolina (Sep 07, 2013)
Yards Per Rush	7.0	vs Western Carolina (Sep 07, 2013)
TD Rushes	4	vs Western Carolina (Sep 07, 2013)
		at Miami (Nov 09, 2013)
Pass attempts	43	at East Carolina (Sep 14, 2013)
Pass completions	25	at East Carolina (Sep 14, 2013)
		at Miami (Nov 09, 2013)
Yards Passing	391	at Boston College (Nov 02, 2013)
Yards Per Pass	11.8	at Miami (Nov 09, 2013)
TD Passes	3	vs North Carolina (Oct 05, 2013)
Total Plays	87	vs Marshall (Sep 21, 2013)
Total Offense	549	at Miami (Nov 09, 2013)
Yards Per Play	7.0	at Miami (Nov 09, 2013)
Points	45	vs Western Carolina (Sep 07, 2013)
Sacks By	8	vs Pittsburgh (Oct 12, 2013)
First Downs	26	at Miami (Nov 09, 2013)
Penalties	13	vs UCLA (Dec 31, 2013)
Penalty Yards	109	vs UCLA (Dec 31, 2013)
Turnovers	4	vs Duke (Oct 26, 2013)
		at Boston College (Nov 02, 2013)
Interceptions By	4	vs Duke (Oct 26, 2013)
Punts	13	vs Alabama (Aug 31, 2013)
Punting Avg	52.8	vs Pittsburgh (Oct 12, 2013)
Long Punt	64	vs Maryland (Nov 16, 2013)
Punts inside 20	5	vs UCLA (Dec 31, 2013)
Long Punt Return	43	vs Alabama (Aug 31, 2013)

Rusnes	33	Andre Williams at Boston College (Nov 02, 2013)
Yards Rushing	166	Andre Williams at Boston College (Nov 02, 2013)
TD Rushes	2	Andre Williams at Boston College (Nov 02, 2013)
		C.J. Brown vs Maryland (Nov 16, 2013)
		Brett Hundley vs UCLA (Dec 31, 2013)
Long Rush	86	Brett Hundley vs UCLA (Dec 31, 2013)
Pass attempts	41	Rakeem Cato vs Marshall (Sep 21, 2013)
Pass completions	23	Marquise Williams vs North Carolina (Oct 05, 2013)
Yards Passing	324	Stephen Morris at Miami (Nov 09, 2013)
TD Passes	2	Rakeem Cato vs Marshall (Sep 21, 2013)
		Marquise Williams vs North Carolina (Oct 05, 2013)
		Stephen Morris at Miami (Nov 09, 2013)
		Brett Hundley vs UCLA (Dec 31, 2013)

_		
Long Pass Receptions Yards Receiving TD Receptions	84 10 142 1	Stephen Morris at Miami (Nov 09, 2013) Tommy Shuler vs Marshall (Sep 21, 2013) Allen Hurns at Miami (Nov 09, 2013) Christion Jones vs Alabama (Aug 31, 2013) Bryce Williams at East Carolina (Sep 14, 2013) Devon Smith vs Marshall (Sep 21, 2013) Gator Hoskins vs Marshall (Sep 21, 2013) Quinshad Davis vs North Carolina (Oct 05, 2013) Eric Ebron vs North Carolina (Oct 05, 2013) Jake Sinkovec at Boston College (Nov 02, 2013) Allen Hurns at Miami (Nov 09, 2013) Stacy Coley at Miami (Nov 09, 2013) Nigel King vs Maryland (Nov 16, 2013) Shaquell Evans vs UCLA (Dec 31, 2013) Thomas Duarte vs UCLA (Dec 31, 2013)
Long Reception Field Goals	84 2	Allen Hurns at Miami (Nov 09, 2013) Ross Martin vs Duke (Oct 26, 2013) Nate Freese at Boston College (Nov 02, 2013) Alec Vozenilek at Virginia (Nov 30, 2013)
Long Field Goal Punts Punting Avg Long Punt Punts inside 20	53 10 55.2 63 4	Ross Martin vs Duke (Oct 26, 2013) Nathan Renfro vs Maryland (Nov 16, 2013) Pat O'Donnell at Miami (Nov 09, 2013) Pat O'Donnell at Miami (Nov 09, 2013) Cody Mandell vs Alabama (Aug 31, 2013)
Long Punt Return Long Kickoff Return Tackles Sacks	72 94 19 3.0	Sean Covington vs UCLA (Dec 31, 2013) Christion Jones vs Alabama (Aug 31, 2013) Christion Jones vs Alabama (Aug 31, 2013) David Helton vs Duke (Oct 26, 2013) Andre Monroe vs Maryland (Nov 16, 2013) Eli Harold at Virginia (Nov 30, 2013)
Tackles For Loss Interceptions	3.5	Andre Monroe vs Maryland (Nov 16, 2013) Vinnie Sunseri vs Alabama (Aug 31, 2013) Christon Gill vs Western Carolina (Sep 07, 2013) Trey Morgan vs Western Carolina (Sep 07, 2013) Adonis Armstrong at East Carolina (Sep 14, 2013) Monterius Lovett vs Marshall (Sep 21, 2013) Neville Hewitt vs Marshall (Sep 21, 2013) Ross Cockrell vs Duke (Oct 26, 2013) Jeremy Cash vs Duke (Oct 26, 2013) Garett Patterson vs Duke (Oct 26, 2013) Kelby Brown vs Duke (Oct 26, 2013) Manuel Asprilla at Boston College (Nov 02, 2013) Kevin Pierre-Louis at Boston College (Nov 02, 2013) DreQuan Hoskey at Virginia (Nov 30, 2013) Myles Jack vs UCLA (Dec 31, 2013) Jordan Zumwalt vs UCLA (Dec 31, 2013)

OPPONEN'	Γ TEA	M GAME HIGHS
Rushes	46	vs Marshall (Sep 21, 2013)
Yards Rushing	197	vs UCLA (Dec 31, 2013)
Yards Per Rush	5.5	vs UCLA (Dec 31, 2013)
TD Rushes	3	vs UCLA (Dec 31, 2013)
Pass attempts	41	vs Marshall (Sep 21, 2013)
Pass completions	23	vs North Carolina (Oct 05, 2013)
Yards Passing	324	at Miami (Nov 09, 2013)
Yards Per Pass	11.2	at Miami (Nov 09, 2013)
TD Passes	2	vs Marshall (Sep 21, 2013)
		vs North Carolina (Oct 05, 2013)
		at Miami (Nov 09, 2013)
		vs UCLA (Dec 31, 2013)
Total Plays	87	vs Marshall (Sep 21, 2013)
Total Offense	452	vs UCLA (Dec 31, 2013)
Yards Per Play	7.1	vs UCLA (Dec 31, 2013)
Points	42	vs UCLA (Dec 31, 2013)
Sacks By	7	vs Maryland (Nov 16, 2013)
First Downs	22	vs Marshall (Sep 21, 2013)
		vs UCLA (Dec 31, 2013)
Penalties	11	vs Marshall (Sep 21, 2013)
		vs North Carolina (Oct 05, 2013)
Penalty Yards	83	at Virginia (Nov 30, 2013)
Turnovers	4	vs Duke (Oct 26, 2013)
Interceptions By	4	vs Duke (Oct 26, 2013)
Punts	10	vs Maryland (Nov 16, 2013)
Punting Avg	55.2	at Miami (Nov 09, 2013)
Long Punt	63	at Miami (Nov 09, 2013)
Punts inside 20	4	vs Alabama (Aug 31, 2013)
		vs UCLA (Dec 31, 2013)
Long Punt Return	72	vs Alabama (Aug 31, 2013)
8		(((()

STATISTICS

RECORD & RESUL	TS OVERALL	HOME	AWAY	NEUTRAL
All Games	8-5	4-2	4-1	0-2
Conference	5-3	2-2	3-1	0-0
Non-Conference	3-2	2-0	1-0	0-2
Date Opponent			Score	Attend
Aug 31, 2013	vs #1 Alabama	L	10-35	73114
Sep 07, 2013	WESTERN CAROLINA	W	45-3	61335
Sep 14, 2013	at East Carolina	W	15-10	50096
Sep 21, 2013	MARSHALL	WOT	29-21	64060
* Sep 26, 2013	at Georgia Tech	W	17-10	50214
* Oct 05, 2013	NORTH CAROLINA	W	27-17	65632
* Oct 12, 2013	PITTSBURGH	W	19-9	64954
* Oct 26, 2013	DUKE	L	10-13	63326
* Nov 02, 2013	at Boston College	L	27-34	30129
* Nov 09, 2013	at #14 Miami	W	42-24	49267
* Nov 16, 2013	MARYLAND	LOT	24-27	64686
* Nov 30, 2013	at Virginia	W	16-6	52069
Dec 31, 2013	vs #17 UCLA	L	12-42	47912
* indicates conferer	nce game			

SCORE BY QUARTERS		1st	2nd	3rd	4th	ОТ	Total		
Virginia Tech		93	72	57	60	11	293		
Opponents		52	78	57	58	6	251		
RUSHING	GP	Att	Gain	Loss	Net	Avg	TD	Long	Avg/G
Trey Edmunds	12	166	709	34	675	4.1	10	77	56.2
Logan Thomas	13	162	578	234	344	2.1	4	26	26.5
J.C. Coleman	10	84	299	15	284	3.4	1	13	28.4
Chris Mangus	13	26	148	7	141	5.4	1	76	10.8
Joel Caleb	11	8	41	0	41	5.1	1	13	3.7
Carlis Parker	10	6	40	0	40	6.7	0	10	4.0
Jerome Wright	12	7	29	2	27	3.9	0	13	2.2
Demitri Knowles	13	4	23	0	23	5.8	0	12	1.8
A.J. Hughes	13	1	12	0	12	12.0	0	0	0.9
Sam Rogers	13	5	9	0	9	1.8	0	3	0.7
D.J. Coles	13	2	1	0	1	0.5	0	1	0.1
Mark Leal	3	7	11	27	-16	-2.3	0	11	-5.3
Team	12	15	0	24	-24	-1.6	0	0	-2.0
Total	13	493	1900	343	1557	3.2	17	77	119.8
Opponents	13	449	1897	455	1442	3.2	13	86	110.9

TEAM STATISTICS	VT	ОРР
Scoring	293	251
Points Per Game	22.5	19.3
Points Off Turnovers	40	48
First Downs	233	191
Rushing	83	74
Passing	136	101
Penalty	14	16
Rushing Yardage	1557	1442
Yards gained rushing	1900	1897
Yards lost rushing	343	455
Rushing Attempts	493	449
Average Per Rush	3.2	3.2
Average Per Game	119.8	110.9
TDs Rushing	17	13
Passing Yardage	3071	2245
Comp-Att-Int	243-432-15	175-361-19
Average Per Pass	7.1	6.2
Average Per Catch	12.6	12.8
Average Per Game	236.2	172.7
TDs Passing	16	172.7
Total Offense	4628	3687
Total Plays	925	810
Average Per Play	5.0	4.6
Average Per Game	356.0	283.6
Kick Returns: #-Yards	33-690	43-899
Punt Returns: #-Yards	44-206	33-384
Int Returns: #-Yards	19-94	33-364 15-215
Kick Return Average	20.9	20.9
Punt Return Average	4.7	11.6
Int Return Average	4.7	14.3
Fumbles-Lost	14-4	21-7
Penalties-Yards	86-672	80-563
Average Per Game	51.7	43.3
Punts-Yards	79-3491	84-3612
Average Per Punt	44.2	43.0
Net punt average	37.3	38.9
Kickoffs-Yards	60-3707	53-3333
Average Per Kick	61.8	62.9
Net kick average	39.7	40.9
Time of Possession/Gan		26:41
3rd-Down Conversions	65/201	55/185
3rd-Down Pct	32%	30%
4th-Down Conversions	10/17	6/16
4th-Down Pct	59%	38%
Sacks By-Yards	39-254	33-247
Misc Yards	0	0
Touchdowns Scored	35	31
Field Goals-Attempts	15-26	12-15
On-Side Kicks	15-26	0-3
Red-Zone Scores	(31-42) 74%	(23-28) 82%
Red-Zone Scores Red-Zone Touchdowns	` '	, ,
Pat-Attempts		(17-28) 61%
Attendance	(32-34) 94% 383993	(29-29) 100% 231775
Games/Avg Per Game	6/63999	5/46355
Neutral Site Games	0/03999	2/60513
iveutiai site Gallies		2/00513

		D	EF	EN	ISIV	E LE	ADI	ER!	5				
		1	Т	acklos		Sacks	Dag	ss Def	1	lFumb	les	l-Rik	d-l
	GP	Solo	Ast			No-Yards		BU	PD	Rcv-Yds	FF	Kick	Saf
Jack Tyler	13	36	64	100	11.0-38	4.5-23		1	12		1		
Tarig Edwards	13	38	36	74	11.0-47	3.5-26	1-0	3	7	1-0			
Kyshoen Jarrett	13	41	30	71	1.0-2		2-13	2	2				
Kendall Fuller	13	38	20	58	2.5-7	0.5-3	6-1	11	2	11	1		
Luther Maddy	13	28	27	55	13.5-64	6.5-47		2	16				
Derrick Hopkins	13	21	33	54	9.0-46	5.0-33			11	1-40		1	
J.R. Collins	13	24	26	50	11.0-56	5.0-37			24		1		
Detrick Bonner	13	33	15	48	2.0-6		2-72	5					
James Gayle	13	20	24	44	10.5-35	6.0-26		1	34		1		
Dadi Nicolas	13	22	10	32	7.0-42	4.0-33	1-0	3	13				
Brandon Facyson	12	20	7	27	2.0-8		5-0	8	1	1-0	1		
Kyle Fuller	9	17	7	24	2.0-6		2-8	10	1		1	1	
Chuck Clark	12	8	14	22									
Josh Trimble	13	5	15	20	2.0-20	1.0-15		1	6				
Nigel Williams	13	7	7	14	7.0-23	2.0-9			4				
Tyrel Wilson	12	8	5	13	1.5-5	1.0-2			3				
Chase Williams	11	3	9	12	0.5-1					1-0			
Dahman McKinnon	12	6	5	11									
Deon Clarke	9	4	7	11	0.5-2				1				
Derek DiNardo	13	3	6	9	0.5-1					1-0	1		
Der'Woun Greene	13	5	3	8				1					
Desmond Frye	13	3	5	8									
Woody Baron	13	4	4	8					4				
Matt Roth	7		5	5	0.5-1								
Antone Exum	3	4		4				1					
Daniel Dyer	8	1	2	3									
Darius Redman	13	1	2	3									
Maurice Taylor	7	3		3									
Ken Ekanem	11	1	2	3									
Donovan Riley	13	1	2	3									
Eddie D'Antuono	12	1	2	3						1-0			
Kris Harley	1		2	2	0.5-0								
Mitchell Ludwig	10	2		2									
Alston Smith	13		1	1	0.5-2								
A.J. Hughes	13	1		1							1		
Dewayne Alford	13		1	1									
Zack McCray	12	1		1									
Sam Rogers	13		1	1									
David Wang	13	1		1									
Andrew Miller	13	1		1									
D.J. Coles	13	1		1									
Michael Branthover	5	1		1									
Trey Edmunds	12	1		1									
Demitri Knowles	13	1		1									
Team	12												2
Total	13	416	399	815	96-412	39-254	19-94	49	141	7-39	8	2	2
Opponents	13	443	575	1018	76.0-337	33-247	15-215	46	27	4-0	5	1	

PASSING	G		Effic	Cmp-A	Att-Int	Pct	Yds	TD	Lng	Avg/G
Logan Thomas	13		3.88		402-13	56.5	2907	16	83	223.6
ark Leal	3		2.83	1	5-29-2	51.7	155	0	27	51.7
am Rogers	13		5.60		1-1-0 0-0-0	100.0	9 0	0 0	9	0.7 0.0
am Total	12 13		0.00 1.24	243-4	432-15	0.0 56.2	3071	16	83	236.2
Opponents	13		1.16		361-19	48.5	2245	12	84	172
EIVING		G	No.	Yds	s	Avg	TD	Long	1	Avg,
llie Byrn		13	51	660		12.9	2	83		50
emitri Knowles		13	45	641		14.2	3	56		49.
shua Stanford alvin Cline		13 12	40 26	640 321		16.0 12.3	1 2	69 37		49.3 26.8
J.J. Coles		13	25	387		15.5	6	34		29.8
rey Edmunds		12	17	155		9.1	2	26		12.9
am Rogers		13	12	78		6.5	0	18		6.0
C. Coleman		10	11	79		7.2	0	13		7.9
nris Mangus		13	9	72		8.0	0	22		5.5
ome Wright el Caleb		12 11	3 2	2 3		7.7 0.5	0 0	16		1.9 0.1
ogan Thomas		13	1		9	9.0	0		9	0.7
harley Meyer		11	1		5	5.0	0	5	5	0.5
Total		13	243	3071		12.6	16	83		236.2
Opponents		13	175	2245	5	12.8	12	84	4	172.7
UNT RETURNS			No.		Yds		Avg	TD		Long
shoen Jarrett			26		139		5.3	0		43
Villie Byrn			10		37		3.7	0		10
Kendall Fuller			7		-4		-0.6	0		2
rle Fuller erek DiNardo			1 0		23 11		23.0 0.0	0 1		0 11
Total			44		206		4.7	1		43
Opponents			33		384		11.6	2		72
NTERCEPTIONS			No.		Yds		Avg	TD		Long
Cendall Fuller			6		1		0.2	0		3
randon Facyson			5		0		0.0	0		1
yshoen Jarrett			2		13		6.5	0		13
etrick Bonner			2		72		36.0	1		37
íyle Fuller Dadi Nicolas			2 1		8		4.0 0.0	0		11 0
ariq Edwards			1		0		0.0	0		0
Total			19		94		4.9	1		37
Opponents			15		215		14.3	3		49
CK RETURNS			No.		Yds		Avg	TD		Long
emitri Knowles			22		480		21.8	0		88
Chris Mangus			5		84		16.8	0		27
.C. Coleman			2		46		23.0	0		28
Der'Woun Greene			2		39		19.5	0		24
Willie Byrn			1		-2 27		-2.0	0		0
Chase Williams Sam Rogers			1 0		27 16		27.0 0.0	0		27 16
Total			33		690		20.9	0		88
Opponents			43		899		20.9	1		94
UMBLE RETURN	ıs		No.		Yds		Avg	TD		Long
			NO. 1					0		40
Derrick Hopkins Kendall Fuller			1		40 -1		40.0 -1.0	0		40
endan Fuller			2		39		19.5	0		40
Total			0		0		0.0	0		0
				l 	D4	ΔTc				
Total			FGs	Kick	Rush	Rcv	Pass	DXP	Saf	Points
Total Opponents	TD				0-0	0	0-0	0	0	72
Total Opponents CORING	TD		0-0		0-0	0	0-0	0	0	54
Total Opponents CORING rey Edmunds	TD 12 0		0-0 .0-16	0-0 24-26			0-0	0	0	36
Total Opponents CORING ey Edmunds ody Journell	12	1			0-0	0		0	0	26
ORING y Edmunds dy Journell Coles	12 0	1	0-16	24-26		0	0-0	U	0	18
ORING y Edmunds dy Journell . Coles gan Thomas mitri Knowles	12 0 6 4 3	1	0-16 0-0 0-0 0-0	24-26 0-0 0-0 0-0	0-0 1-1 0-0	0 0	0-0	0		
ORING y Edmunds dy Journell Coles jan Thomas mitri Knowles Kristensen	12 0 6 4 3	1	0-16 0-0 0-0 0-0 4-5	24-26 0-0 0-0 0-0 4-4	0-0 1-1 0-0 0-0	0 0 0	0-0 0-0	0 0	0	16
ORING PORING Porior Company Porior Company	12 0 6 4 3 0 2	1	0-16 0-0 0-0 0-0 4-5 0-0	24-26 0-0 0-0 0-0 4-4 0-0	0-0 1-1 0-0 0-0 0-0	0 0 0	0-0 0-0 0-0	0 0 0	0 0	16 12
Total Opponents CORING Ey Edmunds dy Journell J. Coles gan Thomas mitri Knowles ic Kristensen lvin Cline illie Byrn	12 0 6 4 3 0 2	1	0-16 0-0 0-0 0-0 4-5 0-0	24-26 0-0 0-0 0-0 4-4 0-0 0-0	0-0 1-1 0-0 0-0 0-0 0-0	0 0 0 0	0-0 0-0 0-0 0-0	0 0 0 0	0 0 0	16 12 12
Total Opponents CORING rey Edmunds ody Journell .J. Coles ogan Thomas emitri Knowles ric Kristensen alvin Cline Villie Byrn oshua Stanford	12 0 6 4 3 0 2 2	1	0-16 0-0 0-0 0-0 4-5 0-0 0-0	24-26 0-0 0-0 0-0 4-4 0-0 0-0	0-0 1-1 0-0 0-0 0-0 0-0 0-0	0 0 0 0 0	0-0 0-0 0-0 0-0 0-0	0 0 0 0	0 0 0 0	16 12 12 6
Total Opponents CORING ey Edmunds ddy Journell J. Coles ogan Thomas emitri Knowles ic Kristensen ilvin Cline illie Byrn shua Stanford el Caleb	12 0 6 4 3 0 2	1	0-16 0-0 0-0 0-0 4-5 0-0	24-26 0-0 0-0 0-0 4-4 0-0 0-0	0-0 1-1 0-0 0-0 0-0 0-0	0 0 0 0	0-0 0-0 0-0 0-0	0 0 0 0	0 0 0	16 12 12
Total Opponents CORING rey Edmunds ody Journell J. Coles ogan Thomas emitri Knowles ric Kristensen alvin Cline Villie Byrn osshua Stanford bel Caleb etrick Bonner	12 0 6 4 3 0 2 2 1	1	0-16 0-0 0-0 0-0 4-5 0-0 0-0 0-0	24-26 0-0 0-0 0-0 4-4 0-0 0-0 0-0 0-0	0-0 1-1 0-0 0-0 0-0 0-0 0-0 0-0	0 0 0 0 0 0	0-0 0-0 0-0 0-0 0-0 0-0	0 0 0 0 0	0 0 0 0	16 12 12 6 6
ORING OY Edmunds dy Journell Coles gan Thomas mitri Knowles Kristensen vin Cline libus Stanford el Caleb trick Bonner rek DiNardo	12 0 6 4 3 0 2 2 1 1	1	0-16 0-0 0-0 0-0 4-5 0-0 0-0 0-0 0-0 0-0	24-26 0-0 0-0 0-0 4-4 0-0 0-0 0-0 0-0	0-0 1-1 0-0 0-0 0-0 0-0 0-0 0-0 0-0 0-0	0 0 0 0 0 0 0 0	0-0 0-0 0-0 0-0 0-0 0-0 0-0 0-0	0 0 0 0 0 0 0	0 0 0 0 0 0	16 12 12 6 6 6 6
Total Opponents CORING ey Edmunds by Journell J. Coles igan Thomas emitri Knowles ic Kristensen ilvin Cline iillie Byrn shua Stanford el Caleb etrick Bonner erek DiNardo inis Mangus C. Coleman	12 0 6 4 3 0 2 2 1 1 1 1 1	1	0-16 0-0 0-0 0-0 4-5 0-0 0-0 0-0 0-0 0-0 0-0	24-26 0-0 0-0 0-0 4-4 0-0 0-0 0-0 0-0	0-0 1-1 0-0 0-0 0-0 0-0 0-0 0-0 0-0 0-0	0 0 0 0 0 0 0 0	0-0 0-0 0-0 0-0 0-0 0-0 0-0 0-0 0-0	0 0 0 0 0 0 0 0	0 0 0 0 0 0 0	16 12 12 6 6 6 6 6
Total Opponents CORING rey Edmunds ody Journell .J. Coles ogan Thomas emitri Knowles ric Kristensen alvin Cline villie Byrn oshua Stanford oel Caleb etrick Bonner erek DiNardo hris Mangus C. Coleman dichael Branthove	122 0 6 4 4 3 0 2 2 1 1 1 1 1 1 1 1 1 1 1 1 1 1 1 1 1 1	1	0-16 0-0 0-0 0-0 4-5 0-0 0-0 0-0 0-0 0-0 0-0 0-0 1-2	24-26 0-0 0-0 0-0 4-4 0-0 0-0 0-0 0-0	0-0 1-1 0-0 0-0 0-0 0-0 0-0 0-0 0-0 0-0	0 0 0 0 0 0 0 0 0	0-0 0-0 0-0 0-0 0-0 0-0 0-0 0-0 0-0 0-0	0 0 0 0 0 0 0 0 0	0 0 0 0 0 0 0	16 12 12 6 6 6 6 6 6
Total Opponents GCORING Trey Edmunds Cody Journell D.J. Coles Ogan Thomas Demitri Knowles Tric Kristensen Galvin Cline Villie Byrn Oshua Stanford Oel Caleb Detrick Bonner Derek DiNardo Chris Mangus C.C. Coleman Michael Branthove Team	12 0 6 4 3 0 2 2 1 1 1 1 1 1 1 1 0 0 0 0 0 0 0 0 0	1	0-16 0-0 0-0 0-0 4-5 0-0 0-0 0-0 0-0 0-0 0-0 0-0 1-2 0-0	24-26 0-0 0-0 0-0 4-4 0-0 0-0 0-0 0-0	0-0 1-1 0-0 0-0 0-0 0-0 0-0 0-0 0-0 0-0	0 0 0 0 0 0 0 0 0	0-0 0-0 0-0 0-0 0-0 0-0 0-0 0-0 0-0 0-0	0 0 0 0 0 0 0 0 0	0 0 0 0 0 0 0 0 0	16 12 12 6 6 6 6 6 6 4 4
Total	122 0 6 4 4 3 0 2 2 1 1 1 1 1 1 1 1 1 1 1 1 1 1 1 1 1 1	1	0-16 0-0 0-0 0-0 4-5 0-0 0-0 0-0 0-0 0-0 0-0 0-0 1-2	24-26 0-0 0-0 0-0 4-4 0-0 0-0 0-0 0-0	0-0 1-1 0-0 0-0 0-0 0-0 0-0 0-0 0-0 0-0	0 0 0 0 0 0 0 0 0	0-0 0-0 0-0 0-0 0-0 0-0 0-0 0-0 0-0 0-0	0 0 0 0 0 0 0 0 0	0 0 0 0 0 0 0	16 12 12 6 6 6 6 6
prints PRING Edmunds y Journell Coles in Thomas hitri Knowles Kristensen in Cline ie Byrn iua Stanford Caleb rick Bonner ek DiNardo s Mangus Coleman nael Branthove in in Keyserling	122 0 6 4 3 0 0 2 2 1 1 1 1 1 1 1 1 1 0 0 0 0 0 0	1	0-16 0-0 0-0 0-0 4-5 0-0 0-0 0-0 0-0 0-0 0-0 0-0 1-2 0-0 0-3	24-26 0-0 0-0 0-0 4-4 0-0 0-0 0-0 0-0	0-0 1-1 0-0 0-0 0-0 0-0 0-0 0-0 0-0 0-0	0 0 0 0 0 0 0 0 0 0	0-0 0-0 0-0 0-0 0-0 0-0 0-0 0-0 0-0 0-0	0 0 0 0 0 0 0 0 0 0	0 0 0 0 0 0 0 0 0	16 12 12 6 6 6 6 6 6 4 4 3


hokiesports.com

103





SCORING




TEAM SC	ORING RECORDS	MOST P	OINTS
MOST POINTS		Game	18
Game 77 vs	s. Akron (since 1950) 1995	Season	116
	s. Emory & Henry (all-time) 1919	Career	371
Season 474	2010		
		EXTRA I	
MOST TOUCH		Game	10
	s. Akron1995	Season	57
Season 61	2000 & 2003	Career	195
MOST POINTS	DV KICKING	Career	195
		EXTRA I	POINTS
	s. Vanderbilt	Game	10
Season 116	2010	Season	56
EXTRA POINT	S ATTEMPTED		
Game 10 vs	s. VMI1966	Career	190
V:	s. Akron1995	FIELD G	OALS A
Season 61	2003	Game	6
EXTRA POINT	'S MADE		
Game 10 v	s. VMI1966	Season	32
Season 58	2003	Career	93
		ou.cc.	33
	OINT CONVERSIONS	FIELD G	OALS N
	s. Richmond1959	Game	6
Season 7	1958	Season	23
INIDIA (IDI	IAL CCOPING	Career	68
	JAL SCORING		
MOST POINTS		MOST C	ONSEC
Game 36	· · · · · · · · · · · · · · · · · · ·	Season	21
	tb Lee Suggs2000	Career	22
Career 371	pk Shayne Graham 1996-99		
MOST TOUCH	DOWNS	MOST C	ONSEC
Game 6			100
Season 28	•		
Career 56	tb Lee Suggs 1999-02		

Game 18 Mickey Thomas vs. Vanderbilt1989 Season 116 Chris Hazley	MOST PO	INTS	BY KICKING
Career 371 Shayne Graham 1996-99 EXTRA POINTS ATTEMPTED Game 10 Jon Utin vs. VMI 1996 Season 57 Shayne Graham 1999 Carter Warley 2000 & 2003 Career 195 Carter Warley 2000-03 EXTRA POINTS MADE Game 10 Jon Utin vs. VMI 1966 Season 56 Shayne Graham 1999 Carter Warley 2000 200 Career 190 Carter Warley 2000 Game 6 Wayne Latimer vs. Florida St. 1973 Mickey Thomas vs. Vanderbilt 1989 Atle Larsen vs. Miami 1995 Season 32 Shayne Graham 1996-99 FIELD GOALS MADE Game 6 Mickey Thomas vs. Vanderbilt 11989 Season 23 Dustin Keys 2008 Career 68 Shayne Graham 1996-99 MOST CONSECUTIVE FIELD GOALS MADE <td>Game</td> <td>18</td> <td>Mickey Thomas vs. Vanderbilt1989</td>	Game	18	Mickey Thomas vs. Vanderbilt1989
EXTRA POINTS ATTEMPTED Game 10 Jon Utin vs. VMI 1966 Season 57 Shayne Graham 1999 Carter Warley 2000 & 2003 Career 195 Carter Warley 2000-03 EXTRA POINTS MADE Game 10 Jon Utin vs. VMI 1966 Season 56 Shayne Graham 1999 Carter Warley 2000 2000 Career 190 Carter Warley 2000-03 FIELD GOALS ATTEMPTED Alickey Thomas vs. Vanderbilt 1993 Mickey Thomas vs. Vanderbilt 1995 Season 32 Shayne Graham 1996 1998 Career 93 Shayne Graham 1996-99 19	Season	116	Chris Hazley2010
Game 10 Jon Utin vs. VMI 1966 Season 57 Shayne Graham 1999 Carter Warley 2000 & 2003 Career 195 Carter Warley 2000-03 EXTRA POINTS MADE Game 10 Jon Utin vs. VMI 1966 Season 56 Shayne Graham 1999 Carter Warley 2000 200 Career 190 Carter Warley 2000-03 FIELD GOALS ATTEMPTED Game 6 Wayne Latimer vs. Florida St 1973 Mickey Thomas vs. Vanderbilt 1989 Atle Larsen vs. Miami 1995 Season 32 Shayne Graham 1998 Career 93 Shayne Graham 1996-99 99 FIELD GOALS MADE Game 6 Mickey Thomas vs. Vanderbilt 1989 Season 23 Dustin Keys 2008 Career 68 Shayne Graham 1996-99 MOST CONSECUTIVE FIELD GOALS MADE Kasson 21 Ch	Career	371	Shayne Graham 1996-99
Season 57 Shayne Graham 1999 Carter Warley 2000 & 2003 Career 195 Carter Warley 2000-03 EXTRA POINTS MADE Game 10 Jon Utin vs. VMI 1966 Season 56 Shayne Graham 1999 Carter Warley 2000 203 FIELD GOALS ATTEMPTED Game 6 Wayne Latimer vs. Florida St. 1973 Mickey Thomas vs. Vanderbilt 1989 Atle Larsen vs. Miami 1995 Season 32 Shayne Graham 1998 Career 93 Shayne Graham 1996-99 FIELD GOALS MADE Game 6 Mickey Thomas vs. Vanderbilt 1989 Season 23 Dustin Keys 2008 Career 68 Shayne Graham 1996-99 MOST CONSECUTIVE FIELD GOALS MADE Season 21 Chris Hazley 2010	EXTRA P	OINTS	ATTEMPTED
Carter Warley	Game	10	Jon Utin vs. VMI1966
Career 195 Carter Warley 2000-03 EXTRA POINTS MADE Game 10 Jon Utin vs. VMI 1966 Season 56 Shayne Graham 1999 Carter Warley 2000 2000-03 FIELD GOALS ATTEMPTED 2000-03 Game 6 Wayne Latimer vs. Florida St. 1973 Mickey Thomas vs. Vanderbilt 1989 Atle Larsen vs. Miami 1995 Season 32 Shayne Graham 1996-99 FIELD GOALS MADE Game 6 Mickey Thomas vs. Vanderbilt 1989 Season 23 Dustin Keys 2008 Career 68 Shayne Graham 1996-99 MOST CONSECUTIVE FIELD GOALS MADE Season 21 Chris Hazley 2010	Season	57	Shayne Graham1999
Season 10 Jon Utin vs. VMI 1966 1999 2000 20			Carter Warley 2000 & 2003
Game 10 Jon Utin vs. VMI 1966 Season 56 Shayne Graham 1999 Carter Warley 2000 2000 Career 190 Carter Warley 2000-03 FIELD GOALS ATTEMPTED Mickey Thomas vs. Florida St1973 Mickey Thomas vs. Vanderbilt1989 Atle Larsen vs. Miami 1995 Season 32 Shayne Graham 1998 Career 93 Shayne Graham 1996-99 FIELD GOALS MADE Game 6 Mickey Thomas vs. Vanderbilt1989 Season 23 Dustin Keys 2008 Career 68 Shayne Graham 1996-99 MOST CONSECUTIVE FIELD GOALS MADE Season 21 Chris Hazley 2010	Career	195	Carter Warley 2000-03
Season 56 Shayne Graham 1999 Carter Warley 2000 Career 190 Carter Warley 2000-03 FIELD GOALS ATTEMPTED FIORITIAL ST. 1973 Game 6 Wayne Latimer vs. Florida St. 1973 Mickey Thomas vs. Vanderbilt 1989 1995 Season 32 Shayne Graham 1996-99 FIELD GOALS MADE Game 6 Mickey Thomas vs. Vanderbilt 1989 Season 23 Dustin Keys 2008 Career 68 Shayne Graham 1996-99 MOST CONSECUTIVE FIELD GOALS MADE Season 21 Chris Hazley 2010	EXTRA P	OINTS	MADE
Carter Warley	Game	10	Jon Utin vs. VMI1966
Career 190 Carter Warley 2000-03 FIELD GOALS ATTEMPTED Attempted 1973 Game 6 Wayne Latimer vs. Florida St. 11973 Mickey Thomas vs. Vanderbilt 11989 11995 Season 32 Shayne Graham 1998 Career 93 Shayne Graham 1996-99 FIELD GOALS MADE Game 6 Mickey Thomas vs. Vanderbilt 11989 Season 23 Dustin Keys 2008 Career 68 Shayne Graham 1996-99 MOST CONSECUTIVE FIELD GOALS MADE Season 21 Chris Hazley 2010	Season	56	Shayne Graham1999
FIELD GOALS ATTEMPTED Game 6 Wayne Latimer vs. Florida St1973 Mickey Thomas vs. Vanderbilt1989 Atle Larsen vs. Miami			Carter Warley2000
Game 6 Wayne Latimer vs. Florida St 1973	Career	190	Carter Warley 2000-03
Mickey Thomas vs. Vanderbilt1989	FIELD GO	DALS /	ATTEMPTED
Atle Larsen vs. Miami	Game	6	Wayne Latimer vs. Florida St 1973
Season 32 Shayne Graham 1998 Career 93 Shayne Graham 1996-99 FIELD GOALS MADE Game 6 Mickey Thomas vs. Vanderbilt .1989 Season 23 Dustin Keys 2008 Career 68 Shayne Graham 1996-99 MOST CONSECUTIVE FIELD GOALS MADE Season 21 Chris Hazley 2010			Mickey Thomas vs. Vanderbilt1989
Career 93 Shayne Graham			Atle Larsen vs. Miami1995
FIELD GOALS MADE Game 6 Mickey Thomas vs. Vanderbilt1989 Season 23 Dustin Keys	Season	32	Shayne Graham1998
Game 6 Mickey Thomas vs. Vanderbilt1989 Season 23 Dustin Keys	Career	93	Shayne Graham 1996-99
Season 23 Dustin Keys 2008 Career 68 Shayne Graham 1996-99 MOST CONSECUTIVE FIELD GOALS MADE Season 21 Chris Hazley 2010	FIELD GO	DALS I	MADE
Career 68 Shayne Graham	Game	6	Mickey Thomas vs. Vanderbilt1989
MOST CONSECUTIVE FIELD GOALS MADE Season 21 Chris Hazley2010	Season	23	Dustin Keys2008
Season 21 Chris Hazley2010	Career	68	Shayne Graham 1996-99
Season 21 Chris Hazley2010	MOST CO	NSEC	UTIVE FIELD GOALS MADE
,			
Carcer 22 Brandon race2003 00			· · · · · · · · · · · · · · · · · · ·
	Carcer	~~	2003-00
MOST CONSECUTIVE PAT KICKS MADE	MOST CO	NSEC	UTIVE PAT KICKS MADE
100 Carter Warley		100	Carter Warley 2000-02

CAREER SCORING LEADERS

Pos.	Name	•		EPK/otner		
pk	Shayne Graham					
tb	Lee Suggs					
pk	Brandon Pace					
pk	Carter Warley					
pk	Ryan Williams					
pk	Chris Kinzer					
pk	Cody Journell	2010-13	0	101	44	233
pk	Don Wade					
tb	Kevin Jones					
tb	Branden Ore					
tb	Ryan Williams					
rb	James Barber					
tb	Cyrus Lawrence					
rb	Roscoe Coles					
tb	Ken Oxendine					
tb	Tony Kennedy					
wr	André Davis	. 1998-01	26			156
tb	Maurice Williams					
tb	Dwayne Thomas					
tb	David Wilson					
pk	Wayne Latimer					
tb	Terry Smoot					
qb	Logan Thomas	2010-13	24			144
se	Antonio Freeman					
qb	Tyrod Taylor					
pk	Mickey Thomas					
qb	Bob Schweickert					
tb	Tommy Francisco					
fb	Sonny Utz					
tb	Eddie Hunter	. 1983-86	22			132
tb	Darren Evans	. 2008-10	22			132
Acco	mplishments from 2013	listed in bold type.				



YEAR-BY-YEAR SCORING LEADERS


Year			EPK/other		
1952	Dickie Beard				
1953	Jack Williams				
1954	Dickie Beard	4	15		39
1955	Don Divers	7			42
	Leo Burke	7			42
1956	Jimmy Lugar	8			48
1957	Barry Frazee	3	13	1	34
1958	Pat Henry	7	1		44
1959	Alger Pugh				
1960	Terry Strock				
1961	Terry Strock	3			18
	Warren Price	3			18
1962	Bob Schweickert.	5			30
1963	Sonny Utz	10			60
1964	Sonny Utz	11			66
1965	Bobby Owens				
1966	Tommy Francisco				
1967	Jon Utin				
1968	Jack Simcsak				
1969	Terry Smoot				
1970	Perry Tiberio				
1971	James Barber				
13/1	Jannes Barber	9			34

Year			EPK/other		
1972	James Barber				
1973	Wayne Latimer	0	22	13	61
1974	Bruce Arians	11	1		68
1975	Roscoe Coles	10			60
1976	Roscoe Coles	9	1		56
1977	David Lamie	8			48
1978	Kenny Lewis	10			60
1979	Cyrus Lawrence	9			54
1980	Cyrus Lawrence	8			48
	Sidney Snell	8			48
1981	Don Wade	0	23	13	62
1982	Don Wade	0	14	9	41
1983	Don Wade	0	37	8	61
1984	Don Wade	0	24	12	60
1985	Maurice Williams	s9			54
1986	Chris Kinzer	0	27	22	93
1987	Chris Kinzer	0	23	8	47
1988	Chris Kinzer	0	20	12	56
1989	Mickey Thomas	0	14	21	77
1990	Mickey Thomas	0	29	10	59
1991	Tony Kennedy	11			66
1992	Ryan Williams	0	28	12	64

Year	Player	TDs	EPK/other	FGs	TP
1993	Dwayne Thomas .				
1994	Ryan Williams	0	27	17	78
1995	Atle Larsen				
1996	Ken Oxendine	13			78
1997	Shayne Graham	0	35	19	92
1998	Shayne Graham	0	37	22	.103
1999	Shayne Graham	0	56	17	.107
2000	Lee Suggs	28			.168
2001	Carter Warley	0	44	11	77
2002	Lee Suggs	24			.144
2003	Kevin Jones	21			.126
2004	Brandon Pace	0	43	21	.106
2005	Brandon Pace	0	51	19	.108
2006	Branden Ore	17			.102
2007	Jud Dunlevy	0	45	21	.108
2008	Dustin Keys	0	32	23	.101
2009	Ryan Williams	22			.132
2010	Chris Hazley	0	53	21	.116
2011	Cody Journell	0	43	14	85
2012	Cody Journell	0	34	20	94
2013	Trey Edmunds	12			72

HIGHEST SCORING TEAMS

Year	Pts.	Avg.	Year	Pts.	Avg.
1999	455	. 41.4	2004	400	30.8
2000	443	. 40.3	2002	429	30.6
1993	400	. 36.4	1905	305	30.5
2003	460	. 35.4	1995	321	29.2
2010	474	. 33.9	1997	321	29.2
2005	440	. 33.8	2007	402	28.7
2001	359	. 32.6	2011	391	27.9
2009	414	. 31.8	1972	307	27.9
1996	349	. 31.7	1994	304	27.6
1998	343	. 31.2	1983	301	27.4



TECH IN THE NCAA RECORD BOOK

CURRENT INDIVIDUAL RECORD HOLDERS

GAME

Most Yards on Interception Returns Ashley Lee, 182 vs. Vanderbilt, 1983

Highest Average Gain Per Interception Ashley Lee, 91.0 vs. Vanderbilt, 1983

Most Field Goals Made by a Freshman Mickey Thomas, 6 vs. Vanderbilt, 1989

SEASON

Most Games Scoring a Touchdown Lee Suggs, 14, 2002 (nationally tied)

Highest Passing Efficiency by a Freshman Michael Vick, 180.4, 1999

CAREER

Most Consecutive Games Scoring a Touchdown Lee Suggs, 27, 2001-2003

STATISTICAL CHAMPIONS

TEAM

Total Defense

2005 – 1. Virginia Tech, 247.6 ypg. 2006 – 1. Virginia Tech, 219.46 ypg.

Scoring Defense

1983 – 1. Virginia Tech, 8.3 ppg. 1999 – 1. Virginia Tech, 10.5 ppg. 2006 – 1. Virginia Tech, 11.0 ppg.

Rushing Defense

1982 – 1. Virginia Tech, 49.5 ypg. 1983 – 1. Virginia Tech, 69.4 ypg. 1995 – 1. Virginia Tech, 77.4 ypg.

Pass Defense

2006 – 1. Virginia Tech, 128.23 ypg.

Scoring Offense

1999 – 1. Virginia Tech, 41.4 ppg.

Passing

1972 – 1. Virginia Tech, 304.4 ypg.

Punt Return Yards

2000 – 1. Virginia Tech, 18.23

Interceptions

2002 - 1. Virginia Tech, 24

Turnover Margin

2010 – 1. Virginia Tech, 1.36 pg (+19)

INDIVIDUAL

Total Offense

1972 – 1. Don Strock, 288.2 ypg.

Passing

1972 – 1. Don Strock, 3,243 yds.

Scoring

2000 – 1. Lee Suggs, 15.27 ppg.

Field Goals

1986 – 1. Chris Kinzer, 2.0 pg.

Punt Returns

1991 – 1. Bo Campbell, 18.2 ypr.

Passing Efficiency

1999 – 1. Michael Vick, 180.4

Interceptions

2010 - 1. Jayron Hosley, .69 pg (9)

RUSHING



INDIVIE MOST RUSH	OUAL RUSHING
Game 42	
Season 325	,
Career 843	'
MOST NET	/ARDS
Game 253	tb Darren Evans vs. Maryland2008
Season 1709	tb David Wilson2011
Career 3767	tb Cyrus Lawrence1979-82
MOST TOUG	HDOWNS SCORED RUSHING
Game 6	tb Tommy Francisco vs. VMI1966
Season 27	' tb Lee Suggs2000
Career 53	tb Lee Suggs1999-02
HIGHEST YA	RDS-PER-CARRY AVERAGE
Season 6.3	tb André Kendrick1999
(min. 100 car	ries)
Career 5.76	tb David Wilson2009-11
(min. 300 car	ries)
TEAM R	USHING
RUSHING A	ITEMPTS
Game Most	87 vs. Wake Forest1975
Fewest	17 vs. Virginia1994
	7281975
MOST NET	ARDS GAINED RUSHING
Game 500	vs. Pittsburgh1993

Season 30761975


MOST T	OUCH	IDOWNS SCORED RUSHING	
Game	8	vs. Akron	1995
Season	46		2000
HIGHES	T YAF	RDS-PER-CARRY AVERAGE	
Season	5.28		2003
MOST F	IRST	DOWNS RUSHING	
Game	25	vs. South Carolina	1974
Season	171		1970

SINGLE-SEASON 1,000-YARD RUSHERS

Name	Year	Carries	Yards
David Wilson	2011	290	1709
Ryan Williams	2009	293	1655
Kevin Jones	2003	281	1647
Cyrus Lawrence	1981	325	1403
Lee Suggs	2002	257	1325
Darren Evans	2008	287	1265
Cyrus Lawrence	1980	271	1221
Lee Suggs	2000	222	1207
Branden Ore	2006	241	1137
Dwayne Thomas	1993	214	1130
Roscoe Coles	1976	209	1119
Shyrone Stith	1999	226	1119
Roscoe Coles	1975	194	1045
Phil Rogers	1973	175	1036
Maurice Williams	1986	166	1029
Kenny Lewis	1978	184	1020

YEAR-BY-YEAR RUSHING LEADERS

Year	Player Carries Net Yds. TDs	Year	Player Carries Net Yds. TDs
1952	Don Welsh 102 392 2	1983	Otis Copeland 158 709 7
1953	Dickie Beard 60 349 1	1984	Maurice Williams149 574 6
1954	Dickie Beard 128 647 2	1985	Maurice Williams 167 936 9
1955	Dickie Beard923822	1986	Maurice Williams 166 1029 6
1956	Bobby Wolfenden744594	1987	Jon Jeffries1255993
1957	Corbin Bailey89 366 0	1988	Ralph Brown 140 514 4
1958	Pat Henry 78 375 5	1989	Vaughn Hebron1345841
1959	Alger Pugh 112 615 6	1990	Vaughn Hebron133 640 3
1960	Warren Price98 350 5	1991	Tony Kennedy143 684 10
1961	Warren Price933563	1992	Vaughn Hebron 105 579 5
1962	Gerald Bobbitte95 312 3	1993	Dwayne Thomas 214 1130 11
1963	Bob Schweickert 155 839 7	1994	Dwayne Thomas 142 655 5
1964	Sonny Utz 175 777 10	1995	Dwayne Thomas 167 673 7
1965	Bobby Owens 146 526 7	1996	Ken Oxendine150 890 13
1966	Tommy Francisco 203 753 13	1997	Ken Oxendine 237 904 8
1967	Terry Smoot 68 356 4	1998	Lamont Pegues 178 745 7
1968	Terry Smoot 196 820 8	1999	Shyrone Stith226 1119 13
1969	Terry Smoot24694011	2000	Lee Suggs222 1207 27
1970	Perry Tiberio 184 764 8	2001	Kevin Jones 175 957 5
1971	James Barber93 501 9	2002	Lee Suggs257 1325 22
1972	James Barber186624 13	2003	Kevin Jones 281 1647 21
1973	Phil Rogers 175 1036 1	2004	Mike Imoh 158 720 6
1974	Phil Rogers 153 663 7	2005	Cedric Humes162752 11
1975	Roscoe Coles194 1045 10	2006	Branden Ore241 1137 16
1976	Roscoe Coles9	2007	Branden Ore 276 992 9
1977	Roscoe Coles 158 672 4	2008	Darren Evans 287 1265 11
1978	Kenny Lewis 184 1020 10	2009	Ryan Williams293 1655 21
1979	Cyrus Lawrence 177 791 9	2010	Darren Evans151854 11
1980	Cyrus Lawrence 271 1221 8	2011	David Wilson90 1709 9
1981	Cyrus Lawrence 325 1403 8	2012	Logan Thomas 174 524 9
1982	Billy Hite 145 622 3	2013	Trey Edmunds 166 675 10



100-YARD+ RUSHING GAMES

100)-YAR	D+ RUSHING	JAMES	
No.	Pos.	Player	Best	Year
16	tb	•	202 vs. Virginia	
15	tb	Kevin Jones	241 vs. Pittsburgh	2003
14	rb	Roscoe Coles	214 vs. Tulsa	1976
12	tb	David Wilson	175 vs. Georgia Tech	2011
11	tb	Eddie Hunter	160 vs. VMI	1984
11	tb		163 vs. Temple	
11	tb		197 vs. Rutgers	
11	tb		183 vs. Virginia	
10	tb		223 vs. VMI	
9	rb-qb	,	168 vs. Houston	
9	tb .	Branden Ore	207 vs. Southern Miss	2006
8	tb	Terry Smoot	171 vs. VMI	1969
8	tb	Maurice Williams	190 vs. Louisville	1985
8	tb	Shyrone Stith	162 vs. Clemson	1999
7	hb	James Barber	164 vs. SMU	1973
7	tb	Vaughn Hebron	165 vs. Bowling Green	1990
7	tb		172 vs. Rutgers	
6	qb		204 vs. Richmond	
6	fb		144 vs. West Virginia	
6	qb		137 vs. Virginia	
5	tb	, ,	134 vs. North Carolina	
5	tb		253 vs. Maryland	
4	fb		146 vs. Tampa	
4	tb	•	160 vs. Cincinnati	
4	tb		133 vs. East Carolina	
4	tb		166 vs. Temple	
4	qb	•	210 vs. Boston College	
3	tb		243 vs. North Carolina	
3	tb		170 vs. Duke	
3	tb	Tommy Francisco	133 vs. Wake Forest	1965
2	hb	Alger Pugh	129 vs. Wake Forest	1959
2	fb		197 vs. Florida St	
2	fb		113 vs. Virginia	
2	tb	Johnnie Edmonds	115 vs. Rhode Island	1980
2	tb		132 vs. Wake Forest	
2	tb		129 vs. William & Mary	
2	tb		125 vs. Cincinnati	
2	qb	Al Clark	120 vs. Akron	1995
2	fb-tb	Marcus Parker	117 vs. East Carolina	1996
2	tb	Keith Burnell	111 vs. Boston College	2001
2	qb	Bryan Randall	132 vs. Miami	2002
2	qb	Logan Thomas	124 vs. Miami	2012
2	tb	Trey Edmunds	132 vs. Alabama	2013
1	hb	Dickie Longerbeam	164 vs. Virginia	1965
1	qb	Bobby Owens	158 vs. VMI	1965
1	qb	Tommy Stafford	105 vs. Tulane	1966
1	fb	George Constantinides	117 vs. Richmond	1967
1	tb	Rich Matijevich	119 vs. William & Mary	1969
1	fb	George Heath	104 vs. South Carolina	1974
1	qb	David Lamie	121 vs. William & Mary	1977
1	qb	Steve Casey	101 vs. West Virginia	1978
1	qb		125 vs. VMI	
1	fb	Earnie Jones	116 vs. Vanderbilt	1985
1	fb	Phil Bryant	120 vs. Akron	1991
1	tb	Tommy Edwards	144 vs. Maryland	1993
1	tb	André Kendrick	162 vs. Pittsburgh	1999
1	qb	Marcus Vick	133 vs. Maryland	2005
1	tb		183 vs. Duke	

THREE 100+ PERFORMANCES IN SAME GAME:

TWO 100+ PERFORMANCES IN SAME GAME:

Schweickert (204) & Utz (132) vs. Richmond	1963
Smoot (147) & Matijevich (119) vs. Wm. & Mary	
Tiberio (170) & Edwards (105) vs. Duke	
Barber (138) & Rogers (136) vs. Virginia	
Rogers (155) & Barber (124) vs. Florida State	1973
Coles (135) & Rogers (128) vs. Auburn	1975
Adams (113) & Coles (104) vs. Virginia	1975
Rogers (143) & Adams (109) vs. VMI	1975
Lewis (120) & Fitzgerald (112) vs. Wake Forest	1978
Lewis (161) & Fitzgerald (115) vs. Appalachian St	1979
Lewis (108) & Lawrence (103) vs. Wm. & Mary	1979
Lawrence (169) & Edmonds (105) vs. James Madison	1980
Hunter (160) & Becton (114) vs. VMI	1984
M. Williams (165) & Hunter (159) vs. Wm. & Mary	1985
E. Jones (116) & M. Williams (102) vs. Vanderbilt	1985



CAREER RUSHING LEADERS

Pos.	Name	Yrs. Played	Carries	
tb	Cyrus Lawrence	1979-82	843	3767
tb	Kevin Jones	2001-03	616	3475
rb	Roscoe Coles	1974-77	656	3459
tb	Maurice Williams	1983-86	550	2981
tb	Branden Ore	2005-07	617	2776
tb	Lee Suggs	1999-02	535	2767
tb	Dwayne Thomas	1992-95	576	2696
tb	David Wilson	2009-11	462	2662
tb	Ken Oxendine	1994-97	526	2645
tb	Eddie Hunter	1983-86	466	2523
rb-qb	Phil Rogers	1973-75	528	2461
tb	Vaughn Hebron	1989-92	481	2327
tb	Shyrone Stith	1996-99	448	2292
tb	Tony Kennedy	1989-92	535	2259
qb	Tyrod Taylor	2007-10	501	2196
tb	Ryan Williams	2009-10	403	2132
tb	Darren Evans	2008-10	438	2119
tb	Terry Smoot	1967-69	510	2116
rb	James Barber	1971-73	454	2052
fb	Paul Adams	1972-76	470	1984
tb	Kenny Lewis	1976-79	358	1928
tb	Cedric Humes	2002-05	373	1805
qb	Bob Schweickert	1962-64	337	1723
fb	Sonny Utz	1962-64	375	1605
tb	Tommy Francisco	1964-66	366	1555
qb	Bryan Randall	2001-04	409	1526
fb	Mickey Fitzgerald	1976-79	303	1449

M. Williams (159) & Hunter (125) vs. Syracuse	1986
M. Williams (143) & Hunter (130) vs. Virginia	1986
M. Williams (149) & Hunter (139) vs. Richmond	1986
Hebron (135) & Kennedy (114) vs. East Carolina	1989
Bryant (120) & Kennedy (114) vs. Akron	1991
Oxendine (135) & Clark (120) vs. Akron	1995
Clark (118) & Parker (101) vs. Rutgers	1997
Pegues (166) & Stith (117) vs. Temple	
Vick (210) & Suggs (145) vs. Boston College	2000
K. Jones (174) & Suggs (153) vs. Marshall	2002
Suggs (154) & K. Jones (144) vs. Boston College	2002
Suggs (197) & K. Jones (132) vs. Rutgers	2002
Ore (115) & Humes (113) vs. Virginia	2005
Humes (134) & Ore (104) vs. North Carolina	2005
Wilson (165) & R. Williams (164) vs. Marshall	2009
Evans (160) & T.Taylor (121) vs. NC State	2010

MOST IN SINGLE SEASON:

10 by Ryan Williams	2009
David Wilson	2011

SEASONS WITH NO 100+ PERFORMANCES:

1957, '58, '60, '61, '72

Career

PASSING

INDIVIDUAL PASSING

MOST PAS	SES AT	TEMPTED
Game	53	Don Strock vs. Houston1972
		Sean Glennon vs. Georgia Tech 2006
Season	429	Logan Thomas2012
Career	1248	Logan Thomas 2010-13
MOST PAS	SES CO	OMPLETED
Game	34	Don Strock vs. Houston1972
Season	234	Logan Thomas2011
Career	693	Logan Thomas 2010-13
MOST YAR	DS GA	INED PASSING
Game	527	Don Strock vs. Houston1972
Season	3243	Don Strock 1972
Career	9003	Logan Thomas 2010-13

		•	
MOST TOU	JCHDO	WN PASSES THROWN	
Game	5	Bryan Randall vs. Syracuse	2002
Season	24	Tyrod Taylor	2010
Career	53	Logan Thomas	2010-13
MOST INT	ERCEP	TIONS THROWN	
Game	5	Don Strock vs. Kentucky	1971
		Steve Casey vs. Duke	1981

		Will Furrer vs. N.C. State	1991
		Maurice DeShazo vs. Virginia.	1994
Season	27	Don Strock	1972
Career	47	Don Strock	1970-72
HIGHEST	YARDS-	PER-GAME AVERAGE	
Season	294.8	Don Strock	1972

HIGHEST	YARDS-	PER-COMPLETION A	VERAGE
Season	20.4	Michael Vick	1999
Career	14.4	Maurice DeShazo	1991-94
(min. 200 c	ompletio	ons)	

HIGHEST	YARDS-	PER-ATTEMPT AVERAGE	
Season	12.1	Michael Vick1999	
(min. 150 a	attempts)		
Career	9.82	Michael Vick1999-00	
(min. 200 a	attempts)		

(min. 150	attempts))			
Career	9.82	Michael Vick	1999-00		
(min. 200 attempts)					
LUCLIEST COMPLETION DEDCENTAGE					

			_
Season	.637	Bryan Randall	2002
(min. 150 a	attempts)		
Career	.598	Marcus Vick	2003. 05

(min. 300 attempts) .588 Bryan Randall.....2001-04 (min. 500 attempts)

TEAM PASSING


MOST PAS	SSES AT	TEMPTED	
Game	54	vs. Georgia Tech	2006
Season	440		1972
MOST PAS	SSES CC	OMPLETED	
Game	34	vs. Houston	1972
Season	243		2011
MOST YA	RDS GA	INED PASSING	
Game	527	vs. Houston	1972
Season	3348		1972

Game	5	vs. Temple1993	
		vs. Syracuse 2002	
Season	24	1993, 2004 & 2010	
MOST INTER	CEP.	TIONS THROWN	
Game	7	vs. Florida State1959	
Season	28	1972	

MOST TOUCHDOWN PASSES THROWN

HIGHEST	YARDS-I	PER-GAME AVERAGE
Season	304.4	197

HIGHEST YARDS-PER-COMPLETION AVERAGE 18.61999 Season (min. 100 completions)



CAREER PASSING LEADERS

Name	Yrs. Played	Comp-Att.	TDs	Tot. Yds.
Logan Thomas	2010-13	693-1248	53	9003
Tyrod Taylor	2007-10	495-865	44	7017
Bryan Randall	2001-04	490-833	48	6508
Don Strock	1970-72	440-829	29	6009
Will Furrer	1988-91	494-920	43	5915
Maurice DeShazo	1991-94	397-745	47	5720
Sean Glennon	2004-08	386-656	28	4867
Jim Druckenmiller	1993-96	313-582	34	4383
Steve Casey	1978-81	342-647	29	4299
Mark Cox	1981-85	281-518	22	3526
Michael Vick	1999-00	177-313	20	3074
Erik Chapman	1985-87	234-458	20	2996
Marcus Vick	2003,05	207-346	19	2868
Todd Greenwood	1982-85	234-443	16	2721
Al Clark	1995-98	193-361	19	2622
Grant Noel	1999-02	158-284	18	1971
Bob Schweickert	1962-64	133-266	18	1725
David Lamie	1975-78	79-190	4	1327
Bruce Arians	1972-74	78-174	6	1270
Billy Holsclaw	1956-58	87-169	11	1262
•				

	.6	PER-ATTEMPT AVERAGE	2009
	18	ETION PERCENTAGE	2002
	22	vs. Houston	
Season 15	52		1972

YEAR-BY-YEAR PASSING LEADERS

Year	Player Johnny Dean	Comp- At	t Yds.	TDs	Int.
1952	Johnny Dean	62-13	6878	2	17
1953	Johnny Dean	26- 6	2314	0	6
1954	Billy Cranwell	18- 3	7316	7	6
1955	Billy Cranwell				
1956	Jimmy Lugar				
1957	Billy Cranwell				
1958	Billy Holsclaw				
	Frank Eastman	22	71013	9	/
1959					
1960	Warren Price				
1961	Warren Price				
1962	Pete Cartwright				
1963	Bob Schweickert				
1964	Bob Schweickert				
1965	Bobby Owens				
1966	Tommy Stafford				
1967	Al Kincaid	64-13	2556	3	6
1968	Al Kincaid	47- 9	7537	2	5
1969	Bob German	51-10	5743	2	8
1970	Gil Schwabe	61-12	6815	5	7
1971	Don Strock				
1972	Don Strock				
1973	Rick Popp				
1974	Bruce Arians				
1975	Phil Rogers				
1976	Mitcheal Barnes				
1977	David Lamie				
1978	Steve Casey				
1979	Steve Casey				
1980	Steve Casey				
1981	Steve Casey				
1982	Todd Greenwood	82-14	8987	6	7
1983	Mark Cox				
1984	Mark Cox				
1985	Todd Greenwood				
1986	Erik Chapman				
1987	Erik Chapman				
1988	Will Furrer				
1989	Will Furrer				
1990	Will Furrer	173-29	62122	19	11
1991	Will Furrer	148-25	71820	15	16
1992	Maurice DeShazo	101-21	51504	12	11
1993	Maurice DeShazo	129-23	02080	22	7
1994	Maurice DeShazo	164-29	62110	13	13
1995	Jim Druckenmiller				
1996	Jim Druckenmiller				
1997	Al Clark				
1998	Al Clark				
1999	Michael Vick				
2000	Michael Vick				
2001	Grant Noel				
2002	Bryan Randall	158-24	82134	12	11
2003	Bryan Randall				
2004	Bryan Randall				
2005	Marcus Vick				
2006	Sean Glennon				
2007	Sean Glennon				
2008	Tyrod Taylor				
2009	Tyrod Taylor				
2010	Tyrod Taylor	188-31	52743	24	5
2011	Logan Thomas				
2012	Logan Thomas	220-42	92976	18	16
2013	Logan Thomas				

RECEIVING

INDIVIDUAL RECORDS

Career

(min. 30 catches)

BEST AVERAGE PER CATCH

11101	VID	JAL KLOOKDS	
MOST P	ASSES	CAUGHT	
Game	13	se Donald Snell vs. Cincinnati1985	
		se Nick Cullen vs. So. Miss1990	
Season	61	se Jarrett Boykin2011	
Career	184	se Jarrett Boykin 2008-11	
MOST Y	ARDS G	AINED BY RECEIVING	
Game	279	se Ernest Wilford vs. Syracuse2002	
Season	962	fl André Davis1999	
Career	2884	se Jarrett Boykin 2008-11	
MOST T	OUCHD	OWN RECEPTIONS	
Game	4	se Ernest Wilford vs. Syracuse2002	
Season	9	se Antonio Freeman1993	
		fl Andrá Davis 1000	





CAREER RECEIVING LEADERS

Pos.	Name	Yrs. Played	Cgt.	TDs	Yds.
se		2008-11			
fl	Danny Coale	2008-11	165	8	2658
se	Ernest Wilford	2000-03	126	11	2052
se	Josh Morgan	2004-07	122	16	1817
se	Antonio Freeman	1991-94	121	22	2207
fl	Eddie Royal	2004-07	119	12	1778
wr	Ricky Scales	1972-74	113	18	2272
se	Marcus Davis	2009-12	105	13	1827
fl	André Davis	1998-01	103	18	1986
se	Mike Giacolone	1979-82	103	10	1384
se	Myron Richardson	1986-89	100	9	1541
fl	Dyrell Roberts	2008-12	96	6	1363
fl	David Clowney	2003-06	93	6	1373
se		1983-86			
te	Mike Burnop	1970-72	90	5	1141
wb	Sidney Snell	1978-80	86	15	1274
te	Steve Johnson	1984-87	84	8	1058
se	Justin Harper	2004-07	83	9	1338
se	Josh Hyman	2004-07	82	6	1142
se	Cornelius White	1993-96	78	7	1114
fl	Marcus Mickel	1988-91	77	1	868
fl	Bryan Still	1992-95	74	11	1458
se-wb	Jimmy Quinn	1969-71	72	4	1262
se	Nick Cullen	1987-90	70	5	946
wr	Donnie Reel	1970-72	68	5	1260
se	Bo Campbell	1989-92	68	9	1145
te		1965-67			
se	Carroll Dale	1956-59	67	15	1195
se		1992-95			
se		1998-99			

YEAR-BY-YEAR RECEIVING LEADERS

Year	Player	Cgt.	Yds.	TDs
1952	Bob Luttrell			0
1953	Tom Petty	10	216	0
1954	Tom Petty	9	236	0
1955	Roger Simmons	9	153	0
1956	Carroll Dale			
1957	Carroll Dale			
1958	Carroll Dale			
1959	Carroll Dale			
1960	Terry Strock			
1961	Terry Strock			
1962 1963	Tommy Marvin Tommy Marvin			
1963	Tommy Marvin			
1964	Gene Fisher			
1966	Ken Barefoot			
1967	Ken Barefoot			
1968	Danny Cupp			
1969	Terry Smoot			
1970	Jimmy Quinn			
1971	Mike Burnop			
1972	Ricky Scales			
1973	Ricky Scales			
1974	Ricky Scales	34	674	4
1975	Steve Galloway			
1976	Moses Foster	20	429	5
1977	Ellis Savage			
1978	Dennis Scott			
1979	Sidney Snell			
1980	Sidney Snell			
1981	Mike Giacolone			
1982	Mike Giacolone			
1983	Mike Shaw			
1984 1985	Joe Jones Donald Snell			
1986	Donald Snell			
1987	Steve Johnson			
1988	Myron Richardson			
1989	Myron Richardson			
1990	Marcus Mickel			
1991	Bo Campbell			
1992	Antonio Freeman			
1993	Antonio Freeman	32	644	9
1994	Antonio Freeman	38	586	5
1995	Bryan Still			
1996	Shawn Scales			
1997	Marcus Parker			
1998	Ricky Hall			
1999	André Davis			
2000	Emmett Johnson			
2001	André Davis Ernest Wilford			
2002 2003	Ernest Wilford			
2003			470	3
2004	David Clowney			
2005	David Clowney			
2007	Josh Morgan			
2008	Danny Coale			
2009	Jarrett Boykin			
2010	Jarrett Boykin			
2011	Jarrett Boykin			
2012	Marcus Davis			
2013	Willie Byrn	51	660	2



André Davis



Ernest Wilford

TOTAL OFFENSE

INDIVIDUAL RECORDS

Caroor	17/12	ah Logan Thomas	2010 12
Season	603	qb Logan Thomas	2012
Game	69	qb Marcus Vick vs. Flori	da State 2005

MOST YARDS

Career	10362	qb Logan Thomas	2010-13
Season	3500	qb Logan Thomas	2012
Game	516	qb Don Strock vs. Houston	1972

MOST YARDS PER GAME

Career	220.5	qb Logan Thomas	2010-13
Season	288.2	qb Don Strock	1972

MOST YARDS PER PLAY Season 9.3 qb Michael Vick

Season	9.3	dp Micuael Alck	1999
Career	8.14	qb Michael Vick	1999-00

TEAM RECORDS

Game	98	vs. Cincinnati	1985
Season	995		2011

MOST YARDS

Game	675	vs. Pittsburgh	1993
Season	5782		2011

MOST YARDS PER GAME

Season	451.8	1999
--------	-------	------

MOST YARDS PER PLAY

FIRST DOWNS

Game	36	vs. UCF2003
Season	296	2011



Tyrod Taylor



Don Strock



Logan

Thomas

Michael Vick

YEAR-BY-YEAR TOTAL OFFENSE LEADERS

Year	Player	Plays	Yds
1952	Johnny Dean		
1953	Jack Williams		
1954	Dickie Beard		
1955	Billy Cranwell		
1956	Jimmy Lugar		
1957	Billy Cranwell		
1958	Billy Holsclaw		
1959 1960	Alger Pugh Warren Price		
1961	Warren Price		
1962	Bob Schweickert		
1963	Bob Schweickert		
1964	Bob Schweickert		
1965	Bobby Owens		
1966	Tommy Stafford		
1967	Al Kincaid		
1968	Terry Smoot	197	852
1969	Terry Smoot	246	940
1970	Gil Schwabe	159	773
1971	Don Strock	413	2404
1972	Don Strock		
1973	Phil Rogers		
1974	Bruce Arians		
1975	Phil Rogers		
1976	Roscoe Coles		
1977	David Lamie		
1978 1979	Kenny Lewis Steve Casey		
1979	Steve Casey		
1981	Cyrus Lawrence		
1982	Todd Greenwood		
1983	Mark Cox		
1984	Mark Cox		
1985	Maurice Williams		
1986	Erik Chapman		
1987	Erik Chapman	323	1246
1988	Will Furrer	337	1297
1989	Will Furrer		
1990	Will Furrer		
1991	Will Furrer		
1992	Maurice DeShazo		
1993	Maurice DeShazo		
1994	Maurice DeShazo Jim Druckenmiller		
1995 1996	Jim Druckenmiller		
1997	Al Clark		
1998	Al Clark		
1999	Michael Vick		
2000	Michael Vick		
2001	Grant Noel		
2002	Bryan Randall	419	2641
2003	Bryan Randall	327	2400
2004	Bryan Randall	442	2775
2005	Marcus Vick		
2006	Sean Glennon		
2007	Sean Glennon		
2008	Tyrod Taylor		
2009	Tyrod Taylor		
2010	Tyrod Taylor		
2011	Logan Thomas		
2012 2013	Logan Thomas Logan Thomas		
2013	Logan montas		3231

CAREER TOTAL OFFENSE LEADERS

Pos.	Name	Yrs. Played	Plays	Tot. Yds.	Pos.	Name		Yrs. Played	Yrs. Played Plays
qb	Logan Thomas	2010-13	1743	10362	qb	Marcus Vick		2003, 05	2003, 05 530
qb	Tyrod Taylor	2007-10	1366	9213	qb	Al Clark		1995-98	1995-98 547
qb	Bryan Randall	2001-04	1242	8034	rb-qb	Phil Rogers		. 1973-75	1973-75 589
qb	Maurice DeShazo	1991-94	1026	6105	tb	Maurice Williams		1983-86	1983-86550
qb		1970-72			qb	Erik Chapman	19	85-87	85-87640
qb		1988-91			tb	Branden Ore	2005	-07	-07617
qb	,	1978-81			tb	Lee Suggs	1999-	02	02 535
qb		2004-08			tb				5 576
qb		1993-96			ab	•			5 604
qb		1999-00		-	th				526
qb		1981-85			th				471
tb	,	1979-82			tb				546
tb		2001-03			th.	, ,			481
rb		1974-77			ιυ +h	· ·			448
qb	Bob Schweickert	1962-64	603	3448	tb	Snyrone Stitn	1996-99		448

/ledia

INTERCEPTIONS



Gene Bunn

INDIVIDUAL RECORDS

MOST INTERCEPTIONS						
Game	3	hb Ron Davidson vs. Florida St	1967			
		s Lenny Smith vs. Wake Forest	1968			
		hb John Bell vs. Florida St	1973			
		hb John Bell vs. West Va	1974			
		cb Paul Davis vs. Florida St	1979			
		cb Derek Carter vs. VMI	1982			
		olb Lorenzo Ferguson vs. Clemson.	1998			
		fs Keion Carpenter vs. Pittsburgh	1998			
		cb Ike Charlton vs. West Va	1998			
		cb/s Anthony Midget vs. Miami	1999			
		fs Willie Pile vs. Syracuse	2000			
		cb Garnell Wilds vs. Syracuse	2002			
		cb Jayron Hosley vs. NC State	2010			
		cb Kendall Fuller vs. Duke	2013			
Season	9	hb Ron Davidson	1967			
		cb Jayron Hosley	2010			
Career	18	cb-fs Gene Bunn	1976-78			
MOST Y	ΔRD	S GAINED ON INTERCEPTION R	FTURNS			
Game *:		fs Ashley Lee vs. Vanderbilt				
Season 2		hb Johnny Watkins				
Career 3		fs Ashley Lee				
	ouc	HDOWNS ON INTERCEPTION RI				
Game	2	lb Don Divers vs. VMI	1954			
		fs Ashley Lee vs. Vanderbilt	1983			
Season	2	lb Don Divers	1954			
		lb Mike Widger				
		fs Ashley Lee				
		cb Eric Green	2003			
		cb Victor Harris	2008			
Career	4	cb Victor Harris	2005-08			
*NCAA re	ecord	j				

TEAM RECORDS

/ \		
MOST	INTER	CEPTIONS
Game	6	vs. Florida State
		vs. Rutgers
		vs. Rutgers
Season	27	1967
MOST	YARD	S ON INTERCEPTION RETURNS
Game	182	vs. Vanderbilt 1983
Season	594	1954
MOST	INTER	CEPTION TOUCHDOWN RETURNS
Game	2	vs. VMI1954
		vs. Vanderbilt 1983
		vs. South Carolina1988
		vs. Rutgers
		vs. Boston College2008

.....2005 & 2007

CAREER INTERCEPTION LEADERS

Pos.	Name	Yrs. Played	Int.	TDs	Ret.Yds.
cb-s	Gene Bunn	1976-78	18	0	106
cb	Tyronne Drakeford	1990-93	16	1	144
cb	Victor Harris	2005-08	15	4	278
S	Willie Pile	1999-02	14	2	270
hb	Ron Davidson	1966-68	13	0	174
S	Lenny Smith	1968-70	13	0	120
lb	Mike Widger				
cb	John Granby	1987-91	12	0	98
cb	Jayron Hosley				
lb	Mike Johnson				
fs	Ashley Lee	1980-84	11	2	351
cb-fs	, William Yarborough				
s-cb	John Bell				
cb	Billy Hardee				
cb	Derek Carter				
s	Keion Carpenter				
cb	Brandon Flowers				
hb	Frank Beamer	1966-68	9	1	81
s	Carter Wiley				
S	Torrian Gray				
cb	Garnell Wilds				
cb	Jimmy Williams				
	,				



Jayron Hosle



Macho Harris

YEAR-BY-YEAR INTERCEPTION LEADERS

Page		,	· ·						\		
1953 Don Booth 2 53	Year	Player	Int. Yds.	TDs	Long	Year	Player	Int.	Yds.	TDs	Long
Leo Burke 2 3.55 0 1984 Ashley Lee 7 155 0	1952	Julian King	4 27.			1983	Jake Clarke	4	44	0	33
1954 Dickie Beard 3	1953	Don Booth	2 53.	1			Mike Johnson	4	13	0	9
Leo Burke 3 55 0 1986 Carter Wiley 3 15 0 15 1955 Leo Burke 3 12 0 1987 Six players with 1 1 90 90 9 1957 Carroll Dale 2 43 0 1988 John Granby 4 27 0 27 1958 Ken Byrd 2 43 0 1988 John Granby 4 27 0 27 1959 Alger Pugh 5 103 0 1989 Roger Brown 3 55 1 55 1950 Johnny Watkins 4 210 1 88 1961 Buddy Perry 4 45 0 32 1990 Tyronne Drakeford 3 22 0 22 1962 Gerald Bobbitte 5 51 0 25 1991 Tyronne Drakeford 3 22 0 22 1963 Mike Cahill 4 32 0 11 1993 Antonio Banks 3 22 0 21 1964 Vic Kreiter 2 19 0 12 1993 Antonio Banks 3 22 0 21 1965 Billy Edwards 2 0 0 0 0 1994 Torrian Gray 3 48 0 46 1966 Frank Beamer 4 22 0 0 0 1995 William Yarborough 4 0 0 0 1968 Mike Widger 7 203 2 74 1997 Keion Carpenter 4 52 0 45 1969 Mike Widger 4 9 0 57 1996 Antonio Banks 4 63 0 45 1969 Mike Widger 7 203 2 74 1997 Keion Carpenter 5 92 1 40 1969 Mike Widger 4 9 0 57 1996 Antonio Banks 4 63 0 45 1970 Ronnie Holsinger 5 82 0 66 2000 William Yarborough 5 8 0 8 1971 Kent Henry 5 57 0 55 2001 Willie Pile 6 22 1 1 1971 Kent Henry 5 57 0 25 2001 Willie Pile 6 22 1 1 1971 Kent Henry 5 57 0 50 2004 Jimmy Williams 5 8 0 8 1973 John Bell 5 71 0 30 2004 Jimmy Williams 5 8 0 8 1974 John Bell 5 71 0 30 2004 Jimmy Williams 5 8 0 8 1975 Gene Bunn 6 66 0 18 2005 Aron Rouse 4 52 0 25 1978 Gene Bunn 5 14 0 8 2007 Brandon Flowers 5 93 1 49		Leo Burke	2 35.	0		1984	Ashley Lee	7	155	0	44
1955 Leo Burke	1954	Dickie Beard	3 119.	1		1985	Carter Wiley	5	53	0	32
1956 Jimmy Lugar 3 58 0 37 1987 Six players with 1 1 90		Leo Burke	3 55.	0		1986	Carter Wiley	3	15	0	15
1957 Carroll Dale 2	1955						Billy Myers	3	9	0	9
1955 Carroll Dale 2		, ,				1987	six players with 1	1	90	1	90
1958 Ren Byrd 2						1988		4	27	0	27
Billy Holsclaw 2	1958	- , -				1989	•				
1959 Alger Pugh 5 103 0 59 1960 Johnny Watkins 4 210 1 1 88 1990 Tyronne Drakeford 3 22 0 22 1961 Buddy Perry 4 45 0 32 1991 Tyronne Drakeford 3 22 0 22 1962 Tyronne Drakeford 5 1 0 0 1992 Tyronne Drakeford 5 1 0 0 1994 Tyronne Drakeford 5 1 0 0 1994 Tyronne Drakeford 7 121 1 40 40 40 40 40 40 40											
1961 Buddy Perry 4 45 0 32 1990 Tyronne Drakeford 5 1 0 1 1962 1961 Shahill 4 32 0 11 1992 Tyronne Drakeford 5 1 0 1 1963 Mike Cahill 4 32 0 11 1992 Tyronne Drakeford 7 121 1 40 1964 Vic Kreiter 2 19 0 12 1993 Antonio Banks 3 22 0 22 1965 Billy Edwards 2 12 0 12 Torrian Gray 3 48 0 46 46 46 46 46 46 46							•				
1962 Gerald Bobbitte 5. 51		•				1990					
1963 Mike Cahill		,					•				
1964 Vic Kreiter 2 19 0 12 1993 Antonio Banks 3 22 0 21 1965 Billy Edwards 2 12 0 12 1994 Torrian Gray 3 48 0 46 46 46 46 46 46 47 47							•				
1965 Billy Edwards 2							'				
Jimmy Richards 2						1555					
George Foussekis 2	1965	,				1004	•				
1966 Frank Beamer 4 22 0 22 1995 William Yarborough 5 14 0 12 1967 Ron Davidson 9 149 0 75 1996 Antonio Banks 4 63 0 45 1968 Mike Widger 7 203 2 74 1997 Keion Carpenter 4 52 0 32 1969 Mike Widger 4 36 0 18 1998 Keion Carpenter 5 92 1 40 1969 Mike Widger 4 9 0 5 1999 Anthony Midget 4 5 0 3 1970 Ronnie Holsinger 5 82 0 66 2000 Willie Pile 6 22 1 11 1971 Kent Henry 5 57 0 25 2001 Willie Pile 4 77 0 53 1973 John Bell 5		•				1554	•				
1967 Ron Davidson 9149	4000	-				1005	· ·				
1968 Mike Widger 7 203 2 74 1997 Keion Carpenter 4 52 0 32 1969 Tim Bosiack Lenny Smith 4 29 0 27 lke Charlton 5 81 1 26 1969 Mike Widger 4 9 0 5 1999 Anthony Midget 4 5 0 3 1970 Ronnie Holsinger 5 82 0 66 2000 Willie Pile 6 22 1 11 1971 Kent Henry 5 57 0 25 2001 Willie Pile 6 22 1 11 1971 Jehry Scharnus 5 31 0 15 2002 Garnell Wilds 5 8 0 8 1973 John Bell 5 71 0 30 2004 Jimmy Williams 5 81 1 34 1974 John Bell 5 71							· ·				
1969 Tim Bosiack Lenny Smith 4 36 0 18 Lenny Smith 4 29 0 27 Ike Charlton 5 92 1 40 1969 Mike Widger 4 9 0 5 1999 Anthony Midget 4 5 0 3 1970 Ronnie Holsinger 5 82 0 66 2000 Willie Pile 6 22 1 11 1971 Kent Henry 5 57 0 25 2001 Willie Pile 6 22 1 11 1971 Kent Henry 5 57 0 25 2001 Willie Pile 4 77 0 53 1972 Jerry Scharnus 5 31 0 15 2002 Garnell Wilds 5 8 0 8 1973 John Bell 5 71 0 30 2004 Jimmy Williams 5 81 1 34 <											
Lenny Smith 4 29 0 27 Ike Charlton 5 81 1 26 1969 Mike Widger 4 9 0 5 1999 Anthony Midget 4 5 0 3 1970 Ronnie Holsinger 5 82 0 66 2000 Willie Pile 6 22 1 11 1971 Kent Henry 5 57 0 25 2001 Willie Pile 6 22 1 11 1972 Jerry Scharnus 5 31 0 15 2002 Garnell Wilds 5 8 0 8 1973 John Bell 5 71 0 30 2004 Jimmy Williams 5 81 1 34 1974 John Bell 5 71 0 30 2004 Jimmy Williams 5 81 1 34 1975 Billy Hardee 7 83 0 31		•					•				
1969 Mike Widger 4 9 0 5 1999 Anthony Midget 4 5 0 3 1970 Ronnie Holsinger 5 82 0 66 2000 Willie Pile 6 22 1 11 1971 Kent Henry 5 57 0 25 2001 Willie Pile 4 77 0 53 1972 Jerry Scharnus 5 31 0 15 2002 Garnell Wilds 5 8 0 8 1973 John Bell 5 71 0 30 2003 Eric Green 3 166 2 84 1974 John Bell 5 71 0 30 2004 Jimmy Williams 5 81 1 34 1975 Billy Hardee 7 83 0 31 2005 Aaron Rouse 4 52 0 25 1976 Gene Bunn 7 23	1969					1998	•				
1970 Ronnie Holsinger 5	1000	,									
1971 Kent Henry 5. 57. 0 25 2001 Willie Pile 4 77. 0 53 1972 Jerry Scharnus 5. 31. 0 15 2002 Garnell Wilds 5 8. 0 8 1973 John Bell 5. 84. 1 36 2003 Eric Green 3 166. 2 84 1974 John Bell 5. 71. 0 30 2004 Jimmy Williams 5 81. 1 34 1975 Gene Bunn 7. 23. 0 21 2005 Aaron Rouse 4 52. 0 25 1976 Gene Bunn 6. 69. 0 32 2007 Brandon Flowers 5 93. 1 49 1978 Gene Bunn 5. 14. 0 8 Victor Harris 5 93. 1 49 1979 Jerome Pannell 4. 39.		•					, -				
1972 Jerry Scharnus 5 31 0 15 2002 Garnell Wilds 5 8 0 8 1973 John Bell 5 84 1 36 2003 Eric Green 3 166 2 84 1974 John Bell 5 71 0 30 2004 Jimmy Williams 5 81 1 34 1975 Billy Hardee 7 83 0 31 2005 Aaron Rouse 4 52 0 25 1976 Gene Bunn 7 23 0 21 2006 Victor Harris 4 75 1 72 1978 Gene Bunn 5 14 0 8 Victor Harris 5 93 1 49 1979 Jerome Pannell 4 39 0 35 2008 Victor Harris 5 61 1 44 1979 Jerome Pannell 4 36 0		•									
1973 John Bell 5		,									
1974 John Bell 5		,									
1975 Billy Hardee 7. 83. 0 31 2005 Aaron Rouse 4. 52. 0. 25 1976 Gene Bunn 7. 23. 0 21 2006 Victor Harris 4. 75. 1 72 1978 Gene Bunn 5. 14. 0 8 1979 Jerome Pannell 4. 39. 0 35 Matt Mead 4. 36. 0 18 Paul Davis 4. 27. 0 13 1980 Mike Scharnus 2. 59. 1 44 Paul Davis 2. 14. 0 9 Paul Davis 2. 14. 0 9 Rick Miley 2. 7. 0 55 Rick Miley 2. 7. 0 55 Gillett Ford 4. 73. 1 34 2005 Aaron Rouse 4. 52. 0 25 Brandon Flowers 5. 93. 1 49 Victor Harris 5. 61. 1 44 Victor Harris 6. 142. 2 55 Stephan Virgil 6. 94. 0 36 Rashad Carmichael 6. 71. 1 28 Rashad Carmichael 6. 71. 1 28 Rashad Carmichael 6. 71. 0 42 Rick Miley 2. 7. 0 5 2011 Jayron Hosley 9. 110. 0 42 Rick Miley 3. 56. 0 22 Rashad Carmichael 6. 71. 34 Rick Miley 6. 3 56. 0 22 Rashad Carmichael 6. 3 56. 0 32											
1976 Gene Bunn 7. 23. 0 21 2005 Aaron Rouse 4. 52. 0 25 1977 Gene Bunn 6. 69. 0 32 2007 Brandon Flowers 5. 93. 1 49 2008 Victor Harris 5. 61. 1 44 22. 55 2010 Paul Davis 4. 27. 0 13 2008 Victor Harris 6. 142. 2 55 2010 Stephan Virgil 6. 94. 0. 36 2008 Pashad Carmichael 6. 71. 1 28 2009 Rick Miley 2. 7. 0 5 2011 Jayron Hosley 9. 110. 0 42 2009 Rick Miley 2. 7. 0 5 2011 Jayron Hosley 9. 110. 0 42 2009 Rick Miley 2. 7. 0 5 2011 Jayron Hosley 9. 110. 0 42 2009 Rick Miley 3. 56. 0 22 2009 Rick Miley 3. 56. 0 22 2009 Rick Miley 3. 56. 0 22 2009 Rick Miley 3. 56. 0 32 20 32 20 32 20 32 20 32 20 32 20 32 20 32 20 32 20 32 20 32 20 32 20 32 20 32 20 32 20 32 20 32 20 32 20							,				
1977 Gene Bunn 6. 69. 0 32 1978 Gene Bunn 5. 14. 0 8 1979 Jerome Pannell 4. 39. 0 35 Paul Davis 4. 27. 0 13 1980 Mike Scharnus 2. 59. 1 44 Paul Davis 2. 14. 0 9 Rick Miley 2. 7. 0 5 Rick Miley 2. 7. 0 55 Gillett Ford 4. 73. 1 34 Gillett Ford 4. 73. 1 34 2007 Brandon Flowers 5. 93. 1 49 Victor Harris 5. 61. 1 44 Victor Harris 6. 142. 2 55 Stephan Virgil 6. 94. 0 36 71. 1 28 2008 Rashad Carmichael 6. 71. 1 28 2009 Rashad Carmichael 7. 10. 32 2009 Rashad Carmichael 7. 10. 32 2009 Rashad Carmichael 7. 10. 32 2009 Rashad Carmichael 8. 71. 0 42 2009 Rashad Carmichael 9. 110. 0 42 2009 Rashad Carmichael 9. 110. 0 42 2009 Rashad Carmichael 6. 71. 1 28 2009 Rashad Carmichael 9. 110. 0 32		,				2005	Aaron Rouse				
1978 Gene Bunn 5. 14. 0 8 2007 Brandon Flowers 5. 93. 1. 49 1979 Jerome Pannell 4. 39. 0 35 Victor Harris 5. 61. 1. 44 Matt Mead 4. 36. 0 18 Stephan Virgil 6. 142. 2 55 Paul Davis 2. 59. 1 44 2009 Rashad Carmichael 6. 71. 1 28 Paul Davis 2. 14. 0 9 2010 Jayron Hosley 9 110. 0 42 Rick Miley 2. 7. 0 5 2011 Jayron Hosley 9 110. 0 42 1981 Mike Johnson 4. 75. 0 55 2012 Antone Exum 5. 44. 0 32 1981 Mike Johnson 4. 75. 0 55 2012 Antone Exum						2006					
1979 Jerome Pannell 4 39 0 35 Victor Harris 5 61 1 44 Matt Mead 4 36 0 18 2008 Victor Harris 6 142 2 55 Paul Davis 4 27 0 13 Stephan Virgil 6 94 0 36 Paul Davis 2 59 1 44 2009 Rashad Carmichael 6 71 1 28 Paul Davis 2 14 0 9 2010 Jayron Hosley 9 110 0 42 Rick Miley 2 7 0 5 2011 Jayron Hosley 3 56 0 22 1981 Mike Johnson 4 75 0 55 2012 Antone Exum 5 44 0 32 Gillett Ford 4 73 1 34 2013 Kendall Fuller 6 1 0 33 <td></td> <td></td> <td></td> <td></td> <td></td> <td>2007</td> <td>Brandon Flowers</td> <td></td> <td></td> <td></td> <td></td>						2007	Brandon Flowers				
Matt Mead 4 36 0 18 2008 Victor Harris 6 142 2 55 Paul Davis 4 27 0 13 Stephan Virgil 6 94 0 36 1980 Mike Scharnus 2 59 1 44 2009 Rashad Carmichael 6 71 1 28 Paul Davis 2 14 0 9 2010 Jayron Hosley 9 110 0 42 Rick Miley 2 7 0 5 2011 Jayron Hosley 3 56 0 22 1981 Mike Johnson 4 75 0 55 2012 Antone Exum 5 44 0 32 Gillett Ford 4 73 1 34 2013 Kendall Fuller 6 1 0 33							Victor Harris				
Paul Davis 4 27 0 13 Stephan Virgil 6 94 0 36 1980 Mike Scharnus 2 59 1 44 2009 Rashad Carmichael 6 71 1 28 Paul Davis 2 14 0 9 2010 Jayron Hosley 9 110 0 42 Rick Miley 2 7 0 5 2011 Jayron Hosley 3 56 0 22 1981 Mike Johnson 4 75 0 55 2012 Antone Exum 5 44 0 32 Gillett Ford 4 73 1 34 2013 Kendall Fuller 6 1 0 33	1373					2008	Victor Harris	6	142	2	55
1980 Mike Scharnus 2 59 1 44 2009 Rashad Carmichael 6 71 1 28 Paul Davis 2 14 0 9 2010 Jayron Hosley 9 110 0 42 Rick Miley 2 7 0 5 2011 Jayron Hosley 3 56 0 22 1981 Mike Johnson 4 75 0 55 2012 Antone Exum 5 44 0 32 Gillett Ford 4 73 1 34 2013 Kendall Fuller 6 1 0 33							Stephan Virgil	6	94	0	36
Paul Davis 2 14 0 9 2010 Jayron Hosley 9 110 0 42 Rick Miley 2 7 0 5 2011 Jayron Hosley 3 56 0 22 1981 Mike Johnson 4 75 0 55 2012 Antone Exum 5 44 0 32 Gillett Ford 4 73 1 34 2013 Kendall Fuller 6 1 0 33	1980					2009	Rashad Carmichae	I 6	71	1	28
Rick Miley 27	1500					2010	Jayron Hosley	9	110	0	42
1981 Mike Johnson 475						2011	Jayron Hosley	3	56	0	22
Gillett Ford 4 73 2013 Kendall Fuller 6 1 3	1981	•				2012	Antone Exum	5	44	0	32
						2013	Kendall Fuller	6	1	0	3
	1982										

PUNT **RETURNS INDIVIDUAL RECORDS** Game 10 John Ludlow vs. Virginia...... 1982 Bo Campbell vs. Akron 1989 51 John Ludlow...... 1982 Season Career 136 John Ludlow......1979-82 MOST YARDAGE ON RETURNS 164 Antonio Freeman vs. Pitt 1994 510 Ricky Hall...... 1999 Season 1296 Eddie Royal......2004-07 MOST TOUCHDOWNS ON RETURNS 2 DeAngelo Hall vs. Syracuse 2003 3 Frank Loria 1966 Season André Davis...... 2000 DeAngelo Hall 2003 5 DeAngelo Hall 2001-03 Career **BEST RETURN AVERAGE** (15 or more returns) **TEAM RECORDS** MOST RETURNS Game vs. Virginia...... 1982 Season MOST YARDAGE ON RETURNS Game Season

MOST TDS ON RETURNS

BEST RETURN AVERAGE


Season

31966, 2000, 2003 & 2007



YEAR-BY-YEAR PUNT RETURN LEADERS Year Player No. Yds. TDs

. •.				` `
Year	Player	No.	Yds.	TDs
1952	Billy Anderson			
1953	Billy Anderson			
1954	Billy Anderson			
1955	Dave Ebert			
1956	Bobby Wolfenden			
1957	Corbin Bailey			
1958	Pat Henry			
1959	Alger Pugh			
1960	Bobby Watkins			
1961	Terry Strock			
1962	Mike Cahill			
1963	Mike Cahill			
1964	Tommy Francisco			
1965	Frank Loria			
1966	Frank Loria			
1967	Frank Loria			
1968	Ron Davidson			
1969 1970	Wayne Humphries Tim Bosiack			
1970	Jerry Scharnus			
1971	Jerry Scharnus			
1972	Billy Hardee			
1974	Billy Hardee	20	262	0
1975	Billy Hardee			
1976	Greg Payne			
1977	Henry Bradley			
1978	Gene Bunn			
1979	John Ludlow			
1980	John Ludlow			
1981	John Ludlow			
1982	John Ludlow			
1983	Derek Carter			
1984	Billy Myers			
1985	Billy Myers			
1986	Billy Myers			
1987	Myron Richardson			
1988	Myron Richardson			
1989	Bo Campbell			
1990	Marcus Mickel			
1991	Bo Campbell			
1992	Bo Campbell			
1993	Antonio Freeman			
1994	Antonio Freeman			
1995	Larry Green			
1996	Angelo Harrison	22	189	0
1997	Angelo Harrison			
1998	Angelo Harrison			
1999	Ricky Hall			
2000	André Davis	18	396	3
2001	André Davis	35	437	1
2002	DeAngelo Hall	22	352	2
2003	DeAngelo Hall	33	487	3
2004	Eddie Royal	25	274	0
2005	Eddie Royal			
2006	Eddie Royal			
2007	Eddie Royal	31	455	2
2008	Victor Harris			
2009	Jayron Hosley			
2010	Jayron Hosley			
2011	Jayron Hosley			
2012	Kyshoen Jarrett	18	250	1
2013	Kyshoen Jarrett	26	139	0



DeAngelo Hall

CAREER	PUNI	REIU	KIN L		LKS
Name	Yrs. Played	No.	Yds.	TDs	Avg.
Eddie Royal	2004-07	111	1296	3	11.7
André Davis	1998-01	55	872	4	15.9
DeAngelo Hall	2001-03	56	839	5	15.0
John Ludlow	1979-82	136	837	0	6.2
Jayron Hosley	2009-11	68	815	2	12.0
Frank Loria	1965-67	61	813	4	13.3
Billy Myers	1984-87	90	750	0	8.3
Angelo Harrison	1995-98	73	697	0	9.5
Antonio Freeman	1991-94	63	651	1	10.3
Bo Campbell	1989-92	67	587	0	8.8
Billy Anderson	1952-54	43	557	1	13.0
Ricky Hall	1998-99	41	534	1	13.0
Billy Hardee	1973-75	63	529	1	8.4

CADEED DIINT DETLIDN I FADEDS

Frank Loria

KICKOFF RETURNS

INDIVIDUAL RECORDS

MOST	RETURNS

Game	9	James Barber vs. Tulsa 1971
		Billy Hardee vs. Alabama 1973
Season	33	Billy Hardee1973
Career	67	Jon Jeffries1987-91

MOST YARDAGE ON RETURNS

Game	214	Marcus Mickel vs. Clemson	1989
Season	758	Billy Hardee	1973
Career	1577	Dyrell Roberts	2008-12

MOST TDS ON RETURNS

Season	2	David Wilson	2010
Career	2	Terry Strock	1959-61
		David Wilson	2009-11

BEST RETURN AVERAGE

Season	34.3	Tommy Francisco	1965
(10	or more	returns)	
Career	25.4	Mike Imoh	2002-05

TEAM RECORDS

MOST RETURNS

Game

Game	12	vs. Alabama 1	973
Season	67		950
MOST YAR	DAGE	ON RETURNS	

245 vs. South Carolina 1973

MOST TDS ON RETURNS

Season	2	1965 & 2010

BEST RETURN AVERAGE

Season 27.4	1965
-------------	------







Jon Jeffries

Dyrell Roberts

CAREER KICKOFF RETURN LEADERS

Name	Yrs. Played	No.	Yds.	TDs	Avg.
Dyrell Roberts	2008-12	61	1577	1	25.9
Jon Jeffries	1987-91	67	1447	1	21.6
Eddie Royal	2004-07	59	1376	0	23.3
David Wilson	2009-11	61	1324	2	21.7
Bob Thomas	1981-84	51	1088	0	21.3
Demitri Knowles	2012	43	1075	1	25.0
Marcus Mickel	1988-91	47	963	1	20.5
Eddie Hunter	1983-86	38	889	1	23.4
Mike Imoh	2002-05	34	864	1	25.4
Dickie Longerbeam	1965-68	34	842	1	24.8
Billy Hardee	1973-75	37	833	1	22.5
Tommy Francisco					
Rich Matijevich	1969-71	36	780	1	21.7
Richard Johnson	2001-04	35	752	0	21.5
Sonny Utz	1962-64	33	741	0	22.5
Larry Fallen	1976-78	32	689	1	21.5

YEAR-BY-YEAR KICKOFF RETURN LEADERS

Year	Player	No.	Yds.	TDs	Year	Player	No.	Yds.	TDs	Year	Player	No.	Yds.	TDs
1952	Don Booth	18	413	0	1973	Billy Hardee	33	758	1	1994	Bryan Still	19	493	0
1953	Howie Wright				1974	Morris Blueford	15	305	0	1995	Dwayne Thomas	13	238	0
1954	Billy Anderson	5	96	0	1975	Roscoe Coles	14	312	0	1996	Shawn Scales	12	312	0
1955	Dickie Beard	5	115	0	1976	Ellis Savage	17	311	0	1997	Ike Charlton	18	373	0
1956	Bobby Wolfenden	5	173	0	1977	Kenny Lewis	24	540	0	1998	Shyrone Stith	14	282	0
1957	Frank Eastman	5	60	0	1978	Larry Fallen	23	526	1	1999	Shyrone Stith	15	387	0
1958	Jay Whitesell	5	192	1	1979	Billy Hite	8	156	0	2000	André Kendrick	22	447	0
1959	Alger Pugh	12	305	0	1980	Sidney Snell	11	264	0	2001	Richard Johnson	12	267	0
1960	Terry Strock	6	208	1	1981	Bob Thomas	9	172	0	2002	Richard Johnson	23	485	0
1961	Warren Price	13	273	0	1982	Bob Thomas	22	487	0	2003	Mike Imoh	18	549	1
1962	Sonny Utz	11	242	0	1983	Eddie Hunter	7	162	0	2004	Eddie Royal	12	346	0
1963	Tommy Walker	7	259	1	1984	Bob Thomas	14	278	0	2005	Eddie Royal	14	293	0
1964	Tommy Francisco	15	301	0	1985	Eddie Hunter	12	265	0	2006	Eddie Royal	19	431	0
1965	Dickie Longerbeam	12	404	1	1986	Eddie Hunter	19	462	1	2007	Eddie Royal	14	316	0
1966	Tommy Francisco	9	145	0	1987	Jon Jeffries	22	561	1	2008	Dyrell Roberts	22	545	0
1967	Dickie Longerbeam	14	317	0	1988	Jon Jeffries	15	311	0	2009	Dyrell Roberts	18	574	1
1968	Ron Davidson	6	105	0	1989	Marcus Mickel	25	546	1	2010	David Wilson	22	584	2
1969	Rich Matijevich	7	192	1	1990	Marcus Mickel	15	285	0	2011	David Wilson	22	415	0
1970	Rich Matijevich	25	501	0	1991	Jon Jeffries	16	273	0	2012	Demitri Knowles	21	595	1
1971	Jimmy Quinn	14	324	0	1992	Tony Kennedy	16	386	1	2013	Demitri Knowles	22	480	0
1972	Don Testerman				1993	Dwayne Thomas	14	305	0					

PUNTING

MOST PUNTS

Game	14	Jack Simscak vs. Alabama	1968
Season	88	Gene Fisher	1967
		Brent Bowden	2007
Career	237	Vinnie Burns	2001-04

MOST YARDS PUNTING

	.,		
Game	586	A.J. Hughes vs. Alabama	2013
Season	3742	Brent Bowden	2007
Career	9387	Vinnie Burns	. 2001-04

BEST PUNTING AVERAGE

 Season
 45.1
 Jimmy Kibble
 1997

 Career
 42.6
 Nic Schmitt
 2002-06

 (min. 100 punts)
 1997
 1997


(min. 100 punts)

PRINCIPAL PLACE-KICKERS

PRINC	IPAL PLACE-KI	CKERS		
Season(s)	Player	EP	FG	TP
1920-21	J.G. (Rip) Wallace			
1922-24	Don Rutherford			
1925	Paul Robertson			
1926-28	J.B. (Scotty) MacArthur			
1928-30	Bird Hooper			
1931	Heinie Groth			
1932	Gene Hite	8		8
1933	Ray Mills			
1934	George Sodaro			
1935	Herman (Foots) Dickerson			
1936	George Sodaro			
1937	C.L. Shockey			
1938	Frank Pierce			
1939	Ward Boswell			
1940-42	Roger McClure			
1945-48	Ross M. Orr, Jr			
1949	Ralph Beard			
1950	Ronnie Raugh	5		5
1951				
1952	Don (Duckie) Welsh			
1953-55	Dickie Beard			
1955-57	Barry Frazee			
1958-59	Chuck Stephens			
1960-62 1962-64	Aster (Cat) Sizemore Dickie Cranwell			
1962-64	Jon Utin			
1965-67	Jack Simscak			
1971-72	Dave Strock			
1973-75	Wayne Latimer			
1976-78	Paul Engle			
1979-80	Dennis Laury			
1981-84	Don Wade			
1985	Tom Taricani			
1985-88	Chris Kinzer			
1989-91	Mickey Thomas			
1991-94	Ryan Williams			
1994-95	Atle Larsen			
1996-99	Shayne Graham	. 167-169	68-93	371
2000-03	Carter Warley	. 190-195	39-63	307
2004-06	Brandon Pace	. 136-140	58-68	310
2007	Jud Dunlevy	45-47	21-26	108
2008	Dustin Keys	32-34	23-29	101
2009	Matt Waldron			
2010	Chris Hazley			
2011-13	Cody Journell	. 101-106	44-58	233

CAREER PUNTING LEADERS

Name	Yrs. Kicked	No.	Yds.	Avg.
Nic Schmitt	2002-06	114	4862	42.6
Brent Bowden	2007-09	214	9022	42.2
George Roberts	1976-77	128	5345	41.8
Dave Smigelsky	1978-80	172	7065	41.1
Jimmy Kibble	1996-99	180	7372	41.0
Jack Williams	1951-53	157	6229	39.7
Vinnie Burns	2001-04	237	9387	39.6
Robbie Colley	1991-94	169	6676	39.5
Jack Simcsak	1968-70	210	8257	39.3
Andy Hromyak	1970-72	115	4513	39.2
David Cox	1982-85	173	6785	39.2
Bruce McDaniel	1972-75	171	6675	39.0
Bill Renner	1981-82	141	5492	39.0
Gene Fisher	1965-67	205	7840	38.2
(Minimum 100 punt	s)			



YEAR-BY-YEAR PUNTING LEADERS

Year	Player	No. Punts	Avg.	Year	Player	No. Punts	Avg.
1952	Jack Williams	66	40.7	1983	David Cox	61	41.0
1953	Jack Williams	30	40.9	1984	David Cox	56	41.9
1954	Tom Petty	40	35.6	1985	David Cox	55	34.9
1955	Bobby Wolfer	nden 29	39.9	1986	Tony Romero	47	36.0
1956	Bobby Wolfer	nden 30	37.3	1987	Tony Romero	51	37.9
1957	Bobby Conne	r 25	34.8	1988	Kelly Fitzgera	ld 39	36.7
1958	Carroll Dale	28	33.6	1989	Chris Baucia.	77	37.5
1959	Carroll Dale	36	32.8	1990	Chris Baucia.	66	38.5
1960	Terry Strock	47	37.2	1991	Jack Wiltshire	e 55	37.2
1961	Terry Strock	35	36.5	1992	Robbie Colley	y 57	38.1
1962	Jake Adams	25	38.8	1993	Robbie Colle	y 51	38.4
1963	Bob Schweick	ert 45	39.1	1994	Robbie Colley	y 57	42.1
1964	Bob Schweick	ert 42	37.7	1995	John Thomas	61	38.9
1965	Gene Fisher	49	40.6	1996	Jimmy Kibble	32	37.3
1966	Gene Fisher	68	37.9	1997	Jimmy Kibble	50	45.1
1967	Gene Fisher	88	37.1	1998	Jimmy Kibble	52	41.5
1968	Jack Simcsak.	82	38.7	1999	Jimmy Kibble	46	38.4
1969	Jack Simcsak.	66	41.2	2000	Robert Peasle	ee 44	35.3
1970	Jack Simcsak.	62	38.1	2001	Vinnie Burns	59	37.8
1971	Andy Hromya	k 57	39.3	2002	Vinnie Burns	64	40.5
1972	Andy Hromya	k 42	41.4	2003	Vinnie Burns	57	39.8
1973	Bruce McDan	iel 55	40.3	2004	Vinnie Burns	57	40.3
1974	Bruce McDan	iel 53	39.6	2005	Nic Schmitt	52	43.2
1975		iel 60		2006	Nic Schmitt	61	42.2
1976	George Rober	ts 68	41.5	2007		n 88	
1977	George Rober	ts 60	42.1	2008	Brent Bowde	n 69	40.4
1978	Dave Smigels	ку 58	41.0	2009	Brent Bowde	n 57	43.8
1979	Dave Smigels	ку 58	42.3	2010	Brian Saunde	rs 60	44.0
1980		ky 53		2011	Michael Bran	thover 25	36.6
1981		62		2012		79	
1982	Bill Renner	79	38.6	2013	A.J. Hughes	78	44.1

TEAM **DEFENSE**

GAME HIGHS & LOWS SINCE 1950

		OMA SHACE IS		
TOTAL DEFENSE		west	Most	
Plays	37	by Richmond, 1963	100	by Wm. & Mary, 1971
		West Virginia, 1966		Ohio,1971 &
				Syracuse, 2002
Yards Allowed	35	vs. Duke, 2005		vs. Alabama, 1973
TDs			11	by Alabama, 1973
RUSHING DEFENSE				
Rushing Attempts	16	by East Carolina, 2011	78	by Wake Forest, 1971
Yards Allowed	(-28)	vs. Tampa, 1967	748	vs. Alabama, 1973
		Arkansas St., 1997		
TDs			9	by Alabama, 1973
PASS DEFENSE				
Passing Attempts	2	by Clemson, 1956	67	by Clemson, 2007
Completions	0	six times	38	by Clemson, 2007
Yards Allowed	0	vs. Clemson, 1950	498	vs. Maryland, 1993
		West Virginia, 1957		
TDs			6	by Vanderbilt, 1982
PUNT RETURNS				
Returns	0	numerous times	9	by Syracuse, 1988
Yards Allowed	(-13)	vs. East Carolina, 2011	187	vs. Maryland, 1950
TDs			1	numerous times
KICKOFF RETURNS				
Returns	0	four times	9	several times
Yards Allowed	(-1)	vs. Wake Forest, 1979	226	vs. UNC, 2012
TDs			1	numerous times
FIRST DOWNS				
FDs Allowed	4	vs. Pennsylvania, 1955	34	vs. Wm. & Mary, 1971
Rushing FDs Allowed	0	vs. Maryland, 2008	26	vs. Alabama, 1973
Passing FDs Allowed	0	10 times	22	vs. East Carolina, 1992
FDs by Penalty	0	numerous times	6	by Villanova, 1970
FUMBLES				
Fumbles Caused			11	vs. Fla. State, 1958
Fumbles Recovered				several times

SEASON HIG	HS 8	LOWS SINCE 19	950	
TOTAL DEFENSE	Fe	west	Most	
Plays	552	in 1954 (9 games)	960	in 2007 (14 games)
		in 1955 (10 games)		
	691	in 1997 (11 games)		
Yards Allowed	1,973	in 1954 (9 games)	5,136	in 1973 (11 games)
		in 1957 (10 games)		
		in 1980 (11 games)		
Yards Per Game		in 1957 (10 games)	466.9	in 1973
	218.3	in 1980 (11 games)		
Yards Per Play		in 1966 (10 games)	6.3	in 1973
	3.34	in 1984 (11 games)		
RUSHING DEFENSE				
Rushing Attempts	363	in 1966 (10 games)	610	in 1973 (11 games)
	367	in 1983 (11 games)		
Yards Allowed		in 1982 (11 games)	3,453	in 1973
Yards Per Game		in 1982 (11 games)	313.9	in 1973
Yards Per Carry		in 1982 (11 games)	5.7	in 1973
TDs Rushing	2	in 1968 (10 games)	37	in 1973
		in 1982 (11 games)		
PASS DEFENSE				
Passing Attempts		in 1957 (10 games)	518	in 2007 (14 games)
		in 1952 (11 games)		
Completions		in 1957 (10 games)	277	in 2007 (14 games)
		in 1952 (11 games)		
Yards Allowed		in 1957 (10 games)	3,009	in 2003
		in 1952 (11 games)		
Yards Per Game		in 1957 (10 games)	251.0	in 1993 (11 games)
		in 1952 (11 games)		
Yards Per Attempt		in 1957 (10 games)	8.3	in 1973 (11 games)
		in 2001 (11 games)		
Yards Per Completion		in 1962 (10 games)	16.0	in 1973
		in 2006 (13 games)		
TDs Passing		in 1963 (10 games)	19	in 2003 & 2010
	6	in 1975 & 1983 (11 games);		
		2006 (13 games)		
Completion Pct.		in 1957 (10 games)	60.2	in 2003 (13 games)
	43.0	in 1980 (11 games)		
SCORING DEFENSE				
Points Allowed		in 1954 (9 games)		in 1950 (10 games)
		in 1966 (10 games)	380	in 1973 (11 games)
		in 1983 (11 games)		
Points Per Game	8.27	in 1983		in 1950 (10 games)
				in 1973 (11 games)
TDs	11	in 1954 (9 games)	52	in 1973
		in 1966 (10 games)		
		in 1980, 1982 & 1983 (11 ga	mes)	

TACKLING RECORDS SINCE 1974

MOST TACKI	.ES		
Game:	30	lb Rick Razzano vs. Kentucky	1977
Season:	177	lb Rick Razzano	1975
		dt Scott Hill	1987
Career:	634	lb Rick Razzano	1974-77
MOST UNAS	SISTED TA	ACKLES	
Game:	21	lb Rick Razzano vs. Richmond	1975
Season:	102	lb Rick Razzano	1975
Career:	368	lb Rick Razzano	1974-77
MOST ASSIS	TED TACK	KLES	
Game:	15	lb Ashley Lee vs. Richmond	1981
		lb Mike Johnson vs. Miami (Fla.)	1982
Season:	110	dt Scott Hill	1987
Career:	266	lb Rick Razzano	1974-77
MOST QUAR	TERBACK	SACKS	
Game:	4	dt Bruce Smith vs. Duke	1983
		dt Bruce Smith vs. Wm. & Mary	1984
		de Morgan Roane vs. Wm. & Mary	1985
Season:	22	dt Bruce Smith	1983
Career:	46	dt Bruce Smith	1981-84
MOST TACKI	ES FOR I	LOSS (INCLUDES SACKS)	
Season:	31	dt Bruce Smith	1983
Career:	71	dt Bruce Smith	1981-84

YEAR-BY-YEAR LEADERS

	,		
1974	lb Rick Razzano165	1994	lb George DelRicco130
1975	lb Rick Razzano177	1995	lb George DelRicco137
1976	lb Rick Razzano140	1996	olb Brandon Semones88
1977	lb Rick Razzano152	1997	ilb Steve Tate104
1978	lb Chip Keatley102	1998	ilb Jamel Smith99
1979	lb Chris Cosh86	1999	ilb Jamel Smith89
1980	lb Ashley Lee95	2000	ilb Ben Taylor103
1981	lb Ashley Lee146	2001	ilb Ben Taylor121
1982	lb Mike Johnson148	2002	ilb Mikal Baaqee112
1983	lb Mike Johnson135	2003	rov Michael Crawford131
1984	lb Vince Daniels113	2004	ilb Mikal Baaqee71
1985	lb Paul Nelson103	2005	ilb Vince Hall112
1986	lb Paul Nelson104	2006	ilb Vince Hall128
1987	dt Scott Hill177	2007	ilb Xavier Adibi115
1988	dt Horacio Moronta81	2008	ilb Purnell Sturdivant99
1989	ilb Bobby Martin79	2009	olb Cody Grimm106
1990	olb Archie Hopkins89	2010	ilb Bruce Taylor91
1991	de Wooster Pack70	2011	fs Antone Exum89
1992	olb P.J. Preston89	2012	ilb Jack Tyler119
1992	ilb Melendez Byrd89	2013	ilb Jack Tyler100
1993	lb Ken Brown113		

PUNT RETURNS	(*DOES N	OT INCUDE BLOCKED P	UNTS)	
Returns Allowed	9	in 1999 (11 games)	44	in 1966 (10 games)
			40	in 1970 & 1988
				(11 games)
Yards Allowed		in 1999 (11 games)		in 1952 (11 games)
Yards Per Return	2.4	in 1986 (11 games)		in 1974 (11 games)
TD Returns			2	in 1970 (11 games)*
				in 2008 (14 games)*
				in 2013 (13 games)
KICKOFF RETURN	IS			
Returns Allowed		in 1961 (9 games)	63	in 2007 (14 games)
		in 1968 (10 games)		in 2009 (13 games)
		in 1978 (11 games)		
Yards Allowed		in 1961 (9 games)	1,461	in 2010 (14 games)
		in 1953 (10 games)		
		in 1975 (11 games)		
Yards Per Return	15.3	in 1980 (11 games)		in 1968 (10 games)
				in 1970 (11 games)
TD Returns			1	numerous seasons
FIRST DOWNS				
FDs Allowed	111	in 1955 (10 games)	252	in 1971 (11 games)
	143	in 1980 (11 games)		
Rushing FDs Allow	ed 40	in 1967 (10 games)	151	in 1973 (11 games)
		in 1982 (11 games)		
Passing FDs Allowe	ed 20	in 1957 (10 games)	138	in 2007 (14 games)
		in 1952 (11 games)		
FDs by Penalty	2	in 1952 (11 games)	27	in 2012 (13 games)
FUMBLES				
Opp. Fumbles	14	in 1992, 1997, 2000, 2010	48	in 1975 (11 games)
Fumbles Recovere	d 6	in 2000 (11 games)	29	in 1972 (11 games)

^{*}Does not include blocked punts.

hokiesports.com 117

INDIVIDUAL RECORDS

HIGHEST TOTAL OFFENSI	E GAMES (BY TECH)
	Don Strock vs. Houston197
	Bryan Randall vs. Syracuse200
	Logan Thomas vs. Boston College201
	Logan Thomas vs. Miami
	Bryan Randall vs. California200
	Don Strock vs. Ohio U
	Don Strock vs. Wake Forest
HIGHEST TOTAL OFFER	NSE GAMES (BY OPPONENT)
516 (498 pass, 18 rush)	Scott Milanovich of Maryland199
445 (448 pass, -3 rush)	Glenn Foley of Boston College199
428 (394 pass, 34 rush)	Todd Ellis of South Carolina198
396 (362 pass, 34 rush)	Russell Wilson, NC State201
392 (406 pass, -14 rush)	Byron Leftwich of Marshall200
HIGHEST PASSING GAMES	S (BY TECH)
527 (34 of 53)	Don Strock vs. Houston
504 (23 of 35)	Bryan Randall vs. Syracuse
398 (24 of 34)	Bryan Randall vs. California200
391 (24 of 41)	Logan Thomas vs. Boston College201
	Don Strock vs. Wake Forest
	Don Strock vs. Ohio U
HIGHEST PASSING GAMES	
	Scott Milanovich of Maryland199
'	Glenn Foley of Boston College
	David Priestley of Pittsburgh199
	Byron Leftwich of Marshall200.
,	•
403 (24 01 40)	Troy Nunes of Syracuse200.
MOST PASSING ATTEMPT	S (BY TECH)
	Sean Glennon vs. Georgia Tech
,	Marcus Vick vs. Florida State200
	Will Furrer vs. Oklahoma
	Logan Thomas vs. North Carolina201
48 (22 for 276)	Don Strock vs. Florida State
53 (28 for 312) 53 (22 for 272) 52 (27 for 302) 52 (29 for 498)	Dean May of Louisville
52 (25 for 285)	
	Matt Ryan of Boston College200 Matt Ryan of Boston College200
52 (33 for 305)	Matt Ryan of Boston College200 Matt Ryan of Boston College200
52 (33 for 305) MOST PASSING COMPLET	Matt Ryan of Boston College200Matt Ryan of Boston College200 'IONS (BY TECH)
52 (33 for 305) MOST PASSING COMPLET 34 (of 53, 527 yards)	Matt Ryan of Boston College
52 (33 for 305) MOST PASSING COMPLET 34 (of 53, 527 yards)	
52 (33 for 305)	
52 (33 for 305)	Matt Ryan of Boston College
52 (33 for 305)	Matt Ryan of Boston College
52 (33 for 305)	Matt Ryan of Boston College
52 (33 for 305)	Matt Ryan of Boston College
52 (33 for 305)	Matt Ryan of Boston College
52 (33 for 305)	Matt Ryan of Boston College
52 (33 for 305)	Matt Ryan of Boston College
52 (33 for 305)	Matt Ryan of Boston College
52 (33 for 305)	Matt Ryan of Boston College
52 (33 for 305)	Matt Ryan of Boston College
52 (33 for 305)	Matt Ryan of Boston College
52 (33 for 305)	Matt Ryan of Boston College
52 (33 for 305)	Matt Ryan of Boston College
52 (33 for 305)	Matt Ryan of Boston College
52 (33 for 305)	Matt Ryan of Boston College
52 (33 for 305)	Matt Ryan of Boston College
52 (33 for 305)	Matt Ryan of Boston College
52 (33 for 305)	Matt Ryan of Boston College
52 (33 for 305)	Matt Ryan of Boston College
52 (33 for 305)	Matt Ryan of Boston College
52 (33 for 305)	Matt Ryan of Boston College
52 (33 for 305)	Matt Ryan of Boston College
52 (33 for 305)	Matt Ryan of Boston College
52 (33 for 305)	Matt Ryan of Boston College
52 (33 for 305)	Matt Ryan of Boston College
52 (33 for 305)	Matt Ryan of Boston College
52 (33 for 305)	Matt Ryan of Boston College

	Barry Redden of Richmond	
205 (39)	Willis McGahee of Miami	2002
MOST RUSHING ATTEMPTS (BY TECH)	
42 (179 vards)	Cyrus Lawrence vs. Memphis St	1981
	Cyrus Lawrence vs. Virginia	
	Cyrus Lawrence vs. Virginia	
, ,	,	
	Kevin Jones vs. Virginia	
37 (203)	Branden Ore vs. Clemson	2006
MOST RUSHING ATTEMPTS (BY OPPONENT)	
48 (233 vards)	Barry Redden of Richmond	1980
	Paul Palmer of Temple	
	Willis McGahee of Miami	
	Derrick Knight of Boston College	
34 (149)	Larry Russell of Wake Forest	1971
34 (124)	Clinton Portis of Miami	2001
MOST POINTS SCORED (BY T	ECH)	
	Tommy Francisco vs. VMI	1066
	Lee Suggs vs. UCF	
	George Constantinides vs. UR	
24 (4 TDs)	Terry Smoot vs. VMI	1969
24 (4 TDs)	Kenny Lewis vs. Tulsa	1978
24 (4 TDs)	Cyrus Lawrence vs. Wm. & Mary	1982
	Tommy Edwards vs. Pittsburgh	
	Lee Suggs vs. Rutgers	
	Lee Suggs vs. Virginia	
	Ernest Wilford vs. Syracuse	
24 (4 TDs)	Kevin Jones vs. Pittsburgh	2003
24 (4 TDs)	Ryan Williams vs. NC State	2009
	Ryan Williams vs. Virginia	
	Trey Edmunds vs. Miami	
24 (4 103)	ITEY LUITUTUS VS. IVIIAITIT	2013
MOST DOWNER COORED (DV	ADDONESIES	
MOST POINTS SCORED (BY C		
36 (6 TDs)	Willis McGahee of Miami	2002
26 (4 TDs, 2 PATs)	Jim Bakhtiar of Virginia	1957
		1050
24 (3 TDs, 6 PATs)	Dickie Lewis of Wm. & Mary	1950
	Dickie Lewis of Wm. & Mary	
24 (4 TDs)	Marvin Allen of Tulane	1987
24 (4 TDs) 24 (4 TDs)	Marvin Allen of Tulane	1987 1990
24 (4 TDs) 24 (4 TDs)	Marvin Allen of Tulane	1987 1990
24 (4 TDs)	Marvin Allen of Tulane	1987 1990
24 (4 TDs) 24 (4 TDs)	Marvin Allen of Tulane	1987 1990
24 (4 TDs)	Marvin Allen of Tulane	1987 1990 1992
24 (4 TDs)	Marvin Allen of Tulane	1987 1990 1992
24 (4 TDs)	Marvin Allen of Tulane	1987 1990 1992 1985
24 (4 TDs)	Marvin Allen of Tulane	1987 1990 1992 1985 1990 1979
24 (4 TDs)	Marvin Allen of Tulane	1987 1990 1992 1985 1990 1979 2011
24 (4 TDs)	Marvin Allen of Tulane	1987 1990 1985 1985 1979 1979
24 (4 TDs)	Marvin Allen of Tulane	1987 1990 1985 1985 1979 1979
24 (4 TDs)	Marvin Allen of Tulane	1987 1990 1985 1985 1979 1979
24 (4 TDs)		1987 1990 1985 1985 1979 1979
24 (4 TDs)		1987199019921985197920111972
24 (4 TDs)	Marvin Allen of Tulane	198719901992198519901979201119722003
24 (4 TDs)		19871990199219851990197920112003
24 (4 TDs)		198719901992198519901979201119722003199019661999
24 (4 TDs)		19871990199219851990197920111972200319901990199019901990
24 (4 TDs) 24 (4 TDs) 24 (4 TDs) 24 (4 TDs) MOST RECEPTIONS (BY TECH 13 (133 yards)		198719901992199219851990197920111972200319901990196619992003
24 (4 TDs) 24 (4 TDs) 24 (4 TDs) 24 (4 TDs) MOST RECEPTIONS (BY TECH 13 (133 yards)		198719901992199219851990197920111972200319901990196619992003
24 (4 TDs)		
24 (4 TDs)		
24 (4 TDs) 24 (4 TDs) 24 (4 TDs) 24 (4 TDs) MOST RECEPTIONS (BY TECH 13 (133 yards) 13 (170) 10 (106) 10 (106) 9 (213) 9 (96) MOST RECEPTIONS (BY OPPO 14 (106 yards) 13 (138) 13 (215) 13 (145) 13 (92) 12 (125) 12 (188)		
24 (4 TDs)		1987199019921992199019792011200319901966199920071969
24 (4 TDs) 24 (4 TDs) 24 (4 TDs) 24 (4 TDs) MOST RECEPTIONS (BY TECH 13 (133 yards) 10 (106) 10 (106) 9 (213) 9 (96) MOST RECEPTIONS (BY OPPO 14 (106 yards) 13 (138) 13 (215) 13 (145) 13 (92) 12 (125) 12 (188) MOST RECEIVING YARDAGE 279 (8 receptions)		
24 (4 TDs) 24 (4 TDs) 24 (4 TDs) 24 (4 TDs) MOST RECEPTIONS (BY TECH 13 (133 yards). 10 (106) 10 (106) 9 (213) 9 (96) MOST RECEPTIONS (BY OPPO 14 (106 yards). 13 (138) 13 (215) 13 (145) 13 (92) 12 (125) 12 (188) MOST RECEIVING YARDAGE 279 (8 receptions) 213 (9)		
24 (4 TDs)		
24 (4 TDs)		
24 (4 TDs) 24 (4 TDs) 24 (4 TDs) 24 (4 TDs) MOST RECEPTIONS (BY TECH 13 (133 yards)		
24 (4 TDs) 24 (4 TDs) 24 (4 TDs) 24 (4 TDs) MOST RECEPTIONS (BY TECH 13 (133 yards) 13 (170) 10 (106) 10 (106) 9 (213) 9 (96) MOST RECEPTIONS (BY OPPO 14 (106 yards) 13 (138) 13 (215) 13 (145) 13 (92) 12 (125) 12 (188) MOST RECEIVING YARDAGE 279 (8 receptions) 213 (9) 194 (8) 172 (5) 171 (5)		
24 (4 TDs) 24 (4 TDs) 24 (4 TDs) 24 (4 TDs) MOST RECEPTIONS (BY TECH 13 (133 yards) 13 (170) 10 (106) 10 (106) 9 (213) 9 (96) MOST RECEPTIONS (BY OPPO 14 (106 yards) 13 (138) 13 (215) 13 (145) 13 (92) 12 (125) 12 (188) MOST RECEIVING YARDAGE 279 (8 receptions) 213 (9) 194 (8) 172 (5) 171 (5) 171 (6)		
24 (4 TDs) 24 (4 TDs) 24 (4 TDs) 24 (4 TDs) MOST RECEPTIONS (BY TECH 13 (133 yards) 13 (170) 10 (106) 10 (106) 9 (213) 9 (96) MOST RECEPTIONS (BY OPPO 14 (106 yards) 13 (138) 13 (215) 13 (145) 13 (92) 12 (125) 12 (188) MOST RECEIVING YARDAGE 279 (8 receptions) 213 (9) 194 (8) 172 (5) 171 (5) 171 (6)		
24 (4 TDs) 24 (4 TDs) 24 (4 TDs) 24 (4 TDs) MOST RECEPTIONS (BY TECH 13 (133 yards) 10 (106) 10 (106) 9 (213) 9 (96) MOST RECEPTIONS (BY OPPO 14 (106 yards) 13 (138) 13 (215) 13 (145) 13 (92) 12 (125) 12 (188) MOST RECEIVING YARDAGE 279 (8 receptions) 213 (9) 194 (8) 172 (5) 171 (6) 170 (13)		
24 (4 TDs) 24 (4 TDs) 24 (4 TDs) 24 (4 TDs) MOST RECEPTIONS (BY TECH 13 (133 yards)		
24 (4 TDs) 24 (4 TDs) 24 (4 TDs) 24 (4 TDs) MOST RECEPTIONS (BY TECH 13 (133 yards)		
24 (4 TDs) 24 (4 TDs) 24 (4 TDs) 24 (4 TDs) MOST RECEPTIONS (BY TECH 13 (133 yards)		
24 (4 TDs) 24 (4 TDs) 24 (4 TDs) 24 (4 TDs) MOST RECEPTIONS (BY TECH 13 (133 yards) 13 (170) 10 (106) 10 (106) 9 (213) 9 (96) MOST RECEPTIONS (BY OPPO 14 (106 yards) 13 (138) 13 (215) 13 (145) 13 (192) 12 (125) 12 (188) MOST RECEIVING YARDAGE 279 (8 receptions) 213 (9) 171 (5) 171 (6) 170 (13) MOST RECEIVING YARDAGE 229 (8 receptions) 229 (8 receptions) 229 (9		
24 (4 TDs) 24 (4 TDs) 24 (4 TDs) 24 (4 TDs) MOST RECEPTIONS (BY TECH 13 (133 yards) 13 (170) 10 (106) 9 (213) 9 (96) MOST RECEPTIONS (BY OPPO 14 (106 yards) 13 (138) 13 (215) 13 (145) 13 (92) 12 (125) 12 (188) MOST RECEIVING YARDAGE 279 (8 receptions) 213 (9) 194 (8) 172 (5) 171 (6) 170 (13) MOST RECEIVING YARDAGE 229 (8 receptions) 229 (9) 215 (13)		
24 (4 TDs) 24 (4 TDs) 24 (4 TDs) 24 (4 TDs) MOST RECEPTIONS (BY TECH 13 (133 yards) 13 (170) 10 (106) 10 (106) 9 (213) 9 (96) MOST RECEPTIONS (BY OPPO 14 (106 yards) 13 (138) 13 (215) 13 (145) 13 (92) 12 (125) 12 (188) MOST RECEIVING YARDAGE 279 (8 receptions) 213 (9) 194 (8) 172 (5) 171 (6) 170 (13) MOST RECEIVING YARDAGE 229 (8 receptions) 229 (9) 215 (13) 193 (6)		
24 (4 TDs) 24 (4 TDs) 24 (4 TDs) 24 (4 TDs) MOST RECEPTIONS (BY TECH 13 (133 yards) 13 (170) 10 (106)		
24 (4 TDs) 24 (4 TDs) 24 (4 TDs) 24 (4 TDs) MOST RECEPTIONS (BY TECH 13 (133 yards) 13 (170) 10 (106) 9 (213)		

TEAM RECORDS

TOTAL		
	OFFENSE (BY TECH)	
675	vs. Pittsburgh	
641	vs. Maryland	
638	vs. Akron	
617 606	vs. William & Maryvs. Connecticut	
605	vs. Wake Forest	-, , -
605	vs. Marshall	
605	vs. Houston	
		10,7,72
TOTAL	OFFENSE (BY OPPONENT)	
833	Alabama	10/27/73
649	Maryland	
646	Houston	
617	Boston College	
608	Florida State	
606	Rutgers	10/31/92
TOTAL	PLAYS (BY TECH)	
98	vs. Cincinnati	8/31/85
96	vs. Wake Forest	11/22/75
95	vs. Virginia	11/24/12
95	vs. South Carolina	11/11/72
94	vs. Richmond	10/26/74
94	vs. Houston	10/7/72
94	vs. N.C. State	9/29/56
TOTAL	PLAYS (BY OPPONENT)	
101AL 100	Syracuse	11/0/02
100	Ohio	
100	William & Mary	-, -,
98	Cincinnati	
93	South Carolina	
92	Alabama	
	IG ATTEMPTS (BY TECH)	
87	vs. Wake Forest	
87	vs. South Carolina	
86	vs. Richmond	
85	vs. N.C. State	
81	vs. Virginia	10/2//56
RUSHIN	IG ATTEMPTS (BY OPPONEN	T)
78	Wake Forest	
77	Kentucky	
77	Alabama	
77 74	Alabama Kentucky	11/18/72
		11/18/72 9/13/75
74	Kentucky	11/18/72 9/13/75 9/21/74
74 73 73	Kentucky	11/18/72 9/13/75 9/21/74
74 73 73 RUSHIN	KentuckySMUOklahoma StateOklahoma State	11/18/72 9/13/75 9/21/74 10/14/72
74 73 73 RUSHIN 500	KentuckySMU OKlahoma State	11/18/72 9/13/75 9/21/74 10/14/72
74 73 73 RUSHIN 500 469	Kentucky	11/18/72 9/13/75 9/21/74 10/14/72 9/11/93 11/15/69
74 73 73 RUSHIN 500 469 467	Kentucky	11/18/72 9/13/75 9/21/74 10/14/72 9/11/93 11/15/69 10/12/85
74 73 73 RUSHIN 500 469 467 453	Kentucky	11/18/72 9/13/75 9/21/74 10/14/72 9/11/93 11/15/69 10/12/85 10/14/95
74 73 73 RUSHIN 500 469 467	Kentucky	11/18/72 9/13/75 9/21/74 10/14/72 9/11/93 11/15/69 10/12/85 10/14/95
74 73 73 RUSHIN 500 469 467 453 451	Kentucky	11/18/72 9/13/75 9/21/74 10/14/72 9/11/93 11/15/69 10/12/85 10/14/95
74 73 73 RUSHIN 500 469 467 453 451 RUSHIN 748	Kentucky	11/18/72 9/13/75 9/21/74 10/14/72 9/11/93 11/15/69 10/12/85 10/29/83
74 73 73 RUSHIN 500 469 467 453 451 RUSHIN 748 577	Kentucky	11/18/72 9/13/75 9/21/74 10/14/72 9/11/93 11/15/69 10/12/85 10/29/83 10/27/73 12/2/50
74 73 73 RUSHIN 500 469 467 453 451 RUSHIN 748 577 500	Kentucky	11/18/72 9/13/75 9/21/74 10/14/72 9/11/93 11/15/69 10/12/85 10/29/83 10/27/73 12/2/50 9/29/73
74 73 73 RUSHIN 500 469 467 453 451 RUSHIN 748 577 500 461	Kentucky SMU Oklahoma State IG YARDS (BY TECH) vs. Pittsburgh vs. Duke vs. William & Mary vs. William & Mary vs. William & Mary lG YARDS (BY OPPONENT) Alabama Maryland SMU Alabama	11/18/72 9/13/75 9/21/74 10/14/72 9/11/93 11/15/69 10/12/85 10/12/83 10/29/83 10/27/73 12/2/50 9/29/73 11/18/72
74 73 73 RUSHIN 500 469 467 453 451 RUSHIN 748 577 500	Kentucky	11/18/72 9/13/75 9/21/74 10/14/72 9/11/93 11/15/69 10/12/85 10/12/83 10/29/83 10/27/73 12/2/50 9/29/73 11/18/72
74 73 73 RUSHIN 500 469 467 453 451 RUSHIN 748 577 500 461 457	Kentucky	11/18/72 9/13/75 9/21/74 10/14/72 9/11/93 11/15/69 10/12/85 10/29/83 10/27/73 12/2/50 9/29/73 11/18/72 11/13/71
74 73 73 RUSHIN 500 469 467 453 451 RUSHIN 748 577 500 461 457	Kentucky SMU Oklahoma State IG YARDS (BY TECH) vs. Pittsburgh vs. Duke vs. William & Mary vs. William & Mary vs. William & Mary lG YARDS (BY OPPONENT) Alabama Maryland SMU Alabama	11/18/72 9/13/75 9/21/74 9/21/74 10/14/72 9/11/93 11/15/69 10/12/85 10/29/83 10/27/73 12/2/50 9/29/73 11/18/72 11/13/71
74 73 73 RUSHIN 500 469 467 453 451 RUSHIN 748 577 500 461 457	Kentucky	11/18/72 9/13/75 9/21/74 9/21/74 10/14/72 9/11/93 11/15/69 10/12/85 10/29/83 10/27/73 12/2/50 9/29/73 11/13/71) 10/14/95
74 73 73 RUSHIN 500 469 467 453 451 RUSHIN 748 577 500 461 457 RUSHIN 8	Kentucky SMU Oklahoma State IG YARDS (BY TECH) vs. Pittsburgh vs. Duke vs. William & Mary vs. Akron vs. William & Mary IG YARDS (BY OPPONENT) Alabama Maryland SMU Alabama Houston IG TOUCHDOWNS (BY TECH vs. Akron	11/18/72 9/13/75 9/21/74 9/21/74 10/14/72 9/11/93 11/15/69 10/12/85 10/29/83 10/27/73 12/2/50 9/29/73 11/18/72 11/13/71) 10/14/95 10/14/95 10/14/95 11/24/66
74 73 73 RUSHIN 500 469 467 453 451 RUSHIN 748 577 500 461 457 RUSHIN 8	Kentucky	11/18/72 9/13/75 9/21/74 9/21/74 10/14/72 9/11/93 11/15/69 10/12/85 10/29/83 10/29/83 12/2/50 9/29/73 11/13/71) 10/14/95 10/14/95 11/24/66 9/11/93
74 73 73 RUSHIN 500 469 467 453 451 RUSHIN 748 577 5000 461 457 RUSHIN 8 7	Kentucky SMU Oklahoma State IG YARDS (BY TECH) vs. Pittsburgh vs. Duke vs. William & Mary vs. William & Mary vs. William & Mary IG YARDS (BY OPPONENT) Alabama Maryland SMU Alabama Houston IG TOUCHDOWNS (BY TECH vs. Akron vs. VMI Pittsburgh	11/18/72 9/13/75 9/21/74 9/21/74 10/14/72 9/11/93 11/15/69 10/12/85 10/29/83 10/29/83 12/2/50 9/29/73 11/13/71) 10/14/95 10/14/95 11/24/66 9/11/93
74 73 73 RUSHIN 500 469 467 453 451 RUSHIN 748 577 5000 461 457 RUSHIN 8 7	Kentucky SMU Oklahoma State IG YARDS (BY TECH) vs. Pittsburgh vs. Duke vs. William & Mary vs. Akron vs. William & Mary IG YARDS (BY OPPONENT) Alabama Maryland SMU Alabama Houston IG TOUCHDOWNS (BY TECH vs. Akron vs. VMI Pittsburgh on 11 occasions (most recent: vs. Virginia 11/28/09) on 14 occasions	11/18/72 9/13/75 9/21/74 9/21/74 10/14/72 9/11/93 11/15/69 10/12/85 10/29/83 10/29/83 12/2/50 9/29/73 11/13/71) 10/14/95 10/14/95 11/24/66 9/11/93
74 73 73 RUSHIN 500 469 467 453 451 RUSHIN 748 577 500 461 457 RUSHIN 8 7	Kentucky	11/18/72 9/13/75 9/21/74 9/21/74 10/14/72 9/11/93 11/15/69 10/12/85 10/29/83 10/29/83 12/2/50 9/29/73 11/13/71) 10/14/95 10/14/95 11/24/66 9/11/93
74 73 73 RUSHIN 500 469 467 453 451 RUSHIN 748 577 500 461 457 RUSHIN 8 7	Kentucky SMU Oklahoma State IG YARDS (BY TECH) vs. Pittsburgh vs. Duke vs. William & Mary vs. William & Mary vs. William & Mary IG YARDS (BY OPPONENT) Alabama Maryland SMU Alabama Houston IG TOUCHDOWNS (BY TECH vs. Akron vs. VMI Pittsburgh on 11 occasions (most recent: vs. Virginia 11/28/09) on 14 occasions (most recent: vs. JMU 9/6/03)	11/18/72 9/13/75 9/21/74 9/21/74 10/14/72 9/11/93 11/15/69 10/12/85 10/29/83 10/27/73 12/2/50 9/29/73 11/18/72 11/13/71) 10/14/95 10/14/95 11/24/66 9/11/93
74 73 73 RUSHIN 500 469 467 453 451 RUSHIN 748 577 500 461 457 RUSHIN 8 7 6 5	Kentucky	11/18/72 9/13/75 9/21/74 9/21/74 10/14/72 9/11/93 11/15/69 10/12/85 10/29/83 10/27/73 12/2/50 9/29/73 11/18/72 11/13/71) 10/14/95 11/24/66 9/11/93
74 73 73 RUSHIN 500 469 467 453 451 RUSHIN 748 577 500 461 457 RUSHIN 8 7 6 5 RUSHIN 9	Kentucky	11/18/72 9/13/75 9/21/74 9/21/74 10/14/72 9/11/93 11/15/69 10/12/85 10/14/95 10/29/83 10/27/73 12/2/50 9/29/73 11/13/71) 10/14/95 11/24/66 9/11/93
74 73 73 73 RUSHIN 500 469 467 453 451 RUSHIN 8 7 8 7 6 5 5 RUSHIN 8 7	Kentucky	11/18/72 9/13/75 9/21/74 9/21/74 10/14/72 9/11/93 11/15/69 10/12/85 10/29/83 10/27/73 12/2/50 9/29/73 11/13/71) 10/14/95 11/24/66 9/11/93
74 73 73 RUSHIN 500 469 467 453 451 RUSHIN 748 577 66 55 RUSHIN 9 8 6	Kentucky	11/18/72 9/13/75 9/21/74 9/21/74 10/14/72 9/11/93 11/15/69 10/12/85 10/29/83 10/29/83 12/2/50 9/29/73 11/13/71 10/14/95 11/13/71 10/14/95 11/24/66 9/11/93
74 73 73 RUSHIN 500 469 467 453 451 RUSHIN 748 577 500 461 457 RUSHIN 8 7 6 5 RUSHIN 9 8 6 6 6	Kentucky	11/18/72 9/13/75 9/21/74 9/11/93 11/15/69 10/12/85 10/29/83 10/27/73 12/2/50 10/14/95 11/13/71 10/14/95 11/24/66 9/11/93 12/2/50 12/2/50 12/2/50 12/2/50 12/2/50 12/2/50 12/2/50 12/7/02 11/18/72
74 73 73 RUSHIN 500 469 467 453 451 RUSHIN 748 577 66 55 RUSHIN 9 8 6	Kentucky	11/18/72 9/13/75 9/21/74 9/11/93 11/15/69 10/12/85 10/29/83 10/27/73 12/2/50 10/14/95 11/13/71 10/14/95 11/24/66 9/11/93 12/2/50 12/2/50 12/2/50 12/2/50 12/2/50 12/2/50 12/2/50 12/7/02 11/18/72

PASSIN	G ATTEMPTS (BY TECH)		RUSHING
54	vs. Georgia Tech	9/30/06	25
53	vs. Houston	10/7/72	24
52	vs. Florida State	12/3/05	23
51	vs. Cincinnati	8/31/85	23
50	vs. Oklahoma	9/28/91	23
49	vs. North Carolina	10/6/12	511611111
49	vs. South Carolina	11/11/72	RUSHING
			26
	G ATTEMPTS (BY OPPONEN		23
67	Clemson	-, -, -	23
58	East Carolina		22
57	Maryland		PASSING
57	Appalachian State Marshall		23
56 56		-, , -	22
56	Appalachian StateFlorida State		19
30	FIOI lua State	10/29/00	18
PASSIN	G COMPLETIONS (BY TECH))	
34	vs. Houston		PASSING
31	vs. South Carolina		22
29	vs. UCF		21
28	vs. Southern Miss		21
27	vs. Georgia Tech		20
27	vs. Oklahoma		
		-, -,-	KICKOFF
PASSIN	G COMPLETIONS (BY OPPO	NENT)	245
38	Clemson	10/6/07	243
36	Marshall		240
34	East Carolina	9/12/92	214
34	William & Mary	9/25/82	213
33	Boston College	12/1/07	211
32	Virginia	11/29/03	206
DACCIN	IC VARRE (BY TECH)		KICKOFF
	G YARDS (BY TECH)	40/7/72	226
527 504	vs. Houstonvs. Syracuse		208
413	vs. South Carolina		205
413	vs. Wake Forest		205
398	vs. California		203
390 391	vs. Boston College		203
380	vs. UCF		
300	VS. UCF	6/31/03	PUNT RE
DASSIN	G YARDS (BY OPPONENT)		164
498	Maryland	9/25/93	155
448	Boston College		154
442	Marshall		152
427	Pittsburgh		141
426	East Carolina		
408	Florida State		PUNT RE
403	Syracuse		187
403	37146436	11/3/02	171
PASSIN	G TOUCHDOWNS (BY TECH)	155
5	vs. Syracuse	11/9/02	127
5	vs. Temple	10/16/93	122
4	on 11 occasions		INTERCE
	(most recent: vs. Appalachian St. 9	9/3/11)	INTERCE
			6
PASSIN	G TOUCHDOWNS (BY OPPO		6
6	Vanderbilt		5
5	Rutgers		
5	Florida State	11/11/67	
4	on 10 occasions		INTERCE
	(most recent: Stanford 1/3/11)		7
TOTAL	EIDST DOWNS (BY TECH)		5
36	FIRST DOWNS (BY TECH)	g /21 /n2	
36 35	vs. UCFvs. Wake Forest		
35 34		-, -, -	INTERCE
	vs. Akron		182
31 30	vs. Pittsburghvs. Virginia		169
30	vs. Virginia vs. Houston		152
30	vs. Pittsburgh		151
30	vs. i ittsbuigii	10/20/00	148
TOTAL	FIRST DOWNS (BY OPPONE	NT)	INTERCE
34	William & Mary	10/16/71	(BY OPP
32	Rutgers	10/31/92	132

East Carolina 9/12/92

DUSHIN	G FIRST DOWNS (BY TECH)	
25	vs. South Carolina	10/12/74
24	vs. N.C. State	
23	vs. Pittsburgh	
23	vs. Wake Forest	
23	vs. VMI	
B. 161		
	G FIRST DOWNS (BY OPPON	
26 23	Alabama	
23	Alabama Wake Forest	
23	Kentucky	
22	Rentucky	3/13/73
	G FIRST DOWNS (BY TECH)	
23	vs. UCF	
22	vs. Houston	
19	vs. Wake Forest	
18	vs. South Carolina	11/11/72
PASSING	G FIRST DOWNS (BY OPPONE	ENT)
22	East Carolina	
21	Marshall	
21	Cincinnati	9/6/86
20	William & Mary	10/16/71
1/10//05		
245	F RETURN YARDAGE (BY TEC	
245	vs. South Carolinavs. Alabama	
243	vs. Alabama	
214	vs. Clemson	
214	vs. Alabama	
211	vs. NC State	
206	vs. Maryland	
	•	
	F RETURN YARDAGE (BY OPF North Carolina	
226 208	Miami	
208	Florida State	
205	Houston	
203	VMI	
203	Richmond	
DUNT D	ETUDNI VADDACE (BY TECH)	
164	ETURN YARDAGE (BY TECH) vs. Pittsburgh	10/22/04
155	vs. Syracuse	
154	vs. Richmond	
152	vs. West Virginia	
141	vs. Duke	
		, ,
	ETURN YARDAGE (BY OPPON	
187	Maryland	
171	Florida State	
155	N.C. State Kentucky	
127 122		, , -
122	Southern Mississippi	3/1//00
	EPTIONS (BY TECH)	
6	vs. Rutgers	
6	vs. Rutgers	
6	vs. Florida State	11/2/68
5	on nine occasions (most recent: vs. Georgia Tech 11/1)	(07)
	(most recent. vs. deorgia recii 11/1,	/0/)
	EPTIONS (BY OPPONENT)	
7	Florida State	10/10/59
5	on nine occasions	
	(most recent: Virginia 11/19/94)	
INTERC	EPTION RETURN YARDAGE (E	BY TECH)
182	vs. Vanderbilt	
169	vs. Rutgers	
152	vs. Miami	
151	vs. William & Mary	
148	vs. Waynesburg	11/13/54
INTERC	EPTION RETURN YARDAGE	
	PONENT)	
132	Clemson	
128	Quantico	9/30/50

Virginia......11/10/79

SEASON RECORDS

TOT	AL OFFENSE			11	tb Terry Smoot, 1969	28	in 1993	PASS	RECEPTIONS	
Individu		Team		11	qb Bruce Arians, 1974	27	in 1983	Individua		
3500	qb Logan Thomas, 2012		in 2011	11	tb Dwayne Thomas, 1993	27	in 1996	61	se Jarrett Boykin	2011
3482	qb Logan Thomas, 2011	5632	in 2010	11	tb Cedric Humes, 2005				fl Danny Coale	
3402	qb Tyrod Taylor, 2010	5223	in 2003	11	tb Darren Evans, 2008			55	se Ernest Wilford	2003
3251	qb Logan Thomas, 2013		in 2002	11	tb Darren Evans, 2010			53	se Jarrett Boykin	2010
3170	qb Don Strock, 1972		in 2009	11	qb Logan Thomas, 2011			51	se Ernest Wilford	
2775	qb Bryan Randall, 2004		in 1999	PASS	SING ATTEMPTS				se Marcus Davis	
2773	qb Marcus Vick, 2005		in 2005	Individu		Team		51	wr Willie Byrn	
2681 2641	qb Tyrod Taylor, 2009 qb Bryan Randall, 2002		in 2012 in 1993	429	qb Logan Thomas, 2012	440	in 1972	46 46	te Mike Burnopse Josh Morgan	
2425	gb Michael Vick, 1999		in 2004	427	qb Don Strock, 1972	437	in 2012	45	Demitri Knowles	
2404	qb Don Strock, 1971			402	qb Logan Thomas, 2013	432	in 2013	43	wr Ricky Scales	
2400	qb Bryan Randall, 2003		in 2013	391	qb Logan Thomas, 2011	405	in 2011	43	wb Sidney Snell	
2276	qb Jim Druckenmiller, 1996	4627	in 2007	356	qb Don Strock, 1971	379	in 2007	43	wb Sidney Snell	1980
2177	qb Maurice DeShazo, 1993			315	qb Tyrod Taylor, 2010	368	in 1971	43	se Corey Fuller	2012
TOT	AL DI AVG			306 302	qb Bryan Randall, 2004 qb Sean Glennon, 2006	343 329	in 2010 in 1990		se Justin Harper	
	AL PLAYS	_		296	gb Will Furrer, 1990	324	in 1988	40	se Jarrett Boykin	
Individu		Team	in 2011	296	qb Maurice DeShazo, 1994	322	in 2006	40	Joshua Stanford	2013
603 561	qb Logan Thomas, 2012 qb Logan Thomas, 2013	995 944	in 2011 in 2012	294	qb Jim Druckenmiller, 1995	319	in 2004	RECE	IVING YARDS	
544	gb Logan Thomas, 2011	939	in 2012	289	qb Marcus Vick, 2005	317	in 1994	Individua		
480	qb Don Strock, 1972		in 2008	279	qb Will Furrer, 1988	313	in 1991		fl André Davis	1999
461	gb Tyrod Taylor, 2010	931	in 2002	257	qb Will Furrer, 1991	313	in 1995		se Marcus Davis	
442	qb Bryan Randall, 2004	925	in 2013	254	qb Grant Noel, 2001			1	se Ernest Wilford	
436	qb Marcus Vick, 2005	913	in 2010	DAC	INC COMPLETIO	NC		904	fl Danny Coale	2011
419	qb Bryan Randall, 2002	900	in 2005	1	SING COMPLETIO			886	se Ernest Wilford	2003
413	qb Don Strock, 1971	871	in 2004	Individu 234	gb Logan Thomas, 2011	Team 243	in 2011		se Jarrett Boykin	
379	qb Maurice DeShazo, 1994	857	in 1972	234	qb Don Strock, 1972	243 243	in 2011	1	se Jarrett Boykin	
365	qb Sean Glennon, 2006	853	in 1988	227	gb Logan Thomas, 2013	233	in 1972		wr Ricky Scalesse Corey Fuller	
355 349	qb Jim Druckenmiller, 1995 qb Tyrod Taylor, 2009	030	in 1974	220	qb Logan Thomas, 2012	224	in 2012	815 772	wr Ricky Scales	
343	qb Tyrod Taylor, 2003			195	qb Don Strock, 1971	219	in 2007	1	se Jarrett Boykin	
RUS	HING ATTEMPTS			188	qb Tyrod Taylor, 2010	202	in 1971		fl Danny Coale	
Individu		Team		177	qb Marcus Vick, 2005	200	in 2010	706	wb Sidney Snell	
325	tb Cyrus Lawrence, 1981	728	in 1975	173	qb Will Furrer, 1990	192	in 1990	705	wr Donnie Reel	1971
293	tb Ryan Williams, 2009	710	in 1976	170	qb Bryan Randall, 2004		in 2003	703	se Antonio Freeman	1992
290	tb David Wilson, 2011	704	in 1974	170	qb Sean Glennon, 2006	181 181	in 2005 in 2006	674	wr Ricky Scales	1974
287	tb Darren Evans, 2008	659	in 2002	164 158	qb Maurice DeShazo, 1994 qb Bryan Randall, 2002	180	in 1991	DECE	IVING TDS	
281	tb Kevin Jones, 2003	610	in 1977	136					- I V I N (- I I I) -	
274				151						
271	tb Cyrus Lawrence, 1980	645	in 2008	151 150	qb Jim Druckenmiller, 1995		in 2004	Individua	al	1003
267	tb Cyrus Lawrence, 1980 tb Branden Ore, 2007	645 621	in 2008 in 1956	151 150				Individua 9	al se Antonio Freeman	
267 257	tb Cyrus Lawrence, 1980 tb Branden Ore, 2007 tb Lee Suggs, 2002	645 621 615	in 2008 in 1956 in 1983	150	qb Jim Druckenmiller, 1995			Individua 9 9	al se Antonio Freeman fl André Davis	1999
267 257 246	tb Cyrus Lawrence, 1980 tb Branden Ore, 2007 tb Lee Suggs, 2002 tb Terry Smoot, 1969	645 621 615	in 2008 in 1956 in 1983 in 1978	150	qb Jim Druckenmiller, 1995 qb Bryan Randall, 2003 SING YARDS			Individua 9 9 8	al se Antonio Freemanfl André Daviswb Sidney Snell	1999 1980
267 257	tb Cyrus Lawrence, 1980 tb Branden Ore, 2007 tb Lee Suggs, 2002	645 621 615 599	in 2008 in 1956 in 1983	PASS	qb Jim Druckenmiller, 1995 qb Bryan Randall, 2003 SING YARDS	179 Team 3348	in 2004 in 1972	Individua 9 9 8	al se Antonio Freeman fl André Davis	1999 1980 1998
267 257 246 241	tb Cyrus Lawrence, 1980 tb Branden Ore, 2007 tb Lee Suggs, 2002 tb Terry Smoot, 1969 tb Branden Ore, 2006	645 621 615 599 599	in 2008 in 1956 in 1983 in 1978 in 2005	PASS Individu 3243 3013	qb Jim Druckenmiller, 1995 qb Bryan Randall, 2003 SING YARDS al qb Don Strock, 1972 qb Logan Thomas, 2011	179 Team 3348 3166	in 2004 in 1972 in 2011	Individua 9 9 8 8	se Antonio Freemanfl André Daviswb Sidney Snellse Ricky Hallse	
267 257 246 241 237	tb Cyrus Lawrence, 1980 tb Branden Ore, 2007 tb Lee Suggs, 2002 tb Terry Smoot, 1969 tb Branden Ore, 2006 tb Ken Oxendine, 1997	645 621 615 599 599 597	in 2008 in 1956 in 1983 in 1978 in 2005 in 1969	PASS Individu 3243 3013 2976	qb Jim Druckenmiller, 1995 qb Bryan Randall, 2003 SING YARDS al qb Don Strock, 1972 qb Logan Thomas, 2011 qb Logan Thomas, 2012	Team 3348 3166 3071	in 1972 in 2011 in 2013	Individua 9 9 8 8 7	se Antonio Freeman	
267 257 246 241 237 226	tb Cyrus Lawrence, 1980 tb Branden Ore, 2007 tb Lee Suggs, 2002 tb Terry Smoot, 1969 tb Branden Ore, 2006 tb Ken Oxendine, 1997 tb Shyrone Stith, 1999	645 621 615 599 599 597	in 2008 in 1956 in 1983 in 1978 in 2005 in 1969 in 1969	150 PASS Individu 3243 3013 2976 2907	qb Jim Druckenmiller, 1995 qb Bryan Randall, 2003 SING YARDS al qb Don Strock, 1972 qb Logan Thomas, 2011 qb Logan Thomas, 2012 qb Logan Thomas, 2013	Team 3348 3166 3071 3002	in 1972 in 2011 in 2013 in 2012	9 9 8 8 7 7 7	se Antonio Freeman	
267 257 246 241 237 226	tb Cyrus Lawrence, 1980 tb Branden Ore, 2007 tb Lee Suggs, 2002 tb Terry Smoot, 1969 tb Branden Ore, 2006 tb Ken Oxendine, 1997 tb Shyrone Stith, 1999	645 621 615 599 599 597 597 590	in 2008 in 1956 in 1983 in 1978 in 2005 in 1969 in 1969	150 PASS Individu 3243 3013 2976 2907 2743	qb Jim Druckenmiller, 1995 qb Bryan Randall, 2003 SING YARDS al qb Don Strock, 1972 qb Logan Thomas, 2011 qb Logan Thomas, 2012 qb Logan Thomas, 2013 qb Tyrod Taylor, 2010	Team 3348 3166 3071 3002 2850	in 1972 in 2011 in 2013 in 2012 in 2010	Individua 9 9 8 8 7 7 7 7	se Antonio Freeman	
267 257 246 241 237 226	tb Cyrus Lawrence, 1980 tb Branden Ore, 2007 tb Lee Suggs, 2002 tb Terry Smoot, 1969 tb Branden Ore, 2006 tb Ken Oxendine, 1997 tb Shyrone Stith, 1999	645 621 615 599 597 597 597 590	in 2008 in 1956 in 1983 in 1978 in 2005 in 1969 in 2011	150 PASS Individu 3243 3013 2976 2907 2743 2577	qb Jim Druckenmiller, 1995 qb Bryan Randall, 2003 SING YARDS al qb Don Strock, 1972 qb Logan Thomas, 2011 qb Logan Thomas, 2012 qb Logan Thomas, 2013 qb Tyrod Taylor, 2010 qb Don Strock, 1971	Team 3348 3166 3071 3002 2850 2756	in 2004 in 1972 in 2011 in 2013 in 2012 in 2010 in 2007	Individua 9 9 8 8 7 7 7 7 7	se Antonio Freeman	
267 257 246 241 237 226	tb Cyrus Lawrence, 1980 tb Branden Ore, 2007 tb Lee Suggs, 2002 tb Terry Smoot, 1969 tb Branden Ore, 2006 tb Ken Oxendine, 1997 tb Shyrone Stith, 1999	645 621 615 599 597 597 590 Team 3076	in 2008 in 1956 in 1983 in 1978 in 2005 in 1969 in 1969	150 PASS Individu 3243 3013 2976 2907 2743 2577 2393	qb Jim Druckenmiller, 1995 qb Bryan Randall, 2003 SING YARDS al qb Don Strock, 1972 qb Logan Thomas, 2011 qb Logan Thomas, 2012 qb Logan Thomas, 2013 qb Tyrod Taylor, 2010 qb Don Strock, 1971 qb Marcus Vick, 2005	Team 3348 3166 3071 3002 2850 2756 2695	in 2004 in 1972 in 2011 in 2013 in 2012 in 2010 in 2007 in 1971	Individua 9 9 8 8 7 7 7 7 7 7	se Antonio Freeman	
267 257 246 241 237 226 RUS Individu 1709	tb Cyrus Lawrence, 1980 tb Branden Ore, 2007 tb Lee Suggs, 2002 tb Terry Smoot, 1969 tb Branden Ore, 2006 tb Ken Oxendine, 1997 tb Shyrone Stith, 1999 HING YARDS tal tb David Wilson, 2011	645 621 615 599 597 597 590 Team 3076 3069	in 2008 in 1956 in 1983 in 1978 in 2005 in 1969 in 2011 in 1975	150 PASS Individu 3243 3013 2976 2907 2743 2577	qb Jim Druckenmiller, 1995 qb Bryan Randall, 2003 SING YARDS al qb Don Strock, 1972 qb Logan Thomas, 2011 qb Logan Thomas, 2012 qb Logan Thomas, 2013 qb Tyrod Taylor, 2010 qb Don Strock, 1971	Team 3348 3166 3071 3002 2850 2756 2695 2502	in 2004 in 1972 in 2011 in 2013 in 2012 in 2010 in 2007	Individua 9 9 8 8 7 7 7 7 7 7	se Antonio Freeman	
267 257 246 241 237 226 RUS Individu 1709 1655	tb Cyrus Lawrence, 1980 tb Branden Ore, 2007 tb Lee Suggs, 2002 tb Terry Smoot, 1969 tb Branden Ore, 2006 tb Ken Oxendine, 1997 tb Shyrone Stith, 1999 HING YARDS tal tb David Wilson, 2011 tb Ryan Williams, 2009 tb Kevin Jones, 2003 tb Cyrus Lawrence, 1981	645 621 615 599 597 597 590 Team 3076 3069 2992	in 2008 in 1956 in 1983 in 1978 in 2005 in 1969 in 2011 in 1975 in 1983 in 1993 in 2000	150 PASS Individu 3243 3013 2976 2907 2743 2577 2393 2311	qb Jim Druckenmiller, 1995 qb Bryan Randall, 2003 SING YARDS al qb Don Strock, 1972 qb Logan Thomas, 2011 qb Logan Thomas, 2012 qb Logan Thomas, 2013 qb Tyrod Taylor, 2010 qb Don Strock, 1971 qb Marcus Vick, 2005 qb Tyrod Taylor, 2009	Team 3348 3166 3071 3002 2850 2756 2695 2502	in 1972 in 2011 in 2013 in 2010 in 2007 in 1971 in 2003	Individua 9 9 8 8 7 7 7 7 7 7	se Antonio Freeman	
267 257 246 241 237 226 RUS I Individu 1709 1655 1647 1403 1325	tb Cyrus Lawrence, 1980 tb Branden Ore, 2007 tb Lee Suggs, 2002 tb Terry Smoot, 1969 tb Branden Ore, 2006 tb Ken Oxendine, 1997 tb Shyrone Stith, 1999 HING YARDS tal tb David Wilson, 2011 tb Ryan Williams, 2009 tb Kevin Jones, 2003 tb Cyrus Lawrence, 1981 tb Lee Suggs, 2002	645 621 615 599 597 590 Team 3076 3069 2992 2975	in 2008 in 1956 in 1983 in 1978 in 2005 in 1969 in 2011 in 1975 in 1983 in 1993 in 2000 in 2002	150 PASS Individu 3243 3013 2976 2907 2743 2577 2393 2311 2264 2191 2134	qb Jim Druckenmiller, 1995 qb Bryan Randall, 2003 SING YARDS al qb Don Strock, 1972 qb Logan Thomas, 2011 qb Logan Thomas, 2012 qb Logan Thomas, 2013 qb Tyrod Taylor, 2010 qb Don Strock, 1971 qb Marcus Vick, 2005 qb Tyrod Taylor, 2009 qb Bryan Randall, 2004 qb Sean Glennon, 2006 qb Bryan Randall, 2002	179 Team 3348 3166 3071 3002 2850 2756 2695 2502 2473 2435 2391	in 2004 in 1972 in 2011 in 2013 in 2012 in 2010 in 2007 in 1971 in 2003 in 2005 in 2004 in 2009	Individua 9 9 8 8 7 7 7 7 7 7	se Antonio Freeman	
267 257 246 241 237 226 RUS Individu 1709 1655 1647 1403 1325 1265	tb Cyrus Lawrence, 1980 tb Branden Ore, 2007 tb Lee Suggs, 2002 tb Terry Smoot, 1969 tb Branden Ore, 2006 tb Ken Oxendine, 1997 tb Shyrone Stith, 1999 HING YARDS tal tb David Wilson, 2011 tb Ryan Williams, 2009 tb Kevin Jones, 2003 tb Cyrus Lawrence, 1981 tb Lee Suggs, 2002 tb Darren Evans, 2008	645 621 615 599 597 597 590 Team 3076 3069 2992 2975 2974	in 2008 in 1956 in 1983 in 1978 in 2005 in 1969 in 2011 in 1975 in 1983 in 2000 in 2002 in 1974	150 PAS: Individu 3243 3013 2976 2907 2743 2577 2393 2311 2264 2191 2134 2122	qb Jim Druckenmiller, 1995 qb Bryan Randall, 2003 SING YARDS al qb Don Strock, 1972 qb Logan Thomas, 2011 qb Logan Thomas, 2012 qb Logan Thomas, 2013 qb Tyrod Taylor, 2010 qb Don Strock, 1971 qb Marcus Vick, 2005 qb Tyrod Taylor, 2009 qb Bryan Randall, 2004 qb Sean Glennon, 2006 qb Bryan Randall, 2002 qb Will Furrer, 1990	179 Team 3348 3166 3071 3002 2850 2756 2695 2502 2473 2435 2391 2373	in 2004 in 1972 in 2011 in 2013 in 2012 in 2010 in 2007 in 1971 in 2003 in 2005 in 2004 in 2009 in 1990	9 9 8 8 7 7 7 7 7 7 6 TOTA	se Antonio Freeman	
267 257 246 241 237 226 RUS Individu 1709 1655 1647 1403 1325 1265 1221	tb Cyrus Lawrence, 1980 tb Branden Ore, 2007 tb Lee Suggs, 2002 tb Terry Smoot, 1969 tb Branden Ore, 2006 tb Ken Oxendine, 1997 tb Shyrone Stith, 1999 HING YARDS tal tb David Wilson, 2011 tb Ryan Williams, 2009 tb Kevin Jones, 2003 tb Cyrus Lawrence, 1981 tb Lee Suggs, 2002 tb Darren Evans, 2008 tb Cyrus Lawrence, 1980	645 621 615 599 597 597 590 Team 3076 2992 2975 2974 2932 2835	in 2008 in 1956 in 1983 in 1978 in 2005 in 1969 in 2011 in 1975 in 1983 in 1993 in 2000 in 2002 in 1974 in 1956	150 PAS: Individu 3243 3013 2976 2907 2743 2577 2393 2311 2264 2191 2134 2122 2110	qb Jim Druckenmiller, 1995 qb Bryan Randall, 2003 SING YARDS al qb Don Strock, 1972 qb Logan Thomas, 2011 qb Logan Thomas, 2012 qb Logan Thomas, 2013 qb Tyrod Taylor, 2010 qb Don Strock, 1971 qb Marcus Vick, 2005 qb Tyrod Taylor, 2009 qb Bryan Randall, 2004 qb Sean Glennon, 2006 qb Bryan Randall, 2002 qb Will Furrer, 1990 qb Maurice DeShazo, 1994	179 Team 3348 3166 3071 3002 2850 2756 2695 2502 2473 2435 2391 2373 2363	in 2004 in 1972 in 2011 in 2013 in 2012 in 2010 in 2007 in 1971 in 2003 in 2005 in 2004 in 2009 in 1990 in 2006	9 9 8 8 7 7 7 7 7 6 TOTA Individua 28	se Antonio Freeman	
267 257 246 241 237 226 RUS Individu 1709 1655 1647 1403 1325 1265 1221	tb Cyrus Lawrence, 1980 tb Branden Ore, 2007 tb Lee Suggs, 2002 tb Terry Smoot, 1969 tb Branden Ore, 2006 tb Ken Oxendine, 1997 tb Shyrone Stith, 1999 HING YARDS tal tb David Wilson, 2011 tb Ryan Williams, 2009 tb Kevin Jones, 2003 tb Cyrus Lawrence, 1981 tb Lee Suggs, 2002 tb Darren Evans, 2008 tb Cyrus Lawrence, 1980 tb Lee Suggs, 2000	645 621 615 599 597 597 590 Team 3076 3069 2992 2975 2974 2932 2835 2793	in 2008 in 1956 in 1983 in 1978 in 1978 in 1969 in 2011 in 1975 in 1983 in 2002 in 2002 in 1974 in 1956 in 1999	150 PAS: Individu 3243 3013 2976 2907 2743 2577 2393 2311 2264 2191 2134 2122	qb Jim Druckenmiller, 1995 qb Bryan Randall, 2003 SING YARDS al qb Don Strock, 1972 qb Logan Thomas, 2011 qb Logan Thomas, 2012 qb Logan Thomas, 2013 qb Tyrod Taylor, 2010 qb Don Strock, 1971 qb Marcus Vick, 2005 qb Tyrod Taylor, 2009 qb Bryan Randall, 2004 qb Sean Glennon, 2006 qb Bryan Randall, 2002 qb Will Furrer, 1990	179 Team 3348 3166 3071 3002 2850 2756 2695 2502 2473 2435 2391 2373	in 2004 in 1972 in 2011 in 2013 in 2012 in 2010 in 2007 in 1971 in 2003 in 2005 in 2004 in 2009 in 1990	9 9 8 8 7 7 7 7 7 6 TOTA Individua 28 22 22	se Antonio Freeman	1999 1980 1980 1998 1972 1973 1979 1981 2001 2002 2013 Team 61 in 2000 61 in 2003 59 in 2010
267 257 246 241 237 226 RUS Individu 1709 1655 1647 1403 1325 1221 1221 1207	tb Cyrus Lawrence, 1980 tb Branden Ore, 2007 tb Lee Suggs, 2002 tb Terry Smoot, 1969 tb Branden Ore, 2006 tb Ken Oxendine, 1997 tb Shyrone Stith, 1999 HING YARDS tal tb David Wilson, 2011 tb Ryan Williams, 2009 tb Kevin Jones, 2003 tb Cyrus Lawrence, 1981 tb Lee Suggs, 2002 tb Darren Evans, 2008 tb Cyrus Lawrence, 1980 tb Lee Suggs, 2000 tb Branden Ore, 2006	645 621 615 599 597 597 590 Team 3076 3069 2992 2975 2974 2932 2835 2793 2782	in 2008 in 1956 in 1983 in 1978 in 1978 in 2099 in 1969 in 2011 in 1975 in 1983 in 1993 in 2000 in 2002 in 1974 in 1995 in 1999 in 2010	150 PASS Individu 3243 3013 2976 2907 2743 2577 2393 2311 2264 2191 2134 2122 2110 2103	qb Jim Druckenmiller, 1995 qb Bryan Randall, 2003 SING YARDS al qb Don Strock, 1972 qb Logan Thomas, 2011 qb Logan Thomas, 2012 qb Logan Thomas, 2013 qb Tyrod Taylor, 2010 qb Don Strock, 1971 qb Marcus Vick, 2005 qb Tyrod Taylor, 2009 qb Bryan Randall, 2004 qb Sean Glennon, 2006 qb Bryan Randall, 2002 qb Will Furrer, 1990 qb Maurice DeShazo, 1994 qb Jim Druckenmiller, 1995	179 Team 3348 3166 3071 3002 2850 2756 2695 2502 2473 2435 2391 2373 2363 2229	in 2004 in 1972 in 2011 in 2013 in 2012 in 2010 in 2007 in 1971 in 2003 in 2005 in 2004 in 2009 in 1990 in 2006	9 9 8 8 7 7 7 7 7 6 TOTA Individua 28 22 22 21	se Antonio Freeman	1999 1980 1998 1972 1973 1979 1981 2001 2002 2013 Team 61 in 2000 61 in 2003 59 in 2010 57 in 1999
267 257 246 241 237 226 RUS Individu 1709 1655 1647 1403 1325 1265 1221	tb Cyrus Lawrence, 1980 tb Branden Ore, 2007 tb Lee Suggs, 2002 tb Terry Smoot, 1969 tb Branden Ore, 2006 tb Ken Oxendine, 1997 tb Shyrone Stith, 1999 HING YARDS tal tb David Wilson, 2011 tb Ryan Williams, 2009 tb Kevin Jones, 2003 tb Cyrus Lawrence, 1981 tb Lee Suggs, 2002 tb Darren Evans, 2008 tb Cyrus Lawrence, 1980 tb Lee Suggs, 2000	645 621 615 599 597 597 590 Team 3076 3069 2992 2975 2974 2932 2835 2793 2782	in 2008 in 1956 in 1983 in 1978 in 1978 in 1969 in 2011 in 1975 in 1983 in 2002 in 2002 in 1974 in 1956 in 1999	150 PASS Individu 3243 3013 2976 2907 2743 2577 2393 2311 2264 2191 2134 2122 2110 2103	qb Jim Druckenmiller, 1995 qb Bryan Randall, 2003 SING YARDS al qb Don Strock, 1972 qb Logan Thomas, 2011 qb Logan Thomas, 2012 qb Logan Thomas, 2013 qb Tyrod Taylor, 2010 qb Don Strock, 1971 qb Marcus Vick, 2005 qb Tyrod Taylor, 2009 qb Bryan Randall, 2004 qb Sean Glennon, 2006 qb Bryan Randall, 2002 qb Will Furrer, 1990 qb Maurice DeShazo, 1994 qb Jim Druckenmiller, 1995	Team 3348 3166 3071 3002 2850 2756 2695 2502 2473 2435 2391 2373 2363 2229	in 2004 in 1972 in 2011 in 2013 in 2012 in 2010 in 2007 in 1971 in 2003 in 2005 in 2004 in 2009 in 1990 in 2006	9 9 8 8 7 7 7 7 7 6 TOTA Individua 28 22 22 21 17	se Antonio Freeman	1999 1980 1980 1998 1972 1973 1979 1981 2001 2002 2013 Team 61 in 2000 61 in 2003 59 in 2010 57 in 1999 56 in 2002
267 257 246 241 237 226 RUSI Individu 1709 1655 1647 1403 1325 1265 1221 1221 1221 1327	tb Cyrus Lawrence, 1980 tb Branden Ore, 2007 tb Lee Suggs, 2002 tb Terry Smoot, 1969 tb Branden Ore, 2006 tb Ken Oxendine, 1997 tb Shyrone Stith, 1999 HING YARDS tal tb David Wilson, 2011 tb Ryan Williams, 2009 tb Kevin Jones, 2003 tb Cyrus Lawrence, 1981 tb Lee Suggs, 2002 tb Darren Evans, 2008 tb Cyrus Lawrence, 1980 tb Lee Suggs, 2000 tb Branden Ore, 2006 rb Dwayne Thomas, 1993	645 621 615 599 597 597 590 Team 3076 3069 2992 2975 2974 2932 2835 2793 2782 2757 2721	in 2008 in 1956 in 1983 in 1978 in 1978 in 2069 in 1969 in 2011 in 1975 in 1983 in 1993 in 2000 in 2002 in 1974 in 1996 in 1999 in 2010 in 1976	150 PASS Individu 3243 3013 2976 2907 2743 2577 2393 2311 2264 2191 2134 2122 2110 2103 PASS Individu	qb Jim Druckenmiller, 1995 qb Bryan Randall, 2003 SING YARDS al qb Don Strock, 1972 qb Logan Thomas, 2011 qb Logan Thomas, 2012 qb Logan Thomas, 2013 qb Tyrod Taylor, 2010 qb Don Strock, 1971 qb Marcus Vick, 2005 qb Tyrod Taylor, 2009 qb Bryan Randall, 2004 qb Sean Glennon, 2006 qb Bryan Randall, 2002 qb Will Furrer, 1990 qb Maurice DeShazo, 1994 qb Jim Druckenmiller, 1995	Team 3348 3166 3071 3002 2850 2756 2695 2502 2473 2435 2391 2373 2363 2229 /NS Team	in 2004 in 1972 in 2011 in 2013 in 2012 in 2010 in 2007 in 2003 in 2005 in 2004 in 2009 in 1990 in 2006 in 2002	Individua 9 9 8 8 8 7 7 7 7 7 6 TOTA Individua 28 22 22 21 17 14	se Antonio Freeman	1999 1980 1980 1998 1972 1973 1979 1981 2001 2002 2013 Team 61 in 2000 61 in 2003 59 in 2010 57 in 1999 56 in 2002 55 in 1993
267 257 246 241 237 226 RUS I Individu 1709 1655 1647 1403 1325 1265 1221 1207 1137 1130	tb Cyrus Lawrence, 1980 tb Branden Ore, 2007 tb Lee Suggs, 2002 tb Terry Smoot, 1969 tb Branden Ore, 2006 tb Ken Oxendine, 1997 tb Shyrone Stith, 1999 HING YARDS tal tb David Wilson, 2011 tb Ryan Williams, 2009 tb Kevin Jones, 2003 tb Cyrus Lawrence, 1981 tb Lee Suggs, 2002 tb Darren Evans, 2008 tb Cyrus Lawrence, 1980 tb Lee Suggs, 2000 tb Branden Ore, 2006 rb Dwayne Thomas, 1993 rb Roscoe Coles, 1976	645 621 615 599 597 597 590 Team 3076 3069 2992 2975 2974 2932 2835 2793 2782 2757 2721	in 2008 in 1956 in 1983 in 1978 in 2099 in 1969 in 2011 in 1975 in 1983 in 1993 in 2000 in 2002 in 1974 in 1956 in 1999 in 2010 in 1976 in 2003	150 PASS Individu 3243 3013 2976 2907 2743 2577 2393 2311 2264 2191 2134 2122 2110 2103	qb Jim Druckenmiller, 1995 qb Bryan Randall, 2003 SING YARDS al qb Don Strock, 1972 qb Logan Thomas, 2011 qb Logan Thomas, 2012 qb Logan Thomas, 2013 qb Tyrod Taylor, 2010 qb Don Strock, 1971 qb Marcus Vick, 2005 qb Tyrod Taylor, 2009 qb Bryan Randall, 2004 qb Sean Glennon, 2006 qb Bryan Randall, 2002 qb Will Furrer, 1990 qb Maurice DeShazo, 1994 qb Jim Druckenmiller, 1995 SING TOUCHDOW al qb Tyrod Taylor, 2010	Team 3348 3166 3071 3002 2850 2756 2695 2502 2473 2435 2391 2373 2363 2229	in 2004 in 1972 in 2011 in 2013 in 2012 in 2010 in 2007 in 1971 in 2003 in 2005 in 2004 in 2009 in 1990 in 2006	Individua 9 9 8 8 8 7 7 7 7 7 6 TOTA Individua 28 22 22 21 17 14 13	se Antonio Freeman	1999 1980 1998 1998 1972 1973 1973 1981 2001 2002 2013 Team 61 in 2000 61 in 2003 59 in 2010 57 in 1999 56 in 2002 55 in 1993 55 in 2005
267 257 246 241 237 226 RUSI Individu 1709 1655 1647 1403 1325 1265 1221 1207 1137 1130 1119	tb Cyrus Lawrence, 1980 tb Branden Ore, 2007 tb Lee Suggs, 2002 tb Terry Smoot, 1969 tb Branden Ore, 2006 tb Ken Oxendine, 1997 tb Shyrone Stith, 1999 HING YARDS tal tb David Wilson, 2011 tb Ryan Williams, 2009 tb Kevin Jones, 2003 tb Cyrus Lawrence, 1981 tb Lee Suggs, 2002 tb Darren Evans, 2008 tb Cyrus Lawrence, 1980 tb Lee Suggs, 2000 tb Eranden Ore, 2006 rb Dwayne Thomas, 1993 rb Roscoe Coles, 1976 tb Shyrone Stith, 1999	645 621 615 599 597 590 Team 3076 3069 2992 2975 2974 2932 2835 2793 2782 2757 2721 2706 2616	in 2008 in 1956 in 1983 in 1978 in 2005 in 1969 in 2011 in 1975 in 1983 in 1993 in 2000 in 2002 in 1974 in 1956 in 1999 in 2010 in 1976 in 2003 in 2009	150 PASS Individu 3243 3013 2976 2907 2743 2577 2393 2311 2264 2191 2134 2122 2110 2103 PASS Individu 24	qb Jim Druckenmiller, 1995 qb Bryan Randall, 2003 SING YARDS al qb Don Strock, 1972 qb Logan Thomas, 2011 qb Logan Thomas, 2012 qb Logan Thomas, 2013 qb Tyrod Taylor, 2010 qb Don Strock, 1971 qb Marcus Vick, 2005 qb Tyrod Taylor, 2009 qb Bryan Randall, 2004 qb Sean Glennon, 2006 qb Bryan Randall, 2002 qb Will Furrer, 1990 qb Maurice DeShazo, 1994 qb Jim Druckenmiller, 1995	Team 3348 3166 3071 3002 2850 2756 2695 2502 2473 2435 2391 2373 2363 2229 /NS Team 24	in 2004 in 1972 in 2011 in 2013 in 2012 in 2010 in 2007 in 1971 in 2004 in 2009 in 1990 in 2006 in 2002	9 9 8 8 8 7 7 7 7 7 6 TOTA Individua 28 22 21 17 14 13 13	se Antonio Freeman	1999 1980 1980 1998 1972 1973 1979 1981 2001 2002 2013 Team 61 in 2000 61 in 2003 59 in 2010 57 in 1999 56 in 2002 55 in 1993 55 in 2005 51 in 2009
267 257 246 241 237 226 RUSI Individu 1709 1655 1647 1403 1325 1265 1221 1207 1130 1119 1119	tb Cyrus Lawrence, 1980 tb Branden Ore, 2007 tb Lee Suggs, 2002 tb Terry Smoot, 1969 tb Branden Ore, 2006 tb Ken Oxendine, 1997 tb Shyrone Stith, 1999 HING YARDS tal tb David Wilson, 2011 tb Ryan Williams, 2009 tb Kevin Jones, 2003 tb Cyrus Lawrence, 1981 tb Lee Suggs, 2002 tb Darren Evans, 2008 tb Cyrus Lawrence, 1980 tb Lee Suggs, 2000 tb Branden Ore, 2006 rb Dwayne Thomas, 1993 rb Roscoe Coles, 1976 tb Shyrone Stith, 1999 rb Roscoe Coles, 1975	645 621 615 599 597 590 Team 3076 3069 2992 2975 2974 2932 2835 2793 2782 2757 2721 2706 2616	in 2008 in 1956 in 1983 in 1978 in 2005 in 1969 in 2011 in 1975 in 1983 in 1993 in 2000 in 2002 in 1974 in 1956 in 1990 in 1901 in 1976 in 2003 in 2009 in 2001	150 PAS: Individu 3243 3013 2976 2907 2743 2577 2393 2311 2264 2191 2134 2122 2110 2103 PAS: Individu 24 22	qb Jim Druckenmiller, 1995 qb Bryan Randall, 2003 SING YARDS al qb Don Strock, 1972 qb Logan Thomas, 2011 qb Logan Thomas, 2012 qb Logan Thomas, 2013 qb Tyrod Taylor, 2010 qb Don Strock, 1971 qb Marcus Vick, 2005 qb Tyrod Taylor, 2009 qb Bryan Randall, 2004 qb Sean Glennon, 2006 qb Bryan Randall, 2002 qb Will Furrer, 1990 qb Maurice DeShazo, 1994 qb Jim Druckenmiller, 1995 SING TOUCHDOW al qb Tyrod Taylor, 2010 qb Maurice DeShazo, 1993	Team 3348 3166 3071 3002 2850 2756 2695 2502 2473 2435 2391 2373 2363 2229 /NS Team 24 24	in 2004 in 1972 in 2011 in 2013 in 2012 in 2010 in 2007 in 1971 in 2003 in 2005 in 2004 in 2009 in 1990 in 2006 in 2002	9 9 8 8 8 7 7 7 7 7 6 TOTA Individua 28 22 21 17 14 13 13	se Antonio Freeman	1999 1980 1998 1998 1972 1973 1973 1981 2001 2002 2013 Team 61 in 2000 61 in 2003 59 in 2010 57 in 1999 56 in 2002 55 in 1993 55 in 2005
267 257 246 241 237 226 RUSI Individu 1709 1655 1647 1403 1325 1265 1221 1207 1137 1130 1119 1045 1036 1029	tb Cyrus Lawrence, 1980 tb Branden Ore, 2007 tb Lee Suggs, 2002 tb Terry Smoot, 1969 tb Branden Ore, 2006 tb Ken Oxendine, 1997 tb Shyrone Stith, 1999 HING YARDS Ital tb David Wilson, 2011 tb Ryan Williams, 2009 tb Kevin Jones, 2003 tb Cyrus Lawrence, 1981 tb Lee Suggs, 2002 tb Darren Evans, 2008 tb Cyrus Lawrence, 1980 tb Lee Suggs, 2000 tb Branden Ore, 2006 rb Dwayne Thomas, 1993 rb Roscoe Coles, 1976 tb Shyrone Stith, 1999 rb Roscoe Coles, 1975 rb Phil Rogers, 1973 tb Maurice Williams, 1986	645 621 615 599 597 597 590 Team 3076 3069 2992 2975 2974 2932 2835 2793 2782 2757 2721 2706 2616 2600	in 2008 in 1956 in 1983 in 1978 in 2005 in 1969 in 2011 in 1975 in 1983 in 1993 in 2000 in 2002 in 1974 in 1956 in 1990 in 1901 in 1976 in 2003 in 2009 in 2001	150 PASS Individu 3243 3013 2976 2907 2743 2577 2393 2311 2264 2191 2103 PASS Individu 24 22 21 19 19 19	qb Jim Druckenmiller, 1995 qb Bryan Randall, 2003 SING YARDS al qb Don Strock, 1972 qb Logan Thomas, 2011 qb Logan Thomas, 2012 qb Logan Thomas, 2013 qb Tyrod Taylor, 2010 qb Don Strock, 1971 qb Marcus Vick, 2005 qb Tyrod Taylor, 2009 qb Bryan Randall, 2004 qb Sean Glennon, 2006 qb Bryan Randall, 2002 qb Will Furrer, 1990 qb Maurice DeShazo, 1994 qb Jim Druckenmiller, 1995 SING TOUCHDOW al qb Tyrod Taylor, 2010 qb Maurice DeShazo, 1993 qb Brian Randall, 2004 qb Will Furrer, 1990 qb Logan Thomas, 2011	Team 3348 3166 3071 3002 2850 2756 2695 2502 2473 2435 2391 2373 2363 2229 /NS Team 24 24 24 21 20	in 2004 in 1972 in 2011 in 2013 in 2012 in 2010 in 2007 in 1971 in 2003 in 2004 in 2009 in 1990 in 2006 in 2002 in 1993 in 2004 in 2010 in 2011 in 1990	9 9 8 8 8 7 7 7 7 7 7 6 TOTA Individua 28 22 22 21 17 14 13 13 13	se Antonio Freeman	1999 1980 1980 1998 1972 1973 1973 1981 2001 2002 2013 Team 61 in 2000 61 in 2003 59 in 2010 57 in 1999 56 in 2002 55 in 1993 55 in 1905 51 in 2009 48 in 2004
267 257 246 241 237 226 RUS Individu 1709 1655 1647 1403 1325 1265 1221 1207 1137 1130 1119 1045 1039 RUS	tb Cyrus Lawrence, 1980 tb Branden Ore, 2007 tb Lee Suggs, 2002 tb Terry Smoot, 1969 tb Branden Ore, 2006 tb Ken Oxendine, 1997 tb Shyrone Stith, 1999 HING YARDS tal tb David Wilson, 2011 tb Ryan Williams, 2009 tb Kevin Jones, 2003 tb Cyrus Lawrence, 1981 tb Lee Suggs, 2002 tb Darren Evans, 2008 tb Cyrus Lawrence, 1980 tb Lee Suggs, 2000 tb Branden Ore, 2006 rb Dwayne Thomas, 1993 rb Roscoe Coles, 1976 tb Shyrone Stith, 1999 rb Roscoe Coles, 1975 rb Phil Rogers, 1973 tb Maurice Williams, 1986	645 621 615 599 597 597 590 Team 3076 3069 2992 2975 2974 2932 2835 2782 2757 2721 2706 2616 2600	in 2008 in 1956 in 1983 in 1978 in 1978 in 1969 in 1969 in 2011 in 1975 in 1983 in 2000 in 2002 in 1974 in 1956 in 1999 in 2010 in 1976 in 2003 in 2009 in 2011 in 1978	150 PASS Individu 3243 3013 2976 2907 2743 2577 2393 2311 2264 2191 2134 2122 2110 2103 PASS Individu 24 22 21 19 19 18	qb Jim Druckenmiller, 1995 qb Bryan Randall, 2003 SING YARDS al qb Don Strock, 1972 qb Logan Thomas, 2011 qb Logan Thomas, 2012 qb Logan Thomas, 2012 qb Logan Thomas, 2013 qb Tyrod Taylor, 2010 qb Don Strock, 1971 qb Marcus Vick, 2005 qb Tyrod Taylor, 2009 qb Bryan Randall, 2004 qb Sean Glennon, 2006 qb Bryan Randall, 2002 qb Will Furrer, 1990 qb Maurice DeShazo, 1994 qb Jim Druckenmiller, 1995 SING TOUCHDOW al qb Tyrod Taylor, 2010 qb Maurice DeShazo, 1993 qb Brian Randall, 2004 qb Will Furrer, 1990 qb Logan Thomas, 2011 qb Logan Thomas, 2011	Team 3348 3166 3071 3002 2850 2756 2695 2502 2473 2435 2391 2373 2363 2229 /NS Team 24 24 24 21 20 18	in 2004 in 1972 in 2011 in 2013 in 2012 in 2010 in 2007 in 2005 in 2004 in 2009 in 1990 in 2006 in 2002 in 1993 in 2004 in 2004 in 2001 in 1990 in 1990 in 1990 in 1990 in 1990 in 2011 in 1990 in 1972	Individua: 9 9 8 8 7 7 7 7 7 7 6 TOTA Individua: 28 22 22 21 17 14 13 13 13 13 12 12	se Antonio Freeman	1999 1980 1980 1998 1972 1973 1979 1981 2001 2002 2013 Team 61 in 2000 61 in 2003 59 in 2010 57 in 1999 56 in 2002 55 in 1993 55 in 2005 51 in 2009 48 in 2004 48 in 2007
267 257 246 241 237 226 RUS Individu 1709 1655 1647 1403 1325 1265 1221 1207 1137 1130 1119 1045 1036 1029 RUS Individu	tb Cyrus Lawrence, 1980 tb Branden Ore, 2007 tb Lee Suggs, 2002 tb Terry Smoot, 1969 tb Branden Ore, 2006 tb Ken Oxendine, 1997 tb Shyrone Stith, 1999 HING YARDS Ital tb David Wilson, 2011 tb Ryan Williams, 2009 tb Kevin Jones, 2003 tb Cyrus Lawrence, 1981 tb Lee Suggs, 2002 tb Darren Evans, 2008 tb Cyrus Lawrence, 1980 tb Cyrus Lawrence, 1980 tb Lee Suggs, 2000 tb Branden Ore, 2006 rb Dwayne Thomas, 1993 rb Roscoe Coles, 1976 tb Shyrone Stith, 1999 rb Roscoe Coles, 1975 rb Phil Rogers, 1973 tb Maurice Williams, 1986 HING TOUCHDOV Ital	645 621 615 599 597 597 590 Team 3076 3069 2992 2975 2974 2932 2835 2793 2782 2757 2721 2706 2616 2600	in 2008 in 1956 in 1983 in 1978 in 1978 in 1969 in 1969 in 2011 in 1975 in 1983 in 1993 in 2000 in 2002 in 1976 in 1996 in 2010 in 1976 in 2003 in 2009 in 2011 in 1978	150 PASS Individu 3243 3013 2976 2907 2743 2577 2393 2311 2264 2191 2134 2122 2110 2103 PASS Individu 24 22 21 19 19 18 17	qb Jim Druckenmiller, 1995 qb Bryan Randall, 2003 SING YARDS al qb Don Strock, 1972 qb Logan Thomas, 2011 qb Logan Thomas, 2012 qb Logan Thomas, 2013 qb Tyrod Taylor, 2010 qb Don Strock, 1971 qb Marcus Vick, 2005 qb Tyrod Taylor, 2009 qb Bryan Randall, 2004 qb Sean Glennon, 2006 qb Bryan Randall, 2002 qb Will Furrer, 1990 qb Maurice DeShazo, 1994 qb Jim Druckenmiller, 1995 SING TOUCHDOW al qb Tyrod Taylor, 2010 qb Maurice DeShazo, 1993 qb Brian Randall, 2004 qb Will Furrer, 1990 qb Maurice DeShazo, 1993 qb Brian Randall, 2004 qb Will Furrer, 1990 qb Logan Thomas, 2011 qb Logan Thomas, 2012 qb Jim Druckenmiller, 1996	Team 3348 3166 3071 3002 2850 2756 2695 2592 2473 2435 2391 2373 2363 2229 /NS Team 24 24 21 20 18	in 2004 in 1972 in 2011 in 2013 in 2012 in 2010 in 2007 in 1971 in 2003 in 2005 in 2004 in 2009 in 1990 in 2006 in 2002 in 1993 in 2004 in 2010 in 2011 in 1990 in 1972 in 2005	Individua 9 9 8 8 8 7 7 7 7 7 7 7 7 7 6 Individua 28 22 22 21 17 14 13 13 13 12 12 12 12	se Antonio Freeman	1999 1980 1980 1998 1972 1973 1979 1981 2001 2002 2013 Team 61 in 2000 61 in 2003 59 in 2010 57 in 1999 56 in 2002 55 in 1993 55 in 2005 51 in 2009 48 in 2004 48 in 2007
267 257 246 241 237 226 RUSI Individu 1709 1655 1647 1403 1325 1265 1221 1207 1137 1130 1119 1045 1036 1029 RUSI Individu	tb Cyrus Lawrence, 1980 tb Branden Ore, 2007 tb Lee Suggs, 2002 tb Terry Smoot, 1969 tb Branden Ore, 2006 tb Ken Oxendine, 1997 tb Shyrone Stith, 1999 HING YARDS tal tb David Wilson, 2011 tb Ryan Williams, 2009 tb Kevin Jones, 2003 tb Cyrus Lawrence, 1981 tb Lee Suggs, 2002 tb Darren Evans, 2008 tb Cyrus Lawrence, 1980 tb Lee Suggs, 2000 tb Branden Ore, 2006 rb Dwayne Thomas, 1993 rb Roscoe Coles, 1976 tb Shyrone Stith, 1999 rb Roscoe Coles, 1975 rb Phil Rogers, 1973 tb Maurice Williams, 1986 HING TOUCHDOV tal	645 621 615 599 597 597 590 Team 3076 3069 2992 2975 2974 2932 2835 2793 2782 2757 2721 2706 2616 2600 VNS Teal 46	in 2008 in 1956 in 1983 in 1978 in 1978 in 2069 in 1969 in 2011 in 1975 in 1983 in 1993 in 2000 in 2002 in 1974 in 1956 in 1999 in 2010 in 1976 in 2003 in 2009 in 2011 in 1978	150 PASS Individu 3243 3013 2976 2907 2743 2577 2393 2311 2264 2191 2134 2122 2110 2103 PASS Individu 24 22 21 19 19 18 17	qb Jim Druckenmiller, 1995 qb Bryan Randall, 2003 SING YARDS al qb Don Strock, 1972 qb Logan Thomas, 2011 qb Logan Thomas, 2012 qb Logan Thomas, 2013 qb Tyrod Taylor, 2010 qb Don Strock, 1971 qb Marcus Vick, 2005 qb Tyrod Taylor, 2009 qb Bryan Randall, 2004 qb Sean Glennon, 2006 qb Bryan Randall, 2002 qb Will Furrer, 1990 qb Maurice DeShazo, 1994 qb Jim Druckenmiller, 1995 SING TOUCHDOW al qb Tyrod Taylor, 2010 qb Maurice DeShazo, 1993 qb Brian Randall, 2004 qb Will Furrer, 1990 qb Logan Thomas, 2011 qb Logan Thomas, 2012 qb Jim Druckenmiller, 1996 qb Marcus Vick, 2005	Team 3348 3166 3071 3002 2850 2756 2695 2502 2473 2435 2391 2373 2363 2229 /NS Team 24 24 21 20 0 18 18	in 2004 in 1972 in 2011 in 2013 in 2012 in 2010 in 2007 in 1971 in 2004 in 2009 in 1990 in 2006 in 2002 in 1993 in 2004 in 2010 in 2011 in 1990 in 1990 in 1990 in 1990 in 2011	Individua 9 9 8 8 8 7 7 7 7 7 7 7 7 7 7 6 Individua 28 22 22 21 17 14 13 13 13 12 12 12 12 TOTA	se Antonio Freeman	1999 1980 1980 1998 1972 1973 1979 1981 2001 2002 2013 Team 61 in 2000 61 in 2003 59 in 2010 57 in 1999 56 in 2002 55 in 1993 55 in 2005 51 in 2009 48 in 2004 48 in 2007 48 in 2011
267 257 246 241 237 226 RUSI Individu 1709 1655 1647 1403 1325 1265 1221 1207 1137 1130 1119 1045 1036 1029 RUSI Individu 27 22	tb Cyrus Lawrence, 1980 tb Branden Ore, 2007 tb Lee Suggs, 2002 tb Terry Smoot, 1969 tb Branden Ore, 2006 tb Ken Oxendine, 1997 tb Shyrone Stith, 1999 HING YARDS tal tb David Wilson, 2011 tb Ryan Williams, 2009 tb Kevin Jones, 2003 tb Cyrus Lawrence, 1981 tb Lee Suggs, 2002 tb Darren Evans, 2008 tb Cyrus Lawrence, 1980 tb Lee Suggs, 2000 tb Branden Ore, 2006 rb Dwayne Thomas, 1993 rb Roscoe Coles, 1976 tb Shyrone Stith, 1999 rb Roscoe Coles, 1975 rb Phil Rogers, 1973 tb Maurice Williams, 1986 HING TOUCHDOV tal tb Lee Suggs, 2000 tb Lee Suggs, 2000 tb Lee Suggs, 2000	645 621 615 599 597 597 590 Team 3076 3069 2992 2975 2974 2932 2835 2793 2782 2757 2721 2706 2616 2600 VNS Teal 46 35	in 2008 in 1956 in 1983 in 1978 in 2005 in 1969 in 2011 in 1975 in 1983 in 1993 in 2000 in 1976 in 2010 in 1976 in 2011 in 1978 m in 2000 in 1999	150 PASS Individu 3243 3013 2976 2907 2743 2577 2393 2311 2264 2191 2134 2122 2110 2103 PASS Individu 24 22 21 19 19 18 17 17 16	qb Jim Druckenmiller, 1995 qb Bryan Randall, 2003 SING YARDS al qb Don Strock, 1972 qb Logan Thomas, 2011 qb Logan Thomas, 2012 qb Logan Thomas, 2013 qb Tyrod Taylor, 2010 qb Don Strock, 1971 qb Marcus Vick, 2005 qb Tyrod Taylor, 2009 qb Bryan Randall, 2004 qb Sean Glennon, 2006 qb Bryan Randall, 2002 qb Will Furrer, 1990 qb Maurice DeShazo, 1994 qb Jim Druckenmiller, 1995 SING TOUCHDOW al qb Tyrod Taylor, 2010 qb Maurice DeShazo, 1993 qb Brian Randall, 2004 qb Will Furrer, 1990 qb Logan Thomas, 2011 qb Logan Thomas, 2011 qb Logan Thomas, 2012 qb Jim Druckenmiller, 1996 qb Marcus Vick, 2005 qb Don Strock, 1972	Team 3348 3166 3071 3002 2850 2756 2695 2502 2473 2363 2229 /NS Team 24 24 21 20 188 18 18	in 2004 in 1972 in 2013 in 2012 in 2010 in 2007 in 1971 in 2003 in 2005 in 2004 in 2009 in 1990 in 2006 in 2002 in 1993 in 2004 in 2010 in 2011 in 1990	Individua 9 9 8 8 8 7 7 7 7 7 7 7	se Antonio Freeman	1999 1980 1980 1998 1972 1973 1973 1991 2001 2002 2013 Team 61 in 2000 61 in 2003 59 in 2010 57 in 1999 56 in 2002 55 in 1993 55 in 2005 51 in 2009 48 in 2004 48 in 2007 48 in 2011 Team
267 257 246 241 237 226 RUSI Individu 1709 1655 1647 1403 1325 1265 1221 1207 1137 1130 1119 1045 1036 1029 RUSI Individu	tb Cyrus Lawrence, 1980 tb Branden Ore, 2007 tb Lee Suggs, 2002 tb Terry Smoot, 1969 tb Branden Ore, 2006 tb Ken Oxendine, 1997 tb Shyrone Stith, 1999 HING YARDS tal tb David Wilson, 2011 tb Ryan Williams, 2009 tb Kevin Jones, 2003 tb Cyrus Lawrence, 1981 tb Lee Suggs, 2002 tb Darren Evans, 2008 tb Cyrus Lawrence, 1980 tb Lee Suggs, 2000 tb Branden Ore, 2006 rb Dwayne Thomas, 1993 rb Roscoe Coles, 1976 tb Shyrone Stith, 1999 rb Roscoe Coles, 1975 rb Phil Rogers, 1973 tb Maurice Williams, 1986 HING TOUCHDOV tal	645 621 615 599 597 597 590 Team 3076 3069 2992 2975 2974 2932 2835 2793 2782 2757 2721 2706 2616 2600 VNS Teal 46	in 2008 in 1956 in 1983 in 1978 in 1978 in 2069 in 1969 in 2011 in 1975 in 1983 in 1993 in 2000 in 2002 in 1974 in 1956 in 1999 in 2010 in 1976 in 2003 in 2009 in 2011 in 1978	150 PASS Individu 3243 3013 2976 2907 2743 2577 2393 2311 2264 2191 2103 PASS Individu 2103 PASS Individu 24 22 21 19 19 18 17 17 16 16 16	qb Jim Druckenmiller, 1995 qb Bryan Randall, 2003 SING YARDS al qb Don Strock, 1972 qb Logan Thomas, 2011 qb Logan Thomas, 2012 qb Logan Thomas, 2013 qb Tyrod Taylor, 2010 qb Don Strock, 1971 qb Marcus Vick, 2005 qb Tyrod Taylor, 2009 qb Bryan Randall, 2004 qb Sean Glennon, 2006 qb Bryan Randall, 2002 qb Will Furrer, 1990 qb Maurice DeShazo, 1994 qb Jim Druckenmiller, 1995 SING TOUCHDOW al qb Tyrod Taylor, 2010 qb Maurice DeShazo, 1993 qb Brian Randall, 2004 qb Will Furrer, 1990 qb Logan Thomas, 2011 qb Logan Thomas, 2012 qb Jim Druckenmiller, 1996 qb Marcus Vick, 2005 qb Don Strock, 1972 qb Grant Noel, 2001	Team 3348 3166 3071 3002 2850 2756 2695 2502 2473 2435 2391 2373 2363 2229 /NS Team 24 24 21 20 18 18 18 17 17	in 2004 in 1972 in 2011 in 2013 in 2012 in 2010 in 2007 in 1971 in 2003 in 2005 in 2004 in 2009 in 1990 in 2006 in 2002 in 1993 in 2004 in 2010 in 2011 in 1990 in 1990 in 1990 in 1990 in 1990 in 2011 in 1990 in 1990 in 2005 in 2012 in 1996 in 2003	9 9 8 8 8 7 7 7 7 7 7 6 TOTA Individua 28 22 21 17 14 13 13 13 12 12 12 12 TOTA Individua 168	se Antonio Freeman	1999 1980 1980 1998 1972 1973 1973 1981 2001 2002 2013 Team 61 in 2000 61 in 2003 59 in 2010 57 in 1999 56 in 2002 55 in 1993 55 in 2005 51 in 2009 48 in 2004 48 in 2007 48 in 2011 Team 474 in 2010
267 257 246 241 237 226 RUSI Individu 1709 1655 1647 1403 1325 1265 1221 1207 1130 1119 1045 1036 1029 RUSI Individu 27 22 21	tb Cyrus Lawrence, 1980 tb Branden Ore, 2007 tb Lee Suggs, 2002 tb Terry Smoot, 1969 tb Branden Ore, 2006 tb Ken Oxendine, 1997 tb Shyrone Stith, 1999 HING YARDS tal tb David Wilson, 2011 tb Ryan Williams, 2009 tb Kevin Jones, 2003 tb Cyrus Lawrence, 1981 tb Lee Suggs, 2002 tb Darren Evans, 2008 tb Cyrus Lawrence, 1980 tb Lee Suggs, 2000 tb Branden Ore, 2006 rb Dwayne Thomas, 1993 rb Roscoe Coles, 1976 tb Shyrone Stith, 1999 rb Roscoe Coles, 1975 rb Phil Rogers, 1973 tb Maurice Williams, 1986 HING TOUCHDOV tal tb Lee Suggs, 2000 tb Lee Suggs, 2000 tb Lee Suggs, 2000	645 621 615 599 599 597 597 590 Team 3076 3069 2992 2975 2974 2932 2835 2793 2782 2757 2771 2706 2616 2600 VNS Teal 46 35 35	in 2008 in 1956 in 1983 in 1978 in 2005 in 1969 in 2011 in 1975 in 1983 in 1993 in 2000 in 1976 in 2010 in 1976 in 2001 in 1978 in 2000 in 1978 in 2000 in 1978	150 PASS Individu 3243 3013 2976 2907 2743 2577 2393 2311 2264 2191 2134 2122 2110 2103 PASS Individu 24 22 21 19 19 18 17 17 16	qb Jim Druckenmiller, 1995 qb Bryan Randall, 2003 SING YARDS al qb Don Strock, 1972 qb Logan Thomas, 2011 qb Logan Thomas, 2012 qb Logan Thomas, 2013 qb Tyrod Taylor, 2010 qb Don Strock, 1971 qb Marcus Vick, 2005 qb Tyrod Taylor, 2009 qb Bryan Randall, 2004 qb Sean Glennon, 2006 qb Bryan Randall, 2002 qb Will Furrer, 1990 qb Maurice DeShazo, 1994 qb Jim Druckenmiller, 1995 SING TOUCHDOW al qb Tyrod Taylor, 2010 qb Maurice DeShazo, 1993 qb Brian Randall, 2004 qb Will Furrer, 1990 qb Logan Thomas, 2011 qb Logan Thomas, 2011 qb Logan Thomas, 2012 qb Jim Druckenmiller, 1996 qb Marcus Vick, 2005 qb Don Strock, 1972	Team 3348 3166 3071 3002 2850 2756 2695 2502 2473 2435 2391 2373 2363 2229 /NS Team 24 24 21 20 18 18 18 17 17	in 2004 in 1972 in 2013 in 2012 in 2010 in 2007 in 1971 in 2003 in 2005 in 2004 in 2009 in 1990 in 2006 in 2002 in 1993 in 2004 in 2010 in 2011 in 1990	Individua: 9 9 8 8 8 7 7 7 7 7 7 6 TOTA Individua: 28 22 21 17 14 13 13 13 12 12 12 12 TOTA Individua: 168 144	se Antonio Freeman	1999 1980 1980 1998 1972 1973 1973 1979 1981 2001 2002 2013 Team 61 in 2000 61 in 2003 59 in 2010 57 in 1999 56 in 2002 55 in 1993 55 in 2005 51 in 2009 48 in 2004 48 in 2007 48 in 2011 Team 474 in 2010 460 in 2003
267 257 246 241 237 226 RUS Individu 1709 1655 1647 1403 1325 1265 1221 1207 1137 1130 1119 1045 1036 1029 RUS Individu 27 22 21 21	tb Cyrus Lawrence, 1980 tb Branden Ore, 2007 tb Lee Suggs, 2002 tb Terry Smoot, 1969 tb Branden Ore, 2006 tb Ken Oxendine, 1997 tb Shyrone Stith, 1999 HING YARDS tal tb David Wilson, 2011 tb Ryan Williams, 2009 tb Kevin Jones, 2003 tb Cyrus Lawrence, 1981 tb Lee Suggs, 2002 tb Darren Evans, 2008 tb Cyrus Lawrence, 1980 tb Lee Suggs, 2000 tb Branden Ore, 2006 rb Dwayne Thomas, 1993 rb Roscoe Coles, 1976 tb Shyrone Stith, 1999 rb Roscoe Coles, 1975 rb Phil Rogers, 1973 tb Maurice Williams, 1986 HING TOUCHDOV tal tb Lee Suggs, 2000	645 621 615 599 599 597 590 Team 3076 3069 2992 2975 2974 2932 2835 2793 2782 2757 2721 2706 2616 2600 VNS Teal 466 35 35 35	in 2008 in 1956 in 1983 in 1978 in 1978 in 1969 in 1969 in 2011 in 1975 in 1983 in 1993 in 2000 in 1974 in 1956 in 1999 in 2011 in 1978 m in 2000 in 1978	150 PASS Individu 3243 3013 2976 2907 2743 2577 2393 2311 2264 2191 2134 2122 2110 2103 PASS Individu 24 22 21 19 19 18 17 17 16 16 16 16 16	qb Jim Druckenmiller, 1995 qb Bryan Randall, 2003 SING YARDS al qb Don Strock, 1972 qb Logan Thomas, 2011 qb Logan Thomas, 2012 qb Logan Thomas, 2013 qb Tyrod Taylor, 2010 qb Don Strock, 1971 qb Marcus Vick, 2005 qb Tyrod Taylor, 2009 qb Bryan Randall, 2004 qb Sean Glennon, 2006 qb Bryan Randall, 2002 qb Will Furrer, 1990 qb Maurice DeShazo, 1994 qb Jim Druckenmiller, 1995 SING TOUCHDOW al qb Tyrod Taylor, 2010 qb Maurice DeShazo, 1993 qb Tigh Tyrod Taylor, 2010 qb Maurice DeShazo, 1993 qb Tigh Tyrod Taylor, 2010 qb Maurice DeShazo, 1993 qb Tigh Touckenmiller, 1996 qb Marcus Vick, 2005 qb Don Strock, 1972 qb Grant Noel, 2001 qb Logan Thomas, 2011 qb Logan Thomas, 2011 qb Logan Thomas, 2001	Team 3348 3166 3071 3002 2850 2756 2695 2502 2473 2435 2391 2373 2363 2229 /NS Team 24 24 21 20 18 18 18 17 17	in 2004 in 1972 in 2011 in 2013 in 2012 in 2010 in 2007 in 1971 in 2003 in 2005 in 2004 in 2009 in 1990 in 2006 in 2002 in 1993 in 2004 in 2010 in 2011 in 1990 in 1990 in 1990 in 1990 in 1990 in 2011 in 1990 in 1990 in 2005 in 2012 in 1996 in 2003	Individua 9 9 8 8 8 7 7 7 7 7 7 6 TOTA Individua 28 22 22 21 17 14 13 13 13 12 12 12 12 TOTA Individua 168 144 132	se Antonio Freeman	1999 1980 1980 1998 1972 1973 1973 1979 1981 2001 2002 2013 Team 61 in 2000 61 in 2003 59 in 2010 57 in 1999 56 in 2002 55 in 1993 55 in 2005 51 in 2004 48 in 2004 48 in 2007 48 in 2011 Team 474 in 2010 460 in 2003 455 in 1999
267 257 246 241 237 226 RUS Individu 1709 1655 1647 1403 1325 1265 1221 1207 1137 1130 1119 1045 1036 1029 RUS Individu 27 22 21 21 16 13 13	tb Cyrus Lawrence, 1980 tb Branden Ore, 2007 tb Lee Suggs, 2002 tb Terry Smoot, 1969 tb Branden Ore, 2006 tb Ken Oxendine, 1997 tb Shyrone Stith, 1999 HING YARDS Ital tb David Wilson, 2011 tb Ryan Williams, 2009 tb Kevin Jones, 2003 tb Cyrus Lawrence, 1981 tb Lee Suggs, 2002 tb Darren Evans, 2008 tb Cyrus Lawrence, 1980 tb Lee Suggs, 2000 tb Branden Ore, 2006 rb Dwayne Thomas, 1993 rb Roscoe Coles, 1976 tb Shyrone Stith, 1999 rb Roscoe Coles, 1975 rb Phil Rogers, 1973 tb Maurice Williams, 1986 HING TOUCHDOV Ital tb Lee Suggs, 2000 tb Lee Suggs, 2000 tb Lee Suggs, 2000 tb Lea Suggs, 2000 tb Lee Suggs, 2000 tb Tommy Francisco, 1966 tb James Barber, 1972	645 621 615 599 597 597 597 590 Team 3076 3069 2992 2975 2974 2932 2835 2793 2782 2757 2721 2706 2616 2600 VNS Teal 46 35 35 33 33 33 33 33	in 2008 in 1956 in 1983 in 1978 in 1978 in 1969 in 1969 in 2011 in 1975 in 1983 in 1993 in 2000 in 2002 in 1976 in 1999 in 2010 in 1976 in 2003 in 2009 in 2011 in 1978 m in 2000 in 1999 in 2000 in 1999 in 2010 in 1976	150 PASS Individu 3243 3013 2976 2907 2743 2577 2393 2311 2264 2191 2103 PASS Individu 244 212 2110 2103 PASS Individu 24 191 19 18 17 17 16 16 16 16 15	qb Jim Druckenmiller, 1995 qb Bryan Randall, 2003 SING YARDS al qb Don Strock, 1972 qb Logan Thomas, 2011 qb Logan Thomas, 2012 qb Logan Thomas, 2013 qb Tyrod Taylor, 2010 qb Don Strock, 1971 qb Marcus Vick, 2005 qb Tyrod Taylor, 2009 qb Bryan Randall, 2004 qb Sean Glennon, 2006 qb Bryan Randall, 2002 qb Will Furrer, 1990 qb Maurice DeShazo, 1994 qb Jim Druckenmiller, 1995 SING TOUCHDOW al qb Tyrod Taylor, 2010 qb Maurice DeShazo, 1993 qb Tyrod Taylor, 2010 qb Maurice DeShazo, 1993 qb Tiyrod Taylor, 2010 qb Maurice DeShazo, 1993 qb Logan Thomas, 2011 qb Logan Thomas, 2012 qb Jim Druckenmiller, 1996 qb Marcus Vick, 2005 qb Don Strock, 1972 qb Grant Noel, 2001 qb Logan Thomas, 2013 qb Will Furrer, 1991	Team 3348 3166 3071 3002 2850 2756 2695 2502 2473 2435 2391 2373 2363 2229 /NS Team 24 24 21 20 18 18 18 17 17	in 2004 in 1972 in 2011 in 2013 in 2012 in 2010 in 2007 in 1971 in 2003 in 2005 in 2004 in 2009 in 1990 in 2006 in 2002 in 1993 in 2004 in 2010 in 2011 in 1990 in 1990 in 1990 in 1990 in 1990 in 2011 in 1990 in 1990 in 1990 in 2005 in 2012 in 1996 in 2003	Individua 9 9 8 8 8 7 7 7 7 7 7 6 TOTA Individua 28 22 21 17 14 13 13 13 13 12 12 12 TOTA Individua 168 144 132 126	se Antonio Freeman	1999 1980 1980 1998 1972 1973 1973 1981 1991 2001 2002 2013 Team 61 in 2000 61 in 2003 59 in 2010 57 in 1999 56 in 2002 55 in 1993 55 in 2005 51 in 2005 48 in 2004 48 in 2007 48 in 2011 Team 474 in 2010 460 in 2003 455 in 1999 443 in 2000
267 257 246 241 237 226 RUSI Individu 1709 1655 1647 1403 1325 1265 1221 1207 1137 1130 1119 1045 1036 1029 RUSI Individu 27 22 21 21 166 13 13 13	tb Cyrus Lawrence, 1980 tb Branden Ore, 2007 tb Lee Suggs, 2002 tb Terry Smoot, 1969 tb Branden Ore, 2006 tb Ken Oxendine, 1997 tb Shyrone Stith, 1999 HING YARDS tal tb David Wilson, 2011 tb Ryan Williams, 2009 tb Kevin Jones, 2003 tb Cyrus Lawrence, 1981 tb Lee Suggs, 2002 tb Darren Evans, 2008 tb Cyrus Lawrence, 1980 tb Lee Suggs, 2000 tb Branden Ore, 2006 rb Dwayne Thomas, 1993 rb Roscoe Coles, 1976 tb Shyrone Stith, 1999 rb Roscoe Coles, 1975 rb Phil Rogers, 1973 tb Maurice Williams, 1986 HING TOUCHDOV tal tb Lee Suggs, 2000 tb Lee Suggs, 2000 tb Easuggs, 2000 tb Haurice Williams, 1986 HING TOUCHDOV tal tb Lee Suggs, 2000 tb Lee Suggs, 2006 tb Tommy Francisco, 1966 tb James Barber, 1972 tb Ken Oxendine, 1996	645 621 615 599 597 597 597 590 Team 3076 3069 2992 2975 2974 2932 2835 2793 2782 2772 2721 2706 2616 2600 VNS Teal 46 35 35 33 33 33 33 33 33 33 33 33 33 33	in 2008 in 1956 in 1983 in 1978 in 2000 in 1978 in 2001 in 1978 in 2000 in 2000 in 1978 in 2000 in 200	150 PASS Individu 3243 3013 2976 2907 2743 2577 2393 2311 2264 2191 2103 PASS Individu 244 212 2110 2103 PASS Individu 24 191 19 18 17 17 16 16 16 16 15	qb Jim Druckenmiller, 1995 qb Bryan Randall, 2003 SING YARDS al qb Don Strock, 1972 qb Logan Thomas, 2011 qb Logan Thomas, 2012 qb Logan Thomas, 2013 qb Tyrod Taylor, 2010 qb Don Strock, 1971 qb Marcus Vick, 2005 qb Tyrod Taylor, 2009 qb Bryan Randall, 2004 qb Sean Glennon, 2006 qb Bryan Randall, 2002 qb Will Furrer, 1990 qb Maurice DeShazo, 1994 qb Jim Druckenmiller, 1995 SING TOUCHDOW al qb Tyrod Taylor, 2010 qb Maurice DeShazo, 1993 qb Tyrod Taylor, 2010 qb Maurice DeShazo, 1993 qb Tiyrod Taylor, 2010 qb Maurice DeShazo, 1993 qb Logan Thomas, 2011 qb Logan Thomas, 2012 qb Jim Druckenmiller, 1996 qb Marcus Vick, 2005 qb Don Strock, 1972 qb Grant Noel, 2001 qb Logan Thomas, 2013 qb Will Furrer, 1991	Team 3348 3166 3071 3002 2850 2756 2695 2502 2473 2435 2391 2373 2363 2229 /NS Team 24 24 21 20 18 18 18 17 17	in 2004 in 1972 in 2011 in 2013 in 2012 in 2010 in 2007 in 1971 in 2003 in 2005 in 2004 in 2009 in 1990 in 2006 in 2002 in 1993 in 2004 in 2010 in 2011 in 1990 in 1990 in 1990 in 1990 in 1990 in 2011 in 1990 in 1990 in 1990 in 2005 in 2012 in 1996 in 2003	Individua 9 9 8 8 8 7 7 7 7 7 7 6 TOTA Individua 28 22 22 21 17 14 13 13 13 12 12 12 12 TOTA Individua 168 144 132	se Antonio Freeman	1999 1980 1980 1998 1972 1973 1973 1979 1981 2001 2002 2013 Team 61 in 2000 61 in 2003 59 in 2010 57 in 1999 56 in 2002 55 in 1993 55 in 2005 51 in 2009 48 in 2004 48 in 2007 48 in 2011 Team 474 in 2010 460 in 2003 455 in 1999 443 in 2000 440 in 2005
267 257 246 241 237 226 RUS Individu 1709 1655 1647 1403 1325 1265 1221 1207 1137 1130 1119 1045 1036 1029 RUS Individu 27 22 21 21 16 13 13	tb Cyrus Lawrence, 1980 tb Branden Ore, 2007 tb Lee Suggs, 2002 tb Terry Smoot, 1969 tb Branden Ore, 2006 tb Ken Oxendine, 1997 tb Shyrone Stith, 1999 HING YARDS Ital tb David Wilson, 2011 tb Ryan Williams, 2009 tb Kevin Jones, 2003 tb Cyrus Lawrence, 1981 tb Lee Suggs, 2002 tb Darren Evans, 2008 tb Cyrus Lawrence, 1980 tb Lee Suggs, 2000 tb Branden Ore, 2006 rb Dwayne Thomas, 1993 rb Roscoe Coles, 1976 tb Shyrone Stith, 1999 rb Roscoe Coles, 1975 rb Phil Rogers, 1973 tb Maurice Williams, 1986 HING TOUCHDOV Ital tb Lee Suggs, 2000 tb Lee Suggs, 2000 tb Lee Suggs, 2000 tb Lea Suggs, 2000 tb Lee Suggs, 2000 tb Tommy Francisco, 1966 tb James Barber, 1972	645 621 615 599 597 597 597 590 Team 3076 3069 2992 2975 2974 2932 2835 2793 2782 2772 2721 2706 2616 2600 VNS Teal 46 35 35 33 33 33 33 33 33 33 33 33 33 33	in 2008 in 1956 in 1983 in 1978 in 1978 in 1969 in 1969 in 2011 in 1975 in 1983 in 1993 in 2000 in 2002 in 1976 in 1999 in 2010 in 1976 in 2003 in 2009 in 2011 in 1978 m in 2000 in 1999 in 2000 in 1999 in 2010 in 1976	150 PASS Individu 3243 3013 2976 2907 2743 2577 2393 2311 2264 2191 2103 PASS Individu 244 212 2110 2103 PASS Individu 24 191 19 18 17 17 16 16 16 16 15	qb Jim Druckenmiller, 1995 qb Bryan Randall, 2003 SING YARDS al qb Don Strock, 1972 qb Logan Thomas, 2011 qb Logan Thomas, 2012 qb Logan Thomas, 2013 qb Tyrod Taylor, 2010 qb Don Strock, 1971 qb Marcus Vick, 2005 qb Tyrod Taylor, 2009 qb Bryan Randall, 2004 qb Sean Glennon, 2006 qb Bryan Randall, 2002 qb Will Furrer, 1990 qb Maurice DeShazo, 1994 qb Jim Druckenmiller, 1995 SING TOUCHDOW al qb Tyrod Taylor, 2010 qb Maurice DeShazo, 1993 qb Tyrod Taylor, 2010 qb Maurice DeShazo, 1993 qb Tiyrod Taylor, 2010 qb Maurice DeShazo, 1993 qb Logan Thomas, 2011 qb Logan Thomas, 2012 qb Jim Druckenmiller, 1996 qb Marcus Vick, 2005 qb Don Strock, 1972 qb Grant Noel, 2001 qb Logan Thomas, 2013 qb Will Furrer, 1991	Team 3348 3166 3071 3002 2850 2756 2695 2502 2473 2435 2391 2373 2363 2229 /NS Team 24 24 21 20 18 18 18 17 17	in 2004 in 1972 in 2011 in 2013 in 2012 in 2010 in 2007 in 1971 in 2003 in 2005 in 2004 in 2009 in 1990 in 2006 in 2002 in 1993 in 2004 in 2010 in 2011 in 1990 in 1990 in 1990 in 1990 in 1990 in 2011 in 1990 in 1990 in 1990 in 2005 in 2012 in 1996 in 2003	Individua 9 9 8 8 8 8 7 7 7 7 7 7 7 7 7 7 6 1 1 1 1 1 3 1 3 1 3 1 3 1 2 1 2 1 2 1 2	se Antonio Freeman	1999 1980 1980 1998 1972 1973 1973 1979 1981 2001 2002 2013 Team 61 in 2000 61 in 2003 59 in 2010 57 in 1999 56 in 2002 55 in 1993 55 in 2005 51 in 2009 48 in 2007 48 in 2001 Team 474 in 2010 460 in 2003 455 in 1999 443 in 2000 440 in 2005

108	pk Matt Waldron, 2009	402	in 2007
107	pk Shayne Graham, 1999	400	in 1993
106	pk Brandon Pace, 2004	400	in 2004
103	pk Shayne Graham, 1998	391	in 2011
102	tb Branden Ore, 2006	359	in 2001
101	pk Dustin Keys, 2008	349	in 1996

PUNTS

ndividual			Team		
8	Gene Fish	er, 1967		89	in 2007
8	Brent Bow	den, 2007		88	in 1967
8	2 Jack Simcs	ak, 1968		82	in 1968
7	Bill Renne	r, 1982		81	in 2012
7	A.J. Hughe	es, 2012		80	in 1982
7	A.J. Hughe	es, 2013		79	in 1970
7	Chris Bauc	ia, 1989		79	in 1989
6	Brent Bow	den, 2008		79	in 2013
6	Gene Fish	er, 1966		74	in 1988
6	George Ro	berts, 1976		72	in 2008
6	Jack Willia	ms, 1952		71	in 1950
6	Jack Simcs	ak, 1969			
6	Chris Baud	ia, 1990			

PUNTING AVERAGE

Individu	al	Team	
45.1	Jimmy Kibble, 1997	44.2	in 2013
44.1	A.J. Hughes, 2013	43.8	in 2009
44.0	Brian Saunders, 2010	43.3	in 2010
43.8	Brent Bowden, 2009	43.2	in 2005
43.2	Nic Schmitt, 2005	42.3	in 2007
42.5	Brent Bowden, 2007	42.3	in 1979
42.3	Dave Smigelsky, 1979	42.1	in 1994
42.2	Nic Schmitt, 2006	42.0	in 1997
42.1	George Roberts, 1977	41.9	in 1984
42.1	Robbie Colley, 1994	41.6	in 2006
41.9	David Cox, 1984	41.5	in 1976
41.5	George Roberts, 1976	41.4	in 1977
41.5	Jimmy Kibble, 1998	41.2	in 1969
41.4	Andy Hromyak, 1972	40.8	in 1998
41.2	Jack Simcsak, 1969	40.7	in 1952
41.0	Dave Smigelsky, 1978	40.4	in 1978
41.0	David Cox, 1983	40.3	in 1983

PUNT RETURNS

ıd	dividual			ım
	51	John Ludlow, 1982	53	in 1982
	40	Ricky Hall, 1999	47	in 1998
	39	Antonio Freeman, 1994	47	in 2004
	38	Angelo Harrison, 1998	46	in 2005
	37	John Ludlow, 1980	45	in 1969
	37	Derek Carter, 1983	45	in 1983
	35	John Ludlow, 1981	44	in 1980
	35	André Davis, 2001	44	in 1994
	34	Tim Bosiack, 1970	44	in 1996
	34	Billy Myers, 1984	44	in 2013
	33	DeAngelo Hall, 2003	43	in 1970

PUNT RETURN YARDAGE

ndividu	al	Tea	m
510	Ricky Hall, 1999	711	in 2000
487	DeAngelo Hall, 2003	659	in 2007
467	Antonio Freeman, 1994	589	in 1994
455	Eddie Royal, 2007	572	in 1998
420	Frank Loria, 1967	572	in 2002
437	André Davis, 2001	560	in 2001
396	André Davis, 2000	558	in 1952
376	Angelo Harrison, 1998	554	in 1967
375	Billy Anderson, 1952	537	in 1957
352	DeAngelo Hall, 2002	537	in 2003
348	Jayron Hosley, 2009	518	in 1999
335	Billy Myers, 1984	451	in 1956
304	Eddie Royal, 2006	446	in 1958

KICKOFF RETURNS

١d	idividual			m
	33	Billy Hardee, 1973	67	in 1950
	25	Rich Matijevich, 1970	64	in 1973
	25	Marcus Mickel, 1989	50	in 1988
	24	Kenny Lewis, 1977	50	in 2010
	23	Larry Fallen, 1978	48	in 1971
	23	Richard Johnson, 2002	47	in 2011
	22	Bob Thomas, 1982	46	in 1974
	22	Jon Jeffries, 1987	46	in 2008
	22	André Kendrick, 2000	45	in 1977
	22	Dyrell Roberts, 2008	45	in 2007
	22	David Wilson, 2010	45	in 2012
	22	David Wilson, 2011		
	22	Demitri Knowles, 2013		

KICKOFF RETURN YARDAGE

Individu	al	Team	
758	Billy Hardee, 1973	1431	in 1973
595	Demitri Knowles, 2012	1136	in 2010
584	David Wilson, 2010	1082	in 2012
574	Dyrell Roberts, 2009	1075	in 1950
561	Jon Jeffries, 1987	994	in 2009
549	Mike Imoh, 2003	962	in 1971
546	Marcus Mickel, 1989	947	in 2008
545	Dyrell Roberts, 2008	941	in 2011
540	Kenny Lewis, 1977	909	in 1987
526	Larry Fallen, 1978	872	in 1988
501	Rich Matijevich, 1970	866	in 1977

INTERCEPTIONS

Individual			Team	
9	hb Ron Davidson, 1967	27	in 1967	
9	cb Jayron Hosley, 2010	25	in 1968	
7	lb Mike Widger, 1968	24	in 2002	
7	cb Billy Hardee, 1975	23	in 1954	
7	cb Gene Bunn, 1976	23	in 1998	
7	fs Ashley Lee, 1984	23	in 2000	
7	cb Tyronne Drakeford, 1992	23	in 2010	
6	s Lenny Smith, 1968	22	in 1984	
6	cb Gene Bunn, 1977	22	in 2007	
6	fs Willie Pile, 2000	21	in 1983	
6	cb Victor Harris, 2008	20	in 1963	
6	cb Stephan Virgil, 2008	20	in 2008	
6	cb Rashad Carmichael, 2009			

INTERCEPTION YARDAGE

6 cb Kendall Fuller, 2013

Individu	al	Team	
210	hb Johnny Watkins, 1960	594	in 1954
203	lb Mike Widger, 1968	475	in 1998
182	fs Ashley Lee, 1983	423	in 1968
171	fs Willie Pile, 2002	409	in 2002
166	cb Eric Green, 2003	404	in 2003
155	fs Ashley Lee, 1984	397	in 1967
149	hb Ron Davidson, 1967	365	in 2004
142	cb Victor Harris, 2008	364	in 2010
121	cb Tyronne Drakeford, 1992	355	in 1983
119	hb Dickie Beard, 1954	350	in 1984
119	rov Davon Morgan, 2010	335	in 2008
		325	in 1960

MISCELLANEOUS RECORDS

Overall record: *705-445-46 (120 seasons)

Overall winning seasons: 84 Overall losing seasons: 27 Overall .500 seasons: 9

Most wins in a season: 11 in 1999, 2000,

2005, 2007, 2010 & 2011 Most losses in a season: 10 in 1950

Most consecutive wins: 13 (Sept. 23, 1995 vs. Miami through Sept. 21, 1996 vs. Rutgers ...

Ended by Syracuse, Sept. 28, 1996)

Most consecutive losses: 10 (Sept. 30, 1950 vs. Quantico through Dec. 2, 1950 vs.

Maryland ... Ended against Marshall, Sept. 15, 1951)

Most wins at home in a season: 7 in 1996 & 2006

Most losses at home in a season: 4 in 1992 Most consecutive wins at home: 23 (Nov. 7, 1914 vs. Marshall through Oct. 9, 1920 vs.

1914 vs. Marshall through Oct. 9, 1920 vs. Emory & Henry ... Ended by Maryland, Oct. 23, 1920)

Most consecutive losses at home: 9 (Sept. 25, 1948 vs. George Washington through Oct. 27, 1951 vs. N.C. State ... Ended against Richmond, Nov. 17, 1951)

Most wins on the road in a season: 7 in 1963 & 1995 (includes neutral sites)

Most consecutive wins on the road: 9 (Sept.

30, 1995 vs. Pittsburgh through Sept.

14, 1996 vs. Boston College ... Ended by Syracuse, Sept. 28, 1996)

Most losses on the road in a season: 7 in 1950 (includes neutral sites)

Most consecutive losses on the road: 9 (Sept. 19, 1987 vs. Virginia through Sept. 24, 1988 vs. Syracuse ... Ended against Cincinnati, Oct. 15, 1988)

Undefeated seasons: 2; 1918 (7-0) & 1954 (8-0-1)

Winless seasons: 3; 1893 (0-2), 1948 (0-8-1) & 1950 (0-10)

Undefeated seasons at home: 55
Winless seasons at home: 6

Undefeated seasons on the road: 4; 1901, 1918, 1954 & 1995 (includes neutral sites)

Winless seasons on the road: 7 (includes neutral sites)

Most consecutive winning seasons: 21 (1993 through present)

Most consecutive losing seasons: 8 (1945 through 1952)

Overall record in season openers: 83-36-1 Overall record in season openers at home: 63-13-0

Most consecutive opening-game wins: 40 (1903 through 1942)

Most consecutive opening-game losses: 8 (1968 through 1975)

Most consecutive games scoring: 243 (Sept. 23, 1996 vs. Miami ... still ongoing at start of the 2014 season)

Most shutouts in a season: 7 in 1905 & 1906 Most consecutive shutouts: 7 (Nov. 7, 1903 vs. UNC through Oct. 22, 1904 vs. William & Mary ... Ended by UNC, Oct. 29, 1904)

Most shutouts by opponents in a season: 5 in five different seasons

Most consecutive shutouts by opponents:

5 (Sept. 25, 1948 vs. George Washington through Oct. 23, 1948 vs. Duke ... Ended against Army, Oct. 30, 1948)

Most ties in a season: 3; 1924, 1933 & 1946 Most consecutive ties: 2; five different times

*Temple forfeited a win to Tech during the 1986 season because of an ineligible player. (This win is not recognized by the NCAA.)

hokiesports.com

LONGEST PLAYS SINCE 1954

PUNT RETURNS

. •		•	
Yds.	Player	Opponent	Date
95	Frank Loria	Miami	11/4/67
94	Kyshoen Jarrett	Pittsburgh	9/15/12
87	André Davis	East Carolina	9/7/00
84	Justin Harper	Kansas	1/3/08
82	Bob Schweickert	VMI	11/28/63
82	Eddie Royal	Clemson	10/6/07
80	Frank Loria	Geo. Washington.	9/24/66
80	Frank Loria	Florida State	10/29/66
80	Antonio Freeman	Pittsburgh	10/22/94
80	Jayron Hosley	Central Michigan .	10/9/10
77n	Billy Hardee	Virginia	10/19/74
76	André Davis	West Virginia	10/12/00

KICKOFF RETURNS

Yds.	Player	Opponent	Date
100	Larry Fallen	Clemson	10/7/78
100	Victor Harris	Clemson	10/6/07
99	Tommy Walker	VMI	11/28/63
99	Eddie Hunter	South Carolina	10/11/86
98	Dyrell Roberts	Alabama	9/5/09
96	Terry Strock	Virginia	10/21/61

Demitri Knowles	North Carolina	10/6/12
Tommy Francisco	VMI	11/25/65
Dickie Longerbeam	Richmond	9/25/65
Billy Hardee	South Carolina	10/6/73
	Dickie Longerbeam Tommy Francisco	Billy Hardee

INTERCEPTION RETURNS

Yds.	Player	Opponent	Date
100	s Keion Carpenter	Miami	11/16/96
98	lb Jamel Smith	Rutgers	11/21/98
96	fs Willie Pile	Miami	12/7/02
95	s Kirk Alexander	Cincinnati	10/19/91
94	s Ashley Lee	Vanderbilt	11/12/83
90	Ib Randy Cockrell	Navy	10/3/87
88n	hb Johnny Watkins	William & Mary .	10/15/60
88	fs Ashley Lee	Vanderbilt	11/12/83
87	Ib Clarence Culpepper	William & Mary .	9/23/67
85	lb Mike Johnson	Appalachian St	10/23/82
85	rov Pierson Prioleau	Boston College	10/8/98
		_	

FIELD GOALS

Yds.	Player	Opponent	Date
61	c Wayne Latimer	.Florida State	.10/11/75
59	c Dave Strock	.So. Mississippi	11/4/72

56	s Paul Engle	.Virginia	10/15/77	
56	s Cody Journell	Boston College	11/2/13	
55	c Jack Simcsak	.Kentucky	10/11/69	
55	c Dave Strock	.So. Mississippi	11/4/72	
53	s Shayne Graham	.Clemson	9/12/98	
55	c Wayne Latimer	.Virginia	10/20/73	
53	c Dave Strock	.Oklahoma State	10/14/72	
52	s Shayne Graham	.Pittsburgh	10/30/99	
52	s Jud Dunlevy	.UNC	9/29/07	
52	s Chris Hazley	.UNC	11/13/10	
51	c Wayne Latimer	.Houston	10/12/73	
c: conventional-style s: soccer-style				

PUNTS

Yds.	Player	Opponent	Date
78	Gene Fisher	.at West Virginia1	.0/28/67
75	Jimmy Kibble	.at Pittsburgh1	1/22/97
75	Michael Branthover	.at Duke1	.0/29/11
71	Bill Renner	.Appalachian State1	.0/24/81
70	Jack Simcsak	.at Richmond	10/4/69

RUNNING PLAYS

Yds.		Player	Opponent	Date
96	qb	Bob Schweickert	Wake Forest	11/10/62
89	rb	Roscoe Coles	Auburn	10/4/75
88	fb	Ken Edwards	Florida State	11/2/68
87	tb	Kevin Jones	Temple	11/10/01
86	tb	J.C. Coleman	Duke	10/13/12
84	tb	Ryan Williams	Miami	11/20/10
82	hb	Phil Rogers	VMI	11/15/75
82	qb	Michael Vick	Boston College	9/30/00
81	qb	Al Clark	Rutgers	8/30/97
80	tb	Kevin Jones	Pittsburgh	11/8/03
77	qb	Warren Price	William & Mary	9/16/61
77n	tb	Tommy Francisco	Wake Forest	9/18/65
77	qb	David Lamie	William & Mary	10/8/77
77	tb	Trey Edmunds	Alabama	8/31/13
76	fb	George Constantinides	Richmond	10/21/67
76	fb	Jarrett Ferguson	Syracuse	11/14/98
76	tb	Chris Mangus	Western Carolina	9/7/13
75	qb	Michael Vick	Temple	11/20/99
75	qb	Bryan Randall	Syracuse	10/11/03

PASS PLAYS

Yds.		Players (Opponent)	Date
91	qb	Steve Casey to wb Sidney Snell (VMI)	11/17/79
88	qb	Erik Chapman to se Donald Wayne Snell (UR)	11/8/86
87	qb	Bryan Randall to se Ernest Wilford (Syracuse)	11/9/02
87n	qb	Bryan Randall to te Keith Willis (Syracuse)	11/9/02
85n	qb	Jim Druckenmiller to fl Bryan Still (Pittsburgh)	9/30/95
85	qb	Logan Thomas to se Marcus Davis (Pittsburgh)	9/15/12
83	qb	Treg Koel to se Antonio Freeman (West Va.)	9/26/92
83n	qb	Logan Thomas to fl Willie Byrn (UNC)	10/5/13
81n	qb	Tyrod Taylor to fl Danny Coale (Nebraska)	9/19/09
80	hb	Phil Rogers to wr Ricky Scales (Virginia)	10/20/73
80	qb	Jim Druckenmiller to fl Bryan Still (Boston College)	9/7/95
80	qb	Al Clark to fl Marcus Gildersleeve (Rutgers)	8/30/97
80	qb	Bryan Randall to Eddie Royal (Georgia Tech)	10/28/04
80	qb	Bryan Randall to Josh Morgan (Auburn)	1/3/05
80	qb	Ju-Ju Clayton to se Marcus Davis (Boston College)	10/10/09
78	qb	Don Strock to se Jimmy Quinn (Ohio)	10/23/71
78	qb	Will Furrer to tb Vaughn Hebron (West Va.)	10/6/90
75	qb	Bryan Randall to se Ernest Wilford (Syracuse)	11/9/02
n: non-sco	ring pl	ays	

THE LAST TIME ...

A PUNT WAS RETURNED FOR A TOUCHDOWN:

Sept. 15, 2012 Kyshoen Jarrett vs. Pittsburgh, at Pittsburgh, Pa., 94 yards VT William Likely of Maryland, at Blacksburg, Va., 63 yards Nov. 16, 2013 Onn

A KICKOFF WAS RETURNED FOR A TOUCHDOWN:

Oct. 6, 2012 Demitri Knowles vs. North Carolina, at Chapel Hill, N.C., 93 yards

Christion Jones of Alabama, at Atlanta, Ga., 94 yards Opp. Aug. 31, 2013

A PASS INTERCEPTION WAS RETURNED FOR A TOUCHDOWN:

Detrick Bonner vs. Western Carolina, at Blacksburg, Va., 37 yards Sept. 7, 2013 VT

Onn Dec. 31, 2013 Myles Jack of UCLA, at El Paso, Texas, 24 yards

A PUNT WAS BLOCKED:

VT Sept. 21, 2013 Kyle Fuller vs. Marshall, at Blacksburg, Va. Орр. Nov. 1, 2012 Gabriel Terry of Miami, at Miami Gardens, Fla.

A PUNT WAS BLOCKED FOR A TOUCHDOWN:

Sept. 21, 2013 Kyle Fuller blocked a Marshall punt and Derek DiNardo recovered it for a TD. VT

at Blacksburg, Va.

Aug. 30, 2008 T.J. Lee of ECU blocked a punt and returned it for a TD, at Charlotte, N.C. Opp.

A SAFETY WAS RECORDED:

VT Dec. 31, 2013 UCLA runner tackled in the end zone, at El Paso, Texas

Tech punter intentionally ran out of end zone vs. Boston College, at Tampa, Fla. Dec. 6, 2008 Opp.

A FUMBLE WAS RECOVERED FOR A TOUCHDOWN:

VT Nov. 9, 2013 Demitri Knowles vs. Miami, at Miami Gardens, Fla. Opp. Dec. 28, 2012 Khaseem Greene of Rutgers, at Orlando, Fla.

A FUMBLE OR INTERCEPTED FUMBLE WAS RETURNED FOR A TOUCHDOWN:

Dec. 6, 2008 Orion Martin vs. Boston College, at Tampa, Fla., returned fumble 17 yards VT Brent Urban of Virginia, at Blacksburg, Va., returned fumble 16 yards Nov. 24, 2012 Opp.

TEAMMATES RUSHED FOR 100 YARDS IN SAME GAME:

VT Oct. 2, 2010 Darren Evans (160) and Tyrod Taylor (121) vs. NC State, at Raleigh, N.C. Malcolm Thomas (185) and Kirby Dar Dar (108) of Syracuse, at Syracuse, N.Y. Oct. 1, 1994

A QB SURPASSED THE CENTURY MARK IN RUSHING AND PASSING IN ONE GAME:

Oct. 26, 2013 Logan Thomas (101 rushing; 214 passing) vs. Duke, at Blacksburg, Va. Dec. 31, 2013 Opp. Brett Hundley (161 rushing; 226 passing) of UCLA, at El Paso, Texas

OPPONENTS' LONGEST PLAYS

Longest run from scrimmage: 97 yards, rb Larry Key of Florida State, Nov. 20, 1976, at Tallahassee

Longest pass completion: 97 yards, qb Tim Hasselbeck to wr Dedrick Dewalt of Boston College, Nov. 26, 1999, at Blacksburg

Longest kickoff return: 100 yards, Leon Bright of Florida State, Nov. 16, 1974, at Tallahassee and Jim Stewart of Tulsa, Nov. 6, 1976, at Blacksburg

Longest punt return: 89 yards, Tommy Warner of Tulane, Sept. 20, 1957, at New Orleans

Longest interception return: 99 yards, Marcus Mauney of West Virginia, Nov. 23, 1974, at Blacksburg

Longest field goal: 56 yards, Ken Stadlin of Virginia, Sept. 29, 1984, at Blacksburg

Longest punt: 78 yards, Mark Fazzolari of West Virginia, Nov. 6, 1999, at Morgantown, W.Va

VARSITY LETTERMEN (1932-2013)

Α				
Abbott, Brooks				2012
Abraham, Jack		1969,	1970,	1971
Adams, Jake		1961,	1962,	1963
Adams, Jim			1946,	1947
Adams, Paul	. 1972,	1974,	1975,	1976
Adibi, Nathaniel	.2000,	2001,	2002,	2003
Adibi, Xavier	.2004,	2005,	2006,	2007
Agee, Peery				
Agemy, Jamel				
Aguilar, Art				
Albright, Kyle				
Albrittain, Chris				
Alexander, Kirk				
Alford, Dewayne				
Allen, Bob				
Allen, Bobby				
Allen, Jesse				
Ambers, Andy				
Amos, Mike				
Anders, Cliff				
Anderson, Billy				
Anderson, James				
Anderson, Lars				
Anderson, Van				
Andreadis, Chris				
Arbaugh, Mike				
Arians, Bruce		,		
Arkema, Matt				
Aromire, Boye				
Arrington, Marvin				
Arthur, Richard				
Asante, Kevin				
Ashworth, Fred				
Ausbrooks, Dwight				
Austin, Larry	. 1998,	1999,	2000,	2001


•	, , ,
В	
Baaqee, Mikal	2001, 2002, 2003, 2004
Babb, Billy	1962, 1963
Babione, Dale	1975, 1976, 1977
Baggett, Mason	2006
Bailey, Corbin	1956, 1957
Bailey, Darryl	1962, 1963, 1964
Bailey, Dave	1968, 1969, 1970
Bailey, Jeff	1977, 1978, 1979, 1980
Bailey, Leslie	1986, 1987, 1988, 1989
Bailey, Ricky	1983
Ballance, Jeff	1984, 1985, 1986
Ballard, Frank	1945, 1946, 1947
Banks, Antonio	1993, 1994, 1995, 1996
Banks, Jim	1976
Banks, Mac	1934, 1935, 1936
Barber, J.B	1971, 1972, 1973
Barbour, Billy	1942, 1946, 1947
Barefoot, Ken	1965, 1966, 1967
Barefoot, Ken (Jr.)	1987, 1988
Barfield, Tyler	2012
Barile, Ray	1959, 1960, 1961
Barnes, Mitcheal	1974, 1975, 1976
Barnette, Clyde	1958
Barns, Clinton	1945
Baron, Jim	1994, 1995
Baron, Woody	2013
Barry, Chris	1990, 1991, 1992, 1993
Barton, Bill	1968
Bartrug, Ed	1957, 1958, 1959
	1990, 1991, 1992, 1993
Bass, Trenton	1992, 1993, 1994
Battle, Kwamaine	2009, 2010
Baucia, Chris	1988, 1989, 1990
Baylor, Brad	1996, 1997
Beamer, Frank	1966, 1967, 1968
Beamer, Shane	1996, 1997, 1998, 1999
Beard, Dickie	1952, 1953, 1954, 1955
Beard, Ralph	1945, 1946, 1948, 1949
Bearekman, Larry	1972, 1973, 1974
	1998, 1999, 2000, 2001
	1946, 1947, 1948
	1973, 1974, 1975, 1976
	1983, 1984, 1985

Becton, Nick	2010, 2011, 2012
	1979, 1980
	2011, 2012
Belcher, Gippy	1940, 1942
Belcher, J.R	1937, 1938
	1972, 1973, 1974
	2012, 2013
	1949
	1995, 1996
	1971
	2009
	1993, 1994, 1993
	1997, 1998, 1999, 2000
Birtsch, Greg	1974, 1976, 1977, 1978
	1985, 1986, 1987, 1988
	1941, 1942
	1985, 1986
	1959
	1954
	1962, 1964
	1973, 1974, 1975
	1973, 1974, 1975, 1976
	1988, 1989, 1990, 1991 1961, 1962
	1967, 1968, 1969
	1987, 1988, 1989
	1979, 1980, 1981
	1971
	2011, 2012, 2013
	2006, 2007, 2008, 2009
	1952, 1953
	1973
	1987, 1988, 1990
	1969, 1970, 1971
	1939
	1932, 1934
	1982, 1983, 1984
	1995
	1945, 1946, 1947
	1964, 1965, 1966
	2007
	2000
	2009, 2010
	2008, 2009, 2010, 2011
,,	1951
	. 1974, 1975, 1976, 1977
	1987
	1974
	1984
	2012, 2013
•	1961, 1962, 1963
	1992, 1993
	2000, 2001
Brilliant, Ricky	1979
••	1956, 1957, 1958
	1987, 1988
	. 1982, 1983, 1984, 1985
Brooks, Jaymes	. 2008, 2009, 2010, 2011
	.1993, 1994, 1995, 1996
	. 2004, 2005, 2006, 2007 . 1952, 1953, 1954, 1955
Brown, Glenn	1972
	.1991, 1992, 1993, 1994
	.2006, 2007, 2008, 2009

Brown, Ralph1987, 1988, 1990

Brown, Robert		1980, 1981
Brown, Roger	. 1986, 1987	, 1988, 1989
Brown, Todd		1989, 1990
Brown, Wiley		2010, 2011
Brown, Wilson		
Browne, Wally		
Brownell, Jud		
Bruce, Donnie	1964	, 1965, 1966
Bruce, George		1987
Bruce, Maynard		
Bryant, Phil	. 1988, 1989	, 1990, 1991
Bryant, Tommy		1951
Bryson, Jimmy		1989, 1990
Buchanan, G.S		
Buckland, Jason		1998
Buie, Chris		
Bulheller, Eddie	1964	, 1965, 1966
Bunn, Gene		
Burchette, Noland	.2003, 2004	, 2005, 2006
Burke, John		
Burke, Leo		
Burks, Jim		
Burleigh, Bryan		
Burleson, Hayes		
Burnell, Keith		2000, 2001
Burnett, Chris		
Burnette, Gene		
Burnop, Mike		
Burns, Drew		
Burns, Tommy		
Burns, Vinnie		
Bush, Nick		
Bush, Rickey		1974
Buskirk, Blair		
Butler, Reggie		
Butler, Tee		
Byrd, Ken		
Byrd, Melendez		
Byrn, Willie		2012, 2013

С	
•	1962. 1963
, -	1975
,	1962, 1963
,	1937, 1938
,	1979, 1980, 1981
1.7	1954
	1989, 1990, 1991, 1992
	1988, 1989, 1990, 1991
	1986, 1989, 1990, 1991
	1950
	2005
	1980, 1981
,,	1975, 1976
,	2003
	1974, 1975, 1976
	2007, 2008, 2009, 2010
	1955, 1956, 1957
	1970, 1971, 1972
	1934, 1935
	1995, 1996, 1997, 1998
	2008, 2009, 2010, 2011
	2006, 2005, 2016, 2011
	1981, 1982, 1983, 1984
	1997, 1998, 1999, 2000
	1967, 1968
,	1970
o ,	1962
	1962, 1963
,,	1932, 1933
,,	1975
	1978, 1979, 1980, 1981
,,	1948, 1949, 1950
,	2013
	1946, 1947, 1949
	1987, 1988, 1989, 1990
	2006, 2007, 2008, 2009
,	1986, 1987
	1997, 1998, 1999
,	1992, 1994
	1941, 1942



Bruce Arians

Cheeseman, Jahre	20	07
Chung, Eugene	. 1988, 1989, 1990, 19	91
Church, Joe	1948, 1949, 19	50
Churchill, Bob	1962, 19	64
Clapp, Mike	19	86
Clark, Al	. 1995, 1996, 1997, 19	98
Chuck Clark	20	13
Clark, Daniel	19	42
Clark, Gerald	1939, 1940, 19	41
Clarke, Jake	. 1980, 1981, 1982, 19	83
Clayton, Ju-Ju	2009, 2010, 20	11
Clifton, Chris	. 2002, 2003, 2004, 20	05
Cline, Kalvin	20	13
Clowney, David	. 2003, 2004, 2005, 20	06
Coale, Danny	.2008, 2009, 2010, 20	11
Cobb, Freddie	19	66
Cobb, Lamar	2000, 2001, 20	02
Cockrell, Randy	. 1986, 1987, 1988, 19	89
Cogan, Dennis	19	71
Colas, Cols	. 2000, 2001, 2002, 20	03
Cole, Michael	20	12
Coleman, Hank	. 1992, 1993, 1994, 19	95
Coleman, J.C.		
Coleman, Jim	1938, 1939, 19	40
Coleman, Rainer	1984, 19	85
Coles, D.J	.2009, 2010, 2011, 20	13
Coles, Roscoe	. 1974, 1975, 1976, 19	77
Colley, Robbie	1992, 1993, 19	94
Collins, J.R	. 2010, 2011, 2012, 20	13
Collis, Chris	19	69
Collum, Pete	1947, 1948, 19	49
Colobro, Nick	1970, 1971, 19	72
Comer, Glen	19	77
Conaty, Billy	. 1993, 1994, 1995, 19	96
Conlin, Jon	19	70
Connor, Bobby	1955, 1956, 19	57
Constantinides, George	21966, 1967, 19	68
Conte, Augie	20	13
Conway, Travis	2001, 2003, 20	04
Cook, Rusty	19	83
Cooke, Donnie	1969, 19	70
Cooke, Jack	1946, 19	47
Cooper, Chad	. 2001, 2002, 2003, 20	04
Cooper, Ron	20	10
Cooper, Tom	1974, 1975, 19	76
Copeland, Otis	1982, 19	83
Copenhaver, Jim		
Cosh, Chris	1977, 1978, 19	79
Cothran, Bo	1987, 19	88
Courtney, Chris	19	73
Cowan, Howard		
Cowne, John	.1980, 1981, 1982, 19	83
Cox, David	1983, 1984, 19	85
Cox, Joe		
Cox, Mark		
Cox, Mike	19	92
Cox, Rod		
Coyner, Doug	19	71

VARSITY LETTERMEN



Tyronne Drakeford

	1959, 1960
	1977
Cranwell, Billy	1954, 1955, 1957
Cranwell, Dickie	1963, 1964
Crawford, James	1996
Crawford, Michael	2000, 2001, 2002, 2003
Creasey, Skip	1973, 1974
Creekmore, Larry	1967, 1968, 1969
	1952, 1953
	1935, 1936, 1937
Crigger, Dee	1967, 1968, 1969
	1992
Cruickshank, Bobby	1954, 1955, 1956
	1983, 1984, 1985
Cuba, Chuck	1954, 1955
Culicerto, Phil	1982
Cullen, Nick	1987, 1988, 1989, 1990
	1965, 1966, 1967
	1966, 1968
	1974, 1975
	1997, 1998, 1999

D	
D'Antuono, Eddie	2013
Dabbs, Bobby	1971, 1972
Dahl, Jeff	1979, 1980, 1981
Dale, Carroll	.1956, 1957, 1958, 1959
Daley, Bill	1954, 1955, 1956
Dalzell, Tom	1954, 1956
Daniels, Greg	.1988, 1989, 1990, 1991
Daniels, Mike	.2001, 2002, 2003, 2004
Daniels, Sam	1992
Daniels, Vince	1984
Darnell, W.T	1937
Davidson, Ron	1966, 1967, 1968
Davie, Jim	.1983, 1984, 1985, 1986
Davis, André	.1998, 1999, 2000, 2001
Davis, Anthony	. 1999, 2000, 2001, 2002
	1990, 1991, 1992
Davis, Ernie	.1986, 1987, 1988, 1989
	1949
Davis, Jim	.2000, 2001, 2002, 2004
Davis, Junior	1936, 1937
Davis, Marcus	.2009, 2010, 2011, 2012
Davis, Paul	1979, 1980
Davis, Robert	1990
	1973, 1974, 1975
Davis, Rondal	1974, 1975, 1976
Davis, William	1941, 1942
Davison, Bloice	1958, 1959, 1961
Dawson, Scott	1966, 1967
Dawyot, Pete	1967, 1968, 1969
	. 1951, 1952, 1953, 1954
	.2008, 2009, 2010, 2011
Dedo, Damon	1965, 1966, 1967
DeHart, David	1975, 1976, 1977
DelRicco, George	. 1992, 1993, 1994, 1995
DelViscio, Nick	1968, 1969, 1970
DeMarr, Buddy	1970, 1971
	1999, 2000, 2001
•	, , ,

DeMuro, Phil1937, 1938, 1939
Denardo, Bruce1970
Denardo, Pat1947, 1948
DePoy, James1990, 1991, 1992
DeShazo, Dick1946, 1947
DeShazo, Maurice1992, 1993, 1994
Develli, Jared2004, 2005, 2006, 2007
Devlin, W.H1937, 1938
Dew, Nick2011
Dick, Kevin1973, 1974, 1975
Dickerson, Herman1934, 1935, 1936
Dillard, Brandon2007, 2009
DiNapoli, Gennaro1994, 1995, 1996, 1997
DiNardo, Derek2011, 2012,2013
Divers, Don1954, 1955, 1956
Dobbins, John1970, 1971, 1972
Dodge, Ben1934, 1935
Dodson, Dennis1971, 1972, 1973
Dodson, George1973
Dolphin, Dave1975, 1976, 1978
Donahue, Mike1999, 2000
Donnelly, Sean1985, 1986, 1987
Dotson, William1990, 1991
Doty, Jeff1991
Dove, Mitch1986, 1988
Dovel, Scott1978, 1979, 1980, 1981
Doxey, Lloyd1935, 1936, 1937
Dozier, Vernon1993, 1994
Drager, Chris2008, 2009, 2010, 2011
Drakeford, Tyronne1990, 1991, 1992, 1993
Drew, Greg1986, 1987
Drinkard, John1977, 1978, 1979
Druckenmiller, Jim 1993, 1994, 1995, 1996
Dudley, Tim1985
Dunlevy, Jud2007
Dunn, Jon2001, 2002, 2003, 2004
Dunn, Randall2011, 2012
Dutton, Hubert
Dyer, Daniel2011, 2012,2013
, - , - = =============================

Eadie, Josh	2010
Eakin, Lowell	1980
Easlick, Doug	2001, 2002, 2003
Eastman, Frank	1957, 1959
Ebert, Dave	1954, 1955, 1956
Eddy, Danny	1987, 1988, 1989
Edison, Pedro	1996
Edmond, Tyron	. 1995, 1996, 1997, 1998
	.1993, 1994, 1995, 1996
Edmonds, Johnnie	1980
Edmunds, Trey	2013
Edwards, Billy	1963, 1964, 1965
Edwards, Danny	1995
Edwards, Ken	1967, 1968, 1969
Edwards, Lacy	1962, 1963, 1964
Edwards, Randall	1961
Edwards, Tariq	2010, 2011, 2013
Edwards, Tommy	1993, 1994
Ekanem, Ken	2013
Ellenbogen, Bill	1971, 1972
Ellis, Chris	. 2004, 2005, 2006, 2007
Ellison, M.L	1938, 1939
Ellison, Shelly	1996, 1997
Ellsworth, Steve	. 1983, 1984, 1985, 1986
Engelberger, John	. 1996, 1997, 1998, 1999
England, Ray	1955, 1956, 1957
Engle, Paul	1976, 1977, 1978
English, Red	1932, 1933
Evans, Darren	2008, 2010
Evans, George	.1979, 1980, 1981, 1982
Everett, David	1985, 1986, 1987
Exum, Antone	.2010, 2011, 2012, 2013

F	
Facyson, Brandon	2013
Fallen, Larry	1977, 1978
Farmer, Dave	1965, 1966
Farmer, John	1961
Farr, Jim	1958, 1959, 1960
Farris, Caleb	2012, 2013
Faulkner, Mike	1975, 1976, 1978, 1979

Felber, Matt	2001
Ferebee, Rashad	
Ferguson, Jarrett1998, 199	
Ferguson, Lorenzo	1997, 1998
Ferrell, William199	92, 1993, 1994
Finnegan, Matt	2007
Fisher, Bud194	18, 1949, 1950
Fisher, Gene196	55, 1966, 1967
Fittro, Louis	
Fitts, Ray1982, 198	33, 1984, 1985
Fitzgerald, John198	
Fitzgerald, Kelly	1989
Fitzgerald, Mickey1976, 197	77, 1978, 1979
FitzHugh, John198	35, 1986, 1987
Fixx, Jimmy	1938
Fleenor, Glen	1953
Flowers, Brandon200	5, 2006, 2007
Flowers, William	1996
Foltz, Joe	1942
Foran, Jay	1990
Forbes, Charles	1945
Ford, Gillett1979, 198	30, 1981, 1982
Forrest, Chris	1985
Forrest, Jamie	1997
Foster, Moses197	74, 1975, 1976
Foussekis, George196	55, 1966, 1967
Fox, Bill	1977
Fox, Rich1986, 198	37, 1988, 1989
Francisco, Tommy196	64, 1965, 1966
Frank, Ron	1962, 1963
Franklin, Milton	1982, 1984
Frazee, Barry	1956, 1957
Frederick, Eustace	1950, 1951
Freeman, Antonio1991, 199	2, 1993, 1994
Freund, Scott	1991
Friday, Steven200	08, 2009, 2010
Frontain, Ken	1982, 1983
Frulla, Bob198	84, 1985, 1986
Fry, Hannon	1980, 1981
Fry, Keener	1980
Frye, Brandon	2005, 2006
Frye, Desmond	2012, 2013
Fuerst, Gary	1977
Fuller, Austin	2009, 2010
Fuller, Corey	2012
Fuller, Kendall	2013
Fuller, Kyle2010, 20	
Fuller, Nelson194	
Fuller, Vincent2001, 200	
Furrer, Will1988, 198	89, 1990, 1991
G	

G	
Gadell, Greg	2013
Gaines, Jerry	1971
Gallagher, Jack	1941, 1942, 1946
Galloway, Steve	1972, 1973, 1975
Gambone, John	1978, 1979, 1980
Garber, Barry	1972, 1973, 1974
Garcia, Sal	1964, 1965, 1966
Garland, Roger	1990, 1991
Gates, Chester	1951
	1936, 1938
Gayle, James	2010, 2011, 2012, 2013
	2011
George, George	2011, 2012
German, Bob	1969, 1970, 1971
Giacolone, Mike	1979, 1980, 1981, 1982
Gibson, Jacob	2001, 2002, 2003
Gibson, Keith	1973, 1974, 1975, 1976
Gibson, Laurence	2012, 2013
Gibson, Lyndell	2009, 2010
, ,	2005
Gildersleeve, Marcus.	1996, 1997, 1998
Gillespie, Dave	1961, 1962
"	1948, 1949, 1950
Glatthorn, Bruce	1969, 1970, 1971
Glennon, Sean	2004, 2006, 2007, 2008
Glick, Chris	1994
,	2004
	1986, 1987
,	1961
Goodman, Richard	1948, 1949

Goodwin, John			
Gordon, Corey	.2004, 20	05, 2006	, 2007
Gordon, Leon			
Gore, Brandon			
Gorham, Billy		2006	, 2007
Gosney, H.W		1938	, 1939
Gouveia-Winslow, Jero	n20	10, 2011	, 2012
Gowin, Will		1987	, 1988
Graham, Richard	20	07, 2008	, 2009
Graham, Shayne	.1996, 19	97, 1998	, 1999
Granby, John	.1987, 19	88, 1989	, 1991
Grantham, Todd	.1985, 19	86, 1987	, 1988
Grantz, Shon			1989
Graves, John	.2007, 20	008, 2009	, 2010
Graves, Preston		1939	, 1940
Gray, Keith			
Gray, Torrian	.1993, 19	94, 1995	, 1996
Grayson, Shawn			
Green, Dave	19	61, 1962	, 1963
Green, Eric	.2000, 20	01, 2003	, 2004
Green, Jerry			
Green, Larry	.1993, 19	94, 1995	, 1997
Green, Newt	19	61, 1962	, 1963
Greene, Der'woun			
Greenwood, Todd	.1982, 19	83, 1984	, 1985
Gregory, Bob			
Gregory, Tony	.2010, 20	11, 2012	, 2013
Gresh, Trey	2	011, 2012	,2013
Griffin, James			
Griffith, Bob			
Grimm, Chad			
Grimm, Cody			
Grinus, Bill			
Grizzard, Harold	19	51, 1952	, 1953
Groom, Tommy			
Grove, Jake			
Grube, Chad			
Gwaltney, Dwayne	19	84, 1985	, 1986

Н	
Hackbirth, David	1989, 1990
	1993, 1994, 1995, 1996
Hair, Tally	1994
Hairston, Kerwin	1996, 1997
Hale, Steve	1985, 1986, 1987, 1988
	1932
Hall, DeAngelo	2001, 2002, 2003
Hall, George	1968, 1969, 1970
Hall, John	1954, 1955, 1956
Hall, Ricky	1979
Hall, Ricky	1998, 1999
Hall, Tom	1986, 1987, 1988
	2004, 2005, 2006, 2007
	1972, 1973
	1945
	2002, 2003, 2004, 2005
	2011
	1992, 1993, 1994
	1996, 1997, 1998
	1963, 1964, 1965
	1949, 1950
	2000, 2001, 2002
	1973, 1974, 1975
	1952, 1953, 1954
	1949, 1950
	1989, 1990, 1991
	2012
	1974, 1975
	2004, 2005, 2006, 2007
	1982, 1984, 1985
	1958, 1960
	2005, 2006, 2007, 2008
	1960
, ,	1995, 1996, 1997, 1998
,	1982, 1983, 1984
	2000
	1966, 1967, 1968
	2004, 2005, 2006
	1996, 1997, 1998, 1999
	1996, 1997, 1999, 2000
	1961
Hawkins, Scott	1969, 1971

Hawkins, Tommy	
Hayes, Eric	
Haynes, Jeff	
Hazley, Chris	
Hazzard, Noland1982	
Heath, George1973,	
Hebron, Vaughn1989,	
Hedrick, Jim	
Hegamyer, William	
Heizer, Jim Heizer, Mike	
Henderson, Bert	
Henderson, Chris	
Henderson, John1938	
Henley, Stacy1991,	1992 1993 1994
Henry, Kent	
Henry, Mel	
Henry, Pat	
Herb, Charlie	
Herdman, Darwin 1987,	
Herndon, John	
Herndon, Larry	1973
Hess, Bob	.1945, 1946, 1947
Hewitt, Wayne	1964
Hickam, Jim	1962, 1963
Hicks, Philip	
Hiler, Dick	
Hill, Brenden	
Hill, Cris2008	
Hill, Danny1976	
Hill, Mike	
Hill, Robert	
Hill, Scott1986	
Hilman, J.B	
Hines, Charlie	
Hite, Billy1979	
Hite, Gene	
Hobbs, Fran	
Hodges, G.D	
Hodges, Mike	
Hodgson, Andy	
Hoepner, Fuller	2013
	1022
	1933
Hoffmann, Joe	1942, 1946
Hoffmann, Joe Holbrook, Gerald	1942, 1946 1960, 1961
Hoffmann, Joe Holbrook, Gerald Holbrook, Wynston	1942, 1946 1960, 1961 1962
Hoffmann, Joe Holbrook, Gerald Holbrook, Wynston Holland, Brandon	1942, 1946 1960, 1961 1962 2007
Hoffmann, Joe Holbrook, Gerald Holbrook, Wynston Holland, Brandon Holland, Jeff	1942, 1946 1960, 1961 1962 2007 .1993, 1994, 1995
Hoffmann, Joe Holbrook, Gerald Holbrook, Wynston Holland, Brandon Holloway, Stephan	1942, 1946 1960, 1961 1962 2007 .1993, 1994, 1995 .1989, 1990, 1991
Hoffmann, Joe	

Hunsucker, Jeff1971	
Hunt, Steven1996, 1997, 1998, 1999	
Hunter, Ben1959	
Hunter, Eddie1983, 1984, 1985, 1986	
Hurd, Caleb1996, 1997, 1998, 1999	
Hurd, Scott1975, 1976	
Hvozdovic, Mike1962, 1963, 1964	
Hyman, Josh2004, 2005, 2006, 2007	

llardo, Leno	1982
Immel, Hank	1968
moh, Mike	2003, 2004, 2005
Inge, Jerry	1973, 1974, 1975
Ingles, Bud	1935, 1936
lrby, Korey	1994, 1995, 1996, 1997
ttner, Jack	1946, 1947, 1948, 1949
lvanac, John	1969, 1970

J	
Jackson, Pete	1980, 1981
Jackson, Robby	1983, 1984, 1985
Jackson, T.J	2000, 2001
Jackson, Waverly	.1993, 1994, 1995, 1996
Jacobsen, Steve	1977, 1980, 1981
Jamerson, Bill	1954, 1955
Jamerson, Phil	1980
James, Bill	1940, 1941, 1942
Jamison, Randy	1982, 1985, 1986
Jarrett, Kyshoen	2011, 2012, 2013
Jefferson, Kenny	2008, 2009
Jeffries, Jon	1987, 1988, 1991
Jennings, Bryan	.1993, 1994, 1995, 1996
Joe, Tony	1996
Johns, Eddie	1969, 1970, 1971
Johnson, Emmett	.1998, 1999, 2000, 2001
Johnson, Erick	1964, 1965, 1966
	2008, 2009
Johnson, James	1977, 1978
Johnson, Loren	. 1995, 1996, 1997, 1998
Johnson, Mark	. 1981, 1983, 1984, 1985
Johnson, Mike	.1980, 1981, 1982, 1983
Johnson, Richard	. 2001, 2002, 2003, 2004
	1946
Johnson, Stacy	1985, 1986
Johnson, Steve	. 1984, 1985, 1986, 1987
Johnson, Stud	1941, 1942
Johnson, Ted	1942, 1946
	. 1981, 1982, 1983, 1984
Jones, Brad	1989, 1990
	1992
Jones, Dave	1934, 1935, 1936
Jones, Earnie	. 1984, 1985, 1986, 1987
Jones, Grover	1954, 1955, 1956
	1983
	1987, 1988, 1989
	.1980, 1982, 1983, 1984
	2001, 2002, 2003
	1962, 1963, 1964
	.1990, 1991, 1992, 1993
Jones, Victor	. 1984, 1985, 1986, 1987
Joseph, Bernard	1983
, ,	2011, 2012
	1973
Judy, Ben	1940, 1941, 1942

K	
Kadela, Dave	1998, 1999, 2000
Kapp, Anthony	1995
	1970, 1971, 1972
Kassem, Shakeep	1950
Kautz, J.R	1945
Keatley, Chip	1976, 1977, 1978
Keeffe, Kevin	1984, 1985, 1986, 1987
	1950
Keiffer, Ed	1981, 1982, 1983
	2000, 2001, 2002
Kelly, Dickie	1963, 1964
Kendrick, André	1997, 1998, 1999, 2000
Kenley, Mike	1977, 1978
Kennedy, Tony	1989, 1990, 1991, 1992
Kennedy, W.P	1935
Kerfoot, Billy	1952, 1953, 1954
Kern, Dick	1939, 1940, 1941
Kernan, Charlie	1948, 1949, 1950

Keyes, Howard		
Keys, Dustin		
Keys, Greg		
Kezmarsky, Greg		
Kibble, Jimmy		
Kidd, Randolph		1987
Kilpatrick, Baird		1988
Kincaid, Al	1967, 1968,	1969
King, Billy	1975,	1976
King, Brad		1988
King, Chad	1991,	1992
King, E.S	1937,	1938
King, Eric		
King, Jeff	. 2002, 2003, 2004,	2005
King, Julian	1951, 1952,	1953
King, Scott	2006,	2007
Kinzer, Chris	. 1985, 1986, 1987,	1988
Kinzer, John	2004,	2005
Kitts, Jimmy (Jr.)	1947,	1949
Knight, DeWayne	. 1990, 1991, 1992,	1993
Knowles, Demitri	2012,	2013
Knupp, Kent	1976, 1977,	1978
Kocicka, Mike		1997
Koel, Treg	1992,	1993
Kosco, Joe		1950
Kovac, Mike	1978, 1979,	1980
Kraynak, Ed		
Krebs, Chris	. 1998, 1999, 2000,	2001
Kreiter, Vic		
Kristensen, Eric		2013
Kritsky, Thor	1980, 1981,	1982
Kroehling, J.H	1946,	1947
Kuhn, Richard	1949,	1950
Kujawa, Anthony		1941
Kushner, Larry	1968, 1969,	1970
Kwiatkowski, Frank	1950, 1951,	1952
L		

L	
	1970
Lallis, Jason	2001, 2002, 2003, 2004
Lambert, Ken	1974
Lambo, Anthony	1997, 1998, 1999, 2000
Lamie, David	1975, 1976, 1977, 1978
Landrum, Ken	1991, 1992, 1993, 1994
	2009, 2010, 201
	1994, 1995
	1977, 1978, 1979
	1989, 1990, 1991, 1992
	1985, 1986
Latimer Wayne	1973, 1974, 1975
Latina John	1976, 1977, 1978
	1979, 1980, 198
	1974
	1948, 1949, 1950
	1948, 1949, 1938
	1979, 1980, 1981, 1982
	1979, 1980, 1981, 1982
	1939, 1940, 194
	1939, 1940, 194
	1942
	195
	199
	2011, 2012, 2013
	1985, 198
	1980, 1983, 1984
	1982, 1983, 1984
	2003, 2005, 2006
	1998, 1999, 2000
	1963
	1972, 1973
	1946, 1947, 1948
	1977, 1978
	2002, 2003, 2004, 2005
	2006, 2007, 2008
	1977, 1978, 1979
	2000, 2002, 2003, 2004
	1992, 1993, 1994, 1995
	1960
	193
	1972
,	1982, 1983, 1984
	2004
	1954, 1955
	1965, 1967, 1968
LoPresti, Mike	1988



oria, Frank	1965, 1966, 1967
owe, Zac	2006
owery, Curt	1973, 1974, 1975, 1976
ucas, Sean	1986, 1988, 1989
uckett, Zach	2007, 2009, 2010
uczak, Ki	1949, 1950, 1951
udd, Danny	1973
udlow, John	1979, 1980, 1981, 1982
udwig, Mitchell	2013
ugar, Jimmy	1956, 1957
uongo, Len	1967, 1968
uraschi, Ron 1977	, 1978, 1979, 1980, 1981
uttrell, Bob	1951, 1952, 1953, 1954

M	
Maccaroni, Warren	1960, 1961
	2011, 2012, 2013
Maguigan, Steve	1970, 1971, 1972
	1945
	1971
Malleck, Ryan	2011, 2012
	. 1992, 1993, 1994, 1995
	2003, 2004
	1957
	2013
	1984
	. 2001, 2002, 2003, 2004
-	2012
	1998, 2000
	2002
	2011, 2012
	.2005, 2006, 2007, 2008
	1974
	. 1986, 1987, 1988, 1989
	.2006, 2007, 2008, 2009
	1972, 1973, 1974
,	2010, 2011, 2012
	.2002, 2003, 2004, 2005
	1992, 1993, 1994
	. 2005, 2006, 2007, 2008
	. 1980, 1981, 1982, 1983
	1962, 1963
	1941, 1942, 1946
	1960, 1961
	1937
,	1987, 1989
	1969, 1970, 1971
	1967, 1968
	1992
	.2001, 2002, 2003, 2004
	2001, 2002, 2003, 2004
	.1986, 1987, 1988, 1989
	1971, 1972, 1973
	.1973, 1974, 1975, 1976
	1941, 1942
	.1990, 1991, 1992, 1993
•	1940, 1941, 1942
. •	1940, 1941, 1942
**	1973, 1974
	1973, 1974
	2011, 2012, 2013
	1973, 1974, 1975
iricballici, blacc	1373, 1374, 1373
	105

VARSITY LETTERMEN

	ld, Carl	1977,	1978,	1979, 1980
McDoug	ald, Doug			
McGinle	y, Ray			1973
McGinni	s, Bill			1960
McGloth	lin, Dave			1976
McGrath	, Danny			.2005, 2006
	y, Dylan			
	n, Ron			
	, J.A			
	Tony			
	n, Dahman			
	ılin, Jonathar ın, Damien			
	, Bart			
	, bart latt			
	Todd			
	Kevin			
Mehr, To	m	1981,	1983,	1984, 1985
	s, Gus			
Meriwet	her, Otey (Jr.)		1947,	1948, 1949
Messam	ore, Claude			1965
	sel, Bucky			
	harley			
	ave			
	Aarcus			
	Anthony			
	Nick			
	Timom			
	aine			
	ck			
	ndrew			
	ndy			
	, arry			
Miller, Ja	mes	2001,	2002,	2003, 2004
	ilt			
Mills, Ra	y			.1932, 1933
	n, John			
	oland			
	, Steve			
	, Gary			
	, Jon chard			
	Derrius			
	nery, Isaac			
	11C1 y, vv 111		2003,	2004, 2005
	ohn	1952,	1953,	
Moon, R	ohnuss	1952,	1953,	1956, 1957 .1956, 1957
Moon, R Moon, W	ohn uss /ayne	1952,	1953,	1956, 1957 .1956, 1957 1975
Moon, R Moon, W Mooney,	ohn uss/ayne Dan	1952,	1953, 1965,	1956, 1957 .1956, 1957 1975 1966, 1967
Moon, R Moon, W Mooney, Moore, G	ohn uss/ayne Dan Corey	1952,	1953, 1965, 1997,	1956, 1957 .1956, 1957 1975 1966, 1967 1998, 1999
Moon, R Moon, W Mooney, Moore, C Morgan,	ohn/ayne Dan Corey	1952,	1953, 1965, 1997,	1956, 1957 1956, 1957 1975 1966, 1967 1998, 1999 1932, 1933
Moon, R Moon, W Mooney, Moore, O Morgan, Morgan,	ohn	1952,	1953, 1965, 1997, 2008,	1956, 1957 1956, 1957 1975 1966, 1967 1998, 1999 1932, 1933 2009, 2010
Moon, R Mooney, Moore, C Morgan, Morgan, Morgan,	ohn	2007,	1953, 1965, 1997, 2008, 2005,	1956, 1957 1956, 1957 1975 1966, 1967 1998, 1999 1932, 1933 2009, 2010 2006, 2007
Moon, R Moon, W Mooney, Moore, C Morgan, Morgan, Morgan, Morgan,	ohn	2007,	1953, 1965, 1997, 2008, 2005,	1956, 1957 1956, 1957 1975 1966, 1967 1998, 1999 1932, 1933 2009, 2010 2006, 2007 1989
Moon, R Moon, W Mooney, Moore, C Morgan, Morgan, Morgan, Morgan, Morgan,	ohn	2007,	1953, 	1956, 1957 .1956, 1957 1975 1966, 1967 1998, 1999 .1932, 1933 2009, 2010 2006, 2007 1989 1986, 1988
Moon, R Mooney, Moore, C Morgan, Morgan, Morgan, Morgan, Moronta Morrell, Morrisor	ohn	2007,	1953, 1965, 1997, 2008, 2005, 1985,	1956, 1957 1956, 1957 1975 1966, 1967 1998, 1999 1932, 1933 2009, 2010 2006, 2007 1989 1986, 1988 1993, 1994 1995, 1996
Moon, R Mooney, Moore, C Morgan, Morgan, Morgan, Morgan, Moronta Morrell, Morrisor	ohn	2007,	1953, 1965, 1997, 2008, 2005, 1985,	1956, 1957 1956, 1957 1975 1966, 1967 1998, 1999 1932, 1933 2009, 2010 2006, 2007 1989 1986, 1988 1993, 1994 1995, 1996
Moon, R Mooney, Moorey, C Morgan, Morgan, Morgan, Morgan, Mornta Morrell, Morrisor Moss, Ar Moss, Bil	ohn	2007,	1953, 1965, 1997, 2008, 2005, 1985,	1956, 1957 1956, 1957 1956, 1957 1966, 1967 1998, 1999 1932, 1933 2009, 2010 2006, 2007 ———————————————————————————————————
Moon, R Mooney, Moorey, C Morgan, Morgan, Morgan, Morgan, Mornell, Morrisor Moss, Ar Moss, Bi Moss, Jo	ohn	2007,2004,	1953, 	1956, 1957 1956, 1957 1956, 1957 1966, 1967 1998, 1999 1932, 1933 2009, 2010 2006, 2007 1989 1986, 1988 1993, 1994 1995, 1996
Moon, R Mooney, Moorey, C Morgan, Morgan, Morgan, Morgan, Morrisor Moss, Ar Moss, Bi Moss, Jo Moyer, K	ohn	2007,2004,	1953, 1965, 1997, 2008, 2005, 1985, 1994,	1956, 1957 1956, 1957 1956, 1957 1966, 1967 1998, 1999 1932, 1933 2009, 2010 2006, 2007 1988 1986, 1988 1993, 1994 1995, 1996 1990 1992 1959, 1961
Moon, R Mooney, Moore, C Morgan, Morgan, Morgan, Morgan, Morrisor Morrisor Moss, Ar Moss, Bi Moss, Bi Moss, Bi Moss, Bi Moss, Moss,	ohn	2007,	1953, 1965, 1997, 2008, 2005, 1985, 1994, 1958,	1956, 1957 1956, 1957 1956, 1957 1996, 1967 1998, 1999 1932, 1933 2009, 2010 2006, 2007 1989 1986, 1988 1993, 1994 1995, 1996 1990 1959, 1961 1991 1959, 1961
Moon, R Mooney, Mooree, C Morgan, Morgan, Morgan, Morgan, Morronta Morrell, Morrisor Moss, Ar Moss, Bi Moss, Jo Moyer, K Mullinax Mullins,	ohn	2007,2004,	1953, 	1956, 1957 1956, 1957 1956, 1967 1998, 1999 1932, 1933 2009, 2010 2006, 2007 1989 1995, 1996 1990 1990 1991 1991 1994 1994 1994 1997, 1981
Moon, R Moon, W Mooney, Moore, C Morgan, Morgan, Morgan, Morronta Morrell, Morrisor Moss, Ar Moss, Bi Moss, Jo Moyer, K Mullinax, Mullinax, Muncey,	ohn	1952,	1953,	1956, 1957 1956, 1957 1956, 1957 1956, 1967 1998, 1999 1932, 1933 2009, 2010 2006, 2007 1989 1986, 1988 1995, 1996 1992 1959, 1961 1974, 1975 1980, 1981 2008, 2009
Moon, R Moon, W Mooney, C Morgan, Morgan, Morgan, Morronta Morrell, Morrisor Moss, Ar Moss, Bi Moss, Jo Mullinax Mullinax, Muncey, Murphy,	ohn	1952,	1953,	1956, 1957 1956, 1957 1956, 1957 1966, 1967 1998, 1999 1932, 1933 2009, 2010 2006, 2007 1989 1986, 1988 1995, 1996 1999 1995, 1996 1999 1999 1999 1999 1999 1999 1999
Moon, R Moon, W Mooney, Moore, C Morgan, Morgan, Morgan, Morntat Morrisor Moss, Ar Moss, Bi Moss, Jo Moyer, K Mullinax Mullinax Muncey, Murphy,	ohn	2007,2004,	1953,	1956, 1957 1956, 1957 1956, 1957 1998, 1999 1932, 1933 2009, 2010 2006, 2007 1986, 1988 1993, 1994 1995, 1996 1990 1992 1959, 1961 1994 1974, 1975 1980, 1981 2008, 2009 2004, 2005 1932, 1933
Moon, R Mooney, Moore, C Morgan, Morgan, Morgan, Morgan, Morrell, Morrisor Moss, Ar Moss, Jo Moyer, K Mullinax Mullins, Murphy, Murphy, Murphy,	ohn	1952,	1953,	1956, 1957 1956, 1957 1956, 1957 1998, 1999 1932, 1933 2009, 2010 2006, 2007 1989 1986, 1988 1993, 1994 1995, 1996 1990 1991 1994, 1995 1994, 1995 1994, 1995 1995, 1996 1997 1998, 1998 1999 1999 1999 1999 1999 1999 1999
Moon, R Mooney, Moore, C Morgan, Morgan, Morgan, Morgan, Morgan, Morgan, Mornell, Morrisor Moss, Ar Moss, Bi Moss, Jo Moyer, K Mullinax Mullins, Murcey, Murphy, Murphy, Murray, Murray,	ohn	2007, 2004, 2004, 2007, 2004, 2007, 2004, 2007, 2	1953,	1956, 1957 1956, 1957 1956, 1967 1998, 1999 1932, 1933 2009, 2010 2006, 2007 1989 1986, 1988 1993, 1994 1995, 1996 1990 1990 1959, 1961 1994 1974, 1975 1980, 1981 2004, 2005 1932, 1933 1936, 1937 1936, 1937 1938, 1938
Moon, R Mooney, Moore, C Morgan, Morgan, Morgan, Morgan, Morronta Morrell, Morrisor Moss, Ar Moss, Bi Moss, Jo Mullinas, Muncey, Murphy, Murrphy, Murtey, Just	ohn		1953,	1956, 1957 1956, 1957 1956, 1957 1956, 1967 1998, 1999 1932, 1933 2009, 2010 2006, 2007 1989 1990, 1990 1990 1990 1990 1990 1990 1990 1990
Moon, R Moon, W Mooney, C Morgan, Morgan, Morgan, Morrisor Moss, Ar Moss, Bi Moss, Jo Moyer, K Mullinax, Murcey, Murphy, Murphy, Murry, I Mutter, M	ohn		1953,	1956, 1957 1956, 1957 1956, 1957 1956, 1967 1998, 1999 1932, 1933 2009, 2010 2006, 2007 1989, 1999 1995, 1996 1990 1992 1959, 1961 1994 1974, 1975 1980, 1981 2008, 2009 2004, 2005 1932, 1933 1936, 1937 1980, 1981 2010, 2011 1986, 1987
Moon, R Mooney, Moorey, C Morgan, Morgan, Morgan, Morrell, Morrisor Moss, Ar Moss, Jo Moyer, K Mullinax Mullins, Muncey, Murphy, Murrphy, Murry, Ju Myers, B Myers, G	ohn		1953,	1956, 1957 1956, 1957 1956, 1957 1956, 1967 1998, 1999 1932, 1933 2009, 2010 2006, 2007 1989, 1999 1995, 1996 1990 1992 1959, 1961 1994 1974, 1975 1980, 1981 2008, 2009 2004, 2005 1932, 1933 1936, 1937 1980, 1981 2010, 2011 1986, 1987
Moon, R Moon, W Mooney, Morgan, Morgan, Morgan, Morgan, Morntal Morrisor Moss, Ar Moss, Jo Moyer, K Mullinax Mullins, Muncey, Murphy, Murphy, Murry, Ju Myers, B Myers, G	ohn		1953,	1956, 1957 1956, 1957 1956, 1957 1956, 1957 1998, 1999 1932, 1933 2009, 2010 2006, 2007 1989 1985, 1996 1995, 1996 1997 1997 1997 1997 1997 1997 1997
Moon, R Moon, W Mooney, Moore, C Morgan, Morgan, Morgan, Morrell, Morrisor Moss, Ar Moss, Bi Moss, Jo Moyer, K Mullinax Mullins, Muncey, Murphy, Murrphy, Murrphy, Murray, I Myers, B Myers, G	ohn		1953,	1956, 1957 1956, 1957 1956, 1957 1998, 1999 1932, 1933 2009, 2010 2006, 2007 ———————————————————————————————————
Moon, R Moon, W Mooney, Morgan, Morgan, Morgan, Morgan, Morgan, Morrell, Morrisor Moss, Ar Moss, Bi Moss, Jo Mullins, Mullins, Murphy, Murphy, Murrey, Ju Myers, B Myers, G	ohn		1953,	1956, 1957 1956, 1957 1956, 1957 1956, 1967 1998, 1999 1932, 1933 2009, 2010 2006, 2007 1989, 1999 1995, 1996 1990 1990 1997 1974, 1975 1980, 1981 2008, 2009 2004, 2005 1932, 1933 1936, 1937 1980, 1981 2008, 2009 2004, 2005 1992 1974, 1975
Moon, R Moon, W Mooney, Moore, C Morgan, Morgan, Morgan, Morgan, Morrisor Moss, Ar Moss, Bi Moss, Jo Moyer, K Mullins, Muncey, Murphy, Murphy, Murray, I Myers, B Myers, G	ohn		1953,	1956, 1957 1956, 1957 1956, 1957 1956, 1967 1998, 1999 1932, 1933 2009, 2010 2006, 2007 1989, 1999 1990, 1990 1990 1990 1990 1990 1990 1990 1990
Moon, R Moon, W Mooney, Moore, C Morgan, Morgan, Morgan, Morgan, Morrisor Moss, Ar Moss, Bi Moss, Jo Moyer, K Mullinax Mullinax, Murcey, Murphy, Murphy, Murray, I Myer, G New, G	ohn		1953,	1956, 1957 1956, 1957 1956, 1957 1956, 1957 1998, 1999 1932, 1933 2009, 2010 2006, 2007 1998, 1999 1986, 1988 1993, 1994 1995, 1996 1990 1994 1974, 1975 1980, 1981 1980, 1981 1980, 1981 1980, 1981 1980, 1981 1980, 1981 1980, 1981 1980, 1981 1980, 1981 1981, 1981 1980, 1981 1980, 1981 1980, 1981 1980, 1981 1980, 1981 1980, 1981 1980, 1981 1980, 1981 1980, 1987 1998, 1999
Moon, R Moon, W Mooney, Moore, C Morgan, Morgan, Morgan, Morgan, Morrisor Moss, Ar Moss, Bi Moss, Jo Moyer, K Mullinax Mullinax Mullinax Murphy, Murrphy, Murrphy, Murrphy, Murry, Ju Myers, B Myers, G	ohn		1953,	1956, 1957 1956, 1957 1956, 1957 1998, 1999 1932, 1933 2009, 2010 2006, 2007 ———————————————————————————————————
Moon, R Moon, W Mooney, Moore, C Morgan, Morgan, Morgan, Morgan, Morshill, Morrisor Moss, Ar Moss, Bi Moss, Jo Moyer, K Mullins, Muncey, Murphy, Murrphy, Mu	ohn		1953,	1956, 1957 1956, 1957 1956, 1957 1956, 1967 1998, 1999 1932, 1933 2009, 2010 2006, 2007 1989, 1999 1995, 1996 1990 1997 1959, 1961 1990 2004, 2005 1932, 1933 1936, 1937 1980, 1981 2010, 2011 1986, 1987 1999 1974, 1975 1980, 1991 1974, 1975 1980, 1981 1992 1974, 1975 1980, 1981 1992 1974, 1975 1980, 1981 1992 1974, 1975 1986, 1987 1998 1999
Moon, R Moon, W Mooney, Moore, C Morgan, Morgan, Morgan, Morgan, Morshill, Morrisor Moss, Ar Moss, Bi Moss, Jo Moyer, K Mullins, Muncey, Murphy, Murrphy, Mu	ohn		1953,	1956, 1957 1956, 1957 1956, 1957 1956, 1967 1998, 1999 1932, 1933 2009, 2010 2006, 2007 1989, 1999 1995, 1996 1990 1997 1959, 1961 1990 2004, 2005 1932, 1933 1936, 1937 1980, 1981 2010, 2011 1986, 1987 1999 1974, 1975 1980, 1991 1974, 1975 1980, 1981 1992 1974, 1975 1980, 1981 1992 1974, 1975 1980, 1981 1992 1974, 1975 1986, 1987 1998 1999

Nelson, Jomo	1995, 1996
Nelson, Paul	.1983, 1984, 1985, 1986
Neve, Kyle	1982
Newsome, Myron	1995, 1996
Nicolas, Dadi	2012, 2013
Nihipali, Daniel	1999
Noel, Grant	2001, 2002
Norment, James	1942
Nosal, Greg	2009, 2010, 2011
	1977, 1978
	1950, 1951, 1952
	1975, 1976
0	

0	
O'Brien, Tommy	1958
O'Neale, M.L	1936
Oakes, Don	1958, 1959, 1960
Ochs, Norman	1933, 1934
Odom, Quillie	2008
	. 2008, 2009, 2010, 2011
	1938
Olson, Hilmer	1956
	1951
	1977
Ore, Branden	2005, 2006, 2007
	. 1945, 1946, 1947, 1948
	1993, 1994
	1980, 1981
Ottaway, Jim	1934
Owens, Bobby	1964, 1965
Owens, Luke	. 1999, 2000, 2001, 2002
Oxendine, Ken	. 1994, 1995, 1996, 1997

Oxendine, Ken	1994,	1995,	1996,	1997
P				
Pace, Brandon	.2003,	2004,	2005,	2006
Pack, Anthony	. 1988,	1989,	1990,	1991
Page, Darrell		1962,	1963,	1964
Page, Taron				
Paige, Tony	. 1980,	1981,	1982,	1983
Paine, Jim				
Painter, Vinston				
Palmer, Benny				1932
Pannell, Jerome	. 1977,	1978,	1979,	1980
Parham, Terrell		1999,	2001,	2002
Parker, Carlis				2013
Parker, D.J	.2004,	2005,	2006,	2007
Parker, Marcus	. 1994,	1995,	1996,	1997
Parker, Nate			1978,	1979
Parker, Prince				2010
Parker, Robert			2004,	2005
Parks, Tom			1968,	1969
Pasi, Steve				1973
Patten, Jake				2006
Patterson, Danny				1973
Patterson, James			.1982,	1983
Patterson, Stuart		1974,	1975,	1976
Pavlik, Skip			.1988,	1989
Payne, Greg			1974,	1976
Peak, Bob			.1961,	1962
Pearce, Horace (Jr.)		.1942,	1946,	1947
Peaslee, Robert	.2000,	2001,	2002,	2003
Peduzzi, Chris		1992,	1993,	1994
Peery, Larry			1987,	1988
Pegues, Lamont			1997,	1998
Pendleton, Rusty	. 1989,	1990,	1991,	1992
Penn, Jesse		1982,	1983,	1984
Perdue, Chuck	.1972,	1973,	1974,	1975
Perez, Devin				
Perez-Means, Duan			.2011,	2012
Perry, Buddy				
Perry, Joe				1986
Petrovich, Jim				
Petty, Doug				1951
Petty, Tom	. 1951,	1952,	1953,	1954
Philbrick, Steve		1973,	1974,	1975
Phillips, Joey		2010,	2011,	2012
Phillips, Padro				
Philpot, Larry			.1962,	1963
Pickle, Dustin				
Pierce, Frank				
Pigninelli, Jim				
Piland, O.G				
Piland, Rick				
		,	,	

Pile, Willie	2000, 2001, 2002
	1998, 1999
	1938, 1939
	1983, 1985
	1990, 1991, 1992
	1983
Polito, Jim	1970, 1971, 1972
Popp, Rick	1973
Porch, Dorian	. 2006, 2007, 2008, 2009
Porterfield, Bill	1932, 1933
Powell, Carlton	. 2004, 2005, 2006, 2007
Powers, Sonny	1938
Prater, Jack	1951, 1954, 1955
Preas, George	. 1951, 1952, 1953, 1954
Preston, Jerome	. 1989, 1990, 1991, 1992
Preston, P.J	1990, 1991, 1992
Price, Cory	2006
Price, J.C	. 1992, 1993, 1994, 1995
Price, Warren	1960, 1961
Prince, Courtney	2011
	. 1995, 1996, 1997, 1998
Provitt, Deon	2000, 2001
	1959, 1960, 1961
Pryor, John	1983
Pugh, Alger	1957, 1958, 1959
Pugh, David	. 1998, 1999, 2000, 2001
	1979, 1980, 1981
Pyne, Jim	. 1990, 1991, 1992, 1993

Q		
Quinn, Jimmy	.1969, 1	970, 1971

R	
	1964, 1965, 1966
	1964, 1965, 1966
	2001, 2002, 2003, 2004
	1952, 1953, 1957
Ransome, Frank	1946
	1974, 1977, 1978
	1965
	1972
	1945, 1948, 1949, 1950
	1950
	1974, 1975, 1976, 1977
	1990, 1991, 1992
	1966
	1997, 1998, 1999, 2000
	2013
	2000, 2001
	1971, 1972
	2012
	1989, 1990, 1991
	2007
Reidy, Matt	2007, 2008, 2009
	1997
Render, Sergio	2006, 2007, 2008, 2009
Renner, Bill	1979, 1980, 1981, 1982
Reynolds, L.S	1934, 1935
	1971, 1972, 1973
	1981, 1982, 1983
Rice, Scott	1986, 1987, 1988, 1990
Richards, Jimmy	1965, 1966, 1967
Richards, Tom	1952, 1954, 1955
	1986, 1987, 1988, 1989
Rider, Scott	1983, 1984, 1985
	2012, 2013
Ringer, Dick	1958
Ripley, Paul	1967, 1968
Ritz, John	1981, 1982, 1983
Rivers, Barquell	2008, 2009, 2011
Rivers, John	1990, 1991, 1992
Roane, Morgan	1983, 1984, 1985, 1986
Roberts, Dyrell	2008, 2009, 2010, 2012
	1976, 1977
	1986, 1987, 1988
	1993
	2005, 2006, 2007
	1950
	1980, 1981, 1982, 1983
	2001, 2002, 2003
	1935, 1936, 1937
	1933
	1962, 1963



George Preas

Rogers Mickey	1977, 1978, 1979
	1973, 1974, 1975
Rogers, Sam	2013
Romagnoli, Mike	1977, 1978
Romero, Tony	1986, 1987
Rosenbaum, Dick	1950
Roth, Matt	2012, 2013
Rouse, Aaron	.2003, 2004, 2005, 2006
Roy, Mike	1976
Royal, Eddie	. 2004, 2005, 2006, 2007
Rucker, John	1941, 1942
Rudzinski, Don	1974
Ruff, Bob	2003, 2004
Ruffing, Sean	1997
Runyan, Bruce	1969, 1970, 1971
Russell, Damien	.1988, 1989, 1990, 1991
Russell, J.D	1934, 1935
Russo, Vince	1969, 1970, 1971

S			
Samuel, Reggie			1998
Sanchez, Eros			1989
Sanders, Steve	1991,	1992,	1993
Sandidge, Tim2002,	2003,	2004,	2005
Sansone, Joe		1977,	1978
Satterwhite, Jim			1999
Saunders, Brian			2010
Saunders, Mike		1964,	1965
Savage, Ellis	1976,	1977,	1978
Scaggs, Steve			
Scales, Martin	2010,	2011,	2012
Scales, Ricky	1972,	1973,	1974
Scales, Shawn1994,	1995,	1996,	1997
Scharnus, Jerry	1971,	1972,	1973
Scharnus, Mike1978,	1979,	1980,	1981
Schmidt, Ben		1956,	1957
Schmidt, Larry		1975,	1976
Schmitt, Nic			
Schnecker, Tim		1998,	1999
Schneider, John	1970,	1971,	1972
Schnurr, Rodney		1972,	1973
Schoenadel, Chuck			
Schrews, Bill			1974
Schwabe, Gil		1969,	1970
Schweickert, Bob	1962,	1963,	1964
Scott, Dennis	1976,	1977,	1978
Scott, John1979,	1980,	1981,	1982
Scott, Mark			1990
Scott, Steve	1975,	1976,	1977
Scruggs, Bobby1952,	1953,	1954,	1955
Seal, Bobby			1952
Seaman, Al			1932
Sebeck, Ron			1970
Sedwick, Rod	1971,	1972,	1973
Segaar, Chris			1996
Selmon, Tim			2001
Semones, Brandon 1993,			
Semones, Dennis			1966
Shaffer, Sam			
Sharpe, J			1941

Shaw, Mike19	
Shawhan, D.G	
Sheehan, Jerry	
Sheehy, John Shields, Jon	
Shipley, John	
Shirley, Tom	
Shockey, Carol	
Shockley, Greg	
Short, Keith	1997, 1998, 1999
Shorter, Chuck	
Shreve, Chris	
Shuman, MarkShuman, Ryan	
Simcsak, Jack	
Simmons, Roger	
Simpson, Donnie	
Singleton, Rick	
Singleton, Ron	
Sink, Donald	
Sizemore, Aster	
Skinner, Bill Slaughter, Bobby	
Slowikowski, Bob19	
Smigelsky, Dave	
Smiling, E.L.	
Smith, Alonzo	
Smith, Alston	2013
Smith, Andre20	
Smith, Bobby	
Smith, Bruce19	
Smith, Derek	
Smith, Eric	
Smith, G.L	
Smith, Gary19	
Smith, George	
Smith, Henry	
Smith, J.F	1940
Smith, J.O	
Smith, Jamel19	
Smith, Jim	
Smith, Jimmy	
Smith, Larry19	
Smith, Lenny	
Smith, Mike	
Smith, Okesa	
Smith, Pete	1947
Smith, Ryan	1997, 1998
Smith, Terry	
Smith, Tory	
Smoot, Terry Snead, Dickie	
Snell, Donald Wayne	
Snell, Eddie	
Snell, Sidney19	,
Sodaro, George	
Soncini, Dale	
Sorensen, Nick19	
Spain, Dennis	
Speck, Charlie	
Spence, Josh Spinner, Baron	
Sprenkle, John	
Sprouse, Donnie	
Spruill, Hank	
Squires, Warren	
St. Germain, Joe	
Stafford, Tommy	
Staley, E.G.	
Stanford, Joshua	
Stanton, RobStark, William	
Steadley, Chris	
Steadman, Mark	
Stephens, Chuck	
Stevens, Pete	
Stevens, Tewon	
Stewart, Ramon	
Stewart, Terry	
Still, Bryan19 Stinnette, Wayne19	
Stith, Shyrone	
Stokes, Don19	
,	, , 55,555

Stollings, Mike	1975, 1976
Stonesifer, Wayne	1967, 1969
Stortz, Bobby	1950
Strager, Duke	1968, 1969, 1970
Streiff, F.A	1939
Striffler, Pete	1973
Strock, Dave	1970, 1971, 1972
Strock, Don	1970, 1971, 1972
Strock, Terry	1959, 1960, 1961
Stuart, Lewis	1977, 1978, 1979, 1980
Stuewe, Michael	1995, 1996, 1997
Stultz, C.W	1949
Stump, Bob	1933
Stup, Steve	1984
Sturdivant, Michael	1990, 1991
Sturdivant, Purnell	2005, 2006, 2007, 2008
Suggs, Lee	1999, 2000, 2002
Sullivan, Sean	1997
Summers, Phillip	1997, 1998, 1999, 2000
Sustek, Mike	1983, 1984
Swarm, Billy	1991, 1992
Swarm, Joe	1992, 1993
Swink, Hunter	1952, 1953
Swords, Tommy	1968
Sykes, Jacob	2008, 2010
T	

Sykes, Jacob	2008, 2010
T	
•	1002 1002 1004 1005
	.1982, 1983, 1984, 1985
	1985, 1986
	1996 .2002, 2003, 2004, 2005
	1984, 1985
	1939, 1940, 1941
	1935, 1946, 1947
	1993, 1990, 1997
	.1998, 1999, 2000, 2001
	1946, 1947, 1948
	2010, 2011, 2012
	2007, 2008, 2009
	2001
	1948, 1949
, ,	1940
	2013
	.2007, 2008, 2009, 2010
	1972, 1973, 1974
	1970, 1971
	1972
	1965, 1966, 1967
	1973, 1974, 1975
	2000
	1982, 1984, 1985
	.1981, 1982, 1983, 1984
	1932, 1933, 1934
	1946, 1947, 1948
Thomas, Dwayne	1992, 1993, 1994, 1995
Thomas, Herb	1938, 1939, 1940
	1979, 1980, 1981, 1982
	1995
	1995
	. 1982, 1983, 1984, 1985
	.2010, 2011, 2012, 2013
	1989, 1990
	1973
	2006, 2007, 2008, 2009
	2001
	2007
Tiberio, Perry	1968, 1969, 1970
	1955, 1957
	1945
Toal, Greg	1974
Todd, Andy	1940
Tolley, Rick	1960
Tomblin, Leon	1959, 1960, 1961
Tommelleo, Andy	1979
Trask, Steve	1976, 1977
Traynham, Pete	1940
	1968
	1972
Trimble, Josh	2012, 2013
Trimble, W.H	1939
Trott, Jordan	2002, 2003, 2005
	2010, 2011
	1967, 1968, 1969
Tuggle, John	1982, 1983

Turner, Joe	1984, 1985, 1986
Turner, Tom	1973, 1974
Tuttle, Matt	2009
Tweedy, Alonzo	.2009, 2010, 2011, 2012
Tyler, Jack	.2010, 2011, 2012, 2013

U	
Udinski, Mark	1979, 1980, 1981, 1982
Uglow, Dave	1980
Unger, Phil	1954, 1955
Unterzuber, R.T	1940
Urquhart, Cornell	1982, 1983, 1984
Utin, Jon	1965, 1966, 1967
Utz, Kit	1971, 1972
Utz, Sonny	1962, 1963, 1964

V	
Valentine, Craig	1971, 1972
	1988, 1989
Van Schoick, Craig	1977, 1978, 1979, 1980
Vandyke, Ronny	2012
Varney, Rodney	1986, 1987
	1987, 1988, 1989, 1990
Vaughn, Chad	1995
Vaught, Don	1958, 1959, 1960
Vecellio, Leo	1935, 1936, 1937
	1989, 1990, 1991, 1992
	1973, 1974
Via, Michael	2009, 2011, 2012
Vick, Dwight	1996, 1997, 1998
Vick, Marcus	2003, 2005
Vick, Michael	1999, 2000
Vincent, A.F	1942
Virgil, Stephan	2006, 2007, 2008, 2009
Vishneski, Bernie	1958, 1959, 1960
Vorhies, Bob	1977

Vorhies, Bob	197
W	
	1949, 1950
	2002, 2004, 2005, 2006
	1981, 1982, 1983, 198 ²
	2009
Waldron Poo	2005
	1977, 1976, 1979, 1980 1975, 1976, 1977, 1978
	1962, 1963
	1973, 1974 1995
	2002
	1946, 1947, 1948
	2011, 2012, 2013
	2006, 2007, 2008, 2009
	1998, 1999, 2000, 2001
	2010
	2000, 2001, 2002, 2003
	1941, 1942
	2007, 2008, 2009, 2010
	2002, 2003, 2004, 2005
	2004, 2005, 2007, 2008
	1938, 1939, 1940
	1994, 1995, 1996
	1995, 1996, 1997
	1958, 1960
	1978, 1979
	1981, 1982, 1983
	1985, 1986, 1987
	1987, 1988, 1990
	1982
	2006, 2007
	1946, 1948, 1949
	1983, 1984, 1985, 1986
	1976, 1977, 1978, 1979
	1956
	1961, 1962, 1963
	2011
Welch, Brian	1998, 2000, 2001
	1945
Welsh, Don	1951, 1952, 1953
Welsh, Matt	2007
Wheatley, Todd	1995
	1995, 1996, 1997
	1940, 1941
	2006, 2007, 2009
	1996
Whitaker, Ike	2006

Mhita Chad	. 1999, 2000, 2001, 2002
Wille, Chau	1950, 1951, 1952
White, Cornelius	. 1993, 1994, 1995, 1996
White, Lawrence	1984, 1985, 1986
White Ranall	1992, 1993, 1994
Mhite Dichard	1977
Mhitaman Danald	1949
Willeman, Donaid	1949
Whitesell, Jay	1957, 1958
	. 2008, 2009, 2010, 2011
Whitley, Ken	1963, 1964, 1966
Whitten, Jimmy	. 1987, 1988, 1989, 1990
Whittier, Allen	1958, 1959, 1960
	1967, 1968, 1969
	. 2000, 2001, 2002, 2003
	1986, 1987
	. 1984, 1985, 1986, 1987
Wilford, Ernest	. 2000, 2001, 2002, 2003
Wilkins, Willie	1993
Wilkinson. Dan	2000, 2001
Willenbrock Jack	2013
Milliams Brian	1989, 1991
Arii: 61	1303, 1331
	2011, 2012, 2013
	1951, 1952, 1953
	2002
Williams, Jimmy F	. 2002, 2003, 2004, 2005
	2008
	. 1983, 1984, 1985, 1986
	1993, 1994
/VIIIIaiii5, iViiCiidei	1333, 1334
williams, Nathaniei	. 1996, 1997, 1998, 1999
Nilliams, Nigel	2013
	1984
Williams, Rafael	1992, 1995
	1987, 1988
	. 1991, 1992, 1993, 1994
Milliams Pyan	2009, 2010
//illia //ai+b	.2000, 2001, 2002, 2003
	1939
	2009, 2010, 2011
Nilson, Elmer	1941, 1942, 1946
Nilson, Jason	1988, 1989, 1990
Wilson, Jason Wilson, Joe	1988, 1989, 1990 2001
Nilson, Jason Nilson, Joe Nilson, Tyrel	1988, 1989, 1990 2001 .2010, 2011, 2012, 2013
Wilson, Jason Wilson, Joe Wilson, Tyrel Wiltshire, Jack	1988, 1989, 1990 2001 .2010, 2011, 2012, 2013 1991, 1992
Wilson, Jason	1988, 1989, 1990 2001 .2010, 2011, 2012, 2013 1991, 1992 .1989, 1990, 1991, 1992
Wilson, Jason	
Wilson, Jason Wilson, Joe Wilson, Tyrel Wiltshire, Jack Wimmer, David Windek, Matt Windmuller, Denny Winfree, Joe Wingo, Sterling Wirt, Steve	
Wilson, Jason Wilson, Joe Wilson, Tyrel Wiltshire, Jack Wimmer, David Wincek, Matt Windmuller, Denny Winfgo, Sterling Wirt, Steve Witten, Shawn	
Wilson, Jason Wilson, Joe Wilson, Tyrel Wilson, Tyrel Wilshire, Jack Winmer, David Wincek, Matt Windmuller, Denny Winfree, Joe Wingo, Sterling Witzen, Steve Witten, Shawn Wolfe, Benny Wolfe, Ernie	
Wilson, Jason Wilson, Joe Wilson, Tyrel Wilson, Tyrel Wilshire, Jack Winmer, David Wincek, Matt Windmuller, Denny Winfree, Joe Wingo, Sterling Witzen, Steve Witten, Shawn Wolfe, Benny Wolfe, Ernie	
Wilson, Jason	
Wilson, Jason Wilson, Joe Wilson, Tyrel Wilson, Tyrel Wilson, Tyrel Wilson, Tyrel Winter, Jack Windmuller, Denny Winfree, Joe Winfree, Joe Wingo, Sterling Wirten, Shawn Wolfe, Benny Wolfe, Benny Wolde, Ernie Wood, N.S Woody, Sands Woodwine, Jimmy Wooten, Rodd Wortlids, Jason Worthington, George	
Wilson, Jason	


Whitaker, Ronyell......1999, 2000, 2001, 2002

Y	
Yarborough, Frank1	949
Yarborough, William 1992, 1993, 1994, 1	995
Yeager, George1981, 1982, 1	983
Young, Cam1988, 1	989
Young, Lawrence1978, 1979, 1	980
Younger, Kenny2007, 2009, 2	2010

Z	
Zban, Tom	1991
Zekert, Gerry	1945, 1946, 1947
Zender, Paul	1946
Zeno, Mike	1958, 1959, 1960
Zollicoffer, Ron	1977, 1978
Zouzalik, Mike	1977, 1978, 1979
Zwinak, B.J	1980, 1981, 1982, 1983
Zydiak, Bill	1939, 1940, 1941

HOKIE ALL-AMERICANS

VIRGINIA TECH'S UNANIMOUS ALL-AMERICA SELECTIONS



JIM PYNE

Center • 1993

In 1993, Jim Pyne achieved something even Bruce Smith failed to do - earn unanimous All-America honors. Pyne helped pave the way for an offensive unit that set school season marks for total offense and scoring in 1993.

The Hokies averaged 444.1 yards and 36.4 points per game and finished 14th nationally in total offense,

Pyne was named first-team All-America by the AP, UPI, Walter Camp, the Football Writers Association and the Football Coaches Association (Kodak). He was one of the 12 semifinalists for the Lombardi Award, which goes to the nation's top lineman.

In four seasons at Tech, Pyne played more than 2,700 snaps and allowed just one quarterback sack. He started 35 consecutive games and 41 of the 42 games in which he played.



COREY MOORE

Def. End • 1998, 1999 (Unanimous)

Following an outstanding senior season in 1999, Corey Moore was voted first-team on all six major All-America teams to become the Hokies' second unanimous All-American. He was selected firstteam by the AP, the Football Writers Association, the Football Coaches Association, Walter Camp, The Sporting News and Football News.

Moore posted a BIG EAST record 17 sacks during the '99 season to go with 11 other TFLs and 60 total tackles.

He also earned All-America honors in 1998 when he led the BIG EAST with 13.5 sacks. He gained first-team All-America recognition from the Football Coaches Association. Moore was a second-team pick by the AP and The Sporting News and a third-team choice of Football News.



JAKE GROVE

Center • 2003

Jake Grove became the third unanimous All-American in Tech football history when he was named to the first team of all five recognized All-America squads: the Football Writers Association of America, the American Football Coaches Association, The Sporting News, the Walter Camp Football Foundation and the AP.

As a senior, he was named first-team All-BIG EAST and was presented the Rimington Trophy in Lincoln, Neb., honoring the nation's top collegiate center.

In 13 regular season games, Grove graded out at 91.8 percent on over 700 offensive plays and led the offensive line in knockdowns with 48.

He went on to be drafted in the second round by the Oakland Raiders in the 2004 NFL Draft as the first center taken.



JIMMY WILLIAMS

Defensive Back • 2005

Jimmy Williams became Tech's fourth unanimous All-American in football history when he was named to the first team of all five recognized All-America squads: the Football Writers Association of America, the American Football Coaches Association, The Sporting News, the Walter Camp Football Foundation and the AP.

As a senior, he was named first-team All-Atlantic Coast Conference and was one of three finalists for the Jim Thorpe award, honoring the nation's top collegiate defensive back.

In 13 games, he recorded 44 tackles, including two for loss and a sack, along with 14 quarterback hurries, five pass break ups and an interception.

He went on to be drafted in the second round by the Atlanta Falcons in the 2006 NFL Draft.

THE HOKIES' OTHER FIRST-TEAM SELECTIONS



CARROLL DALE

E • 1959

After earning second-team Associated Press All-America honors as a junior in 1958, Carroll Dale went on to become the first Virginia Tech football player to earn first-team All-America honors following the 1959 season. Dale was named to the Football Writers Association (LOOK Magazine) and Newspaper Enterprise Association

first teams as a senior and was once again a second-team choice by the AP. He led Tech in receiving four straight years and finished the '59 season with 17 receptions for 408 yards and six touchdowns.



BOB SCHWEICKERT

OB • 1964

One of the finest triple-threat quarterbacks in the history of the Southern Conference, Bob Schweickert was named to the LOOK All-America team picked by the Football Writers Association following the 1964 season. Schweickert fought off injuries during the '64 season to rush for 576 yards and nine touchdowns and pass for 833

yards and nine more TDs. He also handled the punting duties with a 37.7yard average. As a junior in 1963, Schweickert earned third-team All-America honors from The Associated Press.



FRANK LORIA

S • 1966, 1967 (Consensus)

Safety Frank Loria was the first Tech football player to gain first-team All-America honors in back-to-back seasons and became the Hokies' first consensus All-America pick in 1967. As a junior in 1966, Loria helped Tech to the Liberty Bowl, contributing three interceptions and returning three punts for touchdowns. He was named

to first-team A-A squads picked by The Associated Press and the Football Writers Association and was a second-team selection by the Helms Athletic Foundation. Loria was named to six major All-America squads following the 1967 season. He finished the year with three interceptions and 420 yards on punt returns, including a 95-yard return for a TD against Miami. His firstteam honors came from the AP, United Press International, NEA, the Football Coaches Association, the Football Writers Association and the Walter Camp Foundation.



MIKE WIDGER

LB • 1968

Mike Widger capped an incredible junior season by earning first-team All-America honors from The Associated Press and the Football Writers Association. Widger compiled a record 825 tackling points and was among the national leaders in pass interceptions (7) and return yardage (203 yards). He returned two of his

interceptions for touchdowns and scored another TD after pulling the football loose from a Kansas State running back and racing 46 yards to the end zone.



BRUCE SMITH

DT • 1983, 1984 (Consensus)

Bruce Smith was named to first-team All-America squads picked by the Football Coaches Association and the Newspaper Enterprise Association after registering an incredible 22 quarterback sacks as a junior in 1983. Smith, who also was named to The Associated Press second

team that year, finished with a total of 55 tackles, 31 of which were behind the line of scrimmage. As a senior in 1984, Smith accumulated 16 sacks and nine other tackles behind the line. He finished the year with 69 total tackles and was a consensus All-America pick, making first teams selected by the AP, the Football Writers of America, Kodak and Walter Camp.



V s

EUGENE CHUNG

OT • 1991

When Eugene Chung was named to the Football Writers Association All-America team following his senior season, he became the first Tech offensive lineman to win first-team All-America honors. Chung started every game at tackle for the Hokies in 1991, allowing just one

quarterback sack in 730 plays. The Washington Gridiron Club honored Chung as the National Lineman of the Year.



CORNELL BROWN

DE • 1995 (Consensus), 1996

Cornell Brown became the first Virginia Tech football player to gain consensus All-America honors as a junior when he was named to five first teams in 1995. Brown was a first-team A-A pick by AP, UPI, the Football Writers Association, The Sporting News and Football News. He finished the year with 103 total tackles, including a BIG

EAST-leading 14 sacks. He was selected National Defensive Player of the Year by Football News and was one of five finalists for the Defensive Player of the Year. In 1996, Brown missed three games, but still earned first-team honors from Walter Camp and second-team recognition from AP. He posted eight sacks, five other tackles behind the line, 19 quarterback hurries and 58 total tackles during the '96 season.



BILLY CONATY

C • 1996

Considered one of the top offensive linemen in school history, Billy Conaty saw action on 98 percent of Virginia Tech's offensive plays in 1996 and went on to earn first-team All-America honors from The Sporting News. Conaty helped the Hokies to a 10-2 record and a trip to the Orange

Bowl that season, grading a winning percentage in 10 of the 12 games and leading the squad with 65 knockdown blocks. He finished his career by setting an all-time school record for starts and consecutive starts with 48.



MICHAEL VICK

QB • 1999

In a spectacular freshman season that saw him lead Virginia Tech to its first ever 11-0 regular season and its first appearance in the national championship game, Michael Vick became the first Tech freshman football player to earn first-team All-America honors. Vick was named first-team by The Sporting News. He also was a

second-team pick by The Associated Press. The redshirt freshman quarterback was third in the voting for the 1999 Heisman Trophy and second in the voting for the AP Player of the Year. Vick led Division I-A in passing efficiency (180.37), setting an NCAA record for a freshman in the process. He completed 59.2 percent of his passes for 1,840 yards and 12 touchdowns. He also contributed 585 yards and eight TDs rushing.



ANDRÉ DAVIS

PR • 2000

André Davis finished the 2000 season second in the Division I-A ranks in punt returns and earned first-team All-America honors on the American Football Coaches Association team as a return specialist. Davis returned 18 punts for 396 yards for a school-record average of 22

yards per return. He tied another school season mark when he returned three punts for touchdowns. His 87-yard TD return against East Carolina was the second-longest in school history.



KEVIN JONES

RB • 2003 (Consensus)

One of the highest-rated recruits ever to sign with Virginia Tech, Kevin Jones rushed for a school-record 1,647 yards, including 241 yards against Pittsburgh, on 281 attempts with 21 touchdowns as a junior in '03. He went on to earn first-team All-America honors from The

Sporting News, The Walter Camp Football Foundation, FWAA and AFCA. He was named to the second team by AP.



DARRYL TAPP

DE • 2005

Considered one of the best defensive ends in school history, Darryl Tapp capped an incredible career, earning first-team All-America honors by AFCA and second-team honors by The Associated Press. During his senior season, Tapp, who started all 13 games, recorded team-bests for sacks, tackles for loss and forced fumbles. He recorded 10

sacks, 14.5 tackles for loss and three forced fumbles. Tapp was also fifth on the team in tackles. He won the Dudley Award, given to the state's top player, and was a Lott Trophy finalist.



XAVIER ADIBI

LB • 2007

Xavier Adibi teamed with fellow linebacker Vince Hall throughout his career to form what was arguably the best linebacking duo in school history. Though he enjoyed a breakout season as a junior, Adibi put up eye-popping numbers as a senior on his way to first-team All-America honors from the American Football Coaches Association.

He led the team with 115 tackles, including 12 tackles for loss, while chipping in three sacks and two interceptions – one of which he returned for a touchdown. In addition to being named first-team All-ACC, Adibi was also awarded a spot on The Associated Press All-America third team.



BRANDON FLOWERS

CB • 2007

Despite leaving a year early for the NFL, cornerback Brandon Flowers became only the seventh Hokie to be named a two-time All-American when he was placed on the American Football Coaches Association first team after his junior season. He was also named second team by both The Associated Press and the Walter Camp Football

Foundation. Flowers was a third-team AP honoree as a sophomore. In 2007, he placed third on the team with 86 tackles from his secondary spot, adding eight tackles for loss in the process. After leading the ACC in 2006 in passes broken up and passes defended, opponents shied away from him as a junior, but he still managed nine breakups, 14 passes defended and a career-high five interceptions.



VICTOR "MACHO" HARRIS

CB • 2008

One of the nation's top cornerbacks, Victor Harris earned first-team All-America honors from *Sporting News* and was a second-team pick by The Associated Press after a stellar senior season. Harris considered entering the NFL Draft following his junior year, but decided to return, earning his degree along with A-A honors. He tied for 11th nationally

in interceptions with six, two of which he returned for touchdowns. A two-time first-team All-ACC selection, he finished fourth in the league in interceptions and passes defended, and third in punt returns. His 15 career interceptions rank third all-time at Tech, while his four career TDs on picks are an all-time record for a Hokie.



JAYRON HOSLEY

CB • 2010

Jayron Hosley tied a 43-year old Virginia Tech season record for interceptons on the way to being selected first-team on the Walter Camp All-America squad. Hosley led the nation in interceptions with nine and tied for third in most passes defended with 17. The sophomore cornerback was also a second-team A-A pick by The Associated Press

and earned the National Defensive Back Trophy from the College Football Performance Awards. Hosley was named first team All-ACC after topping the league in both interceptions and passes defended. He also ranked second among ACC players in punt returns.

HOKIE ALL-AMERICANS

SECOND & THIRD-TEAM ALL-AMERICANS





Tech defenders (clockwise from top right) Robert Brown, John Engelberger and Ben Taylor

CARROLL DALE

E • 1958 2nd-team Associated Press

GEORGE FOUSSEKIS

DE • 19662nd-team Associated Press

DON STROCK

QB • 1972 3rd-team Associated Press

ROBERT BROWN

DE • 19812nd team-Newspaper
Enterprise Association

CHRIS KINZER

PK • 1986 2nd-team Associated Press 2nd-team United Press International

J.C. PRICE DT • 1995

3rd-team Associated Press

PIERSON PRIOLEAU

ROV • 1997 3rd-team Sporting News

DEREK SMITH

OT • 1998 3rd-team Football News

JOHN ENGELBERGER

DE • 19992nd-team Associated Press

JAMEL SMITH

LB • 1999 2nd-team Associated Press

ANTHONY MIDGET

CB • 1999 3rd-team Sporting News

MATT LEHR

OG • 2000 2nd-team Walter Camp

LEE SUGGS

TB • 20003rd-team Associated Press
3rd-team Football News

BEN TAYLOR

LB • 2000 3rd-team Associated Press LB • 2001 2nd-team Associated Press 2nd-team Football News 3rd-team Sporting News

RONYELL WHITAKER

CB • 2001
3rd-team Associated Press

DAVID PUGH

DT • 2001 3rd-team Sporting News

WILLIE PILE

FS • 2002 2nd-team Sporting News

DEANGELO HALL

DB • 2003 2nd-team Sporting News

BRANDON FLOWERS

CB • 2006 3rd-team Associated Press

CODY GRIMM

LB • 2009 3rd-team Associated Press

RYAN WILLIAMS

TB • 20093rd-team Sporting News

DAVID WILSON

TB • 20112nd-team Associated Press

KYLE FULLER

CB • 2013

2nd-team Walter Camp Foundation

JAKE GROVE WON THE RIMINGTON TROPHY IN 2003


Jake Grove arrived on the Virginia Tech campus as a lightly recruited guard from Forest, Va. He left as a unanimous All-American, winner of the Rimington Trophy as the nation's top center and a second-round draft pick of the Oakland Raiders.

Heading into his junior season, Grove made the switch over to the center position and became a natural fit. By the time he headed into his final season, he was gaining headlines and recognition for his play. He was rewarded by being named to all five major All-America first teams. He was awarded the Dave Rimington Trophy, given to the nation's top collegiate center.



COREY MOORE
EARNED THE
LOMBARDI
AND NAGURSKI
AWARDS IN 1999

In three years on campus, Corey Moore amassed 35 sacks for losses, totaling 292 yards. He left Tech as the most decorated player ever to put on the Hokie uniform. He won the 1999 Bronko Nagurski Award as college football's Defensive Player of the Year. Moore also won the 1999 Lombardi Award as college football's lineman of the year. He became Tech's second-ever unanimous All-American, joining Jim Pyne. Moore won the Dudley Award as the top college player in Virginia, the BIG EAST Defensive Player of the Year award and was selected as Football News' Defensive Player of the Year.



MICHAEL VICK WON AN ESPY AS THE NATIONAL PLAYER OF THE YEAR IN 1999

When Michael Vick took to the field against James Madison on Sept. 4, 1999, little did people in attendance or watching on television realize they would be witnessing the beginning of the most exciting two years in Virginia Tech football history.

In 1999, Vick led the Hokies to a perfect 11-0 regular season and a berth in the national championship game, both firsts in school

history. The Hokies lost that game to Florida State, but all the talk was about the performance the redshirt freshman put on in that game.

For his accomplishments that year, he was awarded an ESPY by ESPN, given to the nation's top college football player. Vick was awarded the trophy at the ESPY ceremonies on Feb. 14, 2000, in Las Vegas as he mingled with some of sports' all-time greats.

BRUCE SMITH WON THE OUTLAND TROPHY AS THE TOP LINEMAN IN 1984



Bruce Smith, "The Sack Man" of Virginia Tech football, capped his sensational college career in 1984 by winning the Outland Trophy as America's top lineman.

The big announcement was made by Wilt Browning at a press luncheon in Tech's Bowman Room. Browning, a sports columnist of The Greensboro Daily News and a committee member of the Football Writers' Association of America, began by reading a long list of former Outland Trophy winners. He then said, "Add to that list today, the 1984 winner – Bruce Smith of Virginia Tech."

"The one thing though, that stuck in my mind was the statistic on his tackles for losses," Browning said. "In four years at Virginia Tech, he accounted for losses totaling more than five times the length of a football field (504 yards). That's amazing."

Smith was a consensus All-American and was the first Virginian to win one of the national awards (including the Heisman and the Lombardi).

7+0

Hokies

Se

Reviev


HISTORY

ros

 \cup

Media

RETIRED NUMBERS & JERSEYS



84 CARROLL DALE

A native of Wise, Va., Carroll Dale entered Virginia Tech in 1956 as an offensive and defensive end. After seeing varsity action as a reserve in the first game of the '56 season, Dale went on to start the remaining 39 games of his college career and became Tech's first bona fide All-American. As a junior in 1958, he was named the Southern Conference Player of the Year. In 1959, Dale was

captain of the Tech team and earned first-team A-A honors. Dale led the Hokies in pass receiving each of his four seasons and finished his Tech career with 67 catches for 1,195 yards and 15 touchdowns. He went on to a pro football career that lasted more than a decade and was inducted into the College Football Hall of Fame in 1987. His Tech jersey was the first to be retired.



78 BRUCE SMITH

Known as "The Sack Man" of Virginia Tech football, Bruce Smith capped his sensational college career in 1984. As a Tech player, Smith had a career total of 71 tackles behind the line of scrimmage for losses totaling 504 yards. Smith had 46 career quarterback sacks, including 22 during his junior season in 1983 when he was named first-team All-America. In 1984, the Norfolk, Va.,

native won the Outland Trophy as America's top lineman and was a consensus All-American. Smith was the No. 1 player picked in the 1985 National Football League draft. During his pro career, he established himself as one of the greatest defensive players ever to play the game. He ended his career in 2003 as the NFL's all-time sack leader with 200.



10 FRANK LORIA

Despite his 5-9, 175-pound frame, Frank Loria was one of the most tenacious football players ever to play for Virginia Tech. Loria, who started every game at safety from 1965-67, rapidly established himself as one of Tech's all-time greats. During his junior year, he earned first-team All-American honors. As a senior in 1967, Loria became Tech's first consensus All-American, making seven first-

team All-American squads. He finished his Tech career with seven interceptions and a number of punt return records. He went on to coach at Marshall. In 1970, at age 23, he died in an airplane tragedy that claimed the lives of the Marshall football team and staff. He was inducted into the College Football Hall of Fame in 1999. His number was retired prior to the 1971 season.



73 JIM PYNE

Center Jim Pyne became Virginia Tech's first unanimous All-American when he made all five major teams that were selected in 1993. In addition to All-America honors, Pyne was named winner of the Dudley Award as Virginia's Player of the Year. During his four seasons at Tech, he established himself as one of the Hokies' top linemen of all time, leading the charge for the 1993 team that

rewrote the school record books for scoring and total offense. Pyne started 35 consecutive games and 41 of the 42 Tech games in which he played. He allowed just one quarterback sack by the man he was assigned to block during more than 2,700 career snaps. Pyne spent nine seasons as an NFL lineman before becoming an assistant coach in the pro ranks.

BEAMER AMONG FIVE WHO HAVE HAD JERSEYS RETIRED

In 2002, the Virginia Tech Athletics Department developed a new policy on retiring football jerseys. This special honor is bestowed to acknowledge an individual who has won an established national award in their sport, while allowing the number to continue to be worn by others. Tech no longer retires numbers. That year, three jerseys were retired in ceremonies. The jerseys of Frank Beamer, Cornell Brown and Michael Vick were the first to be honored. In 2006, Jake Grove had the same honor bestowed upon him. Corey Moore's jersey has been retired since 2009.



Frank Beamer Sept. 12, 2002 Winner of eight national coach of the year awards following Tech's 1999 season.



Michael Vick Sept. 1, 2002 Won 2000 ESPY as College Football's Performer of the Year.



Cornell Brown
Nov. 20, 2002
Named 1995 National Defensive
Player of the Year by Football News
in 1995.



Jake Grove
Sept. 23, 2006
Winner of the 2003 Rimington
Trophy, given to the nation's top
collegiate center.



Corey Moore *Oct. 23, 2010* Winner of the 1999 Lombardi and Bronko Nagurski Awards

1890s

1892 (1-1)

Coach: E.A. Smyth				
10/21	hW	14-10	St. Albans	
10/29	aL	0-10	St. Albans	
VT 14-20				

1893 (0-2)

Coach:	E.A. Sr	nyth	
10/21	aL	0-6	Emory & Henry
11/11	nL7	6-34	Randolph-Macon
	١.		

1894 (4-1) Coach: Joseph Massie				
Coacn:	Joseb	n iviassie		
10/20	hW	16-0	Emory & Henry	
10/29	hW	36-0	Roanoke College	
11/10	hW	42-0	St. Albans	
11/17	aW	12-0	St. Albans	
11/30	nL8	6-10	VMI	
VT 112-10				

1895 (4-2)

Coach: A.C. Jones			
10/05	aL	0-38	Virginia
10/12	hW	12-0	St. Albans
10/26	aW	30-0	W&L
11/09	aW	16-2	Roanoke YMCA
11/16	nL9	5-32	UNC
11/28	nW3	6-4	VMI
VT 60-76			

1896 (5-2-1)

Coach: A.C. Jones				
10/10	hW	20-0	Alleghany Inst.	
10/20	hW	12-0	Roanoke College	
10/24	nT10	0-0	UNC	
10/31	aL	0-44	Virginia	
11/02	nW3	46-0	Hampden-Sydney	
11/14	aL	4-6	Tennessee	
11/16	nW11	52-0	Maryville College	
11/26	nW1	24-0	VMI	
VT 158-50				

1897 (5-2)

Coach: Charles Firth			
10/16	hW	54-0	King College
10/30	nW10	4-0	UNC
11/02	hW	41-0	Roanoke College
11/06	nL4	4-18	Maryland-Baltimore
11/13	aW	36-0	Richmond
11/15	aW	10-0	Hampden-Sydney
11/25	nL1	0-18	Tennessee
	VT 14	49-36	

1898 (3-2)

Coach: J. Lewis Ingles			
11/04	nL5	6-28	UNC
11/05	aW	17-0	Guilford
11/07	nL3	0-23	Maryland-Baltimore
11/11	hW	58-0	King College
11/12	hW	29-0	Bellevue
	VT	110-51	

1899 (4-1)

Coach: James Morrison				
10/13	hW	21-0	St. Albans	
10/27	aW	5-0	Tennessee	
11/11	aL	0-28	Virginia	
11/18	nW1	45-0	Roanoke College	
11/25	nW1	35-0	W&L	
VT 106-28				
	10/13 10/27 11/11 11/18	10/13 hW 10/27 aW 11/11 aL 11/18 nW1 11/25 nW1	10/13 hW 21-0 10/27 aW 5-0 11/11 aL 0-28 11/18 nW1 45-0 11/25 nW1 35-0	

1900s

1900 (3-3-1)

	•	.,				
Coach.	Coach. Dr. Davis					
10/06	hW	21-0	St. Albans			
10/20	aW	16-6	St. Albans			
10/25	aW	18-2	N.C. State			
10/27	aT	0-0	UNC			
11/14	aL	5-17	Virginia			
11/24	nL9	5-12	Clemson			
11/25	nL1	0-5	VMI			
VT 65-42						

1901 (6-1)

Coach:	A.B. M		
9/28	aW	16-0	Roanoke College
10/12	hW	11-0	W&L
10/19	aW	32-6	Georgetown
10/26	hL	0-16	Virginia
10/31	nW12	17-11	Clemson
11/16	nW2	18-0	Maryland-Baltimore
11/28	nW4	21-0	VMI

1002 (7.2.1)

1902 (3-2-1)						
Coach: R.R. Brown						
10/11	nL3	0-6	W&L			
10/18	hW	11-6	N.C. State			
10/25	nT1	0-0	UNC			
11/08	hW	28-0	Georgetown			
11/15	aL	0-6	Virginia			
11/27	nW4	50-5	VMI			
VT 89-23						

1903 (5-1)						
Coach: C. A. Lueder						
10/14	hW	29-0	St. Albans			
10/17	hW	21-0	N.C. State			
10/24	nL2	0-21	Virginia			
11/07	nW4	21-0	UNC			
11/21	aW	11-0	Navy			
11/25	nW1	26-0	Davidson			
VT 109-21						

1904 (5-3)

Coach:	John O		
10/01	hW	18-0	Richmond
10/07	hW	24-0	W&L
10/12	hW	32-0	Nashville
10/22	hW	30-0	William & Mary
10/29	hL	0-6	UNC
11/05	nL2	0-5	Virginia
11/19	aL	0-11	Navy
11/24	nW1	17-5	VMI
	VT 1		

1905 (9-1)

1303	ושט (שיו)					
Coach:	Coach: C.P. Miles					
9/30	hW	86-0	Roanoke College			
10/06	hW	12-0	Cumberland			
10/14	aW	16-6	Army			
10/21	hW	56-0	Gallaudet			
10/28	nW2	35-6	UNC			
11/04	aW	11-0	Virginia			
11/11	hW	15-0	W&L			
11/18	nW1	34-0	South Carolina			
11/25	aL	6-12	Navy			
11/30	nW2	34-0	VMI			
	VT 3					

1906 (5-2-2)

Coach:	C.P. Mi	les	
10/06	nW1	12-0	William & Mary
10/08	hW	28-0	William & Mary
10/13	aT	0-0	Clemson
10/27	nT2	0-0	UNC
11/03	hW	18-0	Roanoke College

11/10	nL4	0-10	Bucknell	
11/17	hW	10-0	Davidson	
11/24	aL	0-5	Navy	
11/29	nW2	6-0	N.C. State	
VT 74-15				

YEAR-BY-YEAR SCORES & RESULTS

1907 (7-2)

Coach: C.R. Williams						
10/05	hW	33-0	Roanoke College			
10/12	hW	18-0	Hampden-Sydney			
10/19	nW3	5-0	W&L			
10/20	nL1	5-12	Davidson			
11/02	nW2	20-0	Georgetown			
11/09	nW1	22-0	VMI			
11/16	hW	34-0	G-W			
11/23	aL	0-12	Navy			
11/28	nW2	20-6	UNC			
	VT 1	57-30				

1908 (5-4)

COdCII. K.IVI. BIOWII					
10/03	hW	50-0	Hampden-Sydn		
10/10	aW	6-0	Clemson		
10/17	aL	4-10	Princeton		
10/24	nW1	10-0	VMI		
10/31	nW3	15-4	W&L		
11/10	nW2	10-0	UNC		
11/14	hL	0-6	G-W		
11/21	aL	4-15	Navy		
11/26	nL4	5-6	N.C. State		
VT 104-41					

1909 (6-1)

Coach: Branch Bocock				
10/02	hW	6-0	Clemson	
10/13	aL	6-8	Princeton	
10/23	aW	52-0	Richmond	
10/30	nW3	34-6	W&L	
11/06	nW2	15-0	UNC	
11/13	aW	17-8	G-W	
11/25	nW4	18-5	N.C. State	
VT 148-27				

1910s

1910 (6-2)

	· -,		
Coach:	Branch	Bocock	
10/01	hW	18-0	Hampden-Sydn
10/05	hW	16-6	Davidson
10/15	hW	13-0	Western Md.
10/22	aL	0-3	Navy
10/29	nW1	23-0	W&L
11/05	nW2	20-0	UNC
11/12	nW3	16-5	G-W
11/24	nL4	3-5	N.C. State
	VT 1		

1011 /6-1-2\

1911 (1911 (0-1-2)					
Coach: L.W. Reiss						
9/30	hW	16-0	Hampden-Sydney			
10/06	nW4	12-0	Maryland-Baltimore			
10/14	aL	0-33	Yale			
10/21	hW	94-0	Roanoke College			
10/28	nT1	5-5	W&L			
11/04	nT2	0-0	UNC			
11/11	hW	36-11	Tennessee			
11/18	hW	10-3	Morris Harvey			
11/30	nW4	3-0	N.C. State			
	VT	176-52				

1912 (5-4)					
Coach:	Branch	Bocock			
9/30	hW	40-0	Roanoke College		
10/05	hW	42-7	Hampden-Sydney		
10/12	aL	0-31	Princeton		
10/19	hW	44-0	Western Md.		
10/26	nW19	26-0	UNC		
	Coach: 9/30 10/05 10/12 10/19	Coach: Branch 9/30 hW 10/05 hW 10/12 aL 10/19 hW	Coach: Branch Bocock 9/30 hW 40-0 10/05 hW 42-7 10/12 aL 0-31		

11/02 11/09 11/16	nL1 hW	0-10 6-20 41-0	MCV W&L West Virginia
11/28	aL	3-24	Georgetown
	VT.		

1913 (7-1-1)

Coach:	Branch			
9/27	hW	26-0	Roanoke College	
10/04	hW	14-0	Hampden-Sydne	
10/11	hW	34-13	Mississippi	
10/18	hW	20-12	VPI Stars	
10/25	nW5	14-7	UNC	
11/01	nL1	0-21	W&L	
11/08	hW	47-0	Marshall	
11/15	hW	14-0	Morris Harvey	
11/27	nT1	6-6	VMI	
VT 175-59				

1014 (6 2 1)

1914 (6-2-1)		
Coach:	Branch	Bocock	
9/26	hW	35-0	King College
10/03	hW	13-0	Randolph-Macon
10/10	hW	22-0	Hampden-Sydney
10/17	nL16	0-13	W. Va. Wesleyan
10/24	hT	7-7	Roanoke College
10/31	nL1	6-7	W&L
11/07	hW	54-6	Marshall
11/14	nW1	3-0	N.C. State
11/26	nW1	3-0	VMI
	VT 1		

1915 (4-4)

Coacn:	Brancn	ROCOCK			
9/26	hW	26-0	Roanoke College		
10/02	hW	19-3	Randolph-Macor		
10/09	hW	19-0	Hampden-Sydne		
10/16	nL1	0-13	W&L		
10/23	aL	0-20	Navy		
10/30	aL	0-45	Cornell		
11/13	aL	0-19	West Virginia		
11/25	nW1	27-9	VMI		
VT 91-109					

1916 (7-2)

Coach: Jack Ingersoll					
9/30	hW	13-0	Richmond		
10/07	hW	10-0	Hampden-Sydney		
10/14	nL16	0-20	West Virginia		
10/20	aL	0-19	Yale		
10/28	nW4	40-0	N.C. State		
11/04	nW1	14-7	UNC		
11/11	hW	52-0	Wake Forest		
11/18	hW	41-0	Roanoke College		
11/30	nW1	23-14	VMI		
VT 102-60					

1917 (6-2-1)

Coach:	Charles	Bernier	
10/06	hW	12-0	Hampden-Sydney
10/13	hW	59-6	Emory & Henry
10/20	hW	13-7	Davidson
10/27	aL	0-28	Georgetown
11/03	hW	50-0	Wake Forest
11/10	nL13	3-27	West Virginia
11/17	nT4	7-7	N.C. State
11/24	hW	70-0	Roanoke College
11/29	nW1	6-0	VMI
	VT 22	20-75	

1918 (7-0)

,	,						
Coach:	Coach: Charles Bernier						
10/19	hW	30-0	Belmont Ath. Club				
10/26	hW	33-6	Camp Humphreys				
11/02	nW1	13-0	W&L				
11/09	hW	27-0	Wake Forest				
11/16	nW4	25-0	N.C. State				

11/23 aW 18-7 UNC (club team) 11/28 nW1 6-0 VMI VT 152-13

1919 (5-4) Coach: Charles Bernier

Coacii. Cilalies Dellilei					
10/04	hW	13-0	Hampden-Sydne		
10/11	hW	21-0	Richmond		
10/18	aL	7-33	Georgetown		
10/25	aW	6-0	Maryland		
11/01	nL3	0-3	W&L		
11/08	hW	40-0	Wake Forest		
11/15	nL4	0-3	N.C. State		
11/22	hW	99-0	Emory & Henry		
11/27	nL1	0-13	VMI		
	VT	186-52			

1920s

1920 (4-6)

Coach:	Stanley		
9/25	hW	35-0	Hampden-Sydney
10/02	hW	21-0	William & Mary
10/09	hW	75-6	Emory & Henry
10/16	aL	6-19	Rutgers
10/23	hL	0-7	Maryland
10/30	nL3	0-13	W&L
11/06	aW	21-0	Richmond
11/11	nL4	6-14	N.C. State
11/20	nL17	0-28	Centre
11/25	nL1	7-24	VMI
	VT 17		

1921 (7-3)

Coach:	B.C. Cu	bbage	
9/24	hW	14-6	Hampden-Sydne
10/01	hW	14-0	William & Mary
10/08	aL	0-14	Centre
10/15	aW	34-0	Richmond
10/22	nL18	7-10	Maryland
10/29	nL3	0-3	W&L
11/05	hW	54-7	Morris Harvey
11/11	nW4	7-3	N.C. State
11/19	hW	35-0	Roanoke College
11/24	nW1	26-7	VMI

1922 (8-1-1)

Coach:	B.C. Cu		
9/23	hW	38-0	Hampden-Sydney
9/30	hW	25-0	King College
10/07	hW	20-6	William & Mary
10/14	nL2	6-10	Centre
10/21	aT	7-7	Davidson
10/28	hW	73-0	Catholic U.
11/04	hW	21-0	Maryland
11/11	nW4	24-0	N.C. State
11/18	nW3	41-6	W&L
11/30	nW1	7-3	VMI
	VT 2	62-32	

VT 191-50

1925 ((6-5		
Coach:	B.C. Cu	ıbbage	
9/29	hW	29-0	Hampden-Sydne
10/06	hW	7-0	Davidson
10/13	aL	17-21	3rd Corps Area
10/20	nW18	16-7	Maryland
10/27	nL3	0-12	W&L
11/03	hW	25-6	Clemson
11/10	nW4	16-0	N.C. State
11/17	aW	6-3	Virginia
11/29	nL1	0-6	VMI
	VT 1		

YEAR-BY-YEAR SCORES & RESULTS

1924 (4-2-3)					
Coach:	B.C. Cul	bage			
9/27	hW	28-0	Richmond		
10/04	hW	10-0	Hampden-Sydney		
10/11	nT2	0-0	Auburn		
10/17	nW18	12-0	Maryland		
10/25	nT3	0-0	W&L		
11/01	aW	50-6	Clemson		
11/08	aL	3-6	N.C. State		
11/15	hL	0-6	Virginia		
11/27	nT1	0-0	VMI		
	VT 10	03-18			

1925 (5-3-2)

Coacn:	B.C. Cui	obage	
9/19	hW	10-0	Lynchburg Colle
9/26	hT	0-0	Roanoke College
10/03	hW	13-3	Hampden-Sydn
10/10	aL	0-19	Auburn
10/17	nW18	3-0	Maryland
10/24	nL3	0-20	W&L
10/31	nW2	6-0	South Carolina
11/07	hT	0-0	N.C. State
11/14	aL	0-10	Virginia
11/26	nW1	7-0	VMI
	VT:		

1926 (5-3-1)

Coach:	A.F. Gu		
9/25	hW	47-0	Roanoke College
10/02	hW	30-0	Hampden-Sydne
10/09	aL	0-21	Dartmouth
10/16	nW4	24-8	Maryland
10/23	hW	6-0	Virginia
10/30	aT	13-13	Kentucky
11/06	nL2	0-19	South Carolina
11/13	nL3	0-13	W&L
11/25	nW1	14-7	VMI
	VT :		
	9/25 10/02 10/09 10/16 10/23 10/30 11/06 11/13	9/25 hW 10/02 hW 10/09 aL 10/16 nW4 10/23 hW 10/30 aT 11/06 nL2 11/13 nL3 11/25 nW1	10/02 hW 30-0 10/09 aL 0-21 10/16 nW4 24-8 10/23 hW 6-0 10/30 aT 13-13 11/06 nL2 0-19 11/13 nL3 0-13

1927 (5-4)

Coach:	A.F. Gu	ıstafson	
9/24	hW	21-2	Roanoke College
10/01	hW	13-0	Hampden-Sydney
10/08	aW	6-0	Colgate
10/15	nL4	7-13	Maryland
10/22	aL	0-7	Virginia
10/29	aL	13-14	Chattanooga
11/05	nW2	35-0	South Carolina
11/12	hW	21-0	W&L
11/24	nL1	9-12	VMI
	VT :	125-48	

1928 (7-2)

Coach: A.F. Gustafson						
	9/29	hW	34-7	Roanoke College		
	10/06	hW	32-7	Hampden-Sydney		
	10/13	aL	14-35	Colgate		
	10/20	aW	16-14	UNC		
	10/27	hW	54-0	King College		
	11/03	nW4	9-6	Maryland		
	11/10	hW	20-0	Virginia		
	11/17	aW	13-7	W&L		
	11/29	nL1	6-16	VMI		
		VT :				

1929 (5-4)

Coach:	A.F. Gu		
9/28	hW	19-0	Roanoke College
10/05	hW	37-6	Hampden-Sydne
10/12	aL	8-14	Pennsylvania
10/19	nW2	25-14	William & Mary
10/26	aL	13-38	UNC
11/02	nW3	36-6	W&L
11/09	aW	32-12	Virginia
11/16	nL4	0-24	Maryland
11/28	nL1	0-14	VMI
	VT 1		

1930s

1930 (5-3-1)					
Coach:	O.E. N	eale			
9/24	hW	9-0	Roanoke College		
10/04	hL	21-39	UNC		
10/11	aL	0-40	Vanderbilt		
10/18	nW2	7-6	William & Mary		
10/25	aW	20-19	Davidson		
11/01	aT	0-0	W&L		
11/08	hW	34-13	Virginia		
11/15	nL4	7-13	Maryland		
11/27	nW1	24-0	VMI		

1931 (3-4-2)

VT 122-130

Coach: O.E. Neale				
9/26	hW	33-0	King College	
10/03	aL	0-40	Georgia	
10/10	hW	18-6	Davidson	
10/17	nT2	6-6	William & Mary	
10/24	aL	6-20	Kentucky	
10/31	hL	0-20	Maryland	
11/07	nL1	0-6	W&L	
11/14	aT	0-0	Virginia	
11/26	nW1	13-6	VMI	
	VT 7			

1932 (8-1)

Coach:	Henry	B. Redd	
9/24	hW	32-7	Roanoke College
10/01	aW	7-6	Georgia
10/08	aW	23-0	Maryland
10/15	nW2	7-0	William & Mary
10/22	hW	7-0	Kentucky
10/29	aW	32-6	W&L
11/05	aL	6-9	Alabama
11/12	hW	13-0	Virginia
11/24	nW1	26-0	VMI
	VT 1		

1077 (4-7-7)

1233 (,4-3-3		
Coach:	Henry	B. Redd	
9/23	hW	7-0	Roanoke College
9/30	aL	0-27	Tennessee
10/07	nW4	14-0	Maryland
10/14	nW2	13-7	William & Mary
10/21	aW	7-0	Richmond
10/28	hL	0-12	South Carolina
11/04	hT	7-7	W&L
11/11	aL	0-27	Alabama
11/18	aT	6-6	Virginia
11/30	nT1	0-0	VMI
	VT		

1934 (5-5)

	Coach:	Henry		
	9/22	hW	21-0	Roanoke College
	9/29	aL	0-34	Temple
	10/06	hL	13-20	Florida
	10/13	nW2	6-0	William & Mary
	10/20	nL4	9-14	Maryland
	10/27	aL	7-13	W&L
	11/03	aL	0-20	South Carolina
	11/10	nW21	7-6	N.C. State
	11/17	hW	19-6	Virginia
	11/29	nW1	13-0	VMI
		VT 9		

1935 (4-3-2)

Coach:	Henry I		
9/21	hW	7-0	Roanoke College
9/28	hL	7-28	Clemson
10/05	nL23	0-7	Maryland
10/12	nT2	0-0	William & Mary
10/26	nW6	15-0	W&L
11/02	hW	27-0	South Carolina
11/09	nL21	0-6	N.C. State
11/16	aT	0-0	Virginia
11/28	nW1	12-6	VMI
	VT		

1936 (5-5)

	Coach:	Henry		
	9/17	hW	16-7	Roanoke College
	9/26	aL	0-20	Clemson
	10/03	nL1	0-6	Maryland
	10/10	nW2	14-0	William & Mary
	10/17	aL	0-14	South Carolina
	10/24	aL	0-13	N.C. State
	10/31	hW	20-7	Richmond
	11/07	aL	0-27	W&L
	11/14	hW	7-6	Virginia
	11/26	nW1	6-0	VMI
VT 63-100				

1937 (5-5)		
Coach:	Henry I	B. Redd	
9/18	hW	27-7	Roanoke College
9/25	nL15	0-25	Duke
10/02	aL	0-27	Tennessee
10/09	nL2	0-12	William & Mary
10/16	aL	7-13	N.C. State
10/23	hW	19-7	W&L
10/30	hW	31-0	Hampden-Sydney
11/06	aL	7-12	Richmond
11/13	aW	14-7	Virginia
11/25	nW1	12-6	VMI
	VT 11	7-116	

1938 (3-5-2)

Coach: Henry B. Redd							
	9/17	hW	33-0	Emory & Henry			
	9/24	nL15	0-18	Duke			
	10/01	aL	0-39	Army			
	10/08	nW2	27-0	William & Mar			
	10/15	hL	6-14	Virginia			
	10/22	aL	0-6	W&L			
	10/29	hW	7-0	N.C. State			
	11/05	aL	0-7	UNC			
	11/11	aT	0-0	Richmond			
	11/24	nT1	2-2	VMI			
	VT 75-86						

1939 (4-5-1)

Coach:	Henry	B. Redd	
9/23	hW	26-0	Randolph-Macon
9/30	aL	0-20	Marshall
10/07	nL4	6-13	UNC
10/14	nT2	6-6	William & Mary
10/21	hW	28-0	Centre
10/28	nL3	0-6	W&L
11/04	hW	20-7	Furman
11/11	aL	0-13	Richmond
11/18	aW	13-0	Virginia
11/30	nL1	7-19	VMI
	VT	106-84	

1940s

1940 (5-5)

	1340	(5 5)			
Coach: Henry B. Redd					
	9/21	hW	34-12	Catawba	
	9/28	aL	7-13	Marshall	
	10/05	hL	7-13	Richmond	
	10/12	nL2	13-20	William & Mar	
	10/19	aL	4-46	Georgetown	
	10/26	nW3	21-0	W&L	
	11/02	nW4	6-0	Virginia	
	11/09	hW	38-21	Furman	
	11/16	aW	10-6	Centre	
	11/21	nL1	0-14	VMI	
		VT 14	40-145		

1941 (6-4)

Coach:	James		
9/20	hW	22-2	Catawba
9/27	nL17	14-37	Kentucky
10/04	hW	3-0	Georgetown
10/11	nL2	7-16	William & Mary
10/18	aW	16-0	Davidson
10/25	nW3	13-3	W&L

11/01	nL4	0-34	Virginia		
11/08	nW5	14-13	N.C. State		
11/20	nL3	10-15	VMI		
11/29	hW	13-0	Richmond		
VT 112-120					

1942 (7-2-1)

(,,					
Coache	s: S.D.	Tilson/H	I.M. McEver		
9/19	hW	28-14	Catawba		
9/26	aW	7-6	Furman		
10/03	hL	7-21	William & Mar		
10/10	hW	16-0	Davidson		
10/17	nT1	21-21	Kentucky		
10/24	nW3	19-6	W&L		
10/31	nW4	20-14	Virginia		
11/07	aW	16-7	Richmond		
11/14	aL	7-19	Army		
11/26	nW1	20-6	VMI		
	VT 16				

1945 (2-6)

Coach: H.M. McEver						
10/06	nL1	0-14	UNC			
10/13	nL2	0-38	William & Mary			
10/20	hW	21-13	Maryland			
10/27	nL1	13-31	Virginia			
11/03	aL	0-6	N.C. State			
11/10	aL	0-35	Clemson			
11/17	hW	44-6	Richmond			
11/22	nL1	0-7	VMI			
	VT					

1946 (3-4-3)				
Coach:	James	R. Kitts		
9/28	aT	14-14	UNC	
10/05	nT1	21-21	Virginia	
10/12	aL	0-49	William & Mar	
10/18	aL	0-6	Maryland	
10/26	hW	14-6	N.C. State	
11/02	hL	7-14	Clemson	
11/09	nW3	13-7	W&L	
11/16	aT	7-7	Richmond	
11/28	nW1	20-7	VMI	
	VT 9			

Sun Bowl			
(Jan. 1, 1947 at El Paso, Texas)			
nL	6- 18	Cincinnati	

1947 (4-5)

Coacn:	James	R. KIπs	
9/27	hW	20-6	Furman
10/04	nL1	7-41	Virginia
10/11	nL2	7-21	William & Mary
10/18	aL	0-40	Army
10/25	hL	19-21	Maryland
10/31	aW	42-6	G-W
11/08	nW3	27-14	W&L
11/15	hW	26-14	Richmond
11/27	nL1	14-28	VMI

VT 162-191

1948 (0-8-1)

Coach: Robert C. McNeish					
9/25	hL	0-13	G-W		
10/02	nL1	0-28	Virginia		
10/09	nL18	0-28	Maryland		
10/16	hL	0-30	William & Mary		
10/23	nL1	0-7	Duke		
10/30	aL	7-49	Army		
11/06	nL3	7-14	W&L		
11/13	aT	7-7	Richmond		
11/25	nL1	7-33	VMI		
	VT 28-209				

1949 (1-7-2)

Coach:	Robert	t C. McN	leish
9/17	nL22	14-33	Quantico
9/24	hL	7-34	Maryland
10/01	aL	13-39	William & Man
10/08	nL1	0-26	Virginia
10/15	hL	14-24	G-W

10/22	aL	7-55	Duke
10/29	nL4	13-14	N.C. State
11/05	nT3	6-6	W&L
11/12	aW	28-13	Richmond
11/24	nT1	28-28	VMI
	VT 1		

1950s

1950 (0-10)

	•	•			
Coaches: Robert C. McNeish/					
Allan M. Learned					
9/30	hL	21-61	Quantico		
10/07	nL1	6-45	Virginia		
10/13	aL	7-42	G-W		
10/21	hL	0-54	William & Mary		
10/28	aL	6-34	N.C. State		
11/04	aL	7-25	W&L		
11/11	hL	12-32	Richmond		
11/18	nL5	6-47	Duke		
11/23	nL1	0-27	VMI		
12/02	aL	7-63	Maryland		
VT 72-430					

1951 (2-8)					
Coach: Frank O. Moseley					
9/15	nW6	18-12	Marshall		
9/29	hL	20-32	Davidson		
10/06	nL1	0-33	Virginia		
10/12	nL22	13-38	G-W		
10/20	nL4	6-55	Duke		
10/27	hL	14-19	N.C. State		
11/03	nL2	0-60	W&L		
11/10	aL	7-28	William & Mary		
11/17	hW	20-14	Richmond		
11/22	nL1	7-20	VMI		
VT 105-311					

1952 (5-6)

1932 (,J-0)				
Coach: Frank O. Moseley					
9/13	nW6	19-14	Marshall		
9/20	aW	27-14	Davidson		
9/27	aW	14-7	The Citadel		
10/04	nL1	0-42	Virginia		
10/11	aL	0-33	Alabama		
10/18	hL	0-6	G-W		
10/25	aL	27-34	W&L		
11/01	aW	20-2	Richmond		
11/08	hL	15-35	William & Mary		
11/15	aL	7-27	West Virginia		
11/27	nW1	26-7	VMI		
VT 155-221					
	Coach: 9/13 9/20 9/27 10/04 10/11 10/18 10/25 11/01 11/08 11/15	9/13 nW6 9/20 aW 9/27 aW 10/04 nL1 10/11 aL 10/18 hL 10/25 aL 11/01 aW 11/08 hL 11/15 aL 11/27 nW1	Coach: Frank O. Mose 9/13 nW6 19-14 9/20 aW 27-14 9/27 aW 14-7 10/04 nL1 0-42 10/11 aL 0-63 10/25 aL 27-34 11/01 aW 20-2 11/08 hL 15-35 11/15 aL 7-27 11/27 nW1 26-7		

1953 (1953 (5-5)						
Coach:	Coach: Frank O. Moseley						
9/19	nW6	7-0	Marshall				
9/26	aW	20-6	Virginia				
10/03	aL	13-20	Rutgers				
10/10	hW	21-7	Richmond				
10/17	aL	7-13	William & Mary				
10/24	hW	32-12	W&L				
10/30	nW1	22-0	The Citadel				
11/07	nL6	7-12	West Virginia				
11/13	aL	0-26	Miami (Fla.)				
11/26	nL1	13-28	VMI				
	VT 1	42-124					

1954 (8-0-1)

	,	.,			
Coach: Frank O. Moseley					
9/18	hW	30-21	N.C. State		
9/25	nW2	32-0	Wake Forest		
10/02	aW	18-7	Clemson		
10/16	aW	19-12	Richmond		
10/23	nW1	6-0	Virginia		
10/30	hT	7-7	William & Mar		
11/05	aW	20-13	G-W		
11/13	hW	20-6	Waynesburg		
11/25	nW1	46-9	VMI		
	VT :	198-75			

1955 (6-3-1)

Coach: Frank O. Moseley					
9/17	aL	0-13	Wake Forest		
9/24	aW	33-0	Pennsylvania		
10/01	aW	14-7	William & Mary		
10/08	aW	24-20	Florida State		
10/15	hT	7-7	Richmond		
10/22	nW1	17-13	Virginia		
10/29	hL	7-13	G-W		
11/05	nL1	16-21	Clemson		
11/12	nW6	34-26	N.C. State		
11/24	nW1	39-13	VMI		

1956 (7-2-1)

1930 (,/-2-1	,	
Coach:	Frank	O. Mosel	ey
9/15	nW6	37-2	East Carolina
9/22	aL	14-21	Tulane
9/29	nW4	35-6	N.C. State
10/06	aW	20-7	Florida State
10/13	hW	34-7	William & Mary
10/20	aW	46-14	Richmond
10/27	nW1	14-7	Virginia
11/03	aL	6-21	Clemson
11/10	hT	13-13	Wake Forest
11/22	nW1	45-0	VMI
	VT 2		

1957 (4-6)

Coach: Frank O. Moseley				
9/20	aW	14-13	Tulane	
9/28	aL	0-14	West Virginia	
10/05	aL	7-13	William & Mary	
10/12	hW	21-14	Villanova	
10/19	nL2	7-38	Virginia	
10/26	aL	7-20	Florida State	
11/02	hW	42-7	Richmond	
11/09	aW	10-3	Wake Forest	
11/16	nL1	0-12	N.C. State	
11/28	nL1	6-14	VMI	
VT 114-148				

1958 (5-4-1)

Coach: Frank O. Moseley					
9/20	nW1	28-12	West Texas State		
9/27	nL4	6-13	Wake Forest		
10/04	hW	27-15	William & Mary		
10/11	nW1	22-13	Virginia		
10/18	aL	0-28	Florida State		
10/25	nL2	20-21	West Virginia		
11/01	aT	14-14	N.C. State		
11/08	hW	27-23	Richmond		
11/15	aL	0-41	Southern Miss		
11/27	nW1	21-16	VMI		
VT 165-196					

1959 (6-4)

Coach: Frank O. Moseley					
9/19	nL4	13-15	N.C. State		
9/26	aL	18-27	Wake Forest		
10/03	nW1	20-14	William & Mary		
10/10	hL	6-7	Florida State		
10/17	nW2	40-14	Virginia		
10/24	aW	24-14	Villanova		
10/31	hW	51-29	Richmond		
11/07	aW	26-21	West Texas State		
11/14	aW	12-0	West Virginia		
11/26	nL1	12-37	VMI		
VT 222-178					

1960s

1960 (6-4)

1900	1300 (0-4)				
Coach:	Coach: Frank O. Moseley				
9/17	aL	14-29	N.C. State		
9/24	nW2	15-0	West Virginia		
10/01	aL	7-13	Clemson		
10/08	hW	22-13	Wake Forest		
10/15	aW	27-0	William & Mary		
10/22	nW1	40-6	Virginia		
10/29	aW	20-0	Richmond		
11/05	hL	7-9	Davidson		
11/11	aL	8-21	G-W		
11/24	nW1	13-12	VMI		
VT 173-103					

1961 (4-5)

Coach:	Jerry C	laiborne			
9/16	nW1	20-6	William & Mary		
10/07	aL	0-28	West Virginia		
10/14	aL	14-27	Tulane		
10/21	nW1	20-0	Virginia		
10/28	hW	10-7	Florida State		
11/04	aL	0-11	Richmond		
11/11	aL	15-24	Wake Forest		
11/17	hW	14-3	G-W		
11/23	nL1	0-6	VMI		
VT 93-112					

1962 ((5-5)		
Coach:	Jerry (Claiborne	<u> </u>
9/15	aL	0-3	William & Mary
9/22	nW1	15-14	G-W
9/29	nL2	0-14	West Virginia
10/06	nW1	20-15	Virginia
10/13	hW	13-7	Richmond
10/20	aL	12-20	Army
10/27	aL	7-20	Florida State
11/03	aW	24-22	Tulane
11/10	hW	37-8	Wake Forest
11/22	nL1	9-14	VMI
	VT 13		

1963 (8-2)

1903 (0-2)		
Coach:	Jerry C	Claiborne	
9/21	aL	14-33	Kentucky
9/28	aW	27-0	Wake Forest
10/05	nW1	10-0	Virginia
10/11	aW	22-8	G-W
10/19	hW	28-13	William & Mary
10/26	aW	31-23	Florida State
11/02	aW	14-13	Richmond
11/09	aL	7-13	N.C. State
11/16	aW	28-3	West Virginia
11/28	nW1	35-20	VMI
	VT 2		

1964 (6-4)

Coach: Jerry Claiborne							
9/19	aW	18-14	Tampa				
9/26	nL1	21-38	Wake Forest				
10/03	aL	17-20	Virginia				
10/10	hW	33-0	G-W				
10/17	hL	10-23	West Virginia				
10/24	hW	20-11	Florida State				
10/31	aW	27-20	William & Mary				
11/07	hW	28-19	N.C. State				
11/14	aL	15-20	Syracuse				
11/26	nW1	35-13	VMI				
	VT 2	24-178					

1965 (7-3)

Coach: Jerry Claiborne					
9/18	nW1	12-3	Wake Forest		
9/25	aW	25-7	Richmond		
10/02	hW	9-7	William & Mary		
10/09	aW	17-12	G-W		
10/16	aL	10-21	Vanderbilt		
10/23	hW	22-14	Virginia		
10/30	aL	6-7	Florida State		
11/06	aL	22-31	West Virginia		
11/13	hW	21-19	Villanova		
11/25	nW1	44-13	VMI		
	VT 18	38-134			

1966 ((8-2-1)	
Coach:	Jerry (Claiborne	2
9/17	aL	0-13	Tulane
9/24	hW	49-0	G-W
10/01	hT	13-13	West Virginia
10/08	aW	7-0	Kentucky
10/15	nW2	21-6	Vanderbilt
10/22	aW	24-7	Virginia
10/29	hW	23-21	Florida State
11/05	aW	11-0	Wake Forest
11/12	aW	20-18	William & Mary
11/24	nW1	70-12	VMI
	VT.	238-90	
Liberty	Bowl		
(Dec. 1	0, 196	at Men	nphis, Tenn.)
	nl	7-1/	Miami (Ela)

1967 (7-3)

Cuacii.	jeny (
9/16	aW	13-3	Tampa
9/23	hW	31-7	William & Mar
9/30	aW	15-3	Kansas State
10/07	hW	3-0	Villanova
10/14	aW	24-14	Kentucky
10/21	hW	45-14	Richmond
10/28	aW	20-7	West Virginia
11/04	hL	7-14	Miami (Fla.)
11/11	aL	15-38	Florida State
11/23	nL1	10-12	VMI
	VT 1		

1968 (7-4)

	,		
Coach:	Jerry C	laiborne	
9/21	nL14	7-14	Alabama
9/28	aW	12-0	William & Mary
10/05	hL	19-34	Kansas State
10/12	hW	7-6	Wake Forest
10/18	aL	8-13	Miami (Fla.)
10/26	hW	27-12	West Virginia
11/02	aW	40-22	Florida State
11/09	hW	31-18	Richmond
11/16	aW	17-6	South Carolina
11/28	nW1	55-6	VMI
	VT 22	23-131	
Liberty	Bowl		
(Dec. 14	1, 1968	3 at Mem	phis, Tenn.)

nL 17-34 Mississippi

1969 (4-5-1)

Coach: Jerry Claiborne				
9/20	hL	13-17	Alabama	
9/27	aL	10-16	Wake Forest	
10/04	aL	10-17	Richmond	
10/11	hL	6-7	Kentucky	
10/18	hL	16-17	South Carolina	
10/25	aW	21-7	Buffalo	
11/01	nW1	48-7	William & Mary	
11/08	hT	10-10	Florida State	
11/15	nW4	48-12	Duke	
11/27	nW1	52-0	VMI	
VT 234-110				

1970s

1970 (5-6)

Coach: Jerry Claiborne				
9/12	hL	0-7	Virginia	
9/19	nL14	18-51	Alabama	
9/26	hL	20-21	Memphis State	
10/03	aL	7-24	South Carolina	
10/10	aL	9-28	Wake Forest	
10/17	hW	17-14	Tulsa	
10/24	hW	31-14	Buffalo	
10/31	aW	35-14	William & Mary	
11/07	hW	34-7	Villanova	
11/14	aL	8-34	Florida State	
11/21	nW1	20-14	VMI	
	VT 19			

1971 (4-7)

Coach: Charlie Coffey					
9/18	hL \	/T 9-20	Wake Forest		
9/25	aL	16-24	Okla. State		
10/02	hL	3-17	Florida State		
10/09	aL	39-46	Tulsa		
10/16	hW	41-30	William & Mary		
10/23	hW	37-29	Ohio Univ.		
10/30	aL	27-33	Kentucky		
11/06	aW	6-0	Virginia		
11/13	aL	29-56	Houston		
11/20	hL	8-17	Southern Miss		
11/27	nW1	34-0	VMI		
	VT 2				

1972 (6-4-1)

Coach:	Charli	e Coffey	
9/16	aL	20-24	Virginia
9/23	aL	15-27	Florida Stat
9/30	hW	13-10	SMU
10/07	hT	27-27	Houston
10/14	hW	34-32	Okla. State

10/21	aW	53-21	Ohio Univ.
10/28	nL2	16-17	William & Mary
11/04	hW	27-14	Southern Miss
11/11	hW	45-20	South Carolina
11/18	aL	13-52	Alabama
11/25	aW	44-9	Wake Forest
	VT 3		

1973 (2-9)

13/3 (2-3)					
Coach:	Charli				
9/08	hL	24-31	William & Mary		
9/15	aL	26-31	Kentucky		
9/22	aL	10-24	West Virginia		
9/29	aL	6-37	SMU		
10/06	hL	24-27	South Carolina		
10/12	aL	27-54	Houston		
10/20	hW	27-15	Virginia		
10/27	aL	6-77	Alabama		
11/03	aL	16-49	Memphis State		
11/10	hW	36-13	Florida State		
11/17	hL	21-22	VMI		
	VT 2				

1974 (4-7)

Coach:	Jimm	y Sharpe	
9/14	hL	7-38	Kentucky
9/21	aL	25-28	SMU
9/28	hL	12-49	Houston
10/05	nL2	17-22	VMI
10/12	aW	31-17	South Carolina
10/19	aL	27-28	Virginia
10/26	hW	41-7	Richmond
11/01	aL	7-14	Miami (Fla.)
11/09	aW	34-15	William & Mar
11/16	aW	56-21	Florida State
11/23	hL	21-22	West Virginia
	VT 2	78-261	

1975 (8-3)

13/3 (0-3)						
Coach: Jimmy Sharpe						
9/13	aL	8-27	Kentucky			
9/20	aL	11-17	Kent State			
9/27	hW	21-9	Richmond			
10/04	aW	23-16	Auburn			
10/11	hW	13-10	Florida State			
10/18	hW	24-17	Virginia			
10/25	aL	7-10	West Virginia			
11/01	nW4	24-7	William & Mary			
11/08	aW	34-28	Houston			
11/15	hW	33-0	VMI			
11/22	hW	40-10	Wake Forest			
VT 238-151						

1976 (6-5)

Coach: Jimmy Sharpe					
9/04	aW	23-6	Wake Forest		
9/11	aL	0-19	Texas A&M		
9/18	hW	16-7	Southern Miss		
10/02	hL	15-27	William & Mar		
10/09	nW2	37-7	VMI		
10/16	aW	14-10	Virginia		
10/23	hW	42-14	Kent State		
10/30	hW	24-7	West Virginia		
11/06	hL	31-35	Tulsa		
11/13	aL	0-16	Richmond		
11/20	aL	21-28	Florida State		
VT 223-176					

1977 (3-7-1)

Coach:	Jimmy	Sharpe		
9/17	hL V	T 6-27	Texas A&M	
9/24	aL	20-21	Memphis State	
10/01	hL	13-31	Clemson	
10/08	nW2	17-8	William & Mar	
10/15	hT	14-14	Virginia	
10/22	aL	14-17	Richmond	
10/29	aL	0-32	Kentucky	
11/05	hL	21-23	Florida State	
11/12	aL	14-20	West Virginia	
11/19	hW	28-10	Wake Forest	
11/26	hW	27-7	VMI	
1 = 4 = 4 0 4 0				

1978 (4-7) Coach: Bill Dooley

9/09	hL	33-35	Tulsa
9/16	aW	28-6	Wake Forest
9/23	hL	7-18	Auburn
9/30	hW	22-19	William & Mary
10/07	aL	7-38	Clemson
10/14	hW	16-3	West Virginia
10/21	aL	7-17	Virginia
10/28	aL	0-35	Alabama
11/04	hL	0-28	Kentucky
11/11	aL	14-24	Florida State
11/18	hW	28-2	VMI
	VT 1		
	9/23 9/30 10/07 10/14 10/21 10/28 11/04 11/11	9/16 aW 9/23 hL 9/30 hW 10/07 aL 10/14 hW 10/21 aL 10/28 aL 11/04 hL 11/11 aL 11/18 hW	9/16 aW 28-6 9/23 hL 7-18 9/30 hW 22-19 10/07 aL 7-38 10/14 hW 16-3 10/21 aL 7-17 10/28 aL 0-35 11/04 hL 0-28 11/11 aL 14-24

1979 (5-6) Coach: Bill Dooley

9/08	aW	15-14	Louisville
9/15	hW	41-32	Appalachian St.
9/22	hW	35-14	William & Mary
9/29	hL	10-17	Florida State
10/06	hL	14-19	Wake Forest
10/13	hL	0-21	Clemson
10/20	hW	34-0	Richmond
10/27	aL	7-31	Alabama
11/03	aL	23-34	West Virginia
11/10	aL	18-20	Virginia
11/17	hW	27-20	VMI
	VT 2		

1980s

1980 (8-4)							
Coac	Coach: Bill Dooley						
9/06	aW	16-7	Wake Forest				
9/13	hW	35-7	East Tenn. St.				
9/20	hW	7-3	William & Mar				
9/27	hW	38-6	James Madisor				
10/0	4 aL	10-13	Clemson				

10/04	aL	10-13	Clemson
10/11	hW	34-7	Rhode Island
10/18	hW	30-0	Virginia
10/25	aL	7-18	Richmond
11/01	hW	34-11	West Virginia
11/08	aL	7-31	Florida State
11/15	nW4	21-6	VMI
	VT 2		

Peach Bowl (Jan. 2, 1981 at Atlanta, Ga.) nL 10-20 Miami (Fla.)

1981 (7-4)

Coach:	Bill Do		
9/12	hW	28-12	Richmond
9/19	hW	47-3	William & Mar
9/26	hW	30-14	Wake Forest
10/03	hW	17-13	Memphis State
10/10	aL	7-14	Duke
10/17	aL	6-27	West Virginia
10/24	hW	34-12	Appalachian S
10/31	aW	29-3	Kentucky
11/14	aL	14-21	Miami (Fla.)
11/21	hL	0-6	VMI
11/28	aW	20-3	Virginia

VT 232-128

1982 (7-4)

1307 (/-4)					
Coach:	Coach: Bill Dooley					
9/04	aW	20-9	Richmond			
9/18	hL	8-14	Miami (Fla.)			
9/25	hW	47-3	William & Mary			
10/02	hL	10-13	Wake Forest			
10/09	aW	22-21	Duke			
10/16	hL	6-16	West Virginia			
10/23	hW	34-0	Appalachian St.			
10/30	hW	29-3	Kentucky			
11/13	aL	0-45	Vanderbilt			
11/20	nW4	14-3	VMI			
11/25	hW/	21-14	Virginia			

VT 211-141

hokiesports.com

VEAD-RV-VEAD SCADES & DESILITS

YEAR-BY-	YEAR Sco f	RES & RES	ULTS	
1983 (9-2) Coach: Bill Dooley	1988 (3-8) Coach: Frank Beamer	9/11 aW 63-21 Pittsburgh 9/18 aL 2-21 Miami (Fla.)	11/29 aL 20-34 Virginia VT 321-185	2002 (10-4) Coach: Frank Beamer
9/10 hL 6-13 Wake Forest 9/17 aW 17-10 Memphis State	9/03 aL 7-40 Clemson 9/10 hW 27-16 East Carolina	9/25 hW 55-28 Maryland 10/02 aL 13-14 West Virginia	Gator Bowl (Jan. 1. 1998 at Jacksonville, Fla.)	8/25 hW 63-7 Arkansas State 9/01 hW 26-8 LSU
9/24 hW 28-0 VMI	9/17 aL 13-35 Southern Miss	10/16 hW 55-7 Temple	nL 3-42 North Carolina	9/12 hW 47-21 Marshall
10/01 hW 31-0 Louisville	9/24 aL 0-35 Syracuse	10/23 hW 49-42 Rutgers		9/21 aW 13-3 Texas A&M
10/08 hW 27-14 Duke	10/01 hL 10-22 West Virginia	10/30 hW 31-12 East Carolina	1998 (9-3)	9/28 aW 30-0 Western Michigan
10/15 aL 0-13 West Virginia 10/22 hW 38-0 Richmond	10/08 hL 24-26 South Carolina 10/15 aW 41-14 Cincinnati	11/06 aL 34-48 Boston College 11/13 hW 45-24 Syracuse	Coach: Frank Beamer 9/05 hW 38-3 East Carolina	10/10 aW 28-23 Boston College 10/19 hW 35-14 Rutgers
10/22 hW 38-0 Richmond 10/29 hW 59-21 William & Mary	10/15 aW 41-14 Cincinnati 10/29 hL 10-16 Virginia	11/20 aW 20-17 Virginia	9/12 aW 37-0 Clemson	10/19 hW 35-14 Rutgers 10/26 hW 20-10 Temple
11/05 aW 26-10 Tulane	11/05 aL 3-13 Louisville	VT 400-250	9/19 aW 27-20 Miami (Fla.) (OT)	11/02 hL 21-28 Pittsburgh
11/12 hW 21-10 Vanderbilt	11/12 aL 14-41 Florida State	Independence Bowl	9/26 hW 27-7 Pittsburgh	11/09 aL 42-50 Syracuse (3OT)
11/19 aW 48-0 Virginia	11/19 hW 27-6 James Madison	(Dec. 31, 1993 at Shreveport, La.)	10/08 aW 17-0 Boston College	11/20 hL 18-21 West Virginia
VT 301-91	VT 176-264	nW 45-20 Indiana	10/17 hL 24-28 Temple 10/24 aW 41-0 UAB	11/30 hW 21-9 Virginia 12/07 aL 45-56 Miami
1984 (8-4)	1989 (6-4-1)	1994 (8-4)	10/31 hW 27-13 West Virginia	San Francisco Bowl
Coach: Bill Dooley	Coach: Frank Beamer	Coach: Frank Beamer	11/14 aL 26-28 Syracuse	(Dec. 31, 2002 at San Francisco, Calif.)
9/08 aW 21-20 Wake Forest	9/02 hW 29-3 Akron	9/03 hW 34-7 Arkansas State	11/21 hW 47-7 Rutgers	nW 20-13 Air Force
9/15 hL 7-14 West Virginia 9/22 hW 21-13 Richmond	9/09 aT 17-17 South Carolina 9/16 hL 7-27 Clemson	9/10 aW 24-14 Southern Miss 9/17 aW 12-7 Boston College	11/28 hL 32-36 Virginia VT 343-142	VT 429-263
9/29 hL 23-26 Virginia	9/16 hL 7-27 Clemson 9/23 hW 23-0 Temple	9/22 hW 34-6 West Virginia	Music City Bowl	2003 (8-5)
10/06 nW4 54-7 VMI	10/07 aW 12-10 West Virginia	10/01 aL 20-28 Syracuse	(Dec. 29, 1998 at Nashville, Tenn.)	Coach: Frank Beamer
10/13 hW 27-0 Duke	10/14 hL 7-41 Florida State	10/08 hW 41-13 Temple	nW 38-7 Alabama	8/31 hW 49-28 UCF
10/20 hW 38-14 William & Mary 10/27 aW 9-7 Temple	10/21 aL 10-14 East Carolina	10/15 aW 27-20 East Carolina	1000 (11.1)	9/06 hW 43-0 James Madison
10/27 aW 9-7 Temple 11/03 hW 13-6 Tulane	10/28 hW 30-13 Tulane 11/04 hW 18-0 Vanderbilt	10/22 hW 45-7 Pittsburgh 10/29 aL 3-24 Miami (Fla.)	1999 (11-1) Coach: Frank Beamer	9/18 hW 35-19 Texas A&M 9/27 hW 47-13 Connecticut
11/10 aL 10-17 Clemson	11/11 aL 25-32 Virginia	11/12 hW 41-34 Rutgers	9/04 hW 47-0 James Madison	10/04 aW 48-22 Rutgers
11/17 aW 23-3 Vanderbilt	11/18 aW 25-23 N.C. State	11/19 hL 23-42 Virginia	9/11 hW 31-10 UAB	10/11 hW 51-7 Syracuse
VT 246-127	VT 203-180	VT 304-202	9/23 hW 31-11 Clemson	10/22 aL 7-28 West Virginia
Independence Bowl (Dec. 15, 1984 at Shreveport, La.)		Gator Bowl	10/02 aW 31-7 Virginia	11/01 hW 31-7 Miami
nL 7-23 Air Force	1990 s	(Dec. 30, 1994 at Gainesville, Fla.) nL 23-45 Tennessee	10/09 aW 58-20 Rutgers 10/16 hW 62-0 Syracuse	11/08 aL 28-31 Pittsburgh 11/15 aW 24-23 Temple (OT)
		112 23 43 1611163366	10/30 aW 30-17 Pittsburgh	11/22 hL 27-34 Boston College
1985 (6-5)	1990 (6-5) Coach: Frank Beamer	1995 (10-2)	11/06 aW 22-20 West Virginia	11/29 aL 21-35 Virginia
Coach: Bill Dooley 8/31 aL 14-31 Cincinnati	9/01 aL 13-20 Maryland	Coach: Frank Beamer	11/13 hW 43-10 Miami (Fla.)	Insight Bowl
9/07 hL 14-24 Richmond	9/08 hW 21-7 Bowling Green	9/07 hL 14-20 Boston College 9/16 hL 0-16 Cincinnati	11/20 aW 62-7 Temple 11/26 hW 38-14 Boston College	(Dec. 26, 2003 at Phoenix, Ariz.) nL 49-52 California
9/14 hL 17-20 Clemson	9/15 aW 24-23 East Carolina	9/23 hW 13-7 Miami (Fla.)	VT 455-116	nL 49-52 California VT 460-299
9/28 hW 24-14 Syracuse	9/22 hL 24-35 South Carolina	9/30 aW 26-16 Pittsburgh	Sugar Bowl	11 100 233
10/05 aL 9-24 West Virginia	9/29 aL 28-39 Florida State 10/06 hW 26-21 West Virginia	10/07 aW 14-0 Navy	(Jan. 4, 2000 at New Orleans, La.)	2004 (10-3)
10/12 hW 40-10 William & Mary 10/19 aW 28-10 Virginia	10/20 aL 28-31 Temple	10/14 hW 77-27 Akron	nL 29-46 Florida State	Coach: Frank Beamer
10/26 aL 18-35 Florida	10/27 hW 20-16 Southern Miss	10/21 aW 45-17 Rutgers 10/28 aW 27-0 West Virginia		8/28 nL24 13-24 Southern Cal 9/11 hW 63-0 Western Michigan
11/02 hW 31-10 Memphis State	11/03 hW 20-16 N.C. State	11/04 hW 31-7 Syracuse	2000s	9/18 hW 41-17 Duke
11/09 hW 41-17 Louisville	11/10 aL 3-6 Georgia Tech	11/11 nW1838-16 Temple	2000 (11-1)	9/25 hL 16-17 N.C. State
11/16 aW 38-24 Vanderbilt VT 274-219	11/24 hW 38-13 Virginia VT 245-227	11/18 aW 36-29 Virginia	Coach: Frank Beamer	10/02 hW 19-13 West Virginia
V1 274-219	V1 243 227	VT 321-155	9/02 hW 52-23 Akron	10/09 aW 17-10 Wake Forest
1986 (10-1-1)*	1991 (5-6)	Sugar Bowl (Dec. 31, 1995 at New Orleans, La.)	9/07 aW 45-28 East Carolina	10/16 hW 62-0 Florida A&M 10/28 aW 34-20 Georgia Tech
Coach: Bill Dooley	Coach: Frank Beamer	nW 28-10 Texas	9/16 hW 49-0 Rutgers	11/06 aW 27-24 North Carolina
9/06 hL 20-24 Cincinnati 9/13 aW 20-14 Clemson	8/31 hW 41-12 James Madison 9/07 aL 0-7 N.C. State		9/30 aW 48-34 Boston College 10/07 hW 35-13 Temple	11/18 hW 55-6 Maryland
9/20 aW 26-17 Syracuse	9/07 aL 0-7 N.C. State 9/21 aL 21-28 South Carolina	1996 (10-2)	10/12 hW 48-20 West Virginia	11/27 hW 24-10 Virginia
9/27 hW 37-10 East Tenn. St.	9/28 aL 17-27 Oklahoma	Coach: Frank Beamer 9/07 aW 21-18 Akron	10/21 aW 22-14 Syracuse	12/04 aW 16-10 Miami Sugar Bowl
10/04 hW 13-7 West Virginia	10/05 aW 20-14 West Virginia	9/14 aW 45-7 Boston College	10/28 hW 37-34 Pittsburgh	(Jan. 3, 2005 at New Orleans, La.)
10/11 hT 27-27 South Carolina 10/18 Fn4 13-29 Temple	10/12 nL20 20-33 Florida State	9/21 hW 30-14 Rutgers	11/04 aL 21-41 Miami 11/11 aW 44-21 UCF	nL 13-16 Auburn
10/16 FII4 13-29 Temple 10/25 hW 42-10 Virginia	10/19 hW 56-9 Cincinnati 10/26 hW 41-13 Louisville	9/28 aL 21-52 Syracuse	11/11 aw 44-21 OCF 11/25 hW 42-21 Virginia	VT 400-167
11/01 hW 17-15 Kentucky	11/09 hW 42-24 Akron	10/12 hW 38-0 Temple 10/26 hW 34-17 Pittsburgh	VT 443-249	2005 (11-2)
11/08 aW 17-10 Richmond	11/16 hL 17-24 East Carolina	10/26 hW 34-17 Pittsburgh 11/02 hW 47-16 SW Louisiana	Gator Bowl	2005 (11-2) Coach: Frank Beamer
11/15 hW 29-21 Vanderbilt	11/23 aL 0-38 Virginia	11/09 hW 35-14 East Carolina	(January 1, 2001 at Jacksonville, Fla.)	9/04 aW 20-16 N.C. State
VT 261-184 New Peach Bowl	VT 275-229	11/16 aW 21-7 Miami (Fla.)	nW 41-20 Clemson	9/10 aW 45-0 Duke
(Dec. 31, 1986 at Atlanta, Ga.)	1992 (2-8-1)	11/23 hW 31-14 West Virginia	2001 (8-4)	9/17 hW 45-0 Ohio
nW 25-24 N.C. State	Coach: Frank Beamer	11/29 hW 26-9 Virginia VT 349-168	Coach: Frank Beamer	9/24 hW 51-7 Georgia Tech 10/01 aW 34-17 West Virginia
*Temple forfeited game because	9/05 hW 49-20 James Madison	Orange Bowl	9/01 hW 52-10 Connecticut	10/01 aw 34-17 west viigilia 10/08 hW 41-14 Marshall
of an ineligible player.	9/12 aL 27-30 East Carolina	(Dec. 31, 1996 at Miami, Fla.)	9/08 hW 31-0 Western Michigan	10/20 aW 28-9 Maryland
1987 (2-9)	9/19 aW 26-7 Temple 9/26 hL 7-16 West Virginia	nL 21-41 Nebraska	9/22 aW 50-0 Rutgers 9/29 hW 46-14 UCF	10/27 hW 30-10 Boston College
Coach: Frank Beamer	10/10 aL 17-21 Louisville	1007 (7.5)	10/06 aW 35-0 West Virginia	11/05 hL 7-27 Miami
9/12 hL 10-22 Clemson	10/17 hT 13-13 N.C. State	1997 (7-5) Coach: Frank Beamer	10/13 hW 34-20 Boston College	11/19 aW 52-14 Virginia 11/26 hW 30-3 North Carolina
9/19 aL 13-14 Virginia	10/24 hL 23-43 Miami (Fla.)	8/30 aW 59-19 Rutgers	10/27 hL 14-22 Syracuse	12/03 nL25 22-27 Florida State
9/26 hL 21-35 Syracuse 10/03 hW 31-11 Navy	10/31 aL 49-50 Rutgers	9/13 hW 31-3 Syracuse	11/03 aL 7-38 Pittsburgh 11/10 aW 35-0 Temple	Gator Bowl
10/10 aL 10-40 South Carolina	11/07 aL 9-28 Syracuse 11/14 hL 12-13 Southern Miss	9/20 aW 23-13 Temple	11/10 aw 35-0 Temple 11/17 aW 31-17 Virginia	(Jan. 2, 2006 at Jacksonville, Fla.)
10/17 hL 23-32 East Carolina	11/21 hL 38-41 Virginia	9/27 hW 50-0 Arkansas State 10/04 hL 17-24 Miami (Ohio)	12/01 hL 24-26 Miami	nW 35-24 Louisville
10/24 aL 38-57 Tulane	VT 270-282	10/04 nL 17-24 Milami (Onio) 10/11 hW 17-7 Boston College	VT 359-147	VT 440-168
10/31 aL 7-14 Kentucky 11/07 aL 16-28 West Virginia	1007 (0.7)	10/25 aL 17-30 West Virginia	Gator Bowl	2006 (10-3)
11/14 aL 13-27 Miami (Fla.)	1993 (9-3) Coach: Frank Beamer	11/01 hW 37-0 UAB	(Jan. 1, 2002 at Jacksonville, Fla.) nL 17-30 Florida State	Coach: Frank Beamer

11/01 hW 37-0 UAB 11/08 hW 27-25 Miami (Fla.)

11/22 aL 23-30 Pittsburgh

11/14 aL 13-27 Miami (Fla.) 11/21 hW 21-20 Cincinnati VT 203-300

9/04 hW 33-16 Bowling Green

9/02 hW 38-0 Northeastern

9/09 aW 35-10 North Carolina

9/16 hW 36-0 Duke 9/23 hW 29-13 Cincinnati 9/30 hL 27-38 Georgia Tech 10/12 aL Boston College 3-22 10/21 hW Southern Miss 36-6 10/26 hW 24-7 Clemson 11/04 aW 17-10 Miami 11/11 hW 23-0 Kent State 11/18 aW 27-6 Wake Forest 11/25 hW 17-0 Virginia Chick-fil-A Bowl (Dec. 30, 2006 at Atlanta, Ga.) nL 24-31 Georgia VT 336-143

2007 (11-3)

Coach: Frank Beamer 9/01 hW 17-7 East Carolina 9/08 aL 7-48 LSU 9/15 hW 28-7 Ohio 9/22 hW 44-3 William & Mary 9/29 hW 17-10 North Carolina 10/06 aW 41-23 Clemson 10/13 aW 43-14 Duke 10/25 hL 10-14 Boston College 11/01 aW 27-3 Georgia Tech 11/10 hW 40-21 Florida State 11/17 hW 44-14 Miami 11/24 aW 33-21 Virginia 12/01 nW25 30-16 Boston College Orange Bowl (Jan. 3, 2008 at Miami, Fla.)

nL 21-24 Kansas VT 402-225

2008 (10-4)

Coach: Frank Beamer 8/30 nL9 22-27 East Carolina 9/06 hW 24-7 Furman 9/13 hW 20-17 Georgia Tech 9/20 aW 20-17 North Carolina 9/27 aW 35-30 Nebraska 10/04 hW 27-13 Western Kentucky 10/18 aL 23-28 Boston College 10/25 aL 20-30 11/06 hW 23-13 Maryland 11/13 aL 14-16 Miami 14-3 Duke 11/22 hW 11/29 hW 17-14 Virginia 12/06 nW27 30-12 Boston College

Orange Bowl				
(Jan. 1, 2009 at Miami, Fla.)				
	nW	20-7	Cincinnati	
	VT	309-234		

2009 (10-3)

Coach: Frank Beamer					
9/05	nL26	24-34	Alabama		
9/12	hW	52-10	Marshall		
9/19	hW	16-15	Nebraska		
9/26	hW	31-7	Miami		
10/03	aW	34-26	Duke		
10/10	hW	48-14	Boston College		
10/17	aL	23-28	Georgia Tech		
10/29	hL	17-20	North Carolina		
11/05	aW	16-3	East Carolina		
11/14	aW	36-9	Maryland		
11/21	hW	38-10	NC State		
11/28	aW	42-13	Virginia		
Chick-fil-A Bowl					
(Dec. 31, 2009 at Atlanta, Ga.)					
	nW	37-14	Tennessee		

2010s

VT 414-203

2010 (11-3)

2010	(11-3)		
Coach:	Frank B	eamer	
9/06	nL24	30-33	Boise State
9/11	hL	16-21	James Madison
9/18	hW	49-27	East Carolina
9/25	aW	19-0	Boston College
10/02	aW	41-30	NC State
10/09	hW	45-21	Central Michigan
10/16	hW	52-21	Wake Forest
10/23	hW	44-7	Duke
11/04	hW	28-21	Georgia Tech
11/13	aW	26-10	North Carolina
11/20	aW	31-17	Miami
11/27	hW	37-7	Virginia
12/04	nW9	44-33	Florida State
Orange	Bowl		
(Jan. 3,	2011 at	t Miami G	ardens, Fla.)
	nL	12-40	Stanford

VT **2011 (11-3)**

Coach:	Frank		
9/03	hW	66-13	Appalachian St.
9/10	aW	17-10	East Carolina
9/17	hW	26-7	Arkansas State
9/24	aW	30-10	Marshall

474-288

10/01	hL	3-23	Clemson
10/08	hW	38-35	Miami
10/15	aW	38-17	Wake Forest
10/22	hW	30-14	Boston College
10/29	aW	14-10	Duke
11/10	aW	37-26	Georgia Tech
11/17	hW	24-21	North Carolina
11/26	aW	38-0	Virginia
12/03	nL9	10-38	Clemson
Sugar B	lowl		

(Jan. 3, 2012 at New Orleans, La.) nL 20-23 Michigan (OT) VT 391-247

2012 (7-6)

Coach: Frank Beamer				
9/01	hW	20-17	Georgia Tech (OT)	
9/08	hW	42-7	Austin Peay	
9/15	aL	17-35	Pittsburgh	
9/22	hW	37-0	Bowling Green	
9/29	nL24	24-27	Cincinnati	
10/06	aL	34-48	North Carolina	
10/13	hW	41-20	Duke	
10/20	aL	17-38	Clemson	
11/01	aL	12-30	Miami	
11/08	hL	22-28	Florida State	
11/17	aW	30-23	Boston College (OT)	
11/24	hW	17-14	Virginia	
Russell	Athleti	ic Bowl		
(Dec. 28	3, 2012	at Orlar	ıdo, Fla.)	
	nW	13-10	Rutgers (OT)	

2013 ((8-5)		
Coach:	Frank	Beamer	
8/31	nL26	10-35	Alabama
9/07	hW	45-3	Western Carolina
9/14	aW	15-10	East Carolina
9/21	hW	29-21	Marshall (30T)
9/26	aW	17-10	Georgia Tech
10/05	hW	27-17	North Carolina
10/12	hW	19-9	Pittsburgh
10/26	hL	10-13	Duke
11/02	aL	27-34	Boston College
11/09	aW	42-24	Miami
11/16	hL	24-27	Maryland (OT)
11/30	aW	16-6	Virginia
Hyunda	i Sun B	Bowl	
(Dec. 3	1, 2013	3 at El Pa	so, Texas)
	nL	12-42	UCLA
	VT 2	93-251	

VT 326-297

NEUTRAL SITES

1. R	toanoke	15. Greensboro, N.C.
2. R	tichmond	16. Charleston, W. Va
3. L	ynchburg	17. Louisville, Ky.
4. N	lorfolk	18. Washington, D.C.
5. V	Vinston-Salem, N.C.	19. Raleigh, N.C.
6. B	lluefield, W. Va.	20. Orlando, Fla.
7. B	Bedford	21. Portsmouth
8. S	taunton	22. Alexandria
9. C	Charlotte, N.C.	23. Baltimore, Md.
10. l	Danville	24. Landover, Md.
11. I	Knoxville, Tenn.	25. Jacksonville, Fla.
12. (Columbia, S.C.	26. Atlanta, Ga.
13. I	Huntington, W. Va.	27. Tampa, Fla.

COACHING RECORDS

14. Birmingham, Ala.

(Listed in order of number of victories)

Name Y	ears	w	L	т	Pct.	Years
Frank Beamer	27	224	109	2	.672	1987-
Bill Dooley	9	†64	37	1	.632	1978-86
Jerry Claiborne	10	61	39	2	.608	1961-70
Frank Moseley	10	54	42	4	.560	1951-60
H.B. Redd	9	43	37	8	.534	1932-40
Branch Bocock	6	34	14	2	.680	1909-10
						1912-15
Ben Cubbage	5	30	12	6	.688	1921-25
Andy Gustafson	4	22	13	1	.625	1926-29
Jimmy Sharpe	4	21	22	1	.489	1974-77
Charles Bernier	3	18	6	1	.740	1917-19
C.P. Miles	2	14	3	2	.737	1905-06
James Kitts	3	13	13	3	.500	1941
						1946-47
Charlie Coffey	3	12	20	1	.379	1971-73
A.C. Jones	2	9	4	1	.679	1895-96
H.M. McEver §	2	9	8	1	.528	1942, '45
O.E. Neale	2	8	7	3	.528	1930-31
C.R. Williams	1	7	2	0	.778	1907
Jack Ingersell	1	7	2	0	.778	1916
A.B. Morrison, Jr.	1	6	1	0	.857	1901
L.W. Reiss	1	6	1	2	.778	1911
C.A. Lueder	1	5	1	0	.833	1903
Charles Firth	1	5	2	0	.714	1897
John C. O'Conner	1	5	3	0	.625	1904
R.M. Brown	1	5	4	0	.556	1908
J.A. Massie	1	4	1	0	.800	1894
James Morrison	1	4	1	0	.800	1899
Stanley Sutton	1	4	6	0	.400	1920
J.L. Ingles	1	3	2	0	.600	1898
R.R. Brown	1	3	2	1	.583	1902
Dr. Davis	1	3	3	1	.500	1900
E.A. Smyth	2	1	3	0	.250	1892-93
Robert McNeish	3	1	25	3	.086	1948-50
# 1 1				46 - 40	000	_

- † Includes a forfeit by Temple during the 1986 season.
- § Shared head coaching duties with S.D. Tilson in 1942 when team finished 7-2-1.



Head coach Frank Beamer has accumulated 224 wins in 27 seasons with the Hokies.

hokiesports.com

THE HOKIES vs. ALL OPPONENTS

ALL-TIME RECORD: 705*-445-46 (1,196 GAMES, 120 SEASONS)

							•	•							
	Times	Series	Last M	•	14/		-		Times	Series		Meeting	14/		-
Air Force	Met	Began 1984	Year 2002	Score 20-13	W	L 1	T 0	Madical College of Va	Met 1	Began 1912	Year 1912	Score	W 0	L 1	T 0
Air Force	2 5	1984	2002	52-23	1 5	0	0	Medical College of Va. Memphis State	6	1912	1912	0-10 31-10	3	3	0
Akron Alabama	13	1932	2000	10-35	1	12	0	Miami, Fla.	31	1970 1953	2013	42-24	13	18	0
Alabama-Birmingham	3	1997	1999	31-10	3	0	0	Miami, Ohio	1	1997	1997	17-24	0	1	0
Alleghany Institute	1	1896	1896	20-0	1	0	0	Michigan	1	2012	2012	20-23	0	1	0
Appalachian State	4	1979	2011	66-13	4	0	0	Mississippi	2	1913	1969	17-34	1	1	0
Arkansas State	4	1994	2011	26-7	4	0	0	Morris-Harvey	3	1911	1921	54-7	3	0	0
Army	6	1905	1962	12-20	1	5	0		•	1311	1321	3.,	3	ŭ	Ū
Auburn	5	1924	2004	13-16	1	3	1	Nashville	1	1904	1904	32-0	1	0	0
Austin Peay	1	2012	2012	42-7	1	0	0	Navy	10	1903	1995	14-0	3	7	0
,								Nebraska	3	1996	2009	16-15	2	1	0
Bellevue	1	1898	1898	29-0	1	0	0	North Carolina	35	1895	2013	27-17	18	11	6
Belmont Athletic Club	1	1918	1918	30-0	1	0	0	North Carolina (club team)	1	1918	1918	18-7	1	0	0
Boise State	1	2010	2010	30-33	0	1	0	North Carolina State	48	1900	2010	41-30	26	18	4
Boston College	22	1993	2013	27-34	15	7	0	Northeastern	1	2006	2006	38-0	1	0	0
Bowling Green	3	1990	2012	37-0	3	0	0								
Bucknell	1	1906	1906	0-10	0	1	0	Ohio	4	1971	2007	28-7	4	0	0
Buffalo	2	1969	1970	31-14	2	0	0	Oklahoma	1	1991	1991	17-27	0	1	0
California	1	2003	2003	49-52	0	1	0	Oklahoma State	2	1971	1972	34-32	1	1	0
Camp Humphreys	1	1918	1918	33-6	1	0	0		_						_
Catawba	3	1940	1942	28-14	3	0	0	Pennsylvania	2	1929	1955	33-0	1	1	0 0
Catholic University	1	1922	1922	73-0	1	0	0	Pittsburgh Princeton	13 3	1993 1908	2013 1912	19-9 0-31	8 0	5 3	0
Central Florida	3	2000	2003	49-28	3	0	0	Quantico Marines	2	1949	1912	21-61	0	2	0
Central Michigan	1	2010	2010	45-21	1	0	0	Quantico Marines	2	1343	1930	21-01	U	2	U
Centre	5	1920	1940	10-6	2	3	0	Randolph-Macon	4	1893	1939	26-0	3	1	0
Chattanooga	1	1927	1927	13-14	0	1	0	Rhode Island	1	1980	1980	34-7	1	0	0
Cincinnati	10	1946	2012	24-27	5	5	0	Richmond	51	1897	1986	17-10	37	10	4
Citadel	2	1952	1953	22-0	2	0	0	Roanoke College	28	1894	1937	27-7	26	0	2
Clemson	33	1900	2012	17-38	12	20	1	Roanoke YMCA	1	1895	1895	16-2	1	0	0
Colgate	2	1927	1928	14-35	1	1	0	Rutgers	15	1920	2012	13-10 (OT)	12	3	0
Connecticut	2	2001	2003	47-13	2	0	0		_						_
Cornell	1	1915	1915	0-45	0	1	0	Saint Albans	9 3	1893	1903	29-0	8	1	0
Cumberland	1	1905	1905	12-0	1	0	0	SMU South Carolina	3 20	1972 1905	1974 1991	25-28 21-28	1 7	2 11	2
Dartmouth	1	1926	1926	0-21	0	1	0	Southern California	1	2004	2004	13-24	0	1	0
Davidson	14	1926	1920	7-9	10	3	1	Southern Mississippi	9	1958	2004	36-6	5	4	0
Duke	21	1903 1 937	2013	10-13	13	8	0	Southwestern Louisiana		1996	1996	47-16	1	0	0
Duke	21	1937	2013	10-13	13	٥	U	Stanford	1	2011	2011	12-40	0	1	0
East Carolina	18	1956	2013	15-10	13	5	0	Syracuse	17	1964	2003	51-7	8	9	0
East Tennessee State	2	1980	1986	37-10	2	0	0								
Emory & Henry	6	1893	1938	33-0	5	1	0	Tampa	2	1964	1967	13-3	2	0	0
Flavida	2	1024	1005	10.25	0	2	0	Temple	17	1934	2003	24-23 (OT)	14	3	0
Florida	2	1934	1985	18-35	0	2 0	0	Tennessee	8	1896	2009	37-14	3	5	0
Florida A&M Florida State	1 36	2004 1955	2004 2012	62-0 22-28	1 12	23	1	Texas	1	1995	1995	28-10	1 2	0 2	0 0
Furman	50 5	1935	2012	24-7	5	0	0	Texas A&M Third Corps Area	4 1	1976 1923	2003 1923	35-19 17-21	0	1	0
Turrian	,	1939	2008	24-7	3	U	U	Tulane	9	1956	1989	30-13	5	4	0
Gallaudet	1	1905	1905	56-0	1	0	0	Tulsa	4	1970	1978	33-35	1	3	0
George Washington	19	1907	1966	49-0	11	8	0		•				_	-	-
Georgetown	8	1901	1941	3-0	4	4	0	UCLA	1	2013	2013	12-42	0	1	0
Georgia	3	1931	2006	24-31	1	2	0								
Georgia Tech Guilford	11 1	1990 1898	2013 1898	17-10 17-0	8 1	3 0	0 0	Vanderbilt	9	1930	1989	18-0	6	3	0
Guilloru	1	1090	1090	17-0	1	U	U	Villanova	5	1957	1970	34-7	5	0	0
Hampden-Sydney	24	1896	1937	31-0	24	0	0	Virginia	95	1895	2013	16-6	53	37	5
Houston	5	1971	1975	34-28	1	3	1	VMI	79	1894	1984	54-7	49	25	5
								VPI Stars	1	1913	1913	20-12	1	0	0
Indiana	1	1993	1993	45-20	1	0	0	Wake Forest	36	1916	2011	38-17	24	11	1
James Madison	7	1000	2010	16 21	6	1	0	Washington & Lee	48	1895	1953	32-12	23	20	5
James Madison	,	1980	2010	16-21	ь	1	U	Waynesburg	1	1954	1954	20-6	1	0	0
Kansas	1	2008	2008	21-24	0	1	0	West Texas State	2	1958	1959	26-21	2	0	0
Kansas State	2	1967	1968	19-34	1	1	Ö	West Virginia Wesleyan	1	1914	1914	0-13	0	1	0
Kent State	3	1975	2006	23-0	2	1	0	West Virginia	51	1912	2005	34-17	22	28	1
Kentucky	19	1926	1987	7-14	6	11	2	Western Carolina	1	2013	2013	45-3	1	0	0
King College	6	1897	1931	33-0	6	0	0	Western Kentucky	1	2008	2008	27-13	1	0	0
1011	2	2002	2007	7.40	1	1	0	Western Maryland	2	1910	1912	44-0	2	0	0
LSU Louisville	2 7	2002 1979	2007 2006	7-48 35-24	1 5	1 2	0 0	Western Michigan	3	2001	2004	63-0	3	0	0
Lynchburg College	1	1979	1925	33-24 10-0	1	0	0	William & Mary	62	1904	2007	44-3	40	18	4
,	_				_	-	-	Valo	2	1011	1016	0.10	0	2	0
Marshall	12	1913		21 (3OT)	10	2	0	Yale	2	1911	1916	0-19	0	2	U
Maryland	31	1919		4-27 (OT)	15	16	0	*includes a forfeit by Tem	ple duri	ng the 1986	season th	at is not recoar	nized by t	the NO	CAA.
Maryland-Baltimore	4	1897	1911	12-0	2	2	0	2012 opponents in bold		5		9-	-,		
Maryville College	1	1896	1896	52-0	1	0	0								

TECH vs. **TEAMS IN THE AP POLL**

VT		VT		VT	
Date Rank	Opponent Rank W/L Score	Date Rank	Opponent Rank W/L Score	Date Rank	Opponent Rank W/L Score
10/26/46 -	N.C. State12hW 14-6	9/29/90 -	Florida State2aL 28-39	11/1/03 10	Miami2hW 31-7
10/18/47 -	Army 19-21	11/10/90 -	Georgia Tech7aL 3-6	11/8/03 5	Pittsburgh25aL 28-31
10/23/48 -	Duke 16nL 0-7	11/24/90 -	Virginia17hW 38-13		
10/30/48 -	Army 7-49			8/28/04 -	Southern Cal1nL 13-24
10/4/52 -	Virginia16nL 0-42	9/28/91 -	Oklahoma6 17-27	10/2/04 -	West Virginia6 hW 19-13
10/11/52 -	Alabama18aL 0-33	10/12/91 -	Florida State1nL 20-33	11/27/04 11	Virginia16hW 24-10
11/07/53 -	West Virginia7nL 7-12	11/16/91 -	East Carolina14hL 17-24	12/4/04 10	Miami9 aW 16-10
9/29/56 -	N.C. State20nW 35-6	11/23/91 -	Virginia0-38		
11/3/56 15	Clemson13aL 6-21			1/3/05 9	Auburn 13-16
11/16/57 -	N.C. State19nL 0-12	10/17/92 -	N.C. State21 hT 13-13	9/24/05 4	Georgia Tech15hW 51-7
11/28/57 -	VMI 6-14	10/24/92 -	Miami1hL 23-43	10/27/05 3	Boston College 13 hW 30-10
10/1/60 -	Clemson 7 7-13	11/7/92 -	Syracuse10aL 9-28	11/5/05 3	Miami5hL 7-27
10/24/64 -	Florida State10hW 20-11				
12/10/66 -	Miami 7-14	9/18/93 -	Miami 2-21	1/2/06 12	Louisville15nW 35-24
9/21/68 -	Alabama77 -14	10/2/93 -	West Virginia25aL 13-14	9/30/06 11	Georgia Tech 24hL 27-38
10/18/68 -	Miami 8-13	11/20/93 25	Virginia23aW 20-17	10/26/06 -	Clemson 10hW 24-7
11/2/68 -	Florida State18 aW 40-22	12/31/93 22	Indiana 45-20	11/18/06 19	Wake Forest14 aW 27-6
9/20/69 -	Alabama15hL 13-17			0/0/0=	
11/13/71 -	Houston18aL 29-56	10/29/94 13	Miami6 3-24	9/8/07 9	LSU2aL 7-48
9/23/72 -	Florida State17aL 15-27	11/19/94 14	Virginia16hL 23-45	10/6/07 15	Clemson
10/14/72 -	Oklahoma State19hW 34-32	0/00/00		10/25/07 8	Boston College2hL 10-14
11/18/72 -	Alabama 2 13-52	9/23/95 -	Miami17hW 13-7	11/24/07 8	Virginia16 aW 33-21
10/12/73 -	Houston14aL 27-54	11/4/95 -	Syracuse20hW 31-7	12/1/07 6	Boston College 11 nW 30-16
10/27/73 -	Alabama2aL 6-77	11/18/95 20	Virginia13aW 36-29	1/2/09 5	Kansas 9 nl 21.24
9/11/76 -	Texas A&M14aL 0-19	12/31/95 13	Texas9nW 28-10	1/3/08 5	Kansas
9/17/77 -	Texas A&M7hL 6-27	11/10/00 21	Miama: 10 a\M 21.7	10/25/08 - 11/6/08 -	Florida State24aL 20-30 Maryland23hW 23-13
10/29/77 -	Kentucky7 0-32	11/16/96 21	Miami	12/6/08 -	Boston College 18 nW 30-12
11/5/77 -	Florida State15hL 21-23	11/23/96 17 11/29/96 17	West Virginia23hW 31-14	12/0/08 -	Boston College 16 IVV 50-12
10/28/78 -	Alabama 3 aL 0-35	12/31/96 10	Virginia20hW 26-9	1/1/09 21	Cincinnati12nW 20-7
9/29/79 -	Florida State12hL 10-17	12/31/96 10	Nebraska6nL 21-41	9/5/09 7	Alabama5nL 24-34
10/27/79 -	Alabama1aL 7-31	10/25/97 19	West Virginia21aL 17-30	9/19/09 13	Nebraska19hW 16-15
11/8/80 -	Florida State3aL 7-31	10/23/37 13	vvest viigiiia21aL 17-30	9/26/09 11	Miami9hW 31-7
1/2/81 -	Miami20nL 10-20	1/1/98 -	North Carolina7nL 3-42	10/17/09 4	Georgia Tech19aL 23-28
11/14/81 -	Miami12aL 14-21	10/31/98 20	West Virginia21hW 27-13	10,17,00	Georgia reormini 13 minutimi 13 10
9/18/82 -	Miami 8-14	11/28/98 20	Virginia16hL 32-36	9/6/10 10	Boise State3nL 30-33
10/16/82 -	West Virginia13hL 6-16	11,20,30 20	VII SII II	10/2/10 -	NC State23aW 41-30
10/15/83 -	West Virginia4aL 0-13	10/2/99 8	Virginia24 aW 31-7	11/20/10 14	Miami24 aW 31-17
10/26/85 -	Florida 18-35	10/16/99 4	Syracuse	12/4/10 12	Florida State20nW 44-33
12/31/86 -	N.C. State18nW 25-24	11/13/99 2	Miami19hW 43-10		
		11/26/99 2	Boston College 22 hW 38-14	1/3/11 12	Stanford512-40
9/12/87 -	Clemson10hL 10-22		· ·	10/1/11 11	Clemson13hL 3-23
11/14/87 -	Miami3aL 13-27	1/4/00 2	Florida State1nL 29-46	11/10/11 10	Georgia Tech20aW 37-36
		11/4/00 2	Miami3aL 21-41	11/26/11 6	Virginia24 aW 38-0
9/3/88 -	Clemson44 7-40			12/3/11 5	Clemson21nL 10-38
10/1/88 -	West Virginia7hL 10-22	1/1/01 6	Clemson16nW 41-20		
10/8/88 -	South Carolina8hL 24-26	12/1/01 14	Miami1hL 24-26	1/3/12 17	Michigan13nL. 20-23 OT
11/12/88 -	Florida State5 14-41			10/20/12 -	Clemson14aL 17-38
- 4: - 4		1/1/02 15	Florida State24nL 17-30	11/8/12 -	Florida State8hL 22-28
9/16/89 -	Clemson7hL 7-27	9/1/02 16	LSU 14hW 26-8		
10/7/89 -	West Virginia9aW 12-10	9/12/02 11	Marshall16 hW 47-21	8/31/13 -	Alabama 1 10-35
10/14/89 -	Florida State19hL7-41	9/21/02 7	Texas A&M19 aW 13-3	11/9/13 -	Miami14 aW 42-24
11/11/89 -	Virginia18aL 25-32	12/7/02 18	Miami1 45-56	12/31/13 -	UCLA17nL 12-42

MISCELLANEOUS RANKINGS AND INFORMATION

VIRGINIA TECH'S FIRST RANKING IN THE AP POLL Oct. 4, 1954 - #19

LONGEST CONSECUTIVE-POLL STREAK

84 – Jan. 5, 1999 (final postseason) through Nov. 23, 2003

HIGHEST PRESEASON RANKING

#7 - 2005 season

HIGHEST REGULAR SEASON RANKING #2 - During the 1999 and 2000 seasons

HIGHEST FINAL RANKING

#2 - after the 1999 season

FIRST GAME AGAINST A RANKED OPPONENT

Oct. 26, 1946 vs. #12 N.C. State - W, 14-6 at Blacksburg

FIRST GAME BETWEEN TWO RANKED TEAMS

Nov. 3, 1956 – #15 Virginia Tech vs. #13 Clemson – L, 21-6 at Clemson, S.C.

HIGHEST RANKED OPPONENT DEFEATED #2 Miami on Nov. 1, 2003 - W, 31-7 at Blacksburg

VIRGINIA TECH HAS FACED #1 EIGHT TIMES

Oct. 27, 1979 vs. Alabama – L, 31-7 at Tuscaloosa, Ala.

Oct. 12, 1991 vs. Florida State - L, 33-20 at Orlando, Fla.

Oct. 24, 1992 vs. Miami - L, 43-23 at Blacksburg

Jan. 4, 2000 vs. Florida State – L, 46-29 at New Orleans, La.

Dec. 1, 2001 vs. Miami - L, 26-24 at Blacksburg

Dec. 7, 2002 vs. Miami - L, 56-45 at Miami, Fla.

Aug. 28, 2004 vs. Southern Cal – L, 24-13 at Landover, Md.

Aug. 31, 2013 vs. Alabama - L, 10-35 at Atlanta, Ga.

hokiesports.com

BEAMERBALL

- During the Frank Beamer era at Tech, putting points on the scoreboard
 has always been a team effort the offense, the defense and the special
 teams. It's called BeamerBall, and what sets it apart are the contributions
 of the defense and special teams.
- During Beamer's time at Tech, a player at every position on the defensive unit has produced at least one touchdown, and 38 different players have scored touchdowns while playing on Tech's special teams. Altogether, the defense and special teams have combined for 134 TDs since Beamer arrived in 1987, including 117 in Tech's past 258 games.
- Under Beamer, Tech's defense has scored 83 TDs, with 55 coming on pass interceptions, 26 on fumble returns and two on fumble recoveries. The special teams have added 51 TDs, including 18 on blocked punts, 19 on punt returns, nine on kickoff returns, four on blocked field goals and one on a fumble recovery.
- Fittingly, the trend started in Beamer's first game as Tech's head coach when true freshman Jon Jeffries returned a kickoff 92 yards for a touchdown against Clemson. It was the Hokies' first TD under Beamer, and it was the first of many scored by the special teams.
- Under Beamer, 85 different players on defense and special teams have scored TDs. Twenty-three of those players – Don Stokes, Jock Jones, Roger Brown, Lawrence Lewis, Antonio Banks, Jim Baron, Keion Carpenter, Pierson Prioleau, Anthony Midget, Cory Bird, Kevin McCadam, Willie Pile, Jimmy Williams, Roland Minor, Vince Hall, D.J. Parker, Brandon Flowers, Chris Ellis, Vincent Fuller, Eric Green, Rashad Carmichael, David Wilson, Jayron Hosley – scored twice.
- Eddie Royal, Xavier Adibi, Jason Lallis, Ike Charlton and Ricky Hall each had three scores; André Davis had four; Victor Harris had five, and DeAngelo Hall had seven.
- Since the start of the 1993 season, Tech is 77-15 in games it scores at least one TD on defense or special teams. Tech is 81-25 under Beamer when scoring a non-offensive touchdown.

BEAMERBALL II

 Tech's tradition for blocking kicks is another part of BeamerBall. It was carried to new heights in 1998 with 10 blocks during the regular season and two more in the Hokies' Music City Bowl game against Alabama.



Derek Di Nardo became the 85th different player on defense or special teams to score a touchdown with this return against Marshall.

- Tech now has 131 blocks in Frank Beamer's 335 games as the head coach.
 The Hokies have blocked 65 punts (18 returned or recovered for TDs), 39 field goals and 27 extra points.
- The most prolific kick blockers under Beamer have been defensive lineman Bernard Basham (7 kicks) and safety Keion Carpenter (6 kicks).
 Basham blocked three field goals and four PATs, while Carpenter blocked six punts.
- Tech blocked more kicks in the 1990s than any other Division I-A team.
 The Hokies blocked 63 kicks during the decade 31 punts, 18 PATs and 14 FGs. Tech had 46 blocks in the last decade.
- During the Beamer era, Tech has blocked two kicks in a game 23 times, winning 17 of those games. Tech blocked two kicks against four different teams in 1998.



Tech has blocked 131 total kicks under head coach Frank Beamer.

TOUCHDOWNS BY DEFENSE & SPECIAL TEAMS UNDER FRANK BEAMER

- **1987:** Jon Jeffries, 92-yd. kickoff return vs. Clemson; Don Stokes, recovered blocked punt in end zone vs. Syracuse; Randy Cockrell (ilb), 90-yd. interception return vs. Navy.
- 1988: Don Stokes, recovered blocked punt in end zone vs. Southern Miss; Jock Jones, recovered blocked punt in end zone vs. West Virginia; Roger Brown (cb), 55-yd. interception return vs. South Carolina; Leslie Bailey (ilb), 19-yd. interception return vs. South Carolina.
- **1989:** Marcus Mickel, 90-yd. kickoff return vs. Clemson; Jock Jones (olb), 55-yd. interception return vs. Tulane; Roger Brown (cb), 55-yd. interception return vs. North Carolina State.
- **1990:** The '90 season marked the first and only season to date during Beamer's tenure that Tech failed to score at least one TD on either defense or special teams.
- **1991:** P.J. Preston (olb), recovered fumble in end zone vs. Oklahoma; Ken Landrum, 18-yd. blocked punt return vs. Cincinnati; Kirk Alexander (fs), 95-yd. interception return vs. Cincinnati.
- 1992: Tyronne Drakeford (cb), 40-yd. interception return vs. East Carolina; Tony Kennedy, 91-yd. kickoff return vs. Louisville; Ken Brown (olb), 18-yd. interception return vs. Rutgers.
- 1993: William Ferrell, 7-yd. blocked punt return vs. Rutgers; DeWayne Knight (olb), 23-yd. fumble return vs. Syracuse; Jeff Holland (dt), 8-yd. fumble return vs. Virginia; Lawrence Lewis (de), 20-yd. fumble return vs. Indiana; Antonio Banks, 80-yd. blocked field goal return vs. Indiana.
- **1994:** Torrian Gray (rov), 66-yd. interception return vs. Boston College; Stacy Henley, 25-yd. blocked punt return vs. Temple; Lawrence Lewis (de), 60-yd. fumble return vs. East Carolina; Antonio Freeman, 80-yd. punt return vs. Pittsburgh.
- 1995: Jermaine Holmes, recovered blocked punt in end zone vs. Akron; Hank Coleman (de), 51-yd. fumble return vs. Rutgers; Myron Newsome (ilb), 71-yd. interception return vs. Rutgers; Larry Green (cb), 37-yd. interception return vs. West Virginia; Jim Baron (dt), 46-yd. fumble return vs. Temple; J.C. Price (dt), 19-yd. interception return vs. Temple; Antonio Banks (cb), 65-yd. interception return vs. Virginia; Bryan Still, 60-yd. punt return vs. Texas; Jim Baron (dt), 20-yd. fumble return vs. Texas.
- **1996:** Cornelius White, 60-yd. blocked punt return vs. Syracuse; Keion Carpenter (fs), 100-yd. interception return vs. Miami.
- **1997:** Carl Bradley (dt), recovered fumble in end zone vs. Rutgers; Pierson Prioleau (rov), 43-yd. fumble return vs. Rutgers; Lorenzo Ferguson (fs), 84-yd. interception return vs. Arkansas St.; Anthony Midget (cb), 22-yd. fumble return vs. Pittsburgh.
- 1998: Keion Carpenter (fs), 16-yd. interception return vs. Pittsburgh; Pierson Prioleau (rov), 85-yd. interception return vs. Boston College; Marcus Gildersleeve, recovered blocked punt in end zone vs. UAB; Ricky Hall, 17-yd. blocked punt return vs. West Virginia; Ricky Hall, recovered blocked punt in end zone vs. Syracuse; Loren Johnson (cb), 78-yd. fumble return vs. Syracuse; Ike Charlton (cb), 26-yd. interception return vs. Rutgers; Jamel Smith (lb), 98-yd. interception return vs. Rutgers; Anthony Midget (cb), 27-yd. interception return vs. Alabama.
- 1999: Ike Charlton (cb), 34-yd. interception return vs. Clemson; Corey Moore (de), 32-yard fumble return vs. Clemson; Cory Bird (rov), 26-yd. fumble return vs. Syracuse; Phillip Summers (rov), 43-yd. interception return vs. Syracuse; Tee Butler, recovered fumble by punter in end zone vs. Syracuse; Ricky Hall, 64-yd. punt return vs. Miami; Ike Charlton (cb), 51-yd. fumble return vs. Miami; Larry Austin (cb), 31-yd. interception return vs. Temple.
- **2000:** Willie Pile (fs), 11-yd. interception return vs. Akron; Cory Bird, 9-yd. blocked punt return vs. East Carolina; André Davis, 87-yd. punt return vs. East Carolina; André Davis, 71-yd. punt return vs. Boston College; André Davis, 76-yd. punt return vs. West Virginia; Nathaniel Adibi (de), 36-yd. fumble return vs. UCF.

- 2001: Channing Reed (dt), 8-yd. fumble return vs. Rutgers; Kevin McCadam (rov), 69-yd. interception return vs. UCF; André Davis, 55-yd. punt return vs. UCF; Jim Davis (de), 27-yd. interception return vs. West Virginia; Kevin McCadam (rov), 9-yd. fumble return vs. Boston College; Ronyell Whitaker, 71-yd. blocked field goal return vs. Pittsburgh; Brandon Manning, 22-yd. blocked punt return vs. Miami.
- 2002: DeAngelo Hall, 69-yd. punt return vs. Arkansas State; DeAngelo Hall (cb), 49-yd. interception return vs. Arkansas State; Jason Lallis (dt), 59-yd. fumble return vs. Arkansas State; Alex Markogiannakis (ilb), 25-yd. fumble return vs. Western Michigan; DeAngelo Hall, 51-yd. punt return vs. Rutgers; Darryl Tapp, 11-yd. blocked punt return vs. Virginia; Willie Pile (fs), 96-yd. interception return vs. Miami.
- 2003: Jason Lallis (dt), 45-yd. interception return vs. UCF; Eric Green (cb), 84-yd. interception return vs. UConn; Mike Imoh, 91-yd. kickoff return vs. UConn; Chris Clifton, 16-yd. blocked punt return vs. UConn; Jimmy Williams (fs), 55-yd. interception return vs. Rutgers; DeAngelo Hall, 58-yd. punt return vs. Syracuse; DeAngelo Hall, 60-yd. punt return vs. Syracuse; Vincent Fuller (cb), 50-yd. fumble return vs. West Virginia; DeAngelo Hall (cb), 28-yd. fumble return vs. Miami; Eric Green (cb), 51-yd. interception return vs. Miami; DeAngelo Hall, 52-yd. punt return vs. Cal.
- 2004: Jason Lallis (de), 28-yd. fumble return vs. Western Michigan; Brandon Flowers (cb), 38-yd. interception return vs. Western Michigan; Vincent Fuller, 74-yd. blocked field goal return vs. West Virginia; Bl. Warren (ilb), 46-yd. interception return vs. Florida A&M; Roland Minor (cb), 64-yd. interception return vs. Georgia Tech; Jimmy Williams (cb), 34-yd. interception return vs. Maryland.
- 2005: Roland Minor (cb), 23-yd. interception return vs. Duke; D.J. Parker, 78-yd. blocked field goal return vs. Georgia Tech; Xavier Adibi (ilb) 25-yd. interception return vs. Georgia Tech; Chris Ellis (de), 29-yd. interception return vs. Georgia Tech; Vince Hall (ilb) 15-yd. fumble return vs. Marshall; Vince Hall (ilb) 13-yd. interception return vs. Boston College; James Anderson (olb) 39-yd. interception return vs. Louisville.
- 2006: Brenden Hill (olb), 69-yd. interception return vs. North Carolina; Eddie Royal, 58-yd. punt return vs. Duke; Victor "Macho" Harris (cb), 72-yd. interception return vs. Cincinnati; Noland Burchette (de), 15-yd. fumble return vs. Kent State; Xavier Adibi (ilb), 35-yd. fumble return vs. Wake Forest.
- 2007: Victor "Macho" Harris (cb), 17-yd. interception return vs. East Carolina; Brandon Flowers (cb), 49-yd. interception return vs. William & Mary; Eddie Royal, 60-yd. punt return vs. William & Mary; D.J. Parker (fs), 32-yd. interception return vs. Clemson; Eddie Royal, 82-yd. punt return vs. Clemson; Victor "Macho" Harris, 100-yd. kickoff return vs. Clemson; Chris Ellis (de), 5-yd. interception return vs. Florida State; Xavier Adibi (lb), 40-yd. interception return vs. Boston College; Justin Harper, 84-punt return vs. Kansas.
- 2008: Stephan Virgil (cb), 30-yd. fumble return vs. East Carolina; Brett Warren (ilb), 36-yd. interception return vs. Boston College; Victor "Macho" Harris (cb), 55-yd. interception return vs. Boston College; Victor "Macho" Harris (cb), 23-yd. interception return vs. Duke; Orion Martin (de), 17-yd. fumble return vs. Boston College.
- **2009:** Dyrell Roberts, 98-yd. kickoff return vs. Alabama; Jayron Hosley, 64-yd. punt return vs. Marshall; Matt Reidy, 1-yd. blocked punt return vs. Miami; Rashad Carmichael (cb) 22-yd. interception return vs. Boston College.
- 2010: Rashad Carmichael (cb), 68-yd. interception return vs. East Carolina; David Wilson, 92-yd. kickoff return vs. NC State; Jayron Hosley, 80-yd. punt return vs. Central Michigan; David Wilson, 90-yd. kickoff return vs. Georgia Tech; Jeron Gouveia-Winslow (olb), 24-yd. interception return vs. Florida State.
- **2011:** Kyle Fuller, recovered blocked punt in end zone vs. Appalachian State.
- **2012:** Kyshoen Jarrett, 94-yd. punt return vs. Pittsburgh; Demitri Knowles, 93-yd. kickoff return vs. North Carolina.
- **2013:** Detrick Bonner (fs), 37-yd. interception return vs. Western Carolina; Derek DiNardo, 11-yd. blocked punt return vs. Marshall.

hokiesports.com

VIRGINIA TECH'S

BLOCKED KICKS UNDER FRANK BEAMER

TOTALS: 131 IN 335 GAMES (65 PUNTS, 39 FGS, 27 PATS)

1987 (1 PUNT, 1 PAT, 1 FG)

Syracuse – punt* (Jimmy Whitten) hL East Carolina – PAT (na) hL Cincinnati – FG (Roger Brown) hW

1988 (4 PUNTS, 3 FGS)

Clemson – punt (Jock Jones) aL Southern Miss – punt* (Archie Hopkins) aL West Virginia – punt* (Archie Hopkins) hL Cincinnati – punt‡ (Jock Jones) aW Louisville – FG (Jimmy Whitten) aL Florida State – FG (Roger Brown); FG‡ (Roger Brown) aL

1989 (1 PUNT, 1 FG)

Tulane – punt‡ (Archie Hopkins) hW NC State – FG (Jock Jones) aW

1990 (2 PUNTS, 3 PATS, 1 FG)

East Carolina – PAT (John Rivers) aW South Carolina – PAT (John Rivers) hL Florida State – punt‡ (Scott Jones) aL West Virginia – FG‡ (Bernard Basham) hW Temple – punt (Archie Hopkins) aL NC State – PAT (Bernard Basham) hW

1991 (3 PUNTS, 3 FGS)

James Madison – FG (Bernard Basham) hW Oklahoma – FG (Bernard Basham) aL Cincinnati – punt‡ (P.J. Preston); punt* (Kirk Alexander) hW Louisville – FG (John Rivers) hW East Carolina – punt (Marcus McClung) hL

1992 (5 PATS, 1 FG)

James Madison – PAT (John Rivers); FG‡ (Kirk Alexander) hW East Carolina – PAT (Bernard Basham) aL West Virginia – PAT (David Wimmer) hL Miami – PAT (Bernard Basham) hL Virginia – PAT (David Wimmer) hL

1993 (4 PUNTS, 2 FGS)

Miami – punt† (Willie Wilkins) aL Maryland – FG (George DelRicco) hW Rutgers – punt* (Marcus McClung) hW Syracuse – punt‡ (William Ferrell) hW Virginia – punt# (Brandon Semones) aW Indiana – FG* (Jeff Holland) nW Independence Bowl

1994 (2 PUNTS, 2 FGS)

Arkansas St. – FG (Cornell Brown) hW Temple – punt* (William Ferrell) hW Miami – punt# (Michael Williams) aL Rutgers – FG (Michael Williams) hW

1995 (4 PUNTS, 3 PATS, 1 FG)

BC – PAT (Waverly Jackson) hL
Cincinnati – FG (Jim Baron);
PAT (Lawrence Lewis) hL
Miami – punt# (Angelo Harrison) hW
Pittsburgh – punt# (Angelo Harrison) aW
Akron – punt* (Okesa Smith);
PAT (Lawrence Lewis) hW

1996 (5 punts, 1 PAT)

Akron – PAT (John Engelberger) aW BC – punt‡ (Keion Carpenter) aW Syracuse – punt* (Cornelius White) aL Temple – punt (Keion Carpenter) hW SW Louisiana – punt (Michael Stuewe); punt‡ (Keion Carpenter) hW

1997 (2 PUNTS, 3 PATS, 2 FGS)

Arkansas St. – FG‡ (Carl Bradley) hW WVU – punt# (Phillip Summers) aL Miami – PAT (Carl Bradley) hW Pittsburgh – PAT (Corey Moore); PAT (John Engelberger) aL Virginia – punt (Keion Carpenter); FG (John Engelberger) aL

1998 (8 PUNTS, 2 PATS, 2 FGS)

1999 (1 PUNT, 1 PAT)

Rutgers – PAT^ (Carl Bradley) aW Pittsburgh – punt‡ (André Davis) aW

Music City Bowl

2000 (4 PUNTS, 2 FGS, 2 PATS)Akron – FG‡ (Cory Bird) hW

East Carolina – punt* (Wayne Ward);
FG (Larry Austin) aW
Rutgers – punt‡ (Eric Green) hW
Temple – punt‡ (Wayne Ward) hW
West Virginia – punt (Lee Suggs)
PAT (Lamar Cobb) hW
Pittsburgh – PAT (David Pugh) hW

2001 (5 PUNTS, 2 FGS)

W. Michigan – punt‡ (Wayne Ward) hW Rutgers – punt† (Eric Green) aW UCF – punt† (Brandon Manning) hW Pittsburgh – FG* (Lamar Cobb) aL Virginia – punt (Wayne Ward) aW Miami – FG# (David Pugh); punt* (Eric Green) hL

2002 (5 PUNTS, 2 FGS)

LSU – punt‡ (Justin Hamilton); punt† (Jason Lallis) hW Marshall – FG‡ (Team) hW Western Michigan – FG (Jeff King) aW Pittsburgh – punt‡ (Nathaniel Adibi) hL West Virginia – punt‡ (Ernest Wilford) hL Virginia – punt* (Justin Hamilton) hW

2003 (1 PUNT, 3 FGS)

UConn – punt* (Nathaniel Adibi) hW Rutgers – FG (Jeff King) aW Syracuse – FG (Vincent Fuller) hW Miami – FG (Eric Green) hW

2004 (1 PUNT, 3 FGS)

W. Michigan – FG‡ (Jim Davis); punt‡ (Darryl Tapp) hW West Virginia – FG* (Jim Davis) hW Virginia – FG (Jim Davis) hW



2005 (2 FGS, 1 PUNT)

Georgia Tech – FG* (Jeff King) hW North Carolina – FG‡ (Darryl Tapp); punt‡ (Macho Harris) hW

2006 (3 PUNTS, 2 FGS)

Northeastern – punt‡ (Cary Wade); FG (Kory Robertson) hW North Carolina – punt‡ (Josh Morgan) aW Cincinnati – punt† (Josh Morgan) hW Miami – FG (Duane Brown) aW

2007 (2 PUNTS, 1 FG, 1 PAT)

Duke – punt‡ (Stephan Virgil) aW Virginia – punt# (Davon Morgan) aW Boston College (ACC) – FG (Duane Brown) PAT ^ (Duane Brown) nW

2008 (2 PAT, 2 FGS, 1 PUNT)

East Carolina – PAT^ (John Graves) nL Furman – FG (John Graves) hW Georgia Tech – PAT (John Graves) hW Nebraska – punt† (Stephan Virgil) aW BC – FG# (Jason Worilds) aL

2009 (1 PUNT)

Miami - punt* (Jacob Sykes) hW

2010 (2 PAT, 1 PUNT)

Boise State – punt (Davon Morgan)
PAT (Andre Smith) nL
Stanford – PAT (Andre Smith) nL

2011 (1 PUNT)

Appalachian State - punt* (Tony Gregory) hW

2012 (1 PUNT)

Austin Peay - punt‡ (Tony Gregory) hW

2013 (1 PUNT, 1 FG)

Marshall – punt* (Kyle Fuller) FG (Derrick Hopkins) hW

- * recovered or returned for TD;
- ‡ led to TD;
- † led to safety;
- # led to sujety,
- ^ led to a two-point defensive extra point

TECH DEFENSE

"I believe in an attacking, aggressive style of defense. We want to put speed and athleticism on the field and use that to attack and pressure opposing offenses."

- Bud Foster

DURING BUD FOSTER'S TENURE AS DEFENSIVE COORDINATOR, TECH HAS ...

- had at least one defensive player earn All-America honors in 17 of 19 seasons. Four players gained A-A recognition in 1999 and three in 2001.
- been nationally ranked in the top five of a major defensive category 37 times.
- produced its first Lombardi Award winner and its first Nagurski Trophy winner in Corey Moore.
- had 46 different defensive players score touchdowns.
- held opponents to an average of 108.6 yards rushing and 17.0 points per game in 232 games.
- had 37 players drafted by NFL teams.
- produced two BIG EAST defensive players of the year Corey Moore, who earned the honor in both 1998 and 1999, and Cornell Brown, who won it in 1995.



UNDER THE DIRECTION OF '06 BROYLES AWARD WINNER BUD FOSTER, THE 2013 HOKIE DEFENSE ...

- finished in the top 15 nationally in eight major categories, including fourth in total defense and eighth in pass defense.
- also finished fifth in pass efficiency defense, sixth in interceptions, seventh in sacks per game, 10th in rushing defense and 11th in scoring defense.
- featured a pair of All-Americans in Kyle Fuller and Derrick Hopkins and the ACC Defensive Rookie of the Year in Kendall Fuller.
- placed eight members of the defense on one of the two All-ACC squads.
- had a pair of true freshmen combine to record 11 of the the Hokies' 19 interceptions on the season.

TECH'S TOP 15 NATIONAL DEFENSIVE RANKINGS UNDER COACH BUD FOSTER

1995*

1st Rushing Defense (77.36 ypg) 5th Scoring Defense (14.09 ppg) 10th Total Defense (285.9 ypg)

1996

Tied-9th Scoring Defense (15.27 ppg)

1997

13th Scoring Defense (16.82 ppg)

1998

2nd Interceptions (23)
4th Scoring Defense (12.9 ppg)
7th Total Defense (284.9 ypg)
11th Rushing Defense (102.2 ypg)
11th Pass Efficiency Defense (103.4)

1999

1st Scoring Defense (10.5 ppg) 3rd Total Defense (247.3 ypg) 3rd Rushing Defense (75.9 ypg) 7th Pass Efficiency Defense (98.1)

2000

Tied-3rd Interceptions (23)

2001

2nd Total Defense (237.81 ypg) 2nd Rushing Defense (71.6 ypg) 2nd Scoring Defense (13.4 ppg) 3rd Pass Efficiency Defense (85.62) Tied-7th Interceptions (19) 8th Pass Defense (166.27 ypg)

2002

1st Interceptions (24) 5th Turnovers Gained (37)

2004

2nd Scoring Defense (12.85 ppg)
Tied-2nd Turnovers Gained (32)
4th Total Defense (268.00 ypg)
4th Pass Defense (152.77 ypg)
Tied-4th Interceptions (19)
7th Pass Efficiency Defense (100.95)
9th Turnover Margin (1.00)

2005

1st Total Defense (247.62 ypg) 2nd Scoring Defense (12.92 ppg) 2nd Pass Efficiency Defense (92.68) 3rd Pass Defense (154.23 ypg) 8th Rushing Defense (92.68 ypg) Tied-9th Interceptions (19)

2006

1st Total Defense (219.46 ypg) 1st Scoring Defense (11.00 ppg) 1st Pass Defense (128.23 ypg) 2nd Pass Efficiency Defense (91.37) 11th Rushing Defense (91.23 ypg) Tied-15th Interceptions (17)

2007

3rd Scoring Defense (16.07 ppg)
4th Total Defense (293.31 ypg)
5th Pass Efficiency Defense (99.12)
5th Rushing Defense (86.64 ypg)
5th Sacks (3.36)
Tied-8th Interceptions (22)
Tied-13th Turnovers Gained (31)

2008

Tied-4th Turnovers Gained (34) 7th Total Defense (279.43 ypg) Tied-8th Interceptions (20) 9th Scoring Defense (16.71 ppg) 14th Rushing Defense (104.43 ypg)

2009

8th Pass Efficiency Defense (99.21) 9th Scoring Defense (15.62 ppg) 11th Pass Defense (167.08) 12th Total Defense (295.46 ypg) 13th Turnover Margin (.69) 14th Sacks (2.77 spg) Tied-15th Tackles For Loss (7.08 pg)

2010

1st Turnover Margin (1.36) Tied-2nd Interceptions (23) Tied-8th Turnovers Gained (32) 15th Pass Efficiency Defense (122.45)

2011

7th Scoring Defense (17.64 ypg) 10th Total Defense (304.64 ypg) 12th Sacks (2.93) 14th Pass Efficiency Defense (112.05) 14th Rushing Defense (104.07 ypg)

2012

Tied-9th Tackles For Loss (7.62 pg) 14th Pass Efficiency Defense (108.89)

2013

4th Total Defense (283.2 ypg)
5th Pass Efficiency Defense (100.48)
6th Interceptions (19)
7th Sacks (3.00 spg)
8th Pass Defense (172.3 ypg)
10th Rushing Defense (110.9 ypg)
11th Scoring Defense (19.3 ppg)
15th Tackles For Loss (7.4 pg)

*co-coordinator in 1995

TECH'S BOWL HISTORY

NATIONAL CHAMPIONSHIP APPEARANCE HIGHLIGHTS BOWL STREAK FOR THE HOKIES

The Virginia Tech bowl tradition dates back to 1947 when the Hokies first appeared in the Sun Bowl. In the 67 years since, well over one million fans have passed through the turnstiles to witness Tech compete in 27 bowl games in 13 different stadiums across seven states. The closest distance Tech has traveled for a bowl game was to Atlanta, Ga., which is 413 miles from Lane Stadium, while in 2003, the Hokies traveled to San Francisco for their farthest game, 2,440 miles away.

No matter the mileage, members of the Hokie Nation have always shown up in droves to show their support. Tech's invitation to the Hyundai Sun Bowl in El Paso, Texas, extended its bowl appearance streak to 21 consecutive years, the second-longest active streak in the country.

1947 SUN BOWL

The first bowl bid that Tech received followed the 1946 season, when the Hokies played Cincinnati in the Sun Bowl in El Paso, Texas. An early snow covered Blacksburg that year and threatened to end all football practices. Bulldozers and snowplows were used to clear a practice area on the Drillfield and the Hokies got in their bowl preparations. The Tech team encountered more snowy weather when it reached El Paso. The Cincinnati team handled the weather and the Hokies, winning 18-6.


1966 LIBERTY BOWL

It was not until 1966 that Tech received another bowl bid. The Hokies were chosen to participate in the Liberty Bowl in Memphis, Tenn., against Miami (Fla.). The Hokies were 8-1-1 entering the contest and were led by All-American defensive back Frank Loria.

Miami, ranked ninth nationally, won 14-7 in a hard-hitting defensive struggle. The Hokies scored first on a 2-yard plunge by Tommy Francisco, but the Miami defense held Tech to only one first down in the last three quarters.

1968 LIBERTY BOWL

Tech returned to the Liberty Bowl two years later in 1968 and squared off against Mississippi. The Hokies were 7-3 after a rocky 2-3 start and were led by another defensive All-American, linebacker Mike Widger. Ole Miss had a quarterback by the name of Archie Manning and he sparked the Rebels to a 34-17 victory after Tech had taken a 17-0 first-quarter lead.



A member of Tech's 1966 and '68 bowl teams was none other than current head coach Frank Beamer, who was a starting defensive back. He was credited with three tackles in the 1968 game.

1980 PEACH BOWL

Tech next went bowling against Miami following the 1980 season and lost 20-10 in a hard-fought Peach Bowl contest. That Hokie team sported an 8-3 record and featured one of the finest defensive units in college football.

Tech tailback Cyrus Lawrence emerged as one of the biggest stars of the game. He rushed for 134 yards and scored the lone Hokie touchdown. Ashley Lee, then a freshman linebacker, had 15 tackles for the Techmen.

1984

INDEPENDENCE BOWL

In Tech's first trip to the Independence Bowl in 1984, Outland Trophy winner Bruce Smith led Tech against the Air Force Falcons. Tech's powerful defensive unit held Air Force to only three first downs in the first half, but the Falcons got rolling in the second half. Quarterback Bart Weiss, named the game's Most Valuable Player, was the ringleader as Air Force won the battle, 23-7.

1986 PEACH BOWL

Who will ever forget "The Kick"? It ended perhaps the most stirring bowl game of the 1986 season as Virginia Tech's Chris Kinzer booted a 40-yard field goal to vault the Hokies past North Carolina State in the New Peach Bowl. The 25-24 victory came with no time showing on the clock

and provided Tech with one of its top moments in football history.

1993

INDEPENDENCE BOWL

Almost as dynamic was Tech's 45-20 win over Indiana of the Big Ten Conference in the 1993 Independence Bowl game.

The last minute of the first half of the Independence Bowl will be most remembered for its unbelievable action-packed ending. Virginia Tech was leading Indiana, 14-13, with only 35 seconds left until halftime. Indiana had the ball on the Tech 49-yard line, when DeWayne Knight exploded through the IU offensive line to cause a fumble. That is when Lawrence Lewis got "the world's greatest bounce," returning the loose ball 20 yards for a touchdown to give Tech a 21-13 lead over the Hoosiers.

The Hokies, however, were not finished with their dramatics. Tech's Jeff Holland blocked a Hoosiers' field goal try with no time left in the first half and Antonio Banks settled under the ball and raced 80 yards for a score to give the Hokies a 28-13 halftime lead.

1994 GATOR BOWL

At the end of the 1994 season, the Hokies fell to a tough Tennessee team, 45-23, in a transplanted Gator Bowl contest that was held at Florida Field in Gainesville.

The high-powered Volunteer offense totaled 495 yards in the affair behind another Manning, this time Archie's son Peyton, and highly touted tailback James (Little Man) Stewart. Stewart, Tennessee's all-time leading rusher, ran for three touchdowns and threw for another score en route to earning the game's Most Valuable Player award.

Tech's Dwayne Thomas would not be outdone, dazzling the 62,200 fans in attendance by rushing 19 times for 102 yards and one touchdown. Thomas had a 1-yard burst for a score in the second quarter and rambled 27 yards to set up Maurice DeShazo's 7-yard touchdown run in the third quarter.

1995 NOKIA SUGAR BOWL

Tech's 28-10 Nokia Sugar Bowl victory over Texas in 1995 stands alone as the Hokies' biggest win in football postseason play.



1993 Independence Bowl



The 1995 Sugar Bowl was special, indeed. It was, at the time, the most prestigious bowl appearance for the Hokies and they made the most of it. Tech overcame a 10-point deficit to beat Texas and earn one of the most stirring victories in the school's athletic history.

The momentum changed dramatically when game MVP Bryan Still returned a punt 60 yards for a Tech touchdown with 2:34 left in the first half.

Tech gained a lead in the third quarter (14-10) on a 1-yard plunge by Marcus Parker. Then Still hauled in a 54-yard touchdown pass from quarterback Jim Druckenmiller on a play that spelled doom for the Longhorns.

It was Tech's defense that accounted for the team's final touchdown with 5:06 left in the game. All-American Cornell Brown picked up his second sack of the game, causing a fumble, and tackle Jim Baron scooped up the ball and ran 20 yards to score.

1996 FEDEX ORANGE BOWL

In 1996, the Hokies played Nebraska in another Alliance bowl, the FedEx Orange Bowl. That game, too, was a pressure cooker from start to finish. Nebraska won, 41-21, but led by only three points at 24-21 late in the third quarter.

A crowd of 51,212 at Pro Player Stadium saw Tech quarterback Jim Druckenmiller throw three touchdown passes despite a fierce rush by Cornhusker defenders.

1998 GATOR BOWL

The Hokies made their second trip to the Gator Bowl following the 1997 season to face North Carolina.

The Tar Heels impressed a crowd of 54,116 at Alltel Stadium by holding Tech to a total of 185 yards, its lowest total of the season, and beating the Hokies, 42-3. Tech's only points came on a 40-yard field goal by Shayne Graham late in the third quarter.

1998 MUSIC CITY BOWL

Tech bounced back strong in 1998 by capping a 9-3 season with an eye-opening 38-7 victory over Alabama in the inaugural Music City Bowl in Nashville. A sellout crowd braved freezing rain and a wind chill that dipped below 15 degrees

to watch Tech post its first ever win against the Crimson Tide.

Tech clung to a 10-7 lead at halftime before pulling away in the second half behind the defensive and special teams play of bowl MVP Corey Moore. The junior defensive end forced an interception that set up a Tech touchdown midway through the third quarter. Minutes later, he blocked an Alabama punt to pave the way for another Hokie TD. Tech went on to secure the win with two more touchdowns in the fourth quarter.

2000 NOKIA SUGAR BOWL

In the 1999 season, after a perfect 11-0 regular season campaign, the Hokies returned to the Nokia Sugar Bowl – this time to play for the national championship.

Tech once again put on a great show after a furious comeback led by quarterback Michael Vick. The Hokies led heavily favored Florida State heading into the fourth quarter before falling to the top-ranked Seminoles, 46-29.

2001 GATOR BOWL

For the second time in school history, the Hokies appeared in the same bowl back-to-back when they made the trip to the Gator Bowl in both 2001 and 2002.

Nearly 20,000 Hokie faithful watched Vick play his last game in a Tech uniform in the 2001 game in Jacksonville, Fla., against Clemson. Tailback Lee Suggs ran for three scores and the defense limited the Tigers to 88 yards rushing as the Hokies earned the fifth bowl win in school history. Tech capped its 10-1 season with 41-20 victory over Clemson.

2002 GATOR BOWL

Despite André Davis' 158 receiving yards in his final game as a Hokie, Tech was unable to hold off Florida State and lost the 2002 Gator Bowl, 30-17. The senior class that joined Davis in its last game at the Gator Bowl went down as the winningest class in school history, at the time, with a 39-9 record.

2002 DIAMOND WALNUT SAN FRANCISCO BOWL

The Hokies took their show to the West

Coast following the 2002 season and captured a win in the Diamond Walnut San Francisco Bowl. Tech's 20-13 victory over Air Force gave the Hokies a 10-4 final record and marked the third time in four years that Tech had posted 10 or more victories. Tech quarterback Brvan Randall was named the game's most valuable offensive player. He completed 18 of 23 passes for 177 yards and did not have any turnovers.



2000 Nokia Sugar Bowl

2003 INSIGHT BOWL

Following the 2003 season, the Hokies made the trip out to Arizona, where they were downed by the California Bears 52-49 in the 2003 Insight Bowl, which was held in front of 42,364 fans at Bank One Ballpark in Phoenix. Cal kicker Tyler Frederickson made a 35-yard field goal on the final play of the game that lifted the Bears past the Hokies. The Hokies, who were playing in their 11th consecutive bowl game, finished the season 8-5 overall.

The loss overshadowed a brilliant game by Tech's offense. Randall had four touchdown passes and a rushing TD, while Keith Willis became the first Tech player ever to catch two touchdown passes in a bowl game. Ernest Wilford broke Antonio Freeman's career mark for receptions, and Kevin Jones, who played in his final game as a Hokie before heading to the NFL, led the Hokie rushing attack with 16 carries for 153 yards and a touchdown.

2005 NOKIA SUGAR BOWL

In the 2004 season, Tech capped its improbable run to the Atlantic Coast Conference title by beating Miami, which led to a berth in the Nokia Sugar Bowl for the third time. Like in 1995 and 1999, Tech fans came out in droves to support their Hokies as the game was a sellout and resulted in a an economic impact of \$209.92 million for the city and state.

Randall had a pair of touchdown passes, but the third-ranked Auburn Tigers held on for a 16-13 win over the Hokies in a hard-fought battle in New Orleans. Randall's final toss, an 80-yarder to freshman Josh Morgan, broke the Tech career touchdown passing mark. The loss couldn't take away from a dream season which saw the Hokies win the ACC title in their first year in the league while posting a 10-3 mark and a final national ranking of No. 10.

2006 TOYOTA GATOR BOWL

Although the Hokies got off to a slow start in the Toyota Gator Bowl after the 2005 campaign, they twice rallied from an 11-point deficit to beat Louisville, 35-24, on Jan. 2, 2006, to break a two-game bowl losing streak.

hokiesports.com

145

TECH'S BOWL **HISTORY**

The high-powered Cardinals' offense scored on both of its first two possessions to take a 14-3 lead, but Tech cut that margin to 17-10 at the half. Louisville built the lead back to 11 at 24-13 before the Hokies scored 22 fourth-quarter points capped by an interception return for a touchdown by linebacker James Anderson - to rally for the win. Cedric Humes was named the game's MVP, and the defense gave up 343 yards of total offense to finish the season ranked No. 1 in the nation in total defense.

2006 CHICK-FIL-A BOWL

The Chick-fil-A Bowl matchup with Georgia on Dec. 30, 2006 was a tale of two halves, with the Bulldogs emerging by a score of 31-24 to halt the Hokies' six-game winning streak. At the intermission, it looked as if Tech might waltz to an easy victory after holding Georgia to 47 yards of offense while building a 21-3 lead.

The Hokies collapsed in the second half, however, as their opponent racked up 28 unanswered points and Tech turned the ball over on four straight possessions. Despite the loss, the Hokies ended the season with at least 10 wins for the ninth time in their history, and finished as the nation's top-ranked defense for the secondstraight year.

2008 FEDEX ORANGE BOWL

After winning the ACC championship, the Hokies were awarded a bid to the 2008 FedEx Orange Bowl, their 15th consecutive bowl game. Tech trimmed a 17-point first-half deficit to three points in the second half, but couldn't quite get over the hump, falling to the Kansas Jayhawks 24-

With the loss, Tech's season ended at 11-3 overall, and the Hokies saw their five-game winning streak snapped.

It certainly was not the best of evenings for the Hokies. Tech turned the ball over three times and those three turnovers led to 17 Kansas points. The Hokies also had a field goal blocked, allowed a first down on a fake punt that ultimately led to a score, and gave up five sacks.

Even with the loss, Tech's 20 seniors finished as the winningest class in school history, recording a 42-11 overall record.

2009 FEDEX **ORANGE BOWL**

The Hokies earned a return trip to the FedEx Orange Bowl after beating Boston College for the second straight season in the ACC Championship Game. This time Tech approached its bowl preparation in a different manner and it paid off with a convincing 20-7 victory over No. 12

After giving up a touchdown on UC's first drive, Tech manhandled the BIG EAST champion Bearcats for the final 57 minutes of the game. The Hokies controlled the football for nearly 40 minutes, piling up 258 yards on the ground.

Redshirt freshman tailback Darren Evans spearheaded the rushing attack, carrying the football 28 times for 153 yards on the way to MVP honors in the game. Evans and quarterback Tyrod Taylor ran for touchdowns, while kicker Dustin Keys contributed a pair of field goals.

The defense stalled the high-powered Cincinnati offense and intercepted a Tech bowlrecord four passes. One of those interceptions, a pick by end Orion Martin at the UC 10-yard line early in the fourth quarter, was the play of the game for the Hokies.

The win capped a 10-4 season for the Hokies and vaulted them to No. 15 in the final AP poll.

2009 CHICK-FIL-A BOWL

Tech played a near-flawless second half on the way to an impressive 37-14 victory over the University of Tennessee in the Chick-fil-A Bowl. The win capped a late-season run that saw the Hokies win their final five games to finish 10-3 and earn the No. 10 spot in the final AP poll.

Record-setting tailback Ryan Williams helped Tech bolt to a 14-0 lead early in the game with a pair of short touchdown runs. The Volunteers managed to tie the game in the second quarter, but with just 18 seconds remaining in the half. the Hokies stole the Vols' momentum. With the ball at its own 33-yard line, Tech gambled, and

quarterback Tyrod Taylor connected with end Jarrett Boykin on a 63-yard pass that set up a Matt Waldron field goal as time expired.

Taylor's play set the tone for what would be a dominating second half for the Hokies. Williams carried the football on seven straight plays on Tech's opening possession of the second half. On the eighth play, Taylor scored from a yard out to give Tech a 24-14 lead.

The Hokies' offense scored on four of five second-half possessions, with Waldron booting two more field goals and true freshman David Wilson adding a final touchdown. Waldron's three field goals were a Tech record for a bowl game.

Defensively, the Hokies were relentless, posting six QB sacks, intercepting a pass, causing and recovering a fumble and holding UT to just 240 total yards. Tennessee managed only 5 yards rushing on 31 attempts and converted just four third downs into first downs. The Tech defense finished the season without allowing a point in the second half of the final five games.

2011 DISCOVER ORANGE BOWL

Stanford scored touchdowns on its first four possessions of the second half to break open a close game and down the Hokies 40-12 in the Discover Orange Bowl played in front of 65,453 fans at Sun Life Stadium. The loss snapped an 11game winning streak, leaving Tech with an 11-3 overall record.

Stanford quarterback Andrew Luck led the Cardinal attack, which posted 534 yards of total offense. Luck completed 18-of-23 for 287 yards and four touchdowns.

Tech's lone touchdown came early in the second quarter. Trailing 7-2 at the time, the Hokies went 75 yards in 10 plays in a drive that ended with a miraculous play by Tyrod Taylor. The senior from Hampton, Va., scrambled to his left, avoided a Stanford defender, made a pirouette, and fired an 11-yard touchdown pass to tailback David Wilson, who managed to get a foot down before falling out of bounds. Taylor completed 16 of 31 passes for 222 yards, with a touchdown and interception.

TECH'S BOWL TIMELINE












1984





SUGAR BOWL Virginia Tech 28. Texas 10



1995

GATOR BOWL North Carolina 42, Virginia Tech 3



1998

SUGAR BOWL Florida State 46. Virginia Tech 29



2000

1966



LIBERTY BOWL Miami (Fla.) 14, Virginia Tech 7

1980



PEACH BOWL Miami (Fla.) 20, Virginia Tech 10

1986



PEACH BOWL Virginia Tech 25, N. C. State 24





GATOR BOWL Tennessee 45, Virginia Tech 23



ORANGE BOWL Nebraska 41. Virginia Tech 21



Music City Bowl Virginia Tech 38, Alabama 7

Tech's other scores came on a safety and a field goal by Chris Hazley right before halftime. The Hokies trailed just 13-12 heading into the second half but a pair of missed opportunities by Tech, coupled with a number of long plays by the No. 5 ranked Cardinal, quickly put Stanford in charge.

2012 ALLSTATE SUGAR BOWL

Michigan kicker Brendan Gibbons booted a game-winning 37-yard field goal in overtime, as the Wolverines knocked off Virginia Tech 23-20 in a wild Sugar Bowl game played at the Superdome.

The game certainly wasn't without its share of controversy, but the biggest call of the night went against the Hokies.

Tech lost the coin flip in overtime, and Michigan decided to play defense first. On thirdand-5 from the Michigan 20, Tech quarterback Logan Thomas appeared to have thrown a touchdown pass to receiver Danny Coale in the corner of the end zone. Officials originally ruled the play a touchdown, but reviewed it, and then reversed the call, saying Coale didn't maintain control of the ball.

The reversal forced Tech to attempt a field goal, and Justin Myer, subbing for starting kicker Cody Journell, pushed a 37-yard attempt wide right. That meant Michigan only needed a field goal to win.

The Wolverines (11-2) ran the ball three straight times to set up Gibbons' attempt. He nailed it, giving Michigan the victory.

For the Hokies, it marked a bitter end to a game in which they dominated statistically. They finished 377 yards of offense and held the Wolverines to just 184. Tech's defense kept elusive Michigan quarterback Denard Robinson under wraps. Robinson rushed for just 13 yards and completed only 9 of 21 attempts, though he did throw two touchdown passes compared to one interception.

Still, the Hokies showed resiliency, coming back to tie the game twice. Trailing 17-6, Tech got a field goal from Myer with 4:48 left in the third and a 1-yard touchdown from Thomas with 10:22 left in the game. Thomas' pass to Marcus Davis gave the Hokies the needed two points to tie the game at 17.



2012 Russell Athletic Bowl

2012 RUSSELL ATHLETIC BOWL

Virginia Tech kicker Cody Journell drilled a 22yard field goal in overtime, and Rutgers kicker Nick Borgese misfired from 42-yards out on the Scarlet Knights' possession, enabling the Hokies to rally for a 13-10 overtime victory in the Russell Athletic Bowl played at the Florida Citrus Bowl.

Plagued by an inconsistent, struggling offense, Tech entered the fourth quarter down 10-0 and with just 79 yards of offense. But the Hokies' defense got stop after stop in the second half, and both sides of the ball came up with huge plays.

The first came when Logan Thomas completed a 32-yard pass to Dyrell Roberts and followed that with a 25-yard completion to Corey Fuller. Those two plays set up a 25-yard field goal from Journell that cut the Rutgers lead to 10-3 with 12:14 left in the game.

The second – and arguably the biggest – came moments later when cornerback Antone Exum intercepted a pass by Rutgers quarterback Gary Nova and returned it 32 yards to the Rutgers 21. The interception marked the fifth of the season for Exum, who was named the game's MVP.

Tech capitalized on the Exum interception. On third-and-10 from the 21, Thomas threw a perfect pass to Fuller toward the corner of the end zone, and Fuller hauled it in for the touchdown. Journell's extra point tied things at 10 with 10:56 left in the game.

Journell nearly won the game in regulation for the Hokies, but his 51-yard attempt with 2:20 remaining came up just short, and the game ultimately went into overtime.

2013 **SUN BOWL**

Virginia Tech quarterback Logan Thomas went down with an injury in the second quarter, and the Hokies never recovered, falling 42-12 to 17th-ranked UCLA in the Sun Bowl played at Sun Bowl Stadium in El Paso, Texas.

Tech trailed 14-7 at the time of Thomas' departure, and while the Hokies cut the lead to 14-10 in the third quarter, they got no closer as UCLA pulled away in the fourth quarter.

UCLA quarterback Brett Hundley rushed for 161 yards and two scores, including an 86-yard scramble to give the Bruins the lead for good. He also threw for 226 yards and two touchdowns.

Offensively, Tech finished with 319 yards. Thomas led the Hokies in rushing with 49 yards on three carries. Mark Leal completed 12 of 25 passes for 130 yards in relief of Thomas as the Hokies finished the season 8-5.

GATOR BOWL Florida State 30. Virginia Tech 17



2002

INSIGHT BOWL California 52



GATOR BOWL Virginia Tech 35, Louisville 24



2006

ORANGE BOWL Kansas 24. Virginia Tech 21



CHICK-FIL-A BOWL Virginia Tech 37.



2009

SUGAR BOWL Michigan 23, Virginia Tech 20



SUN BOWL UCLA 42, Virginia Tech 12



2013

2001



Virginia Tech 41, Clemson 20

2002



GATOR BOWL SAN FRANCISCO BOWL Virginia Tech 20, Air Force 13

2005



Auburn 16, Virginia Tech 13

2006



SUGAR BOWL CHICK-FIL-A BOWL Georgia 31, Virginia Tech 24

2009



ORANGE BOWL Virginia Tech 20, Cincinnati 7



DISCOVER ORANGE BOWL Stanford 40, Virginia Tech 12

2012

RUSSELL ATHLETIC BOWL Virginia Tech 13, Rutgers 10 (OT)

hokiesports.com

FOOTBALL TEAM AWARDS

PLAYERS WHO HAVE LED THE HOKIES UNDER COACH BEAMER

Most Valuable Player
1989Scott Hill, Randy Cockrel
1990 Jimmy Whitten, Will Furre
1991Phil Bryan
1992Jerome Prestor
1993Maurice DeShazo
1994Cornell Brown
1995Cornell Brown
1996Jim Druckenmille
1997 Al Clark, Marcus Parke
1998 Corey Moore, Al Clark
1999Michael Vici
2000 Lee Sugg
2001 Ben Taylo
2002 Lee Sugg
2003 Kevin Jone
2004Bryan Randal
2005Darryl Tapı
2006 Branden Ore
2007Xavier Adib
2008Victor "Macho" Harri
2009 Ryan William:
2010 Tyrod Taylo
2011 Logan Thomas, David Wilson
2012Logan Thoma
2012 Lanca Thamas

Outstai	naing	Senior	
1989			

1989	Sean Lucas
1990	Darwin Herdman
1991	Greg Daniels
1992	Mark Poindexter
1993	Steve Sanders
1994	Kevin Martin
1995	Bryan Still
1996	Waverly Jackson,
	Bryan Jennings
1997	Michael Stuewe
1998	Loren Johnson
1999	Carl Bradley
2000	Cory Bird

2013Logan Thomas

2001	Browning Wynn
2002	Lee Suggs
2003 Nath	naniel Adibi, Jake Grove
2004	Richard Johnson
2005	Jeff King, Darryl Tapp
2006	Noland Burchette
2007	Xavier Adibi
2008	Orion Martin
2009	Cody Grimm
2010	John Graves
2011	Danny Coale
2012	Bruce Taylor
2013	Jack Tyler

	, , ,
Outstanding Def	
1989	Scott Hill
1990	Jimmy Whitten
1991	Wooster Pack
1992	Jerome Preston
1993	J.C. Price
1994	Cornell Brown
1995	
1996	
1997	Kerwin Hairston
1998	.John Engelberger
1999	Corey Moore
2000	David Pugh
2001	
2002	Nathaniel Adibi
2003	Nathaniel Adibi
2004	
2005	Jonathan Lewis
2006	Noland Burchette
2007	Chris Ellis
2008	Jason Worilds
2009	Jason Worilds
2010	Steven Friday
2011	
2012	
2013	Derrick Hopkins

Outstanding Linebacker		
1989	Randy Cockrell	
1990	Archie Hopkins	
1991	P.J. Preston	
1992	Ken Brown	
1993	Ken Brown	
1994	George DelRicco	
1995	George DelRicco	
1996	Myron Newsome	
1997	Steve Tate	
1998	Jamel Smith	

1997	steve rate
1998	Jamel Smith
1999	Jamel Smith
2000	Ben Taylor
	Ben Taylor
2002	Mikal Baaqee
2003	Vegas Robinson
2004	Mikal Baaqee
2005	Vince Hall
2006	Vince Hall
2007	Xavier Adibi
	Brett Warren
2009	Cody Grimm
2010	Bruce Taylor
2011	Tariq Edwards

nding Defensive Back
Damien Russel
Damien Russel
Damien Russel
Tyronne Drakeford
Scott Jones
William Yarborough
William Yarborough
Torrian Gray
Pierson Prioleau
Pierson Prioleau
Anthony Midge
Ronyell Whitake
Ronyell Whitake
Willie Pile, Kevin McCadam

2002	Willie Pile
2003	Michael Crawford
2004	Vincent Fuller
	Eric Green, Jimmy Williams
2005	Jimmy William
2006	Brandon Flowers
2007	Brandon Flowers
2008	Victor "Macho" Harris
2009	Rashad Carmichae
2010	Jayron Hosley
2011	Kyle Fulle
2012	Anton Exum
2013	Kendall Fuller

	nding Specialist
1989	Mickey Thomas
1990	Chris Baucia, Marcus Mickel
1991	Bo Campbell
1992	James Depoy, Brian Reaves
1993	Robbie Colley
1994	Robbie Colley
1995	Atle Larsen
1996	Shawn Scales
1997	Shayne Graham
1998	Jimmy Kibble
1999	Shayne Graham
2000	Carter Warley
2001	Wayne Ward
2002	Vinnie Burns
2003	James Anderson,
	Vinnie Burns
2004	Vinnie Burns
	Brandon Pace, Nic Schmitt
2006	Brandon Pace
2007	Jud Dunlevy
2008	Dustin Keys
	Matt Waldron
	Chris Hazley
2011	Danny Coale, Justin Myer
2012	Cody Journell
2013	A.J. Hughes

Outstar	nding Offensive Lineman
1989	Eugene Chung
1990	Eugene Chung
1991	Eugene Chung
1992	Jim Pyne
	Jim Pyne
1994	Jay Hagood, Chris Malone
1995	Billy Conaty
1996	Billy Conaty
1997	Gennaro DiNapoli
1998	Derek Smith
1999	Keith Short
2000	Matt Lehr
2001	.Matt Wincek, Steve DeMasi
2002	Jake Grove
	Jake Grove
2004	Will Montgomery
2005	Jimmy Martin
2006	Duane Brown
	Duane Brown
2008	Ryan Shuman
2009	Ed Wang
2010	Greg Nosal
2011	Blake DeChristopher
2012	Nick Becton
2013	Andrew Miller

Outstanding Offensive Back

Outstand	illig Offerisive back
1989	Vaughn Hebron
1990 V	/aughn Hebron, Phil Bryant
1991	Phil Bryant
1992	Tony Kennedy
1993	Dwayne Thomas
1994	Dwayne Thomas
1995	Dwayne Thomas
1996	Ken Oxendine,
	Brian Edmonds
1997	Ken Oxendine
1998	Shyrone Stith
1999	Shyrone Stith
2000	Lee Suggs

FOOTBALL LOCKER ROOM





In November of 2010, the Virginia Tech football team moved into its new locker room – a locker room that ranks as one of the best in the nation.

The \$18 million building is nearly 42,000 square feet. The locker room, which is on the first floor of the building and was named in honor of longtime coach Frank Beamer thanks to the generosity of several donors, is 14,800 square feet and has lockers that are among the biggest in the nation. The lockers, which are 42 inches wide and made of wood, include a ventilation system to keep football pads and helmets dry, as well as individual safes for players to store valuables. Each locker also has electrical outlets for cell phone chargers and other electrical equipment.

At the entrance to each small hallway of lockers are words that define the Virginia Tech football program. These words include family, loyalty, trust and consistency.

The locker room also includes showers, a cold tub, a hot tub, a steam room and a sauna that is used extensively to help players recover from injuries and everyday aches and pains. The coaches also have their own locker room, which is adjacent to the large room with the hot and cold tubs, and the steam

The locker room has a definite Virginia Tech feel to it. It features a time clock and a lunch pail as soon as a player walks through the main entrance. These two things signify hard work and that one needs to put in the time to reap the rewards.

The second floor of the building is 12,900 square feet and includes a players' lounge and a study room. The lounge area has multiple 65-inch high definition televisions, pool tables and couches for players to sit and re-hydrate after practice. The study area features 12 study stations, with a computer at each station.

Adjacent to the lounge area is a 2,900 square-foot balcony that overlooks the Steve Johnson Practice Fields. Grills on the balcony allow for team cookouts, while also providing an area for recruits to gather on

The building contains a third floor, but that floor was constructed for the wrestling program, which uses it as a wrestling room for practices. The floor also holds the wrestling team's locker room and coaches' offices.

2001	Jarrett Ferguson
2002	Lee Suggs
2003	Kevin Jones
2004	Bryan Randall
2005	Cedric Humes, Marcus Vick
2006	Branden Ore
2007	Tyrod Taylor
2008	Darren Evans
2009	Ryan Williams
2010	Darren Evans, Tyrod Taylor
2011	David Wilson
2012	Logan Thomas
2013	Trey Edmunds

Outstanding Receiver

Outsit	mamy receive
1989	Myron Richardson
1990	Nick Cullen
1991	Bo Campbell
1992	Antonio Freeman
1993	Antonio Freeman
1994	Bryan Still
1995	Jermaine Holmes
1996	Bryan Jennings
1997	Shawn Scales
1998	Ricky Hall
1999	André Davis
2000	Emmett Johnson
2001	André Davis
2002	Ernest Wilford
2003	Ernest Wilford
2004	Jeff King
2005	Jeff King
2006	Josh Morgan
2007	Josh Morgan, Justin Harper
2008	Greg Boone
2009	Jarrett Boykin
2010	Andre Smith
2011	Jarrett Boykin
2012	Corey Fuller
2013	Willie Byrn

Blacksburg Sports Club Paul Frederick Cobb Award

This award is given in memory of former Tech player Freddie Cobb, who was awarded the Navy Cross for heroism in Vietnam. It goes to the most spirited player.

1993	Jim Petrovich
1994	William Ferrell
1995 La	wrence Lewis, Jim Baron
1996	Shaine Miles
1997	Danny Wheel
1998	Tyron Edmond
1999	Jimmy Kibble
2000	. Tee Butler, Benny Wolfe
2001	Brian Welch
2002	Ronyell Whitaker
2003	Steve Canter
2004	James Griffin
2005	Jason Murphy
2006	Ryan Hash
	Scott King
2008	Jonas Houseright
	Greg Boone
	Rashad Carmichael
	Eddie Whitley
	George George
2013	Derrick Hopkins

John William Schneider Award

This is given in memory of former player William Schneider, who was killed in an automobile crash. It goes to a player who excels in athletics, scholarship and leadership.

scriolarship ana leaaership.				
1989	Rich Fox			
1990	Lamar Smith			
1991	Will Furrer			
1992	Kirk Alexander			
1993	Marcus McClung			
1994	Chris Peduzzi			
1995	Chris Malone, Jeff Holland			
1996	Brandon Semones			
1997	Korey Irby			
1998	Ken Handy			
1999	. Greg Shockley, Steven Hunt			
2000	Dave Kadela			
2001	Bob Slowikowski			
2002	Willie Pile			
2003	Keith Willis			
2004	Kevin Lewis			
	James Anderson			
2006	Nick Leeson			

2007	Carlton Weatherford
2008	Dustin Pickle
2009	Cam Martin
2010	Beau Warren
2011	Chris Drager
2012	Antoine Hopkins
2013	Trey Gresh

Lawrence R. White Award

This award is given in honor of the late Lawrence White, a former Tech linebacker who excelled in the weight room and was a positive role model for all Tech football players. It is given to the team's most outstanding strength and conditioning athlete.

1997	Todd Washington
1998	Dwight Vick
1999	Michael Hawkes
2000	Josh Redding
2001	Larry Austin
2002	Anthony Davis
2003	Cols Colas
2004	Brandon Manning
2005	Will Montgomery
2006	Jesse Allen
2007	Carlton Weatherford
2008	Devin Perez
2009	Demetrius Taylor
2010	Kenny Younger
2011	Jaymes Brooks
2012	Joey Phillips
2013	Derrick Hopkins

Wes Worsham Award

Named for long-time Tech supporter Wes Worsham, this award is given to a player who exceeds expectations and surprises everyone with his performance.

1997	Brad Baylor
1998	Ryan Smith
1999	Tim Schnecker
2000	Josh Redding
2001	Dan Wilkinson
2002	Lamar Cobb

2003 Chris Sh	reve, Garnell Wilds
2004	Jon Dunn
2005	Tim Sandidge
2006	Brenden Hill
2007	Jud Dunlevy
2008	Purnell Sturdivant
2009	Matt Reidy
2010	Brian Saunders
2011	Cris Hill
2012	Corey Fuller
2013	J.R. Collins

Edward G. Ferrell Award

This award is given in honor of the late Eddie Ferrell, whose hard work, sense of humor, devotion and unselfishness touched thousands of athletes during his 28-year career as a trainer at Tech. It is given to the player who best exemplifies hard work and unselfishness.

1998	Lamont Pegues,
	Angelo Harrison
1999	. Nathaniel Williams
	Anthony Lambo
2001	Chad Beasley
2002	Luke Owens
2003	Doug Easlick
2004	Jason Lallis
2005	Justin Hamilton
2006	Cory Price
2007	D.J. Parker
2008	Cory Holt
2009	Richard Graham
2010	Davon Morgan
2011 Josh Ogl	esby, Barquell Rivers
2012	Alonzo Tweedy
2013 Logan T	homas, Tyrel Wilson

Williams-Moss Award

Named in honor of John E. Williams, a former Dean of the College, and Joseph S. Moss, a former player and coach at Tech. The award goes to the player who demonstrates the highest quality of leadership and character.

1999	Chris Cyrus
2000	Nick Sorensen
2001	Jarrett Ferguson
2002	Billy Hardee
2003	Jacob Gibson
2004	Mike Daniels
2005	Jordan Trott, Blake Warren
2006	Nic Schmitt
	Eddie Royal
2008	Brett Warren
2009	Nekos Brown
2010	Tyrod Taylor
2011	Greg Nosal
2012	Michael Via
2013	Kyle Fuller

Paul Torgersen Award

Given in honor of former Tech President Paul Torgersen who has served the university with distinction for three decades in a variety of capacities. The award goes to a player who shows a commitment to hard work and great effort every time he takes the field.

1999	John Engelberger
2000	Cullen Hawkins
2001	Jake Houseright
2002	Shawn Witten
2003	Ernest Wilford
2004	James Miller
2005	Mike Imoh
2006	Cary Wade
2007	Duane Brown
2008	Sean Glennon
2009	Cordarrow Thompson
2010	Chris Hazley
2011	Andrew Lanier
2012	Martin Scales
2013Toi	ny Gregory, James Gayle

STEVE JOHNSON PRACTICE FIELDS

The Virginia Tech football practice fields, located between Lane Stadium and Cassell Coliseum, were renamed the Steve Johnson Practice Fields in recognition of the accomplishments and philanthropy of alumnus Steve Johnson of Bristol, Va.

A standout tight end for the Hokies in the mid- and late-1980s, Johnson earned a bachelor's of secondary education from Virginia Tech in 1988. Following his college career, Johnson played for the Dallas Cowboys and New England Patriots, and currently serves as president and owner of Bristol, Va.-based Johnson Commercial Development, one of the largest commercial developers in the southeastern United



States. Johnson Commercial Development is currently developing the Pinnacle, a 1 million-square-foot upscale retail development under construction in Bristol, Tenn.

Johnson is a generous supporter of the underconstruction Virginia indoor practice having made a \$1 million pledge toward construction. He previously contributed to the university to support construction of the Merryman Athletic Facility, which includes a room for speed and agility training that also bears his name. Johnson is a member of the Ut Prosim Society, a select

group of Virginia Tech's most generous supporters.

The new indoor facility, located on the east side of the practice field, is under construction and will be completed in time for the 2015 preseason.



HOME OF THE HOKIES

LANE STADIUM/WORSHAM FIELD

Rising high into the mountainous sky of the New River Valley, Virginia Tech's Lane Stadium enters its 50th year of football competition in 2014. The Tech football team has enjoyed over two decades of success, going to 21 straight bowl games and winning 10 or more games eight straight seasons from 2004-11. A big part of that success is the home-field advantage the Hokies enjoy at Lane Stadium/Worsham Field.

Billed as the toughest place in college football for opponents to play by Rivals.com in 2005 and one of the scariest places to play by ESPN.com in 2007, the Hokies play not only on one of the best playing surfaces in the nation, but with the south end zone and west side additions, the Hokies compete in one of the best stadiums in the nation.

Sitting at roughly 2,057 feet above sea level, the stadium is the second-highest among all FBS schools in the eastern United States, trailing only Appalachian State (3,300).

Completed in 1965, Lane Stadium/Worsham Field has gone through numerous changes, renovations and additions. But through it all, it has always been regarded as one of the finest places to watch – and toughest places for opponents to play – a college football game.

A TOWERING NEW LOOK

The third in a series of upgrades was completed at Lane Stadium/Worsham Field prior to the 2006 season, finishing off a magnificent project on the west side of the stadium.

Ground was broken in November of 2004 for the project and crews began building around the former press box, laying the above and below ground settings, as well as removing the two light towers on that side of the stadium.

At the conclusion of the 2004 season, the old press box was removed and the structure was filled in to match what was built up during the 2004 season.

A new press area on the west side, toward the south end zone, with a dining area and improved overall facilities, were a few of the additions.

Additional luxury suites, a new President's area, four private club seating areas, new concession stands, a ticket office, athletic fund offices, an athletics memorabilia area and a new student academic services area were also included in this project.

In addition, the fencing that surrounded the stadium was removed and the area on the west side exterior of the newly renovated stadium was landscaped with walkways and a weekday parking lot for ticket patrons and Hokie Club visitors. A flag plaza was installed near the southwest entrance. Dedicated to former football player and current Hokie Club supporter John Moody, it is a terrific meeting place with the U.S. flag flying alongside the commonwealth of Virginia flag and a Tech flag.

In the summer of 2003, \$1.9 million was raised

to fund the ongoing planning of the west side expansion, allowing for the ground breaking of the west side project.

In 2005, the inside of the stadium was also given a new look as Hokie Stone was added to the walls in each of the end zones, so there's no question as to where the game is being played for fans watching on television.

With continuous additions and improvements, Lane Stadium has kept up its reputation as one of the best places for college football.

THE SOUTH END ZONE

Prior to the 2002 season, Tech added 11,120 seats in the south end zone to enclose that end of the stadium. The double-deck structure is similar to the Cleveland Browns' "Dawg Pound" section and has bleacher, bench-back and club seats. The structure is enclosed, but has gaps between the existing structure and the new one. This is because of new building codes and a desire to get fans closer to the field.

Below the south end zone stands are several features: A football visitor's locker room which can be divided and used for other sports' visiting teams in the winter and spring.

The June Oblinger Shott Media Center, which houses a press room, two press conference areas, three radio rooms, a photo work room and several storage rooms.

The outside of the facility also received a new look, making the entrance more inviting. Walkways and landscaping give the south and west sides a more appealing entrance for fans and teams.

Another addition to the facility is the turf and drainage system that was replaced in the summer of 2001 as Tech became the first collegiate football team to have a new state-of-the-art GreenTech ITM natural Bermuda grass sports field system. It provides excellent drainage with irrigation lines and a vacuum system that can handle up to 16 inches of rain an hour. In the winter of 2003-04, a heating system was installed to keep the grass at an optimum temperature during the winter months.

This innovative system is in place in just a handful of other stadiums in the world and makes Worsham Field one of the finest playing surfaces around

A WINNING TRADITION

On Sept. 22, 1994, Tech won its 100th game in Lane Stadium in memorable fashion before a national television audience on ESPN with a 34-6 win over rival West Virginia.

On Nov. 1, 2003, Tech upset No. 2 Miami 31-7 to pick up its 150th all-time win at Lane Stadium, marking the highest-ranked opponent the Hokies have ever defeated.

Tech's overall record at Lane Stadium is 205 wins, 72 losses and six ties in 49 years of play. The Hokies are 131-35-1 at home during Coach Frank Beamer's tenure at Virginia Tech and more impressively, are 113-21 in Blacksburg during the last 21 seasons.

Result Score

Opponent

LANE STADIUM HISTORIC MILESTONES

Date

		- pp			
First Win at Lane Stadium	Oct. 2, 1965	William & Mary	W	9-7	
First Televised Game	Oct. 29, 1966	Florida State	W	23-21	
25th Win at Lane Stadium	Oct. 11, 1975	Florida State	W	13-10	
50th Win at Lane Stadium	Oct. 3, 1981	Memphis State	W	17-13	
First CBS Game	Sept. 18, 1982	Miami (Fla.)	L	8-14	
First Night Game	Nov. 25, 1982	Virginia	W	21-14	
First Game Under Coach Beamer	Sept. 12, 1987	Clemson	L	10-22	
First Win Under Coach Beamer	Oct. 3, 1987	Navy	W	31-11	
75th Win at Lane Stadium	Oct. 3, 1987	Navy	W	31-11	
First ESPN Game	Nov. 24, 1990	Virginia	W	38-13	
First BIG EAST Game	Sept. 26, 1992	West Virginia	L	7-16	
First BIG EAST Win	Oct. 16, 1993	Temple	W	55-7	
100th Win at Lane Stadium	Sept. 22, 1994	West Virginia	W	34-6	
First Thursday Night Game	Sept. 22, 1994	West Virginia	W	34-6	
Program's 1,000th Game	Sept. 4, 1999	James Madison	W	47-0	
125th Win at Lane Stadium	Sept. 23, 1999	Clemson	W	31-11	
First ESPN GameDay Appearance	Oct. 16, 1999	Syracuse	W	62-0	
Frank Beamer's 100th Win at Tech	Sept. 1, 2001	Connecticut	W	52-10	
Tech's 600th win	Sept. 6, 2003	James Madison	W	43-0	
150th win at Lane Stadium	Nov. 1, 2003	Miami	W	31-7	
First ACC Game and Win	Sept. 18, 2004	Duke	W	41-17	
250th game at Lane Stadium	Nov. 6, 2008	Maryland	W	23-13	
200th win at Lane Stadium	Oct. 13, 2012	Duke	W	41-20	

Virginia Tech's all-time record at Lane Stadium: 205-72-6 (49 years)

Longest Winning Streak at Lane Stadium: 16 games

(first, 47-0, James Madison, 1999 - last, 34-20, Boston College, 2001)

SERIES RECORDS

Following is a list of the 65 schools that Virginia Tech has faced in Lane Stadium and a breakdown of the Hokies' home record against those teams since the stadium opened in 1965.

	W	L	Т	East Carolina	6	2	0	Miami (Fla.)	7	5	0	Syracuse	6	2	0
Akron	4	0	0	East Tennessee State	2	0	0	Miami (Ohio)	0	1	0	Temple	6	1	0
Alabama	0	1	0	Florida A&M	1	0	0	Navy	1	0	0	Texas A&M	1	1	0
Alabama-Birmingham	2	0	0	Florida State	4	5	1	Nebraska	1	0	0	Tulane	2	0	0
Appalachian State	4	0	0	Furman	1	0	0	Northeastern	1	0	0	Tulsa	1	2	0
Arkansas State	4	0	0	George Washington	1	0	0	North Carolina	4	1	0	Vanderbilt	3	0	0
Auburn	0	1	0	Georgia Tech	4	1	0	North Carolina State	2	1	1	Villanova	3	0	0
Austin Peay	1	0	0	Houston	0	1	1	Ohio University	3	0	0	Virginia	15	6	1
Boston College	6	3	0	James Madison	6	1	0	Oklahoma State	1	0	0	VMI	5	2	0
Bowling Green	3	0	0	Kansas State	0	1	0	Pittsburgh	5	1	0	Wake Forest	5	4	0
Buffalo	1	0	0	Kent State	2	0	0	Richmond	8	1	0	West Virginia	11	6	1
Central Florida	2	0	0	Kentucky	2	3	0	Rhode Island	1	0	0	Western Carolina	1	0	0
Central Michigan	1	0	0	Louisville	3	0	0	Rutgers	6	0	0	Western Kentucky	1	0	0
Cincinnati	3	2	0	LSU	1	0	0	South Carolina	1	4	1	Western Michigan	2	0	0
Clemson	2	6	0	Marshall	4	0	0	SMU	1	0	0	William & Mary	12	2	0
Connecticut	2	0	0	Maryland	3	1	0	Southern Miss	4	2	0	Totals	205	72	6
Duke	7	1	0	Memphis State	2	1	0	SW Louisiana	1	0	0	2014 home opponents	in bold	type	

Since joining the ACC prior to the 2004 season, Tech has accumulated a record of 55-10 at home, including a conference mark of 31-9. The Hokies went 32-9 at Lane Stadium/Worsham field while a member of the BIG EAST.

A large part of that impressive record is the home-field environment created by the fans as Lane Stadium was sold out for 94 consecutive games, starting with the final home game of the 1998 season against Virginia and running through last season.

LANE AND WORSHAM

On Sept. 5, 1992, Worsham Field was officially dedicated in honor of Wes and Janet Worsham, longtime Hokie supporters from Kilmarnock, Va. The Worshams pledged \$1 million to the university's Second Century Campaign. The Campaign raised over \$18.6 million, almost \$1.7 million more than the original goal, thanks to the support of people like the Worshams.

The stadium is named for the late Edward H. Lane, a graduate of the university and a former member of the Board of Visitors. Lane headed an educational foundation project which raised more than \$3 million for the original construction. Lane's personal donation was the first received by the fund.

The original cost was \$3.5 million, compared with \$3.2 million spent for the addition on top of the east stands. The stadium's original capacity was 40,000, but the addition, completed in 1980, raised that number to 52,500. The relocation of bleacher seats dropped the total capacity to under 50,000.

Lane Stadium, featuring a modern lighting system and a seating capacity of 65,632 for this season after a new section of club seats were replaced on the west side in 2012, ranks as one of the nation's finest collegiate football facilities.

Before moving to Lane Stadium, Tech played its home games in Miles Stadium, which had a seating capacity of 17,000. The late Stuart K. Cassell proposed the new stadium as a part of a general plan for a number of new facilities for the school.

THROUGH THE YEARS

Original construction of Lane Stadium began in April, 1964 and was completed four years later. The Hokies did not wait for completion, playing their first game in the stadium on Oct. 2, 1965. Tech defeated William & Mary, 9-7, that day with

only the west stands and the center section of the east bleachers completed. Official dedication ceremonies took place Oct. 23 before a 22-14 win over Virginia.

Through the years, the stadium has seen several changes and renovations. In 1982, the lighting system was added to the facility. The system was first used in Tech's nationally televised 21-14 Thanksgiving Day victory over Virginia that season. The game was broadcast on WTBS and was the first nationally televised game from Lane Stadium.

Prior to the 1989 season, Lane Stadium



HOME OF THE HOKIES

LANE STADIUM/WORSHAM FIELD

underwent further improvements. Tech received a donation of 16 flags with the "VT" logo for the stadium. Lane Stadium also received a new paint job which included the addition of maroon and orange stripes around the inner walls of the facility.

In 1991, a new scoreboard bearing BIG EAST Conference logos replaced the old scoreboard at the south end of the stadium, while a new auxiliary scoreboard was placed at the north end. In the spring of 1994, renovations were completed on seven lower sections of the east stands. Renovations included replacing concrete risers and the addition of wheelchair seating.

Before the 1994 season, plaques bearing retired jerseys of Tech heroes Bruce Smith, Carroll Dale, the late Frank Loria and Jim Pyne were added to the wall in the north end zone. With the addition of the north end zone seats, the four retired numbers now fly on flag poles above those stands.

In 2002, three more flags – those bearing the names and numbers of Frank Beamer, Michael Vick and Cornell Brown – were added, retiring their jerseys, but not their numbers. In 2006, a banner for center Jake Grove was added to that

collection, as well as one for Corey Moore in 2009.

In 2008, banners were placed on both the east and west sides on beams honoring conference player of the year and national award honorees, including Bronko Nagurski Trophy and Lombardi Award winner Corey Moore and Outland Trophy honoree Bruce Smith.

Prior to the 1998 season, the oldest bleachers were replaced with new locust wood and the stands were waterproofed and top coated. On the east side, the roof on the former visitors' locker room was replaced along with the wooden bleachers in the three sections above the dressing room. Also, additional handicapped seating was added.

In addition to the seats in the north end zone constructed before the 1999 season, the interior block walls and concourse tunnels were seal-coated to match the exterior of Cassell Coliseum and the Merryman Center.

Before the 2000 season, a new scoreboard, complete with "HokieVision" was installed behind the north end zone bleachers. That board was replaced by a massive structure prior to the 2013 season.

The south end zone construction project eliminated the old wooden bleachers in that area. But the north end zone bleachers were expanded down to the field, adding close to 600 new, permanent seats to make the north end zone look similar to the new south end zone. This is where The Marching Virginians – one of Tech's two marching bands – sit. These moves cut the capacity to 53,662.

Prior to the 2000 season, approximately 3,000 permanent bleacher seats were added in the north end zone, and, prior to the 1999 season, 2,100 permanent seats were added in the same end zone. In 2003, permacaps were installed over all the wooden seats to enhance fan comfort.

In the 2013-14 academic year, a distributive antennae system (DAS) was erected behind the east stands as part of a campus-wide upgrade of cellular phone service. It increases cell phone capacity across campus and particularly on game days when nearly 60,000 people — many with smart phones — enter the stadium.

50YEARS OF LANE

On Oct. 2, 1965, Virginia Tech played the first varsity football game in Lane Stadium, a 9-7 win over William & Mary. While it doesn't look quite the same as it did half a century ago, Lane Stadium will play host to the Hokies and William & Mary on Aug. 30 of this year as Tech will open its 50th season in the legendary stadium.

Ironically, the first game ever in Lane Stadium was a freshman game against Maryland on Sept. 24 that featured then-freshman Frank Beamer. He'll lead the Hokies out of that famous tunnel again this year as the Hokies open up the 50th season of play inside Lane Stadium.

Throughout the season, the athletics department will be honoring the great moments and players who have made Lane Stadium special over the past 50 years.

THEN AND NOW Year 2014 1965 Capacity 35,050 65,632 Timothy D. Sands VT President T. Marshall Hahn, Jr. VT Athletic Director Frank Moseley Whit Babcock **Head Coach** Jerry Claiborne Frank Beamer Conference Independent **Atlantic Coast** LANE STADIUM

VISIT WWW.HOKIESPORTS.COM/FACILITIES TO SEE ALL OF VIRGINIA TECH'S ATHLETIC FACILITIES

LANE STADIUM RECORDS

TOP PERFORMANCES (1965-2013)

Best Record: 7-0, 1996 **Worst Record:** 0-3-1, 1969

Most Points Scored: Tech - 77 vs. Akron, 1995; Opponent - 49, Houston, 1974

Highest Combined Score: 104 pts., 77-27 win against Akron, 1995 **Lowest Combined Score**: 3 pts., 3-0 win against Villanova, 1967

Longest Run from Scrimmage: Tech – 86 yds., tb J.C. Coleman vs. Duke, 2012;

Opponent - 89 yds., rb Wes McFadden of Clemson, 1987

Longest Pass Completion:

Tech – 91 yds., qb Steve Casey to wb Sidney Snell vs. VMI, 1979;

Opponent – 97 yards, qb Tim Hasselbeck to wr Dedrick Dewalt, Boston College, 1999

 $\textbf{Longest Interception Return:} \ \mathsf{Tech-98} \ \mathsf{yds., ilb} \ \mathsf{Jamel Smith} \ \mathsf{vs.} \ \mathsf{Rutgers, 1998;}$

Opponent - 99 yds., db Marcus Mauney of West Virginia, 1974

Longest Kickoff Return: Tech – 99 yds., Eddie Hunter vs. South Carolina, 1986;

Opponent - 100 yds., Jimmy Stewart of Tulsa, 1976

Longest Punt Return: Tech – 95 yds., Frank Loria vs. Miami (Fla.), 1967;

Opponent – 88 yds., Larry Carter of Kentucky, 1978

Longest Field Goal: Tech - 61 yds., Wayne Latimer vs. Florida State, 1975;

Opponent - 56 yds., Kenny Stadlin of Virginia, 1984

Most Yards Rushing by an Individual: Tech – 253, Darren Evans vs. Maryland, 2008; Opponent – 241, Josh Harris of Wake Forest, 2010

Most Yards Rushing by a Team: Tech - 467, vs. William & Mary, 1985;

Opponent - 441, Kentucky, 1974

Fewest Yards Rushing by a Team: Tech - minus 1, vs. Syracuse, 1987;

Opponent – minus 28, Arkansas St., 1997

Most Yards Passing by an Individual: Tech – 527, Don Strock vs. Houston, 1972;

Opponent - 498, Scott Milanovich of Maryland, 1993

Most Yards Passing by a Team: Tech – 527, vs. Houston, 1972;

Opponent - 498, Maryland, 1993

Fewest Yards Passing by a Team: Tech – 11, vs. Richmond, 1975;

Opponent - 15, Kentucky, 1974

Most Passing Attempts by an Individual: Tech – 53, Sean Glennon vs. Georgia Tech, 2006

and Don Strock vs. Houston, 1972;

Opponent - 54, Dean May of Louisville, 1983

Most Passing Attempts by a Team: Tech – 54, vs. Georgia Tech, 2006;

 $Opponent\,\hbox{--}\,57, Appalachian State, 1982 and Maryland, 1993$

Most Pass Completions by an Individual: Tech – 34, Don Strock vs. Houston, 1972;

Opponent – 31, Byron Leftwich of Marshall, 2002

 $\textbf{Most Pass Completions by a Team:} \ \mathsf{Tech-34, vs.} \ \mathsf{Houston, 1972;}$

Opponent – 36, Marshall, 2002

Most Pass Receptions by an Individual: Tech – 13, Nick Cullen vs. Southern Miss, 1990; Opponent – 13, Ron Sellers of Florida State, 1966 and Andre Callender of Boston College, 2007

Most Yards on Pass Receptions by an Individual:

Tech – 194, Antonio Freeman vs. Temple, 1993;

Opponent – 180, Herman Moore of Virginia, 1990

Most Total Offense by an Individual: Tech – 516 yds., Don Strock vs. Houston, 1972;

Opponent – 516 yds., Scott Milanovich of Maryland, 1993

Most Total Offense by a Team: Tech - 641 yds., vs. Maryland, 1993;

Opponent – 649 yds., Maryland, 1993

Most Combined Total Offense: 1,290 yds., Tech (641 yds.) vs. Maryland (649 yds.), 1993 Most Touchdowns by a Team: Tech – 11, vs. Akron, 1995; Opponent – 7, Houston, 1974

Most Points Scored by an Individual:

Tech – 26, fb George Constantinides vs. Richmond, 1967;

Opponent – 24, rb Mike Dingle of South Carolina, 1990

Most Rushing Touchdowns by an Individual:

 ${\sf Tech-4, five\ times\ (most\ recent:\ tb\ Ryan\ Williams\ vs.\ NC\ State,\ 2009);}$

Opponent – 3, three times (most recent: rb Terrell Willis of Rutgers, 1993)

Most Rushing Touchdowns by a Team:

Tech – 8, vs. Akron, 1995; Opponent – 5, Kentucky, 1974

Most Touchdown Passes by an Individual:

Tech – 4, three times (most recent: Bryan Randall vs. Florida A&M, 2004) Opponent – 4, three times (most recent: John Turman of Pittsburgh, 2000)

Most Touchdown Passes by a Team: Tech – 5, vs. Temple, 1993;

Opponent - 4, five times (most recent: Miami, 2011)

Most Touchdown Receptions by an Individual:

Tech - 3, Antonio Freeman vs. Maryland, 1993;

Opponent – 3, two times (most recent: Larry Fitzgerald of Pittsburgh, 2002)

Most Field Goals Made by an Individual: Tech – 6, Mickey Thomas vs. Vanderbilt, 1989; Opponent – 5, Rafael Garcia of Virginia, 1994

Most Points Kicking by an Individual: Tech – 18, Mickey Thomas vs. Vanderbilt, 1989; Opponent – 18, Rafael Garcia of Virginia, 1994 Most Interceptions by an Individual:

Tech - 3, eight times (most recent: cb Kendall Fuller vs. Duke, 2013);

Opponent – 3, Aaron Beasley of West Virginia, 1994

Most Interceptions by a Team:

Tech – 6, vs. Rutgers, 1998;

Opponent - 5, Virginia, 1992 & 1994

Most Interception Yardage by an Individual:

Tech - 182, fs Ashley Lee vs. Vanderbilt, 1983;

Opponent - 99, db Marcus Mauney of West Virginia, 1974

Most Interception Yardage by a Team:

Tech - 182, vs. Vanderbilt, 1983;

Opponent - 107, by East Carolina, 1991

Most Punts by an Individual:

Tech – 12, two times (most recent: Gene Fisher vs. Miami, 1967);

Opponent – 13, Bill Rudison of Akron, 1989 and Matt Schulte of Ohio, 2007

Most Punt Returns by an Individual:

Tech – 10, two times (most recent: Bo Campbell vs. Akron, 1989);

Opponent – 7, Rahsaan Vanterpool of West Virginia, 1994

Most Punt Returns by a Team:

Tech - 10, two times (most recent: vs. Akron, 1989);

Opponent – 8, Houston, 1974

Most Punt Return Yardage by an Individual:

Tech – 164, Antonio Freeman vs. Pittsburgh, 1994;

Opponent - 127, Larry Carter of Kentucky, 1978

Most Punt Return Yardage by a Team:

Tech - 164, vs. Pittsburgh, 1994;

Opponent - 127, Kentucky, 1978

Most Kickoff Returns by an Individual: Tech – 6, Marcus Mickel vs. Clemson, 1989;

Opponent – 6, four times (most recent: Tyrone Walker of Western Michigan, 2004)

Most Kickoff Returns by a Team: Tech – 8, vs. Houston, 1974 and vs. Virginia, 1994; Opponent – 9, George Washington, 1966 and Maryland, 1993

Opponent – 9, George Washington, 1966 and Maryland, 19

Most Kickoff Return Yardage by an Individual:

Tech - 214, Marcus Mickel vs. Clemson, 1989;

Opponent – 142, Phil Mosser of William & Mary, 1971

Most Kickoff Return Yardage by a Team: Tech – 245, vs. South Carolina, 1973;

Opponent – 189, Rutgers, 1993

Most First Downs: Tech – 35, vs. Wake Forest, 2010; Opponent – 34, William & Mary, 1971

Fewest First Downs: Tech – 3, vs. Miami (Fla.), 1967;

Opponent – 5, Virginia, 2006 and Ohio, 2007

Most Fumbles: Tech – 11, vs. Tulsa, 1976; Opponent – 8, Richmond, 1975

Most Fumbles Lost: Tech – 5 vs. Tulsa, 1976;

Opponent – 5, two times (most recent: Clemson, 1985) Most Combined Fumbles: 17, Tech (11) vs. Tulsa (6), 1976

Most Combined Fumbles Lost: 10, Tech (5) vs. Tulsa (5), 1976

Most Yards Penalized: Tech – 163 vs. Wake Forest, 1983;

Opponent – 160, Miami (Fla.), 1992

Largest Crowd: 66,233, 40 times (most recent: vs. North Carolina, 2011)†

Smallest Crowd: 10,000, vs. VMI, 1977

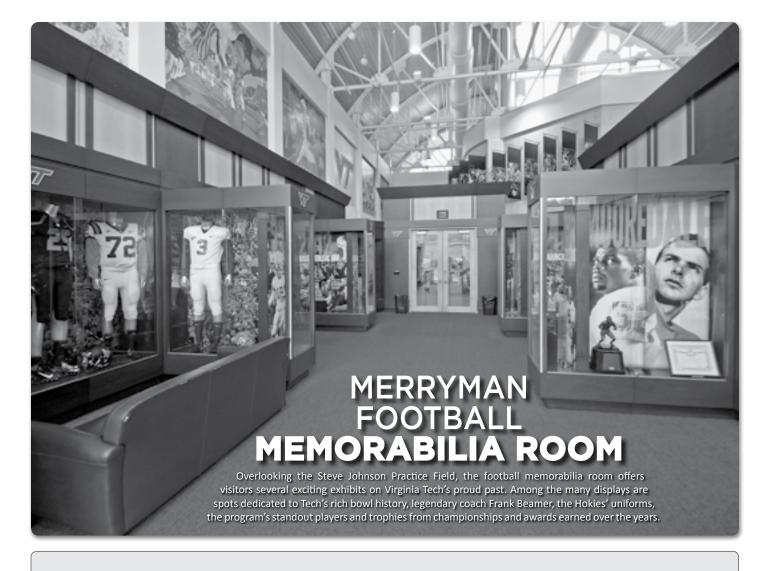
†capacity of Lane Stadium was reduced to 65,632 in 2012

HALL OF FAME MUSEUM

Since the start of the 2008 football season, fans have had the opportunity to visit Virginia Tech's Hall of Fame museum located on the west side of the football stadium. Covering two stories, the museum features all Hokie sports with galleries, display cases and interactive screens. Individual athletes honored include All-Americans,



Academic All-Americans and Tech's Hall of Fame members. Fans can review the history of Tech athletics through a photo timeline. The museum is open to the public Monday through Friday between 9 a.m., and 3 p.m. It is closed on weekends and on game days.



PRIDE AND JOY OF VIRGINIA TECH FOOTBALL

Special teams are an integral part of Hokie football and one of the units is called "Pride and Joy." These NFL players and Tech support staff are also a source of pride and joy due to their commitment to Virginia Tech on and off the field. Virginia Tech has a prominent display in the Hall of Legends in the Merryman Athletic Center to honor such former players.

John Engelberger was a dominating defensive end who went from walk-on, to four-year starter at Tech, to second-round NFL Draft pick, earning All-America honors and his college degree along the way.

Waddey Harvey was a standout who started three seasons at defensive tackle and won the coveted Williams Award for leadership and character before joining the Buffalo Bills. Frank and Cheryl Beamer sponsored Harvey for recognition on the Pride and Joy display.

Before starting an NFL career, Jim Pyne, a powerful center in the early 1990s, started 41 games and allowed just one sack in over 2,700 snaps on his way to becoming the Hokies' first unanimous All-American.

Michael Vick was an electrifying quarterback who made a lasting impact on college football

while helping Virginia Tech to a national championship game and back-to-back 11-1 seasons before becoming the top NFL Draft pick in 2001.

A two-time All-American, Cornell Brown became the first Virginia Tech football player to gain consensus All-America honors as a junior when he was named to five first teams in 1995. He was selected National Defensive Player of the Year by Football News in 1995.

Lester Karlin is a veteran member of the Virginia Tech staff who made his first contribution to Hokie athletics as a student assistant in the football equipment room from 1971-73 and then as the equipment manager from 1978 until retiring in 2014.

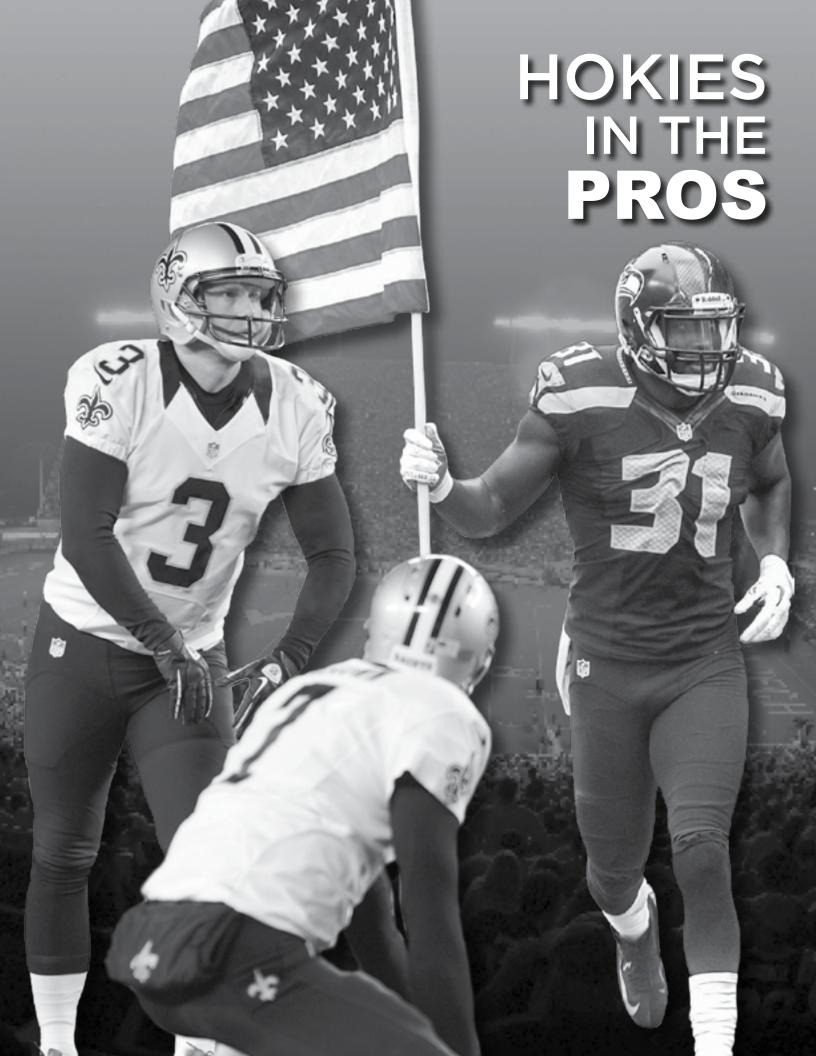
Pierson Prioleau saw action on more than 2,000 plays at rover and on special teams, while starting 36 consecutive games for the Hokies from 1995 through 1998. After helping Tech to two bowl championships, Prioleau began a productive NFL career that included a Super Bowl title with New Orleans in 2010.

Mickey Fitzgerald was a bruising tight end and fullback at Virginia Tech in the late 1970s who earned the nickname "The Incredible Hulk" with his physical style of play. In 1977, Fitzgerald became the first Tech back of the modern era to rush for over 100 yards in each of his first four starts as a running back.

Shayne Graham is a local product out of Dublin, Va., who earned All-BIG EAST honors as a place-kicker. He helped lead the Hokies to the 1999 National Championship game, kicking a game-winner as time expired to beat West Virginia and keep the perfect season alive. He has gone on to become one of the most accurate kickers in NFL history.

Nick Cullen played in 35 games as a wide receiver over a four-year career from 1987-1990 for the Hokies. In his senior season, he flourished, catching 37 passes for 568 yards and three touchdowns, including 13 passes in a single game against Southern Miss, which still stands as a school record for most receptions in a single game.

Steve Johnson is a long-time contributor to the Tech program and has the practice fields named in his honor. The tight end had eight touchdown catches in his Tech career and played two seasons in the NFL with the New England Patriots.





James Anderson



Nick Becton



Jarrett Boykin



Duane Brown



Rashad Carmichael

HOKIES IN THE **PROS**

These former Hokies either are/were members of a National Football League team or a United States Football League team, appearing in at least one game, or dressing on the active roster for a majority of the year, with the listed squad: (The players in **bold** and pictured were active as of June 4, 2014)

Xavier Adibi	Tennessee Titans
	Minnesota Vikings
	Houston Texans

James Anderson New England Patriots
Chicago Bears
Carolina Panthers
Antonio Banks Minnesota Vikings
Ken Barefoot Washington Redskins
Chad BeasleyCleveland Browns

Tom Beasley\	Washington Redskins
	Pittsburgh Steelers

Nick Becton San Diego Chargers
Cory Bird Indianapolis Colts
Andy Bowling Atlanta Falcons

•	•
Gene Breen	Los Angeles Rams
	Green Bay Packers
	Pittsburgh Steelers

Jarrett Boykin Green Bay Packers

Duane Brown
Ken BrownDenver Broncos
Robert Brown Green Bay Packers
Roger Brown New England Patriots New York Giants

Phil Bryant	Philadelphia Eagles
	Buffalo Bills
	Kansas City Chiefs

John Burke	San Diego Chargers
	New York Jets
	New England Patriots

Rashad Carmichael	Philadelphia Eagles
	Houston Texans

Keion Carpenter	. Atlanta Falcons
	Buffalo Bills

Kam Chancellor	Seattle Seahawks
Al Chamblee	Tampa Bay Buccaneers

Ike Charlton	New York Giants
	Jacksonville Jaguars
	Seattle Seahawks

Eugene Chung	Indianapolis Colts
	Jacksonville Jaguars
	New England Patriots

David Clowney	Carolina Panthers
	New York Jets

Danny CoalePittsburg	gh Steelers
Billy Conaty Dalla	is Cowboys Buffalo Bills
John Cowne	n Redskins
Ray Crittenden San Dieg New Engla	



Carroll Dale Minnesota Vikings

lls
ts
าร

Anthony Davis	St. Louis Rams
	Tampa Bay Buccaneers

Jim Davis	Jacksonville Jaguars
Gennaro DiNapoli	Dallas Cowboys Tennessee Titans

Oakland Raiders

Tyronne Drakeford .	Washington Redskins
	New Orleans Saints
	San Francisco 49ers

Jim Druckenmiller	San Francisco 49ers
Doug Easlick	Miami Dolphins

Tariq Edwards	Miami Dolphins
Bill Ellenbogen	New York Giants

Bill Elleribogeri	New fork Glants
Chris Ellis	Buffalo Bills

John Engelberger	Denver Broncos
0 0	San Francisco 49ers

Darren Evans	Tennessee Titans
	Indianapolis Colts

Antone Exum	. Minnesota Vikings
-------------	---------------------

Mike Faulkner New York Jets	

Mickey Fitzgerald	New York Giants
	Atlanta Falcons





Kam Chancellor



Danny Coale



Tariq Edwards



Antone Exum

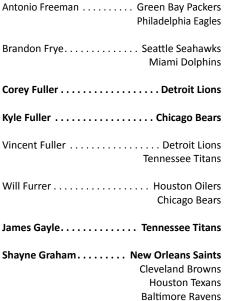


Brandon Flowers





Corey Fuller



John GranbyDenver Broncos

Torrian Gray..... Minnesota Vikings

Eric Green Arizona Cardinals

Cody GrimmTampa Bay Buccaneers

Jake Grove Miami Dolphins

Jay Hagood New York Jets

DeAngelo Hall Washington Redskins

Ricky Hall Denver Broncos

Justin Hamilton Washington Redskins

Billy Hardee Baltimore Stars

Justin Harper..... Baltimore Ravens Victor "Macho" Harris . . . Washington Redskins

Waddey Harvey..... Buffalo Bills

Michael Hawkes Carolina Panthers

Vaughn Hebron Denver Broncos

Derrick Hopkins..... Baltimore Ravens

Jayron Hosley New York Giants

Miami Dolphins **New England Patriots New York Giants** Cincinnati Bengals Carolina Panthers

Buffalo Bills

Oakland Raiders

Oakland Raiders Atlanta Falcons

Kansas City Chiefs

Cleveland Browns

Philadelphia Eagles

Philadelphia Eagles

New York Jets **Denver Broncos**





James Gayle



Shayne Graham



DeAngelo Hall

Eddie Hunter
Waverly Jackson Indianapolis Colts
Bryan Jennings San Diego Chargers
Mike Johnson Detroit Lions Cleveland Browns Baltimore Stars
Steve Johnson New England Patriots
Jock Jones Phoenix Cardinals Cleveland Browns
Joe Jones Indianapolis Colts
Kevin Jones Chicago Bears Detroit Lions
Victor Jones Detroit Lions Tampa Bay Buccaneers
Dave KadelaCarolina Panthers Atlanta Falcons
Jeff King Arizona Cardinals Carolina Panthers
Matt Lehr
Jonathan Lewis Jacksonville Jaguars Arizona Cardinals
Kenny Lewis New York Jets
Kevin McCadam Carolina Panthers Atlanta Falcons
Doug McDougaldNew England Patriots
Anthony Midget Tampa Bay Buccaneers
Andrew Miller Tampa Bay Buccaneers
Will Montgomery Washington Redskins New York Jets Carolina Panthers
Davon MorganPhiladelphia Eagles
Joshua Morgan Chicago Bears Washington Redskins San Francisco 49ers
Corey Moore Miami Dolphins Buffalo Bills
Buzz Nutter Baltimore Colts Pittsburgh Steelers
Don Oakes Boston (N.E.) Patriots Philadelphia Eagles
Ken Oxendine Atlanta Falcons

Tony Paige Miami Dolphins

Detroit Lions

New York Jets



Derrick Hopkins



Jayron Hosley



Andrew Miller



Davon Morgan



Joshua Morgan

Vinston Painter



Eddie Royal



Darryl Tapp



Tyrod Taylor



Logan Thomas

HOKIES IN THE **PROS**


	IIL PROS
Vinston Painter Denver Broncos	Bryan Still Atlanta Falcons San Diego Chargers
Jesse Penn Dallas Cowboys	-
Willie PileDallas Cowboys Kansas City Chiefs	Shyrone StithIndianapolis Colts Jacksonville Jaguars
Carlton Powell Atlanta Falcons	Don Strock
George PreasBaltimore Colts	Lee SuggsMiami Dolphins
Pierson Prioleau New Orleans Saints Jacksonville Jaguars	Cleveland Browns
Washington Redskins Buffalo Bills San Francisco 49ers	Darryl Tapp Detroit Lions Washington Redskins Philadelphia Eagles
David PughIndianapolis Colts	Seattle Seahawks
	Ben Taylor Green Bay Packers
Jim Pyne	Cleveland Browns
Tampa Bay Buccaneers	Tyrod Taylor Baltimore Ravens
Rick Razzano	Logan Thomas Arizona Cardinals
Bill Renner Green Bay Packers	Jack Tyler Minnesota Vikings
Jimmy Richards New York Jets	Mark Udinski Pittsburgh Maulers
George Roberts Atlanta Falcons San Diego Chargers	Dwight Vick Baltimore Ravens
Miami Dolphins	Marcus VickMiami Dolphins
Aaron Rouse New York Giants Green Bay Packers	Michael Vick New York Jets Philadelphia Eagles
Eddie RoyalSan Diego Chargers Denver Broncos	Atlanta Falcons Ed Wang Oakland Raiders
Damien Russell San Francisco 49ers	Buffalo Bills
Ricky Scales Houston Oilers	T.J. Washington Carolina Panthers
Shawn Scales Pittsburgh Steelers San Francisco 49ers	Todd Washington
Bob Schweickert New York Jets	Ronyell Whitaker Minnesota Vikings
Mike Shaw Pittsburgh Maulers	Tampa Bay Buccaneers
Dave Smigelsky Washington Redskins Atlanta Falcons	Eddie Whitley Arizona Cardinals
Andre SmithCleveland Browns Dallas Cowboys	Garnell Wilds
Chicago Bears	Ernest Wilford Jacksonville Jaguars
Bruce Smith Washington Redskins Buffalo Bills	Miami Dolphins
Derek SmithWashington Redskins	Jimmy Williams Atlanta Falcons
Gary SmithCincinnati Bengals	Ryan Williams

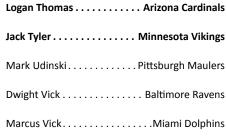
Nick Sorensen Cleveland Browns

Jacksonville Jaguars

St. Louis Rams

Bryan Still Atlanta Falcons San Diego Chargers
Shyrone StithIndianapolis Colts Jacksonville Jaguars
Don StrockCleveland Browns Miami Dolphins
Lee Suggs
Darryl Tapp Detroit Lions
Washington Redskins
Philadelphia Eagles
Seattle Seahawks





Ü	Buffalo Bills		
T.I. Washington	Carolina Banthor		

Garnell Wilds	Carolina Panthers
	Washington Redskins

David Wilson New York Giants

Jason Worilds Pittsburgh Steelers



Jack Tyler



Michael Vick



Eddie Whitley



Ryan Williams



David Wilson



HOKIES IN THE NFL DRAFT

Year 1937	Player Herman "Foots" Dickerson	Pos.	Round 7	Pick 3	Overall 63	Team Chicago Cardinals
1944	John Maskas	T	14	11	142	Boston *
1948	Frank Ballard	G	15		95	Buffalo (AAFC)
1951	Sterling Wingo	В	28	9	337	L.A. Rams
1953 1954	Madison "Buzz" Nutter Tom Hughes	C T	12 25	3 11	136 300	Washington Cleveland
1954	George Preas	G	25 5	2	500 51	Baltimore
1955	Johnny Dean	В	7	9	82	San Francisco
1955	Howie Wright	В	21	1	242	Chicago Cardinals
1955	Jim Locke	T	27	2	315	Baltimore
1955	Tom Petty	Ε	30	2	351	Washington
1957 1957	Bob Wolfenden Hilmer Olson	B C	13 16	2 10	147 191	L.A. Rams Detroit
1957	Tom Dalzell	T	22	11	264	Chicago Bears
1958	Russ Moon	T	24	4	281	Chicago Bears
1959	Jim Burks	Т	26	2	302	Philadelphia
1960	Carroll Dale	Ε	8	2	26	L.A. Rams #
1961	Don Oakes	Т	3	14	42	Philadelphia ‡
1961	Mike Zeno	G	16	4	214	L.A. Rams @
1961 1963	Bernie Vishneski Gene Breen	T T	16 15	11 14	221 210	N.Y. Giants Green Bay ^
1964	Jake Adams	Ė	13	9	177	St. Louis §
1965	Bob Schweickert	В	3	1	29	San Francisco †
1965	Sonny Utz	FB	6	5	75	Dallas ‡‡
1967	Andy Bowling	LB	4	25	105	St. Louis
1967	Tommy Francisco	НВ	14	6	347	Denver
1967 1968	Donnie Bruce Ken Barefoot	G TE	16 5	16 2	409 113	Oakland Washington
1968	Jim Richards	DB	8	18	210	N.Y. Jets
1969	Jim "Waddey" Harvey	T	8	1	183	Buffalo
1969	Rick Piland	G	13	24	335	Kansas City
1970	Ken Edwards	RB	6	4	134	Buffalo
1971	Jack Simcsak	Р	17	9	425	Denver
1973	Don Strock	QB	5	7	111	Miami
1975 1975	Ricky Scales Ken Lambert	WR DB	13 16	15 12	327 402	Houston Houston
1976	Phil Rogers	RB	7	21	203	St. Louis
1977	Tom Beasley	DT	3	4	60	Pittsburgh
1980	Doug McDougald	DE	5	14	124	New England
1980	Kenny Lewis	RB	5	15	125	Oakland
1982	Robert Brown	LB	4	15	98	Green Bay
1984 1984	Mike Johnson Tony Paige	LB FB	1 6	s 9	upplemental 149	Cleveland N.Y. Jets
1985	Bruce Smith	DE	1	1	1	Buffalo
1985	Jesse Penn	LB	2	16	44	Dallas
1985	Ashley Lee	DB	8	5	201	Atlanta
1985	Joe Jones	TE	10	18	270	Dallas
1985	Al Young ††	DB	11	19	299	N.Y. Giants
1987 1987	Eddie Hunter Curtis Taliaferro	RB LB	8	1 13	196 208	N.Y. Jets Atlanta
1988	Steve Johnson	TE	6	17	154	New England
1988	Carter Wiley	DB	12	1	306	Atlanta
1988	Victor Jones	LB	12	5	310	Tampa Bay
1990	Jock Jones	LB	8	19	212	Cleveland
1990	Roger Brown	DB	8	22	215	Green Bay
1991	Al Chamblee	LB	12	8	314	Tampa Bay
1992 1992	Eugene Chung Will Furrer	OT QB	1	13 23	13 107	New England Chicago
1992	Damien Russell	DB	6	11	151	San Francisco
1992	William Boatwright	G	7	19	187	Philadelphia
1992	John Granby	DB	12	26	334	Denver
1994	Tyronne Drakeford	CB	2	33	62	San Francisco
1994	John Burke	TE	4	18	121	New England
1994 1995	Jim Pyne Antonio Freeman	C WR	7	6 26	200 90	Tampa Bay Green Bay
1995	Ken Brown	LB	4	26	124	Denver
1996	Bryan Still	WR	2	11	41	San Diego
1996	J.C. Price	DT	3	27	88	Carolina
1997	Jim Druckenmiller	QB	1	26	26	San Francisco
1997	Torrian Gray	S	2	19	49	Minnesota
1997	Antonio Banks	CB	4	17	113	Minnesota
1997	Cornell Brown	DE C	6 4	31	194 104	Baltimore
1998 1998	Todd Washington Gennaro DiNapoli	G	4	12 17	104 109	Tampa Bay Oakland
1998	Ken Oxendine	FB	7	12	201	Atlanta
1998	Marcus Parker	RB	7	13	202	Cincinnati

Year	Player	Pos.	Round	Pick	Overall	Team
1999	Pierson Prioleau	S	4	15	110	San Francisco
1999	Derek Smith	OT	5	32	165	Washington
2000	John Engelberger	DT	2	4	35	San Francisco
2000	Ike Charlton	CB	2	21	52	Seattle
2000	Corey Moore	LB	3	27	89	Buffalo
2000	Anthony Midget	CB	5	5	134	Atlanta
2000	Shyrone Stith	RB	7	37	243	Jacksonville
2001	Michael Vick	QB	1	1	1	Atlanta
2001	Cory Bird	S	3	29	91	Indianapolis
2001	Matt Lehr	OG	5	6	137	Dallas
2002	André Davis	WR	2	15	47	Cleveland
2002 2002	Ben Taylor Kevin McCadam	LB SS	4 5	13 13	111 148	Cleveland Atlanta
2002	David Pugh	DT	6	10	182	Indianapolis
2002	Bob Slowikowski	TE	6	39	211	Dallas
2002	Chad Beasley	DT	7	7	218	Minnesota
2002	Derrius Monroe	DE	7	13	224	New Orleans
2002	Jarrett Ferguson	FB	7	40	251	Buffalo
2003	Lee Suggs	RB	4	18	115	Cleveland
2003	Willie Pile	FS	7	38	252	Kansas City
2004	DeAngelo Hall	DB	1	8	8	Atlanta
2004	Kevin Jones	RB	1	30	30	Detroit
2004	Jake Grove	С	2	13	45	Oakland
2004	Ernest Wilford	WR	4	24	120	Jacksonville
2004	Nathaniel Adibi	DE	5	13	145	Pittsburgh
2005	Eric Green	DB	3	11	75	Arizona
2005	Vincent Fuller	S	4	7	108	Tennessee
2005	Jon Dunn	OT	6	7	217	Cleveland
2006	Jimmy Williams	DB	2	5	37	Atlanta
2006	Darryl Tapp	DE	2	31	63	Seattle
2006	James Anderson	LB	3	24	88	Carolina
2006	Jeff King	TE	5	23	155	Carolina
2006	Jonathan Lewis	DT	6	8	177	Arizona
2006	Justin Hamilton	DB	7	14	222	Cleveland
2006	Jimmy Martin	OT	7	19	227	San Diego
2006 2006	Will Montgomery	OL RB	7 7	26 32	234 240	Carolina
2006	Cedric Humes Aaron Rouse	S	3	26	240 89	Pittsburgh Green Bay
2007	David Clowney	WR	5	20	157	Green Bay
2007	Brandon Frye	OT	5	26	163	Houston
2008	Duane Brown	OT	1	26	26	Houston
2008	Brandon Flowers	DB	2	4	35	Kansas City
2008	Eddie Royal	WR	2	11	42	Denver
2008	Chris Ellis	DE	3	9	72	Buffalo
2008	Xavier Adibi	LB	4	19	118	Houston
2008	Carlton Powell	DT	5	13	148	Denver
2008	Josh Morgan	WR	6	8	174	San Francisco
2008	Justin Harper	WR	7	8	215	Baltimore
2009	Victor "Macho" Harris	DB	5	21	157	Philadelphia
2010	Jason Worilds	DE	2	20	52	Pittsburgh
2010	Kam Chancellor	FS	5	2	133	Seattle
2010	Ed Wang	OT	5	9	140	Buffalo
2010	Brent Bowden	Р	6	3	172	Tampa Bay
2010	Cody Grimm	LB	7	4	211	Tampa Bay
2011	Ryan Williams	RB	2	6	38	Arizona
2011	Rashad Carmichael	CB	4	30	127	Houston
2011	Tyrod Taylor	QB	6	15	180	Baltimore
2012	David Wilson	RB	1	32	32	N.Y. Giants
2012	Jayron Hosley	CB	3	31	94	N.Y. Giants
2012	Danny Coale	WR	5	17	152	Dallas
2013	Corey Fuller Vinston Painter	WR OT	6 6	3	171 173	Detroit
2013 2014	Kyle Fuller	CB	1	5 1	1/3	Denver Chicago
2014	Logan Thomas	QB	4	20	120	Arizona
2014	Antone Exum	S	6	6	182	Minnesota
	kas was also drafted by t					

^{*} Maskas was also drafted by the Buffalo franchise of the All-America Football Conference (AAFC) in the 10th round with the 74th overall pick in 1947.

[#] Dale was also drafted by the Minneapolis franchise of the AFL in 1960.

[‡] Oakes was also drafted by the Boston franchise of the AFL in the 21st round of the 1961 draft.

[@] Zeno was also drafted by the Boston franchise of the AFL in the fourth round of the 1961 draft.

 $^{^{\}text{$\Lambda$}} \ \, \textit{Breen was also drafted by the San Diego franchise of the AFL in the 16th round of the 1963 draft.}$

[§] Adams was also drafted by the Kansas City franchise of the AFL in the 12th round of the 1964 draft.

Adums was also drafted by the New York Jets of the AFL in the fourth round of the 1965 draft.

^{##} Utz was also drafted by the New York Jets of the AFL in the 13th round of the 1965 draft.

^{††} Young only played basketball at Virginia Tech.

SUPER BOWL AND **PRO BOWL HOKIES**

TECH PLAYERS	IN THE SUPER BO	WL	HOKIES IN 1	THE PR	O BOWL	
Game	Player, Pos.	Team	Name	Pos.	Team	Year
Super Bowl I (1)	Carroll Dale, WR	Green Bay Packers *	Duane Brown	OT	Houston	2012
Super Bowl II (2)	Carroll Dale, WR	Green Bay Packers *		OT	Houston	2013
Super Bowl III (3)	Jim Richards, S	New York Jets *	Kam Chancellor	S	Seattle	2011
Super Bowl VIII (8)	Carroll Dale, WR	Minnesota Vikings		S	Seattle	2013
Super Bowl XIII (13)	Tom Beasley, DT	Pittsburgh Steelers *	Carroll Dale	WR	Green Bay	1969
Super Bowl XIV (14)	Tom Beasley, DT	Pittsburgh Steelers *			Green Bay	1970
Super Bowl XVI (16)	Rick Razzano, LB	Cincinnati Bengals			Green Bay	1971
Super Bowl XVII (17)	Don Strock, QB	Miami Dolphins	Brandon Flowers	CB	Kansas City	2013
Super Bowl XIX (19)	Don Strock, QB	Miami Dolphins	Antonio Freeman	WR	Green Bay	1999
Super Bowl XXV (25)	Roger Brown, CB	New York Giants *	Shayne Graham	PK	Cincinnati	2005
	Bruce Smith, DE	Buffalo Bills	DeAngelo Hall	CB	Atlanta	2005
Super Bowl XXVI (26)	Bruce Smith, DE	Buffalo Bills			Atlanta	2006
Super Bowl XXVII (27)	Bruce Smith, DE	Buffalo Bills			Washington	2010
Super Bowl XXVIII (28)	Bruce Smith, DE	Buffalo Bills	Mike Johnson	LB	Cleveland	1991
Super Bowl XXIX (29)	Tyronne Drakeford, CB	San Francisco 49ers *	Buzz Nutter	С	Pittsburgh	1963
Super Bowl XXXI (31)	John Burke, TE	New England Patriots	Don Oakes	T	Boston	1968
	Antonio Freeman, WR	Green Bay Packers *	Bruce Smith	DE	Buffalo	1988
Super Bowl XXXII (32)	Antonio Freeman, WR	Green Bay Packers *			Buffalo	1989
	Vaughn Hebron, RB	Denver Broncos *			Buffalo	1990
Super Bowl XXXIII (33)	Vaughn Hebron, RB	Denver Broncos *			Buffalo	1991
	Ken Oxendine, RB	Atlanta Falcons			Buffalo	1993
Super Bowl XXXV (35)	Cornell Brown, LB	Baltimore Ravens *			Buffalo	1994
Super Bowl XXXVI (36)	Nick Sorensen, S	St. Louis Rams			Buffalo	1995
Super Bowl XXXVII (37)	Todd Washington, OL	Tampa Bay Buccaneers*			Buffalo	1996
Super Bowl XLIII (43)	Eric Green, CB	Arizona Cardinals (IA)			Buffalo	1997
Super Bowl XLIV (44)	Pierson Prioleau, S	New Orleans Saints *			Buffalo	1998
Super Bowl XLV (45)	Chris Ellis, DE	Pittsburgh Steelers (IA)			Buffalo	1999
	Jason Worilds, OLB	Pittsburgh Steelers (IA)	Michael Vick	QB	Atlanta	2002*
Super Bowl VLVII (47)	Tyrod Taylor, QB	Baltimore Ravens *			Atlanta	2004
Super Bowl XLVIII (48)	Kam Chancellor, S	Seattle Seahawks*			Atlanta	2005
	Vinston Painter, OT	Denver Broncos (IA)			Philadelphia	2010

(IA) - inactive for the game

^{*} was voted to the Pro Bowl, but did not participate due to injury.





Duane Brown

^{* -} Super Bowl champion





Mailing:

P.O. Drawer ACC

Greensboro, NC 27417-6724

Shipping:

4512 Weybridge Lane Greensboro, NC 27407 Administrative

Phone: (336) 854-8787 Fax: (336) 316-6097

Communications and Advanced Media

ACC DIVISIONS

ATLANTIC

Boston College

Clemson

Florida State

Louisville

NC State

Svracuse

Wake Forest

COASTAL

Duke

Georgia Tech

Miami

North Carolina

Pittsburgh

Virginia

Virginia Tech

Phone: (336) 851-6062 Fax: (336) 854-8797

DIRECTORY

Commissioner - John D. Swofford

Executive Assistant to the Commissioner - Cecelia DiAmico

Senior Associate Commissioners

Paul Brazeau - Men's Basketball Operations

Jeff Elliott - Finance & Administration

Nora Lynn Finch - Women's Basketball Operations

Brad Hostetter - Compliance & Governance, Human Relations

Tim Lynde - Brand Marketing

Kris Pierce - Championships & Senior Woman Administrator

Michael Strickland - Football Operations

Amy Yakola - Communications & Public Relations

Associate Commissioners

Mike Finn - Football Communications

Brian Morrison - Men's Basketball Communications

Assistant Commissioners

Matt Burgemeister - Compliance & Governance

Lee Butler - Championships

Scott McBurney - Advanced Media

Ben Tario - Football, Multimedia & Legal Affairs

Coordinators of Officials

John Clougherty - Men's Basketball

Charlene Curtis - Women's Basketball

Doug Rhoads - Football

Directors

Shamaree Brown - Student-Athlete Programs &

Compliance

Alyssa Francona - Football Operations

Brad Hecker - Women's Basketball Operations

Lynne Herndon - Business Operations

Mary Beth Koetters - Men's Basketball Operations

Donald Moore - Championships

Christina Tracey - Information Systems

Associate Directors

Steve Phillips - Communications

Amy Ufnowski - Communications

Steve "Slim" Vollinger - Advanced Media

Assistant Directors

Ashley Champigny - Championships

Alyssa Duke - Women's Basketball

George Lane - Communications

Ken Marra - Marketing

Office Coordinator & Desktop Publishing

Emily Watkins

Website Coordinator

Heather Hirschman

Coordinators

Susan Anthony - Finance & Administration

Jennie Barrett - Championships

Tracey Haith - Student-Athlete Programs, Compliance & Governance, Human

Resources

Marianne Schroer - Communications & Public Relations

Assistant Coordinator

Eden Cassidy - Men's Basketball Operations & Officiating

HOKIE FOOTBALL IN THE ACC

2004: 10-3, 7-1 ACC

(ACC Champions; Beamer COY)

First Team

Brandon Pace, PK

Bryan Randall, QB

(POY; Offensive POY)

Darryl Tapp, DE

Jimmy Williams, DB

Second Team

Jim Davis, DT

Jon Dunn, OT

Jeff King, TE

Honorable Mention

Vincent Fuller, DB

Jonathan Lewis, DT

Jimmy Martin, OT

Will Montgomery, C.

2005: 11-2, 7-1 ACC

(Coastal Division Champions;

Beamer COY)

Will Montgomery, C

Jason Murphy, OG

Darryl Tapp, DE

Marcus Vick, QB Jimmy Williams, DB

Second Team

Vince Hall IB

Jeff King, TE

Jonathan Lewis, DT

Jimmy Martin, OT

Honorable Mention Brandon Pace, PK

2006: 10-3, 6-2 ACC

First Team

Brandon Flowers, DB

Vince Hall, LB Branden Ore, TB

Second Team

Xavier Adibi. LB

Duane Brown, OT

Brandon Pace, PK

Eddie Royal, Spec.

2007: 11-3, 7-1 ACC

(ACC Champions)

First Team

Xavier Adibi, LB

Chris Ellis, DE

Victor "Macho" Harris, DB Eddie Royal, Spec.

Second Team

Barry Booker, DT

Duane Brown, OT Brandon Flowers, DB

Honorable Mention

Vince Hall, LB

D.J. Parker, DB

Carlton Powell, DT

2008: 10-4, 5-3 ACC

(ACC Champions) First Team

Victor "Macho" Harris, DB

Second Team

Darren Evans, RB

Sergio Render, OG Orion Martin, DE

Jason Worilds, DE

Honorable Mention Dustin Keys, PK

2009: 10-3, 6-2 ACC

First Team

Ryan Williams, RB (Rookie)

Cody Grimm, LB Matt Waldron, PK

Brent Bowden, P

Second Team

Greg Boone, TE

Ed Wang, OT Sergio Render, OG

Jason Worilds, DE

Kam Chancellor, S

Honorable Mention

Blake DeChristopher, OT Beau Warren, C

Rashad Carmichael, CB

2010: 11-3, 8-0 ACC

(ACC Champions)

First Team

Tyrod Taylor, QB

(Player of the Year,

Offensive Player of the Year)

Chris Hazley, PK

Javron Hosley, CB

Second Team

Blake DeChristopher, OT

Jaymes Brooks, OT

David Wilson, SP

Steven Friday, DE

John Graves, DT

Bruce Tyalor, LB Davon Morgan, S

Brian Saunders, P

Honorable Mention

Beau Warren, C Andre Smith, TE

2011: 11-3, 7-1 ACC (Coastal Division Champions)

Blake DeChristopher, OT (Jacobs Award for

outstanding blocker)

David Wilson, TB (Player of the Year,

Offensive Player of the Year)

Second Team Jaymes Brooks, OG

Logan Thomas, QB

Kyle Fuller, DB Eddie Whitley, DB

Honorable Mention

J.R. Collins, DE

Antone Exum. DB

Cody Journell, PK

Greg Nosal, OG

Bruce Taylor, LB

2012: 7-6, 4-4 ACC ACSMA

Second Team James Gayle, DE

Jack Tyler, LB Antone Exum, CB

Honorable Mention

Kvle Fuller, CB Antoine Honkins DT

Bruce Taylor, LB 2013: 8-5, 5-3 ACC

Second Team Derrick Hopkins, DT

Jack Tyler, LB Kendall Fuller, CB

A.J. Hughes, P Third Team

Luther Maddy, DT

Kvle Fuller, CB Brandon Facvson, CB

Honorable Mention

Andrew Miller, OG David Wang, C

James Gavle, DE Kvshoen Jarrett, S

2014 VIRGINIA TECH FOOTBALL

ACC STANDINGS & HONORS

2013 ALL-ACC FOOTBALL TEAM

As voted by the Atlantic Coast Sports Media Association (ACSMA)

FIRST TEAM

Offense

- QB Jameis Winston, Florida State (191)
- RB Andre Williams, Boston College (195)
- RB Devonta Freeman, Florida State (126)
- WR Sammy Watkins, Clemson (191)
- WR Jamison Crowder, Duke (172)
- WR Rashad Greene, Florida State (126)
- TE Eric Ebron, North Carolina (178)
- T Cameron Erving, Florida State (148)
- T James Hurst, North Carolina (118)
- G Tre' Jackson, Florida State (160)
- G Shaq Mason, Georgia Tech (96)
- C Bryan Stork, Florida State (181)

Defense

- DE Vic Beasley, Clemson (161)
- DE Kareem Martin, North Carolina (159)
- DT Aaron Donald, Pitt (171)
- DT Nikita Whitlock, Wake Forest (156)
- LB Kelby Brown, Duke (146)
- LB Denzel Perryman, Miami (124)
- LB Kevin Pierre-Louis, Boston College (123)
- CB Lamarcus Joyner, Florida State (172)
- CB Ross Cockrell, Duke (145)
- S Anthony Harris, Virginia (142)
- S Jeremy Cash, Duke (129)

Special Teams

- PK Nate Freese, Boston College (124)
- P Pat O'Donnell, Miami (135)
- SP Ryan Switzer, North Carolina (155)

SECOND TEAM

Offense

- QB Tajh Boyd, Clemson (132)
- RB Kevin Parks, Virginia (117)
- RB Duke Johnson, Miami (104)
- WR Michael Campanaro, Wake Forest (102)
- WR Allen Hurns, Miami (102)
- WR Tyler Boyd, Pitt (100)
- TE Nick O'Leary, Florida State (126)
- T Brandon Thomas, Clemson (104)
- T Matt Patchan, Boston College (92)
- G Laken Tomlinson, Duke (90)
- G Brandon Linder, Miami (80)
- C Macky MacPherson, Syracuse (61)

Defense

- DE Jeremiah Attaochu, Georgia Tech (121)
- DE Kenny Anunike, Duke (98)
- DT Timmy Jernigan, Florida State (124)
- DT Derrick Hopkins, Virginia Tech (73)
- LB Telvin Smith, Florida State (105)
- LB Jack Tyler, Virginia Tech (93)
- LB Christian Jones, Florida State (83)
- CB Kendall Fuller, Virginia Tech (91)
- CB Bashaud Breeland, Clemson (69)
- S Terrence Brooks, Florida State (97)
- S Tre Boston, North Carolina (86)

Special Teams

- PK Roberto Aguayo, Florida State (123)
- P A.J. Hughes, Virginia Tech (79)
- SP Jamison Crowder, Duke (80)

THIRD TEAM

Offense

- QB Stephen Morris, Miami (24)
- RB Roderick McDowell, Clemson (85)
- RB Jerome Smith, Syracuse (53)
- WR Devin Street, Pitt (80)
- WR Alex Amidon, Boston College (70)
- WR Kelvin Benjamin, Florida State (68)
- TE Braxton Deaver, Duke (51)
- T Perry Simmons, Duke (80)
- T Morgan Moses, Virginia (76)
- G Tyler Shatley, Clemson (65)
- G Josue Matias, Florida State (57) C - Andy Gallik, Boston College (52)

Defense

- DE Kasim Edebali, Boston College (65)
- DE Mario Edwards Jr., Florida State (56)
- DT Jay Bromley, Syracuse (68)
- DT Luther Maddy, Virginia Tech (56)
- LB Steele Divitto, Boston College (78)
- LB Stephone Anthony, Clemson (73)
- LB Spencer Shuey, Clemson (57)
- CB Kyle Fuller, Virginia Tech (58)
- CB Brandon Facyson, Virginia Tech (53)
- S Durell Eskridge, Syracuse (53)
- S Nate Andrews, Florida State (44)

Special Teams

- PK Chandler Cantnazaro, Clemson (69)
- P Will Monday, Duke (73)
- SP DeVon Edwards, Duke (57)

VIRGINIA TECH HONORABLE MENTIONS (20 or more points)

- OG Andrew Miller, OG, Virginia Tech, (53)
- C David Wang, C, Virginia Tech (21)
- DE James Gayle, DE, Virginia Tech (42)
- S Kyshoen Jarrett, S, Virginia Tech (23)

2013 INDIVIDUAL AWARDS

COACH OF THE YEAR

David Cutcliffe, Duke

ACC PLAYER OF THE YEAR

Jameis Winston, QB, Florida State

ACC OFFENSIVE PLAYER OF THE YEAR

Jameis Winston, QB Florida State

ACC DEFENSIVE PLAYER OF THE YEAR

Aaron Donald, DT, Pitt

ROOKIE OF THE YEAR

Jameis Winston, QB, Florida State

OFFENSIVE ROOKIE OF THE YEAR

Jameis Winston, QB, Florida State

DEFENSIVE ROOKIE OF THE YEAR

Kendall Fuller, CB, Virginia Tech

2013 FINAL STANDINGS **Atlantic Division**

ACC	Overall
8-0	14-0
7-1	11-2
4-4	7-6
4-4	7-6
3-5	7-6
2-6	4-8
0-8	3-9
	8-0 7-1 4-4 4-4 3-5 2-6

Coastal Division		
School	ACC	Overall
Duke	6-2	10-4
Miami	5-3	9-4
Virginia Tech	5-3	8-5
Georgia Tech	5-3	7-6
North Carolina	4-4	7-6
Pitt	3-5	7-6
Virginia	0-8	2-10

2013 ALL-ACC HOKIES As voted by the ACC Coaches

Defensive Rookie of the Year

A.J. Hughes, P

Kendall Fuller, Fr., Virginia Tech

First Team	Third Team
Kyle Fuller, CB	James Gayle, DE
Second Team Andrew Miller, OG	Luther Maddy, DT Kyshoen Jarrett, S
Derrick Hopkins, DT	Honorable Mention
Jack Tyler, LB Kendall Fuller, CB	David Wang, C J.R. Collins, DE

^{*}In 2012, for the first time under the auspices of the ACC, the league's 12 head football coaches voted for an All-ACC football team. Coaches were not allowed to vote for their own players.

hokiesports.com

2014 COMPOSITE **SCHEDULE**

The following list contains schedules of all Virginia Tech opponents, both conference and non-conference. ACC schools Florida State, Clemson, NC State and Louisville are included though Tech does not play those teams during the regular season in 2014.

THURSDAY, AUG. 28

Wake Forest at ULM

SATURDAY, AUG. 30

Boston College at UMass Clemson at Georgia Flon at Duke Oklahoma State vs. Florida State (Dallas) Wofford at Georgia Tech Liberty at North Carolina Georgia Southern at NC State Delaware at Pittsburgh Villanova at Syracuse UCLA at Virginia

William & Mary at Virginia Tech

Ohio State at Navy North Carolina Central at East Carolina Western Michigan at Purdue

MONDAY, SEPT, 1

Miami at Louisville, 8 PM, ESPN

FRIDAY, SEPT. 5

Pittsburgh at Boston College, ESPN/ESPN2

SATURDAY, SEPT. 6

South Carolina State at Clemson Duke at Trov The Citadel at Florida State Georgia Tech at Tulane Murray State at Louisville Florida A&M at Miami San Diego State at North Carolina Old Dominion at NC State Richmond at Virginia Virginia Tech at Ohio State Gardner-Webb at Wake Forest East Carolina at South Carolina William & Mary at Hampton

SATURDAY, SEPT. 13

Southern California at Boston College Kansas at Duke Georgia Southern at Georgia Tech Arkansas State at Miami NC State at South Florida Pittsburgh at Florida International Syracuse at Central Michigan Louisville at Virginia East Carolina at Virginia Tech Wake Forest at Utah State Norfolk State at William & Mary

SATURDAY, SEPT. 20

Kent State at Ohio State

Western Michigan at Idaho

Maine at Boston College Tulane at Duke Clemson at Florida State Louisville at Florida International Miami at Nebraska North Carolina at East Carolina Presbyterian at NC State Iowa at Pittsburgh Maryland at Syracuse Virginia at BYU Georgia Tech at Virginia Tech

Lafayette at William & Mary

Murray State at Western Michigan

Army at Wake Forest

SATURDAY, SEPT. 27

Colorado State at Boston College North Carolina at Clemson Wake Forest at Louisville Duke at Miami Florida State at NC State Akron at Pittsburgh Notre Dame at Syracuse Kent State at Virginia William & Mary at Stony Brook Cincinnati at Ohio State Western Michigan at Virginia Tech

FRIDAY, OCT. 3

Louisville at Syracuse, ESPN/ESPN2

SATURDAY, OCT. 4

NC State at Clemson Wake Forest at Florida State Miami at Georgia Tech Virginia Tech at North Carolina Pittsburgh at Virginia Ohio State at Maryland SMU at East Carolina Toledo at Western Michigan

SATURDAY, OCT. 11

Louisville at Clemson Duke at Georgia Tech Cincinnati at Miami North Carolina at Notre Dame Boston College at NC State Florida State at Syracuse William & Mary at New Hampshire East Carolina at South Florida Western Michigan at Ball State

THURSDAY, OCT. 16

Virginia Tech at Pittsburgh, ESPN

SATURDAY, OCT. 18

Clemson at Boston College Virginia at Duke Notre Dame at Florida State NC State at Louisville Georgia Tech at North Carolina Syracuse at Wake Forest Villanova at William & Mary

THURSDAY, OCT. 23

Miami at Virginia Tech. ESPN **Rutgers at Ohio State** Connecticut at East Carolina Western Michigan at Bowling Green

SATURDAY, OCT. 25

Syracuse at Clemson Georgia Tech at Pittsburgh North Carolina at Virginia Boston College at Wake Forest Ohio State at Penn State Ohio at Western Michigan Delaware at William & Mary

THURSDAY, OCT. 30

Florida State at Louisville, ESPN

SATURDAY, NOV. 1

Virginia at Georgia Tech North Carolina at Miami Duke at Pittsburgh NC State at Syracuse

Boston College at Virginia Tech

William & Mary at James Madison Illinois at Ohio State East Carolina at Temple Western Michigan at Miami (Ohio)

THURSDAY, NOV. 6

Clemson at Wake Forest, ESPN

SATURDAY, NOV. 8

Louisville at Boston College Virginia at Florida State Georgia Tech at NC State **Duke at Syracuse** Elon at William & Mary Ohio State at Michigan State

THURSDAY, NOV. 13

East Carolina at Cincinnati

SATURDAY, NOV. 15

Virginia Tech at Duke

Clemson at Georgia Tech Florida State at Miami Pittsburgh at North Carolina Wake Forest at NC State William & Mary at Towson Ohio State at Minnesota E. Michigan at Western Michigan

THURSDAY, NOV. 20

North Carolina at Duke, ESPN

SATURDAY, NOV. 22

Georgia State at Clemson Boston College at Florida State Louisville at Notre Dame Syracuse at Pittsburgh Miami at Virginia

Virginia Tech at Wake Forest

Richmond at William & Mary Indiana at Ohio State Tulane at East Carolina Western Michigan at Central Michigan

FRIDAY, NOV. 28

Virginia at Virginia Tech

East Carolina at Tulsa N. Illinois at Western Michigan

SATURDAY, NOV. 29

Syracuse at Boston College South Carolina at Clemson Wake Forest at Duke Florida at Florida State Georgia Tech at Georgia Kentucky at Louisville Pittsburgh at Miami NC State at North Carolina Michigan at Ohio State

THURSDAY, DEC. 4

UCF at East Carolina

SATURDAY, DEC. 6

Dr Pepper ACC Football Championship Game

VIRGINIA TECH FOOTBALL 2014 ACCOMMODATIONS

OHIO STATE

Columbus Marriott Northwest 5605 Blazer Parkway Dublin, OH 43017 (614) 336-4705

NORTH CAROLINA

DoubleTree by Hilton Raleigh-Durham Airport at Research Triangle Park 4810 Page Creek Lane Durham, NC 27703 (919) 941-6000

PITTSBURGH

Pittsburgh Marriott City Center 112 Washington Place Pittsburgh, PA 15219 (412) 918-1308

DUKE

DoubleTree by Hilton Raleigh-Durham Airport at Research Triangle Park 4810 Page Creek Lane Durham, NC 27703 (919) 941-6000

WAKE FOREST

Greensboro-High Point Marriott Airport One Marriott Drive Greensboro, NC 27409-9698 (336) 852-6450

BOWL INFORMATION

The 2014 ACC champion will participate in the Discover Orange Bowl, unless it qualifies for the College Football Playoff. If that happens, the next highest-ranked ACC team will be guaranteed a spot in the Orange Bowl. The ACC also has agreements with 10 other bowls.













2014-15 FOOTBALL BOWL GAMES

(Dates and times are tentative and subject to change, 6/1/14)

Date	Game	Location	TV	Time	Matchup
Jan. 12	Championship Game	Arlington, Texas	ESPN	8:30 p.m.	Winners of semifinals
Jan. 1	Sugar	New Orleans, La.	ESPN	8 p.m.	TBD
Jan. 1	Rose	Pasadena, Calif.	ESPN	5 p.m.	TBD
NON-BCS	S GAMES				
Jan. 4	GoDaddy	Mobile, Ala.	ESPN	9 p.m.	MAC vs. Sun Belt
Jan. 2	Valero Alamo	San Antonio, Texas	ESPN	6:45 p.m.	Big 12 vs. Pac-12
Jan. 2	TaxSlayer	Jacksonville, Fla.	ESPN	TBA	ACC/Big Ten vs. SEC
Jan. 2	Armed Forces	Fort Worth, Texas	Noon	ESPN	AAC vs. Army*
Jan. 1	Cotton	Arlington, Texas	ESPN	1 p.m.	At Large vs. Group of Five
Jan. 1	Outback	Tampa, Fla.	ESPN	1 p.m.	Big Ten vs. SEC
Jan. 1	Capital One	Orlando, Fla.	ABC	TBA	ACC/Big Ten vs. SEC
Dec. 31	Orange	Miami Gardens, Fla.	ESPN	TBA	ACC Champ vs. Big Ten/SEC/Notre Dame
Dec. 31	Fiesta	Glendale, Ariz.	ESPN	TBA	At Large vs. Group of Five
Dec. 31	Peach	Atlanta, Ga.	ESPN	TBA	At Large/Group of 5 vs. At Large/Group of 5
Dec. 30	San Francisco	Santa Clara, Calif.	ESPN	10 p.m.	Big Ten vs. Pac-12
Dec. 30	Belk	Charlotte, N.C.	ESPN	6:45 p.m.	ACC vs. SEC
Dec. 30	Detroit	Detroit, Mich.	TBA	TBA	ACC vs. Big Ten
Dec. 29	Texas	Houston, Texas	ESPN	9 pm.	Big 12 vs. SEC
Dec. 27	Holiday	San Diego, Calif.	ESPN	8 p.m.	Pac-12 vs. Big Ten
Dec. 27	New Era Pinstripe	Bronx, N.Y.	ESPN	Noon	ACC vs. Big Ten
Dec. 27	Sun	El Paso, Texas	CBS	2 p.m.	ACC vs. Pac-12
Dec. 26	Beef O'Brady's	St. Petersburg, Fla.	ESPN	8 p.m.	ACC vs. AAC
Dec. 26	Heart of Dallas	Dallas, Texas	TBA	TBA	Big Ten/Big 12 vs. C-USA
Dec. 24	Hawaii	Honolulu, Hawaii	ESPN	8 p.m.	MWC vs. C-USA
Dec. 24	Bahamas	Nassau, Bahamas	ESPN	Noon	C-USA vs. MAC
Dec. 23	Poinsettia	San Diego, Calif.	ESPN	9:30 p.m.	MWC vs. Navy*
Dec. 23	Boca Raton	Boca Raton, Fla.	ESPN	6 p.m.	C-USA vs. MAC
Dec. 23	Miami Beach	Miami, Fla.	TBA	TBA	AAC vs. BYU*
Dec. 20	Camellia	Montgomery, Ala.	ESPN	9:15 p.m.	MAC vs. Sun Belt
Dec. 20	Famous Idaho Potato	Boise, Idaho	ESPN	5:45 p.m.	MAC vs. MWC
Dec. 20	Las Vegas	Las Vegas, Nev.	ABC	3:30 p.m.	MWC vs. Pac-12
Dec. 20	New Mexico	Albuqurque, N.M.	ESPN	2:20 p.m.	MWC vs. Pac-12
Dec. 20	New Orleans	New Orleans, La.	TBA	11 a.m.	Sun Belt vs. C-USA
TBA	Birmingham	Birmingham, Ala.	TBA	TBA	SEC vs. AAC
TBA	Liberty	Memphis, Tenn.	TBA	TBA	Big 12 vs. SEC
TBA	Independence	Shreveport, La.	TBA	TBA	ACC vs. SEC
TBA	Music City	Nashville, Tenn.	TBA	TBA	ACC/Big Ten vs. SEC
TBA	Buffalo Wild Wings	Tempe, Ariz.	TBA	TBA	Big 12 vs. Pac-12
TBA	Russell Athletic	Orlando, Fla.	TBA	TBA	ACC vs. Big 12
TBA	Military	Annapolis, Md.	TBA	TBA	ACC vs. AAC
TBA	Christmas	Los Angeles, Calif.	TBA	TBA	Pac-12 vs. MWC

^{*} If BYU is bowl-eligible, it will play in the Miami Beach Bowl. If Navy is bowl-eligible it will play in the San Diego County Credit Union Poinsettia Bowl. If Army is bowl-eligible, it will play in this year's Bell Helicopter Armed Forces Bowl.













The ACC's bowl selection will no longer be bound by the rigidity of the "one-win rule" but will have a specified list of criteria to emphasize regionality and quality matchups on the field. The one-win rule does apply to Notre Dame's participation in the ACC Bowl structure.

OPPONENTS' QUICK FACTS

WILLIAM & MARY TRIBE

Location: Williamsburg, Va. **Stadium:** Zable Stadium **Capacity: 12,259** Coach: Jimmve Lavcock

Record at W&M: 222-165-2 (33 seasons) Career Record: 222-165-2 (33 seasons)

Conference: Colonial

2013 Record/Colonial Record: 7-5/4-4 Letterwinners Returning/Lost: 40/13 Starters Returning/Lost: 17/7 Football Contact: Pete Clawson

Phone/Fax: (757) 221-3369/(757) 221-2989

E-mail: pmclaw@wm.edu

Athletics Website: www.tribeathletics.com

OHIO STATE BUCKEYES

Location: Columbus, Ohio Stadium: Ohio Stadium Capacity: 102,329 Coach: Urban Meyer

Record at W&M: 24-2 (two seasons) Career Record: 128-25 (12 seasons)

Conference: Big Ten

2013 Record/Big Ten Record: 12-2/8-0 Letterwinners Returning/Lost: 39-18 Starters Returning/Lost: 13/11 Football Contact: Jerry Emig

Phone/Fax: (614) 292-4095/(614) 292-8547

E-mail: emig.2@osu.edu

Athletics Website: www.ohiostatebuckeyes.com

EAST CAROLINA PIRATES

Location: Greenville, N.C. **Stadium:** Dowdy-Ficklen **Capacity: 50,000** Coach: Ruffin McNeill

Record at ECU: 29-22 (four seasons) Career Record: *30-22 (four seasons)

Conference: Conference USA

2013 Record/CUSA Record: 10-3/6-2 **Letterwinners Returning/Lost:** 50/28 Starters Returning/Lost: 14/14 Football Contact: Tom McClellan Phone/Fax: (252) 737-1274/(252) 737-4528

E-mail: mcclellant@ecu.edu

Athletics Website: www.ecupirates.com

* Includes victory over Michigan State as Texas Tech's interim head coach during the 2010 Valero Alamo Bowl

GEORGIA TECH YELLOW JACKETS

Location: Atlanta. Ga.

Stadium: Bobby Dodd Stadium/Grant Field

Capacity: 55,000 Coach: Paul Johnson

Record at Georgia Tech: 47-32 (six seasons) Career Record: 154-71 (17 seasons)

Conference: Atlantic Coast

2013 Record/ACC Record: 7-6/5-3 Letterwinners Returning/Lost: 44/20

Starters Returning/Lost: 11/12 Football Contact: Dean Buchan

Phone/Fax: (404) 894-5445/(404) 894-1248 E-mail: dbuchan@athletics.gatech.edu Athletics Website: www.ramblinwreck.com

WESTERN MICHIGAN BRONCOS

Location: Kalamazoo, Mich. Stadium: Waldo Stadium Capacity: 36,361 Coach: P.J. Fleck

Record at W&M: 1-10-1 (One season) Career Record: 1-10-1 (One season)

Conference: MAC

2013 Record/Colonial Record: 1-10/1-6-1 Letterwinners Returning/Lost: 36/18 Starters Returning/Lost: 17/9 Football Contact: Mat Kanan

Phone/Fax: (269)387-4125/(269)387-3668

E-mail: mat.kanan@wmich.edu

Athletics Website: www.wmubroncos.com

NORTH CAROLINA TAR HEELS

Location: Chapel Hill, N.C. Stadium: Kenan Stadium Capacity: 60,000 Coach: Larry Fedora

Record at UNC: 15-10 (two seasons) Career Record: 49-29 (six seasons)

Conference: Atlantic Coast

2013 Record/ACC Record: 15-10/9-7 Letterwinners Returning/Lost: 40/19 Starters Returning/Lost: 13/9 Football Contact: Kevin Best

Phone/Fax: (919) 962-8916/(919) 962-0612

E-mail: kbest@uncaa.unc.edu

Athletics Website: www.GoHeels.com

PITTSBURGH PANTHERS

Location: Pittsburgh, Pa. Stadium: Heinz Field Capacity: 65,050 Coach: Paul Chryst

Record at Pittsburgh: 13-13 (two seasons)

Career Record: Same Conference: Atlantic Coast

2013 Record/ACC Record: 13-13/6-9 **Letterwinners Returning/Lost:** 42/22 Starters Returning/Lost: 14/10

Football Contact: E.J. Borghetti

Phone/Fax: (412) 648-8240/(412) 648-8248

E-mail: eborghetti@athletics.pitt.edu

Athletics Website: www.PittsburghPanthers.com

MIAMI HURRICANES

Location: Coral Gables, Fla. Stadium: Sun Life Stadium **Capacity: 74,916**

Coach: Al Golden

Record at Miami: 22-15 (three seasons) Career Record: 49-49 (eight seasons)

Conference: Atlantic Coast

2013 Record/ACC Record: 9-4/5-3 **Letterwinners Returning/Lost:** 50/22 Starters Returning/Lost: 13/12

Football Contact: Chris Yandle Phone/Fax: (305) 284-3248/(305) 284-2807

E-mail: c.yandle@miami.edu

Athletics Website: www.hurricanesports.com

BOSTON COLLEGE EAGLES

Location: Chestnut Hill, Mass. Stadium: Alumni Stadium Capacity: 44,500 Coach: Steve Addazio

Record at BC: 7-6 (one season) Career Record: 20-27 (three seasons)

Conference: Atlantic Coast

2012 Record/ACC Record: 7-6/4-4 Letterwinners Returning/Lost: 31/17 Starters Returning/Lost: 9/15 Football Contact: Chris Cameron

Phone/Fax: (617) 552-3004/(614) 552-4903

E-mail: cameroch@bc.edu

Athletics Website: www.bceagles.com

DUKE BLUE DEVILS

Location: Durham, N.C. Stadium: Wallace Wade Stadium

Capacity: 33,941 Coach: David Cutcliffe

Record at Duke: 31-44 (six seasons) Career Record: 65-73 (13 seasons) Conference: Atlantic Coast

2012 Record/ACC Record: 10-4/6-2 Letterwinners Returning/Lost: 44/20 Starters Returning/Lost: 17/8

Football Contact: Art Chase

Phone/Fax: (919) 684-2614/(919) 684-2489

E-mail: chasea@duaa.duke.edu Athletics Website: www.goduke.com

WAKE FOREST DEMON DEACONS

Location: Winston Salem, N.C. Stadium: BB&T Field

Capacity: 31,500 Coach: Dave Clawson

Record at Wake Forest: 0-0 (first season)

Career Record: 58-47 (14 seasons) Conference: Atlantic Coast

2013 Record/ACC Record: 4-8/2-6 **Letterwinners Returning/Lost:** 54/16 Starters Returning/Lost: 13/12 Football Contact: Steve Shutt

Phone/Fax: (336) 758-5640/ (336) 758-5140

E-mail: shuttsj@wfu.edu

Athletics Website: www.wakeforestsports.com

VIRGINIA CAVALIERS

Location: Charlottesville, Va.

Stadium: Carl Smith Center, home of David A. Harrison III Field at Scott Stadium

Capacity: 61,500 Coach: Mike London

Record at Virginia: 18-31 (four seasons) Career Record: 42-36 (six seasons)

Conference: Atlantic Coast 2012 Record/ACC Record: 2-10/0-8 **Letterwinners Returning/Lost:** 55/17 Starters Returning/Lost: 18/7

Football Contact: Vincent Briedis Phone/Fax: (434) 982-5533/(434) 982-5525

E-mail: briedis@virginia.edu

Athletics Website: www.virginiasports.com

SERIES vs. 2014 OPPONENTS

WILLI	AM 8	MA	RY
Tech lead	s 40-18-	4	
1904	hW	30-	0
1906	nW1	12-	0
1906	hW	28-	0
1920	hW	21-	0
1921	hW	14-	0
1922	hW	20-	6
1929	nW2	25-	14
1930	nW2	7-	6
1931	nT2	6-	6
1932 1933	nW2	7- 12	0
1933	nW2 nW2	13-	7
1934	nT2	6- 0-	0
1936	nW2	14-	0
1937	nL2	0-	12
1938	nW2	27-	0
1939	nT2	6-	6
1940	nL2	13-	20
1941	nL2	7-	16
1942	hL	7-	21
1945	nL2	0-	38
1946	aL	0-	49
1947	nL2	7-	21
1948	hL	0-	30
1949	aL	13-	39
1950	hL	0-	54
1951	aL	7-	28
1952	hL	15-	35
1953	aL	7-	13
1954	hT	7-	7
1955	aW	14-	7
1956	hW	34-	7
1957	aL	7-	13
1958	hW	27-	15
1959	nW1	20-	14
1960 1961	aW nW1	27- 20-	0 6
1962	aL	0-	3
1963	hW	28-	13
1964	aW	27-	20
1965	hW	9-	7
1966	aW	20-	18
1967	hW	31-	7
1968	aW	12-	0
1969	nW1	48-	7
1970	aW	35-	14
1971	hW	41-	30
1972	nL2	16-	17
1973	hL	24-	31
1974	aW	34-	15
1975	nW4	24-	7
1976	hL	15-	27
1977	nW2	17-	8
1978	hW	22-	19
1979	hW	35-	14
1980	hW	7-	3
1981	hW	47- 47	3
1982 1983	hW hW	47- 59-	3
1983	hW	39- 38-	21 14
1984	hW	38- 40-	10
2007	hW	40- 44-	3
2007			J

OHIO STATE First meeting

EAST CAROLINA

Tech leads 13-5-0				
1956	nW6	37-	2	
1987	hL	23-	32	
1988	hW	27-	16	
1989	aL	10-	14	
1990	aW	24-	23	
1991	hL	17-	24	
1992	aL	27-	30	
1993	hW	31-	12	
1994	aW	27-	20	
1996	hW	35-	14	
1998	hW	38-	3	
2000	aW	45-	28	
2007	hW	17-	7	
2008	nl 9	22-	27	

2009	aW	16-	3
2010	hW	49-	27
2011	aW	17-	10
2013	aW	15-	10

GEORGIA TECH

OLO	VOI Z		•
Virginia	Tech le	ads 8-3-0	0
1990	aL	3-	6
2004	aW	34-	20
2005	hW	51-	7
2006	hL	27-	38
2007	aW	27-	3
2008	hW	20-	17
2009	aL	23-	28
2010	hW	28-	21
2011	aW	37-	26
2012	hW	(ot) 20-	17
2013	aW	17-	10

WESTERN MICHIGAN

Tech leads 3-0-0			
2001	hW	31-	0
2002	aW	30-	0
2004	hW	63-	0

NORTH

CAROLINA			
Tech lea	ads 19-11-6	5	
1895	nL9	5-	32
1896	nT10	0-	0
1897	nW10	4-	0
1898	nL5	6-	28
1900	aT	0-	0
1902	nT1	0-	0
1903	nW4	21-	0
1904	hL	0-	6
1905	nW2	35-	6
1906	nT2	0-	0
1907	nW2	20-	6
1908	nW2	10-	0
1909	nW2	15-	0
1910	nW2	20-	0
1911	nT2	0-	0
1912	nW19	26-	0
1913	nW5	14-	7
1916	nW1	14-	7
1928	aW	16-	14
1929	aL	13-	38
1930	hL	21-	39
1938	aL	0-	7
1939	nL4	6-	13
1945	nL1	0-	14
1946	aT	14-	14
1998	nL25	3-	42
2004	aW	27-	24 3
2005 2006	hW aW	30- 35-	10
2006	hW	35- 17-	10
2007	aW	20-	17
2008	hL	17-	20
2009	aW	26-	10
2010	hW	26- 24-	21
2011	aL	34-	48
2012	aL	34-	40

DITTEBLIBELL

hW

2013

PIII	SBUK	GH		
Tech le	ads 8-5-0)		
1993	aW	63-	21	
1994	hW	45-	7	
1995	aW	26-	16	
1996	hW	34-	17	
1997	aL	23-	30	
1998	hW	27-	7	
1999	aW	30-	17	
2000	hW	37-	34	
2001	aL	7-	38	
2002	hL	21-	28	
2003	aL	28-	31	
2012	aL	17-	35	
2013	hW	19-	9	

MIAMI

Miami leads 18-13-0			
1953	aL	0-	26
1966	nL26	7-	14
1967	hL	7-	14
1968	aL	8-	13
1974	aL	7-	14
1980	nL24	10-	20
1981	aL	14-	21
1982	hL	8-	14
1987	aL	13-	27
1992	hL	23-	43
1993	aL	2-	21
1994	aL	3-	24
1995	hW	13-	7
1996	aW	21-	7
1997	hW	27-	25
1998	aW	(ot)27-	20
1999	hW	43-	10
2000	aL	21-	41
2001	hL	24-	26
2002	aL	45-	56
2003	hW	31-	7
2004	aW	16-	10
2005	hL	7-	27
2006	aW	17-	10
2007	hW	44-	14
2008	aL	14-	16
2009	hW	31-	7
2010	aW	31-	17
2011	hW	38-	35
2012	aL	12-	30
2013	aW	42-	24

BOSTON COLLEGE

RO	SION	JOLL	EGE
Tech	leads 15-7-	-0	
1993	aL	34-	48
1994	aW	12-	7
1995	hL	14-	20
1996	aW	45-	7
1997	hW	17-	7
1998	aW	17-	0
1999	hW	38-	14
2000	aW	48-	34
2001	hW	34-	20
2002	aW	28-	23
2003	hL	27-	34
2005	hW	30-	10
2006	aL	3-	22
2007	hL	10-	14
2007	nW25	30-	16
2008	aL	23-	28
2008	nW31	30-	12
2009	hW	48-	14
2010	aW	19-	0
2011	hW	30-	14
2012	aW	(ot) 30-	23
2013	aL	34-	27

DUKE

2012

2013

Tech lead	ds 13-8-0			
1937	nL15	0-	25	
1938	nL15	0-	18	
1948	nL1	0-	7	
1949	aL	7-	55	
1950	nL5	6-	47	
1951	nL4	6-	55	
1969	nW4	48-	12	
1981	aL	7-	14	
1982	aW	22-	21	
1983	hW	27-	14	
1984	hW	27-	0	
2004	hW	41-	17	
2005	aW	45-	0	
2006	hW	36-	0	
2007	aW	43-	14	
2008	hW	14-	3	
2009	aW	34-	26	
2010	hW	44-	7	
2011	aW/	14-	10	

hW

41-20

10-13

WAKE FOREST

Tech	leads 24-11-1		
1916	hW	52-	(
1917	hW	50-	(
1918	hW	27-	(
1919	hW	40-	(
1954	nW2	32-	(
1955	aL	0-	13
1956	hT	13-	13
1957	aW	10-	3
1958	nL4	6-	13
1959	aL	18-	27
1960	hW	22-	13
1961	aL	15-	24
1962	hW	37-	8
1963	aW	27-	(
1964	nL1	21-	38
1965	nW1	12-	3
1966	aW	11-	(
1968	hW	7-	6
1969	aL	10-	16
1970	aL	9-	28
1971	hL	9-	20
1972	aW	44-	ç
1975	hW	40-	10
1976	aW	23-	6
1977	hW	28-	10
1978	aW	28-	6
1979	hL	14-	19
1980	aW	16-	7
1981	hW	30-	14
1982	hL	10-	13
1983	hL	6-	13
1984	aW	21-	20
2004	aW	17-	10
2006	aW	27-	6
2010	hW	52-	2:
2011	aW	38-	17

VIRGINIA

VIRGINIA			
Tech lea	ads 53-37	-5	
1895	aL	0-	38
1896	aL	0-	44
1899	aL	0-	28
1900	aL	5-	17
1901	hL	0-	16
1902	aL	0-	6
1903	nL2	0-	21
1904	nL2	0-	5
1905	aW	11-	0
1923	aW	6-	3
1924	hL	0-	6
1925	aL	0-	10
1926	hW	6-	0
1927	aL	0-	7
1928	hW	20-	0
1929	aW	32-	12
1930	hW	34-	13
1931	aT	0-	0
1932	hW	13-	0
1933	aT	6-	6
1934	hW	19-	6
1935	aT	0-	0
1936	hW	7-	6
1937	aW	14-	7
1938	hL	6-	14
1939	aW	13-	0
1940	nW4	6-	0
1941	nL4	0-	34
1942	nW4	20-	14
1945	nL1	13-	31
1946	nT1	21-	21
1947	nL1	7-	41
1948	nL1	0-	28
1949	nL1	0-	26
1950	nL1	6-	45
1951	nL1	0-	33
1952	nL1 aW	0-	42
1953		20-	6
1954 1955	nW1 nW1	6- 17-	0
1955	nw1	1/-	13

1956

1957

1958

1959

nW1

nL2

nW1

nW2

14-

7-

22-13

40-

38

1960	nW1	40-	(
1961	nW1	20-	(
1962	nW1	20-	1
1963	nW1	10-	(
1964	aL	17-	20
1965	hW	22-	14
1966	aW	24-	
1970	hL	0-	
1971	aW	6-	(
1972	aL	20-	24
1973	hW	27-	1
1974	aL	27-	28
1975	hW	24-	1
1976	aW	14-	10
1977	hT	14-	14
1978	aL	7-	1
1979	aL	18-	20
1980	hW	30-	-(
1981	aW	20-	
1982	hW	21-	14
1983	aW	48-	_(
1984	hL	23-	2
1985	aW	28-	10
1986	hW	42-	10
1987	aL	13-	14
1988	hL	10-	10
1989	aL	25-	32
1990	hW	38-	13
1991	aL	0-	38
1992	hL	38-	4:
1993	aW	20-	1
1994	hL	23-	42
1995	aW	36-	29
1996	hW	26-	-
1997	aL	20-	34
1998	hL	32-	3
1999	aW	31-	
2000	hW	42-	2
2001	aW	31-	1
2002	hW	21-	-
2003	aL	21-	3!
2004	hW	24-	10
2005	aW	52-	14
2006	hW	17-	_(
2007	aW	33-	2
2008	hW	17-	14
2009	aW	42-	13
2010	hW	37-	-
2011	aW	30-	(
2012	hW	17-	14
2012	aW	16-	1.

NEUTRAL SITES

1.	Roanoke

- 2. Richmond 3. Lynchburg
- 4. Norfolk
- 5. Winston-Salem, N.C. 6. Bluefield, W. Va.
- 7. Bedford
- 8. Staunton
- 9. Charlotte, N.C.
- 10. Danville
- 11. Knoxville, Tenn.
- 12. Columbia, S.C.
- 13. Huntington, W. Va.
- 14. Birmingham, Ala.
- 15. Greensboro, N.C.
- 16. Charleston, W. Va
- 17. Louisville, Ky.
- 18. Washington, D.C.
- 19. Raleigh, N.C.
- 20. Orlando, Fla.
- 21 Portsmouth
- 22. Alexandria
- 23. Baltimore, Md.
- 24. Atlanta, Ga.
- 25. Jacksonville, Fla.
- 26. Memphis, Tenn.
- 27. El Paso, Texas 28. New Orleans, La.
- 29. Miami Gardens, Fla.
- 30. Nashville, Tenn. 31. Tampa, Fla.

ACC

NCAA COMPLIANCE

VIRGINIA TECH ATHLETICS: WINNING THE RIGHT WAY

INFORMATION FOR PROSPECTS AND THEIR PARENTS

Compliance with NCAA rules is a neverending process that requires diligence on the part of the Virginia Tech Department of Athletics and the entire university community. Below is a brief summary of the basic issues that may face a potential student-athlete during his/her recruitment by a Division I college or university.

- For NCAA rules purposes, you become a "prospective student-athlete" – commonly referred to as a prospect – once you have started classes for the ninth grade (seventh grade for men's basketball).
- A "representative of an institution's athletics interests" (commonly referred to as a booster) is defined by the NCAA as anyone who:
 - Is now, or previously has been, a member of any organization promoting the institution's intercollegiate athletics program;
 - Has made a financial contribution to the athletics program or an athletics booster organization;
 - Has helped arrange any employment for a student-athlete;
 - Has been involved, in any way, in the promotion of the athletics program.
- 3. Please be aware that any former Virginia Tech student or former or current member of the Hokie Club is automatically considered a Virginia Tech booster. According to NCAA rules, once an individual is identified as a booster, he/she retains that status forever.
- 4. A booster may not solicit the enrollment of a prospect with the goal of athletics participation in any manner (no phone calls, letters or in-person encounters). On those occasions when a booster unavoidably comes into contact with a prospect, conversation must be limited to normal civility. The conversation must conclude quickly, and no recruitment may occur.
- It is not permissible for you (or your family) to receive any benefit, inducement or arrangement such as cash, clothing, cars, improper expenses, transportation, gifts or

loans to encourage you to sign a National Letter of Intent or to attend any college.

6. A "contact" is any off-campus, face-to-face encounter between you or your parent(s) or a legal guardian and a member of a college coaching staff during which any dialogue occurs beyond an exchange of greeting. NCAA rules do not permit contacts until July 1 prior to a prospect's senior year. (In men's and women's basketball, contact is permitted on a prospect's first day of classes their junior year.)

- 7. An "evaluation" is any off-campus activity by a member of a college coaching staff designed to assess your academic qualifications or athletic ability, including any visit to your high school (during which no contact occurs) or the observation of any practice or competition in which you participate.
- 8. The timing for phone calls depends on the sport that is recruiting you. Football coaches may begin on April 15 of the prospect's junior year (one call between April 15 and May 31 is permitted). After May 31, regular calls not to exceed one per week may begin for football on September 1 of their senior year.

If you are a prospect, unlimited calls to you or your family may be made under the following circumstances:

- During the five days immediately before your official (paid) visit to a collegiate institution;
- On the day of a coach's off-campus contact with you:
- During the time beginning with the initial National Letter of Intent signing date in your sport, through the two days after the signing date; and
- In the sport of football only, during the 48 hours prior to and 48 hours after 7 a.m., on the initial signing date for the National Letter of Intent.
- In the sport of football, baseball, men's & women's basketball, cross country/track & field, women's lacrosse, softball and volleyball, during the permissible off-campus contact periods.
- The calendar day after you sign a National Letter of Intent or Virginia Tech's written offer of admission and/or financial aid; or Virginia Tech received a financial deposit in response to your offer of admission.
- In men's basketball, coaches may make unlimited phone calls at any time starting June 15 after a prospect's sophomore year.
- In women's basketball, coaches may make unlimited phone calls at any time starting September 1 at the beginning of a prospect's junior year.

Coaches also may accept collect calls, and athletics departments are permitted to utilize a toll-free number to receive telephone calls from you (or your family) on or after July 1 following your junior year. You or your family

- may call a college coach at your expense at any time.
- 9. In all sports except men's and women's basketball, letters to you from coaches are permitted beginning September 1 at the beginning of your junior year in high school. A Division I school may provide you with any nonpersonalized, unbound materials that are 8½ x 11 or less in size. These materials must be sent via regular first-class mail service and may include any of the following:
 - General correspondence, including letters, U.S. Postal Service postcards and institutional note cards;
 - Game programs which may not include posters and one Student-Athlete Handbook;
 - NCAA educational information;
 - Pre-enrollment information after signing a National Letter of Intent or other written commitment to the university;
 - Official academic, admissions and student services publications published or videotapes produced by the institution and available to all students;
 - Schedule and business cards;
 - Questionnaires which may be provided at any time; and
 - Camp brochures, which may be provided at any time (provided it is not at a competition).
- 10. An "Official Visit" is a visit by a prospect to a college where the college pays for some or all of the prospect's expenses. These expenses may include transportation, lodging, meals and/or entertainment. Official Visits are permissible once a prospect has started classes for their senior year.

The purpose of the Virginia Tech Compliance Office is to help make you aware of relevant NCAA rules and assist you in guarding your eligibility. Ultimately, however, you are responsible for protecting your eligibility. This page is provided as a quick-reference guide to give you a basic understanding of NCAA recruiting rules. We encourage you to visit our webpage at www.athletics.vt.edu/compliance for additional information and links providing comprehensive guidance concerning the full range of NCAA regulations. Also, please feel free to call or e-mail any member of the Hokie Compliance Team if you have any questions.

COMPLIANCE TEAM



Tim Parker Associate AD for Compliance & Governance



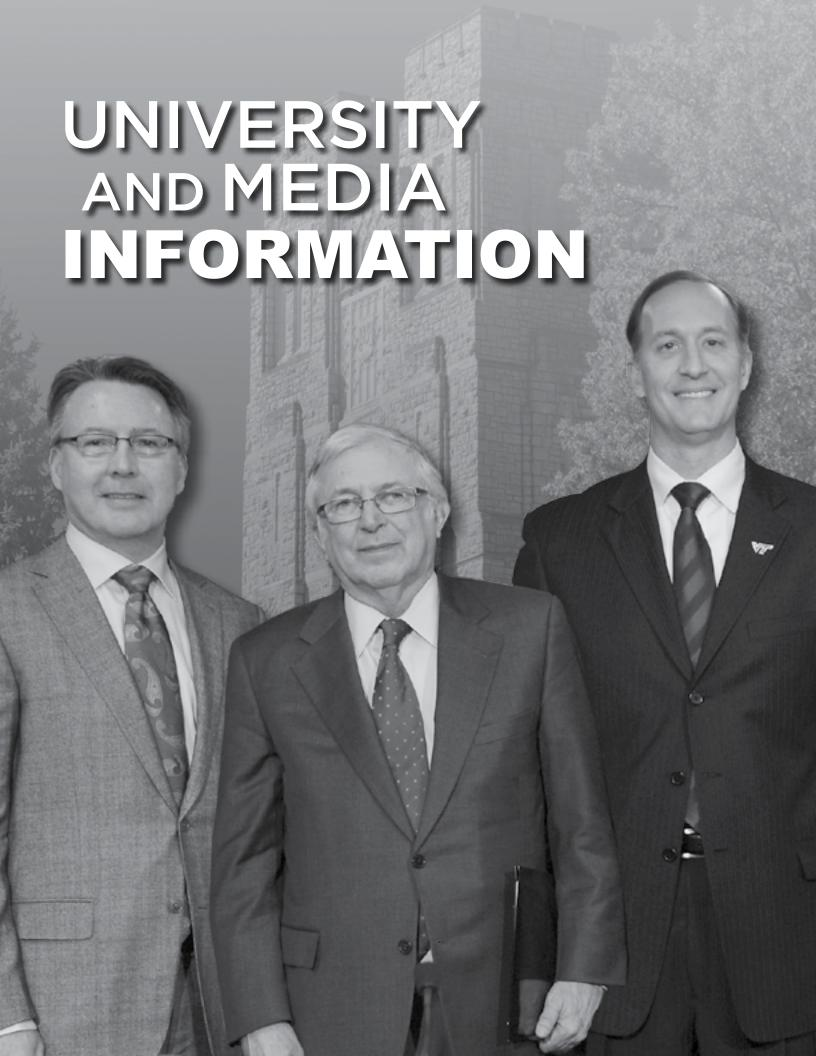
Derek Gwinn Assistant AD for Compliance



Heather LaFonDirector of Compliance



Bridget McSorleyDirector of Compliance
& Athletics Title IX







ABOUT VIRGINIA TECH

Dedicated to its motto, *Ut Prosim* (That I May Serve), Virginia Tech takes a hands-on, engaging approach to education, preparing scholars to be leaders in their fields and communities. As the commonwealth's most comprehensive university and its leading research institution, Virginia Tech offers 225 undergraduate and graduate degree programs to more than 31,000 students and manages a research portfolio of more than \$494 million. The university fulfills its land-grant mission of transforming knowledge to practice through technological leadership and by fueling economic growth and job creation locally, regionally and across Virginia.

LEARNING

Virginia Tech's challenging academic standards and hands-on, minds-on teaching philosophy attract high-achieving students. More degree programs are available through the university's eight colleges (Agriculture and Life Sciences, Architecture and Urban Studies, Engineering, Liberal Arts and Human Sciences, Natural Resources and Environment, Pamplin College of Business, Science, and Virginia-Maryland Regional College of Veterinary Medicine) and Graduate School than at any other university in the commonwealth. Some 93 percent of all departments offer e-learning courses.

DISCOVERY

The university's groundbreaking research transforms lives and communities. Virginia Tech ranks in the top 40 research universities in the United States, and with more than 100 research centers and seven university-wide research institutes, the university also consistently ranks among the top institutions in industry-supported research. Tech's nationally and internationally recognized faculty and motivated students are involved in thousands of research projects in fields ranging from biotechnology to materials, from the environment and energy to food and human health, and from transportation to computing information. The university also boasts an award-winning research park that is home to more than 140 companies.

ENGAGEMENT

As part of Virginia Tech's outreach mission and in adherence to its motto, the university serves and engages the citizens of the commonwealth, the nation and the world. The university is involved in a multitude of economic and community development projects. It manages more than \$92 million in funded economic development projects in 30 countries and encourages faculty members to develop global course content and study-abroad opportunities for students. Virginia Cooperative Extension, operated jointly by Virginia Tech and Virginia State University, has been helping people improve their economic, cultural and social well-being for nearly a century.



INTERESTING FACTS & FIGURES

Virginia Tech is consistently recognized for its value and the quality of its programs. These rankings represent a few of the broader measures of excellence that the university garners.

- In March 2014, U.S. News & World Report again ranks Virginia Tech's engineering graduate program among nation's best (21)
- U.S. News ranks master of information technology degree program No. 2 in nation
- Virginia Tech among 150 Best Value Colleges on The Princeton Review's 2014 list
- Kiplinger's Personal Finance names Virginia Tech to list of best values in public education for 2014
- Virginia Tech climbs National Science Foundation research rankings, remains No. 1 research university in Virginia
- Virginia Tech is among the top 100 schools in PayScale.com's comparison of earnings for graduates.
- Virginia-Maryland Regional College of Veterinary Medicine cited among most affordable veterinary schools (September 2013) by Veterinary Information Network.
- Virginia Tech's interior design program ranked in the top five nationally for 2014 by DesignIntelligence
- Alumni Factor survey ranks Virginia Tech among top schools in alumni loyalty, enthusiasm, and success





hokiesports.com 17

40

Hokies

ervices

Review

History

Pros

ACC

MEDIA





Timothy D. Sands joined Virginia Tech as its 16th president on June 1, 2014. His distinguished academic career includes faculty and leadership positions at several leading American universities.

"I am delighted and honored to serve this great university. There is so much here that Virginia and the nation needs. I'm excited to have the opportunity to serve a university that's been on an upward trajectory over the last decade or more and is well positioned for even greater success," said Sands.

Only in his position for a short time, Sands is not yet ready to articulate a new course direction for Virginia Tech. When appointed by the board of visitors last year, Sands noted that, "Virginia Tech has so much momentum. It is an institution that is not happy with the status quo. I want to build on that and keep it moving forward."

In differentiating Virginia Tech, President Sands quickly observed one special Hokie attribute, "I remain impressed with the spirit of Ut Prosim. I find it everywhere — among students, faculty, and alumni. This commitment to service is unique among major universities. It truly sets us apart and I hope to find ways in which we can leverage even more this noble distinction."

Sands also finds that his new employer is ideally positioned to address modern society's needs, a model of the 21st century land-grant university. "If you look at what is needed in the community, what's needed in the commonwealth, what's needed in the nation, and also what the world needs, Virginia Tech is the kind of institution that you would create today for the 21st century. And I don't say that lightly. ... When I look at Virginia Tech, I see the image of an institution that is exactly what is needed now," says Sands.

Sands was drawn to the purpose of the landgrant institution as first expressed in the 1862 Morrill Act: to prepare citizens from all classes of society to be active participants in our democracy and to prepare students to perform research and engage the community in order to advance economic prosperity. "Nothing's really changed," Sands said. "It's as relevant today as it was back in the 1860s."

In championing those aims, Sands said, Virginia Tech took an unusual track. "Matter of fact, I only count six or seven institutions that went this route—and that was to maintain the strength of the engineering and science disciplines but to carefully balance them with the arts, the social sciences, and the humanities. If you really think back to the Morrill Act, you've got to achieve that balance. A lot of institutions really strayed along the way, at least in my view, maybe going one way or the other. Virginia Tech maintained that balance, and we're very well positioned.

Before taking the helm at Tech, Sands, 56, served as Executive Vice President for Academic Affairs and Provost at Purdue University in West Lafayette, Indiana. He served as Purdue's acting president during the Fall semester of 2012.

As Purdue's chief academic officer, Sands led efforts to elevate student success, resulting in the highest first-to-second year retention and four-year graduation rates in Purdue's history. He initiated a move toward full-year utilization of facilities that will enhance opportunities for student internships while allowing students to maintain academic progress during the summer.

Sands launched Purdue's online teaching and learning platform known as Purdue NEXT, a modular approach that emphasizes interactive learning for advanced undergraduate and

beginning graduate-level courses. NEXT focuses on creating computation-rich and simulation-rich learning environments that cannot be duplicated in the traditional classroom setting.

Throughout his administrative leadership positions, Sands remained connected to his profession and his students. While Purdue's Provost he continued to advise graduate students. "Based on Virginia Tech's high alumni satisfaction rankings, students are treated with respect here, and I want to be part of that. Plan to see Laura and me in the dining halls and actively engaged with students," he said. Look for tweets from @VTSandsman.

After gaining his doctorate, Sands began his professional career in 1984 at the Lawrence Berkeley Laboratory and later became an industry fellow at the lab doing advanced materials research. He spent nine years as a member of technical staff and as a research group director with Bell Communications Research, Inc. (Bellcore), the research arm of the "Baby Bell" telecommunications companies, in Red Bank, N.J.


He returned to his alma mater, the University of California, Berkeley, in 1993 as a professor on the faculty of the Department of Materials Science and Engineering. He later served Berkeley in leadership roles including executive committee chair of the Applied Science & Technology Graduate Group and the director of the Integrated Materials Laboratory.

Sands joined Purdue University in 2002 as the Basil S. Turner Professor of Engineering and later became director of the university's Birck Nanotechnology Center, an interdisciplinary center encompassing 12 academic disciplines. He became Purdue's chief academic officer in 2010.

Dr. Sands holds a B.S., in engineering physics (1980) and M.S., and Ph.D in materials science and engineering, all from the University of California, Berkeley. He has published more than 250 papers and has been granted 17 patents in the areas of metal/semiconductor contacts, heteroepitaxy, thermoelectric materials, ferroelectric and piezoelectric materials and devices, semiconductor nanostructures, laser processing and heterogeneous integration. He is a Fellow of the Institute of Electrical and Electronics Engineers (IEEE), the Materials Research Society (MRS), and a charter fellow of the National Academy of Inventors (NAI).

President Sands is joined in Blacksburg by his wife, Laura, an accomplished academic herself, who will have a half-time appointment as a researcher in the Center for Gerontology with tenure in the Department of Human Development. The Sands have four adult children, three of whom have graduated from Purdue University and one who is a senior.

For clearing his mind, Sands plans to continue his regimen of early-morning pick-up basketball, a clue to his trim shape. Both Sands were raised around the northern California mountains and they plan to begin exploring Virginia's mountain outdoor opportunities soon.



A native Virginian and someone who has been to Virginia Tech's campus numerous times over the years, Whit Babcock returned to his home state and landed his dream job when Virginia Tech named him its director of athletics. Babcock was officially announced as Tech's AD on Jan. 25, 2014.

Babcock, who went to high school in Harrisonburg, Va., and is a former college baseball player at James Madison University, joined the Hokies following two years at the University of Cincinnati, where he served as the

director of athletics, and five years at the University of Missouri, where he served as the executive associate director of athletics. Prior to his time at Missouri, Babcock's 20-year career path included stops at West Virginia University, Auburn University and James Madison University.

Babcock's background in fundraising, marketing, promotions, ticket sales, licensing and multimedia partnerships were key attributes in support of his hiring. In his introductory press conference, he cited three guiding principles for his vision for the athletics department's future: commitment to comprehensive excellence, centering the department's focus on the student-athlete experience, and engaging the community.

Babcock hasn't wasted any time in putting his fingerprints on the Tech athletics department. He made a change in leadership of the men's basketball program, hiring successful Marquette coach Buzz Williams, who guided Marquette to five NCAA Tournament appearances in six years, as the head coach, and he continued previous plans to build a new indoor practice facility. Construction on that project started in May.

Babcock inherited a quality athletics department from predecessor Jim Weaver and has steered the department along that same path since taking over. The Hokies were on track to record their highest finish ever in the Learfield Sports Directors' Cup standing this past spring, which would surpass their 35th-place finish in 2012.

Academically, the Hokies are performing better than ever. Two teams – golf and women's soccer – recorded perfect 1.000 scores in the NCAA's

Academic Progress Rate report – and two other teams finished with scores higher than 990 (men's tennis and men's cross country). The football program recorded its highest score ever (977).

Fifty-five percent of Tech's student-athletes recorded a grade-point average of 3.0 or better during the 2014 spring semester, and the average GPA per team for the 2013-14 academic year was a 3.0.

As the leader at Cincinnati, Babcock focused on those same things—athletics success and academic excellence. He implemented numerous changes in the academic area aimed at enhancing the student-athlete experience, reinstated and enhanced scholarship funding to Olympic sports, added men's indoor track and field as the department's 19th sport and streamlined his executive team to ensure better lines of communications across the department and university community.

The 2012-13 season turned out to be one of the best ever for UC under Babcock's leadership. The football team won its fourth conference championship in five seasons and the men's basketball squad earned a spot in the NCAA Tournament for the third straight year. David Tepe won the BIG EAST Men's Golf Individual Championship, and the Bearcats had three track All-Americans.

Babcock's first year at UC was also certainly full of notable highlights, both on the field and in the classroom. The football team won the BIG EAST Conference title and defeated Vanderbilt University in the Liberty Bowl. The men's basketball team reached the title game of the BIG EAST Tournament and advanced to the NCAA Sweet 16. Those and other successes led to UC's highest finish in the Learfield Sports Directors' Cup standings.

The Bearcats also accomplished a lot in the classroom in Babcock's tenure. During his last year there, 11 of 17 teams achieved a GPA of 3.0 or higher.

Before embarking on a career in athletics administration, Babcock lettered four seasons in baseball at James Madison University and served as team captain his senior year. He earned his bachelor's degree from JMU in 1992. In 1996, he received his master's in sports management from West Virginia University.

He and his wife, Kelly, have three sons: Andrew, Brett and Eli.



- recorded perfect 1,000 scores in the NCAA's Whit Babcock and his wife Kelly with sons (I-r) Andrew, Brett and Eli.

hokiesports.com

DEPARTMENT

VIRGINIA TECH ATHLETICS

- Jamerson Athletics Center
- Cassell Coliseum
- Merryman Center
- West Side Lane Stadium
- Hahn Hurst Basketball Practice Center
- Blacksburg, VA 24061
- All phone numbers are area code 540



EXECUTIVE STAFF		
	. Director of Athletics	231-3977
Desiree Reed-Francois .	. Executive Associate Director of Athletics	231-6600
	. Senior Associate Director of Athletics/Senior Woman Administrator $\ \ldots \ \ldots \ \ldots$	
Tom Gabbard	. Associate Director of Athletics for Internal Affairs	231-1828
Chris Helms	. Associate Director of Athletics for Olympic Sports	231-3869
	. Associate Director of Athletics for Compliance & Governance	
	. Associate Director of Athletics for Financial Affairs	
Reyna Gilbert-Lowry	. Associate Director of Athletics for Student-Athlete Development	231-3956
ADMINISTRATIVE SUPPO	RT	
Carmela Smith	. Assistant to the Athletics Director	231-3977
Maryanne Baffi	. Administrative Assistant, Olympic Sports (Baseball, Softball, Women's Soccer) $\ \ldots \ \ldots$	231-3671
Jean Ann Bailey	. Administrative Assistant, Marketing and Promotions	231-2371
Vickie Graham	. Receptionist	231-9984
	. Administrative Assistant, Olympic Sports (M/W Tennis, M/W Swimming & Diving)	
•	. Administrative Assistant to SWA and External Affairs	
•	Sports Medicine Clerk	
	. Administrative Assistant, Olympic Sports (Lacrosse, Volleyball, Wrestling)	
	. Administrative Assistant, Olympic Sports (Men's Soccer, M/W Track & XC, Women's Golf)	
	Internal Affairs (Golf)	
	. Administrative Assistant, Administration	
Joyce wyiii	. Administrative Assistant, Administration	231-3497
ATHLETIC FUND		231-6618
Lu Merritt	. Senior Director of Development for Intercollegiate Athletics	
	. Alumni Program Coordinator	
• '	. Fiscal Technician	
•	. Fiscal Technician	
	. Director of Development for Special Gifts and the Athletic Annual Fund	
	. Executive Secretary	
	. Associate Director of Development for Intercollegiate Athletics	
	. Director of Major Gifts for Intercollegiate Athletics	
	- Associate Director of Development for intercollegiate Affiletics	
	Associate Director of Development for Intercollegiate Athletics	
	. Gift Accounting Manager	
·		
ATHLETIC PERFORMANCI		
	Associate Director of Athletics for Athletic Performance	
	Sport Psychologist	
	. Coordinator of Strength & Conditioning for Basketball Programs	
	Director of Strength & Conditioning for Football	
=	. Director of Strength & Conditioning for Basketball Programs	
	Director of Strength & Conditioning for Olympic Sports	
•	Coordinator of Strength & Conditioning for Football	
	. Strength & Conditioning Coordinator for Olympic Sports	
•	Director of Sports Nutrition	
	Assistant Athletics Director for Communications	231-6726
	Assistant Athletics Director for Communications Associate Director	721 00E 2
•	. Associate Director	
•	. Associate Director	
•	Assistant Director, Inside Hokie Sports	
	Assistant Director	
	Editor, Inside Hokie Sports	
· · · · · · · · · · · · · · · · · · ·	Administrative Assistant	
		231-3671
Pat Mason	Head Coach Associate Head Coach	224 2000
-	Associate Head Coach	
	Assistant Coach	
Austin Hartsook	Operations director	231-3310
BASKETBALL (MEN'S)		231-6725
Buzz Williams		
	Assistant Coach	
	Assistant Coach	
Jamie McNeilly	Assistant Coach	231-4412

MEDIA

ATHLETICS EXECUTIVE STAFF



Whit Babcock **Director of Athletics**



Desiree Reed-Francois **Executive Associate** Director of Athletics



Sharon McCloskey Senior Associate Director of Athletics/ SWA



Tom Gabbard Associate Director of Athletics for Internal Affairs



Reyna Gilbert-Lowry Associate Director of Athletics for Student-Athlete Development



Chris Helms Associate Director of Athletics for Olympic Sports



Tim Parker Associate Director of Athletics for Compliance & Governance



Lisa Rudd Associate Director of Athletics for Financial Affairs

BASKETBALL (MEN'S) continued	Ronnie Turpin Maintenance Supervisor 231-6067
Jeff Reynolds Director of Men's Basketball Operations 231-6864	Casey Underwood Director of Outside Facilities 231-6067
Devin Johnson Video Coordinator 231-3459	Don Vaughn
Lyle Wolf	Cara Walters Director, Game Operations 231-9963
Vacant	FOOTBALL
BASKETBALL (WOMEN'S) .231-4998	Frank Beamer Head Coach
Dennis Wolff Head Coach	Coaching Staff
Tom Joyce Associate Head Coach 231-9062	Shane Beamer, Cornell Brown, Bud Foster, Torrian Gray, Scot Loeffler,
Bett Shelby Assistant Coach 231-5542	Stacy Searels, Aaron Moorehead, Bryan Stinespring, Charley Wiles
Jermaine Woods Assistant Coach 231-6786	John Ballein Associate A.D. for Football Operations . 231-9988
Bill Old Dir. of Women's Basketball Operations . 231-7629	Bruce Garnes Deputy Director of Football Operations. 231-9991
Lisa Strack	Tom Booth Director of Video Operations 231-9990
Dianne Santolla Administrative Assistant 231-4998	Diana Clark Executive Secretary to Head Coach 231-4132
	Lisa Marie Administrative Assistant 231-6368
BUSINESS OFFICE	Kristie Verniel Administrative Assistant 231-9991
Lisa Rudd Associate A.D., Financial Affairs 231-6553	
Michelle Collins Business Manager 231-6590	GOLF (MEN'S)
Gary Steck	Jay Hardwick Head Coach 231-6435
Duane French Financial Services Specialist 231-9200	Brian Sharp Associate Head Coach 231-6435
Stuart Cochran Administrative Services Manager 231-6351	
Kellie Shaver	GOLF (WOMEN'S)
	Carol Robertson Head Coach 231-4757
CENTERPLATE CONCESSIONS	Russell Abbott Assistant Coach
Doug Dodson	
COMPLIANCE	HOKIEVISION Jad Cartes Produces 221 7202
Tim ParkerAssociate A.D. for	Jed Castro
Compliance & Governance 231-2937	
Derek Gwinn Assistant A.D. for Compliance 231-2696	Megan Caligiuri Graphic Artist
Bridget Brugger-McSorley Director, Compliance	Citris Buildra
and Athletics Title IX	HOUSEKEEPING
Heather LaFon Director of Compliance	Connie Amos
ricatiler tar on	Kelly Cahill Stadium
EQUIPMENT	Kathy Carter Cassell/Jamerson/Merryman 231-2199
Vacant Director of Equipment Services	Donna Cooper Stadium
Eric Cross Assistant Equipment Manager 231-6203	Tree Dove Supervisor (Cassell/Jamerson/Merryman) 231-2199
Shawn Fizer Assistant Equipment Manager 231-4696	Sandra Duncan Stadium
Reuben Moguel Assistant Equipment Manager 231-0995	Paul Farrier Cassell/Jamerson/Merryman 231-6067
	Chester Handy Cassell/Jamerson/Merryman 231-2199
FACILITIES, GAME OPERATIONS AND GROUNDS	Eddie Mataj Stadium
Eric Bremner Landscape/Horticulture Manager 231-2840	Lisa Reed Stadium
Jerry Cheynet Game Operations Coordinator 231-6067	Delores Rose Cassell/Jamerson/Merryman 231-2199
Greig Denny Director, Burrows-Burleson Tennis Center/	Pandoria Ross
Field House	Susan Slade Cassell/Jamerson/Merryman 231-2199
Tyler Brewer Fields Coordinator (Baseball) 231-6067	
Jessica Hartman Assistant Manager, Burrows-Burleson	HUMAN RESOURCES
Tennis Center	Pam Linkous Director of Human Resources
Derek Lester Fields Coordinator 231-6067	
Andy McReynolds Fields Coordinator 231-6067	IMG COLLEGE
Pete Pool Facilities Coordinator (Stadium) 231-6067	Brandon Forbis General Manager
Emerson Pulliam Fields Coordinator 231-6067	Kyle Winchester Associate General Manager
Kent Sheets Facilities Manager 231-2199	Mike Sage Senior Account Executive
James Torgersen Facilities Manager 231-7584	Eric Yopp Senior Account Executive

DEPARTMENT **DIRECTORY**

IMG COLLEGE continued	STUDENT-ATHLETE DEVELOPMENT
Chris Saccoccia Partner Services Coordinator	Reyna Gilbert-Lowry Associate Athletics Director
Bill Roth Director of Broadcast Operations	for Student-Athlete Development 231-3956
Andrew Allegretta Assistant Director of Broadcasting	Danny White Assistant A.D. for Student-Athlete
Mike Burnop Broadcast Commentator/	Development
New River Office Supply 552-6611	Kevin Jones Special Assistant to the Director of Athletics
INFORMATION SYSTEMS	STUDENT-ATHLETE ACADEMIC SUPPORT SERVICES
Tommy Regan Director of Information Systems 231-7539	Vacant Director of Student Athlete
Chris Mayer	Academic Support Services 231-6165
	Katie Ammons Cross Interim Director
LACROSSE (WOMEN'S)	Sarah Armstrong Associate Director
Megan Burker Head Coach 231-9454	Cory Byrd
Danielle Etrasco Assistant Coach 231-8285	Tim Moore
Liz Hogan	Mike Swanhart Assistant Director 231-0481
MADVETING & PROMOTIONS	Nick Vaccaro
MARKETING & PROMOTIONS	Emily Clinkhammer Learning Specialist 231-1934
Jeremy Wells Assistant Athletics Director	Vacant Learning Specialist 231-0476
for Marketing & Promotions 231-2515	Ryndee Ruch Intern
Vacant Director of Marketing & Promotions 231-3236	Terrie Repass Administrative Assistant 231-6165
Grant Duncan Assistant Director	
JC Whidden	SWIMMING & DIVING (MEN'S & WOMEN'S)
Jean Ann Bailey Administrative Assistant 231-9273	Ned Skinner Director of Men's and Women's Swimming
Jean Family	and Diving Program 231-5086
MONOGRAM CLUB	Ron Piemonte
Vacant	Sarah Stockwell Assistant Coach
PURLICATIONS	Reed Robelot Assistant Coach
PUBLICATIONS Anne Panella Publications Director	Aaron Bell
Dave Knachel Photography Manager	TENNIS (MEN'S)
Damian Salas Director, Internet Services/Webmaster . 231-8816	Jim Thompson Head Coach
John Sours	Stephen Huss Assistant Coach
Stacey Wells Graphic Designer/Web Designer 231-6756	
	TENNIS (WOMEN'S)
SOCCER (MEN'S)	Terry Ann Zawacki-Woods . Head Coach
Mike Brizendine Head Coach	Freddy Gomez Assistant Coach 231-6504
Patrick McSorley Assistant Coach	TIGUET OFFICE
Jeff Kinney Assistant Coach	TICKET OFFICE
SOCCER (WOMEN'S)	Sandy Smith
Chugger AdairHead Coach	Nancy Rodriguez Assistant Ticket Manager
Erin Lycan	Corey Pelot Assistant Ticket Manager
Andrew Kopp Assistant Coach 231-6660	Chris Bales Assistant Ticket Manager
SOFTBALL	Sara Davis Ticket Office Assistant
Scot Thomas Head Coach	Julie Carter Ticket Office Assistant
Angela O'Brien Assistant Coach	IMG Learfield Ticket Solutions
Vacant	Rob Minter
vacant	Brad Drummond
SPIRIT (CHEER, DANCE, HOKIEBIRD MASCOT)	Cory Darnell
Perren Young Spirit Coach	TDACK & FIELD AND CDOCK COUNTRY (BACKICS & MONACHUC)
HokieBird Information	TRACK & FIELD AND CROSS COUNTRY (MEN'S & WOMEN'S) Dave Cianelli Director of Track & Field
Jessica Curtis Assistant Dance Coach	and Cross Country
SPORTS MEDICINE/ATHLETIC TRAINING 231-7741	Greg Jack Associate Head Coach,
Mike Goforth Associate A.D. for Sports Medicine 231-7742	Men's Track & Field
Katie Baer Athletic Trainer	Charles Foster Assistant Coach, Track & Field 231-9977
Sean Collins Athletic Trainer 231-6410	Ben Thomas Cross Country and Distance Coach 231-9978
Keith Doolan Athletic Trainer 231-2187	Paul Zalewski Assistant Track & Field Coach/
Dave Dietter	Technical Director 231-6929
Jimmy Lawrence Athletic Trainer 231-5690	
Amy Kunogonis Athletic Trainer 231-9691	VOLLEYBALL (WOMEN'S) .231-3719
Freddy Purnell Athletic Trainer 231-2284	Chris Riley
Brett Griesemer Athletic Trainer	Shelbylynn Adair Assistant Coach
Ernest Eugene Athletic Trainer	Jen Malcom Assistant Coach
Greg Beato, D.O	WRESTLING
Gunnar Brolinson, D.O. Physician	WRESTLING Kevin Dresser
Mark Rogers, D.O., M.A. Physician	Tony Robie
Greg Tilley, D.C Chiropractor	David Hoffman Assistant Head Coach

MEDIA

HEAD COACHES



Charles "Chugger"

Adair

Women's Soccer



Frank Beamer Football



Michael Brizendine Men's Soccer



Megan Burker Lacrosse



Dave Cianelli Track & Field and Cross Country



Kevin Dresser Wrestling



Jay Hardwick Men's Golf



Pat Mason Baseball



Chris Riley Volleyball



Carol Robertson Women's Golf



Ned Skinner Swimming & Diving



Scot Thomas Softball



Jim Thompson Men's Tennis



Buzz Williams Men's Basketball



Dennis Wolff Women's Basketball



Terry Ann Zawacki-Woods Women's Tennis

HOKIE CLUB



ATHLETIC FUND

The Virginia Tech Athletic Fund (Hokie Club) has been supporting Tech Athletics since 1949. This fall Women's Golf becomes the 22nd varsity sport. With additional scholarships to fund and rising tuition and fees, your support is needed more than ever. Be more than just a fan.

Join the Hokie Club today!

Please consider supporting over 500 Hokie student-athletes with your annual gift. Visit our website today or contact the Hokie Club for more information on the different ways you can get involved.

Donors make gifts in outright forms such as cash and stock, or through planned or deferred gifts.

Jim Pearman of Salem, Va., is the current president of the Athletic Fund and Sandra Davis of Blacksburg, Va., is the vice president.

HOKIE CLUB WORKS TO KEEP TECH'S MOMENTUM BUILDING



Visit the Hokie Club site for more information:

www.hokieclub.com

Phone: (540) 231-6618

Fax: (540) 231-3260



The Hokie Club staff — (front, I to r) Terry Bolt, David Everett, Lu Merritt, Scott Davis, Ben Hill; (back I to r) Shendale Simpson, Dana Partin, Diana Adkins, Angelique Baldwin, Jane Broadwater and Brandy Barrett. Not pictured: Nancy Gabbard.

VIRGINIA TECH IMG SPORTS MARKETING

IMG College, a national leader in the collegiate sports marketing industry, is in its 19th year as the exclusive worldwide multimedia and advertising rights holder for Virginia Tech Athletics through its 2010 acquisition of ISP Sports.

In this partnership with the athletics program, Virginia Tech IMG Sports Marketing develops, produces and sells an extensive range

of sports marketing opportunities for Tech. Radio play-by-play and call-in shows, television coaches shows and other related programming, Lane Stadium and Cassell Coliseum venue signage, video board and promotions, along with print and Internet advertising are available.

During its very successful partnership with Virginia Tech, IMG College has developed the Virginia Tech IMG Sports Network into

the largest collegiate sports radio network in Virginia. Broadcast coverage includes the commonwealth of Virginia, as well as portions of Maryland, North Carolina, Tennessee, Kentucky, Washington, D.C., and West Virginia.

The network's television coverage of Tech athletics is centered around Virginia Tech Sports Today, a Sunday morning magazine show aired on a network of affiliates throughout the region, including WDBJ-7 in Roanoke, Comcast SportsNet in the mid-Atlantic region, and FoxSports South in the Southeast. The 30-minute show features an action-packed, magazine-style format. With its superior production, animation and videography, it has the look and feel of a national sports telecast. Virginia Tech Sports Today airs from mid-August until mid-March.

IMG College also offers Hokie Playback, a weekly re-broadcast of Virginia Tech football games.

Other advertising and marketing opportunities managed by Virginia Tech IMG Sports Marketing include the state-of-the-art videoscreens ("HokieVision") in both Lane Stadium and Cassell Coliseum, venue signage, ribbon board LED advertising and promotion, pre-game hospitality events and a wide array of print and digital opportunities across all sports.

The company provides a wide variety of sponsorship opportunities for Tech supporters at every level, through not only football and basketball but every other Virginia Tech varsity sport as well.

So, whether your interest is in radio or television media, print, promotions, signage, video board, event impact or digital ... Virginia Tech IMG Sports Marketing is your corporate connection to Virginia Tech athletics.

VIRGINIA TECH SPORTS TODAY

Virginia Tech Sports Today can be seen every Sunday on a network of television stations throughout the mid-Atlantic region and Southeastern U.S.

WDBJ-TV Roanoke, Va. Ch. 7 11:30 a.m. WDBJ-TV Roanoke, Va. MY 19 10 a.m. WAVY-TV Norfolk, Va. Ch. 10 Noon WRIC-TV Richmond, Va. Ch. 8 Noon WVVA-TV Bluefield, Va. Ch. 6 Noon WCYB-TV Bristol, Va. Ch. 5 9:30 a.m. WHSV-TV Harrisonburg, Va. Ch. 3 Noon FoxSports South 9:30 a.m. CSN Washington 1 p.m.

HOKIE

See the game again! With Hokie Playback, Tech fans can see the re-broadcast of Virginia Tech football games.

Sunday: CSN Washington, 1 p.m.

VIRGINIA TECH IMG SPORTS MARKETING STAFF



• **Brandon Forbis** is in his eighth year with IMG, serving as general manager for the company's Virginia Tech property. Prior to joining the Virginia Tech-IMG staff in 2013, Forbis served as general manager for IMG at the University of Richmond and the Air Force Academy, as well as associate general manager at the University of Georgia. His duties include sponsorship sales and development, daily property management and serving as the primary liaison with Tech Athletics Department administration. Forbis is a graduate of East Carolina University and holds a master's in sports management from the University of Georgia.



 Kyle Winchester joined the staff at Virginia Tech as an account executive in 2006 after working on the ISP Sports Clemson team. Winchester was named associate general manager for Virginia Tech in 2012, and assists in all aspects of sales, sponsorship fulfillment and management of the property. He graduated with a B.S., in communication studies and political science from University of North Carolina at Chapel Hill.



• Mike Sage is starting his sixth year with IMG. Sage transferred to Virginia Tech in March 2014 after spending the last three seasons at Florida State University. Previously, he spent three years with the University of Houston IMG Sports Network after six years with the Tampa Bay Lightning of the NHL. Sage is a graduate of Florida State University with a B.S., in sports management and marketing. Sage resides in Blacksburg with his wife, Erin, a former Virginia Tech HighTech ('05) and their son, Cole.



• Eric Yopp joined Virginia Tech IMG Sports Marketing in April of 2013, as senior account executive. Yopp brings over 14 years of sales, marketing, and management experience to the Virginia Tech IMG team. Prior to joining IMG, he spent the majority of his career with U.S. Cellular in a variety of sales and marketing roles, most recently as a marketing manager overseeing all of U.S. Cellular's corporate sponsorships in the region. Yopp is a native of Christiansburg, Va., and a graduate of Radford University.



 Chris Saccoccia joined Virginia Tech IMG Sports Marketing in November of 2012, after working as an intern for the previous year. Saccoccia is 2012 Virginia Tech graduate and served as the HokieBird during his time as an undergraduate student.

VIRGINIA TECH IMG SPORTS NETWORK

'FROM THE BLUE WATERS OF THE CHESAPEAKE BAY TO THE HILLS OF TENNESSEE, THE VIRGINIA TECH HOKIES ARE ON THE AIR!'

That familiar refrain – delivered by Bill Roth, the Voice of Virginia Tech football – opens every Tech sports broadcast and reflects the network's goal of reaching Hokie fans everywhere. So, whether they're sailing off Virginia's eastern shore, hiking in the Blue Ridge Mountains, or sitting in their homes anywhere throughout the Commonwealth, Tech fans know they're always within range of a Tech network radio station.

With a massive network of radio and television stations throughout the region, the Virginia Tech IMG Sports Network serves as the main communications link between Tech's football program and the Hokies' avid legion of fans.

Roth — who has been named Virginia's Sportscaster of the Year 11 times by the National Sportswriters and Sportscasters Association — is in his 27th season as the Voice of Virginia Tech football and basketball. A native of Pittsburgh, Pa., Roth graduated from Syracuse University in 1987, earning a degree in broadcast journalism. He also won the distinguished Robert Costas Academic Scholarship in 1986.

From Sugar Bowls, to Orange Bowls, to NCAA tournaments, Roth has described some of the greatest moments in Virginia Tech athletics history.

In April of 2013, Roth joined some of the greatest athletes, coaches, and broadcasters in the Commonwealth's history when he was inducted into the Virginia Sports Hall of Fame.

Roth's cries of "TOUCHDOWN TECH!" have become a favorite of Hokie fans of all ages, and his dazzling descriptions of Tech football and basketball have made him one of the most popular figures on the Tech athletic scene.

"Bill Roth is very much a part of what we're all about here," head coach Frank Beamer said. "When you hear his voice, you immediately think Virginia Tech football."

Roth hosts weekly radio and television shows featuring Tech coach Frank Beamer and his column, The Kroger Roth Report, appears on hokiesports.com and in Tech's official monthly news magazine, Inside Hokie Sports.

Former Virginia Tech tight end Mike Burnop is serving his 32nd season in the booth as the network analyst. Burnop, a star for the Hokies in the early 1970s, was inducted into Virginia Tech's Hall of Fame in 2000. He still holds the Virginia Tech record for receptions in a season by a tight end with 46. Burnop owns New River Office Supply, a business operating in Blacksburg, Pearisburg and Salem, Va.

In addition to his role as analyst, Burnop handles all post-game interviews from Tech's locker room. He has shown his versatility as a broadcaster by shining as the analyst on Tech's basketball broadcasts over the years.

Virginia Tech IMG Sports Network Television programming includes Virginia Tech Sports Today, a weekly 30-minute program that is seen every Sunday on a network of TV stations and cable networks throughout the mid-Atlantic and Southeast regions. The program features highlights of every Virginia Tech game, features and interviews with Tech players and coaches.

Hokie Playback is a weekly television rebroadcast of Virginia Tech football games shown each Sunday.



Bill Roth



Mike Burnop

VIRGINIA TECH IMG SPORTS NETWORK STAFF



 Andrew Allegretta is in his fourth season as the assistant director of broadcasting for the Virginia Tech IMG Sports Network. He serves as the playby-play broadcaster for Virginia Tech's women's basketball and baseball teams, anchors the coverage of Tech Olympic sports broadcasts on the Hokies' digital platforms, and contributes to Virginia Tech football and men's basketball radio broadcasts. He's also a contributor to Virginia Tech Sports Today, the network's weekly regional television program. A native of Yarmouth, Maine, Allegretta graduated from Syracuse University with a degree in broadcast journalism.

VIRGINIA TECH IMG SPORTS NETWORK 2014 FOOTBALL RADIO AFFILIATES

Abingdon/Bristol/Johnston City	WFHG-FM	92.9
Blacksburg	WBRW-FM	105.3
Baltimore/Washington/Annapolis	WNEW-FM^	99.1
Blackstone/Farmville/Petersburg	WBBC-FM	93.5
Bluefield, WV	WKOY-FM	100.9
Bristol	WFHG-FM	92.9
Bristol	WFHG-AM	980
Charlottesville	WKAV-AM	1400
Clifton Forge/Covington	WJVR-FM	101.9
Clinchco	WDIC-AM	1430
Clintwood/Grundy	WDIC-FM	92.1
Danville/Chatham/Gretna	WMNA-FM	106.3
Galax	WWWJ-AM	1360
Gate City	WGAT-AM	1050
Greeneville, TN	WFHG-FM	92.9
Harrisonburg	WSIG-FM	96.9
Kingsport/Johnson City, TN	WFHG-FM	92.9
Lebanon	WLRV-AM	1380
Luray	WRAA-AM	1330
Lynchburg	WLNI-FM	105.9
Marion/Saltville	WOLD-FM	102.5
Marion	WZVA-FM	103.5
Martinsville	WMVA-AM	1450
Morningside, MD	WJFK-AM^	1580
New Bern, NC	WWNB-AM	1490
New Bern, NC	WWNB-FM	103.9
Onley	WESR-FM	103.3
Onley	WESR-AM	1330
Norfolk/Hampton/ Va. Beach	WNIS-AM	790
Richmond	WRNL-AM	910
Richmond	WRVA-AM*	1140
Richmond	WRVA-FM*	98.5
Roanoke	WSNV-FM	93.5
Staunton/Waynesboro	WTON-AM	1240
Tappahannock/Colonial Beach	WNNT-FM	107.5
Tazewell	WKOY-FM	100.9
Warsaw	WNNT-AM	690
Washington, DC	WJFK-FM	106.7
White Stone/Kilmarnock	WIGO-FM	104.9
Winchester	WINC-AM	1400
Wytheville	WXBX-FM	95.3

- ^ Station carries select games only
 - * Station carries night games only
- Stations and markets subject to change.

Check www.hokiesports.com for latest listings.

LISTEN ONLINE: All Virginia Tech IMG Sports Network radio broadcasts and television programs are available exclusively online via HokiesXtra, on hokiesports.com.

LISTEN ON YOUR MOBILE DEVICE OR TABLET: Virginia Tech IMG Sports Network radio broadcasts, including games, talk shows, press conferences and daily interviews are available through the Hokies' mobile app, HokiesXtra. The app is free to download from the iPhone App Store or Android Market.

LISTEN ON SATELLITE RADIO: Virginia Tech football games can be heard each week on SiriusXM Satellite Radio. The exact channel is announced on a weekly basis.

VIRGINIA TECH IMG SPORTS MARKETING 250 South Main St., Suite 224 Blacksburg, VA 24060

Phone: (540) 961-7604 E-mail: hokipoki@vt.edu

VIRGINIA TECH ATHLETICS COMMUNICATIONS

460 Jamerson Athletic Center (0502) Blacksburg, VA 24061 Office Phone: (540) 231-6726; Office Fax: (540) 231-6984 Website: www.hokiesports.com













Bill Dyer

April Goode

Marc Mullen

Rachel Perreault Jimmy Robertson

Donna Smith



Dave Smith is beginning his 40th year with the Virginia Tech Athletics Department and his 22nd full-time season with the Hokie football team. He has been involved with the football team each of his 39 years at Tech.

Smith works with head coach Frank Beamer and the rest of the Virginia Tech coaching staff, while overseeing the day-to-day working of the Athletics Communications Office. Smith also travels with the team to road games.

Smith is a 1970 graduate of Virginia Tech with a degree in English.

All interview requests for Beamer or any coach should be made through Smith by calling (540) 231-6726.



Bryan Johnston is in his 16th year with the Virginia Tech Athletics Department and his 15th full-time season with the Hokie football team.

His main duties with the football team include acting as a liaison between the media and the Virginia Tech football

players and setting up the weekly press conferences, producing the game notes as well as traveling with the team to road games.

A native of Chesapeake, Va., Johnston is a 1999 graduate of the University of South Carolina with a degree in sport administration.

All interview requests for any player should be made through Johnston by calling (540) 231-3387 or bv email at bli@vt.edu.



Dave Knachel is in his 19th year as a full-time employee at Virginia Tech, and has been photographing Hokie sports for 33 years, since he came to the university as a student in 1981.

Prior to joining the Tech staff in 1996, he worked for local newspapers. He has also

volunteered extensively in many capacities with Special Olympics Virginia.

Knachel is responsible for photographic coverage of all varsity sports at Tech including systems for storing and retrieving images from the department's digital

Media requests for digital images of Tech players, coaches and administrators should be made to Knachel preferably by email at dknachel@vt.edu or by calling 540-231-1838.

JUST VIRGINIA TECH, **PLEASE**

While the full name of the school is Virginia Polytechnic Institute and State University, the school is commonly referred to as "Virginia Tech." Founded in 1872, as Virginia Agricultural and Mechanical College, the university changed its named to Virginia Polytechnic Institute in 1896. Fans of the athletics department, as well as media covering the Hokies, shortened the name to VPI, but it eventually became Virginia Tech. The "State University" was added in 1970 to bring the official title to what it is today.

Those covering Hokie athletics are asked to refer to the university as simply "Virginia Tech." Virginia Tech University, VPI and SU, VPI&SU, "Vah Tech," VT or VA Tech are not recognized names and should not be used.



Anne Panella



Damian Salas



John Sours



Stacey Wells

DIRECTORY

Dave Smith (Football Contact)

Assistant A.D. for Athletics Communications (540) 231-6726 vtsid@vt.edu

Bryan Johnston (Co-Football Contact)

Associate Director (540) 231-3387 blj@vt.edu

Bill Dyer

Associate Director (540) 231-8852 wdyer@vt.edu

April Goode

Associate Director (540) 231-8823 a.goode@vt.edu

Marc Mullen

Assistant Director (540) 231-1894 marcm@vt.edu

Rachel Perreault

Assistant Director (540) 231-2228 rachelp5@vt.edu

Jimmy Robertson

Editor, Inside Hokie Sports (540) 231-4134 jrob@vt.edu

Donna Smith

Secretary (540) 231-6726 sidsec@vt.edu

PUBLICATIONS UNIT

Anne Panella

Publications Director (540) 231-7684 apanella@vt.edu

Dave Knachel

Photography Manager (540) 231-1838 dknachel@vt.edu

Damian Salas

Webmaster, hokiesports.com (540) 231-8816 dsalas@vt.edu

John Sours

Graphic/Web Designer (540) 231-6329 isours@vt.edu

Stacey Wells

Graphic/Web Designer (540) 231-6756 swells86@vt.edu

MEDIA

MEDIA INFORMATION

ATHLETICS COMMUNICATIONS

Football media services are coordinated by the Athletics Communications Office, headed by Assistant Athletics Director Dave Smith and Associate Director of Athletics Communications Bryan Johnston. Please direct interview requests for any of the coaches, as well as credential requests, to Smith. All player interview requests should be made to Johnston. For photo requests, please contact photography coordinator Dave Knachel.

The Athletics Communications Office is located on the fourth floor of the Jamerson Athletic Center, which is connected to Cassell Coliseum and the Merryman Athletic Center. The office is next to the Bowman Room.

All media members coming to campus during the week need to stop by the Visitor and Undergraduate Admissions Center at 925 Prices Fork Road to obtain a parking pass.

Media will be responsible for paying any fines they incur while on campus.

THE PRESS BOX

The press box at Lane Stadium/Worsham Field comprises seven levels. Newspaper, radio and television reporters work on the fifth level.

The media area of the press box is accessible via elevators Nos. 4 & 5, which are located on the west side, in the south tower.

Admission to the press box is by credential only. Smoking is not allowed in the stands or in any enclosed area of Lane Stadium, including the press box and rest rooms.

PRESS CREDENTIALS

Virginia Tech issues media credentials under the priorities listed below. These priorities are designed to achieve efficient use of space available for working members of the media at Virginia Tech intercollegiate athletic events.

The Virginia Tech Athletics Communications Office uses an online credentialing system for individual game requests. Email Bryan Johnston at blj@vt.edu for information on how to apply. Requests the week of the game will be honored on a space-available basis and will be left at the Will Call window at Lane Stadium/Worsham Field if they cannot be mailed. Parking passes can not be left at will call.

Spouses, dates, children, equipment carriers and non-workers are restricted from the press box, sidelines and locker rooms. Any abuse of a working credential will result in the media agency losing credential privileges. Credentials will not be issued to any person under the age of 18.

In some instances, due to space limitations, meeting the identified criteria does not guarantee credentials.

Space for the working press, radio and television is allocated by the Virginia Tech Athletics Communications Office, which reserves the right to deny credentials to any outlet.

Virginia Tech does not allow radio stations to broadcast live shows or segments from the 5th level of the press box – before, during or after a game.

REAL-TIME TRANSMISSION

The "real-time" transmission of digital images, audio and data, including live game play-by-play and statistics, of any home game or any Techsponsored media event is the exclusive property of Virginia Tech and/or its rights holder(s). "Realtime" is defined as "live continual coverage or description of an event."

Media members blogging or using Twitter from the press box are subject to all of Virginia Tech's real-time policies.

The Atlantic Coast Conference has adapted an Internet Real-Time Policy. Virginia Tech adheres to this policy.

MEDIA WILL CALL

In most cases, credentials will be mailed. Credentials may be picked up through Friday of a game week from secretary Donna Smith in the Athletics Communications Office. Credentials not mailed or picked up will be held at the public Will Call window located a few steps from elevator No. 5, outside the press entrance to Lane Stadium/Worsham Field. Parking passes can not be left at will call.

PHOTO CREDENTIALS

The NCAA has established a control policy to keep the field free from congestion. Only photographers on assignment and members of the television media are given photo credentials. Freelance or amateur photographers will not be issued credentials.

All photographers must work outside the 30-yard lines as prescribed by the NCAA. Photographers are not permitted in the bench area. On the front line of the sidelines, as well as in the south end zone, photographers are required to kneel. Those photographers shooting from behind the second line, as well as in the north end zone, are allowed to stand.

For those who need to transmit photos electronically, a work room for photographers is available. This room is located in the June Oblinger Shott Media Center, on the ground level beneath the south end zone. A member of the Athletics Communications staff will be on the sidelines to lend assistance during the game.

RIGHTS RESTRICTION

Virginia Tech is and shall be the sole owner of any and all copyrights, intellectual property rights

and proprietary rights for images, sounds and data arising from or during Virginia Tech home athletics contests and Tech-sponsored media events.

The use of photographs, video and/or audio for purposes other than traditional news coverage is forbidden. No redistribution is permitted.

ENG CREW RESTRICTIONS

Electronic news gathering ("ENG") crews acknowledge and agree they shall abide by the following restrictions regarding the use of television footage of home football games of Atlantic Coast Conference ("ACC") schools. If the ACC football game is telecast by ABC or ESPN ("ABC/ESPN Games"), ENG crews (i) may not use television footage of the ABC/ESPN Game, except for excerpts consistent with ABC's or ESPN's, as applicable, news access guidelines, and (ii) may not authorize the use of any such television footage by any third parties. ENG crews acknowledge and agree that ABC and ESPN have the exclusive right to telecast live home football games of ACC schools between 3:30 p.m., and 11 p.m., east coast time (excluding telecasts of games commencing at noon east coast time that extend into overtime or whose start times are delayed by extraordinary circumstances, such as inclement weather).

PARKING

Game day media parking is available on a limited basis in two media-designated areas. Requests for parking credentials should be requested when credentials are requested. If you plan to visit the Tech campus Monday through Friday during work hours (press conference excepted), you must obtain a visitor parking permit.

TELEPHONES

News people desiring their own telephone or ethernet lines should submit requests to Virginia Tech CNS at (540) 231-4350. If you request your own phone, please notify the Athletics Communications Office so we can give the phone company the proper location. The same applies for photographers wishing to activate a phone or ethernet line in the south end zone work room, where two pool phones and one pool ethernet line are provided. Please make all requests well in advance of the game.

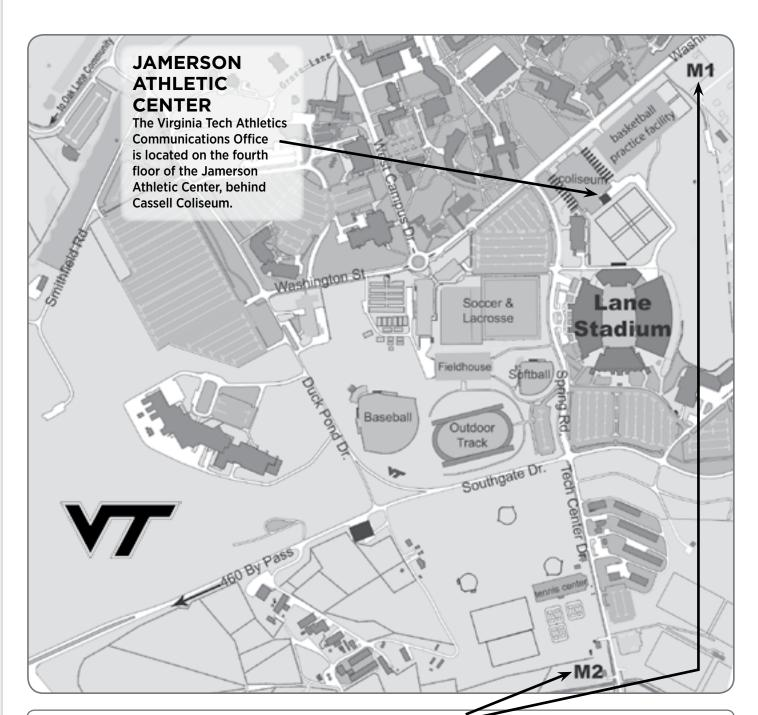
WIRELESS INTERNET

Virginia Tech offers free wireless Internet to members of the media working the game. To be able to use this feature, you must have a wireless (802.11 compatible) card in your laptop, tested and configured prior to arriving. To register for this service, you are encouraged to sign up prior to arriving on game day, or in the press box or

2014 PRESEASON DATES

Sun., Aug. 3	Team reports
Mon., Aug. 4	First day of practice
Mon., Aug. 4 - Fri., Aug. 8	5-day acclimation period
Sat., Aug. 9	Media Day (Media only)
Sat., Aug. 9	First day in full pads
Mon., Aug. 25	First weekly press conference
Wed., Aug. 27	First ACC teleconference
Sat., Aug. 30 Vii	rginia Tech vs. William & Mary

hokiesports.com



GETTING TO CAMPUS

The campus is located in Blacksburg, Va., about 40 miles southwest of Roanoke, Va. To reach the campus from Interstate 81, take Exit 118-B (Christiansburg) onto U.S. Route 460 West. Follow the 460 Blacksburg Bypass and turn right onto Rt. 314.

BY AIR

Roanoke Regional Airport in Roanoke, Va., is served by major domestic airlines. Limousine services provide transportation between the airport and campus. Private planes may land at the Virginia Tech Airport, on campus.

GAME DAY MEDIA PARKING (MEDIA PARKING PASS REQUIRED)

Media parking will be assigned in one of these two locations (M1 or M2).

VISITOR PARKING PERMITS (NON-GAME DAYS)

Visitor parking permits are available at the Visitor Center on 965 Prices Fork Road, Monday-Friday 7:30 a.m.-6 p.m., Saturday 8:30 a.m. -2:30 p.m., and Sunday 1 p.m. -5 p.m. Visitor permits must be signed and dated by an authorized official and displayed 7 a.m. - 5 p.m., Monday through Friday, unless otherwise noted by a sign.

Dave Smith: v	rtsid@vt.edu TYP	ICAL HOKIE GA	Bryan Johnston: blj@vt.edu			
SUNDAY	MONDAY	TUESDAY	WEDNESDAY	THURSDAY	FRIDAY	SATURDAY
Closed Practice No Interviews	Press Luncheon 12-1:30 p.m. Shott Media Center	Practice Players and assistant coaches available after practice;	Beamer on ACC Teleconference Noon	Closed Practice No Interviews	Team Travel or Walk-through Closed; No Player Interviews	Game Day Post Game Coach Beamer
	Treatment and Weights No Interviews	First two periods open to media	Closed Practice Coordinator interviews after practice		Coach Beamer available for group interview	and top requested players available.

south end zone when you arrive. To obtain the URL, please contact Tommy Regan in Athletic Computing Services at vtacs@vt.edu. After registering, your e-mail address will serve as both your user name and password.

POSTGAME INTERVIEWS

All postgame interviews take place in the June Oblinger Shott Media Center, located on the ground level of the south end zone. After a short cool-down period, Coach Frank Beamer will address the media on the podium, followed by four top players. When that session is completed, four or five of the remaining top requested players will meet with the news media after each home game. Media members with special player requests need to make those known prior to the fourth quarter.

A separate room, located directly across the hall from the Tech interview room, is available for interviews with the coaches and players from the visiting team. Directions to both interview areas will be available in the press box or through the Athletics Communications Office. Media access to visiting players will be determined by the visiting SID.

THE ACC ON THE WEB

The ACC site on the Internet is available at www.theACC.com. The site contains current information on all facets of the Atlantic Coast Conference. In addition, in-game scores for football contests involving ACC teams will be updated in-progress. Please contact Mike Finn in the ACC media relations department for more information.

ACC MEDIA SITE

CollegePressBox.com is the official media website for ACC football. Access and download weekly game notes, quotes, statistics, media

guides and more for the conference and each of its 12 member schools throughout the season. Login information will be distributed to accredited media.

INTERVIEW POLICY

Virginia Tech's coaches and players will be available throughout the season for interviews with members of the news media on Tuesdays and Wednesdays of a normal game week. It is important, however, that all requests for interviews be made through the Athletics Communications Office.

Interviews with players and assistant coaches will be held in a 20-minute session after Tuesday's practice. Media may request up to eight players (four offense; four defense) and any assistant coach on Tuesday.

Offensive coordinator Scot Loeffler and defensive coordinator Bud Foster will only be available after Wednesday's practice.

Players may be requested for features only before meetings on Mondays and Tuesdays if it can be arranged around the player's schedule. All phone interviews must be done before practice.

Sunday's practices are closed to the media. On Tuesdays, the stretching and warm-up sessions, plus the first two periods are open to media and pro scouts. The rest of the week is closed to the media, including Friday's walk-through.

At no time will a player's phone number be given out and media are asked not to call, e-mail or contact the players or coaches through social networking websites (i.e., Facebook, Twitter) or ask for their contact information.

Meeting rooms, the weight room, training room, the coach's hallways and office are off-limits to media unless accompanied by a member of the Athletics Communications staff.

WEEKLY PRESS INTERVIEW SESSION

On Mondays prior to each Tech game, Coach Frank Beamer and selected members of the Tech team will be available to meet accredited media in the Shott Center, located in the south end zone. A light lunch will be served at approximately noon with two or three players available at 12:30 p.m., after the meal is served. Coach Beamer will begin his interview session at 1 p.m. All interviews will be held on the podium in the home interview room.

Media covering the press session may park in lot 4 (softball/track) without having to acquire a visitor parking pass. Media parking anywhere else will need a pass.

A video feed of Beamer, along with the players, is available both live and archived on hokietv.com.

TALKING TO COACH BEAMER

The best ways to reach Coach Frank Beamer are at his weekly press interview session on Mondays, on the ACC teleconference on Wednesdays, or after practice on Tuesday or Wednesday.

Any additional requests should be made through Dave Smith at (540) 231-6726.

ACC TELECONFERENCE

The ACC football coaches will be featured on a weekly teleconference, beginning on Wednesday, Aug. 27. The final teleconference, for the Virginia game, will be on Tuesday, Nov. 25. Each coach will be available for 10 minutes.

The teleconference number will be mailed to media members who cover Virginia Tech football. Members of the media can also secure the number and schedule by contacting the ACC office at (336) 851-6062.

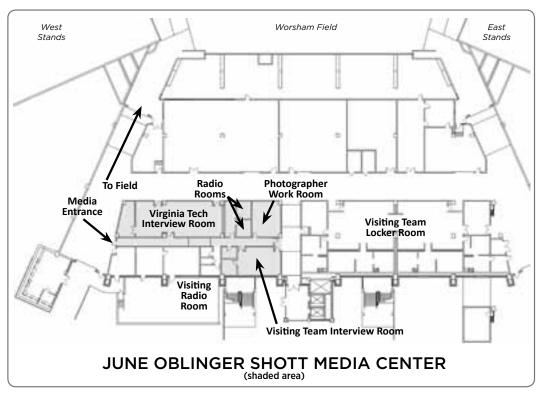
SATELLITE FEED

The ACC provides weekly feeds with highlights, along with coach and player interviews. Information is available through the ACC office.

INJURIES

If a player is injured during the course of a game, an announcement will be made in the press box regarding the type of injury and if the player is expected to return to the game. If a significant injury occurs during practice or during the off-season, an email will be sent to media members who cover the Hokies.

The Athletics Communications office will send out an updated injury report on Thursday evenings 90 minutes following the conclusion of practice for conference games only. There will be no other updates on injuries during the week.





SELECT A CHANNEL

Exciting **VIDEOS** of all aspects of Tech sports and Hokie Nation!

Virginia Tech's OFFICIAL WEBSITE is your one-stop source for information about Hokie varsity sports

KEEPING UP WITH THE **HOKIES**

> ACCESS ALL OF THESE CONNECTIONS AT

hokiesports.com

f of S

Connect with Hokie fans and Virginia Tech Athletics via our FACEBOOK, INSTAGRAM and TWITTER pages

http://www.facebook.com/hokiesports https://twitter.com/hokiesports https://twitter.com/VT_Football http://instagram.com/vthokiefootball

A MONTHLY MAGAZINE for continuing coverage of the Hokies' varsity sports





All Virginia Tech Athletics radio broadcasts and television programs are available exclusively online via HokiesXtra, on **hokie**sports.**com**.



A FREE, WEEKLY ONLINE **PUBLICATION** featuring quick updates about athletics at Virginia Tech



