

# ACADEMIC EXCELLENCE







#### **2013 SCHEDULE**

- Aug. 31 vs. Alabama (Georgia Dome, Atlanta, GA)
- Sept. 7 WESTERN CAROLINA
  - 14 at East Carolina
  - 21 MARSHALL WHITE EFFECT
  - 26 at Georgia Tech (Thursday, ESPN)
- Oct. 5 NORTH CAROLINA HOMECOMING/MAROON EFFECT
  - **PITTSBURGH**
  - **26** DUKE ORANGE EFFECT
- Nov. 2 at Boston College
  - 9 at Miami
  - 16 MARYLAND
  - 30 at Virginia
- Dec. 7 ACC Championship Atlantic vs. Coastal Champions (Charlotte, NC)

#### ON THE COVERS:

Front cover: Frank Beamer enters his 27th year as

head coach of the Hokies in 2013. Since 2001, Virginia Tech has the sixth most wins in college football and the eighth most players drafted in the NFL. Of 228 seniors, 213 have graduated in that time.

Pictured on the inside front cover are Virginia Tech's seniors, including 10 players on the 2013 roster who earned their diplomas as of May 2013. They are Coles, Collins, Edwards, Exum, Gregory, Journell, Miller, Thomas, redshirt junior Wang and Wilson.

The inside back cover features five players who have appeared in the Pro Bowl and are active on NFL rosters: Shayne Graham (currently with the Cleveland

Browns), Michael Vick (Philadelphia Eagles), Duane Brown (Houston Texans), DeAngelo Hall (Washington Redskins) and Kam Chancellor (Seattle Seahawks).

Back cover: Virginia Tech's facilities for athletics are second to none. The football locker room, Steve Johnson Practice Fields and Rector Field House are all conveniently located near Lane Stadium/ Worsham Field.

# **CONTENTS** & CREDITS

2013 OUTLOOK	
Rosters	6-7
2013 Outlook	8-14
Depth Chart	15
Letterwinners/Returning Starters	15
MEET THE FOOTBALL STAFF	
Frank Beamer	18-21
Coaching Staff	23-32
Associate Athletics Director John Ba	ıllein 33
Football Support Staff	34
Videography Staff	
- ' '	
MEET THE HOKIES	
Pronunciation Guide	40
Player Profiles	38-80
Hokie Newcomers	81-83
Walk-ons at Virginia Tech	84
· ·	
STUDENT SERVICES	
Academic Support Services	86
Student Life	87
Athletic Performance	
Strength & Conditioning	88-90
Sport Psychology	91
Sports Nutrition	
Sports Medicine	
Head Impact Research	
, , , , , , , , , , , , , , , , , , ,	
2012 SEASON REVIEW	
Tech in the 2012 NCAA Rankings	95
Season in Review	
2012 Start Chart	
Game-by-Game Box Scores	
Russell Athletic Bowl	
2012 Superlatives	
2012 Statistics	
2012 3tatistics	102-103
HISTORY & THE RECORD BOO	ЭК
Scoring	
Tech's NCAA Marks	
Rushing	
Passing	
Receiving	
Total Offense	
Interceptions	
Punt Returns	
Kickoff Returns	
Punting & Place-kickers	
_	
Team Defense Individual Records	
	_
Team Records	
Season Records	
Miscellaneous Records	
Last Time/Longest Yards	122

Editors - Dave Smith, Bryan Johnston Graphic Designer - John Sours Photography Coordinator - Dave Knachel Production Manager - Anne Panella

Contributors - Larry Hincker and staff of the University Relations Office, Rachel Perreault, Kelly Shuman, Jimmy Robertson, Bill Roth, Damian Salas, Donna Smith, Pamela Linkous, Doug Kern Printing - Southern Printing Co., of Blacksburg, Va.

_ettermen Since 1932	123-127
Hokie All-Americans	
Tech's National Award Winners	
Retired Numbers & Jerseys	
Year-by-Year Scores	
Fech Coaching Records	
Record vs. All Opponents	
Tech and the AP Rankings	
BeamerBall	
Blocked Kicks Under Beamer	
Tech's Defense Under Foster	
Tech's Bowl History	
rech's Bowl Timeline	
ootball Team Awards	148-149
ootball Locker Room	
Steve Johnson Practice Fields	
ane Stadium/Stadium Records	150-153
Hokievision's New Look	152
HOKIES IN THE PROS	
Hokies in the Pros	156-158
Tech Players in the NFL Draft	159
Super Bowl/Pro Bowl Hokies	
Pride and Joy	160
THE ACC & OPPONENTS	
The Atlantic Coast Conference	
Hokie Football Honors in the ACC	
ACC Team Rankings/Honors	
ACC/Opponents Composite Schedule	
Tech Travel Accommodations	
2013-2014 Bowl Information	
Opponents' Quick Facts & Media Info	o166

#### **MEDIA INFORMATION**

Γhe University	170-171
President Charles Steger	172
Director of Athletics Jim Weaver	173
Athletics Staff Directory	174-176
Athletics Management Staff	175
Athletic Fund (Hokie Club)	177
Monogram Club	177
MG College	178-179
ootball Radio Affiliates	179
Athletics Communications Staff	180
Media Information	181-183
Oriving Directions and Parking	182
Media Center Map	183
Keeping Up With the Hokies	184




Photo Credits - Many of the pictures on the covers of this year's Virginia Tech Football Media Guide were taken by Dave Knachel, coordinator of photography for Athletics Communications. NFL photos on the cover and throughout the guide were taken by various photographers and provided by NFL teams.

Knachel provided most of the photographs inside the book with assistance from Brittany Tatum and Michael Shroyer. Other photographic contributors include Woody Veasey, Whitney Davis, Austin Hodges, Ivan Morozov, Gene Dalton, John Cook, Jack Gaking and Wayne Scarberry of The Roanoke Times, Bill Setliff, Jim Baninger, Jim Hudelson, David Silverman, Tom Wolf, Robert L. Smith, Damian Salas, Tyler Henderson, Scott Cunningham, Dan Grogan, J.C. Ridley, Frank DiBrango, Lee Coleman, Harry Scull, Jr., Pro Football Hall of Fame, NFL Communications, Jennifer Bolling of Picsee Studio, Metzger Studios and the photographers of Virginia Tech Visual Communications.

Virginia Tech does not discriminate against employees, students, or applicants on the basis of age, color, disability, gender, national origin, political affiliation, race, religion, sexual orientation, genetic information, veteran status, or any other basis protected by law.

Anyone having questions concerning discrimination or accessibility should contact the Office of Equity and Access in Human Resources, North End Center, Suite 2300 (0138), 300 Turner Street NW, Blacksburg, VA 24061, (540) 231-9331.

#### **TECH QUICK FACTS**

Location: Blacksburg, Va. Founded: 1872

Enrollment: 31,000+ full-time students

President: Dr. Charles W. Steger Director of Athletics: Jim Weaver

Office Phone: (540) 231-3977 Faculty Athletics Representative:

Dr. Larry Killough

Ticket Manager: Sandy Smith Office Phone: (540) 231-6731

Media Relations: Dave Smith (540) 231-6726 Sports Information Fax: (540) 231-6984 Nickname: Hokies

Colors: Chicago maroon and burnt orange <u>Conference: Atlantic Coast (</u>Coastal Division)

Football Began: 1892 All-Time Football Record: 697-439-46 (119 seasons)

Stadium: Lane Stadium/Worsham Field

Capacity: 65,632

Turf: natural grass (Patriot Bermuda)

Head Coach: Frank Beamer (Virginia Tech, '69)

Best Way To Contact:

Through Athletics Communications Office

Beamer's Record at Tech: 216-104-2 (26 years)

Beamer's Overall Record: 258-127-4 (32 years)

Hokies' 2012 Record: 7-6

(winner of the Russell Athletic Bowl)

Conference Record: 4-4

Offensive System: Multiple Defensive System: 4-2-5

Lettermen Returning: 50

Lettermen Lost: 17

Starters Returning: 15

Starters Lost: 7

(also return starting punter & PK)

Tech Athletics on the Internet:

www.hokiesports.com

University Home Page: www.vt.edu/

Tech Football on Twitter: @VT\_Football

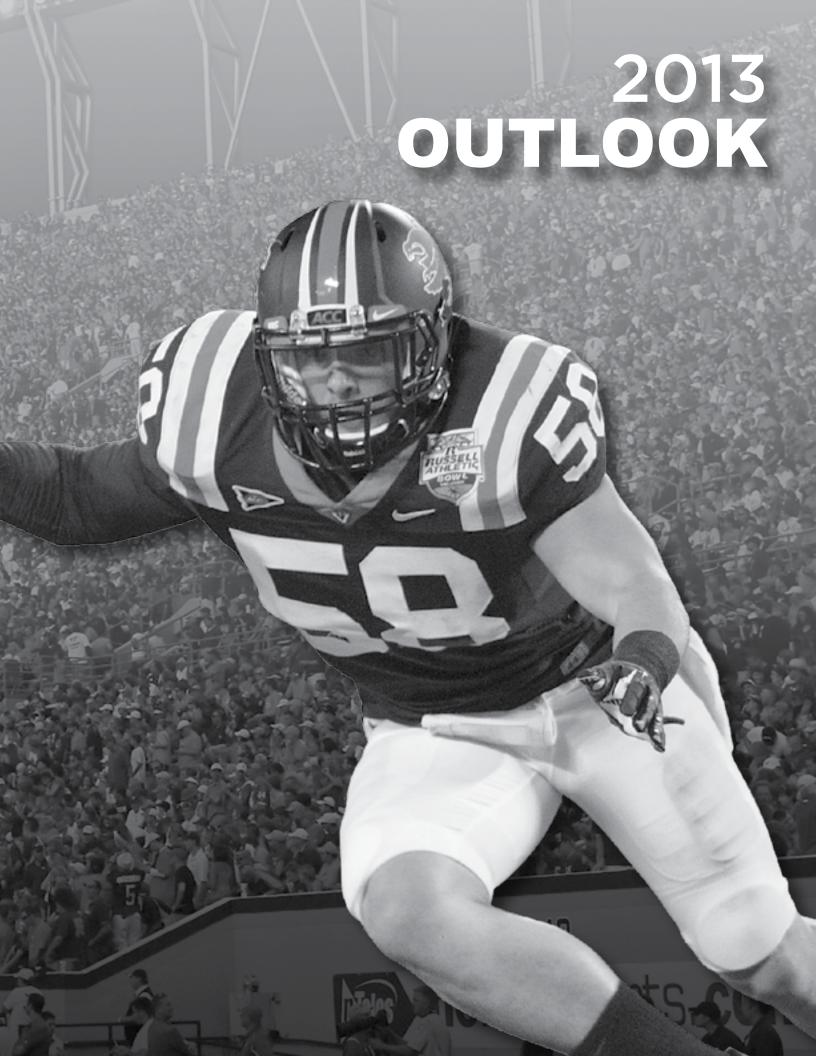
#### WHAT IS A HOKIE?

That's a frequently asked question in Virginia Tech athletics, and the answer leads all the way back to 1896 when Virginia Agricultural and Mechanical College changed its name to Virginia Polytechnic Institute. With the change came the necessity for writing a new cheer, and a contest for that purpose was held by the student body. Senior O.M. Stull won first prize for his "Hokie" yell which is still used today. Later, when asked if "Hokie" had any special meaning, Stull explained the word was solely the product of his imagination and was used only as an attention-getter for his yell. It soon became a nickname for all Virginia Tech teams and those people loyal to Tech athletics. The official school colors – Chicago maroon and burnt orange – also were introduced in 1896. They were chosen because they made a "unique combination" not worn elsewhere at the time.

VIN

The HokieBird -Virginia Tech's Iovable mascot





# 2013 VIRGINIA TECH ROSTERS

NI-	NI		D	114	1474	CI.		High Caba at
No.	Name	vl 1	Pos.	Ht.	Wt.	Cl.	Hometown	High School
45 97	Brooks Abbott	1	PK	6-2	182	So.	Jacksonville, Fla.	The Bolles School
87	Dewayne Alford	-	DE	6-2	247	r-Fr.	Suffolk, Va,	Nansemond River
64	Matt Arkema	1	OL	6-3	287	r-Jr.	Midlothian, Va.	Midlothian
60	Woody Baron	-	DT	6-1	260	Fr.	Nashville, Tenn.	Brentwood Academy
32	Riley Beiro	2	FB	5-9	228	r-Jr.	McLean, Va.	McLean
55	Brent Benedict <sup>3</sup>	1	OL	6-5	304	r-Jr.	Jacksonville, Fla.	The Bolles School
8	Detrick Bonner	2	FS	6-0	198	r-Jr.	McDonough, Ga.	Luelia
	Michael Brainard	-	WR	6-0	190	r-So.	Clifton, Va.	Paul VI
38	Michael Branthover	1	Р	5-9	184	Jr.	Dayton, Md.	DeMatha
	Drew Burns	-	LB	6-3	206	r-Fr.	Chesapeake, Va.	Grassfield
	Nick Bush	-	СВ	5-10	177	r-Jr.	Lebanon, Va.	Lebanon
82	Willie Byrn	1	WR	5-11	177	r-Jr.	Virginia Beach, Va.	First Colonial
15	Joel Caleb	-	WR	6-2	211	r-Fr.	Midlothian, Va.	Clover Hill
	Chris Caver	-	СВ	5-6	170	r-Jr.	Hampton, Va.	Hampton
40	Deon Clarke	-	LB	6-2	214	r-Fr.	Richmond, Va.	L.C. Bird
4	J.C. Coleman	1	TB	5-8	192	So.	Chesapeake, Va.	Oscar Smith
18	D.J. Coles <sup>2</sup>	3	WR	6-4	226	r-Sr.	Maidens, Va.	Goochland
42	J.R. Collins	3	DE	6-2	261	r-Sr.	Stafford, Va.	Brooke Point
72	Augie Conte	-	OL	6-5	277	r-Fr.	Richmond, Va.	Blessed Sacrament Huguenot
59	Eddie D'Antuono	-	LS	6-6	256	r-Fr.	Alexandria, Va.	Bishop Ireton
41	Derek DiNardo	2	LB	6-0	210	r-Jr.	Virginia Beach, Va.	Cox
43	Seth Dooley	_	DE	6-4	237	Fr.	Salem, Va.	Glenvar
39	Daniel Dyer	2	ТВ	5-9	196	r-Jr.	Salem, Va.	Salem
00	Josh Eberly	-	LB	5-8	190	r-Fr.	Broadway, Va.	Broadway
14	Trey Edmunds	_	TB	6-1	212	r-Fr.	Danville, Va.	Dan River
24	Tariq Edwards	2	LB	6-2	237	r-Sr.	Cheraw, S.C.	Marlboro County
4	Ken Ekanem	-	DE	6-3	249	r-Fr.	Centreville, Va.	Centreville
1	Antone Exum	3	CB	6-1	224	r-Sr.	Glen Allen, Va.	Deep Run
31	Brandon Facyson	-	СВ	6-2	173	Fr.	Newnan, Ga.	Northgate
79	Caleb Farris	1	OL	6-3	309	Jr.	Lexington, Va.	Rockbridge
26	Desmond Frye	1	FS	6-2	182	So.	- ·	Thomas Dale
	•	3					Chester, Va.	
17	Kyle Fuller		CB	6-0	193	Sr.	Baltimore, Md.	Mount St. Joseph
47	Greg Gadell	-	FB	5-10	195	r-Jr.	Vienna, Va.	Bishop O'Connell
99	James Gayle	3	DE	6-4	269	r-Sr.	Hampton, Va.	Bethel
63	Laurence Gibson <sup>1</sup>	1	OL	6-6	303	r-Jr.	Sierra Vista, Ariz.	Buena
70	Jake Goins	-	OL	6-5	305	r-So.	Midlothian, Va.	Manchester
23	Der'Woun Greene	-	FS	5-10	172	r-Fr.	Portsmouth, Va.	Woodrow Wilson
22	Tony Gregory	3	ТВ	6-0	185	r-Sr.	Virginia Beach, Va.	First Colonial
12	Trey Gresh	2	QB	6-1	212	r-Jr.	Blacksburg, Va.	Blacksburg
97	Kris Harley	1	DT	6-1	282	r-So.	Indianapolis, Ind.	Warren Central
	Jeremy Haynes	-	DE	6-3	222	r-Fr.	South County, Va.	South County
46	Griffin Hite	-	FB	5-11	226	r-So.	Blacksburg, Va.	Blacksburg
29	Fuller Hoepner	-	TE	6-2	227	r-Jr.	Chesterfield, Va.	Cosby
98	Derrick Hopkins	3	DT	6-0	306	Sr.	Highland Springs, Va.	Highland Springs
27	A.J. Hughes	1	Р	6-1	190	So.	Terre Haute, Ind.	Terre Haute North Vigo
21	Mark Irick	-	WR	6-3	204	r-Fr.	St. Matthews, S.C.	Calhoun County
	Carl Jackson	-	СВ	5-9	174	r-Jr.	Tyrone, Ga.	Woodward Academy
49	Dakota Jackson	-	TE	6-4	263	r-Fr.	Roanoke, Va.	Northside
34	Kyshoen Jarrett	2	ROV	5-11	195	Jr.	Tannersville, Pa.	East Stroudsburg South
	Connor Jessop	-	QB	6-3	204	r-Fr.	Ashburn, Va.	Broad Run
	Austin Jones	-	WR	6-3	182	r-Fr.	Mason, Ohio	Cincinnati Hills Christian Academy
	Greg Jones	-	FS	6-2	197	r-Fr.	Lorton, Va.	Lake Braddock
53	Jarontay Jones	-	DE	6-2	240	r-Fr.	Lithonia, Ga.	Stephenson
89	Cody Journell	2	PK	6-0	195	r-Sr.	Ripplemead, Va.	Giles
	Ethan Keyserling	-	Р	6-2	205	r-Jr.	Chapel Hill, N.C.	East Chapel Hill
80	Demitri Knowles	1	FL	6-1	177	r-So.	Freeport, Bahamas	Liberty Christian (Va.) Academy
6	Mark Leal	2	QB	6-1	213	r-Jr.	Greenacres, Fla.	Atlantic
92	Luther Maddy	2	DT	6-1	288	Jr.	Delray Beach, Fla.	Atlantic
88	Ryan Malleck	2	TE	6-4	244	Jr.	Point Pleasant, N.J.	Point Pleasant Borough
28	Chris Mangus	-	ТВ	5-11	187	r-Fr.	Raleigh, N.C.	Broughton
_5	55Buo			J 11	-5,			300

Jonathan McLaughlin ..OL Augie Conte .....OL Andrew Miller ......C Adam Taraschke .....OL

David Wang .....OL

Caleb Farris .....OL

Demitri Knowles .....FL

Duan Perez-Means...... TE Willie Byrn..... WR

Charley Meyer ..... WR E.L. Smiling ...... WR

Zack McCray ..... TE

Dewayne Alford.....DE Ryan Malleck ..... TE Cody Journell .....PK

Dadi Nicolas .....DE

Matt Roth .....DE Luther Maddy .....DT Justin Taylor ......DE

Alston Smith .....DT Nigel Williams ......DT

Corey Marshall .....DE

Kris Harley .....DT

Derrick Hopkins.....DT James Gayle .....DE

76

79

80

81

83

85 86

87

90

91

93 94

95

96 97

98

No.	Name	vl	Pos.	Ht.	Wt.	CI.	Hometown	High School	2013 NUMERICAL ROSTER
30	Donaldven Manning	1	СВ	5-9	155	So.	Miami, Fla.	Miami Central	1 Antone ExumCB
	Marcus Mapp	-	OL	6-4	286	r-So.	Painter, Va.	Nandua	2 Donovan RileyCB
96	Corey Marshall	2	DE	6-1	267	Jr.	North Dinwiddie, Va.	Dinwiddie	3 Logan Thomas QB
86	Zack McCray	2	TE	6-4	256	r-Jr.	Forest, Va.	Brookville	4 J.C. ColemanTB 4 Ken EkanemDE
35	Dahman McKinnon	_	LB	6-0	207	r-Fr.	Hope Mills, N.C.	South View	5 Joshua Stanford WR
71	Jonathan McLaughlin <sup>2</sup>	_	OL	6-4	310	Fr.	Mauldin, S.C.	Mauldin	6 Mark Leal QB
83	Charley Meyer	_	WR	6-1	205	r-Fr.	Richmond, Va.	Benedictine	8 Detrick Bonner FS
	• •						·		9 Brenden Motley QB
74	Andrew Miller	3	С	6-4	304	r-Sr.	Bassett, Va.	Bassett	12 Trey Gresh QB 13 Davion TookesCB
9	Brenden Motley	-	QB	6-3	207	r-Fr.	Christiansburg, Va.	Christiansburg	14 Trey EdmundsTB
90	Dadi Nicolas	1	DE	6-2	223	r-So.	Delray Beach, Fla.	Atlantic	15 Joel Caleb WR
67	Parker Osterloh	-	OL	6-8	301	Fr.	Williamsburg, Va.	Warhill	16 Carlis Parker QB
16	Carlis Parker	-	QB	6-3	180	Fr.	Stateville, N.C.	Statesville	17 Kyle FullerCB
81	Duan Perez-Means	2	TE	6-4	237	r-Jr.	Richmond, Va.	Hermitage	18 D.J. Coles WR 21 Mark Irick WR
33	Darius Redman	-	TE	6-4	259	r-So.	Washington, D.C.	H.D. Woodson	22 Tony GregoryTB
2	Donovan Riley	1	СВ	5-11	200	So.	Reistertown, Md.	Baltimore Poly	23 Der'Woun Greene FS
_	Brian Rody	-	QB	6-6	221	r-So.	Ashburn, Va.	Stone Bridge	24 Tariq EdwardsLB
91	Matt Roth	1	DE	6-4	241	r-So.	St. Augustine, Fla.	Nease	25 Jerome WrightTB
91							•		26 Desmond Frye FS
	T.J. Shaw	-	FS	5-10	175	r-So.	Rocky Mount, Va.	Franklin County	27 A.J. HughesP 28 Chris MangusTB
69	Mark Shuman	-	OL	6-7	307	r-Jr.	Fork Union, Va.	Fork Union	29 Fuller HoepnerTE
85	E.L. Smiling	-	WR	6-4	212	r-Jr.	Stafford, Va.	Brooke Point	30 Donaldven ManningCB
94	Alston Smith	-	DT	6-2	284	r-Fr.	Virginia Beach, Va.	Cox	31 Brandon FacysonCB
	Zach Snell	-	FS	5-10	186	r-Fr.	Christiansburg, Va.	Christiansburg	32 Riley BeiroCB
65	Joe St. Germain	1	LS	6-0	212	r-Jr.	Los Alamitos, Calif.	Mater Dei	33 Darius RedmanTE 34 Kyshoen Jarrett ROV
5	Joshua Stanford	-	WR	6-1	188	r-Fr.	Mississauga, Ontario, Can.	Martin Luther King (Ga.)	35 Dahman McKinnon LB
75	Adam Taraschke	_	OL	6-5	292	r-Fr.	Fredericksburg, Va.	Riverbend	36 Chase WilliamsLB
93	Justin Taylor <sup>1</sup>	_	DE	6-2	246	r-So.	Norwood, N.C.	South Stanly	37 Ronny VandykeOLB
55	Maurice Taylor	_	TB	5-8	169	r-So.	Dillwyn, Va.	Buckingham County	38 Michael Branthover P
	Quinton Taylor	_	QB	6-1	200	r-Fr.	Chester, Va.	Thomas Dale	39 Daniel DyerTB 40 Deon ClarkeLB
2	•		-				·		41 Derek DiNardoLB
3	Logan Thomas	3	QB	6-6	260	r-Sr.	Lynchburg, Va.	Brookville	42 J.R. CollinsDE
13	Davion Tookes	-	СВ	5-10	171	r-Fr.	Fairburn, Ga.	Creekside	43 Seth DooleyDE
48	Josh Trimble	1	LB	5-11	200	r-So.	Ashburn, Va.	Bishop O'Connell	44 Devin VandykeLB
58	Jack Tyler	3	LB	6-1	236	r-Sr.	Oakton, Va.	Oakton	45 Brooks AbbottPK 46 Griffin HiteFB
44	Devin Vandyke	-	LB	6-1	212	r-Fr.	Lorton, Va.	South County	47 Greg GadellFB
37	Ronny Vandyke	1	OLB	6-3	215	r-So.	Lorton, Va.	South County	48 Josh TrimbleLB
76	David Wang	2	OL	6-2	288	r-Sr.	Ashburn, Va.	Stone Bridge	49 Dakota Jackson TE
62	Ross Ward	-	DT	6-3	303	r-So.	Virginia Beach, Va.	Kellam	51 Jack WillenbrockOL
	Malcolm Westbrook	_	WR	6-2	185	r-Fr.	Alexandria, Va.	Bishop Ireton	53 Jarontay JonesDE 55 Brent BenedictOL
51	Jack Willenbrock	_	OL	6-2	245	r-Fr.	Glenmoore, Pa.	Downingtown East	58 Jack TylerLB
36	Chase Williams	2	LB	6-2	235	r-Jr.	Leesburg, Va.	Loudoun County	59 Eddie D'AntuonoLS
		-	DT				G,		60 Woody BaronDT
95	Nigel Williams			6-3	270	r-Fr.	Richmond, Va.	Benedictine	62 Ross WardDT
66	Tyrel Wilson	3	DE	6-1	228	r-Sr.	Hampton, Va.	Hampton	63 Laurence GibsonOL
	Hunter Windmuller	-	Р	6-3	170	r-Fr.	Oakton, Va.	Flint Hill School	64 Matt ArkemaOL 65 Joe St. GermainLS
25	Jerome Wright	-	TB	5-11	223	Fr.	Richmond, Va.	Highland Springs	66 Tyrel WilsonDE
									67 Parker OsterlohOL
	attended Hargrave Military								69 Mark ShumanOL
	attended Fork Union Milita			Va.)					70 Jake GoinsOL

<sup>&</sup>lt;sup>2</sup> Also attended Fork Union Military Academy (Va.)

#### **VIRGINIA TECH'S 2013 RECRUITING CLASS**

V C	,,,,	./、.		. • .			CEAGO
Name	vl	Pos.	Ht.	Wt.	CI.	High School	Hometown
Braxton Pfaff	-	OL	6-4	285	Fr.	Lynchburg, Va.	Liberty Christian Acad.
Wyatt Teller	-	DE	6-5	250	Fr.	Bealeton, Va.	Liberty
Jamieon Moss	-	LB	6-2	210	Fr.	Elizabeth City, N.C.	Northeastern
Kyle Chung	-	OL	6-4	280	Fr.	Ponte Vedra Beach, Fla.	Ponte Vedra
David Prince	-	ATH	6-0	185	Fr.	Roanoke, Va.	Patrick Henry
Cequan Jefferson	-	CB	5-9	175	Fr.	Richmond, Va.	Henrico
Deon Newsome	-	ATH	6-0	180	Fr.	Hampton, Va.	Hampton
Andrew Motuapuaka	-	LB	6-0	225	Fr.	Virginia Beach, Va.	Salem
Kendall Fuller	-	CB	5-11	180	Fr.	Baltimore, Md.	Our Lady Of Good Counsel
Charles Clark	-	FS	6-0	180	Fr.	Suffolk, Va.	King's Fork
D.J. Reid	-	TB	6-0	205	Fr.	Chester, Va.	Thomas Dale
Bucky Hodges	-	QB	6-5	230	Fr.	Virginia Beach, Va.	Salem
Holland Fisher	-	FS	6-2	200	Fr.	Richmond, Va.	Manchester
Anthony Shegog	-	FS	6-2	200	Fr.	Stafford, Va.	North Stafford

<sup>&</sup>lt;sup>3</sup> Also attended the University of Georgia

## OFFENSIVE LINE

#### **HEADLINES**

Key Losses: tackle Nick Becton; tackle Vinston Painter

Key Returnees: center Andrew Miller; guard Brent Benedict; guard David Wang

The Hokies return the middle of their offensive line intact, but have no one with a start or appreciable playing experience on the roster at tackle.

Point of Interest: New line coach Jeff Grimes will find a way to get his five best players on the field. During the spring, 11 of Grimes' 14 linemen worked at more than one position, with five trying out three different spots.

Player to Watch: Caleb Farris was a key player last season helping out where needed in the middle of the Hokies' offensive line. This fall, Farris is definitely in the mix to earn a starting job. The question may be where? During the spring, Farris saw work at both guard positions, as well as center.

#### **TACKLE**

Laurence Gibson (r-Jr.) — A natural tackle, though he has played some at guard ... Is coming off a good spring ... Tall, strong and physical ... Has really good power for his size ... Has improved his quickness and body control ... Just needs to become more consistent.

Jonathan McLaughlin (Fr.) – Enrolled in January after spending a semester at Fork Union Military Academy ... Performed well in the spring but still needs to improve his strength and condition his body ... Possesses a great drive to be good ... Has competed every day like he deserved to be competing for a starting job ... Will get a chance to do that in August.

Mark Shuman (r-Jr.) – Worked at both tackle and guard during the spring ... Has the physical capability to play either position ... Possesses a lot

of potential and needs to show it ... Will get the opportunity to step up when practice resumes.

Augie Conte (r-Fr.) – Has good physical attributes, including a great frame and great strength ... Played a little bit at guard in the spring but most of his time was spent at tackle ... Still has some things he needs to concentrate on but has a good chance to figure into the depth at tackle.

#### **GUARD**

Andrew Miller (r-Sr.) — The Hokies' most experienced lineman ... Started all 14 games at center in 2011 and the first seven games last year before suffering a broken ankle ... Was asked to move to guard midway through spring practice ... Is both physically and mentally tough ... Benefits from his wrestling background ... Has the ability to handle a tackle on his own ... Has a chance to really help the team at guard.

Brent Benedict (r-Jr.) — A tough player who shows up to work hard every day ... Is really strong ... Picked up some valuable experience last season while starting six games at right guard and playing in all 13 ... Still has to improve in certain areas but will do that ... Is definitely in the mix at guard.

Adam Taraschke (r-Fr.) – Got some work at guard and tackle last year ... Appears to be more natural at guard ... Has the kind of build coaches like at the position ... Still has a way to go but the coaches are hoping he has the potential to help this fall.

Jake Goins (r-So.) — A coachable player who played with good effort in the spring ... Has worked some at tackle and guard ... Right now he is more natural at guard but he has the frame to play either.

#### **CENTER**

Caleb Farris (Jr.) – A versatile player who is smart, mature and tough ... Is definitely in the mix to earn a starting job ... Started five games at center last fall after Andrew Miller was injured ... Also got some practice time at guard ... Worked at both guard positions and center during the spring ...

#### **RETURNERS**

No.	Name	CI.	Pos.
64	Matt Arkema	r-Jr.	C/OG
55	Brent Benedict	r-Jr.	OG
72	Augie Conte	r-Fr.	OT
79	Caleb Farris	Jr.	OG/C
63	Laurence Gibson	r-Jr.	OT
70	Jake Goins	r-So.	OT/G
	Marcus Mapp	r-So.	OG
71	Jonathan McLaughlin	Fr.	OT
74	Andrew Miller	r-Sr.	C/OG
67	Parker Osterloh	Fr.	OT
69	Mark Shuman	r-Jr.	OT/G
75	Adam Taraschke	r-Fr.	OG
76	David Wang	r-Jr.	OG/C
62	Ross Ward	r-So.	OT
51	Jack Willenbrock	r-Fr.	С

#### **NEWCOMERS**

Name	CI.	Pos.
Kyle Chung	Fr.	С
Braxton Pfaff	Fr.	OG/OT

Has benefited from the strength and conditioning program.

David Wang (r-Jr.) — Has the skill set to excel, particularly at center, but has struggled to stay healthy ... Started 10 games last season at left guard ... Only played in a combined seven games the previous three seasons and sat out the majority of 2013 spring practice ... Isn't the biggest player, but is really quick and athletic ... Could give the line a boost.

Matt Arkema (r-Jr.) — Has the ability to play guard or center ... Started two games at left guard last season ... Saw action in three other games ... Spent the majority of the spring at center ... A team-first player who excels in the weight room.

## COACH **GRIMES**ON THE **OFFENSIVE LINE**:

My first objective in the spring was to try to establish a culture, try to build an identity that starts with toughness, aggression and a blue-collar work ethic. I think we made some progress but we still have a long way to go. The next objective was just to teach them the new offense, the new terminology. We are doing some things that are a little bit different, and in the spring we put in part of the offense. I think now that we have the base in, we will be able to go a lot faster once we get to fall camp. What I like about this group is we have some eager kids who want to do well and are coachable, but want to only takes you so far ... we have to get better.



# RECEIVERS & TIGHT ENDS

#### WIDE RECEIVER

**D.J. Coles (r-Sr.)** – A natural pass catcher and leader ... Tech's most experienced receiver ... Sat out last season with a knee injury ... Caught 36 passes in 2011 ... Did a good job in the spring but was playing above his ideal weight ... Needs to become more consistent ... Improving his overall quickness and conditioning will be a point of emphasis during the summer ... A matchup nightmare in the slot.

**Demitri Knowles (r-So.)** – A talented player who will be counted on for a lot of different things this fall ... Showed in the spring that he is more than just a deep threat ... Is confident in his ability and doesn't let pressure get to him ... Is as fast as you can get ... Developed consistency during the spring ... Will only get better as he continues to put on muscle ... Needs to work hard over the summer.

Joshua Stanford (r-Fr.) — A young player with very little game experience ... Entered spring practice as one of the Hokies' top receivers and stayed that way throughout the session ... His skill set fits the Tech offense really well ... Must continue building confidence and consistency ... Has a chance to become an outstanding player.

Charley Meyer (r-Fr.) – The kind of player you want in your program ... Began the spring in the bottom half of the depth chart ... Opened everybody's eyes with his toughness, route running, ability to catch the football in traffic and his overall consistency ... Is now a guy who will be counted on to play a lot.

**Joel Caleb (r-Fr.)** – Is still working on the transition to receiver after playing quarterback in high school ... His route running improved throughout the

#### **HEADLINES**

Key Losses: split end Marcus Davis; split end Cory Fuller; flanker Dyrell Roberts; tight end Randall Dunn

**Key Returnees:** split end **D.J. Coles**; tight end **Rvan Malleck** 

Coles, who had 36 catches in 2011 but was sidelined the entire 2012 season, is the only senior among the receivers and tight ends. Malleck's seven career starts are the only starts among the tight ends and equal the combined career starts among the wide receivers.

**Point of Interest: Charley Meyer**, an invited walk-on, started spring practice near the bottom of the depth chart at wide reciever but ended it as a player who is expected to get significant playing time come fall.

Player to Watch: Redshirt junior Zack McCray was moved to tight end in practices late last season after spending all his time at defensive end and tackle the past three years. McCray, who was a tight end in high school, was slowed by an early spring injury, but showed enough progress to keep the coaches excited.



spring ... Has strong hands and seldom drops the ball ... Is tough to tackle ... Plays fast when he's not thinking ... Needs to get in the playbook over the summer and make sure he is doing the little things ... Has all the tools to be a good receiver.

E.L. Smiling (r-Jr.) – Coaches are looking for him to take the next step and help provide good depth this fall ... Did some really good things in the spring ... Needs to put in the work and build on that over the summer and show some strides when he returns in the fall.

### COACH MOOREHEAD ON THE WIDE RECEIVERS:

Coming off of the spring practices, we were emphasizing a couple of things — overall effort as a position catching the football and establishing a toughness about ourselves. I think the guys did a really good job of that. We had a bunch of good practices and a bunch of good scrimmages where different guys did different things. That was good to see. As we were finishing our last practice, we were getting better and I was actually disappointed that we didn't have another 15 to go.

#### **TIGHT END**

Ryan Malleck (Jr.) – Stepped up big in the spring and separated himself at the position ... Much improved as a blocker ... Is catching the ball with more consistency ... Can play both the Y position (on the line) as well as H-back ... Took advantage of the off-season program in the weight room ... Is number one at TE heading into August.

Zack McCray (r-Jr.) – Moved over from the defense ... Started practicing at tight end late last season ... Missed some valuable time early in the spring but got better down the stretch ... Understands leverage and the run blocking aspect but must be more physical at the point of attack ... Has shown he can catch the ball ... A great move for the Hokies.

**Duan Perez-Means (r-Jr.)** — Another former defensive end ... Plays with great effort and does his job ... Is still working on some of the mental aspects ... Makes the Hokies bigger and longer at the position ... Has shown promise, but the Hokies are hoping to get more out of him this fall.

# COACH **STINESPRING** ON THE **TIGHT ENDS**:

I feel better coming out of the spring. From where we started to where we finished, we were much improved. For us, strength is critical. We are only going to be so athletic, but we have to keep working at it. If we had a nemesis in the spring it was that we put too many balls on the ground. We need to catch a lot of balls this off-season. Along with getting stronger, that has to be a top priority for us. In this offense, we will be able to catch a lot of balls.

#### **RETURNERS**

No.	Name	Class	Pos.
82	Willie Byrn	r-Jr.	FL
15	Joel Caleb	r-Fr.	FL
18	D.J. Coles	r-Sr.	SE
21	Mark Irick	r-Fr.	SE
49	Dakota Jackson	r-Fr.	TE
	Austin Jones	r-Fr.	SE
83	Charley Meyer	r-Fr.	SE
80	Demitri Knowles	r-So.	FL
88	Ryan Malleck	Jr.	TE
	Carlis Parker	Fr.	SE
86	Zack McCray	r-Jr.	TE
81	Duan Perez-Means	r-Jr.	TE
33	Darius Redman	r-So.	TE
85	E.L. Smiling	r-Jr.	SE
5	Joshua Stanford	r-Fr.	SE

#### **NEWCOMERS**

Name	Class	Pos.
Deon Newsome	Fr.	FL
David Prince	Fr.	FL

## **RUNNING BACKS & QBS**

#### **HEADLINES**

Key Loss: fullback Joey Phillips

**Key Returnees:** quarterback **Logan Thomas**; tailback **J.C. Coleman** 

Thomas' decision to return to Virginia Tech for his senior season, combined with the debut of three new offensive coaches, including offensive coordinator and quarterbacks coach Scot Loeffler, have brought a new enthusiasm to the Tech offense.

Point of Interest: While Logan Thomas' continued development under a new coach has been of the utmost importance to the Hokies, even more attention might be focused on the quest for better productivity at the tailback position.

Players to Watch: Redshirt freshman Trey Edmunds has garnered much of the public attention as the Hokies attempt to rebuild their running game, but the coaches are also keeping an eye on the status of senior Tony Gregory, who could be an added asset if he is healthy.

#### **TAILBACK**

J.C. Coleman (So.) – Had a great off-season in the weight room ... Has gotten stronger and it shows ... Enjoyed a good spring and took on more of a leadership role ... Is good mentally with the new offense and what he is supposed to do ... Ended last fall as the Hokies' starting tailback ... Did a great job of picking up pressure as a blocker ... His 21 pass receptions were fourth-highest on the team ... Has gotten himself in position to be even more of a factor this season.



Trey Edmunds (r-Fr.) — A serious contender for the starting job ... Is still a little raw, but did a lot good things in the spring ... Brings plenty of power and speed to the lineup ... Coaches were close to playing him last season but opted to redshirt him ... Used that time to learn and get stronger ... Is doing everything in his power to get on the field.

Tony Gregory (r-Sr.) – Someone to keep an eye on ... Did a lot of good things last season when he was healthy ... Was on the verge of becoming the starter when he suffered an injury against Bowling Green ... Missed the majority of spring practice with a rib injury ... Has speed, ability and some toughness ... An x-factor who can help out in space and as a tailback.

Chris Mangus (r-Fr.) — A promising young player who missed last season due to injury ... Showed some flashes of his ability during the spring and made progress from a mental standpoint ... Has a lot of big-play potential, just needs to be more consistent ... Could do a lot of things for the team this fall.

#### **FULLBACK**

Riley Beiro (r-Jr.) — Did a lot of good things for the Hokies in a limited role last season ... Is tough and athletic ... Sat out a lot of contact work in the spring while rehabbing from shoulder surgery that ended his season ... Is a top candidate to start but has a lot of ground to make up ... August will be critical.

Fuller Hoepner (r-Jr.) — Brings something to the table ... Moved over from tight end in the spring ... Worked extremely hard in the weight room ... Has some size the other guys don't have ... A former high school quarterback who is smart, tough and athletic.

#### **RETURNERS**

No.	Name	Class	Pos.
32	Riley Beiro	r-Jr.	FB
4	J.C. Coleman	So.	ТВ
39	Daniel Dyer	r-Jr.	TB
14	Trey Edmunds	r-Fr.	TB
47	Greg Gadell	r-Jr.	FB
22	Tony Gregory	r-Sr.	TB
12	Trey Gresh	r-Jr.	QB
46	Griffin Hite	r-So.	FB
29	Fuller Hoepner	r-Jr.	FB
	Connor Jessop	r-Fr.	QB
6	Mark Leal	r-Jr.	QB
28	Chris Mangus	r-Fr.	TB
	Brenden Motley	r-Fr.	QB
	Brian Rody	r-So.	QB
	Maurice Taylor	r-So.	TB
3	Logan Thomas	r-Sr.	QB
25	Jerome Wright	Fr.	FB

#### **NEWCOMERS**

Name	Class	Pos.
Bucky Hodges	Fr.	QB
D.J. Reid	Fr.	TB

### COACH SHANE BEAMER ON THE RUNNING BACKS:

I'm pleased with the progress we made at tailback during the spring. I thought we got better, but having said that, we are still extremely young. I really like the work ethic of the group, I'm just concerned about the overall lack of experience. Fullback is kind of the same deal. Whoever comes out of the mix will be inexperienced as well. We want to utilize the position, but there has to be a guy who comes out of that group that we can count on. We are going to keep the competition for starting jobs at both positions open over the summer and into the preseason. Competition is good, and whoever comes out of the mix at both positions, we will feel good about.

#### **QUARTERBACK**

Logan Thomas (r-Sr.) – Tech's team leader ... Returned for his senior season after seriously considering the NFL Draft ... Was inconsistent last fall following a breakout season in 2011 ... Still managed to produce 3,500 yards of total offense ... Spent the spring working on his fundamentals and mental approach with new quarterback coach and offensive coordinator Scot Leoffler ... Taking care of the football, understanding the ins and outs of the offense and understanding protection calls will be huge ... Picks up things fast ... There is still work to be done but he is improving fast.

Mark Leal (r-Jr.) — A talented player who provides good competition at the position ... Picked up things quickly and had a good spring ... Coaches want to keep developing him ... Has served as the top backup the past two seasons ... His poise and demeanor are real assets ... Possesses a good knowledge of the passing game.

### COACH **LOEFFLER**ON THE **QUARTERBACKS**:

I felt Logan improved immensely during the spring. Now, what we have to do in the preseason is continue on the process of making plays when plays present themselves and when they don't present themselves handling it without turning the ball over. If we can do a great job of cutting Logan's interceptions down from 18 to five or six, we are going to have a heck of a chance to win with our defense and our special teams. Fundamentally, we wanted Logan to improve, mentality-wise we needed to get him where we wanted him, and we did both. Now, it is the fine details and the tuning. It's getting on the same page with the wide receivers and making the protection calls. So, we've still got a lot of work to do, but the spring was a areat start.

### DEFENSIVE **LINE**

#### **HEADLINES**

Key Losses: tackle Antoine Hopkins

Key Returnees: tackle Derrick Hopkins; tackle Luther Maddy; end James Gayle; end J.R. Collins

All four starters from last year return with a combined 92 starts between them. The rest of the depth chart, however, includes just two players with starts – ends **Tyrel Wilson** (5) and **Corey Marshall** (5).

Point of Interest: Three-year starter James Gayle is settled in at one end position, but a battle is boiling for the other with returning starter J.R. Collins, dynamic newcomer Dadi Nicolas and former tackle Corey Marshall all in the running. The competition for backup duties at the tackle positions also promises to be worth watching.

Players to Watch: A group of youngsters—freshman Woody Baron, redshirt freshman Nigel Williams, redshirt freshman Alston Smith and redshirt sophomore Kris Harley—are pushing for the No. 2 jobs at both tackle positions.

#### **END**

James Gayle (r-Sr.) – Is highly motivated and has high goals and expectations for himself ... An experienced playmaker who is very productive when healthy ... Can be as good as anybody in the country ... Coaches feel he has a chance to elevate his play and himself into a high-round draft pick ... Needs to keep working on his attentiveness to detail ... Has 30 career tackles for loss and 16 sacks.

J.R. Collins (r-Sr.) – Got complacent at times in 2012 and lost his starting job ... Really flipped the switch after the season and is taking care of business ... Is back in the thick of the battle for starting duties following a good spring ... Has worked to emerge as a leader ... Played some at tackle the past two seasons but has shown he can be extremely productive at DE where he has 23 career starts.

Corey Marshall (Jr.) – Is in the mix for the starting job at the second end position ... Could also see action inside at tackle where he proved to be productive his freshman season at Tech ... Picked up four starts at end last season ... Had 14 QB hurries, third-best on the team ... An athletic player with good ability.

Tyrel Wilson (r-Sr.) — A trustworthy player who the Hokies feel good about ... Missed most of spring practice with a sprained foot ... Plays 15 to 20 snaps a game and is extremely productive ... Contributed a number of big plays that helped win games down the stretch last season ... Has a good football IQ ... Started three games in 2012 and posted 4.5 sacks, third-best on the squad.



**Dadi Nicolas (r-So.)** – A player who can really change a game ... Has emerged as a playmaker and a disrupter ... Is battling for a starting job after being named the most improved defensive player of spring drills ... Has lots of ability, a great motor and plenty of pop ... Must continue to improve overall, but he shows up.

#### **TACKLE**

**Derrick Hopkins (Sr.)** – A proven veteran who the Hokies will count on for leadership ... Has started 27 consecutive games at tackle ... Really improved over the past year, especially as a pass rusher ... Has always been strong against the run ... Will be looked to for a big season.

**Luther Maddy (Jr.)** – Moved into the starting lineup full-time last fall after starting seven games as a true freshman ... The more he plays, the better he gets ... Was nicked up at times last season but finished up nicely ... Has worked to improve his practice habits ... Had a good offseason and an exceptional spring.

Woody Baron (Fr.) — Enrolled in January ... Showed quickness and toughness during the spring ... Works well with the coaches ... Watches video and knows the game ... Needs to be more consistent and work on his strength and quickness ... Will battle for backup duties when he returns in August ... Is going to be a good player.

Kris Harley (r-So.) – Has ability and understands the game ... Began 2012 in the two-deep ... Was sluggish at times ... Needs to shed some weight over the summer to be more productive ... Will battle for one of the backup spots when practice resumes.

Alston Smith (r-Fr.) – Coaches like what he did in the spring ... Is tough, quick and easy to teach ... Still has his ups and downs but he works at the game ... Studies video and has a good football IQ ... Needs to shed some weight ... Is in the mix for the backup duties.

**Nigel Williams (r-Fr.)** – A young player who shows a lot of ability ... Has quickness and pop ... Must develop his strength and consistency ... Will be someone to watch inside if he does ... Coaches feel he could push some players.

### COACH WILES ON THE DEFENSIVE LINE:

We've got a lot of experience at our defensive end positions. James Gayle can be as good as anybody in the country and we've got a real battle on the other side that will continue through camp. The one thing that we have to improve is our defensive tackle depth. We've got to get better in our backup positions and develop consistency. Our first two guys, Derrick Hopkins and Luther Maddy, have played really well in there during the season and the spring. It's just the backup spots we have to get ready. Knowing exactly what you are going to get if you put them in a game, a certain performance level, right now we are still a little bit too up and down with our performance to determine where we stand. You just can't afford to be up and down at this level of football; you'll get beat.

#### **RETURNERS**

No.	Name	Class	Pos.
87	Dewayne Alford	r-Fr.	DE
60	Woody Baron	Fr.	DT
42	J.R. Collins	r-Sr.	DE
43	Seth Dooley	Fr.	DE
4	Ken Ekanem	r-Fr.	DE
99	James Gayle	r-Sr.	DE
97	Kris Harley	r-So.	DT
	Jeremy Haynes	r-Fr.	DT
98	Derrick Hopkins	Sr.	DT
53	Jarontay Jones	r-Fr.	DT
92	Luther Maddy	Jr.	DT
96	Corey Marshall	Jr.	DE
90	Dadi Nicolas	r-So.	DE
91	Matt Roth	r-So.	DE
94	Alston Smith	r-Fr.	DT
93	Justin Taylor	r-So.	DT
66	Tyrel Wilson	r-Sr.	DE
95	Nigel Williams	r-Fr.	DT

#### **NEWCOMERS**

Name	Class	Pos
Wyatt Teller	Fr.	DT

## **LINEBACKERS**

#### **HEADLINES**

**Key Losses:** mike linebacker **Bruce Taylor**; whip linebacker **Jeron Gouveia-Winslow** 

**Key Returnees:** mike linebacker **Jack Tyler**; backer **Tariq Edwards** 

Tyler is coming off a season that saw him lead the Hokies in tackles (119) and earn first-team All-ACC honors from the league coaches. Tech coaches are looking for Edwards to get back to his form of 2011, after a slow recovery from a leg injury limited his playing time last fall.

**Point of Interest:** Outside of seniors **Jack Tyler** and **Tariq Edwards** – both expected starters – there is only one other upper classman (junior Chase Williams) on the Hokies' linebacker roster.

Player to Watch: If Tariq Edwards is slow returning to form, redshirt freshman Deon Clarke could figure in early at the backer position. Clarke still has some learning and maturing to do, but if he gets comfortable, he has the ability, the explosiveness and the physicallity for the job.

#### **MIKE**

Jack Tyler (r-Sr.) – Had a great season in 2012 ... Started all 13 games and led the team in tackles (119) on the way to first-team All-ACC honors from the coaches and second-team honors from the media ... Has played a big role in some big games for the Hokies ... A good football player who is very instinctive ... Will be counted on to be a big time leader.

Chase Williams (r-Jr.) – Has played a couple of positions but is more suited for the mike spot and it has shown in his performance ... A heady player with a good understanding of the defense ... Provides stability at the position.

**Devin Vandyke (r-Fr.)** – An intelligent player with a good football IQ ... Has had limited practice time due to injuries but still has the coaches excited about his future ... Very active despite hamstring issues the spring ... Has explosiveness and a big upside.

#### **BACKER**

Tariq Edwards (r-Sr.) — Coaches are hoping he can return to his form of 2011 this fall ... Sat out spring 2012 after surgery to repair a stress fracture in his left leg ... Was slow to recover physically and mentally last season ... Made strides this past spring making plays and getting his timing back ... Will be challenged to get in great shape over the summer ... A long, rangy athletic player who can be good in all aspects of the game for the Hokies.



**Deon Clarke (r-Fr.)** – An explosive, powerful player with a lot of ability and potential ... Can rush the passer, but needs to continue to grow and learn the position ... Must get better in the passing game ... Could put himself in line for playing time with a good summer preparation.

## COACH FOSTER ON THE INSIDE LINEBACKERS:

Right now, I feel real good about our first group. Jack Tyler had an outstanding spring and was voted one of our captains. I'm expecting to see great leadership from him. Tariq Edwards has made good strides and I'm hoping he has a great summer. He is a key guy. At the backup spots there is going to be a tremendous battle still. Chase Williams has solidified himself, but at the same time we've got three youngsters—Devin Vandyke, Deon Clarke and Dahman McKinnon—who I'm really encouraged about from spring practice. I'm hoping they all are going to retain what they learned in the spring and take that next step this fall.

RETURNERS						
No.	Name	Class	Pos.			
40	Deon Clarke	r-Fr.	ILB			
41	Derek DiNardo	r-Jr.	OLB			
24	Tariq Edwards	r-Sr.	ILB			
35	Dahman McKinnon	r-Fr.	ILB			
	Quinton Taylor	r-Fr.	OLB			
48	Josh Trimble	r-So.	OLB			
58	Jack Tyler	r-Sr.	ILB			
44	Devin Vandyke	r-Fr.	ILB			
37	Ronny Vandyke	r-So.	OLB			
36	Chase Williams	r-Jr.	ILB			
NEWCOMERS						
	Name	Class	Pos.			
	Jamieon Moss	Fr.	ILB			
	Andrew Motuapuaka	Fr.	ILB			

#### **WHIP**

Ronny Vandyke (r-So.) – The only returning player at the position ... Was brought along slowly last season, but got a lot of opportunities to get live reps in games ... Has the height, the size and the tools you want at the position ... Must continue to build confidence and show the ability to cover receivers ... Coaches are looking for him to have a good summer and pick up where he left off in the spring when he returns in August.

Josh Trimble (r-So.) — Is competing for a piece of the action after spending time at safety and backer ... Did some things well at whip during the spring ... Needs to continue working to get better and become a leader ... Is tough and athletic ... Moves good in space and has play-making ability ... Is also a valuable special teams performer.

### COACH **BROWN** ON THE **WHIP LINEBACKERS**:

I like how we finished the spring. The group as a whole got better, performed better and did a lot of things well in the last scrimmages. I'm excited and encouraged about the potential we can have out of the position, and I'm definitely excited about Ronny Vandyke. He is the one returning guy at the position and I think he made some strides in the right direction to becoming a consistent performer.

### **DEFENSIVE SECONDARY**

#### CORNERBACK

Antone Exum (r-Sr.) – Missed spring practice after suffering a non-football related knee injury in January ... His return date is uncertain ... Capped an outstanding 2012 season by being named the MVP of the Russell Athletic Bowl and earning second-team All-ACC honors ... Started every game, finishing the year at field corner ... Led the team with five interceptions and tied for fourth nationally in total passes defended with 21.

**Kyle Fuller (Sr.)** — Returns as the starter at boundary corner ... Served as the Hokies' nickel back his first two seasons ... Leads the secondary with 33 career starts ... Was inconsistent at times in 2012 after being the team's top defensive player the year before ... Got got back to focusing on his technique and fundamentals ... Had a great spring.

Donaldven Manning (So.) – Might be slightly ahead at the field corner spot until Exum returns ... Was steady and consistent all through the spring ... Did not give up things mentally and technique-wise ... Added some much-needed weight after being overwhelmed at times last year ... Brings a good football IQ to the field.

**Donovan Riley (So.)** – A Super Iron Hokie in the off-season program ... Opened spring No. 1 at field corner ... Was productive early but was slowed by inconsistent play ... Returned an interception 53 yards for a touchdown in the spring game ... Can be a tremendous talent down the road once he puts everything together.

**Brandon Facyson (Fr.)** – Entered school in January ... A tall player with long arms who the

coaches think has a great upside ... Worked at boundary corner and made a lot of plays on the ball during the spring ... Named the team's top defensive newcomer.

**Davion Tookes (r-Fr.)** — Worked at both cornerback spots during the spring to get enough reps ... Got off to a slow start but really came around at the end of spring ... Showed he was tough enough physically and mentally.

#### **FREE SAFETY**

**Detrick Bonner (r-Jr.)** – Moved into the free safety spot and started every game in 2012 ... Did a good job of controlling the defense and getting players lined up ... Has outstanding speed and is great in man coverage ... Continued to take steps forward during the spring.

**Der'Woun Greene (r-Fr.)** – Showed a lot of promise at free safety during the spring ... Returned an interception 98 yards for a touchdown during the spring game ... Still lacks experience but has shown toughness and an ability to make plays ... Must continue working on his technique and fundamentals over the summer ... A nice addition.

#### **ROVER**

**Kyshoen Jarrett (Jr.)** – Played and practiced fast during an outstanding spring ... Probably the most consistent of the secondary group ... Saw some action at cornerback as a freshman before moving to rover last season and starting all 13 games ... Was second on the team in tackles with 83 ... Is very good at getting to the football ... Also excels as a punt returner.

**Desmond Frye (So.)** – Saw brief playing time at free safety as a true freshman ... Switched to rover in the spring to be closer to the ball and take advantage of his strength – tackling in tight quarters ... Got his reads fast and played well during the spring ... A smart player who can be productive.

#### **HEADLINES**

Key Loss: rover Michael Cole

Key Returnees: cornerback Antone Exum; cornerback Kyle Fuller; rover Kyshoen Jarrett; safety Detrick Bonner

All four starters return, but second-team All-ACC corner Exum sat out the spring due to knee surgery and may not be ready when the season opens. The four returnees have a combined 95 career starts for the Hokies.

Point of Interest: With Antone Exum sidelined for the spring, Coach Torrian Gray gave three unproven young players — Donovan Riley, Donaldven Manning and Davion Tookes — an opportunity to work at field corner during spring practice in case Exum misses the start of the season. Manning appears to hold a slight edge in the competition, which will pick up again in August.

Player to Watch: Freshman Brandon Facyson, who entered Tech straight from high school in January, is already in the current two-deep at boundary corner. Coaches think his upside is such that he's only going to get better.

### COACH **GRAY**ON THE **SECONDARY**:

I felt pretty good coming out of the spring. I really like our experienced guys. Detrick Bonner, Kyshoen Jarrett and Kyle Fuller all had great springs and all three won spring awards. The biggest thing was finding depth, and I felt we did that to an extent. We still need to find that field corner guy. We are hoping Antone (Exum) is going to get back, but if not, we've got to have somebody who is able to make us feel good about that position going into the first game. I don't feel we have that yet.

#### **RETURNERS**

No.	Name	Class	Pos.
8	Detrick Bonner	r-Jr.	FS
	Nick Bush	r-Jr.	CB
	Chris Caver	r-Jr.	CB
1	Antone Exum	r-Sr.	CB
31	Brandon Facyson	Fr.	CB
26	Desmond Frye	So.	ROV
17	Kyle Fuller	Sr.	CB
23	Der'Woun Greene	r-Fr.	FS
	Carl Jackson	r-Jr.	CB
	Greg Jones	r-Fr.	FS
34	Kyshoen Jarrett	Jr.	ROV
30	Donaldven Manning	So.	CB
2	Donovan Riley	So.	CB
	T.J. Shaw	r-So.	FS
	Zach Snell	r-Fr.	S
13	Davion Tookes	r-Fr.	CB

#### **NEWCOMERS**

Name	Class	Pos.
Charles Clark	Fr.	FS
Holland Fisher	Fr.	ROV
Kendall Fuller	Fr.	CB
Cequan Jefferson	Fr.	CB
Anthony Shegog	Fr.	ROV



# SPECIAL TEAMS

#### **HEADLINES**

**Key Losses: None** 

**Key Returnees:** place-kicker **Cody Journell**; punter **A.J. Hughes**; snapper **Joe St. Germain**; punt returner **Kyshoen Jarrett**; kickoff returner **Demitri Knowles** 

Tech returns experienced players in every area of its special teams, and in most cases, has enough depth to create some healthy competition.

Point of Interest: The Hokies not only have kickers who have performed and been successful, they also have good competition at the positions. That competition figures to get even stronger in August when some new faces join the mix.

Player to Watch: Place-kicker Cody Journell is coming off an outstanding season in which he won three games with field goals and led the team in scoring. During one stretch, he made 12 consecutive field goals.

#### **PLACE-KICKER**

Cody Journell (r-Sr.) — Returns after a stellar 2012 showing ... Connected on 20 of 25 field goal attempts, including three last-play, gamewinning kicks ... Made 34 of his 36 extra-point attempts and led the team in scoring with 94 points ... Kicked off some late in the season ... Made a 55-yard field goal during a spring scrimmage ... A good offensive weapon for the Hokies.

**Brooks Abbott (So.)** – A high school All-American kicker ... Served as the backup to Cody Journell in the fall ... Handled the majority of Tech's kickoffs in 2012 ... Kicked off 39 times with nine touchbacks ... Had the best average at 61.5 yards ... Was 4-for-5 in field goals during the spring with a long of 45 ... Must continue working on his consistency during the summer.

#### **PUNTER**

**A.J. Hughes (So.)** – Won the punting duties in a close battle during the preseason last fall ... Averaged 40.6 yards on 79 punts, placing 22 inside the 20 ... Had 15 punts of 50 or more yards ... Generally came through when the

RETURNERS					
No.	Name	Class	Pos.		
45	Brooks Abbott	So.	PK		
	Michael Branthover	Jr.	P/K		
59	Eddie D'Antuono	r-Fr.	LS		
27	A.J. Hughes	So.	Р		
12	Trey Gresh	r-Jr.	Н		
89	Cody Journell	r-Sr.	PK		
65	Joe St. Germain	r-Jr.	LS		
	Hunter Windmuller	r-Fr.	Р		



Hokies needed a big kick ... Did well in directional punts ... Averaged 41.1 yards on 15 punts during the spring with a long punt of 53 yards.

**Hunter Windmuller (r-Fr.)** – Another good punter ... Lost a close competition for the punting duties last fall ... Sat out spring practice with a quad injury ... Needs a good summer preparation to make another bid.

#### **SNAPPER**

Joe St. Germain (r-Jr.) — Won the starting snapping duties last fall ... Handled all the snaps (130) during the 2012 season ... Did not have a snap that got the team in trouble.

**Eddie D'Antuono (r-Fr.)** – Served as the backup snapper in 2012 ... Did not see action and was redshirted ... Brings size to the position, which could be valuable ... Will compete for both the long and short snapping duties.

#### **HOLDER**

**Trey Gresh (r-Jr.)** – Returns as the starter after handling all of the snaps on placements the last two seasons ... **Mark Leal** will handle the backup duties.

#### **RETURN MEN**

Kyshoen Jarrett (Jr.), Kyle Fuller (Sr.), Willie Byrn (r-Jr.), Demitri Knowles (r-So.), J.C. Coleman (So.), Tony Gregory (r-Sr.) — Jarrett ranked ninth nationally in punt returns last season with an average of 13.89 yards per return ... He returned a punt 94 yards for a TD at Pitt, the second-longest punt return in school history ... Knowles was 12th nationally in kickoff returns with a 28.3-yard average ... He turned in a 93-yard TD return at UNC and his 595 yards were the most in a season for a Tech player since Billy Hardee set the school record (758) in 1973.

### COACH FRANK BEAMER ON THE SPECIAL TEAMS:

Having kickers who have performed and been successful is a gigantic first step. I have always said if you've got good kickers you are going to be good on special teams, and I think that is exactly the case with us this year. Having Cody (Journell) back gives us a confidence there. And I'm interested in Brooks Abbott who continues to improve his consistency. The good competition helps everybody get better. We also have two really good punters in our program. I want to keep that competition going, too, and see who is most consistent this spring. I kind of like where we are.

# DEPTH CHART (as of June 11; preseason depth chart is subject to change)

238 r-Sr. **OR** 

Off	ense	(Pro-Set/Multiple)
SF	18	D. L. Coles

	5	Joshua Stanford	6-1	189	r-Fr.
TE	88	Ryan Malleck	6-4	248	Jr.
	86	Zack McCray	6-4	253	r-Jr. OR
	81	Duan Perez-Means	6-4	239	r-Jr.
LT	71	Jonathan McLaughlin	6-4	306	Fr. OR
	69	Mark Shuman	6-7	314	r-Jr.
LG	55	Brent Benedict	6-5	301	r-Jr. OR
	79	Caleb Farris	6-3	303	Jr
С	79	Caleb Farris	6-3	303	Jr. OR
	76	David Wang	6-2	291	r-Jr.
RG	74	Andrew Miller	6-4	293	r-Sr.
	75	Adam Taraschke	6-5	296	r-Fr. OR
	70	Jake Goins	6-5	285	r-Jr.
RT	63	Laurence Gibson	6-6	303	r-Jr.
	72	Augie Conte	6-5	294	r-Fr.
TB	4	J.C. Coleman	5-8	177	So. OR
	14	Trey Edmunds	6-1	215	r-Fr.
FB	32	Riley Beiro	5-9	229	r-Jr.
	29	Fuller Hoepner	6-2	249	r-Jr.
QB	3	Logan Thomas	6-6	257	r-Sr.
	6	Mark Leal	6-1	213	r-Jr.
FL	80	Demitri Knowles	6-1	177	r-So.
	83	Charley Meyer	6-1	208	r-Fr.

#### Defense (4-2-5)

		( · = =/			
DE	99	James Gayle	6-4	253	r-Sr.
	66	Tyrel Wilson	6-1	225	r-Sr.
DT	98	Derrick Hopkins	6-0	312	Sr.
	60	Woody Baron	6-1	260	Fr. OR
	94	Alston Smith	6-2	299	r-Fr.
DT	92	Luther Maddy	6-1	295	Jr.
	97	Kris Harley	6-1	286	r-So. OR
	95	Nigel Williams	6-3	271	r-Fr.
DE	90	Dadi Nicolas	6-2	227	r-So. OR
	42	J.R. Collins	6-2	252	r-Sr. OR
	96	Corey Marshall	6-1	260	Jr.
LB	58	Jack Tyler	6-1	225	r-Sr.
	36	Chase Williams	6-2	230	r-Jr.
LB	24	Tariq Edwards	6-2	232	r-Sr.
	40	Deon Clarke	6-2	215	r-Fr.
OLB	37	Ronny Vandyke	6-3	211	r-So.
	48	Josh Trimble	5-11	219	r-So.
ROV	34	Kyshoen Jarrett	5-11	194	Jr.
	26	Desmond Frye	6-2	184	So.
CB	17	Kyle Fuller	6-0	193	Sr.
	31	Brandon Facyson	6-2	183	Fr.
FS	8	Detrick Bonner	6-0	189	r-Jr.
	23	Der'Woun Greene	5-10	187	r-Fr.
CB*	30	Donaldven Manning	5-9	174	So.
	2	Donovan Riley	5-11	202	So.

#### **Specialists**

Р	27	A.J. Hughes	6-1	201	So.
		Hunter Windmuller	6-3	177	r-Fr.
FG/PAT	89	Cody Journell	6-0	181	r-Sr.
	45	Brooks Abbott	6-2	189	So.
Punt Snap	65	Joe St. Germain	6-0	217	r-Jr.
	59	Eddie D'Antuono	6-6	271	r-Fr.
FG/PAT Snap	65	Joe St. Germain	6-0	217	r-Jr.
	59	Eddie D'Antuono	6-6	271	r-Fr.
FG/PAT Hold	12	Trey Gresh	6-1	212	r-Jr.
	6	Mark Leal	6-1	215	r-Jr.
KO	89	Cody Journell	6-0	181	r-Sr. OR
	45	Brooks Abbott	6-2	189	So.
KR	80	Demitri Knowles	6-1	177	r-So.
	4	J.C. Coleman	5-8	177	So.
PR	34	Kyshoen Jarrett	5-11	194	Jr.
	17	Kyle Fuller	6-0	193	Sr.
	82	Willie Byrn	5-11	175	r-Jr.

<sup>\*</sup> Returning starter Antone Exum missed spring practice after tearing an ACL in January.

#### **LETTERWINNERS** & RETURNING STARTERS FOR 2013

(2012 starters listed in bold)

#### LETTERWINNERS/STARTERS **RETURNING (46/15)%**

OFFE	NSE (18/6)	2012	Caraar
_		2012	Career
Pos	Name	Starts	Starts
WR	Willie Byrn	0	0
WR	^D.J. Coles	0	3
WR	Demitri Knowles	3	3
TE	Ryan Malleck	7	7
TE	Duan Perez-Means	0	0
TB	J.C Coleman	6	6
TB	Daniel Dyer	0	0
TB	Tony Gregory	2	2
FB	Riley Beiro	0	0
QB	Trey Gresh	0	0
QB	Mark Leal	0	0
QB	Logan Thomas	13	27
OG	Matt Arkema	2	2
OG	<b>Brent Benedict</b>	6	6
OG	David Wang	10	10
OT/G	Laurence Gibson	0	0
С	Caleb Farris	5	5
С	Andrew Miller	7	21

DEFENSE (23/9)					
		2012	Career		
Pos. I	Name	Starts	Starts		
DE (	@J.R. Collins	8	23		
DE J	lames Gayle	11	26		
DE Z	Zack McCray	0	0		
DE I	Dadi Nicolas	0	0		
DE I	Matt Roth	0	0		
DE T	Tyrel Wilson	3	5		
DT I	Kris Harley	0	0		
DT I	Derrick Hopkins	13	27		
DT I	Luther Maddy	9	16		
DT (	Corey Marshall	4	5		
ILB T	Tariq Edwards	1	15		
ILB J	Iosh Trimble	0	0		
ILB J	lack Tyler	13	18		
ILB (	Chase Williams	1	1		
OLB I	Derek DiNardo	0	0		
OLB I	Ronny Vandyke	2	2		
CB I	Kyle Fuller	13	33		
CB /	Antone Exum	13	32		
CB I	Donaldven Manning	0	0		
CB I	Donovan Riley	0	0		
ROV I	Kyshoen Jarrett	13	13		
FS I	Detrick Bonner	13	17		
FS I	Desmond Frye	0	0		

SPECIALISTS (5/3)	2012	Career

Pos.	Name	Starts	Starts
Р	A.J. Hughes	13	13
PK	Cody Journell	13	25
KO	Brooks Abbott	7	7
KO	Michael Branthover	4	10
SN	Joe St. Germain	13	13

<sup>^</sup> a previous letterman who did not play in 2012 @ started one game at defensive tackle in 2011 % specialists not included in total starters

#### **LETTERWINNERS/STARTERS** LOST (21/7)

OFFENSE (15/5)				
		2012	Career	
Pos.	Name	Starts	Starts	
WR	Kevin Asante	1	1	
WR	Marcus Davis	10	21	
WR	+Corey Fuller	8	8	
WR	Christian Reeves	0	0	
WR	Dyrell Roberts	10	24	
TE	Randall Dunn	3	3	
TE	George George	0	0	
TE	Eric Martin	4	6	
TB	Michael Holmes	5	5	
TB	Martin Scales	2	2	
FB	#Joey Phillips	4	9	
OT	Nick Becton	13	13	
OT	Vinston Painter	13	13	
OG	Tyler Barfield	0	0	
C/G	Michael Via	9	12	

#### DEFENSE (5/2)

		2012	Career
Pos.	Name	Starts	Starts
DT	Antoine Hopkins	4	21
ILB	Bruce Taylor	11	33
OLB	Jeron Gouveia-Winslo	w 4	16
OLB	Alonzo Tweedy	3	4
ROV	Michael Cole	4	4

#### SPECIALISTS (1/0)

		2012	Career
Pos.	Name		Starts
Р	Scott Demler	0	5

<sup>+</sup> started eight games when the Hokies opened in a 3 or 4 receiver set

<sup>#</sup> started in every game when the Hokies opened with a fullback





# HEAD COACH FRANK BEAMER

COACH HAS LED HOKIES TO 20 CONSECUTIVE BOWL APPEARANCES



When Frank Beamer accepted the job as head football coach at his alma mater in 1987, his goal was for the Virginia Tech football program to reach a consistent level of excellence. The Hokies have come a long way since then, and, along the way, Beamer has become one of the most respected and successful coaches on the college football scene. He enters the 2013 campaign – his 27th in Blacksburg – as the winningest active coach in the FBS with 258 career wins.

Under Beamer, Tech football has enjoyed unprecedented success with 20 consecutive bowl appearances, four ACC titles, five ACC Coastal Division crowns, three BIG EAST Conference titles, six BCS appearances, two "major" bowl victories and a trip to the national championship game. Under his guidance, the Hokies have finished in the Top 20 in 16 of the past 21 seasons, including four top-10 finishes during the last nine years.

The Hokies couldn't have asked for anyone better to guide their football program into the ACC. In 2004 – Tech's first season in the league – Beamer and his staff led a young team picked to finish sixth in the league to an ACC title and a BCS Bowl. That team also won the league's 2004 Fall Sportsmanship Award for football, yet another tribute to the program Beamer and his staff have built. A year later, the Hokies produced an 11-2 record, won the ACC Coastal Division title, earned a spot in the inaugural league championship contest and appeared in a bowl game. Beamer was named the ACC Coach of the Year both seasons.

After the 2006 squad went 10-3 with a bowl appearance, Beamer's 2007 Tech team won the conference title and played Kansas in the Orange Bowl. Beamer was named the 2007 Southeast Coach of the Year by Sports Unlimited magazine and was a finalist for both the Paul "Bear" Bryant and Eddie Robinson Coach of the Year awards.

The Hokies went 11-3 and finished ninth in the final national polls.

The 2008 season may have been Beamer's finest effort as he took one of the youngest teams in his tenure, played one of the toughest schedules and, despite several setbacks and disappointing losses, led the Hokies to an ACC title and a 20-7 win over Cincinnati in the FedEx Orange Bowl. In 2009, the Hokies kept rolling, winning 10 games including an impressive victory over Tennessee in the Chick-fil-A Bowl.

In 2010, after an unexpected 0-2 start, he led Tech to 11 wins, an ACC title and a berth in the Discover Orange Bowl to cap off another impressive season. He was also named the winner of the inaugural Joseph V. Paterno Coach of the Year Award, recognizing Beamer for his team's performance on the field, in the classroom and in the community.

In 2011, Beamer led the Hokies to 11 wins and an appearance in the ACC Championship Game after capturing another Coastal Division crown. The Hokies finished with an 11-3 overall mark, including a berth in the Allstate Sugar Bowl against Michigan, Tech's eighth "major" bowl game appearance. Last year, the Hokies won their final three games, including a victory over Rutgers in the Russell Athletic Bowl, to finish with its 20th-straight winning season.

Beamer, who was the consensus National Coach of the Year in 1999, is the active leader among Division I FBS coaches in victories with 258 over 32 seasons as a head coach. Now entering his 27th year at the Tech helm, his overall record as the head man of the Hokies stands at 216-104-2. He became Tech's winningest football coach during the 1997 campaign. Counting six years as head coach at Murray State prior to joining the Hokies, Beamer's overall record is 258-127-4.

A spot in the Nokia Sugar Bowl to play topranked Florida State for the national championship focused widespread attention on Virginia Tech and its football program following the 1999 season. Although the Hokies fell short in their bid for the national title, they proved that they belong among the top teams in the college ranks.

For his part in the Hokies' magical 1999 season, Beamer earned eight national coach of the year awards. He was named the Bobby Dodd Coach of the Year, the GTE Coach of the Year, the Eddie Robinson Coach of the Year, the Paul 'Bear' Bryant Coach of the Year, The Associated Press Coach of the Year, the Walter Camp Football Foundation/Street & Smith's Coach of the Year, the Maxwell Football Club Coach of the Year and the Woody Hayes Coach of the Year. He also was named the BIG EAST Conference Coach of the Year for the third time.

Tech won the BIG EAST title in 1995 and 1999 and shared it in '96. Beamer was voted BIG EAST Coach of the Year by the league's coaches each of those seasons.

There have been plenty of other accolades for the Hokies' coach. Prior to the 2005 season, a Seattle Times poll of more than 40 coaches voted Frank Beamer as the current head coach for whom they had the most respect. When BIG EAST Conference football celebrated its first 10 years of existence in 2000, Beamer was voted the Coach of the Decade by the league's media. In 1997, he was inducted into The Virginia Tech Sports Hall of Fame.

The rise of the Tech football program has made Beamer a man in demand. It has opened doors to places he may never have dreamed of as a youngster growing up in Southwest Virginia.

In September 2000, Beamer was invited to the White House where he joined a select group that stood in the Rose Garden behind then-

#### **V7** COACH BEAMER'S PROFILE

#### PERSONAL: 2000 (11-1) Gator Bowl champion Born: 10/18/46, Mt. Airy, N.C. 2001 (8-4) Gator Bowl 2002 (10-4) San Francisco Bowl champion Hometown: Hillsville, Va. Wife: former Cheryl Oakley 2003 (8-6) Insight Bowl 2004 (10-3) ACC champion, Sugar Bowl Children: Shane, Casey 2005 (11-2) ACC Coastal champion, Gator Bowl champion EDUCATION: 2006 (10-3) Chick-fil-A Bowl High School: Hillsville High School (1965) 2007 (11-3) ACC champion, Orange Bowl 2008 (10-4) ACC champion, Orange Bowl champion College: Virginia Tech (1969) Postgraduate: Radford University (1972) 2009 (10-3) Chick-fil-A Bowl champion 2010 (11-3) ACC champion, Orange Bowl PLAYING EXPERIENCE: 2011 (11-3) ACC Coastal champion, Sugar Bowl Virginia Tech (1966-68) 2012 (7-6) Russell Athletic Bowl champion Record at Virginia Tech: 216-104-2 (26 years) **COACHING EXPERIENCE:** Overall head coaching record: 258-127-4 (32 years) 1972 Graduate Assistant, Maryland 1973-76 Assistant Coach, The Citadel **BOWL/PLAYOFF EXPERIENCE:** 1977-78 Defensive Coordinator, The Citadel Player 1979-80 1966 Liberty (Virginia Tech vs. Miami) Defensive Coordinator, Murray State 1981-86 Head Coach, Murray State 1968 Liberty (Virginia Tech vs. Mississippi) 1981 (8-3) Coach 1982 (4-7) 1979 Division I-AA Playoffs (Murray State, semifinals) 1983 (7-4) Independence (vs. Indiana) 1993 1984 (9-2) 1994 Gator (vs. Tennessee) 1985 (7-3-1) 1995 Sugar (vs. Texas) 1986 (7-4-1) Ohio Valley co-champion 1996 Orange (vs. Nebraska) Record at Murray State: 42-23-2 (six years) 1997 Gator (vs. North Carolina) 1998 Music City (vs. Alabama) Head Coach, Virginia Tech 1987-Sugar (vs. Florida State [national championship]) 1999 1987 (2-9) 2000 Gator (vs. Clemson) 1988 (3-8) 2001 Gator (vs. Florida State) 1989 (6-4-1) 2002 San Francisco (vs. Air Force) 1990 (6-5) 2003 Insight (vs. California) 2004 Sugar (vs. Auburn) 1991 (5-6) 1992 (2-8-1) 2005 Gator (vs. Louisville) 1993 (9-3) Independence Bowl champion 2006 Chick-fil-A (vs. Georgia) 2007 Orange (vs. Kansas) 1994 (8-4) Gator Bowl 1995 (10-2) BIG EAST champion, Sugar Bowl champion 2008 Orange (vs. Cincinnati) 1996 (10-2) BIG EAST co-champion, Orange Bowl 2009 Chick-fil-A vs. Tennessee) 1997 (7-5) Gator Bowl 2010 Orange (vs. Stanford) 1998 (9-3) Music City Bowl champion 2011 Sugar (vs. Michigan) 2012 1999 (11-1) BIG EAST champion, Sugar Bowl Russell Athletic (vs. Rutgers)

President Bill Clinton as he made remarks on the Conservation and Reinvestment Act. Beamer was one of the keynote speakers at the American Football Coaches Association Convention in 2000; and, in April 2001, he joined former Prime Minister of Great Britain Lady Margaret Thatcher as one of the featured speakers at SUCCESS 2001, one of the nation's most popular business seminars.

In April 2004, Beamer was presented with a Humanitarian Award by the National Conference for Community and Justice for his contributions to fostering justice, equity and community in the Roanoke Valley. An avid NASCAR fan, Beamer has been the official starter for races at Bristol Motor Speedway and Richmond International Raceway.

In 1990, Beamer received a new contract and a substantial pay raise. He refused the raise, however, until a time that all classified and faculty employees of the university could have the same opportunity for pay raises. Most state salaries had been frozen at the time. When offered a pay increase in 2006, he did not sign the agreement until his assistant coaches were taken care of first.

Another indication of Beamer's love for the university came on the night he was inducted into The Virginia Tech Sports Hall of Fame. He called it the biggest honor of his entire career. With the induction, he became the first active coach at the university to be honored in that fashion.

The 66-year-old Beamer, the first alumnus to guide the Hokies since the 1940s, took over the Tech reins from Bill Dooley in January 1987. He began work a few days after the Hokies had beaten North Carolina State in the Peach Bowl. It took a while for him to get the Hokies moving in the right direction because the football program was hit with NCAA sanctions at the time.

But everything came together in the 1990s. The Techmen finished 9-3 in 1993 after beating Indiana, 45-20, in a wild Independence Bowl game. Tech followed up with an 8-4 season in 1994, losing to Tennessee, 45-23, in the Gator Bowl.

The Tech teams in 1995 and 1996 were among the best in school history. The 1995 team swept the BIG EAST Conference championship outright, and the 1996 club tied for the title with Syracuse and Miami.

The 1995 team was 9-2 during the regular season and then came up with a stirring 28-10 victory over Texas in the Sugar Bowl. The 1996 team went 10-1 during the regular season and lost to powerful Nebraska, 41-21, in the Orange Bowl after giving the Cornhuskers a fierce battle for three quarters.

The Hokies fell to 7-5 in 1997 and were beaten badly by North Carolina in the Gator Bowl, 42-3. But they came right back with a 9-3 mark in 1998 that included an impressive 38-7 victory over Alabama in the inaugural Music City Bowl in Nashville, Tenn.

The two winningest seasons in school history followed in 1999 and 2000 with the Hokies posting back-to-back 11-1 records. Tech registered its first-ever 11-0 regular-season record in '99 before losing its national championship battle with FSU.

In 2000, the Hokies' only blemish was a loss at Miami in the ninth game of the season. Both seasons, Tech climbed as high as No. 2 in The Associated Press poll, finishing No. 2 in '99 and No. 6 in 2000. The Hokies climbed as high as No. 5 in the 2001 AP poll and finished 18th. In 2002, Tech was ranked as high as No. 3 in the AP poll

#### STABILITY AT THE TOP EQUALS SUCCESS

One of the keys to the continuing success of Virginia Tech football has been the stability of the program. That stability begins at the top with head coach Frank Beamer, whose 26 years at the Hokie helm have helped the program develop a sense of the stability and consistency currently enjoyed by just a handful of other Division I-A schools. None of the 124 Division I-A head football coaches has been at their current schools consecutively longer than Beamer, who enters his 27th season at the helm of the Hokies.

#### **COACHING EXCELLENCE**

Virginia Tech defensive coordinator Bud Foster won the prestigious Broyles Award as the nation's top assistant coach following the 2006 season. Foster was a finalist for the award in 1999, 2001 and 2005. He was also named the No. 1 defensive coordinator in Division I-A by rivals.com prior to the 2005 season.

#### THE HIGHEST COMPLIMENT

In a Seattle Times poll of more than 40 Division I-A head football coaches prior to the 2005 season, Virginia Tech's Frank Beamer was picked as the most respected coach among current I-A head coaches.



Coach Frank Beamer reads to youngsters to promote the power of reading and literacy across the commonwealth of Virginia through Herma's Readers, a non-profit organization he formed as a tribute to his late mother, Herma Beamer.



# NCAA LEADERS ACTIVE CAREER COACHING WINS

Minimum five years as FBS head coach; record at four-year colleges only

Coach	School	Years	Won	Lost	Tied
1. Frank Beamer	Virginia Tech	32	258	127	4
2. Mack Brown	Texas	28	236	117	1
3. Steve Spurrier	South Carolina	23	208	77	2
4. Brian Kelly	Notre Dame	22	199	68	2
5. Bill Snyder	Kansas State	31	171	83	1



Frank Beamer and his wife, Cheryl, with their daughter, Casey, and her husband, Canaan Prater.

after posting consecutive wins over nationally ranked LSU (14th), Marshall (16th) and Texas A&M (19th). The Hokies' youthful team finished the season ranked 18th.

During the 2003 season, the Hokies ended No. 2 Miami's 39-game regular-season winning streak with a 31-7 victory. The 'Canes were the highest-ranked opponent Tech had ever beaten on the gridiron. The Hokies climbed as high as No. 3 in the polls before falling victim to inconsistent play during the final month of the season. Still, Tech earned eight wins for the 10th time in 11 seasons.

The 2004 season saw the Hokies bounce back to win their last eight games of the regular season, including victories against three nationally ranked teams — No. 6 West Virginia, No. 16 Virginia and No. 9 Miami.

Beamer's early Tech teams also registered many exciting victories. One of the most impressive came in 1990 when the Hokies capped the year with a 38-13 victory over arch-rival Virginia. During the 1989 season, Tech knocked off ninthranked West Virginia, 12-10, in Morgantown.

During his undergraduate days at Tech, Beamer started three years as a cornerback and played on the Hokies' 1966 and 1968 Liberty Bowl teams.

He received a B.S. in distributive education from Tech in 1969 and a master's in guidance from Radford in 1972. Then came the start of the Beamer coaching career.

He began as an assistant at Radford High School from 1969 through 1971. Then, after one season as a graduate assistant at the University of Maryland, he went to The Citadel where he worked five seasons under Bobby Ross and one year under Art Baker. His last two years at The Citadel, Beamer was the defensive coordinator. In 1979, he went to Murray State as the defensive coordinator under Mike Gottfried. He was named head coach at MSU in 1981 and went on to compile a six-year record of 42-23-2.

The Tech coach was born in Mt. Airy, N.C., and grew up in Hillsville, Va. At Hillsville High, he earned 11 varsity letters as a three-sport athlete in football. basketball and baseball.

Beamer is married to the former Cheryl Oakley of Richmond, Va. They have two children, Shane, a former member of his dad's football team at Tech and now the associate head coach at Virginia Tech; and daughter Casey, a 2003 graduate of Tech. He has two grandchildren, Sutton and Olivia, daughters of Shane and his wife, Emily.

# ACCOMPLISHMENTS

Frank Beamer, the first Tech alumnus to guide the Hokies' football program since the 1940s, has won more games at Tech than any other head football coach. Prior to Beamer, no other grid coach in Virginia Tech history had served more than 10 seasons as head coach. Beamer is also the most-tenured active FBS head coach, having been at his current school consecutively longer than any other coach in the nation.

With last season's visit to the Russell Athletic Bowl, head coach Frank Beamer has led the Hokies to 20 straight bowl games, making him one of four coaches all-time in college football history to accomplish that.

#### NATIONAL COACH OF THE YEAR

Coach Frank Beamer was tabbed the consensus national football coach of the year for 1999 after leading the Hokies to an 11-0 regular season and a berth in the national championship game.



# UNDER THE DIRECTION OF COACH BEAMER AND HIS STAFF, THE HOKIES ...

- played for the national championship for the first time in school history.
- have become one of only three Division I schools to go to bowl games each of the last 20 seasons.
- have become one of only six programs in college football history to go to a bowl in at least 20 straight years, Nebraska (35), Michigan (33), Florida State (31; active), Alabama (25), Florida (22; active) and Tech (20; active).
- have earned seven conference titles and eight "major" bowl bids in an 18-year span.
- became one only four teams in the history of the Division I level to produce 10 or more wins eight seasons or longer in a row.
- compiled a school-record streak in The Associated Press Top 25 Poll at 84 consecutive weeks.
- posted 11 wins in a season for the first time.
- registered the program's first back-to-back 11-win seasons.
- produced the school's first 11-0 regular-season record in football.
- won Sugar Bowl and Orange Bowl titles.
- won four Atlantic Coast Conference titles.
- won an ACC Championship in their first season of competition.
- played in five ACC Championship games.
- produced the ACC Coach of the Year and Player of the Year during their inaugural ACC season.
- became the first team in BIG EAST history to win all the league's major awards in the same season.

- earned the highest national rankings in school football history, including five top-10 finishes and back-to-back top-6 finishes.
- won more games (216) than under any other coaching staff in school history.
- have been to four times as many bowl games (20) than under any other staff.
- won more bowl games (9) than under any other coaching staff.
- posted 20 straight seasons of seven or more wins for the first time in school history.
- have had 186 of their last 218 games televised (85%).
- have compiled a 142-52 record in televised games since the start of the 1995 season.
- blocked more kicks in the 1990s than any other Division I-A team.
- became one of only eight Division I-A schools ever to lead the nation in both scoring offense and defense in the same season.
- had at least one player from every defensive position score a touchdown.
- produced a No. 1 pick in the National Football League draft.
- have had 78 players taken in the NFL Draft and more than 175 players sign with NFL teams.
- have had two players who entered the program as walk-ons drafted in the top four rounds of the NFL draft.
- have had 18 different players earn AP All-America honors over the last five seasons.
- have had players win 15 major conference individual awards in the last 15 years, including three in 2011.

# TECH OFFENSE

"Our objective from the beginning was to create a mindset that we want here at Virginia Tech. We want a mindset of toughness across the board, a mindset of playing with enthusiasm and high energy, a mindset of playing hard, of playing through the whistle. We want to have that type culture, and I think we are heading in the right direction. We need to have a great training camp in terms of fine-tuning the offense, being able to run the ball and being able to protect the ball. If we do that, we've got a shot because of how we play team football here at Virginia Tech."

**Scot Loeffler** *Offensive Coordinator* 



# BRYAN STINESPRING

RECRUITING COORDINATOR AND TIGHT ENDS COACH

#### THE COACH STINESPRING FILE

#### **PERSONAL**

Born: 10/12/63, Clifton Forge, Va. Hometown: Clifton Forge, Va. Wife: former Shelley Franklin Children: Daniel, Caroline, Olivia, Ella

#### **EDUCATION**

High School: Clifton Forge High School College: James Madison University (1986) Postgraduate: Virginia Tech (1992)

#### **COACHING EXPERIENCE**

1986-88 Lexington High School
1989 Patrick Henry High School
1990-91 Virginia Tech (graduate assistant)
1992 Virginia Tech

(director of sports programs)

1993 Virginia Tech (tight ends/

assistant offensive line) 1994-97 Virginia Tech (tight ends/

assistant offensive line/

recruiting coordinator)
1998-00 Virginia Tech (offensive line/

recruiting coordinator)

2001 Virginia Tech (assistant head coach/OL/recruiting)

2002-05 Virginia Tech (offensive coordinator/offensive line)

2006-10 Virginia Tech (offensive

coordinator/tight ends)
2011-12 Virginia Tech (offensive

coordinator/tight ends/tackles)

2013 Virginia Tech (recruiting coordinator/tackles)

#### **BOWL EXPERIENCE**

#### Coach

1993 Independence (vs. Indiana)

1994 Gator (vs. Tennessee) 1995 Sugar (vs. Texas)

1995 Sugar (vs. Texas)1996 Orange (vs. Nebraska)

1997 Gator (vs. North Carolina)

1998 Music City (vs. Alabama)

1999 Sugar (vs. Florida State)

2000 Gator (vs. Clemson)

2001 Gator (vs. Florida State)

2002 San Francisco (vs. Air Force)

2003 Insight (vs. California)

2004 Sugar (vs. Auburn)

2005 Gator (vs. Louisville)2006 Chick-fil-A (vs. Georgia)

2007 Orange (vs. Kansas)

2008 Orange (vs. Cincinnati)

2009 Chick-fil-A (vs. Tennessee)

2010 Orange (vs. Stanford)

2011 Sugar (vs. Michigan)

2012 Russell Athletic (vs. Rutgers)

Bryan Stinespring, an integral member of the Virginia Tech staff as both a coach and recruiter, is in his first season as recruiting coordinator at Virginia Tech while also overseeing the tight ends.

This move comes after 11 seasons overseeing the Hokies' offense. Stinespring was promoted to offensive coordinator in December 2001 and began those duties during the Hokies' Gator Bowl game against Florida State on New Year's Day. He also coached the tight ends and offensive tackles along the line.

The 2013 season marks Stinespring's 21st year as a full-time coach on Frank Beamer's staff at Tech. In 2006, he returned to coaching the tight ends after eight seasons as the offensive line

During his time as the offensive line coach, one of Stinespring's star pupils, center Jake Grove, won the 2003 Rimington Trophy and became the university's third unanimous All-American. He was the first center taken in the 2004 NFL Draft.

In 2011, junior tailback David Wilson broke the school's single-season rushing record en route to ACC Player of the Year honors and becoming an NFL first-round draft pick, while sophomore quarterback Logan Thomas set a new school record for total offense in a season. His offense also featured the top two receivers in school history and Jacobs Blocking Trophy recipient Blake DeChristopher at tackle.

In 2010, Stinespring's offense flourished and was led by ACC Player of the Year Tyrod Taylor who quarterbacked the Hokies to an ACC title. In 2009, freshman Ryan Williams led a rushing offense that ranked 14th in the country; and, in 2007, Stinespring had four players from his offense taken in the NFL Draft, including offensive tackle Duane Brown in the first round. In 2005, three of his linemen were named to the All-ACC

team with two of them earning first-team honors.

Stinespring took over the offensive line duties in the spring of 1998 and helped mold Tech's young line into a unit that showed steady improvement during the '98 season. Two members of that line – tackle Derek Smith and guard Dwight Vick – went on to sign with NFL teams.

In 1999 and 2000, the offensive line helped clear the way as the Hokies set new BIG EAST rushing marks in back-to-back seasons. Center Keith Short, guard Matt Lehr and tackle Dave Kadela all earned second-team All-BIG EAST honors in '99. Lehr repeated as a second-team pick in 2000, while Kadela moved to first team. In 2002, tackle Anthony Davis earned all-conference honors as the offensive front cleared the way for record-setting tailbacks Lee Suggs and Kevin Jones, who combined for over 2,100 yards.

Prior to taking over the O-line duties, Stinespring coached Tech's tight ends and assisted with the offensive line for five seasons. He was the Hokies' recruiting coordinator for eight years (1994-2001) and continues to be instrumental in helping attract top high school talent to campus. In 2001, he served as Tech's assistant head coach along with his other duties.

Stinespring initially joined the Tech staff in 1990 as a graduate assistant coach and spent two seasons in that capacity helping with the offensive line. After serving as the director of sports programs in 1992, he was elevated to a full-time coaching position prior to the 1993 season.

A native of Clifton Forge, Va., Stinespring was a walk-on player for James Madison University in the early 1980s. He is married to the former Shelley Franklin of Richmond, Va. Bryan and Shelley have a son, Daniel, twin daughters, Caroline and Olivia, and another daughter, Ella.

# SHANE BEAMER

ASSOCIATE
HEAD COACH AND
RUNNING BACKS COACH



#### THE COACH BEAMER FILE

#### **PERSONAL**

Born: 3/31/77, Charleston, S.C. Hometown: Blacksburg, Va. Wife: former Emily Gladney Children: Sutton, Olivia

#### **EDUCATION**

High School: Blacksburg High School College: Virginia Tech (1999) Postgraduate: Tennessee (2003)

#### **PLAYING EXPERIENCE**

Virginia Tech (1995-99)

#### **COACHING EXPERIENCE**

2000 Georgia Tech (graduate assistant)
 2001-03 Tennessee (graduate assistant)
 2004-05 Mississippi State (cornerbacks)
 2006 Mississippi State (running backs/recruiting coordinator)
 2007 South Carolina (outside linebackers co-special teams coordinator)
 2008 South Carolina (cornerbacks)
 2009-10 South Carolina (Spurs/strong safeties/special teams/recruiting coordinator)

2011- Virginia Tech (associate head coach/running backs)

### BOWL/PLAYOFF EXPERIENCE Player

1995 Sugar (vs. Texas)

1996 Orange (vs. Nebraska)

1997 Gator (vs. North Carolina)

1998 Music City (vs. Alabama)

1999 Sugar (vs. Florida State)

#### Coach

2000 Peach (Georgia Tech vs. LSU)

2001 Citrus (Tennessee vs. Michigan)

2002 Peach (Tennessee vs. Maryland)

2003 Peach (Tennessee vs. Clemson)

2008 Outback (S. Carolina vs. Iowa)

2009 Papajohns.com (S. Carolina vs. UConn)

2010 Chick-fil-A (S. Carolina

vs. Florida State)

2011 Sugar (vs. Michigan)

2012 Russell Athletic (vs. Rutgers)

Former Virginia Tech long snapper and receiver Shane Beamer is in his third season on the Hokies' coaching staff as the associate head coach and running backs coach after spending four seasons at the University of South Carolina.

In his first year back in Blacksburg, he provided mentorship to David Wilson, who broke the school's single-season rushing record and was named both an AP All-American and the ACC's Player of the Year and went on to be taken in the first round of the NFL Draft by the New York Giants.

Beamer coached several spots for the Gamecocks, including the spurs and strong safeties, as well as serving as the special teams coordinator in both 2009 and 2010. Beamer was also Carolina's recruiting coordinator, duties he took on following the conclusion of the 2008 regular season.

In 2009, Beamer's special team units recorded five blocked kicks, tying for the SEC lead and tying for the eighth-highest total in the nation. Beamer helped coach a defense that ranked third in the SEC and 15th in the country in total defense and second in the league and eighth in the land in passing defense.

Beamer's first class as the recruiting coordinator (2009) was ranked the nation's 12th-best class by both Rivals.com and Scout.com and the 2010 and 2011 recruiting classes were again ranked among the nation's top 25. Beamer was nominated for the 2009 Frank Broyles Assistant Coach of the Year award following the season.

Beamer joined the South Carolina staff in 2007, coaching the outside linebackers and serving as the co-coordinator of special teams in his first season in Columbia. He worked with the cornerbacks in his second campaign. That 2008 unit was one of the most productive on the field as they were part of a defensive squad that finished the regular season ranked second in the

nation in pass defense and 13th in total defense.

Beamer went to South Carolina after spending the previous three seasons at Mississippi State University. He was hired by Sylvester Croom in January 2004 to coach the Bulldog cornerbacks under defensive coordinator Ellis Johnson. In his first two seasons at MSU he guided three defensive backs to Freshman All-SEC accolades. He made the move to running backs coach in the spring of 2006. He also served as the program's recruiting coordinator.

Beamer went to Mississippi State from the University of Tennessee, where he spent three seasons as a graduate assistant helping with the cornerbacks, coaching the place-kickers, punters and long snappers and assisting in all special teams areas.

He also oversaw game opponent scouting while at UT and earned a master's degree in sport science in December 2003.

Prior to joining the staff at Tennessee, Beamer worked one season (2000) as a graduate assistant at Georgia Tech, helping with the Yellow Jacket quarterbacks and wide receivers.

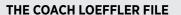
Beamer earned his bachelor's degree from Virginia Tech in 1999 and was the Hokies' starting long snapper for three seasons. He also contributed as a wide receiver. He played on four bowl teams and three Big East Conference championship squads.

He concluded his college playing career by helping the 1999 Hokies to a No. 2 final regular-season ranking and a berth in the national championship game played against Florida State in the Sugar Bowl.

Born in Charleston, S.C., Beamer is the son of longtime Virginia Tech head football coach Frank Beamer. He is married to the former Emily Gladney, a Starkville, Miss., native. The couple has two daughters, Sutton and Olivia.

# SCOT **LOEFFLER**

OFFENSIVE COORDINATOR AND QUARTERBACKS COACH



#### **PERSONAL**

Born: 11/1/74, Barberton, Ohio Hometown: Barberton, Ohio Wife: former Amie Roland Children: Luke, Alexis

#### **FDUCATION**

High School: Barberton High School College: Michigan (1998)

#### PLAYING EXPERIENCE

Michigan (1993-96)

#### COACHING EXPERIENCE

1996-97 Michigan (student assistant) 1998-99 Michigan (graduate assistant) 2000-01 Central Michigan (quarterbacks) 2002-07 Michigan (quarterbacks) 2008 Detroit Lions (quarterbacks)

2009-10 Florida (quarterbacks) 2011 Temple (offensive coordinator/

quarterbacks)

2012 Auburn (offensive coordinator/ quarterbacks)

2013 Virginia Tech (off. coordinator/ quarterbacks)

#### **BOWL EXPERIENCE**

#### Player

1993 Hall of Fame (Michigan vs. NC State)

1994 Holiday (Michigan vs. Colorado State)

1995 Alamo (Michigan vs. Texas A&M) 1996 Outback (Michigan vs. Alabama)

#### Coach

1997 Rose (Michigan vs. Washington State)

#### national championship team 1998 Citrus (Michigan vs. Arkansas)

- 1999 Orange (Michigan vs. Alabama)
- 2002 Outback (Michigan vs. Florida)
- 2003 Rose (Michigan vs. Southern Cal)
- 2004 Rose (Michigan vs. Texas)
- 2005 Alamo (Michigan vs. Nebraska)
- 2006 Rose (Michigan vs. Southern Cal)
- 2007 Capital One (Michigan vs. Florida)
- 2009 Sugar (Florida vs. Cincinnati) 2010 Outback (Florida vs. Penn State)
- 2011 New Mexico (Temple vs. Wyoming)

Scot Loeffler brings 15 years of coaching experience on the collegiate and NFL levels to his first year as offensive coordinator at Virginia Tech. Loeffler, who served as offensive coordinator and quarterbacks coach at Auburn in 2012 and in the same role at Temple in 2011, has tutored six college quarterbacks who went on to play in the NFL: Tom Brady, Tim Tebow, Brian Griese, Chad Henne, Drew Henson and John Navarre.

At Auburn, his pro-style offense produced a 1,000-yard rusher in Tre Mason, who started six games after mid-season. Under Loeffler, Mason became the first non-QB to lead Auburn in total offense for a season since Bo Jackson in 1985.

At Temple, Loeffler guided the 9-4 Owls' offense that was seventh nationally in rushing averaging 256.5 yards per game and 39th nationally in scoring (30.6 ppg). Running back Bernard Pierce was sixth nationally in rushing, averaging 123.4 yards a game.

Loeffler spent the 2009 and 2010 seasons at Florida as the quarterbacks coach. He led a Florida quarterback unit that led the nation in pass efficiency (167.3) in 2009, after they passed for 3,305 yards for 28 touchdowns with just five interceptions. In his first season at Florida, the Gators ranked second in the SEC in passing offense with an average of 236.1 yards per game. Loeffler guided Tim Tebow in his final season at Florida, during which he passed for 2,895 yards and 21 touchdowns, finishing his senior year with a passing efficiency of 164.17. Tebow left Florida

with five NCAA, 14 SEC and 28 UF records.

Loeffler spent the 2008 season with the NFL's Detroit Lions, where he guided a quarterback unit that threw for 2,960 yards.

For six seasons (2002-07), Loeffler coached the quarterbacks at Michigan, his alma mater, including second-round NFL draft pick Chad Henne, who became the first true freshman quarterback to lead his team to a Big Ten title and start in a BCS bowl game. Henne set school marks in career passing yards (9,715), touchdowns (87), completions (828) and attempts (1,387). Loeffler also helped develop John Navarre into Michigan's first All-Big Ten first-team quarterback since 1997. The quarterbacks he coached at Michigan have gone on to play in 318 regular-season NFL games, including 291 starts and earn four Super Bowl rings as pros.

Loeffler served as Central Michigan's quarterback coach for two seasons in 2000-01.

A quarterbacks for the Wolverines from 1993-96, Loeffler received his bachelor's degree in 1996. As a student and graduate assistant coach at Michigan, he worked with two future NFL quarterbacks in Tom Brady and Brian Griese and was part of the Wolverines' 1997 undefeated national championship season.

Loeffler, a native of Barberton, Ohio, and his wife, Amie, have two children, son Luke and daughter Alexis.

# JEFF **GRIMES**

#### OFFENSIVE LINE COACH/ RUNNING GAME COORDINATOR

#### THE COACH GRIMES FILE

#### **PERSONAL**

Born: 9/23/68, Garland, Texas Hometown: Garland, Texas Wife: former Sheri Hermesmeyer Children: Bailey, Garrison, Greydon and Jada

#### **EDUCATION**

High School: Lakeview Centennial High School

College: University of Texas-El Paso (1991) Postgraduate: Texas A&M (1997)

#### **COACHING EXPERIENCE**

1993-94 Riverside (TX) High School
(offensive coordinator/OL)
1995 Rice (graduate assistant)
1996-97 Texas A&M (graduate assistant)
1998-99 Hardin-Simmons (offensive line)

2000 Boise State (offensive line)2001-03 Arizona State

(OL/running game coordinator) 2004-06 Brigham Young (offensive line) 2007-08 Colorado

(asst. head coach/running game coordinator/offensive line)

2009-12 Auburn (offensive line)

2013 Virginia Tech (offensive line/ running game coordinator)

#### **BOWL EXPERIENCE**

#### **Player**

1988 Independence (UTEP vs. Southern Miss)

#### Coach

1997 Cotton (Texas A&M vs. UCLA)

2000 Humanitarian (Boise State vs. UTEP)

2002 Holiday (Arizona State vs.

Kansas State)

2005 Las Vegas (BYU vs. Cal)

2006 Las Vegas (BYU vs. Oregon)

2007 Independence (Colorado vs.

Alabama)

2009 Outback (Auburn vs. Northwestern)

2010 BCS National Championship (Auburn vs. Oregon)

national championship team

2011 Chick-fil-A (Auburn vs. Virginia)

After a successful four-year stint instructing a unit that paved the way for Auburn's offense, including a national championship run in 2010, Jeff Grimes begins his first year as offensive line coach and running game coordinator for the Hokies.

During Auburn's 2010 national championship season, Grimes' coached an offensive line that set school records for total yards of offense (6,989) and points (577) for a second consecutive season. The Tigers led the Southeastern Conference and were fifth nationally in rushing yards per game (284.8) and led the SEC in scoring (41.2 ppg).

The 2010 Tigers set school records for rushing touchdowns (41), passing touchdowns (31), rushing yardage (3,987) and had three offensive linemen earn individual honors. Tackle Lee Ziemba was a consensus All-America selection and earned the Jacobs Trophy as the SEC's best blocker before he was selected by the Carolina Panthers in the NFL Draft. Guard Byron Isom was named second-team All-SEC and center Ryan Pugh earned third-team All-America honors. Following the 2011 season, tackle Brandon Mosley was selected by the New York Giants in the fourth round of the 2012 NFL Draft after earning All-SEC honors his senior season.

In his first season with the Tigers, Grimes helped establish a unit that set numerous school records, including points in a season (433), most total yards of offense in a season (5,613) and most plays in a season (914). Auburn's 266 first downs in 2009 was the second-best total in school history, and its average of 431.8 yards per game ranked fourth. The Tigers also had the seventh-most rushing yards (2,756) in a single season in Auburn history.

In addition, Grimes coached both Ryan Pugh and Lee Ziemba to second-team All-SEC honors during the 2009 season.

Prior to his stint at Auburn, Grimes served as the assistant head coach, running game coordinator and offensive line coach at Colorado for two seasons from 2007-08. Two of his CU linemen from his first season, Tyler Polumbus and Edwin Harrison, were on NFL rosters in 2008.

A 20-year coaching veteran, Grimes went to Colorado from Brigham Young, where he coached the offensive line for three seasons from 2004-06. His 2006 BYU linemen were a large part of the Cougars' Mountain West Conference championship team, which finished 11-2.

Grimes' success continued at Arizona State as four of his 2001 seniors were drafted into the NFL; it marked just the second time that had been done at any school since the NFL adopted the seven-round draft format in 1993.

In one season at Boise State in 2000, Grimes' offensive line helped the Broncos lead the nation in scoring offense and accumulate 175 rushing yards per game.

Grimes began his coaching career in 1993 as a high school coach at Riverside High School in El Paso. After two years there, he moved on to the college ranks, first working as a graduate assistant at Rice (1995) and then at Texas A&M (1996-97).

Grimes earned four letters as an offensive tackle for UTEP between 1987 and 1990, including three years under former BSU and ASU head coach Dirk Koetter when he was UTEP's offensive coordinator and two years under current Kansas City Chiefs' head coach Andy Reid.

He was in training camp with both the Los Angeles Raiders of the NFL and the San Antonio Riders of the World Football League before entering coaching.

Grimes, a native of Garland, Texas, and his wife, Sheri, have four children, daughters Bailey and Jada and sons, Garrison and Greydon.



#### THE COACH MOOREHEAD FILE

#### **PERSONAL**

Born: 11/5/80, Aurora, Colo. Hometown: Deerfield, III.

#### EDUCATION

High School: Deerfield High School College: Illinois (2003)

#### **COACHING EXPERIENCE**

2009 New Mexico (graduate assistant)

2010-12 Stanford (offensive assistant

for wide receivers)

2013 Virginia Tech (wide receivers)

#### BOWL/PLAYOFF EXPERIENCE

#### Player

1999 MicronPC (Illinois vs. Virginia)

2001 Sugar (Illinois vs. LSU)

2003 NFL Playoffs (AFC championship)

2004 NFL Playoffs (AFC semifinals)

2005 NFL Playoffs (AFC semifinals)

2006 Super Bowl XLI

(Indianapolis vs. Chicago)

2007 NFL Playoffs (AFC semifinals)

#### Coach

2010 Orange (Stanford vs. Virginia Tech)2011 Fiesta (Stanford vs. Oklahoma State)

2012 Rose (Stanford vs. Wisconsin)

Former Illinois standout and Super Bowl champion Aaron Moorehead enters his first season on the Virginia Tech coaching staff after spending the previous three seasons as an offensive assistant at Stanford.

At Stanford, he worked with the wide receivers, helping coach a team to three-straight BCS games, including wins in the Orange and Rose Bowls. Under his tutelage, the duo of Doug Baldwin and Ryan Whalen combined for 99 catches for 1,296 yards and 10 touchdowns in 2010, leading to NFL roster spots for both. Additionally, Chris Owusu was picked up by the Tampa Bay Buccaneers in 2012 following his senior season at Stanford and Drew Terrell was second on the team in touchdowns catches last year for the Cardinal.

Prior to his time at Stanford, he spent the 2009 season as a graduate assistant coach at the University of New Mexico, where he worked with the wide receivers.

Following his collegiate career at Illinois, Moorehead spent five seasons (2003-07) in the NFL with the Indianapolis Colts, including an appearance in Super Bowl XLI when the Colts beat the Chicago Bears. In five seasons with the Colts, Moorehead appeared in 36 games, including one start, catching 31 passes for 330 yards and one touchdown.

Moorehead's father, Emery, played 12 seasons (1977-88) in the NFL with the New York Giants, Denver Broncos and Chicago Bears and was part of the Bears Super Bowl-winning team following the 1985 season. The Mooreheads are the only father-son combination to play in, and win a Super Bowl.

A four-year letterwinner at Illinois from 1999-2002, Moorehead caught 85 passes for 1,293 yards and nine touchdowns.

A native of Deerfield, III., Moorehead attended Deerfield High School where he participated in football, baseball and track, finishing fourth in the state 110-meter high hurdles as a senior. He is the cousin of Brad Daugherty, the former North Carolina and NBA standout.

AC

# TECH DEFENSE

"I'm hoping we are going to continue where we left off in the spring. I have high expectations for our first unit and am excited about them. Obviously, as we go into fall camp, we need our backup defensive tackles, our backup linebackers and our backup secondary to continue making strides to where they can be competitive and make an impact on the field. Just developing some depth and continuing to grow and improve in all aspects is important."

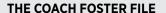
#### **Bud Foster**

Defensive Coordinator and Inside Linebackers Coach



# BUD **FOSTER**

**DEFENSIVE** COORDINATOR AND INSIDE LINEBACKERS COACH



#### **PERSONAL**

Born: 7/28/59, Somerset, Ky. Hometown: Nokomis, III. Wife: former Jacqueline Travis Children: Amy, Grant, Hillary

#### **EDUCATION**

High School: Nokomis (III.) High School College: Murray State University (1981)

#### PLAYING EXPERIENCE

Murray State (1977-80)

#### COACHING EXPERIENCE

1981-82 Murray State (graduate assistant) 1983-85 Murray State (outside linebackers) 1986 Murray State (linebackers/

special teams)

1987 Virginia Tech (inside linebackers) 1988-92 Virginia Tech (outside linebackers) 1993 Virginia Tech (linebackers/

special teams)

1994 Virginia Tech (inside backers/

special teams)

1995 Virginia Tech (co-defensive coordinator/inside linebackers)

1996-Virginia Tech (defensive

coordinator/inside linebackers)

#### **BOWL/PLAYOFF EXPERIENCE**

#### **Player**

Division I-AA Playoffs 1979 (Murray State, semifinals)

#### Coach

Division I-AA Playoffs (Murray State, quarterfinals) 1993 Independence (vs. Indiana) 1994 Gator (vs. Tennessee) 1995 Sugar (vs. Texas) 1996 Orange (vs. Nebraska) Gator (vs. North Carolina) 1997 1998 Music City (vs. Alabama) Sugar (vs. Florida State) 1999 2000 Gator (vs. Clemson) 2001 Gator (vs. Florida State) 2002 San Francisco (vs. Air Force) 2003 Insight (vs. California) 2004 Sugar (vs. Auburn) Gator (vs. Louisville) 2005 2006 Chick-fil-A (vs. Georgia) 2007 Orange (vs. Kansas)

Orange (vs. Cincinnati)

Orange (vs. Stanford)

Sugar (vs. Michigan)

Chick-fil-A (vs. Tennessee)

Russell Athletic (vs. Rutgers)

Regarded as one of the top defensive minds in the game, Bud Foster enters his 27th season at Virginia Tech. The 2006 Broyles Award winner has helped mold nationally ranked defenses on a yearly basis during his 18 years as a coordinator.

Foster, who was a finalist three previous times (1999, 2001, 2005) for the award given to the nation's top assistant football coach, has gained a well-deserved reputation as one of the nation's most respected defensive coaches while serving on Frank Beamer's football staff at Tech.

After an off year by Foster's standards in 2010, the Hokies roared back to form in 2011 despite starting nine freshmen or sophomores for most of the season after injuries claimed three starters for the year. His defense finished seventh in the country in scoring defense and 10th in total defense. Last year's squad finished the season strong, placing 14th in pass efficiency defense and 18th in total defense.

In 2008, despite losing seven starters to NFL camps from the 2007 team, his young and inexperienced group finished seventh in the nation in total defense and in the top 20 of five other categories. In 2009, his group rounded into form late and finished 12th in the country in total defense and was led by All-American Cody Grimm. His young group led the nation in 2010 in turnover margin and tied for second in the country in passes intercepted (23) with All-American Jayron Hosley leading the way as the Hokies claimed another ACC title.

The 2007 group was also among the nation's elite, featuring a pair of first-team All-Americans in Brandon Flowers and Xavier Adibi, along with six all-conference selections.

The 2006 unit led the nation in total defense for the second straight year. The unit also led the nation in passing and scoring defense. The 2005 squad led the country in total defense and ranked among the top three teams in three other categories. It produced two first-team All-Americans along with four all-conference players. Tech's 2004 defense ranked in the top five

nationally in total defense, pass defense, scoring defense, interceptions and turnovers gained.

After helping Tech to the national championship game in 1999, Foster was recognized as the 2000 Division I-A Defensive Coordinator of the Year by American Football Coach magazine. Tech's 1999 defensive unit led Division I-A in scoring defense and ranked third in two other categories.

Following numerous seasons, Foster has been pursued by big-time programs for their defensive coordinator position, but he has opted to continue his long-standing football association with Beamer. That association dates back to 1979 when Foster was a strong safety and defensive end at Murray State and Beamer was the defensive coordinator. Foster began his coaching career as a graduate assistant at MSU in 1981, Beamer's first season as the head coach.

Since coming to Tech in 1987, Foster has worn several coaching hats. He coached the inside linebackers for one year in 1987, then tutored the outside linebackers for the next five seasons. Foster assumed responsibility for both sets of linebackers prior to the 1993 season and also took over special teams coaching that year. The following year, he coached the inside linebackers and special teams. Foster assumed the position of co-defensive coordinator in 1995 and took over as the sole defensive coordinator in '96. The inside linebackers continue to be his primary responsibility.

A 1981 graduate of Murray State, Foster was an outstanding strong safety and outside linebacker from 1977 to 1980. After two years as a graduate assistant at his alma mater, Foster was elevated to a full-time staff position. The Nokomis, Ill., native coached outside linebackers for three seasons before taking over the inside and outside linebackers in 1986. He also served as MSU's recruiting coordinator and worked with

Foster and his wife Jacqueline have three children: Amy Porter, Grant and Hillary. Daughter Amy has a 5-year-old daughter, Jaiden Olivia.

For more information on Virginia Tech's defense under Bud Foster, see page 143

2008

2009

2010

2012



#### THE COACH BROWN FILE

#### **PERSONAL**

Born: 3/15/75, Englewood, N.J. Hometown: Lynchburg, Va.

#### **EDUCATION**

High School: E.C. Glass High School College: Virginia Tech (1997) Postgraduate: Virginia Tech (2007)

#### **PLAYING EXPERIENCE**

Virginia Tech (1993-96) Baltimore Ravens (1997-2004)

#### **COACHING EXPERIENCE**

2005 Cologne [NFL-E] (linebackers)
2006-07 Frankfurt [NFL-E] (defensive line)
2006-07 Virginia Tech (graduate assistant)
2008-10 Calgary [CFL] (defensive line)
2011- Virginia Tech (outside linebackers)

### BOWL/PLAYOFF EXPERIENCE Player

1993 Independence (vs. Indiana)

1994 Gator (vs. Tennessee)

1995 Sugar (vs. Texas)

1996 Orange (vs. Nebraska)

2000 Super Bowl XXXV (Baltimore vs. NYG)

2001 NFL Playoffs (AFC semifnals)

2003 NFL Playoffs (AFC semifinals)

#### Coach

2006 NFL-Europe World Bowl champions

2007 NFL-Europe World Bowl

2008 CFL Grey Cup champions

2009 CFL Playoffs (conference semifinals)

2010 CFL Playoffs (conference semifinals)

2011 Sugar (vs. Michigan)

2012 Russell Athletic (vs. Rutgers)

Former Virginia Tech All-American and Tech Sports Hall of Fame member Cornell Brown is in his third season on the Hokies' coaching staff, working with the outside linebackers and helping out with the defensive ends.

The Lynchburg, Va., native joined the coaching ranks in 2005 as a coaching assistant working with linebackers for the Cologne Centurions in the NFL-Europe League. Brown became a full time defensive line coach for the Frankfurt Galaxy the following year and helped the team to back-to-back World Bowl appearances, winning the league title in 2006. While coaching the defensive line, he helped develop free-agent tackle Remi Ayodele of the Super Bowl Champion New Orleans Saints.

NFL-Europe's schedule allowed Brown to also work as a graduate assistant coach at Virginia Tech during the Hokies' 2006 and 2007 seasons. He helped develop defensive units that led the nation in total defense and scoring defense in '06 and were ranked third and fourth, respectively, in those categories in 2007. He had a helping hand in developing draft choices Chris Ellis, Carlton Powell and Jason Worilds.

Brown attended Virginia Tech and played

defensive end from 1993 through 1996, helping the Hokies to a bowl game each season.

Brown became the first Virginia Tech football player to gain consensus All-America honors as a junior when he was named to five first teams in 1995. Brown was a first-team All America pick by AP, UPI, the Football Writers Association, The Sporting News and Football News. He finished the year with 103 total tackles, including a BIG EAST-leading 14 sacks.

He was selected National Defensive Player of the Year by Football News and was one of five finalists for the Defensive Player of the Year. In 1996, Brown missed three games, but still earned first-team honors from Walter Camp and secondteam recognition from AP. He posted eight sacks, five other tackles behind the line, 19 quarterback hurries and 58 total tackles during the '96 season.

Brown had his Tech jersey retired on Nov. 20, 2002, during the West Virginia game. He was also inducted into the Virginia Sports Hall of Fame in April of 2013.

A sixth-round draft pick of the Baltimore Ravens, Brown played seven seasons in the NFL and was a member of the Ravens' Super Bowl XXXV championship team.

# TORRIAN **GRAY**

DEFENSIVE SECONDARY COACH/ PASSING GAME COORDINATOR



#### THE COACH GRAY FILE

#### **PERSONAL**

Born: 3/18/74, Lakeland, Fla. Hometown: Lakeland, Fla. Daughter: Tori

#### **EDUCATION**

High School: Kathleen High School College: Virginia Tech (1996)

#### PLAYING EXPERIENCE

Virginia Tech (1992-96) Minnesota Vikings (1997-1999)

#### COACHING EXPERIENCE

2000-02 Maine (defensive backs) 2002-04 Connecticut (defensive backs)

2004-05 Chicago Bears

(assistant defensive backs)

2006-12 Virginia Tech (defensive

secondary)

2013 Virginia Tech (defensive

secondary/passing game

coordinator)

#### BOWL/PLAYOFF EXPERIENCE

Player

1993 Independence (vs. Indiana)

1994 Gator (vs. Tennessee)

1995 Sugar (vs. Texas)

1996 Orange (vs. Nebraska)

1997 NFL Playoffs (NFC Wild Card)

1998 NFL Playoffs (NFC Championship)

1999 NFL Playoffs (NFC semifinals)

#### Coach

2001 Division I-AA Playoffs

(Maine, quarterfinals)

2005 NFL Playoffs (NFC semifinals)

2006 Chick-fil-A (vs. Georgia)

2007 Orange (vs. Kansas)

2008 Orange (vs. Cincinnati)

2009 Chick-fil-A (vs. Tennessee)

2010 Orange (vs. Stanford)

2011 Sugar (vs. Michigan)

2012 Russell Athletic (vs. Rutgers)

Former Virginia Tech defensive standout and NFL product Torrian Gray, who is in his eighth season as the Hokies' defensive secondary coach and first season as the passing game coordinator, has made a big impact on Tech's defense.

In 2011, all four members of his secondary made the All-ACC squad. That secondary helped Tech finish 14th in the country in pass efficiency defense and tied for 18th nationally in passes intercepted. Corner Kyle Fuller led the team with 14.5 tackles for loss and the secondary combined for 10 of Tech's 16 picks. Last year, the secondary helped pace a defense that finished 14th in pass efficiency defense once again and 24th in passing defense.

In 2010, the defense – led by first-team All-American Jayron Hosley – finished tied for second in the country in passes intercepted. Hosley led the nation with nine picks and combined with Rashad Carmichael for 13 total interceptions, the most in the nation for a cornerback combo. Carmichael went on to be drafted by the Houston Texans in 2011 and Hosley was taken by the New York Giants in the third round of the 2012 Draft.

His 2009 group finished 11th in the country in pass defense and eighth in pass efficiency defense and was led by eventual NFL draft pick Kam Chancellor. In 2008, led by All-American Victor Harris, Gray's secondary was ranked among the nation's leaders in pass defense (129.1 ypg) and interceptions (20).

In 2007, Gray oversaw a pass efficiency defense ranked fifth in the country, led by three All-ACC performers in Harris, Brandon Flowers and D.J. Parker. Flowers thrived under Gray, earning All-America honors for the second time, including first-team honors en route to becoming a second-round pick in the NFL Draft. In 2006,

Gray led a secondary that ranked as the nation's No. 1 pass defense and the No. 2 team in pass efficiency defense.

Prior to coming to Blacksburg, Gray spent the previous two seasons as assistant defensive backs coach with the NFL's Chicago Bears. During the 2005 season, the Bears ranked fifth in the NFL in passing defense and finished tied for second in interceptions (24) as defensive backs Nathan Vasher and Mike Brown were both elected to the Pro Bowl.

Gray began his coaching career at the University of Maine, serving as defensive backs coach for two seasons (2000-01). Gray spent the 2002 and 2003 seasons as defensive backs coach at the University of Connecticut.

During his playing career at Virginia Tech (1992-96), Gray helped the Hokies to four consecutive bowls for the first time in school history. He played on 97 percent of the Hokies' defensive plays over his last three seasons, starting at rover in 1994 and '95, and handling the starting free safety duties in 1996.

Gray was named All-BIG EAST all three seasons and helped Tech to conference championships his last two years. He shared the team lead in interceptions in both 1993 and 1994 and was named the Hokies' Outstanding Defensive Back in 1996. Gray earned a bachelor's degree in consumer studies from Tech.

He was drafted in the second round of the 1997 NFL Draft (49th overall) by the Minnesota Vikings. He started five games as a rookie, including two playoff contests. He contributed as a starter in the nickel package and as a special teams player before retiring in the spring of 2000 due to a knee injury. The Vikings advanced to the playoffs in each of his three seasons.

# CHARLEY **WILES**

#### DEFENSIVE LINE COACH/ RUNNING GAME COORDINATOR



#### THE COACH WILES FILE

#### **PERSONAL**

Born: 5/4/64, Nashville, Tenn. Hometown: DeLand, Fla. Wife: former Andrea Wilder Children: Kendell, Eric

#### **EDUCATION**

High School: DeLand High School College: Murray State University (1987) Postgraduate: Virginia Tech (1989)

#### **PLAYING EXPERIENCE**

Murray State (1983-86)

### COACHING EXPERIENCE 1987-88 Virginia Tech (graduate assistant)

1989 East Tennessee State
(offensive line)
1990-91 Murray State (defensive ends)
1992 Murray State (running backs)
1993-95 Murray State (linebackers)
1995 Murray State (co-def. coordinator)
1996-12 Virginia Tech (defensive line)
Virginia Tech (defensive line/
running game coordinator)

### BOWL/PLAYOFF EXPERIENCE

1986 Division I-AA Playoffs (Murray State)

#### Coach

1995 Division I-AA Playoffs (Murray State) 1996 Orange (vs. Nebraska) 1997 Gator (vs. North Carolina) 1998 Music City (vs. Alabama) 1999 Sugar (vs. Florida State)

2000 Gator (vs. Clemson)2001 Gator (vs. Florida State)

2002 San Francisco (vs. Air Force)

2003 Insight (vs. California)

2004 Sugar (vs. Auburn)

2005 Gator (vs. Louisville)

2006 Chick-fil-A (vs. Georgia)

2007 Orange (vs. Kansas)

2008 Orange (vs. Cincinnati) 2009 Chick-fil-A (vs. Tennessee)

2010 Orange (vs. Stanford)

2011 Sugar (vs. Michigan)

2012 Russell Athletic (vs. Rutgers)

Charley Wiles, a former All-America player for Frank Beamer at Murray State, has produced five All-Americans of his own since joining Beamer's Virginia Tech staff as defensive line coach in 1996. This year, he adds the title of running game coordinator for a defense that has been stout against the rush the past few seasons, finishing in the top 30 nationally the past two seasons.

Among the top players Wiles has helped develop during his 18 seasons directing the Tech line are ends Corey Moore and Cornell Brown.

Last season, he started four underclassmen for the most part along the line, and that group played a big part in finishing 19th in the country in sacks per game and tied for ninth in tackles for loss per game.

In 1999, Moore won the Mike Fox/Bronko Nagurski Award as the nation's best defensive player and the Lombardi Award as the best lineman. He also became Tech's second unanimous All-American and was chosen the BIG EAST Defensive Player of the Year two consecutive years. Brown was a two-time All-America pick, taking consensus honors as a junior in 1995 when he was named the National Defensive Player of the Year by Football News and the BIG EAST Defensive Player of the Year.

In 2005, Wiles helped mold end Darryl Tapp into a first-team All-America selection, a first-team All-ACC selection, and a Hendricks and Lott Awards finalist. Tapp now plays on Sundays for the Washington Redskins.

Wiles also coached John Engelberger, who was named to the second team on The Associated Press All-America team, and tackle David Pugh, who was a third-team All-America pick by The Sporting News. In 2008, end Chris Ellis and tackle Carlton Powell were both taken in the NFL Draft. In 2009, Jason Worilds flourished under his guidance and was drafted in the second round by the Pittsburgh Steelers. Two other players also signed NFL free agent deals.

In all, 20 of Wiles' players have won all-conference honors, including Tapp, who was a first-team All-ACC pick during each of the Hokies' first two seasons in the league. In 2008, ends Orion Martin and Worilds both earned second-team honors and were among the league leaders in sacks and tackles for loss.

During the 1999 season, Wiles coached a veteran line which he helped mold into what The Sporting News rated as the best Division I-A defensive line in the college ranks prior to the season. That line helped the Hokies finish first in the nation in scoring defense and third in rushing defense and total defense. Tech's 2001 defensive line was rated as the fourth-best in Division I-A by The Sporting News.

Wiles is on his second tour of duty at Tech. He originally joined Beamer's Tech staff as a graduate assistant in 1987 and worked in that capacity for two years. Wiles first had a player-coach relationship with Beamer, when Beamer was the head man at Murray State. Wiles won Kodak Division I-AA All-America honors as an offensive lineman in 1986.

When he left Tech after the 1988 season, Wiles spent a year on the staff at East Tennessee State. He then returned to Murray State for a six-year coaching tenure, winding up as the Racers' codefensive coordinator. In 1995, he helped coach the Racers to an 11-0 regular-season mark and a berth in the NCAA Division I-AA playoffs. Wiles also served as MSU's recruiting coordinator, helping land many of the Racers' top players.

When Wiles rejoined Beamer at Tech in 1996, he fulfilled a goal he had set during his first stint in Blacksburg. The Hokies have competed in bowl games during each season since he rejoined the staff.

A native of DeLand, Fla., and a three-sport star at DeLand High School, Wiles is married to the former Andrea Wilder of Booneville, Ind. They have a daughter, Kendell, and a son, Eric.

# DR. JOHN **BALLEIN**

# ASSOCIATE ATHLETICS DIRECTOR FOR FOOTBALL OPERATIONS

The Virginia Tech athletics department could choose no better person to head up all football operations than associate athletics director for football operations Dr. John Ballein, whose rich history with the university makes him the perfect person for the job. Ballein, who received his doctorate of education from Virginia Tech in 2006 and worked on Coach Frank Beamer's first Virginia Tech staff in 1987 as a graduate assistant coach, handles all administrative and operational duties dealing with the football program and is considered Coach Beamer's right-hand man.

Ballein served as departmental recruiting coordinator prior to being promoted to assistant director of athletics for football operations in 1996 and, in 2000, received another promotion to his current position for his excellent work throughout the years with Tech football.

A native of Bentleyville, Pa., Ballein's accomplishments as a multifaceted athlete at Bentworth High School in football, baseball and wrestling, led to his 2013 induction into the Pennsylvania Sports Hall of Fame (Washington-Greene Chapter). Ballein excelled at football

where he starred on the defensive side of the ball, setting several Bearcats records, including single-game tackles, single-season tackles and most points earned on defense for tackles, assists and interceptions. Ballein was named Bentworth's Outstanding Defensive Player, and was a Tri-County all-star and the winner of the Paul Silver All-Around Athlete of the Year award in 1979.

Ballein went on to play linebacker at Indiana University of Pennsylvania, where he graduated with a degree in health and physical education in 1983. He later earned his master's in education from Old Dominion University in 1987. In 1983-84, Ballein served as a teacher and a football coach at Woodrow Wilson High School in Portsmouth, Va., and then at Western Branch High in Chesapeake, Va., in 1985-86.

What makes Ballein so important is the rapport he has with all the players. His office, adjacent to Coach Beamer's, is a preferred hangout for the players, and he is one of the most beloved and respected members of the staff.

"At Virginia Tech, Coach Beamer talks a lot about family," former Hokie standout and San



Diego Chargers wide receiver Eddie Royal said. "One of the main reasons that the program truly feels like family is John Ballein. I don't know how he does it, but he doesn't miss a thing. If you've messed up, he's the first person there to help you get back on track. If you've done something special, he's the first person there to shake your hand and tell you great job. Now that I'm away from the program, he's the person who checks in to make sure I'm doing okay. The reason he's so popular with all the players is because you can tell he's genuine. He really cares about us, and that makes it easy to really care about him."

Ballein is married to the former Stephanie Green, a Hokie basketball player in her undergraduate days. They have two daughters, Jordan Gray, 17, and Jalyn Ann, 15.



John Ballein pictured with his wife, Stephanie, and daughters Jalyn and Jordan.

### FOOTBALL SUPPORT STAFF



# BRUCE GARNES DEPUTY DIRECTOR OF FOOTBALL OPERATIONS

Bruce Garnes, a 1994 graduate of Virginia Tech, is in his 15th year assisting with operations for the Hokies' football office and his second

as deputy director.

For 14 years, he has served as the liaison between the academic community and football and has helped the Hokies with their recruiting efforts. Garnes also assists Dr. John Ballein, the associate athletics director for football operations, with Tech's coaching clinics.

A native of Martinsville, Va., Garnes graduated from Tech with a bachelor's degree in sport management. He received a master's at Tech in counseling education in 1996.

A 1989 graduate of Magna Vista High School in Ridgeway, Va., Garnes, 42, is engaged and enjoys golf, jogging and watching all Virginia Tech athletic teams compete.







Jim Cavanaugh



**Diana Clark**Executive Secretary
To Coach Beamer



**Lisa Marie** Administrative Assistant



# LESTER KARLIN DIRECTOR OF EQUIPMENT SERVICES

Lester Karlin, a veteran of 35 years as the Hokies' equipment manager, is one of the most popular people on the Virginia Tech athletic staff.

Karlin is a certified equipment manager and a member of the Athletic Equipment Managers Association. In addition to ordering equipment for the football team, he is responsible for the day-to-day operations of the equipment room.

A native of Norfolk, Va., Karlin graduated from Tech in 1974 with a bachelor's degree in health and physical education. From 1971 to 1973, he served as the student assistant in the football equipment room.

Karlin worked for two years in the World Football League, serving as the equipment manager for teams in Houston, Texas, and Shreveport, La. He returned to Blacksburg and his alma mater in 1978.

Karlin, his wife Suzie, and their daughter Sarah live in Blacksburg. Their daughter Rachel and her husband Christopher Potter, live in nearby Christiansburg with their son Caleb, who was born in June, 2010.

Karlin is a life member of the Blacksburg Volunteer Rescue Squad and a member of the Blacksburg Volunteer Fire Department. He spends his spare time either working in his yard, or at the rescue squad or fire department.



Kristie Verniel
Administrative
Assistant



Lester Karlin repairs a helmet on the Tech sideline.

# GRADUATE ASSISTANT COACHES



James Hopper



Justin King



Greg Nosal



Ryan Pugh

# VIDEOGRAPHY

#### GIVING COACHES AND PLAYERS AN EDGE IN PREPARATION

To ensure athletes have all the information they need to be ready on game day, the video office equips Hokie football players and coaches with everything required to scout opponents and to improve personal performance.

Virginia Tech's XOS Technology, a system also utilized by NFL teams, gives the coaching staff a wealth of information at its disposal in a matter of seconds. During the week, the department gathers video of Tech practices and games in addition to opponent footage and labels every play in terms of down, distance, formation, protection and end result. This information is matched with video and then entered into a computer database accessible to coaches and players at any time.

"Players at this level have to realize that there is a lot more involved than just playing the game," Tech defensive coordinator Bud Foster said. "(The XOS Technology) has been a great tool. Besides the quality, it's right there at your fingertips."

To fully utilize the upgraded technology, Tech upgraded every meeting room with high-definition laptops and projectors to provide the best quality video for the players and the coaches. Each meeting room is connected to the computer database, giving coaches and players 24-hour, easy access to information. All of the coaches' offices are also equipped with computers, so that each member of the staff can instantaneously pull up footage of any scenario. In addition to the video provided in the meeting rooms, the players and coaches also have access to video of practice, teaching tapes and opponent games via iPads, which allows them to study video anytime and anywhere.

"The greatest teaching tool is the ability to show someone what they're doing, right or wrong," head coach Frank Beamer said. "With our video equipment, we can do that quickly. The ease with which we can do these things and the way we can put certain plays and scenarios together makes us more efficient in preparing for games on Saturday."



#### **KEVIN HICKS**

**DIRECTOR OF BROADCASTING** 

AND VISUAL MEDIA

**Responsibilities:** Hicks serves as the director of broadcasting and visual media, responsible for organizing video to aid the coaching staff in preparation for upcoming games, producing highlight videos of each sport, running the video board at Lane Stadium and overseeing a staff that includes five full-time staff members, as well as undergraduate student assistants and graduate assistants.

Joined VT Staff: May 1998; 16th year.

**Record at Virginia Tech:** Hicks spent four years as a student intern while pursuing an undergraduate degree from Tech. He was hired as assistant video coordinator and promoted to head video coordinator within a year.

**Prior to Virginia Tech:** Hicks is a 1994 graduate of Tabb High School in Yorktown, Va. **Education:** Virginia Tech, 1998 (communication studies).

**Family:** Hicks and his wife, Kristen, reside in Blacksburg with their daughter, Kassidy, and son, Kollin.

#### VIDEOGRAPHY STAFF



**Tom Booth**Director of Video Operations



**Jed Castro** Producer



**Brian Walls**Producer



**Megan Caligiuri** Graphic Artist



PAUL TORGERSEN AWARD – presented to the top newcomers during spring practice: Offense – Jonathan McLaughlin Defense – Brandon Facyson

PRESIDENT'S AWARD – is given to the players who demonstrate the most outstanding leadership during the off-season program and spring workouts.

Offense – J.C. Coleman

Defense – Kyle Fuller

DR. RICHARD BULLOCK AWARD – this award goes to the players who show the most improvement during spring workouts:
Offense – Laurence Gibson
Defense – Dadi Nicolas

**FRANK O. MOSELEY AWARD** – awarded to the offensive and defensive players who exhibit the most hustle during the off-season and spring workouts:

Offense – Trey Edmunds and Charley Meyer Defense – Kyshoen Jarrett

COACHES AWARD – goes to the players who had an exceptional spring: Offense – Ryan Malleck Defense – Detrick Bonner and Luther Maddy

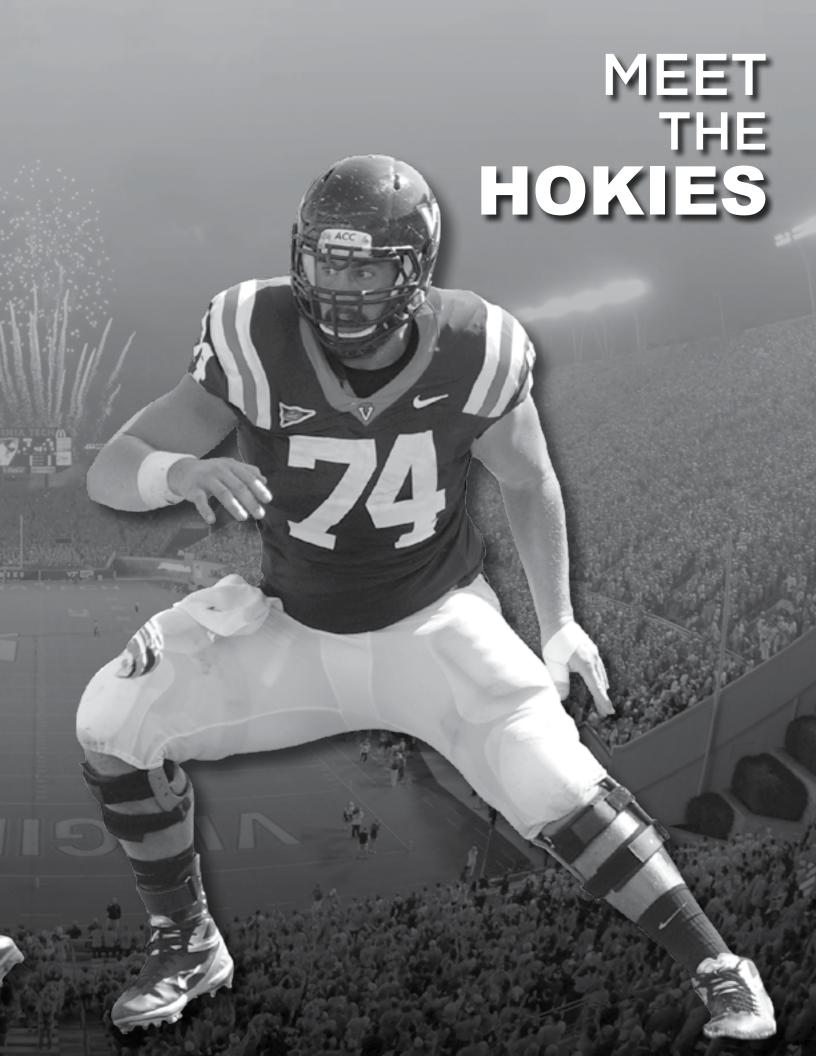
**GEORGE PREAS AWARD** – presented to the most valuable performers of spring practice: Offense – **Logan Thomas**Defense – **James Gayle** 

#### **DON WILLIAMS TEAM UNITED AWARD**

 presented to an offensive and defensive player who put the team first during spring workouts:

Offense – **Andrew Miller** Defense – **Derrick Hopkins** 





# PLAYER **PROFILES**



PLACE-KICKER • 6-2 • 189 • SO.
JACKSONVILLE, FLA. • THE BOLLES SCHOOL

2012: Played in seven games, seeing action on 39 plays as the kickoff man ... Averaged 61.5 yards per kickoff with nine touchbacks ... Had five tackles in coverage ... Made his collegiate debut against Bowling Green, kicking off seven times for a 62.1 average and two touchbacks ... Averaged 64.2 yards on five kickoffs against Cincinnati ... Kicked off eight times, averaging 62.9 yards against Duke ... Averaged 62.0 yards on four kickoffs with two touchbacks at Clemson ... Had one touchback and a 62.3 average on three kickoffs at Miami ... Made two tackles, while also averaging 56.0 yards on five kickoffs against Florida State ... Connected on all four field goal attempts during spring scrimmages, from distances of 23, 27, 41 and 45 yards ... Missed a 48-yard field goal try but contributed a pair of PAT kicks.

**High School:** Lettered four times for Coach Corky Rogers at The Bolles School ... Selected for the U.S. Army All-American Bowl, which was played in San Antonio ... Ranked as the No. 18 kicker in the country by Chris Sailer Kicking and the No. 24 kicker in the country by Kohl's Kicking ... A first-team all-state selection, as well as all-district and All-First Coast ... Was 11-of-14 on field goals as a senior with a long of 52 yards ... Played four years of lacrosse, earning first-team all-district honors ... Also played soccer for four seasons.

**Personal:** Brooks Kendall Abbott ... Born 8/19/93 in Atlanta, GA ... Son of Edward and Deborah Abbott ... Enrolled in university studies.



SUFFOLK, VA. • NANSEMOND RIVER H.S.

**2012:** Worked at defensive end while redshirting ... Posted a 360-pound bench press, a 365-pound front squat and a 290-pound push jerk in fall scout team testing ... Recorded a 34.5-inch vertical jump.

**2011:** Enrolled in January after signing with the Hokies in 2011 and deferring his enrollment ... Went through winter workouts ... Posted a 340-pound bench press ... Contributed a sack in one of the spring scrimmages.

**High School:** Played his final two seasons at Nansemond River under Coach Tracey Parker ... Listed as the No. 30 prospect in Virginia by Rivals ... Rated the No. 32 prospect in Virginia by The Roanoke Times ... Ranked as the No. 38 player in the state on the Virginia 43 by SuperPrep ... Listed as the No. 123 defensive end in the country by Scout ... Ranked as the No. 192 defensive end in the country by ESPN.com/Scouts, Inc. ... Selected to

the inaugural National Underclassmen Combine All-World Gridiron Classic ... A second-team All-Tidewater selection by The Virginian Pilot as a senior after posting 90 tackles, including 12 tackles for loss and five sacks ... An honorable mention all-region selection by PrepStar ... Had more than 25 sacks his final three seasons ... Played running back his sophomore year at Portsmouth Christian, then transferred to Nansemond River ... Had 61 tackles and six sacks as a junior.

**Personal:** Dewayne Alford, Jr. ... Born 1/12/93 ... Son of Dewayne and Linda Alford ... Majoring in communication with a concentration in multimedia journalism.



**2012:** Played in five games, making two starts at left guard ... Was in on 132 offensive snaps ... Was in on 17 snaps against Austin Peay, grading out at 82 percent ... Saw time on 23 offensive snaps and tallied four knockdowns at Pittsburgh ... Was in on 45 plays against Bowling Green and was credited with four knockdowns in his first career start ... Also started against Cincinnati ... Saw most of his work at center during the spring.

**2011:** Played in four games, totaling 28 offensive snaps ... Saw his first collegiate action playing nine snaps against Appalachian State ... Worked three offensive snaps with a knockdown at Marshall ... Played five snaps on offense with a knockdown against BC ... Tallied 11 snaps at Virginia ... Improved on all four major lifts in the weight room ... Was given the Don Williams TEAM UNITED Award, presented to the offensive player who puts the team first during spring workouts.

**2010:** Took a redshirt year ... Practiced at left guard and worked on the scout team ... His 314-pound clean was the best on the scout team during fall testing ... Turned in a 385-pound front squat during winter workouts ... Opened the spring working at left guard ... Switched to the right side after five practices ... Finished up the spring in the No. 2 spot on that side.

**High School:** A talented lineman for Coach David Cooper at Midlothian High ... Listed as the No. 28 offensive guard in the country and the No. 16 player in the state by Rivals ... Rated the No. 18 prospect in Virginia by The Roanoke Times ... Ranked the No. 47 offensive guard in the country by Scout.com ... Listed as the No. 49 offensive guard in the country by ESPN/ Scouts Inc. ... Ranked as the No. 20 player on the Virginia 37 by SuperPrep ... Named to PrepStar's All-Atlantic Region Team as an offensive lineman ... A member of the SuperPrep Mid-Atlantic Team ... Named first-team all-state by The Associated Press and the VHSCA for the Group AAA level as an offensive guard ... Earned first-team All-Dominion district his final two years and earned all-region honors his senior year.

**Personal:** Matthew Brenton Arkema ... Born 8/18/91 in Henrico County, VA ... Son of Carolyn and Bruce Arkema ... Majoring in management with a concentration in entrepreneurship, innovation and technology management.

60 WOODY BARON



DEFENSIVE TACKLE • 6-1 • 260 • FR.
NASHVILLE, TENN. • BRENTWOOD ACADEMY

**2012:** Signed with Tech in 2012, but deferred his enrollment until January of 2013 ... Joined the team in January and went through spring workouts ... Worked at tackle during spring practices ... Contributed three tackles in the spring game.

**High School:** A two-time first-team all-state selection by the Tennessee Sports Writers Association for Coach Ralph Potter ... A finalist for Tennessee Mr. Football as a senior after recording 40 tackles, including 15 for a loss, and eight sacks despite being slowed with a knee injury ... Named to the All-Midstate first team by The Tennessean following his senior season ... A Division II-AA Mr. Football Lineman finalist following both his junior and senior seasons ... Tallied 50 tackles, including 31 for loss and 17 sacks as a junior ... Ranked as the No. 40 strongside defensive end in the country and the No. 17 player in his state by 247Sports ... Listed as the No. 19 prospect in Tennessee by Rivals ... Ranked as the No. 20 player in the state in Tennessee by SuperPrep ... Ranked as the No. 14 player in the state by ESPN Recruiting Nation ... Listed as the No. 91 defensive end in the country by Scout.

**Personal:** William Dennis Baron ... Born 8/8/93 in Chicago ... Son of William Laboy and Jessica Baron ... Has an older brother and a younger brother ... The nephew of former Tech defensive tackle Jim Baron ... Enrolled in university studies.



**2012:** Played in six games before undergoing season-ending shoulder surgery following the North Carolina game ... Was in on 44 total plays, 21 coming at fullback and 23 on special teams ... Saw action on special teams and one offensive play in the season opener against Georgia Tech ... Was in on five offensive snaps, while also seeing time on special teams against Austin Peay ... Contributed on offense as well as special teams against Cincinnati ... Was in on nine special teams plays, returning one kickoff for 12 yards at North Carolina ... Had shoulder surgery the following week ... Was limited in spring practice due to his surgery.

**2011:** Played in all 14 games, mostly on kickoff return ... Played five snaps on offense and 55 on special teams for a total of 60 ... Saw action on eight plays against Appalachian State, including three on special teams and five at fullback ... Was in on three special teams at ECU ... Worked three special teams plays in the win over Arkansas State ... Played three snaps on special teams at Marshall and five against Clemson ... Saw action for six special teams plays in the win over Miami and four more against Wake Forest and BC ... Worked three plays on special teams at Duke ... Contributed for five plays on special teams at Georgia Tech and two more against UNC ... Contributed on a special teams play at Virginia

and six more against Clemson in the ACC Championship Game.

**2010:** Joined the team as a walk-on ... Spent a few practices at free safety before moving to tailback ... Worked there while redshirting during the fall ... Excelled in the weight room, earning Super Iron Hokie honors ... Combined a 370-pound bench press with a 430-pound front squat ... Was switched to fullback for spring practice ... Caught a 2-yard pass in the first scrimmage work of the spring ... Also caught a pass in the Maroon-White game.

**High School:** Lettered three seasons as a running back and free safety for Coach John Thomas at McLean High ... Was first-team all-district and all-region as a senior when he rushed for over 1,400 yards and 19 touchdowns ... Ran for 287 yards and four TDs in an overtime win that season ... Returned four kickoffs for touchdowns during his career and finished with over 2,500 yards rushing ... Also excelled in baseball.

**Personal:** Joseph Riley Beiro ... Born 4/30/92 in Alexandria, VA ... Son of Greg Beiro and Kathylyn Barranco ... Majoring in apparel, housing and resource management with a concentration in residential property management.



OFFENSIVE LINE • 6-5 • 301 • R-JR.
JACKSONVILLE, FLA. • THE BOLLES SCHOOL

**2012:** Played in all 13 games, making six starts ... Totaled nearly 700 plays throughout the season, over 600 on offense and over 60 more on special teams ... Saw time on special teams in the season-opening win over Georgia Tech ... Totaled six knockdowns on 27 offensive snaps against Austin Peay ... Played 32 snaps at Pittsburgh ... Saw time on 41 offensive snaps against Bowling Green ... Contributed on 45 offensive snaps as well as on special teams against Cincinnati ... Made his first career start against Duke ... Tallied five knockdowns while in on 79 snaps at Clemson ... Graded out at 82 percent while in on 81 plays at Miami ... Contributed on 55 offensive snaps, as well as on special teams against Florida State ... Graded out at 81 percent while in on 60 offensive snaps at Boston College ... Saw action on 86 snaps on offense, while also contributing on special teams against Virginia ... Started in the Russell Athletic Bowl win over Rutgers ... Earned Super Iron Hokie honors during the off-season program ... Spent time working at both guard positions during spring drills.



**2011:** Sat out the season per NCAA rules after transferring ... Practiced with the team ... Earned Super Iron Hokie honors during spring testing ... Had a 440-pound front squat ... Switched to guard for spring practice.

**Georgia:** Redshirted as a true freshman while undergoing rehabilitation for a knee injury suffered in high school ... A recipient of the Walter C. Troutman Football Scholarship Endowment.

**High School:** A highly ranked offensive line product for Coach Corky Rogers at The Bolles School ... A SuperPrep All-American and member of the All-Dixie team ... Named to PrepStar's Top 150 Dream Team ... Ranked the No. 89 player in the country, the No. 10 offensive tackle in the country, the No. 29 player in the south and the No. 13 player in the state of Florida by Scout.com ... Rated as the No. 76 player in the country, the No. 12 offensive tackle in the country and the No. 5 player in Florida by Rivals ... Ranked as the No. 19 in the ESPNU150 ... A member of the Mobile Press-Register Super Southeast 120 ... Selected to play in the Under Armour All-America game ... Missed part of senior season due to injury.

**Personal:** Brent Edward Benedict ... Born 1/18/92 ... Son of Ed and Holly Benedict ... Majoring in apparel, housing and resource management with a concentration in residential property management.



FREE SAFETY • 6-0 • 189 • R-JR. MCDONOUGH, GA. • LUELLA H.S.

2012: Started all 13 games at free safety ... Was in on 830 snaps on defense and 56 special teams plays for a total of 886 plays ... Was fourth on the team in tackles with 60 ... Included in that total were 3.0 tackles for loss and a sack ... Also had an interception, which he returned 39 yards ... Had 10 pass break-ups and a fumble recovery ... Tallied four tackles as a starter in the season-opener against Georgia Tech ... Made three tackles against Austin Peay ... Totaled five solo tackles at Pittsburgh ... Added five tackles, recovered a fumble and broke up a pass against Cincinnati ... Made seven tackles at North Carolina ... Returned an interception for 39 yards against Duke ... Had five tackles, including one for loss at Clemson ... Made four tackles at Miami ... Broke up two passes and made seven tackles against Florida State ... Made four tackles at Boston College ... Led the defense with a career-high 10 tackles, also breaking up two passes against Virginia ... Broke up three passes and had a sack for an 8-yard loss against Rutgers in the Russell Athletic Bowl ... Turned in the top 40 time among the defensive backs during the off-season with a timing of 4.39 ... Had five tackles and broke up a pass during the first spring scrimmage ... Shared the Coaches Award which goes to the players who had exceptional springs.

2011: Played in 13 games, picking up four starts, including two at corner and one at whip linebacker ... Played over 308 snaps on defense and 93 on special teams for a total of over 400 ... Had 27 tackles, 3.5 tackles for loss, three pass break-ups, an interception and a fumble recovery on the season ... Had two tackles in first collegiate action against Appalachian State ... Saw action during seven plays at East Carolina, including four on special teams ... Was in on two defensive snaps and four special teams plays against Arkansas State ... Had a solo tackle in 12 defensive plays at Marshall, while also working eight special teams plays ... Saw brief action on special teams against Miami ... Stepped in at corner for an injured Jayron Hosley during the first quarter of the Wake Forest game ... Tied for team lead with eight tackles, including five solo stops ... Also had a tackle for loss and a break-up during 49 snaps on defense ... Made first career start against Boston College at corner ... Had five tackles, two break-ups and recovered a fumble in the fourth quarter ... Saw brief action in the secondary at Duke, while working six plays on special teams ... Worked 10 plays on special teams at Georgia Tech while also seeing 16 snaps at corner ... Started at whip linebacker against UNC and worked 47 defensive snaps ... Posted two tackles and assisted on a tackle for loss ... Earned the start again at whip at Virginia and notched his first career interception in the third quarter while adding two stops ... Filled in for 60 snaps at corner during the ACC Championship Game against Clemson when Jayron Hosley was injured ... Registered six tackles, including two for seven lost yards ... Got the start in the Sugar Bowl against Michigan, picking up a tackle and a pass break-up ... Won the Dr. Richard M. Bullock Award, given to the defensive player who shows the most improvement during the spring workouts.

**2010:** Helped out on the scout team while redshirting ... Posted a 38-inch vertical jump during fall testing ... Had a 340-pound front squat in off-season work ... Posted five tackles and broke up a pass in the team's first full spring scrimmage ... Picked up three tackles in the last scrimmage ... Contributed five tackles, a tackle for loss and a pass break-up during the Maroon-White game ... Also returned two kickoffs for 42 yards in that game.

**High School:** A versatile player for Coach Paul Burgdorf at Luella High ... Ranked the No. 88 cornerback in the country and the No. 81 player in the state by Scout.com ... Ranked as the No. 78 player on the Dixie 296 by SuperPrep ... A member of the SuperPrep Dixie Team ... Named to PrepStar's All-Southeast Region Team as a defensive back ... Finished with 74 tackles and three interceptions his senior year, earning first-team all-district honors at defensive back ... A preseason All-Dixie Region selection by SuperPrep ... Caught 24 passes for 504 yards and four touchdowns on offense and had one interception and 26 total tackles as a junior ... Earned first-team All-Region 2-AAAAA honors his junior season.

**Personal:** Detrick Derrell Bonner ... Born 2/15/92 in Miami, FL ... Son of Demetrius and Deshawn Bonner ... Majoring in sociology with a concentration in crime and deviance.

Tackles	G	UT	ΑT	Tot.	Lo	ss	Sacks
2011	13	17	10	27	3.5- 1	.0	0- 0
2012	13	41	19	60	3.0-	9	1.0- 8
Career	26	58	29	87	6.5- 1	.9	1.0- 8
Interception	ne G	No.	Yds.	Avg.	TD	LG	PBU
interceptic	nis G	140.	ius.	Avg.	יוו	LG	PBU
2011	13	1	0	0.0	0	0	4
2012	13	1	39	39.0	0	39	10
Career	26	2	39	39.0	0	39	14

#### **PRONUNCIATION GUIDE**

Ken EKANEM	ee-CAN-um
ANTONE Exum	AN-tone
Brandon FACYSON	rhymes with Jason
DER'WOUN Greene	DARE-ee-on
Mark IRICK	EYE-rick
KYSHOEN Jarrett	KY-shawn
Cody JOURNELL	jur-NELL

Ethan KEYSERLING	KY-ser-ling
Mark LEAL	lee-AL
DONALDVEN Manning	DON-uh-vin
DAHMAN McKinnon	duh-MAHN
Adam TARASCHKE	tuh-RASH-key

MICHAEL BRAINARD



WIDE RECEIVER • 6-0 • 190 • R-SO. CLIFTON, VA. • PAUL VI CATHOLIC H.S.

**2012:** Joined the team for spring practice after earning a spot on the team through walk-on tryouts ... Worked at flanker during spring drills ... Posted a 9-yard reception for the White team during the spring game.

**High School:** Lettered twice for Coach Nick Metrokotsas at Paul VI Catholic High ... Also played lacrosse for four years ... Was team captain his senior season.

**Personal:** Michael Forsythe Brainard II ... Born 2/25/93 in Irvine, CA ... Son of Michael and JoAnn Brainard ... Majoring in marketing.



PUNTER/PLACE-KICKER • 5-9 • 193 • JR. DAYTON, MD. • DEMATHA H.S.

**2012:** Appeared in four games for a total of 20 plays on the kickoff unit ... Averaged 59.7 yards on kickoffs with eight touchbacks ... Had a 59.3-yard average on three kickoffs against Georgia Tech ... Averaged 62.3 yards on seven kickoffs against Austin Peay ... Had a 60.3-yard average and two touchbacks on four kickoffs at Pittsburgh ... Kicked off six times for a 56.6-yard average at Boston College ... Had two punts for an average of 39 yards during the first spring scrimmage ... Punted five times for a 37.6-yard average in the spring game, placing two inside the 20-yard line ... Also averaged 59 yards on two kickoffs.

**2011:** Played in six games ... Punted 25 times for 915 yards (36.6 yard average) ... One of seven true freshmen to play for the Hokies ... Saw first collegiate action as the starting punter in the win over Miami ... Punted twice for 84 yards, including a long of 52 ... Punted seven times for 295 yards, including a long of 58 yards at Wake Forest ... Downed three punts inside the 20 ... Punted five times for a 31-yard average against BC ... Boomed a 75-yard punt at Duke, which tied for the second longest in Tech history ... Totaled six punts for a 37-yard average, including one downed inside the 20 ... Had two punts for 69 yards against Georgia Tech, including a punt downed at the Yellow Jacket 6-yard line ... Punted three times for 90 yards against UNC ... Averaged 38.9 yards on eight punts during spring scrimmages ... Made one of three field goal tries.

**High School:** A standout kicker for Coach Bill McGregor at DeMatha High ... A first-team all-state selection, as well as first-team All-Met by The Washington Post, his senior season ... Connected on 7-of-8 field goals with a long of 49 yards and had 59 touchbacks that year ... Selected to the Chesapeake Bowl, an all-star game played in Maryland ... Also named first-team all-state and All-Met his junior season after hitting on 6-of-7 field goals with a long of 44 yards and recording 34-consecutive touchbacks ... Contributed as a punter, as well.

**Personal:** Michael Joseph Branthover ... Born 10/15/92 ... Son of Brian and Jean Branthover ... Majoring in finance & accounting and information systems with a concentration in accounting.





LINEBACKER • 6-3 • 216 • R-FR. CHESAPEAKE, VA. • GRASSFIELD H.S.

**2012:** Worked at linebacker while taking a redshirt year ... Recorded a 300-pound bench press, a 330-pound front squat and a 270-pound push jerk in fall scout team testing ... Improved on all three lifts during the off-season program ... Ran a 4.65 in the 40, top among the inside linebackers ... Was in on four tackles and had a fumble recovery in the first spring scrimmage ... Posted two tackles during the spring game.

**High School:** Lettered three times for Coach Marty Asprey at Grassfield High ... Earned first-team All-Southeastern District honors and second-team All-Eastern Region honors ... MVP of his team.

**Personal:** David Andrew Burns ... Born 2/10/94 in Norfolk, VA ... Son of Tracie and Lynn Burns ... Has three younger siblings ... Enrolled in university studies.

hokiesports.com

CORNERBACK • 5-10 • 180 • R-JR. LEBANON, VA. • LEBANON H.S.

NICK

BUSH

**2012:** Practiced with the scout team, but didn't see any game action ... Recorded a 320-pound bench press, a 350-pound front squat and a 280-pound clean to earn Super Iron Hokie honors during off-season testing ... Was in on a tackle for loss in the final spring scrimmage.

**2011:** Was redshirted while playing on the scout team ... Moved back to rover before finishing the fall at cornerback ... Was an Iron Hokie during offseason workouts ... Was in on two tackles twice in four spring scrimmages.

**2010:** Joined the team in January for off-season workouts ... Worked at the rover position briefly, then moved to free safety ... Had a tackle in each of the team's first two spring scrimmages ... Posted three tackles in the Maroon-White game.

**High School:** Played running back, defensive back and receiver for Coach John Adams at Lebanon High ... Lettered three seasons ... Was all-district, all-region and first-team all-state on defense his senior season ... Helped the team to a pair of regional titles ... Returned a punt 60 yards during the 2009 regional title game against Gate City.


**Personal:** Nicholas Blake Bush ... Born 6/2/91 in Abingdon, VA ... Son of Ronnie and Debra Bush ... Majoring in agricultural sciences.



WILLIE BYRN

FLANKER • 5-11 • 175 • R-JR.
VIRGINIA BEACH, VA. • FIRST COLONIAL H.S.

**2012:** Played in six games ... Was in on 20 total plays, 12 on offense and eight on special teams ... Saw time on special teams against Austin Peay ... Was in on eight offensive plays against Bowling Green ... Was in on two



offensive snaps against Duke ... Saw action on special teams against Florida State ... Returned a punt 4 yards against Rutgers in the Russell Athletic Bowl ... Posted a 35-inch vertical jump in off-season workouts ... Had an 18-yard reception during the last spring scrimmage ... Contributed a 9-yard reception and a 5-yard punt return in the spring game.

**2011:** Played in four games, totaling 18 offensive snaps ... Saw first collegiate action at wide receiver at Marshall ... Picked up two plays against BC on offense ... Saw brief action on offense at Georgia Tech ... Made first collegiate reception for 15 yards at Virginia.

**2010:** Redshirted during the fall, while working as a flanker ... His NFL shuttle time of 4.04 was the second-best among the receivers and fifth- best on the team ... Caught three passes for 29 yards during the third scrimmage of spring practice ... Returned a kickoff 19 yards during the Maroon-White game ... Also ran a reverse in that game for a 9-yard gain.

**High School:** Saw action as a free safety, running back and receiver for Coach Bill McIntyre at First Colonial ... Also picked up some work as a return man and holder ... Was named first-team All-Beach District as a punt returner ... Was second-team All-Tidewater District as an athlete ... Earned the All-Around Pure Football Player Award at a summer combine.

**Personal:** William Spencer Byrn ... Born 6/14/92 in Long Beach, CA ... Son of Spencer and Kim Byrn ... Majoring in communication with a concentration in multimedia journalism.



WIDE RECEIVER • 6-2 • 213 • R-FR.
MIDLOTHIAN, VA. • CLOVER HILL H.S.

**2012:** Worked at wide receiver while taking a redshirt year ... Caught a 24-yard touchdown pass during the team's second spring scrimmage ... Had two receptions for 12 yards in the final scrimmage of the spring.

High School: An ESPNU 150 member for Coach Sean O'Hare at Clover Hill High ... A SuperPrep and PrepStar All-American ... A member of the PrepStar Dream Team ... A National Underclassmen Combine East Regional Honorable Mention All-America selection ... Played in the U.S. Army All-American Bowl ... A second-team Group AAA all-state selection at quarterback by the Virginia High School Coaches Association ... A first-team All-Met selection at defensive back by The Richmond Times-Dispatch ... Played six different positions ... As a quarterback, rushed for 747 yards and 12 touchdowns and threw for 846 yards and seven touchdowns ... Season was shortened by a knee injury ... A member of the National Underclassmen Combine preseason East Regional Second-Team All-American Team ... Passed for 1,343 yards and 20 touchdowns and also picked up 843 yards and scored eight more times with his feet as a junior ... Ranked as the No. 52 overall player in the country and the No. 5 "athlete" in the country by PrepStar ... Listed as the No. 84 overall prospect in the country, the No. 7 "athlete" in the country and the No. 3 prospect in Virginia by Rivals ... Rated the No. 2 prospect in Virginia by The Roanoke Times ... Ranked as the No. 4 player in the state of Virginia by SuperPrep ... Ranked as the No. 160 player in the country overall, the No. 21 wide receiver in the country and the No. 4 player in his state by 247Sports ... Listed as the No. 204 overall player in the country and the No. 31 wide receiver in the country by Scout ... Ranked as the No. 83 overall prospect in the country, the No. 9 "athlete" in the country, the No. 10 player in his region and the No. 1 player in the state by ESPN Recruiting Nation ... Ranked as the No. 40 overall prospect in the country and the No. 4 "athlete" in the country by Tom Lemming on MaxPreps.

**Personal:** Joel Xavier Caleb ... Born 2/21/94 in Richmond, VA ... Son of Keven Caleb and Annette Bailey ... Has three older brothers and an older sister ... One older brother, Brandon, played football at Oklahoma ... Majoring in human development with a concentration in human services.





**CHRIS CAVER** 

CORNERBACK • 5-8 • 172 • R-JR. HAMPTON, VA. • HAMPTON H.S.

2012: Continued to help prepare the offense with his weekly work on the scout team at cornerback ... Recorded a 360-pound front squat during off-season team testing ... Returned an interception 15 yards during the first spring scrimmage ... Collected a pair of tackles during the spring game.

2011: Worked on the scout team defense at cornerback ... Had a personal-best 340-pound front squat during off-season workouts ... Broke up a pass and had three tackles during one of the Hokies' spring scrimmages.

2010: Joined the team as a walk-on when school started ... Worked at cornerback while redshirting ... Improved in all four major lifts in the weight room and posted a 38-inch vertical jump ... Had a tackle for loss, two total tackles and a pass break-up during one spring scrimmage and a pair of tackles in another.

High School: Played running back and defensive back for Mike Smith at Hampton High ... Rushed for over 500 yards and three touchdowns his senior season ... Also a standout in track, winning the Peninsula District Outdoor long jump championship as a senior.

Personal: Christopher Branden Caver ... Born 7/4/92 in Prattville, AL ... Son of Melissa Caver ... Majoring in food science and technology with a concentration in science.



LINEBACKER • 6-2 • 215 • R-FR. RICHMOND, VA. • L.C. BIRD H.S.

DEON

2012: Appeared in the first three games of the season ... Was in on 23 plays, nine coming on defense and 14 more on special teams ... Saw action on special teams in the win over Georgia Tech ... Appeared on nine snaps on defense as well as special teams against Austin Peay ... Was in on special teams at Pittsburgh ... Was injured and missed the rest of the season ... Appealed for a medical hardship waiver ... Had guarterback hurries in two of the three spring scrimmages ... Led the White team in the spring game with nine tackles, including one for a loss.

High School: A member of the PrepStar Dream Team and All-America squad for Coach David Bedwell at L.C. Bird High ... A first-team Group AAA allstate selection by the Virginia High School Coaches Association ... A secondteam Group AAA all-state selection at linebacker by VirginiaPreps ... A firstteam All-Met selection at linebacker by The Richmond Times-Dispatch as a senior ... A four-year starter on defense ... Picked up 98 tackles as a senior. including 19 tackles for loss and 14 sacks ... Was named Dominion District player of the year and was a repeat first-team All-Metro pick ... Recorded 98 tackles, including 19 for a loss, and 14 sacks in his junior season ... Also caused three fumbles and recovered two as a junior ... A three-time firstteam All-Dominion District and All-Central Region selection ... Was the Dominion District defensive player of the year as a junior ... Ranked as the No. 134 overall player in the country and the No. 13 outside linebacker in the country by PrepStar ... Ranked as the No. 187 player in the country overall, the No. 20 outside linebacker in the country and the No. 5 player in his state by 247Sports ... Listed as the No. 162 overall prospect in the country, the No. 13 outside linebacker in the country and the No. 6 prospect in Virginia by Rivals ... Rated the No. 14 prospect in Virginia by The Roanoke Times ... Ranked as the No. 15 player in the state of Virginia by SuperPrep ... Listed as the No. 68 middle linebacker in the country by Scout ... Ranked as the No. 69 outside linebacker in the country, the No. 76 player in his region and the No. 14 player in the state by ESPN Recruiting Nation.

Personal: Deontae Antoine Clarke ... Born 8/31/92 in Richmond, VA ... Son of Keith and Deborah Dixon ... Has three older brothers ... Majoring in human development with a concentration in human services.



2012: Played in all 13 games, making six starts ... Saw action on 463 plays, including 391 at tailback and 72 more on special teams ... Was second on the team in carries (109) and rushing yards (492) and scored two touchdowns ... Also caught 21 passes for 132 yards and a score ... Ran for 25 yards on four carries in the season-opening win over Georgia Tech ... Rushed six times for 29 yards in first career start against Austin Peay ... Appeared on nine offensive snaps, while also returning three kickoffs for 69 yards at Pittsburgh ... Recorded four rushes for 45 yards against Bowling Green ... Ran the ball seven times to total 32 yards, while also returning two kickoffs for 37 yards ... Notched the team's first 100-yard rushing game of the season when he ran for 183 yards, including an 86-yard break against Duke ... Returned three kickoffs and ran the ball 12 times at Clemson ... Ran the ball five times for 23 yards at Miami ... Carried the ball 16 times for a total of 41 yards, also returning one kickoff for 34 yards against Florida State ... Tallied 48 yards rushing on 12 carries, also adding a 14-yard reception at Boston College ... Ran the ball 13 times for 36 yards against Virginia ... Caught five passes for 39 yards, also returning three kickoffs for 61 yards against Rutgers in the Russell Athletic Bowl ... Earned the President's Award during the spring as the offensive player who demonstrated the most outstanding leadership ... Caught three passes in the spring game.

2011: Did not sign NLI as he graduated from high school early and enrolled at Virginia Tech in January, 2012 ... Went through off-season workouts with the team ... Earned Iron Hokie honors and ran a 4.48 in the 40 ... Had four carries for 37 yards, including a 23-yard touchdown run during the team's final spring scrimmage.

High School: A SuperPrep and PrepStar All-American ... A National Underclassmen Combine East Regional First-Team All-America selection ... Rushed for 1,488 yards and 20 touchdowns as a senior despite missing three games with an ankle injury ... Led his team to the Group AAA Division 6 state title his senior season ... A two-time first-team All-Tidewater selection by The Virginian Pilot ... Named The Chesapeake Sports Club Player of the Year ... A first-team All-Southeastern District selection at tailback his senior season ... A member of the National Underclassmen Combine preseason East Regional First-Team ... Rushed for 1,402 yards and 21 touchdowns as a junior ... Finished his career with 4,416 yards rushing ... Scored 326 points in his career – fifth all time in the South Hampton Roads area ... Listed as the No. 101 overall prospect in the country, the No. 3 all-purpose back in the country and the No. 5 prospect in Virginia by Rivals ... Rated the No. 6 prospect in Virginia by The Roanoke Times ... Ranked as the No. 7 player in the state of Virginia by SuperPrep ... Ranked as the No. 10 all-purpose back in the country and the No. 10 player in his state by 247Sports ... Ranked as the No. 25 tailback in the country by Tom Lemming on MaxPreps ... Listed as the No. 32 running back in the country by Scout ... Ranked as the No. 24

running back in the country, the No. 49 player in his region and the No. 9 player in the state by ESPN Recruiting Nation.

**Personal:** Joel David Coleman ... Goes by "J.C." ... Born 1/13/94 in Norfolk, VA ... Son of Mychelle and Joel Coleman ... Enrolled in university studies.

Rushing 2012	<b>G</b> 13	<b>No.</b> 109	<b>Yds.</b> 492	<b>Avg.</b> 4.5	<b>TD</b> 2	<b>LG</b> 86
Receiving 2012	<b>G</b> 13	<b>No.</b> 21	<b>Yds.</b> 132	<b>Avg.</b> 6.3	<b>TD</b>	<b>LG</b> 24
<b>K.O.R.</b> 2012	<b>G</b>	<b>No.</b>	<b>Yds.</b> 410	<b>Avg.</b> 21.6	<b>TD</b>	<b>LG</b>

#### D.J. COLES

WIDE RECEIVER • 6-4 • 238 • R-SR.

MAIDENS, VA. • GOOCHLAND H.S./FORK UNION

**2012:** Was expected to fully recover from a knee injury sustained in 2011, but was limited in preseason practice, which slowed his return ... Saw limited action on offense in the season opener against Georgia Tech, playing just 13 snaps ... Re-injured the knee in that game ... Missed the remainder of the 2012 season due to a knee injury and took his redshirt season ... Was limited during the off-season but posted a position leading 340-pound bench press ... Had three catches for 53 yards in the first spring scrimmage ... Caught a pass for 3 yards during the spring game.

**2011:** Played in all 14 games, starting three ... Played over 400 snaps on offense and 21 on special teams ... Had 36 receptions for 480 yards and three touchdowns ... Led the team with four catches in the win over Appalachian State, for 29 yards ... Saw action for five offensive snaps at ECU ... Caught two passes for 61 yards, including his first career TD, a 49-yarder in the second quarter in the win over Arkansas State ... Recorded a team and career-high eight catches for 66 yards in his first career start at Marshall ... Registered four catches for 44 yards against Clemson ... Hauled in a pass for 6 yards in the win over Miami ... Made one grab for 13 yards at Wake Forest ... Caught a pass for 28 yards against BC and picked up another catch for 5 yards at Duke ... Hauled in two passes for 56 yards at Georgia Tech, including a 38-yarder

in the third quarter ... Caught the game-winning, 4-yard TD late in the third quarter against UNC ... Finished with two grabs for 23 yards ... Caught a pass for two yards at Virginia ... Started the ACC Championship Game against Clemson and turned in a career-high 116 yards receiving on seven catches ... Hauled in a 45-yard TD in the first quarter ... Had two grabs for 31 yards in the Sugar Bowl against Michigan ... Had offseason surgery on his PCL and missed spring practice.

2010: Played in nine games ... Had three catches on the season for 29 yards ... Started on the punt return/block team ... Saw some special teams duty during the first two games ... Picked up 11 snaps at receiver against ECU ... Played on special teams at BC ... Caught two passes for 16 yards in the NC State game and added a knockdown block ... Caught a pass for 11 yards against Central Michigan ... Was injured in practice before the Wake Forest game and was lost for three games ... Returned for a play on special teams at Miami ... Saw brief time at receiver against Virginia ... Also saw some action in the Orange Bowl game ... Turned in the best front squat among the receivers during off-season workout at 450

D.J. COLES										
Receiving	G	No.	Yds.	Avg.	TD	LG				
2010	9	3	27	9.0	0	14				
2011	14	36	480	13.3	3	49				
2012	1	0	0	0.0	0	-				
Career	23	39	507	13.0	3	49				



pounds ... Earned Super Iron Hokies recognition ... Caught six passes for 80 yards in the team's last major scrimmage of the spring ... Had an 11-yard grab during the Maroon-White game.

**2009:** Was in for two special team plays in the opener ... Got seven plays on offense and seven on the punt return/block team against Marshall ... Worked five special team plays against Nebraska and five more in the Miami game ... Turned in nine special team plays at Duke ... Got three snaps at receiver and 10 on special teams in the BC game ... Played nine special team plays at Georgia Tech ... Had nine more in the UNC game ... Saw special team action at ECU ... Played four offensive snaps and five special team plays at Maryland ... Picked up three plays on the kickoff return team against NC State and four at Virginia ... Saw special team action in the Chick-fil-A Bowl ... Earned Iron Hokies honors during off-season workouts ... Had a 38-inch vertical jump ... Had three catches for 29 yards during the team's final spring scrimmage.

**Prep School:** The No. 7 prep school player in the country, as ranked by Rivals, following a season at Fork Union Military Academy where he played for Coach John Shuman.

High School: Named first-team Group A all-state as a running back by The Associated Press his senior year ... Also named first-team all-state by the VHSCA, earning Offensive Player of the Year honors ... Scored 19 touchdowns on just 98 carries as a senior for Coach Joe Fowler at Goochland ... Rushed for 1,344 yards and averaged 13.7 yards per carry ... Caught a touchdown pass,

threw one and returned a kick for a score ... Earned Richmond TimesDispatch first-team All-Metro honors his junior and senior seasons ...
Helped school to a Virginia Group A, Division 2 state championship
as a junior ... Rushed for 1,403 yards (12.3 yards per carry) and 22
touchdowns that year ... Added three touchdowns receiving ... Ranked
the No. 11 player in the state of Virginia by The Roanoke Times coming
out of high school ... Listed as the No. 265 player on the Scout 300 ...
Ranked the No. 37 wide receiver in the country and the No. 9 player
in the state of Virginia by Rivals.com ... Ranked the No. 46 wide
receiver in the country by SuperPrep ... Rated the No. 66
wide receiver in the country by ESPN.

com/Scouts, Inc. ... Ranked the No. 11 player in the Commonwealth by Scout.com ... Rated the No. 15 prospect in Virginia by SuperPrep.

Personal: Donald Maurice Coles, Jr. ... Born 9/29/89 in Henrico, VA ... Son of Donald and VeeAnne Coles ... Majoring in human development with a concentration in human services.

D.J. Coles

#### J.R. COLLINS



DEFENSIVE END • 6-2 • 252 • R-SR. STAFFORD, VA. • BROOKE POINT H.S.

2012: Played in all 13 games, making eight starts ... Was in on 490 plays, including 439 on defense and 51 more on special teams ... Tallied 31 tackles, including 6.0 for loss and 1.5 sacks, on the season ... Also had 20 quarterback hurries ... Appeared in 39 plays on defense, making six tackles against Georgia Tech in the opener ... Made five tackles against Austin Peay ... Totaled three quarterback hurries and five tackles at Pittsburgh ... Helped on two tackles, including one for loss against Cincinnati ... Had three tackles and a hurry at North Carolina ... Had a QB hurry against Florida State ... Made two tackles including one for loss, and added two hurries at Boston College ... Helped on two tackles including one for loss against Virginia ... Made the start and had a hurry against Rutgers in the Russell Athletic Bowl ... Collected a pair of tackles in the spring game.

2011: An honorable mention All-ACC selection at defensive end ... Started all 14 games ... Played over 700 snaps on defense and 41 on special teams ... Had 57 tackles, including 9.5 tackles for loss and six sacks, along with an interception and 29 guarterback hurries on the season ... Had four assisted tackles and a QB hurry in the opener against Appalachian State ... Had three tackles, two quarterback hurries and a sack for nine lost yards at ECU ... Registered five tackles, a sack for eight lost yards and a QB hurry in the win over Arkansas State ... Had 2.5 sacks for 15 lost yards, five tackles and four hurries in the win at Marshall ... Picked up three tackles and two hurries in the Clemson game ... Had a sack for seven lost yards and four total tackles in the win over Miami ... Assisted on a sack, had a TFL and three total stops to go along with a hurry at Wake Forest ... Posted three QB hurries and a solo stop against BC ... Had three solo stops, a TFL and six hurries at Duke ... Moved inside to defensive tackle and started at DT for the Georgia Tech game ... Tallied 11 tackles and half a tackle for loss against the Yellow Jackets ... Returned to end for the UNC game and posted four tackles with three hurries ... Recorded first career interception at Virginia and returned it 22 yards in the fourth quarter, setting up a touchdown ... Added two tackles, an assist on a TFL and a hurry ... Made two tackles with three hurries in the ACC Championship Game against Clemson ... Recorded seven tackles, including one for loss, in the Sugar Bowl against Michigan.

2010: Got his first action with 26 snaps against Boise State ... Recovered a fumble ... Started and had three tackles and a hurry in the JMU game ... Was in on four tackles in the ECU game ... Picked up a tackle in 14 plays against NC State ... Contributed seven tackles, 1.5 sacks and three hurries while playing 36 downs against Central Michigan ... Had a sack for a 6-yard loss in the Wake Forest game ... Also picked up a sack while playing 18 snaps against Duke ... Had 40 plays at UNC with two tackles, including one behind the line ... Was in on two sacks during the Virginia game ... Added a tackle against FSU in the ACC Championship and another versus Stanford in the Orange Bowl ... An Iron

... Moved into a starting end spot in the spring ... Also got some reps at tackle ... Posted seven tackles, including two sacks and two other tackles behind the line during one scrimmage and blocked a field goal during another ... Collected two sacks and forced a fumble during the Maroon-White game.

Hokie in the weight room during the off-season

2009: Redshirted during the fall ... Turned in a 365-pound bench press when he arrived in August ... Improved to 370 in the bench and

J.R. COLLINS Tackles UT G AT Tot. Loss 2010 5-24 25 6.5- 26 13 12 13 2011 14 22 35 57 9.5-48 6-43 2012 13 9 22 31 6.0- 15 1.5- 9 Career 40 43 70 113 22.0-89 12.5-76

had a 420-pound front squat during offseason workouts ... Registered a sack in the team's first spring scrimmage ... Added another sack in the final scrimmage ... Posted two tackles, including one for a loss in the Maroon-White game.

High School: Was first-team All-Commonwealth District, All-Northwest Region and Free Lance-Star All-Area his senior year for Coach Jeff Berry ... Registered 124 tackles, 16 sacks and 24 tackles for loss in his junior and senior seasons ... Named honorable mention All-Met by The Washington Post his final year ... As a junior, also caught 12 passes for 220 yards and three scores ... The No. 11 prospect in Virginia by The Roanoke Times ... Listed as the No. 20 strongside defensive end in the country and the No. 17 player in the state by Rivals ... Rated the No. 20 defensive end nationally by ESPN. com's recruiting service ... Ranked the No. 43 defensive end prospect in the nation by Scout.com ... Ranked the No. 14 player in the state of Virginia by SuperPrep ... A member of SuperPrep's Mid-Atlantic Team ... Named to PrepStar's All-Atlantic Region Team as a defensive lineman.

Personal: Lanford Lawrence Collins, Jr. ... Born 2/22/91 ... Son of Lanford and Connie Collins ... Graduated with a degree in human development ... Working on second degree in sociology.



OFFENSIVE LINE • 6-5 • 294 • R-FR. RICHMOND, PA. • BLESSED SACRAMENT HUGUENOT H.S.

2012: Worked at offensive tackle while taking a redshirt year ... Recorded a 370-pound bench press, a 395-pound front squat and a 340-pound jerk to earn Hokie level honors in fall scout team testing ... Improved to the Super Iron Hokies level during off-season testing with a 410-pound bench, a 525-pound low box squat and a 370-pound jerk ... Spent most of his time at

right tackle during the spring. High School: A member of the PrepStar All-Atlantic Region squad

> Huguenot High ... A first-team Virginia Independent Schools Division IV all-state selection as an offensive lineman his junior and senior seasons ... Also a first-team allstate selection as a defensive lineman as a senior ... A first-team All-Met selection at offensive tackle by The Richmond Times-Dispatch as a senior (honorable mention as a junior) ... Cleared the way for the Knights' runfirst offense, which carried the ball for more than 2,300 yards his senior year ... BSH running backs went to his side about 80 percent of the time ... Had 49 tackles on defense ... Listed as the No. 54 offensive tackle in the country and the No. 14 prospect in Virginia by Rivals ... Ranked as the No. 64 offensive tackle in the country and the No. 26 player in his state by 247Sports ... Rated the No. 36 prospect in Virginia by The Roanoke Times ... Ranked as the No. 37 player in the state of Virginia by SuperPrep ... Listed as the No. 113 offensive tackle in the country by Scout ... Ranked as the No. 142 J.R. Collins

for Coach Mike Henderson at Blessed Sacrament

hokiesports.com

offensive tackle in the country, the No. 172 player in his region and the No. 37 player in the state by ESPN Recruiting Nation.

**Personal:** Joseph August Conte ... Born 6/12/93 in Richmond, VA ... Son of Tony and Mary Alice Conte ... Father played lacrosse at Hampden-Sydney ... Grandfather attended Virginia Tech ... Enrolled in university studies.



LONG SNAPPER • 6-6 • 271 • R-FR.
ALEXANDRIA, VA. • BISHOP IRETON H.S.

**2012:** Dressed for nearly every game as the back-up long snapper, but ended up redshirting ... Put on some weight during the winter ... Saw work at both snapping spots during the spring.

**High School:** Lettered four times for Coach Tony Verducci at Bishop Ireton High ... A first-team all-state selection by the VISAA his senior year after making the second team as a junior.

**Personal:** Stephen Edward D'Antuono, Jr. ... Born 3/4/94 in Alexandria, VA ... Son of Steve and Cathy D'Antuono ... His grandfather, father and uncle played college football ... Has two older sisters ... Majoring in finance.



VIRGINIA BEACH, VA. • COX H.S.

**2012:** Played in all 13 games, appearing for 74 plays on special teams ... Had one tackle ... Saw action on special teams in the opener against Georgia Tech, as well as against Austin Peay and at Pittsburgh ... Was in on six special teams plays against Cincinnati ... Contributed on special teams at North Carolina ... Saw action on special teams at Miami and against Florida State ... Contributed on six special teams plays at Boston College, adding three more against Virginia ... Saw time on special teams against Rutgers in the Russell Athletic Bowl ... Moved from backer to whip linebacker for spring practice ... Was in on three tackles during the second spring scrimmage.



**2011:** Played in all 14 games, mostly on special teams ... Played three snaps on defense and 77 on special teams for a total of 80 ... Had an assisted tackle and his first collegiate interception in the win over Appalachian State ... Saw action for three special teams plays in the wins against ECU, Arkansas State, and Marshall ... Worked five snaps on special teams against Clemson and six more in the win over Miami ... Played 11 snaps on special teams at Wake Forest ... Picked up a tackle on coverage against BC ... Worked three special teams plays at Duke and 12 more at Georgia Tech ... Saw action for seven snaps on coverage against UNC and another at Virginia ... Tallied three plays on coverage in the ACC Championship Game against Clemson.

**2010:** Initially listed as a tight end ... Was moved to whip linebacker after four practices ... Redshirted while working on the scout team ... Bench pressed 330 pounds during off-season testing ... Moved to rover briefly after the first five practices in the spring ... Ended up at free safety for the last eight practices ... Had four tackles during the final spring scrimmage ... Intercepted a pass and added three tackles in the Maroon-White game.

**High School:** Was a quarterback and safety for Coach Bill Stachelski at Cox High ... Named second-team all-state as a senior and was named Beach District Offensive Player of the Year ... Rushed for over 900 yards and 17 touchdowns and added 366 yards passing ... Posted 36 tackles, three sacks and a pair of interceptions ... Picked off a school-record eight passes as a sophomore.

**Personal:** Derek James DiNardo ... Born 4/1/92 in Virginia Beach, VA ... Son of Jimmy and Kathy DiNardo ... Majoring in apparel, housing and resource management.

Tackles	G	UT	ΑT	Tot.	Los	Loss Sack	
2011	14	1	1	2	0- (	)	0- 0
2012	13	1	0	1	0- (	)	0- 0
Career	27	2	1	3	0- (	)	0- 0
Interceptio	ns G	No.	Yds.	Avg.	TD	LG	PBU
2011	14	1	1	0.0	0	0	0
2012	13	0	0	0.0	0	0	0
Career	27	1	1	0.0	0	0	0





DEFENSIVE END • 6-4 • 252 • FR. ROANOKE, VA. • GLENVAR H.S.

**2012:** Signed with Tech in 2012, but deferred his enrollment until January of 2013 ... Joined the team in January and went through spring workouts ... Worked at defensive end during spring practice ... Posted a quarterback sack in his first spring scrimmage.

**High School:** A member of the PrepStar All-Atlantic Region squad for Coach Kevin Clifford at Glenvar High ... A second-team Group A all-state selection at linebacker by VirginiaPreps ... A first-team All-Timesland selection by The Roanoke Times as a linebacker ... Led Glenvar to its second playoff berth since 1992 with 93 solo tackles, including 22 tackles for loss and four sacks ... Named first-team All-Three Rivers District and All-Region C ... Led his team in rushing with 782 yards and 11 touchdowns ... Registered 90 tackles, including 28.5 for a loss, his junior season ... Also had 8.5 sacks as a junior ...Listed as the No. 28 prospect in Virginia by Rivals ... Rated the No. 27 prospect in Virginia by The Roanoke Times ... Ranked as the No. 26 player in the state of Virginia by SuperPrep ... Ranked as the No. 69 weakside defensive end in the country and the No. 36 player in his state by 247Sports ... Listed as the No. 204 defensive end in the country, the No. 132 player in his region and the No. 24 player in the state by ESPN Recruiting Nation.

**Personal:** Seth Hunter Dooley ... Born 12/19/92 in Roanoke, VA ... Son of Hugh and Monique Dooley ... Has two older brothers ... Enrolled in university studies.







TAILBACK • 5-9 • 201 • R-JR. SALEM, VA. • SALEM H.S.

**2012:** Played in six games, mostly on special teams ... Hit the field for 14 plays, including four on offense and 10 on special teams ... Appeared on special teams against Austin Peay ... Was in on four offensive plays against Bowling Green, carrying the ball once for a yard ... Saw action on four plays at Clemson ... Contributed on special teams at Boston College ... Saw time on special teams against Rutgers in the Russell Athletic Bowl.

**2011:** Played in 11 games ... Played six snaps on offense and 30 on special teams for a total of 36 ... Rushed six times for 30 yards in first collegiate action against Appalachian State ... Saw action on two special teams plays at Marshall and five more against Clemson ... Was in on six special teams plays in the win over Miami and four more at Wake Forest ... Was in on a special teams snap against BC and three more at Duke ... Contributed on five special teams plays at Georgia Tech and two at Virginia ... Made a solo tackle on special teams in the ACC Championship Game against Clemson.

**2010:** Joined the team as a walk-on ... Worked at tailback while redshirting ... Improved in all four major lifts during the off-season program ... Rushed three times for 10 yards in the first scrimmage work of the spring ... Picked up 70 yards on seven carries during the first full scrimmage ... Had a 46-yard run ... Picked up 14 yards on nine carries during the Maroon-White game and caught a 9-yard pass.

**High School:** Was a running back for Coach Stephen Magenbauer at Salem High ... Lettered three seasons, rushing for 793 yards and five touchdowns as a senior ... Also caught four TD passes ... Rushed for 212 yards in a game against Pulaski County ... Played fullback his junior year ... Also a four-year standout in lacrosse ... Named a Distinguished Scholar.

**Personal:** Daniel Huston Dyer ...Born 12/31/91 in Salem, VA ... Son of Reggie and Anna Dyer ... Majoring in human nutrition, foods and exercise with a concentration in exercise and health promotion.

Rushing	G	No.	Yds.	Avg.	TD	LG
2011	11	6	30	5.0	0	13
2012	6	1	1	1.0	0	1
Career	17	7	31	4.4	0	13



## JOSH EBERLY



LINEBACKER • 5-8 • 216 • R-FR. BROADWAY, VA. • BROADWAY H.S.

**2012:** Has worked at both inside linebacker positions ... Recorded a 300-pound bench press, a 505-pound low box squat and a 320-pound push jerk in off-season team testing ... Was in on two tackles and forced a fumble during the second spring scrimmage ... Contributed six tackles for the White team in the spring game.

**High School:** Lettered three times for Coach Brad Lutz at Broadway High ... The state defensive player of the year as a senior who also earned all-state, all-region and all-district honors ... Region Player of the Year as a senior and a two-time district Player of the Year ... Lettered three times in baseball ... The Valley District and region Player of the Year as a senior who earned first-team all-state honors.

**Personal:** Joshua Daniel Eberly ... Born 10/14/93 in Harrisonburg, VA ... Son of Charles and Sonya Eberly ... Has three siblings ... Majoring in animal and poultry sciences.



TAILBACK • 6-1 • 215 • R-FR.

DANVILLE, VA. • DAN RIVER H.S.

**2012:** Worked at tailback while taking a redshirt year ... Used the off-season program to improve his strength and speed ... Ran 4.37 in the 40 and had a 375-pound front squat ... Rushed for 82 yards and a pair of touchdowns, including one of 50 yards, in the Hokies' final spring scrimmage ... Was honored as one of the top hustlers of off-season and spring workouts.

High School: A Parade All-American as a running back for Coach Ferrell Edmunds at Dan River High ... A SuperPrep and PrepStar All-American ... Named the Group A Offensive Player of the Year by VirginiaPreps ... Also a first-team Group A all-state selection at running back by VirginiaPreps ... Named the 2011 Danville Register & Bee All-Metro football offensive player of the year ... Rushed for 2,596 yards and 33 touchdowns on 283 carries, accounting for 61.5 percent of Dan River's offense ... Recorded 143 tackles (59 solo) and two sacks as a senior ... Also had four interceptions (two returned for touchdowns), two forced fumbles and a fumble recovery as a senior ... Rushed for 1,324 yards on 169 carries as a junior, scoring 13 touchdowns ... Recorded 124 tackles, 8.5 sacks and four forced fumbles as a junior ... Won a 200-meter dash state title in track and scored over 1,000 career points for his basketball team ... Listed as the No. 217 overall prospect in the country, the No. 16 outside linebacker and the No. 9 prospect in Virginia by Rivals ... Ranked as the No. 17 outside linebacker in the country by PrepStar ... Rated the No. 8 prospect in Virginia by The Roanoke Times ... Ranked as the No. 6 player in the state of Virginia by SuperPrep ... Ranked as the No. 40 outside linebacker in the country and the No. 11 player in his state by 247Sports ... Listed as the No. 42 middle linebacker in the country by Scout ... Ranked as the No. 68 "athlete" in the country, the No. 83 player in his region and the No. 17 player in the state by ESPN Recruiting Nation.

**Personal:** Ferrell Edmunds III ... Goes by "Trey" ... Born 12/30/94 in Danville, VA ... Son of Ferrell, Jr. and Felecia Edmunds ... Father was an NFL Pro Bowl tight end ... Has two younger brothers ... Majoring in management.

#### TARIQ EDWARDS



LINEBACKER • 6-2 • 232 • R-SR.
CHERAW, S.C. • MARLBORO COUNTY H.S.

**2012:** Played in seven games, making one start ... Finished with four tackles on the year ... Saw limited action working back from injury, playing 23 defensive snaps and 14 special teams plays for a total of 37 ... Made 2012 debut against Bowling Green, assisting on one tackle ... Played two snaps at inside linebacker against Duke, and nine at Clemson ... Was in on five special teams plays against Florida State ... Saw action on six special teams plays at Boston College ... Contributed on special teams on the kickoff coverage against Virginia ... Helped on a tackle in his first start of the season against Rutgers in the Russell Athletic Bowl ... Had three tackles, including a sack in the team's first spring scrimmage ... Added a tackle for loss during the spring game.

**2011:** Started all 14 games at inside linebacker ... Played over 825 snaps on defense and 83 on special teams ... Had 71 tackles, including 11.5 tackles for loss and 3.5 sacks on the season ... Also had two interceptions, two pass break-ups, a fumble recovery and six quarterback hurries ... Earned first collegiate start against Appalachian State, finishing with five tackles, including one for loss ... Recorded six tackles, including two solo and a tackle for loss at ECU ... Posted a team- and career-high 10 tackles, including five solo, 2.5 for lost yardage and half a sack in the win over Arkansas State ... Registered six tackles, including three solo and a tackle for loss at Marshall ... Picked up four tackles in the Clemson game ... Credited with a hurry in the win over Miami ... Had three tackles, two TFL, a sack for 10 lost yards, two QB hurries and a second quarter interception at Wake Forest ... Picked up another interception against BC, while adding seven tackles and assisting on a tackle behind the line of scrimmage  $\dots$  Recorded a break-up and two solo stops at Duke ... Had a sack for nine lost yards and four tackles at Georgia Tech ... Had seven tackles, including an assist on a TFL against UNC ... Tallied five tackles to go along with two quarterback hurries and a fumble recovery at Virginia ... Posted four solo tackles and a break-up against Clemson in the ACC Championship Game ... Finished the season strong, posting a team-high eight tackles, including two for loss and a sack, in the Sugar Bowl against Michigan ... Underwent an operation to repair a stress fracture in his left leg after the season and missed spring practice.

**2010:** Saw action in every game, finishing with 21 tackles, two hurries and a pass interception ... Was starting on three special team units by the end of the season ... Also picked up some work at the backer position ... Played on special teams in the Boise State game ... Had a tackle on a kickoff against JMU and downed a punt inside the 10-yard line ... Worked 11 special team plays against ECU and saw brief duty at linebacker ... Had a tackle on special teams at Boston College ... Picked up 14 special team plays against NC State ... Was in for 14 plays at linebacker against Central Michigan, collecting four tackles and a QB hurry ... Was in on a tackle while playing 11 plays on special teams against Wake Forest ... Contributed four tackles and forced a fumble while playing 24 snaps at linebacker against Duke ... Worked nine plays at linebacker and 12 on special teams at UNC, posting a pair of tackles ... Picked off a pass in the final minutes against

Miami ... Also recovered a fumble and had a pair of tackles in that game ... Collected three tackles and a QB hurry in the Virginia game ...

TARIQ EDWARDS										
Tackles	G	UT	Α	Г То	t.	Loss	S	acks		
2010	14	11	. 10	) 2	1.1	0- 0		0- 0		
2011	14	35	36	5 7	'1 11	.5- 46	3	.5-31		
2012	7	0	) 4	4	4	0- 0		0- 0		
Career	35	46	5 50	) 9	6 11	.5- 46	3	.5-31		
Intercepti	ons	G	No.	Yds.	Avg.	TD	LG	PBU		
2010		14	1	5	5.0	0	5	0		
2011		14	2	-1	-0.5	0	0	2		
2012		7	0	0	0.0	0	0	0		
Career		35	3	4	1.3	0	5	2		



Saw a lot of time (35 plays) in the FSU game, contributing a pair of tackles ... Showed improvement in every major lift over the off-season ... Had a tackle for loss, three total tackles and broke up a pass during the second full spring scrimmage ... Intercepted a pass and added three tackles in the final scrimmage ... Contributed a sack, three tackles and a pass break-up in the Maroon-White game ... Won the Richard Bullock Award as the defensive player who showed the most improvement during spring workouts.

**2009:** Worked at the backer position while redshirting ... Had a 310-pound clean during off-season testing ... Posted a five tackles during the Hokies' final spring scrimmage ... Registered a pair of tackles in the Maroon-White game, including one for a 5-yard loss.

**High School:** Selected to play for USA Football's 2009 Junior National Team, which competed in the sport's first junior world championship in the summer of 2009 ... Finished with 102 tackles, including five for a loss, and three sacks as a senior for Coach Dean Boyd at Marlboro County High ... Also blocked two kicks ... Caught 12 passes for 225 yards and

point conversions ... Had one forced fumble, two fumble recoveries and two interceptions as a senior ... Recorded 81 tackles, four sacks and two interceptions as a junior ... Caught eight passes for 123 yards in limited time offensively his junior season ... Ranked the No. 23 strongside linebacker prospect nationally by Scout.com ... Listed as the No. 27 outside linebacker nationally by ESPN/Scouts, Inc. ... Ranked the No. 15 player in the state of South Carolina by SuperPrep ... The No. 23 prospect in South Carolina and the No. 50 outside linebacker

four touchdowns his senior year ... Also scored twice on two-

in the country as ranked by Rivals ... A member of SuperPrep's Mid-Atlantic Team ... Named to PrepStar's All-Atlantic Region Team as a linebacker.

Personal: Tariq Edwards
... Born 5/1/91 in Cheraw, SC ...
Son of Bo and Felicia Campbell
... Father is a former Hokie
football player (198992 letterwinner) ...
Graduated with a degree
in psychology ... Working
on a second degree in
human development.

Tariq Edwards





DEFENSIVE END • 6-3 • 242 • R-FR. CENTREVILLE, VA. • CENTREVILLE H.S.

**2012:** Worked at defensive end while taking a redshirt year ... Recorded a 320-pound bench press, a 350-pound front squat and a 270-pound push jerk in fall scout team testing ... Registered three tackles for loss, including a sack, during the first spring scrimmage ... Added a sack in the final scrimmage and added three tackles during the spring game.

High School: A SuperPrep and PrepStar All-American for Coach Chris Haddock at Centreville High ... A National Underclassmen Combine East Regional Second-Team All-America selection ... Named the Group AAA Defensive Player of the Year by VirginiaPreps ... Also a first-team Group AAA all-state selection at defensive line by VirginiaPreps ... The Co-Defensive Player of the Year and a first-team all-state selection at the Group AAA level by the Virginia High School Coaches Association ... The Northern Region Player of the Year ... A two-time All-Met selection by The Washington Post ... Made the first team his senior year as a defensive lineman ... Led Centreville to the Virginia Group AAA Division 6 title game ... Racked up 72 tackles his senior year, including 18 sacks, to go along with 32 quarterback pressures ... Also caught eight touchdown passes ... Had a 4.5-sack performance in the state semifinals against Hermitage ... Tore his ACL and meniscus in the state title game and underwent surgery in late December, 2011 ... A member of the National Underclassmen Combine preseason East Regional Second-Team All-American Team ... Ranked as the No. 197 player in the country overall, the No. 13 weakside defensive end in the country and the No. 7 player in his state by 247Sports ... Listed as the No. 209 overall prospect in the country, the No. 15 outside linebacker in the country and the No. 8 prospect in Virginia by Rivals ... Ranked as the No. 18 outside linebacker in the country by PrepStar ... Rated the No. 4 prospect in Virginia by The Roanoke Times ... Ranked as the No. 2 player in the state of Virginia by SuperPrep ... Listed as the No. 23 defensive end in the country by Scout ... Ranked as the No. 17 outside linebacker in the country, the No. 27 player in his region and the No. 5 player in the state by ESPN Recruiting Nation ... Ranked as the No. 196 overall prospect in the country and the No. 19 defensive end in the country by Tom Lemming on MaxPreps ... Listed as the No. 202 player in the country and the No. 25 defensive end in the country by Scout.

**Personal:** Kenneth Ime Ekanem ... Born 4/8/94 in Centreville, VA ... Son of Ime and Mary Ekanem ... Has an older brother and an older sister ... Majoring in business.

ANTO	NE	ΕXI	JM					
Tackles	G	UT	Α.	T To	t.	Loss	5	acks
2010	14	28	1	7 4	45 <b>1</b>	.5- 3		0- 0
2011	14	43	4	6 8	39 5	.0- 18	1	.5-14
2012	13	35	1	3 4	18 1	.5- 2		0- 0
Career	41	106	7	6 18	32 8	.0- 23		1.514
Intercept	ions	G	No.	Yds.	Avg.	TD	LG	PBU
2010		14	0	0	0	0	0	9
2011		14	1	36	36.0	0	36	10
2012		13	5	44	8.8	0	32	16
Career		41	6	80	13.3	0	36	35

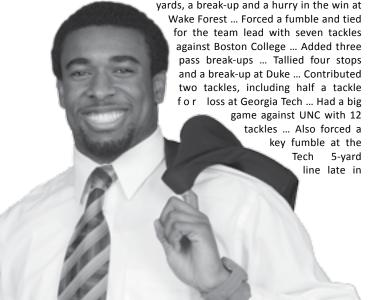
Antone Exum

## ANTONE EXUM

CORNERBACK • 6-1 • 224 • R-SR. GLEN ALLEN, VA. • DEEP RUN H.S.

2012: An All-ACC Second-Team honoree at corner as selected by both the media and coaches ... Earned honorable mention All-America honors from SI.com ... Earned SI.com all-bowl team honors after being named MVP of the Russell Athletic Bowl ... Started all 13 games ... Played over 900 plays, logging 835 at corner and 72 more on special teams ... Recorded 48 tackles, including 1.5 for loss ... Led the team with five interceptions ... Also had 16 pass break-ups, two forced fumbles and a fumble recovery ... Made his first start at corner in the season-opening win over Georgia Tech ... Made nine tackles and intercepted one pass at Pittsburgh ... Had four tackles and an interception against Bowling Green ... Broke up a pass and made three tackles against Cincinnati ... Had four tackles and two break-ups at North Carolina ... Made six tackles against Duke ... Broke up a pass and made five tackles at Clemson ... Broke up four passes and made two tackles at Miami ... Made it back-to-back games with four pass break-ups, while also forcing a fumble and making five tackles against Florida State ... Made two tackles, adding an interception and pass break-up at Boston College ... Helped set up Tech's game-winning drive with a 12-yard interception return in the final minutes against Virginia, finishing the game with five tackles ... Returned an interception 32 yards in the win over Rutgers in the Russell Athletic Bowl ... Suffered a torn ACL and lateral meniscus of his right knee in January of 2013 ... Was unable to participate in off-season workouts and spring drills.

2011: An honorable mention All-ACC selection at safety ... Started all 14 games, including 11 at free safety and three at rover ... Played over 850 snaps on defense and 42 on special teams ... Led the team with 89 tackles ... Added five tackles for loss, 1.5 sacks and an interception on the season ... Also had 10 pass break-ups, two quarterback hurries, two forced fumbles and a fumble recovery ... Had three tackles, a tackle for loss and a fumble recovery in the season opening win over Appalachian State ... Registered three tackles and two pass break-ups at East Carolina ... Contributed three tackles in the win over Arkansas State ... Returned his first career interception 36 yards and contributed three tackles with a break-up at Marshall ... Posted 10 tackles and two break-ups in the Clemson game ... Led the team with 10 more tackles, including six solo in the win over Miami ... Racked up eight tackles, a sack for seven lost





the first quarter to halt a Tar Heel drive ... Tied for the team lead with 10 tackles at Virginia ... Again posted double-digit tackles with 10, including two for losses against Clemson in the ACC Championship Game ... Had four tackles, including half a sack, in the Sugar Bowl against Michigan ... Earned Super Iron Hokie honors in the spring testing ... Moved to cornerback during the spring ... Was given the Don Williams TEAM UNITED Award, presented to the defensive player who puts the team first during spring workouts.

**2010:** Played in all 14 games with five starts ... Worked at free safety but was moved around in the nickel defense ... Saw some starting time on special teams during the first half of the season ... Had 45 tackles and a team-high nine pass break-ups for the season ... Had a tackle and broke up a pass in his debut against Boise State ... Saw special teams duty in the JMU game ... Started in the ECU game and was in on 10 tackles ... Posted six tackles at BC ... Played 60 downs on defense against NC State, breaking up four passes and making three tackles ... Had three tackles and two break-ups in the Central Michigan game ... Collected four tackles, including one for a loss, during the Wake Forest game ... Started and played 70 snaps against Duke, garnering seven tackles and a break up ... Started at UNC and collected three tackles and three QB hurries during 39 plays ... Played 28 snaps at Miami and was in on a pair of tackles ... Had two tackles, a pass break-up and caused a fumble in the Virginia game ... Contributed three tackles during the win over Florida State ... Was an Iron Hokie in the weight room over the off-season ... Switched to rover for spring practice ... Posted five tackles, two behind the line, and broke up a pass during the final full scrimmage of the spring ... Had a tackle for loss and two total tackles in the Maroon-White game to go with a fumble recovery.

**2009:** Redshirted as a free safety during the fall ... His 385-pound front squat was tops among defensive backs during off-season testing ... Also had a 36 1/2-inch vertical jump on the way to Iron Hokie honors ... Was in on nine tackles during Tech's first major scrimmage of spring practice ... Posted four tackles and broke up three passes during the spring Maroon-White game.

**High School:** Accounted for 2,357 yards and 30 touchdowns his senior season, including six on returns ... Had 745 yards and 15 TDs rushing and 978 yards, nine TDs and four interceptions passing for Coach Greg Kendall at Deep Run ... A first-team All-Group AAA selection by the Associated Press as a kick returner ... Was first-team all-region ... A first-team selection for the Richmond Times-Dispatch 2008 All-Metro defensive team ... Threw for 860 yards and rushed for 658 yards as a junior ... Scored 13 touchdowns rushing and threw 12 more for 25 total touchdowns as a junior ... Had 20 tackles and three interceptions as a defensive back his junior season ... Rated the No. 16 prospect in

Virginia by The Roanoke Times ... Listed as the No. 38 athlete in the nation and the No. 14 player in the state by Rivals ... Rated the No. 42 athlete prospect nationally by ESPN/Scouts, Inc. ... Ranked the No. 69 quarterback prospect in the nation by Scout.com ... Ranked the No. 17 player in the state of Virginia by SuperPrep ... A member of SuperPrep's Mid-Atlantic Team ... Named to PrepStar's All-Atlantic Region Team as a quarterback.

**Personal:** Antone Chavez Exum ... Born 2/27/91 in Richmond, VA ... Son of Antone, Sr., and Barbara Exum ... Graduated in the summer of 2012 with a degree in finance ... Working on a second degree in marketing.



CORNERBACK • 6-2 • 183 • FR. NEWNAN, GA. • NORTHGATE H.S.

**2012:** Did not sign an NLI as he graduated from high school early and enrolled at Virginia Tech in January, 2013 ... Went through off-season workouts with the team ... Was named the top defense newcomer during spring practice ... Contributed four tackles and two pass breakups in the team's first spring scrimmage ... Intercepted a pass and added another breakup in scrimmage two, while posting a pair tackles and a break-up in the final scrimmage ... Was in on three tackles and broke up a pass in the spring game.

**High School:** Named 2012 All-Region 4B-AAAAA first team at cornerback ... Named to the 2012 Newnan Times-Herald All-County Team as a receiver ... Led Northgate High as a senior with 31 receptions for 439 yards and four touchdowns ... Finished with 27 tackles ... Added six pass break-ups and caused a fumble ... Played both ways as a junior, earning all-county honors at receiver (18 catches, 294 yards, 4 TDs) and all-region honors at defensive back (47 tackles, 3 interceptions) ... Listed as the No. 54 cornerback in the country and the No. 55 prospect in Georgia by Rivals ... Ranked as the No. 39 cornerback in the country and the No. 40 player in his state by 247Sports ... Listed as the No. 99 safety in the country by Scout ... Ranked as the No. 26 cornerback in the country, the No. 183 player in

his region and the No. 39 player in the state by ESPN Recruiting Nation ... A member of the National Honor Society and Beta Club.

Personal: Brandon Lamar Facyson ... Born 9/8/94 in Jacksonville, FL ... Son of Karen Riggins-Taylor and Frederick Facyson ... His mother and stepfather are currently principals in Dubai ... Cousin is former North Carolina quarterback Oscar Davenport ... Majoring in biological sciences with a goal of becoming a heart surgeon.




OFFENSIVE LINE • 6-3 • 303 • JR. FAIRFIELD, VA. • ROCKBRIDGE COUNTY H.S.

2012: Played in nine games, making five starts at center ... Played 428 plays, all of which came on offense ... Was in on 40 offensive snaps, grading out at 82 percent against Austin Peay ... Graded out at 88 percent, playing 35 offensive snaps against Bowling Green ... Was in on 44 offensive plays, grading out at 86 percent at North Carolina ... Earned first career start at Miami ... Graded out at 82 percent while in on 63 plays against Florida State ... Played 73 offensive snaps, grading out at 89 percent at Boston College ... Graded out at 86 percent while in on 95 offensive plays against Virginia ... Made the start in the Russell Athletic Bowl ... Got some work at center and both guard positions during spring drills.

**2011:** Played in four games, totaling 29 offensive snaps ... One of seven true freshmen to see action against Appalachian State ... Saw action on 17 snaps at center ... Worked three snaps at Marshall and four more against BC ... Tallied five plays at Virginia.

2010: Entered school in January 2011 ... Went through the winter strength and conditioning program ... Opened spring working at right guard ... Switched to center after the first few practices.



**High School:** A quality lineman for Coach Jason White at Rockbridge County High ... Listed as the No. 25 offensive guard in the country and the No. 14 player in the state by Rivals ... Rated the No. 39 prospect in Virginia by The Roanoke Times ... Ranked the No. 35 offensive guard in the country and the No. 21 player in the state by Scout.com ... Listed as the No. 96 offensive guard in the country by ESPN/Scouts Inc. ... Ranked as the No. 35 player on the Virginia 37 by SuperPrep ... A member of the SuperPrep Mid-Atlantic Team ... Named to PrepStar's All-Atlantic Region Team as an offensive lineman ... Was selected to play in the 2010 Offense/Defense All-American Game in South Carolina ... Was hampered most of his senior season by a hamstring injury.

Personal: Caleb Nicholas-Wiloughby Farris ... Born 12/11/91 in Lexington, VA ... Son of Victor and Robin Farris ... Majoring in apparel, housing and resource management with a concentration in consumer studies.





ROVER • 6-2 • 184 • SO. CHESTER, VA. • CHANTILLY H.S.

2012: Played in all 13 games, mostly on special teams ... Also worked at free safety ... Saw action on 108 special teams plays and 36 defensive snaps, totaling 144 plays ... Had five tackles and a pass break-up ... Played 13 snaps on defense, while also appearing on special teams against Austin Peay ... Saw time on special teams at Pittsburgh ... Had a tackle and a breakup while seeing time on special teams and defense against Bowling Green ... Appeared on special teams against Cincinnati ... Helped on a tackle while in on 11 special teams plays at North Carolina ... Saw action at both safety and on special teams against Duke ... Contributed on 10 special teams plays at Clemson ... Was in on 11 special teams plays at Miami ... Played six snaps at safety against Florida State, while also contributing on special teams ... Was in on 12 special teams plays at Boston College ... Had one tackle while in on 12 special teams plays and one defensive snap against Virginia ... Appeared on special teams against Rutgers in the Russell Athletic Bowl ... Moved to rover during spring practice ... Was in on four tackles, including one for loss during the first spring scrimmage.

High School: A National Underclassmen Combine East Regional First-Team All-America selection for Coach Kevin Tucker at Thomas Dale High ... A first-team All-Met selection at defensive back by The Richmond Times-Dispatch as a senior ... Finished with 91 tackles (46 solo) and three interceptions his senior season, returning two for touchdowns in the same game ... Also caught 16 passes as a receiver for 420 yards his senior year ... Was the Central District's defensive player of the year ... A first-team All-Central District choice both as a receiver and a defensive back ... A second-team All-Central Region selection as both a wide receiver and defensive back ... A member of the National Underclassmen Combine preseason East Regional Second-Team All-American Team ... Registered 510 yards receiving and six touchdowns his junior season as a receiver ... Collected 50 tackles and had three interceptions from his safety position as a junior ... Ranked as the No. 23 safety in the country and the No. 14 player in his state by 247Sports ... Listed as the No. 21 prospect in Virginia by Rivals ... Rated the No. 18 prospect in Virginia by The Roanoke Times ... Ranked as the No. 21 player in the state of Virginia by SuperPrep ... Listed as the No. 93 wide receiver in the country by Scout ... Ranked as the No. 116 wide receiver in the country, the No. 113 player in his region and the No. 23 player in the state by ESPN Recruiting Nation.

Personal: Desmond Tyler Frye ... Born 3/30/94 in Newark, DE ... Son of Clinton and Allison Frye ... Has two older sisters and an older brother ... One of his older sisters (Alyssa) plays basketball at the College of Charleston ... Enrolled in university studies.

Tackles	G	UT	ΑT	Tot.	Loss	Sacks
2012	12	2	2	-	0- 0	0- 0

#### KYLE FULLER

1177

CORNERBACK • 6-0 • 189 • SR.

BALTIMORE, MD. • MOUNT ST. JOSEPH H.S.

2012: An honorable mention All-ACC and Coaches' All-ACC selection at corner ... Started all 13 games ... Played 749 defensive snaps and contributed on 77 special teams plays ... Had 52 tackles, including 3.0 for loss ... Also had two interceptions and five pass break-ups ... Made a game-changing interception in overtime to get the Hokies the ball back and eventually claim victory over Georgia Tech ... Intercepted a pass for the second-straight game against Austin Peay ... Made three tackles in limited action at Pittsburgh, leaving the game early due to a shoulder injury ... Broke up a pass against Bowling Green ... Made six solo tackles against Cincinnati ... Had six tackles and a break-up at North Carolina ... Forced a fumble and made four tackles against Duke ... Made four tackles at Miami ... Had eight tackles, including one for loss against Florida State ... Made six tackles at Boston College ... Broke up two passes and made six tackles in the win over Rutgers in the Russell Athletic Bowl ... For the second straight year, was honored as the defensive player who demonstrated the most outstanding leadership during the off-season and spring practice ... Had two tackles and intercepted a pass in the team's first spring scrimmage ... Posted three tackles and returned a kickoff 29 yards during the spring game ... Named one of the Hokies' permanent team captains for 2013.

2011: A second-team All-ACC selection at corner ... Started all 14 games at two different positions on the defense ... Started at nickel back/whip linebacker for seven games and corner for the other seven games ... Played over 850 snaps on defense and 112 on special teams ... Had 65 tackles, a team-high 14.5 tackles for loss and 4.5 sacks on the season ... Also added seven pass break-ups, two interceptions, five quarterback hurries, a forced fumble and a fumble recovery ... Was in on four tackles, including two for losses against Appalachian State ... Recovered a blocked punt in the end zone for a touchdown in the third quarter ... Had four tackles, including three solo and two tackles for lost yardage at East Carolina ... Also had first career interception and was credited with a pass break up ... Posted a teamhigh 44 points in the coaches' grading at ECU ... Named ACC Defensive Back of the Week on Sept. 12 following the ECU game ... Registered five tackles, including four solo, one and a half sacks, a break-up and two QB hurries in the win over Arkansas State ... Also had a 9-yard punt return ... Contributed four tackles, including three solo in the win at Marshall ... Had two tackles in the Clemson game ... Returned a punt 9 yards ... Posted eight tackles with six solo stops and a TFL in the win over Miami ... Had three tackles at Wake Forest ... Picked up a team-high four solo tackles, a TFL and two hurries against BC ... Finished with five total stops ... Had a big game at Duke, leading the team with eight tackles, including two for loss ... Also had a sack for 10 lost yards, his first career fumble recovery and three pass break-ups ... Made a key open-field tackle on fourth down to stop Duke's potential gamewinning drive late in the game ... Moved to whip linebacker for the Georgia Tech game ... Started at whip against the Yellow Jackets and made four tackles ... Returned to corner for the UNC game and had five tackles, including two TFL and a sack ... Had four tackles, including a forced fumble on a sack late in the second quarter at Virginia ... Started at whip in the ACC Championship Game against Clemson and tallied eight tackles, including two for lost yardage ... Had an interception in the Sugar Bowl against Michigan ...

KYLE FULLER									
Tackles	G	UT	. V.	т то	t.	Loss		acks	
2010	13	22	1	0 3	32	4- 8		0- 0	
2011	14	46	1	9 6	55 14	.5- 58	4	.5-39	
2012	13	44	1 :	8 5	52 3	.0- 10		0- 0	
Career	41	112	3	7 14	49 21	.5- 76	4	.5-39	
Intercepti	ions	G	No.	Yds.	Avg.	TD	LG	PBU	
2010		13	0	0	0.0	0	0	6	
2011		14	2	2	1.0	0	2	7	
2012		13	2	0	0.0	0	0	5	
Career		41	4	2	0.5	0	2	18	



Won the President's Award, given to the defensive player who demonstrates the most outstanding leadership during the off-season program and spring workouts.

**2010:** Started seven games as a true freshmen, primarily in the Hokies' nickel defense ... Posted 32 tackles, four for losses ... Also broke up six passes and forced a fumble ... Worked 10 special team plays in each of the Hokies' first two games ... Drew a start in the ECU game and contributed a pair of tackles ... Was in on a tackle at BC ... Saw action on special teams at NC State ... Was in on 15 defensive plays and picked up a tackle against Central Michigan ... Saw action on 13 plays in the Wake Forest game and contributed a pair of tackles ... Played 70 snaps in a start against Duke and had five tackles and a break-up ... Started in the Georgia Tech game, contributing

five tackles and a pass break-up over 61 plays ... Also started at Miami where he had five tackles, a TFL, forced a fumble and broke up a pass ... Had a career-high 10 tackles, including three behind the line, and two pass break-ups in a start against Virginia ... Started in the ACC title game against FSU and in the Orange Bowl game ... Had a 38 1/2-inch vertical jump in the fall and posted a 340-pound front squat during off-season testing ... Contributed a tackle for loss and a pass break-up during the first full spring scrimmage ... Intercepted a pass and returned it 17 yards during in the Maroon-White game.

Personal: Kyle Brandon Fuller ...
Born 2/16/92 in Baltimore, MD ...
Son of Vincent Fuller and Nina
Dorsey-Fuller ... Brother of
former Hokies and former NFL
player Vincent Fuller and former
Tech receiver and current NFL
player Corey Fuller, as well as
Tech freshman Kendall Fuller
... The cousin of former Tech
player Damien Russell ...
Majoring in finance.

Kyle Fuller



47 **GREG GADELL** 



FULLBACK • 5-10 • 195 • R-JR. VIENNA, VA. • BISHOP O'CONNELL H.S.

2012: Played in six games, seeing action on six offensive snaps at tailback and 11 special teams plays ... Played five offensive snaps against Austin Peay ... Saw time on special teams at Pittsburgh ... Was in on four special teams plays at Boston College ... Contributed on special teams against Virginia ... Appeared on special teams in the overtime win over Rutgers in the Russell Athletic Bowl ... Earned Super Iron Hokie honors during the off-season program ... Switched to fullback in the spring.

2011: Honed his skills on the scout team ... Worked at tailback ... Had the top front squat among the tailbacks with a lift of 385 pounds during spring testing.

2010: Was added to the roster for second semester as a walk-on defensive back ... Posted a 345-pound front squat during off-season strength and conditioning tests ... Moved to fullback during spring practice ... Had a 10-yard pass reception during the Maroon-White game.

High School: Played safety and running back for Coach Steve Trimble at Bishop O'Connell ... Earned second-team all-conference honors at both positions ... Also returned kicks, picking up honorable mention allconference recognition.

Personal: Gregory Phillip Gadell ... Born 3/16/92 in Vienna, VA ... Son of Tom and Marty Gadell ... Majoring in mechanical engineering.

#### JAMES GAYLE

HAMPTON, VA. • BETHEL H.S.

DEFENSIVE END • 6-4 • 253 • R-SR.

2012: A second-team All-ACC selection at defensive end ... Earned Coaches All-ACC Second-Team honors ... Played in all 13 games, making 11 starts ... Played 601 plays, including 557 at defensive end and 44 on special teams ... Tallied 43 tackles on the season, including 11.0 for loss and 5.0 sacks ... Also had 27 quarterback hurries ... Made three tackles, including one for loss in limited action on defense in the season-opener against Georgia Tech ... Had two quarterback hurries against Austin Peay ... Made

three tackles, including a sack at Pittsburgh ... Broke up a pass and helped on a TFL against Bowling Green ... Had two QB hurries against Cincinnati ... Made seven tackles, including 1.5 for a loss of 4 yards, at North Carolina ... Had two QB hurries and a sack while leading the defense with nine tackles against Duke ... Made four tackles, including a sack for an 8-yard loss at Clemson ... Had four QB hurries at

Miami ... Sacked the quarterback for a 10-yard loss as part of his three tackles

JAMES						
Tackles	G	UT	ΑT	Tot.	Loss	Sacks
2010	14	3	13	16	6.5- 23	4-18
2011	13	22	16	38	12.5- 54	7-44
2012	13	27	16	43	11.0- 49	5-31
Career	40	59	35	94	30.0-126	16-93



against Florida State ... Tallied six QB hurries to go along with four tackles at Boston College ... Had 3 tackles and three hurries against Virginia ... Made three tackles, including one for a 3-yard loss, in the win over Rutgers in the Russell Athletic Bowl ... Dropped some weight during the off-season on the way to Super Iron Hokie honors ... Was named the most valuable defensive performer of the spring.

2011: A second-team All-ACC selection at defensive end ... Started all 13 games he played in ... Played over 575 snaps on defense and 36 on special teams ... Had 38 tackles, including 12.5 tackles for loss and seven sacks, along with 20 quarterback hurries on the season ... Had two tackles and a sack against Appalachian State ... Registered three tackles, a QB hurry and a sack for nine lost yards at ECU ... Picked up two hurries in the win over Arkansas State ... Earned ACC Defensive Lineman of the Week honors after

> posting seven tackles, three tackles for loss, 1.5 sacks, three QB hurries in the win at Marshall ... Picked up 1.5 TFL, three total tackles, and three hurries against Clemson ... Was injured early in the Miami game and was limited to only six defensive snaps ... Missed the Wake Forest game due to injury ... Started the BC game but re-injured his ankle on the first series ... Returned for Duke and picked up six tackles, including half a tackle for loss on 62 snaps ... Added two hurries ... Racked up 1.5 sacks and six total tackles at Georgia Tech ... Added two tackles and two hurries against UNC ... Named ACC Defensive Lineman of the Week for the second time on the season after posting five solo tackles, three tackles for 18 lost yards and two sacks to go along with three hurries at Virginia ... Had a hurry in the ACC Championship Game against Clemson ... Had four tackles and two quarterback hurries in the Sugar Bowl against Michigan ... Earned Super Iron Hokie honors in the spring testing ... Turned in a

James Gayle

hokiesports.com

39 1/2-inch vertical jump to go with a 400-pound bench press and a 4.44 second clocking in the 40.

2010: Picked up two starts while playing in all 14 games ... Posted 13 total tackles, including 6.5 behind the line and four sacks ... Added 12 QB hurries ... Played briefly at end in the Boise and JMU games ... Started the ECU game for injured starter Chris Drager ... Had three tackles behind the line, including a sack, against Boston College ... Picked up a QB hurry in limited action at NC State ... Posted a sack, another tackle behind the line, two QB hurries and three tackles during 45 plays against Central Michigan ... Picked up a tackle in brief action against Georgia Tech ... Started at UNC and collected two sacks and six total tackles ... Played just 10 snaps at Miami, but had two QB hurries ... Picked up 12 plays in the ACC title game against FSU ... Won the Excalibur Award during the off-season, the highest honor in the Hokies' strength and conditioning program ... Had a 420-pound bench press, a 420-pound front squat, a 366-pound clean and a 341-pound jerk ... Also posted a 38-inch vertical jump and ran a 4.45 in the 40 ... Had one or more tackles behind the line in each of Tech's five spring scrimmages, including at least one sack in four of the five ... Had six sacks for the spring with one coming in the Maroon-White game ... Won the George Preas Award as the defensive MVP of the spring.

2009: Redshirted while practicing at the stud end position ... Benched 375 pounds during off-season testing and posted a 36-inch vertical jump, tops among the ends ... Clocked at 4.58 in the 40 ... Contributed a pair of sacks during the first Saturday scrimmage of the spring ... Added another sack in the final scrimmage ... Collected three tackles, including a sack during the Maroon-White game ... Earned the Paul Torgersen Award as the top defensive newcomer of the spring.

**High School:** An all-star player for Coach Jeff Nelson ... Listed as the No. 26 prospect in Virginia by The Roanoke Times ... Rated the No. 25 strongside defensive end in the nation and the No. 22 player in the state by Rivals ... Ranked the No. 27 player in the state of Virginia by SuperPrep ... A member of SuperPrep's Mid-Atlantic Team ... Named to PrepStar's All-Atlantic Region Team as a defensive lineman ... A second-team member of The Daily Press Football All-Stars team ... A second-team All-Peninsula District member as a defensive end ... Registered 96 tackles (60 solo) and 12 sacks as a defensive end his senior season ... Tallied 56 solo tackles and 10 sacks as a junior.

Personal: James Rashaan Gayle ... Born 2/15/91 in Los Angeles, CA ... Son of James and Michelle Gayle ... Majoring in sociology with a concentration in crime and deviance.



OFFENSIVE LINE • 6-6 • 303 • R-JR. SIERRA VISTA, ARIZ. • BUENA H.S./HARGRAVE

2012: Played in 12 games, seeing action mostly on the field goal/PAT protect unit ... Saw action on 22 plays on offense ... Moved around between guard and tackle early on before settling as the backup at right tackle ... Appeared on special teams in the win over Georgia Tech ... Graded out at 90 percent while playing 10 offensive snaps against Austin Peay ... Saw time on special teams at Pittsburgh ... Graded out at 81 percent seeing time on offense, as well as special teams against Bowling Green ... Contributed on special teams against Cincinnati and at North Carolina ... Saw action on special teams at Miami and against Florida State ... Was in on six special

teams plays at Boston College and four more against Virginia ... Appeared on special teams in the overtime win over Rutgers in the Russell Athletic Bowl ... Maintained his status as a Super Iron Hokie in the weight room during the off-season ... Won the Dr. Richard Bullock Award as the most improved offensive player during spring workouts.

**2011:** Saw his first career action on the offensive line against Boston College, playing five snaps at guard with a knockdown ... Earned Super Iron Hokie honors in the spring testing ... Posted a 415-pound bench press and a 450-pound front squat ... His 346-pound clean was tops among the offensive linemen.

2010: Redshirted during the fall while continuing to work at right tackle ... Had a 435-pound front squat during off-season workouts ... Switch inside to guard for spring practice ... Continued to work on the right side.

2009: Entered school in January ... Went through winter workouts ... Posted a 375-pound bench press ... Spent the majority of spring practice at right tackle.

Prep School: Attended Hargrave Military Academy during the fall ... Played along the offensive line for Coach Robert Prunty ... Was listed the No. 2 prep school prospect in the country by Rivals.

**High School:** Played just two seasons at Buena High as an offensive lineman and defensive end ... Played for a different coach each year, including Kent Holland his senior season when he led the team in tackles four games from his defensive end position ... Also posted 14 pancake blocks in a game that year ... Had over 100 tackles to go with 27 sacks and 12 forced fumbles during his two seasons.

Personal: Laurence DeSean Gibson ... Born 3/19/91 at Fort Bragg, NC ... Son of Michelle Nash ... Majoring in sociology with a concentration in crime and deviance.



MIDLOTHIAN, VA. • MANCHESTER H.S.

2012: Continued to work on the line, but did not dress for any games Recorded a 370-pound bench press, a 395-pound front squat and a 340-pound push jerk to earn Hokie level honors in fall scout team testing ... Was tried at both tackle positions, as well as right guard during the spring.

**2011:** Worked at tackle while redshirting ... Helped out on the scout team ... Went through the off-season program and continued his work at tackle during spring practice.

**High School:** An All-Atlantic Region selection by PrepStar ... A first-team all-state selection at tackle for Coach Tom Hall by the AP and VirginiaPreps ... A first-team All-Metro selection by The Richmond Times-Dispatch ... As a senior, was a first-team All-Dominion District (second year in a row) selection and an All-Central Region pick ... Played in the Chesapeake Bowl, an all-star game ... Earned first-team All-Dominion District honors as a junior and was a second-team all-district selection as a sophomore ... Listed as the No. 17 player in the state and the No. 67 offensive tackle in the country by Rivals ... Ranked as the No. 21 player in the state of Virginia by The Roanoke Times ... Ranked as the No. 21 player in the state on the Virginia 43 by SuperPrep ... Listed as the No. 116 offensive tackle in the country by Scout ... Ranked as the No. 145 offensive tackle in the country by ESPN.com/Scouts, Inc.

Personal: Jake Aubrey Goins ... Born 2/19/93 ... Son of Dee and Keith Goins ... Majoring in hospitality and tourism management.



FREE SAFETY • 5-10 • 187 • R-FR.
PORTSMOUTH, VA. • WOODROW WILSON H.S.

**2012:** Got a brief look at wide receiver before switching to cornerback during a redshirt season ... Gained some much-needed weight during the off-season program and turned in a 35-inch vertical jump ... Moved to free safety for the spring ... Intercepted a pass and had four tackles during the first scrimmage ... Returned an interception 98 yards for a touchdown during the spring game ... Also contributed five tackles for the winning White team.

**High School:** A member of the PrepStar All-Atlantic Region squad for Coach Curtis Williams at Woodrow Wilson High ... A two-time first-team All-Eastern District choice as a defensive back ... As a senior, passed for 1,035 yards and eight touchdowns ... Also had 395 rushing yards and four scores ... On defense, recorded 32 tackles, four forced fumbles and had three fumble recoveries ... Listed as the No. 24 safety in the country and the No. 13 prospect in Virginia by Rivals ... Ranked as the No. 38 "athlete" in the country and the No. 17 player in his state by 247Sports ... Rated the No. 25 prospect in Virginia by The Roanoke Times ... Ranked as the No. 25 player in the state of Virginia by SuperPrep ... Listed as the No. 114 safety in the country by Scout ... Ranked as the No. 60 "athlete" in the country, the No. 79 player in his region and the No. 15 player in the state by ESPN Recruiting Nation.

**Personal:** Der'Woun T. Greene ... Born 6/13/94 in Portsmouth, VA ... Son of Derwood Greene and Latasha Sallee-Brown ... Has three younger brothers and two younger sisters ... Enrolled in university studies.

ball 10 times for 50 yards at Miami while also contributing on special teams ... Had eight rushes for 19 yards against Florida State ... Carried the ball 14 times for 69 yards at Boston College ... Ran the ball once and caught a pass in the win over Rutgers in the Russell Athletic Bowl ... Missed the majority of spring practice due to a rib injury.

Tony Gregory

**2011:** Played in all 14 games ... Played 36 snaps on offense and 90 on special teams ... Had 15 kickoff returns for 289 yards on the season ... Blocked a punt in the third quarter against Appalachian State which was recovered in the end zone by Kyle Fuller for a TD ... Had 3 yards on five carries and returned a punt 24 yards ... Saw action for five plays at ECU, including four on special teams ... Was in on six special teams plays in the win over Arkansas State and returned a kickoff 22 yards

... Worked nine special teams plays and an offensive snap at Marshall ... Carried once for 2 yards against Clemson and returned three kickoffs 24 yards ... Had a rush for 3 yards in the Miami game, while also working eight special teams plays ... Saw brief action on offense at Wake Forest while playing seven special teams plays ... Picked up 18 yards on four carries against BC ... Also returned a kickoff 26 yards ... Made two kickoff returns against Duke, totaling 46 yards ... Had 38 yards on two kick returns at Georgia Tech ... Recovered an onside kick against UNC ... Returned a kickoff 21 yards at Virginia while adding five carries on the ground ... Racked up 135 yards on six kickoff returns with a long of 28 in the ACC Championship Game against Clemson ... Played the second half of the season with an injured ACL and had offseason surgery on it, missing spring practice. 2010: Played in 10 games before being injured ... Had 23 carries for 102 yards for the season ... Started on the punt return/ block team ... Saw brief special

Tony Gregory

TONY GREGORY

TAILBACK • 6-0 • 183 • R-SR.

VIRGINIA BEACH, VA. • FIRST COLONIA

VIRGINIA BEACH, VA. • FIRST COLONIAL H.S./FORK UNION

2012: Played in 11 games, making two starts ... Totaled 261 plays, 197 on offense and 64 on special teams ... Carried the ball 64 times for 299 yards and a touchdown on the year ... Appeared on offense while also contributing on special teams in the season-opening win over Georgia Tech ... Ran the ball five times for 29 yards and a touchdown against Austin Peay, also blocking a punt for the second time in his career ... Appeared in nine offensive plays, while also seeing time on special teams at Pittsburgh ... Ran the ball 11 times for 68 yards, while also catching two passes for 20 yards against Bowling Green ... Missed the Cincinnati and North Carolina games with a knee injury ... Made his first career start against Duke ... Ran the ball five times for

IONY	GR	EGC	ZKY			
Rushing	G	No.	Yds.	Avg.	TD	LG
2010	10	23	102	4.4	0	24
2011	14	16	27	1.7	0	6
2012	11	64	299	4.7	1	24
Carpor	2/	103	128	12	1	2/

29 yards at Clemson ... Ran the

CONV CDECORY

hokiesports.com

team action against Boise State and JMU ... Got his first duty on offense against ECU and rushed for 29 yards on four carries ... Picked up three carries against Central Michigan for 3 yards ... Rushed seven times for 34 yards in the Wake Forest game ... Ran for 36 yards on nine carries against Duke ... Played on special teams against GT ... Injured his knee late in the second quarter at UNC while playing on punt coverage ... Was lost for the season with a torn ACL ... Worked to rehab during the off-season ... Ran in some drills during the spring but was held out of contact work.

**2009:** Redshirted during the fall ... Earned Iron Hokie honors during off-season strength and conditioning testing ... Had the third-fastest time in the 40 (4.3) and the fifth-fastest in the NFL Shuttle (3.98) ... Rushed for a combined 119 yards and three TDs during the team's spring scrimmages ... Led all rushers in the Maroon-White game with 37 yards on 10 carries, scoring once on a 6-yard run ... Also contributed 57 yards on a pair of kickoff returns.

**2008:** Enrolled at Tech in January 2009 ... Went through the off-season strength and conditioning program ... Was timed at 4.33 seconds in the 40, the fastest time among the receivers and third-fastest time on the team ... Entered spring practice as a split end ... Caught a 44-yard touchdown pass in the first full scrimmage and finished with two catches for 61 yards ... Was pushed into action at tailback following injuries at the position during the final week of workouts ... Saw some action for both teams in the Maroon-White game, carrying a combined total of six times for 13 yards.

**Prep School:** Attended Fork Union Military Academy during the fall ... Played tailback for Coach John Shuman ... Rushed for 186 yards and two touchdowns in a win over NC Tech ... Had an 84-yard TD run in that game ... Carried 11 times for 144 yards and two more TDs against Averett.

**High School:** Ranked the No. 31 player in the state of Virginia by The Roanoke Times for Coach Bill McTyre ... Ranked the No. 35 running back in the country and the No. 19 player in the state of Virginia by Rivals. com ... Rated the No. 131 running back in the country by ESPN.com/Scouts, Inc. ... Ranked the No. 146 running back in the country by SuperPrep ... Ranked the No. 30 player in the Commonwealth by Scout.com ... Rated the No. 32 prospect in Virginia by SuperPrep ... Ranked a "Super Prospect" by CSTV.com's Tom Lemming ... Rushed for 641 yards and eight scores as a senior ... As a junior, rushed for 979 yards, averaging seven yards per carry ... Averaged 31 yards per kick return, returning two for scores.

**Personal:** Tony Larray Gregory ... Born 7/25/89 in Virginia Beach, VA ... Son of Sarah Gregory and Anthony Johnson ... Graduated with a degree in sociology.


12 TREY GRESH

QUARTERBACK • 6-1 • 215 • R-JR. BLACKSBURG, VA. • BLACKSBURG H.S.

2012: Played in all 13 games, all coming as the holder for extra points and field goals ... Appeared in five plays on special teams against Georgia Tech ... Saw time on special teams against Austin Peay and at Pittsburgh ... Was in on nine special teams plays against Bowling Green ... Contributed on seven special teams plays against Duke and three at Clemson ... Played four special teams plays at Miami and six against Florida State ... Was in on six plays at Boston College ... Saw action on 11 special teams plays against Virginia ... Appeared on special teams - holding for the overtime, gamewinning field goal - against Rutgers in the Russell Athletic Bowl ... Held for the game-winning kicks against Georgia Tech, Virginia and Rutgers ... Earned Iron Hokie honors during the off-season program.

**2011:** Served as the primary holder for extra points and field goals, holding in every game for a total of 77 snaps on the season ... Saved two points with a tackle on a blocked extra point return at Marshall ... Connected on a touchdown pass in four of Tech's five spring scrimmages ... Completed 21 of 43 attempts for 260 yards ... Was intercepted twice.

**2010:** Worked on the scout team while redshirting in the fall ... Had a 340-pound front squat during the off-season and improved on all four major lifts ... Threw a 69-yard TD pass to Randall Dunn in the first full scrimmage of



the spring ... Was 4-for-8 passing for 96 yards in that scrimmage ... Was 7 of 16 for 127 yards, one TD and one interception during scrimmage work ... Hit 2 of 4 passes for 12 yards in the Maroon-White game and added a 13-yard run ... Also worked as the holder for field goals and PATs.

**2009:** Entered school in January as a greyshirt ... Went through the off-season program ... Completed 3 of 4 passes in limited scrimmage duty during the spring for 18 yards ... Went 4-for-7 passing the in the spring Maroon-White game for 50 yards, including a 26-yard completion to Xavier Boyce.

**High School:** Became the first four-year starter at quarterback for Blacksburg High and finished as the school's all-time leading passer ... Played for Coach Dave Crist ... Threw for over 1,700 yards as a senior in 2008 and added another 650 yards and five touchdowns rushing ... Tossed four TD passes and ran for another score in a game against Northside ... Was a four-time all-district pick and was all-state his senior year ... Lettered four years in baseball, winning all-district honors all four seasons and setting school season and career records for stolen bases ... A three-year all-state honoree in track.

**Personal:** Donald Allen Gresh, III ... Born 7/25/90 in Roanoke, VA ... Son of Katy Gresh and Donald Gresh ... Majoring in marketing and finance.



DEFENSIVE TACKLE • 6-1 • 286 • R-SO.
INDIANAPOLIS, IND. • WARREN CENTRAL H.S.

**2012:** Played in 10 games ... Saw action on 191 defensive snaps and was in on one special teams play ... Had six tackles and an interception on the year ... Appeared in eight snaps on defense in the season opener against Georgia Tech ... Was in on 19 defensive snaps against Austin Peay ... Was

credited with two quarterback hurries at Pittsburgh ... Played 20 defensive snaps against Bowling Green ... Had an interception, while adding two tackles against Cincinnati ... Had two tackles and a QB hurry at Miami ... Was in on defense for the overtime win over Rutgers in the Russell Athletic Bowl ... Had a tackle for loss and forced a fumble during the spring game.

**2011:** Practiced at tackle ... Made an early push for playing time as a true freshman, but was redshirted in the end ... Had a 380-pound bench press and 410-pound front squat during off-season testing ... Posted four tackles for loss during spring scrimmages, including two sacks.

High School: An All-America selection by SuperPrep and PrepStar for Coach John Hart ... A member of the ESPNU 150 squad ... A three-year starter who had 46 tackles his senior year, including seven for loss and six sacks ... Selected to the Offense-Defense Bowl ... Also selected to the 2011 U.S. Under-19 National Team to play in the Team USA vs. The World game ... Named a first-team Class 5A all-state selection by the AP as a defensive tackle ... A preseason All-American by SuperPrep and PrepStar ... Had 91 tackles, including 19 TFL and five sacks, as a junior ... Ranked as the No. 12 defensive tackle in the country by ESPN.com/Scouts, Inc. ... Rated the No. 14 defensive tackle in the country by Tom Lemming on MaxPreps ... Ranked as the No. 22 player on the Midwest 144 and the No. 54 defensive lineman in the country by SuperPrep ... Listed as the No. 24 defensive tackle in the country and the No. 3 player in the state of Indiana by Rivals ... Listed as the No. 18 defensive tackle in the country by Scout ... Rated the No. 43 defensive lineman in the country and the No. 22 player in the midwest in SuperPrep's preseason edition.

**Personal:** Kevin Kris Harley ... Born 9/22/92 in Indianapolis, IN ... Son of Terilyn and Eddie Hoke ... Majoring in apparel, housing and resournce management with a concentration in consumer studies.

 Tackles
 G
 UT
 AT
 Tot.
 Loss
 Sacks

 2012
 10
 3
 3
 6
 0-0
 0-0



JEREMY HAYNES

DEFENSIVE END • 6-3 • 225 • R-FR.
SOUTH COUNTY, VA. • SOUTH COUNTY H.S.

**2012:** Worked at defensive end while being redshirted ... Recorded a 285-pound bench press, a 295-pound front squat and a 225-pound push jerk in fall scout team testing ... Contributed a tackle for loss in the first spring scrimmage.

**High School:** Lettered three times for Coach Gerry Pannoni at South County High ... A two-time All-Patriot District player (second team as a junior DE, first team as a senior DE) ... Was also second-team all-district his senior year as a tight end ... A second-team All-Northern Region his senior year ... Had 11 sacks, five forced fumbles and scored a touchdown from his defensive end spot ... Led his team to a Group AAA, Division 5 state runner-up placement ... Also played basketball for two years.

**Personal:** Jeremy Lee Haynes ... Born 10/4/93 in Woodbridge, VA ... Son of Maria and Earl Haynes ... Has two older siblings ... Majoring in business.



FULLBACK • 5-11 • 223 • R-SO.
BLACKSBURG, VA. • BLACKSBURG H.S.

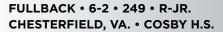
**2012:** Played in one game, seeing action on two special teams plays against Austin Peay ... Had one tackle on kickoff coverage ... Recorded a 395-pound front squat in off-season testing.

**2011:** Was redshirted while working with the scout team ... Moved from linebacker to fullback for spring practice.

**High School:** A two-way player for Coach David Crist at Blacksburg High School ... A first-team all-district and second-team all-region selection his senior year ... Named co-MVP at the East/West all-star game ... Had three rushing touchdowns his senior year and recorded 98 tackles, including four sacks ... Had 101 tackles, two fumble recoveries, six TFL and a sack his junior season.

**Personal:** Griffin William Hite ... Born 10/7/92 in Blacksburg, VA ... Son of Anne and Billy Hite ... Father was the long-time running back coach for the Hokies and now serves as the Assistant to the Head Coach and Senior Advisor ... Majoring in human development with a concentration in human services.





**2012:** Worked with the scout team as a tight end, but didn't dress for any games ... Added size and strength on the way to Iron Hokie honors during the off-season program ... Moved to fullback for spring drills ... Had a 10-yard reception in the spring game.

**2011:** Continued to work hard on the scout team, but did not dress for any games ... Went through off-season strength and conditioning ... Ran well during testing.

**2010:** Joined the team as a walk-on in January of 2011 ... Ran a 4.65 in the 40 during off-season testing ... Also turned in a 375-pound front squat ... Picked up some valuable reps during the spring ... Named to the 2010-11 ACC Academic Honor Roll.

**High School:** Lettered two seasons as a quarterback for Coach Pete Mutascio at Cosby High School ... Passed for 1,500 yards and rushed for 650 yards during his senior season ... Passed for 405 yards and five touchdowns in a game against Manchester ... Also ran for two TDs in that game ... Finished his career with over 2,500 yards passing and more than 1,150 yards rushing ... Also accounted for 33 passing touchdowns ... Was first-team all-district and second-team all-Metro as a senior.

**Personal:** Joseph Fuller Hoepner ... Born 6/1/92 in Chesterfield, VA ... Son of Paul and Cathy Hoepner ... Majoring in political science.

Media

## **DERRICK HOPKINS**



DEFENSIVE TACKLE • 6-0 • 312 • SR.

HIGHLAND SPRINGS, VA. • HIGHLAND SPRINGS H.S

**2012:** An honorable mention All-ACC selection at defensive tackle ... Started all 13 games ... Tallied 51 tackles on the year, including 10.0 for loss and 3.5 sacks ... Also had a forced fumbled and seven quarterback hurries ... Was in on 678 plays, including 547 defensive snaps and 131 special teams plays ... Made 11 tackles, including one for loss in the win over Georgia Tech ... Made six tackles, including one for loss against Austin Peay ... Assisted on two tackles at Pittsburgh ... Had four tackles, including a sack for an 8-yard loss against Cincinnati ... Was in on four tackles, including 1.5 for a total loss of 6 yards at North Carolina ... Made five tackles at Clemson ... Made four tackles including one for a 6-yard loss against Florida State ... Had five tackles and three hurries at Boston College ... Helped on two tackles, including one for a 4-yard loss against Virginia ... Delivered a sack for a 6-yard loss as part of his four tackles in the win over Rutgers in the Russell Athletic Bowl ... Earned the Don Williams TEAM UNITED Award as the defensive player who put the team first during spring workouts.

**2011:** Started all 14 games at defensive tackle ... Played over 760 snaps on defense and 47 on special teams ... Had 51 tackles, including five tackles for loss and three sacks, along with 12 quarterback hurries ... Also had a break-up, recovered a fumble and forced a fumble on the season ... Had five tackles, including a team-high four solo and a forced fumble against Appalachian State ... Had three tackles, three QB hurries and a sack for eight lost yards at ECU ... Picked up four tackles, a tackle for loss and three QB hurries in the win over Arkansas State ... Recorded two assisted tackles at Marshall ... Recorded a sack for nine lost yards and two solo tackles against Clemson ... Was in on a TFL and four total stops in the win over Miami ... Registered three solo stops and two hurries at Wake Forest ... Had a sack and three total tackles along with a hurry against BC ... Picked up two tackles at Duke ... Had a big game at Georgia Tech, tallying nine tackles ... Recovered a key fumble in the first quarter against UNC and finished with six tackles ... Posted five stops, all solo, a break-up and a hurry at Virginia ... Tallied two tackles and two QB hurries in the ACC Championship Game against Clemson.

**2010:** Picked up playing time in 13 games ... Had nine tackles, including 1.5 sacks, and a pair of QB hurries ... Saw his first collegiate action with seven plays against Boise State ... Played 25 downs in the ECU game and posted a sack and two tackles ... Worked 19 snaps against BC ... Had a tackle and two QB hurries during 14 plays at NC State ... Got 19 snaps on defense against Central Michigan ... Picked up a tackle against Wake Forest ... Was in on 16 plays in the Duke game with a tackle ... Played briefly against Georgia Tech ... Picked up a tackle in the UNC game ... Recovered a fumble on his first play against Miami and made two tackles ... Shared a sack against Virginia ... His 485-pound front squat was tops among defensive linemen during offseason testing ... Collected two sacks during the first scrimmage of the spring ... Had a sack and a TFL in the final scrimmage ... Added a tackle and a quarterback hurry during the Maroon-White game ... Earned the Paul Torgersen Award as the top defensive newcomer of the spring.

**Sacks** 1.5- 7

3.0-19

3.5-19


8.0-45

**High School:** Named to PrepStar's All-Atlantic Region Team as a defensive lineman for Coach Loren Johnson at Highland Springs High ... Was in on 59 tackles as a senior, including 13 for loss ... Had nine sacks, 13 quarterback hurries, forced three fumbles

DERRICK HOPKINS									
Tackles	G	UT	ΑT	Tot.	Loss				
2010	13	6	3	9	1.5- 7				
2011	14	26	25	51	5.0- 26				
2012	13	16	35	51	10.0- 39				

48

63 111 16.5-72



and recovered three fumbles ... Also had an interception and scored a defensive touchdown to earn Capital District Defensive Player of the Year honors ... Earned first-team all-Metro honors as a sophomore, totaling 49 tackles, including eight tackles for loss ... Was again an all-Metro selection

his junior season, totaling 12 tackles for loss, including five sacks ... Had two interceptions as a junior ... Rated the No. 12 prospect in Virginia by The Roanoke Times ... Ranked the No. 53 defensive tackle in the country and the No. 17 player in the state by Scout.com ... Ranked the No. 27 player in the state by Rivals ... Listed as the No. 105 defensive tackle in the country by ESPN/ Scouts Inc. ... Ranked as the No. 21 player on the Virginia 37 by SuperPrep ... A member of the SuperPrep Mid-Atlantic Team ... Named first-team AAA all-state as a defensive lineman by the VHSCA and second-team all-state

as an offensive guard ... A threetime all-Metro selection by The Richmond Times-Dispatch.

Personal: Derrick A.
Hopkins ... Born 12/16/91
... Son of Gary and Jackie
Hopkins ... Brother of
former Hokie Antoine
Hopkins ... Majoring
in apparel, housing
and resource
management with
a concentration in
consumer studies.

**Derrick Hopkins** 

Career

27 A.J. HUGHES



PUNTER • 6-1 • 190 • SO.
TERRE HAUTE, IND. • TERRE HAUTE NORTH VIGO H.S.

2012: Played in all 13 games, serving as Tech's punter for the entire year ... Earned USA Today and ESPN.com all-bowl team honors ... Averaged 40.6 yards on 76 punts for the year ... Had a long of 53 yards with 22 inside the 20-yard line and 15 punts of 50 yards or longer ... Punted six times for a 36.2-yard average and one touchback in the opener against Georgia Tech ... Averaged 44.0 yards on five punts against Austin Peay ... Punted four times for a 40.8-yard average, placing two inside the 20 against Pittsburgh ... Punted six times for a 39.2-yard average against Bowling Green ... Had a 45.9-yard average with a touchback on seven punts against Cincinnati ... Landed one punt inside the 20, averaging 40.5 yards on four punts against Duke ... Punted five times, landing two inside the 20 at Miami ... Averaged 44.5 yards on six punts, landing three inside the 20 against Florida State ... Punted seven times, placing two inside the 20 at Boston College, also making a tackle ... Averaged 39.9 yards on nine punts, landing three inside the 20 against Virginia, adding one tackle. ... Made a tackle and put four punts inside the 20, averaging 42.2 yards on 11 punts in the win over Rutgers in the Russell Athletic Bowl ... Averaged 42.8 yards on nine punts with a long of 53 yards during spring scrimmages ... Punted six times for a 41.0 average in the spring game with a long of 50 yards.

**High School:** Lettered three times for Coach Chris Barrett at Terre Haute North Vigo High ... An AP all-state selection his senior year ... A Wabash Valley Coaches Association All-Star team member ... Ranked the No. 11 punter in the nation by Kohls Kicking ... Had a 74-yard punt his senior season and placed 50 percent of his punts inside the 20-yard line ... Played at the same high school as starting New York Giants punter Steve Weatherford, who was part of the Super Bowl Championship squad ... A multiple-time state qualifier in the pole vault on the indoor and outdoor track & field squad.

**Personal:** Joseph Andrew Hughes ... Goes by "A.J." ... Born 12/7/93 in Jasper, IN ... Son of Reed and Lynn Hughes ... Majoring in business.

Punts G No. Yds. Avg. Long I20 2012 13 79 3,204 40.6 57 22



21 MARK IRICK

WIDE RECEIVER • 6-3 • 197 • R-FR. ST. MATTHEWS, S.C. • CALHOUN COUNTY H.S.

**2012:** Worked at wide receiver while redshirting ... Recorded a 210-pound bench press, a 275-pound front squat and a 235-pound push jerk in fall scout team testing ... Hauled in a 14-yard touchdown pass during the team's final spring scrimmage ... Added two catches for 27 yards in the spring game.

**High School:** A member of the PrepStar All-Atlantic Region squad for Coach Walt Wilson at Calhoun County High ... A first-team All-Division I-A

all-state selection as a receiver his senior season ... Caught 38 passes for 880 yards and 10 touchdowns as a junior ... The Times and Democrat Elite 11 selection as a junior ... A third-team all-area choice as a junior ... Ranked as the No. 23 player in the state of South Carolina by SuperPrep ... Listed as the No. 24 prospect in South Carolina by Rivals ... Ranked as the No. 74 wide receiver in the country, the No. 249 player in his region and the No. 23 player in the state by ESPN Recruiting Nation ... Listed as the No. 159 wide receiver in the country by Scout ... Ranked as the No. 138 wide receiver in the country and the No. 23 player in his state by 247Sports ... Rated as the No. 24 player in the state of South Carolina by The Charlotte Observer after his senior year.

**Personal:** Mark Anthony Irick ... Born 7/15/93 in Orangeburg, SC ... Son of Mark and Millie Irick ... Has a younger sister ... Enrolled in university studies.



CORNERBACK • 5-9 • 177 • R-JR.
TYRONE, GA. • WOODWARD ACADEMY

**2012:** Saw action in one game, playing on special teams against Austin Peay ... Dressed for several games ... Led the secondary with a 425-pound front squat on the way to Iron Hokie honors in off-season ... Broke up a pass and had a tackle for loss during the second spring scrimmage ... Led the Orange team with five tackles in the spring game.

**2011:** Provided extra depth in the secondary ... Did not dress for any games, but continued to work with the scout team ... His 415-pound front squat was the second-best among the defensive backs during spring testing ... Had a pair of tackles twice in Tech's four spring scrimmages.

**2010:** Joined the team as a walk-on ... Redshirted during the fall while working at field corner ... Posted a 350-pound front squat during off-season testing ... Moved to free safety for the start of spring practice ... Moved back to corner for the last eight practices ... Was in on six tackles during the last major scrimmage of the spring.

**High School:** Was a defensive back for Coach Mark Miller at Woodward Academy ... Was in on 77 tackles as a senior ... Also had an interception and a pair of fumble recoveries ... Earned first-team all-region honors in 2009 ... Was a high school All-American in lacrosse and had his high school jersey retired.

**Personal:** Carl William Jackson, Jr. ... Born 2/18/92 in Atlanta, GA ... Son of Carl and Roxie Jackson ... Majoring in biological systems engineering.





**2012:** Worked at tight end while taking a redshirt year ... Recorded a 370-pound bench press, a 350-pound front squat and a 320-pound push jerk to earn Hokie level honors in fall scout team testing ... Upped his bench to 375 and his jerk to 335 during the off-season ... Had a 7-yard reception in the first spring scrimmage.

hokiesports.com

**High School:** Selected to play for USA Football's 2012 Junior National Team, which competed in the sport's junior world championship in the summer of 2012 ... A National Underclassmen Combine East Regional honorable mention All-America selection for Coach Burt Torrence at Northside High ... A member of the PrepStar All-Atlantic Region squad ... A first-team Group AA all-state selection at tight end by the Virginia High School Coaches Association ... A second-team Group AA all-state selection at tight end by VirginiaPreps ... A first-team All-Timesland selection by The Roanoke Times as a tight end ... A first-team All-Region III pick for his 11-1 team ... Caught 22 passes for 360 yards, including a game-winning touchdown late in the fourth quarter against Hidden Valley ... Also started at defensive end ... Hauled in 18 passes for 343 yards and four touchdowns his junior season ... Also had 14 tackles for a loss and 5.5 sacks his junior year ... A first-team All-Group AA tight end his junior season by The Associated Press and the Virginia High School Coaches Association ... Listed as the No. 17 prospect in Virginia by Rivals ... Rated the No. 22 prospect in Virginia by The Roanoke Times ... Ranked as the No. 20 player in the state of Virginia by SuperPrep ... Ranked as the No. 21 tight end in the country and the No. 25 player in his state by 247Sports ... Listed as the No. 42 tight end in the country by Scout ... Ranked as the No. 32 tight end in the country, the No. 86 player in his region and the No. 18 player in the state by ESPN Recruiting Nation.

**Personal:** Dakota Cole Jackson ... Born 10/5/93 in Roanoke, VA ... Son of Rodger and Gayle Jackson ... Enrolled in university studies.





ROVER • 5-11 • 194 • JR.

TANNERSVILLE, PA. • EAST STROUDSBURG SOUTH H.S.

2012: Started all 13 games ... Played almost 900 snaps on defense and 55 special teams plays ... Was second on the team with 83 tackles ... Had 4.5 tackles for loss, a forced fumble and four pass break-ups ... Also averaged 13.9 yards per punt return, ninth-best in the nation ... Made nine tackles in his first career start against Georgia Tech ... Totaled six tackles, including 1.5 for loss, while also returning two punts for 53 yards against Austin Peay ... Earned ACC Specialist of the Week honors after scoring a touchdown on a 94-yard punt return at Pittsburgh ... Made six tackles and broke up a pass, while also returning two punts against Bowling Green ... Had seven tackles, including one for loss against Cincinnati ... Made nine tackles at North Carolina ... Broke up a pass and made eight tackles against Duke ... Had nine tackles, including one for loss at Clemson ... Made five tackles at Miami and three against Florida State, while also contributing on special teams ... Recorded six tackles in the win at Boston College, also returning three punts for 32 yards ... Broke up a pass and had four tackles against Virginia ... Made six tackles and broke up a pass in the win over Rutgers in the Russell Athletic Bowl ... A Super Iron Hokie during off-season testing ... Shared a sack in the first spring scrimmage ... Returned two punts for 45 yards during the final scrimmage ... Won the Frank O. Moseley Award as the defensive player who showed the most hustle during the off-season and spring workouts.

**2011:** Played in all 14 games ... Played 25 snaps on defense and 139 on special teams ... One of seven true freshmen to see action ... Had two tackles in his collegiate debut against Appalachian State ... Was in on eight special teams plays at ECU ... Worked nine plays on special teams in the win over Arkansas State ... Credited with an assisted tackle on special teams and returned a punt 9 yards in the win at Marshall ... Assisted on a special teams tackle and returned a punt three yards against Clemson ... Worked nine special teams plays in the win over Miami ... Picked up a tackle while seeing action on defense and special teams at Wake Forest ... Saw brief time at corner and worked 14 special teams plays against BC ... Added six plays on special teams at Duke and nine more at Georgia Tech and UNC



... Contributed for 14 total plays, including three at corner at Virginia ... Notched two solo stops in the ACC Championship Game against Clemson on 11 snaps ... Moved to safety during the spring and played both spots ... Returned a punt 88 yards for a touchdown during one spring scrimmage ... Intercepted a pass in another.

High School: An All-America selection by SuperPrep and PrepStar ... A unanimous selection for Mountain Valley Conference Most Valuable Player as a senior ... Had 36 tackles and four interceptions his senior season and also ran for 1,200 yards and 11 touchdowns ... Earned first-team All-MVC honors at running back and defensive back his final year ... Selected to play in the prestigious Big 33 Football Classic ... A preseason All-American by SuperPrep and PrepStar ... A first-team All-MVC selection at defensive back as a junior ... Recorded 43 tackles, 16 pass break-ups, four interceptions and two forced fumbles that season ... Ranked as the No. 6 player in the state on the Pennsylvania 32 and the No. 12 defensive back in the country by SuperPrep ... Listed as the No. 175 player in the country, the No. 18 cornerback in the nation and the No. 5 player in the state of Pennsylvania by Rivals ... Listed as the No. 17 cornerback in the country by Scout ... Rated the No. 25 cornerback in the country by Tom Lemming on MaxPreps ... Ranked as the No. 38 cornerback in the country by ESPN.com/Scouts, Inc. ... Rated the No. 19 defensive back in the country and the No. 6 player in Pennsylvania in SuperPrep's preseason edition.

**Personal:** Kyshoen F. Jarrett ... Born 5/4/93 ... Son of Vinise Capers ... Majoring in human development with a concentration in human services.

Tackles	G	UT	ΑT	Tot.	Lo	ss	Sacks	PBU
2011	14	4	3	7	0-	0	0-0	0
2012	13	58	25	83	4.5	9	0-0	4
Career	27	62	28	90	4.5	9	0-0	4
Punt Retu	rn G	No.	Yds.	Avg.	TD	LG		
2011	14	2	12	6.0	0	9		
2012	13	18	250	13.9	1	94		
Career	27	20	262	13.1	1	94		



CONNOR JESSOP

QUARTERBACK • 6-3 • 204 • R-FR. ASHBURN, VA. • BROAD RUN H.S.

**2012:** Worked at quarterback with the scout team while taking a redshirt year ... Recorded a 280-pound bench press, a 295-pound front squat and a 255-pound push jerk in team testing ... Was 4 of 7 passing for 25 yards during the spring game.

High School: Started for three seasons for Coach Matt Griffis at Broad Run High ... Finished career with 49 touchdown passes and just five interceptions ... As a senior, the school's first at the Virginia AAA classification, passed for 1,888 yards and 16 touchdowns with five interceptions ... Also rushed for 296 yards and five scores ... Earned first-team All-Met honors from The Washington Post ... Was a unanimous first-team all-district selection at quarterback and player of the year ... Was also second-team all-district as a punter ... Suffered a broken collarbone in the second game of his junior season, but returned to play the final three games and finished with 1,012 yards, 12 touchdowns and two interceptions ... As a sophomore, passed for 1,336 yards with 21 touchdowns and just two interceptions to help lead Broad Run to an undefeated season and a Virginia Group AA, Division 4 state title ... Was second-team all-state that year as a punter and secondteam all-region as a quarterback ... Also lettered three times in baseball, earning first-team all-district and second-team all-region honors as a junior ... Played basketball one year.

**Personal:** Connor Blair Jessop ... Born 12/27/93 in Reston, VA ... Son of Kyle and Rhonda Jessop ... Both parents went to Virginia Tech ... Has two siblings ... Majoring in business.



AUSTIN JONES

WIDE RECEIVER • 6-2 • 176 • R-FR.
MASON, OHIO • CINCINNATI HILLS CHRISTIAN ACAD.

**2012:** Worked at wide receiver while taking a redshirt year ... Suffered a broken wrist early on in the season, which held him out of fall scout team testing and limited him in the off-season and spring ... Was scheduled to undergo surgery after spring practice.

**High School:** Lettered twice for Coach Eric Taylor at Cincinnati Hills Christian Academy ... Named all-state, all-league and all-city ... Was captain of his team.

**Personal:** Austin Samuel Jones ... Born 2/20/94 in Columbus, OH ... Son of Robert and Cleo Jones ... Majoring in maketing management.

## GREG JONES

FREE SAFETY • 6-2 • 201 • R-FR.
LORTON, VA. • LAKE BRADDOCK H.S.

**2012:** Dressed early on, but ended up taking a redshirt ... Recorded a 350-pound bench press, a 320-pound front squat and a 260-pound clean to earn Iron Hokie honors during the off-season ... Was sidelined by a shoulder injury early in spring practices.

**High School:** Lettered twice for Coach Jim Poythress at Lake Braddock High ... A two-year starter who earned all-region honors his senior year ... Had eight interceptions ... Also played basketball, earning all-district honors.

**Personal:** Gregory Scott Jones ... Born 10/12/93 in Petersburg, VA ... Son of Karen and Scott Jones ... Grandfather played basketball at Virginia State University ... Has two sisters ... Majoring in business.



**2012:** Worked at defensive end while taking a redshirt year ... Recorded a 320-pound bench press, a 395-pound low box squat and a 250-pound push jerk during testing ... Opened spring drills working at end, then moved inside to tackle for the last nine practices ... Contributed two tackles, including a sack during the spring game.

**High School:** A PrepStar All-American for Coach Ron Gartrell at Stephenson High ... A member of the Super 11 squad by The Atlanta Journal-Constitution ... A member of the All-Met team as a defensive lineman by The Atlanta Journal-Constitution ... Tallied 115 tackles, including 22 for a loss, and 14.5 sacks his senior season ... A first-team Class AAAAA selection his junior and senior seasons as a defensive lineman ... Recorded 90 tackles, including 20 for a loss, and 13 sacks as a junior ... Ranked as the No. 19 weakside defensive end in the country and the No. 25 player in his state by 247Sports ... Listed as the No. 23 weakside defensive end in the country and the No. 26 prospect in Georgia by Rivals ... Ranked as the No. 41 player in the state of Georgia by SuperPrep ... Listed as the No. 60 defensive end in the country, by Scout ... Ranked as the No. 63 defensive end in the country, the No. 259 player in his region and the No. 60 player in the state by ESPN Recruiting Nation ... Ranked as the No. 131 overall prospect in the country and the No. 24 defensive end in the country by Tom Lemming on MaxPreps.

**Personal:** Jarontay D. Jones ... Born 3/31/94 in Flint, MI ... Son of Ivan Dawson and Sherry Daniels ... Has an older brother and an older sister, as well as a younger brother and sister ... Majoring in economics.

## **CODY JOURNELL**



PLACE-KICKER • 6-0 • 181 • R-SR. RIPPLEMEAD, VA. • GILES H.S.

2012: Played in all 13 games ... Earned honorable mention All-America honors from SI.com ... Was Tech's primary place-kicker, but also kicked off late in the season ... Was 20-for-25 on the year on field goals and 34-for-36 on PATs ... Made game-winning kicks against Georgia Tech and Rutgers in overtime, as well as against Virginia as time expired ... Made a 41-yard field goal as time expired to force overtime in the season opener against Georgia Tech, only to later make a 17-yarder in overtime for the victory ... Was named ACC Specialist of the Week for his late heroics against the Yellow Jackets ... Made a 32-yard field goal at Pittsburgh ... Made a 35-yard field goal and hit on 4-of-5 PATs against Bowling Green ... Made three PATs, while adding a 24-yard field goal against Cincinnati ... Went 2-for-2 on PATs, also hitting 40- and 35-yard field goals at North Carolina ... Put 41- and 37-yard field goals through the uprights, while also going 5-for-5 on PATs against Duke ... Made a 40-yard field goal and both extra point attempts at Clemson ... Made 2-of-3 field goal attempts, from 22 and 20 yards, at Miami ... Attempted three field goals and made two, from 35 and 21 yards, also making both attempted PATs against Florida State ... Made all three field goal attempts including a 41- and 42-yarder, also making all three PAT attempts at Boston College ... Made a 29-yard field goal as time expired to lift the Hokies past Virginia, also handled kickoff duties in the game, kicking off three times for a 53.3 yard average ... Put a 22-yard field goal through the uprights to defeat Rutgers in the Russell Athletic Bowl in overtime, also adding two tackles in the game on kickoff coverage ... Was 4-for-7 on field goals during spring scrimmages with a long of 55 yards ... Did not attempt a field goal in the spring game but connected on his only extra point attempt.

**2011:** An honorable mention All-ACC selection at place-kicker ... Has played in 12 games, attempting 61 kicks ... Has made 14 of 17 field goals (82.4 percent) and 43 of 44 extra points on the season ... Has a season-long field of 42 yards and has totaled 85 points ... Has made a field goal in every game he's played in this season ... Connected on his first collegiate field goal attempt from 28 yards against Appalachian State ... Made 9-of-9 extra point attempts for 12 total points ... Made one of two field goals at ECU, connecting from 30 yards ... Also was 2-for-2 on PATs ... Hit a 31-yard field goal and missed from 40 yards out in the win over Arkansas State

... Made 3 of 3 extra points ... Made a 41-yarder at Marshall, but missed from 37 ... Also hit on 3 of 4 PATs ... Hit a 24-yard second quarter field goal on his lone kick against Clemson ... Made a 28-yard field goal in the third quarter in the win over Miami, while connecting on all five PATs ... Connected on five more extra points at Wake Forest and booted a 24yard field goal in the fourth quarter ... Was 3 of 3 on field goals against BC, hitting from 26, 36 and 24 yards ... Also made three PATs for 12 total points ... Missed the Duke game due to a quadriceps injury ... Returned for the Georgia Tech game and made a 23-yard field goal in the fourth quarter ... Was a perfect 5 of 5 on extra points ... Made all three extra points and a 22-yard field goal against UNC ... Booted a 40-yard field goal and five extra points at Virginia ... Connected on a 42-yard field goal to end the first half in the ACC Championship Game against Clemson and made his lone

**2010:** Joined in the kicking competition during the fall ... Dressed for the Orange Bowl but did not see action ... Connected on four of his five field goal attempts in the third scrimmage of the spring ... Was 6-for-9 overall in scrimmages ... Booted a 26-yard field goal during the Maroon-White game.

**2009:** Competed for the kicking job during the preseason ... Ended up taking a redshirt year ... Was 1-for-2 on field goal attempts during spring scrimmages ... Hit a 22-yarder and missed from 32-yards out ... Handled three kickoffs during the spring Maroon-White game.

**High School:** A multi-talented player for Coach Steve Ragsdale ... Listed as the No. 3 kicker nationally by ESPN/Scouts, Inc. ... Listed as the No. 7 kicking prospect in the nation by Scout.com ... Ranked the No. 13 kicking prospect in the nation by Rivals ... Ranked the No. 48 player in the state of Virginia by SuperPrep ... Rated the No. 50 prospect in Virginia by The Roanoke Times ... A PrepStar All-American ... A member of SuperPrep's Mid-Atlantic Team ... Named to PrepStar's All-Atlantic Region Team as a kicker ... Booted six field goals as a senior, including three of at least 42 yards ... Also was a running back and rushed for 1,060 yards and 13 touchdowns, and he returned a kickoff for a touchdown ... A first-team All-Timesland selection by The Roanoke Times ... Kicked 10 field goals his junior season, including a long of 54 yards ... A first-team All-Group A selection by The Associated Press as a junior.

**Personal:** Cody James Journell ... Born 6/13/91 ... Son of Jim and Debbie Journell ... Graduated with a degree in marketing management ... Working on a second degree in finance.



PUNTER • 6-2 • 199 • R-JR.
CHAPEL HILL, N.C. • EAST CHAPEL HILL H.S.

**2012:** Dressed for a few games but didn't see any action ... Eventually had surgery for a sports hernia and missed the rest of the season ... Returned to punt twice in the spring game, averaging 45 yards on two kicks with a long of 46 yards.

**2011:** Was in the middle of the competition for the punting job, but did not dress for any games ... Continued to work hard in practice ... Averaged 38.3 yards on six punts during spring scrimmages ... Had a long kick of 61 yards.

**2010:** Joined the team as a walk-on ... Dressed for some games as the backup punter but did not see action and took a redshirt year ... Added some weight during the off-season program ... Improved on all four major lifts ... Had a 52-yard punt in the third scrimmage of the spring ... Averaged 27 yards on three punts in scrimmage four and 38.7 on three kicks during the final scrimmage ... Punted twice during the Maroon-White game for a 43.5-yard average.

High School: Was a punter and quarterback for Coach Darian Harris at East Chapel Hill High ... Earned all-conference honors his last two seasons ... Had over 300 punts during his career with only three blocked ... Posted six punts over 50 yards as a junior ... Won the North Carolina/South Carolina Punt, Pass and Kick championship age 15.

**Personal:** Ethan James Keyserling 1/6/92 in Chapel Hill, NC ... Son of Tom Keyserling and Alice Ammerman ... Majoring in marketing.

Cody Journell

extra point.



30 DEMITRI KNOWLES



WIDE RECEIVER • 6-1 • 177 • R-SO.
FREEPORT, BAHAMAS • LIBERTY CHRISTIAN (VA) ACADEMY

2012: Played in all 13 games, making three starts ... Totaled over 410 plays, including 352 on offense and 62 on special teams ... Caught 19 passes for 240 yards and a touchdown ... Averaged 28.3 yards per kickoff return, 12th-best in the country ... Was in on just three offensive plays in the season opener against Georgia Tech, but hauled in a 42-yard pass to score his first career touchdown and put the Hokies ahead inside 8 minutes to go in the OT thriller ... Ran the ball twice for a total of 21 yards against Austin Peay ... Returned three kicks for 77 yards against Cincinnati ... Scored a touchdown on a 93-yard kickoff return, also catching six passes for 83 yards at North Carolina ... Was in on kickoff return against Duke and at Clemson ... Returned four kickoffs for 145 yards, with a 57-yard long at Miami ... Caught two passes for 43 yards against Florida State ... Returned three kickoffs for 108 yards, including a 75-yard long in his first career start at Boston College ... Caught four passes for 33 yards against Virginia ... Made the start at receiver in the overtime win over Rutgers in the Russell Athletic Bowl ... Grabbed a 63-yard pass during the team's first spring scrimmage ... Hauled in two passes for 64 yards and a touchdown in the second scrimmage ... Added a 16-yard TD catch in the final scrimmage ... Caught two passes for 41 yards during the spring game.

**2011:** Dressed for several games but didn't play, preserving a redshirt year ... Turned in a 40-inch vertical jump and a team-best 4.28 clocking in the 40 during off-season strength and conditioning tests ... Caught five passes for 104 yards and two touchdowns during spring scrimmages ... Also blocked a punt and scored a TD on a reverse.

**High School:** A speedy player for Coach Frank Rocco at Lynchburg Christian Academy in Lynchburg, VA ... Ranked the No. 27 player in Virginia by The Roanoke Times ... Ranked as the No. 33 player in the state on the Virginia 43 by SuperPrep ... Grew up in The Bahamas ... Was named second-team all-state in Division I of the Virginia Independent Schools Athletic Association ... Had 25 receptions for 338 yards and six touchdowns ... Also



a track star who was a VIS state champion in the 100m ... Rated the No. 1 sprinter in the Mid-Atlantic by MileStat ... Listed as the No. 183 wide receiver in the country by Scout.

**Personal:** Demitri Amahad Knowles ... Born 10/9/92 in The Bahamas ... Son of Keith and Jackie Knowles ... Majoring in apparel, housing and resource management with a concentration in consumer studies.

Receiving	G	No.	Yds.	Avg.	TD	LG
2012	13	19	240	12.6	1	42
Punt Returi		N.	Vda	A	TD	
Punt Returi	ıG	NO.	tas.	Avg.	טו	LG
2012	13	21	595	28.5	1	94



**2012:** Played in two games as the back-up quarterback ... Completed three passes for 20 yards while in on 13 plays against Austin Peay ... Completed a 6-yard pass on 11 offensive snaps against Bowling Green ... Connected on 11-of-15 passes for 127 yards during the team's first spring scrimmage ... Threw a TD pass and an interception while completing 5-of-9 attempts in the second scrimmage ... Was 6-for-13 for 80 yards in the final scrimmage ... Tossed a 30-yard scoring pass in the spring game, going 3-for-8 for 60 yards.

**2011:** Served as the backup quarterback to Logan Thomas ... Played in three games, totaling 36 offensive snaps ... Tossed two touchdowns in his collegiate debut against Appalachian State ... Threw for 113 yards on 5 of 9 passing ... Saw action on three offensive snaps in the win at Marshall ... Was 3-of-4 passing for 40 yards at Virginia.

**2010:** Worked on the scout team while redshirting during the fall ... Improved on three of his four major lifts during off-season work ... Was 6-for-11 passing for 34 yards in the first full scrimmage of the spring ... Hit on 5 of 9 passes for 132 yards and a touchdown in the fourth scrimmage ... Connected on a 70-yard TD pass to Marcus Davis ... Completed a 17-yard TD pass to E.L. Smiling in the back corner of the end zone with two seconds remaining in the final spring scrimmage ... Had 73 yards on 6 of 8 passing during that workout ... Was 3-for-6 passing for 34 yards in the Maroon-White game.

**High School:** Named to PrepStar's All-Southeast Region Team as a quarterback for Coach Andre Thaddies at Atlantic High ... Rated as the No. 28 dual-threat quarterback in the country by Rivals ... Listed as the No. 55 quarterback in the country by ESPN/Scouts Inc. ... Ranked the No. 79 quarterback in the country by Scout.com ... Rushed for 218 yards and four scores and threw for 2,255 yards with 25 touchdowns as a senior ... Named first-team All-Palm Beach County for the Class 6A Offense ... Named to The Palm Beach Post's all-area second team ... Threw for 2,355 yards and 21 touchdowns as a junior to earn honorable mention all-area by The Palm Beach Post.

**Personal:** Mark Leal ... Born 1/4/92 ... Son of Orton and Jessica Trent ... Majoring in sociology.

Passing	G	Att-	Comp	Pct.	Yds.	TD	Int
2011	3	13-	9	69.2	153	2	0
2012	2	6-	4	66.7	26	0	0
Career	5	19	13	68.4	179	2	0
Rushing	G	No.	Yds.	Avg.	TD	LG	
Rushing 2011	<b>G</b> 3	<b>No.</b>	<b>Yds.</b> 5	<b>Avg.</b> 5.0	<b>TD</b> 0	<b>LG</b> 5	
•	_			_			





DEFENSIVE TACKLE • 6-1 • 295 • JR. DELRAY BEACH, FLA. • ATLANTIC H.S.

2012: Played in all 13 games, making nine starts ... Totaled 464 plays on the year, including 461 defensive snaps and three special teams plays ... Recorded 35 tackles, including 6.5 for loss and 4.0 sacks ... Recovered a fumble ... Was in on 42 defensive snaps and made five tackles in the opener against Georgia Tech ... Saw action on 33 offensive snaps against Austin Peay ... Credited with two quarterback hurries and three tackles at Pittsburgh ... Had a hurry and three tackles against Bowling Green ... Sacked the quarterback twice for a 14-yard total loss against Duke ... Made it backto-back games with a pair of sacks, this time totaling 16 yards in losses, as part of his five tackles at Clemson ... Had a QB hurry at Miami ... Made two tackles against Florida State ... Made two tackles and added two hurries at Boston College ... Recorded two hurries against Virginia ... Had seven tackles and a hurry in the win over Rutgers in the Russell Athletic Bowl ... Improved his bench press to 400 pounds during the off-season, earning Iron Hokie recognition ... Collected three tackles for loss during the Hokies' spring scrimmage ... Shared the Coaches Award for the defensive player who had an exceptional spring with safety Detrick Bonner.

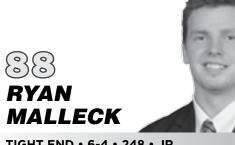
2011: Played in 13 games, starting seven at defensive tackle ... Played nearly 350 snaps on defense and three on special teams ... Had 19 tackles, including two tackles for loss and a sack, along with six hurries and a forced fumble on the season ... One of seven true freshmen to see action ... Had two assisted tackles against Appalachian State ... Saw action on 12 defensive snaps at ECU and was credited with a quarterback hurry ... Posted a solo tackle in the win over Arkansas State ... Assisted on two tackles on 16 defensive snaps at Marshall ... Picked up five plays on the D-line against Clemson, while also working on special teams ... Worked seven plays at defensive tackle in the win over Miami ... Made first career start and had a tackle for loss during 21 snaps at Wake Forest ... Posted two solo stops against BC ... Started at Duke and forced his first career fumble, while picking up four tackles ... Did not see action at Georgia Tech, but started against UNC and made a tackle in 58 snaps ... Started at Virginia and had two tackles, a sack and three hurries .... Tallied another start in the ACC Championship Game against Clemson and made two solo stops to along with a hurry ... Had two tackles in the Sugar Bowl against Michigan ... Was given the George Preas Award, given to the defensive MVP of spring practice.



**High School:** Played for Coach Chris Bean at Atlantic High ... Rated as the No. 130 defensive tackle in the country by ESPN.com/Scouts, Inc. ... Ranked the No. 32 player in the area by The Palm Beach Post ... Recorded 78 tackles and 13 sacks his senior year ... Named a Class 6A-5A-3A football second-team All-Palm Beach County selection by The Sun-Sentinel ... Named first-team all-area as a defensive lineman by The Palm Beach Post.

**Personal:** Luther Maddy ... Born 1/18/93 ... Son of Jumelle and Muraline Maddy ... Majoring in apparel, housing and resource management with a concentration in residential property management.

Tackles	G	UT	ΑT	Tot.	Loss	Sacks
2011	13	10	9	19	2- 5	1- 1
2012	13	15	20	35	6.5-37	4-30



TIGHT END • 6-4 • 248 • JR.
POINT PLEASANT, N.J. • POINT PLEASANT BOROUGH H.S.

**2012:** Played in all 13 games, making seven starts ... Played 576 plays, including 435 snaps at tight end and 141 special teams plays ... Caught 17 passes for 174 yards ... Made his first career start at tight end in the opener against Georgia Tech ... Caught a 25-yard pass against Austin Peay ... Caught two passes for 6 yards against Cincinnati ... Made two catches for 26 yards at North Carolina ... Hauled in a 30-yard pass on 40 offensive snaps against Duke ... Saw action on 63 plays at Clemson ... Caught four passes for 58 yards at Miami ... Was in on 47 offensive snaps, while also contributing on special teams against Florida State ... Caught two passes for 16 yards while in on 42 offensive snaps at Boston College ... Caught a 5-yard pass and saw action on special teams against Virginia ... Started at tight end in the win over Rutgers in the Russell Athletic Bowl ... Earned the Coaches Award for the offensive player who had an exceptional spring ... Had three catches for 45 yards in the spring game, including a 30-yard touchdown grab.

**2011:** Played in all 14 games, mostly on special teams ... Played 40 snaps on offense and 117 on special teams ... One of seven true freshmen to see action ... Saw action on 21 offensive snaps against Appalachian State ... Saw action on three special teams plays at ECU ... Was in on three offensive plays and three plays on special teams in the win over Arkansas State ... Worked 15 total plays, including 12 on special teams at Marshall ... Saw action for 14 plays on special teams against Clemson and eight more in the win over Miami ... Played briefly on offense at Wake Forest, while seeing action on 11 special teams plays ... Worked 16 total plays, including five at tight end against BC ... Picked up six plays on coverage at Duke and seven more at Georgia Tech ... Added eight plays on special teams against UNC and Virginia ... Also worked five plays at tight end at UVa ... Tallied 17 plays on special teams in the ACC Championship Game against Clemson.

**High School:** An All-Northeast Region selection for Coach Sean Henry by PrepStar ... Ranked as the No. 16 player in the state on the New Jersey 35 by SuperPrep ... Ranked as the No. 22 player in the state of New Jersey by Rivals ... Rated as the No. 40 tight end in the country by ESPN.com/Scouts, Inc. ... Listed as the No. 48 tight end in the country by Scout ... Rated the No. 27 player in New Jersey in SuperPrep's preseason edition ... Selected to play in the Chesapeake Bowl ... Caught 36 passes for 652 yards and seven touchdowns as a senior ... Also had 63 tackles, including four sacks, 18 PBUs and three interceptions ... As a junior, caught 23 passes for 500 yards and three touchdowns and had four interceptions on defense, one of which he returned for a touchdown.

**Personal:** Ryan John Malleck ... Born 7/22/93 in Teaneck, NJ ... Son of Stephen and Karen Malleck ... Majoring in management.

Reveiving	G	No.	Yds.	Avg.	TD	LG
2012	13	17	174	10.2	0	30

**CHRIS MANGUS** 

TAILBACK • 5-11 • 188 • R-FR. RALEIGH, N.C. • BROUGHTON H.S.

2012: Worked at tailback while taking a redshirt year ... Recorded a 290-pound bench press, a 370-pound front squat and a 285-pound clean in off-season testing ... Was slowed by a sprained left knee during spring drills.

High School: A member of the PrepStar All-Atlantic Region squad for Coach Chris Martin at Broughton High ... Rushed for 1,658 yards and 28 touchdowns his senior season ... Averaged 150.7 yards rushing per game as a senior ... Rushed for 1,312 yards and 13 touchdowns as a junior ... As a junior, was the CAP Eight Conference Offensive Player of the Year and earned first-team all-conference honors ... Had 1,184 yards rushing and 13 touchdowns his sophomore season ... Ranked the No. 25 wingback in the country by Tom Lemming on MaxPreps ... Listed as the No. 30 running back in the country and the No. 21 prospect in North Carolina by Rivals ... Ranked as the No. 32 running back in the country and the No. 20 player in his state by 247Sports ... Ranked as the No. 34 player in the state of North Carolina by SuperPrep ... Listed as the No. 46 running back in the country by Scout ... Ranked as the No. 47 running back in the country, the No. 456 player in his region and the No. 44 player in the state by ESPN Recruiting Nation ... Rated the No. 18 player in the state of North Carolina by The Charlotte Observer following his senior season ... Participated in track, competing in many of the sprints.

Personal: Christopher Jamal Mangus ... Born 12/2/93 in Raleigh, NC ... Son of Andrea Mangus ... Enrolled in university studies.

DONALDVEN MANNING **CORNERBACK • 5-9 • 174 • SO.** 

MIAMI, FLA. • MIAMI CENTRAL H.S.


2012: Appeared in eight games, playing 124 plays (93 on defense and 31 on special teams) ... Had four tackles and an interception on the season ... Intercepted a pass in collegiate debut against Austin Peay ... Made three tackles at Pittsburgh ... Contributed on special teams and defense against Bowling Green and Cincinnati ... Appeared on defense, as well as special teams in the Russell Athletic Bowl against Rutgers ... Graduated high school early and enrolled at Virginia Tech in January ... Went through winter workouts with the team ... Had four tackles during one spring scrimmage and a pair of tackles for loss in another ... Added some weight during the off-season ... Contributed three tackles in the spring game and returned a kickoff 24 yards.

High School: Played in the Semper Fidelis All-American Bowl, returning a kickoff for a touchdown ... A second-team all-state selection to the Associated Press' Class 6A team ... Played his final season at Miami Central after transferring from Edison ... Listed as the No. 140 player in the country, the No. 11 cornerback in the country and the No. 27 player in Florida by Rivals ... Ranked as the No. 66 player in the state of Florida by SuperPrep ... Ranked as the No. 32 cornerback in the country and the No.

58 player in his state by 247Sports ... Listed as the No. 56 cornerback in the country by Scout ... Ranked as the No. 79 player in Florida by The Orlando Sentinel ... Ranked as the No. 17 corner in the country, the No. 137 player in his region and the No. 49 player in the state by ESPN Recruiting Nation ... Ranked as the No. 184 overall prospect in the country and the No. 18 cornerback in the country by Tom Lemming on MaxPreps.

Personal: Donaldven Manning ... Born 11/18/92 in Miami ... Son of Donald Manning and Patricia Tyson ... Has two older brothers and two older sisters ... Majoring in human development with a concentration in human services.

ΑТ Tot. **Tackles** Loss Sacks 2011 0- 0 0-0



PAINTER, VA. • NANDUA H.S.

2012: Continued to work with the scout team along the offensive line ... Recorded a personal-best 330-pound bench press and a 420-pound low box squat in off-season testing ... Worked at right guard during spring practice.

**2011:** A walk-on who was redshirted while working on the scout team along the offensive line.

High School: A four-sport athlete at Nandua High School ... Played offensive and defensive line for the football team ... Was a first-team alldistrict selection ... Also won the district title in the shot put, won the district No. 1 doubles tennis title and played basketball.

Personal: Marcus F. Mapp ... Born 1/12/93 in Nasawadox, VA ... Son of William and Sharon Mapp ... Majoring in general engineering.



2012: Played in all 13 games, making four starts ... Was in on 440 plays, including 392 defensive snaps and 58 special teams plays ... Recorded 26 tackles on the season, including 3.0 for loss and 1.5 sacks ... Tallied seven tackles in the opener against Georgia Tech ... Had one hurry and two tackles against Cincinnati ... Was in on 37 defensive snaps at North Carolina ... Had a QB hurry and four tackles at Clemson ... Had a tackle and a hurry at Miami ... His only tackle was a sack for an 11-yard loss against Florida State ... Had three hurries, while also helping on two tackles at Boston College ... Broke up a pass and made three tackles in the win over Rutgers in the Russell Athletic Bowl ... An Iron Hokie during off-season testing, registering a personal best 360-pound clean ... Worked mainly at end during the spring ... Was bothered late by sore knees and held out of the spring game.

**2011:** Played in all 14 games, starting one at defensive tackle ... Totaled over 240 snaps on defense ... Had 13 tackles, including three sacks, and three quarterback hurries on the season ... One of seven true freshmen to see action ... Had a solo tackle and a quarterback hurry in the win over

Appalachian State ... Had two solo tackles and first collegiate sack at ECU ... Worked 22 defensive snaps in the win over Arkansas State ... Played 16 snaps on the defensive line at Marshall ... Credited with a quarterback hurry during five snaps against Clemson ... Picked up first career start at defensive tackle in the win over Miami, while assisting on a tackle during 25 defensive snaps ... Worked 25 snaps at Wake Forest and had two tackles ... Had five tackles and a sack for four lost yards against BC ... Assisted on a tackle at Duke ... Saw brief action at defensive tackle at Georgia Tech and UNC ... Worked 14 snaps on defense at Virginia and 15 more in the ACC Championship Game against Clemson ... Added a QB hurry in the ACC Championship ... Had a sack in the Sugar Bowl against Michigan.

High School: An All-America selection for Coach Billy Mills by SuperPrep and PrepStar ... Selected to the inaugural National Underclassmen Combine All-World Gridiron Classic ... His senior year, had 122 tackles, including 27 for loss and 13.5 sacks ... Also had 19 hurries and six forced fumbles ... A first-team all-state selection as a defensive lineman by the AP and VirginiaPreps ... A first-team All-Metro selection by The Richmond Times-Dispatch and the Central District defensive player of the year ... A preseason All-American by SuperPrep and PrepStar ... Had 112 tackles, including 21 for loss, as a junior, earning first-team All-Metro honors from The Richmond Times-Dispatch ... Earned second-team All-Metro honors in 2008 ... Rated the No. 5 prospect in Virginia by The Roanoke Times ... Ranked as the No. 5 player in the state on the Virginia 43 and the No. 24 defensive lineman in the country by SuperPrep ... Ranked as the No. 7 player in the state and the No. 21 strongside defensive end in the country by Rivals ... Listed as the No. 17 defensive end in the country by Scout ... Ranked as the No. 90 defensive tackle in the country by ESPN.com/Scouts, Inc. ... Rated the No. 28 defensive lineman in the country in SuperPrep's preseason edition.

**Personal:** Corey Parker Marshall ... Born 5/18/93 in Richmond, VA ... Son of Joyce Combs-Marshall ... Majoring in communication with a concentration in multimedia journalism.

Tackles	G	UT	AT	Tot.	Loss	Sacks
2011	14	7	6	13	3- 13	3- 13
2012	13	10	16	26	3- 14	1.5- 12
Career	27	17	22	39	6- 27	4.5- 25





**2012:** Played in all 13 games, mostly on special teams ... Started the season on defense, but moved to tight end late in the year ... Totaled 188 plays on the year, including 35 defensive snaps and 153 special teams plays ... Saw time on special teams against Georgia Tech, Austin Peay and at Pittsburgh ... Played 11 defensive snaps, as well as 20 special teams plays against Bowling Green ... Contributed on 16 special teams plays against Cincinnati and at North Carolina ... Saw action on special teams against Duke and at Clemson ... Was in on 11 special teams plays at Miami and against Florida State, making one tackle at Miami ... Saw action on 13 special teams plays at Boston College ... Was in on 14 special teams plays against Virginia ... Appeared on special teams in the overtime win over Rutgers in the Russell Athletic Bowl ... Caught a touchdown pass during the second spring scrimmage ... Was the leading receiver in the spring with four catches

**2011:** Played in all 14 games ... Played 141 snaps on defense and 59 on special teams ... Had 14 tackles, a tackle for loss and two hurries on the season ... Had a tackle in first collegiate action against Appalachian State ... Was in on 11 defensive snaps and eight special teams plays at ECU ... Posted seven total tackles, including six solo and two on special teams, in the win

over Arkansas State ... Worked 23 total plays, including 19 on the defensive line at Marshall ... Contributed on six defensive snaps against Clemson, while also working on special teams ... Saw brief action on the D-line and on special teams in the win over Miami ... Picked up tackle and assisted on a TFL at Wake Forest ... Contributed on 11 total plays, including six at defensive end against BC ... Worked 11 total plays at Duke ... Downed a punt inside the 10-yard line at Georgia Tech ... Picked up a special teams tackle against UNC while also working three plays at end ... Tallied a hurry on seven plays at end at Virginia, while also seeing four plays on special teams ... Assisted on a tackle for loss and was credited with three total tackles in the ACC Championship Game against Clemson ... Added a QB hurry.

**2010:** Worked at end while redshirting during the fall ... Had a 380-pound front squat during off-season workouts ... Posted a sack in the first full scrimmage of the spring ... Had two tackles for loss in the third scrimmage ... Was in on a tackle for loss and recovered a fumble during the Maroon-White game.

**High School:** A SuperPrep and PrepStar All-American ... Listed as the No. 13 overall prospect in the country by Sporting News in its preseason publication ... Named first-team All-Seminole District and first-team All-Region III selection as a senior defensive end for Coach Jeff Woody at Brookville ... Posted 96 tackles (56 solo), with 13 sacks and a fumble recovery ... Named to the All-Metro first team by The Lynchburg News & Advance ... Also named honorable mention All-Region III as a tight end after catching four passes for 44 yards and two touchdowns ... A first-team alldistrict, all-region and all-state selection at defensive end as a junior after recording 20 sacks on the season ... Rated the No. 125 overall player in the country, the No. 8 weakside defensive end in the country and the No. 5 player in the state by Rivals ... Ranked the No. 5 prospect in Virginia by The Roanoke Times ... Ranked the No. 24 defensive end in the country and the No. 6 player in the state by Scout.com ... Listed as the No. 35 defensive end in the country by ESPN/Scouts Inc. ... Ranked as the No. 7 player on the Virginia 37 by SuperPrep ... A member of the SuperPrep Mid-Atlantic Team ... A preseason All-American by SuperPrep ... Invited to play in the Offense-Defense All-American Bowl in Myrtle Beach.

**Personal:** Zackary Jordan McCray ... Born 10/5/91 in Huntsville, AL ... Son of Charles and Dina McCray ... First cousin of current Hokie Logan Thomas ... Majoring in communication with a concentration in public relations.

Tackles	G	UT	AT	Tot.	Loss	Sacks
2011	14	7	7	14	1-1	0- 0
2012	13	2	1	3	0-0	0- 0
Career	27	9	8	17	1- 1	0- 0





LINEBACKER • 6-0 • 207 • R-FR. HOPE MILLS, N.C. • SOUTH VIEW H.S.

**2012:** Worked at whip linebacker while taking a redshirt year ... Recorded a 385-pound bench press, a 390-pound front squat and a 310-pound push jerk to earn Super Iron Hokie honors in fall scout team testing ... Switched to the backer position for spring practice ... Was in on five tackles, including two for losses, during the final spring scrimmage ... Also in on two tackles behind the line in the spring game.

**High School:** A member of the PrepStar All-Atlantic Region squad for Coach Robert Ledford at South View High ... Selected to play in the Shrine Bowl of the Carolinas ... Named the All-Mid-South 4-A Conference defensive player of the year as a senior ... Recorded 155 tackles his senior season ... Tallied 144 tackles, five sacks and two interceptions as a junior ... Earned All-Mid-South 4-A Conference honors as a defensive back his junior year

for 65 yards.

... Registered 88 tackles and two interceptions as a sophomore ... Left high school holding the school record for career tackles with 389 ... Listed as the No. 38 safety in the country by Scout ... Listed as the No. 57 outside linebacker in the country and the No. 24 prospect in North Carolina by Rivals ... Ranked as the No. 59 outside linebacker in the country and the No. 23 player in his state by 247Sports ... Ranked as the No. 36 player in the state of North Carolina by SuperPrep ... Ranked as the No. 67 outside linebacker in the country, the No. 284 player in his region and the No. 23 player in the state by ESPN Recruiting Nation ... Rated the No. 23 player in the state of North Carolina by The Charlotte Observer following his senior season.

**Personal:** Dahman Jae McKinnon ... Born 10/20/93 in Fort Knox, KY ... Son of Rahman and Anna McKinnon ... Has a younger brother and a younger sister ... Enrolled in university studies.



**2012:** Enrolled at Virginia Tech in January, 2013 after spending a semester at Fork Union Military ... Went through off-season workouts with the team ... Worked at the left tackle position during spring drills ... Earned the Paul Torgersen Award as the top offensive newcomer of spring practice.

**GREENVILLE, S.C. • MAULDIN H.S./FORK UNION** 

**Prep School:** Spent one semester playing for Coach John Shuman at Fork Union Military ... Rated as the No. 14 prep player in the country by Rivals ... Ranked the No. 27 prep player in the country, the No. 3 prep offensive tackle and the No. 19 prep player in Virginia by 247Sports.

**High School:** A Shrine Bowl of the Carolinas selection his senior year of high school ... Was listed as the No. 19 player in South Carolina by Rivals ... Was rated the No. 69 offensive tackle in the country by Scout ... Was ranked as the No. 96 offensive tackle in the country and the

No. 24 player in his state by 247Sports ... Was rated as the No. 92 offensive tackle in the country, the No. 372 player in his region and the No. 28 player in the state by ESPN Recruiting Nation.

\*\*Personal:\*\* Jonathan Lamont\*\*

McLaughlin, Jr. ... Born 10/27/93 in Greensboro, NC ... Son of Jonathan, Sr., and Connie McLaughlin ... Has a younger brother and an older sister ... Cousin of former Hokie players Orion and Cam Martin ... Had perfect attendance for all 12 years of school ... Enrolled in university studies.

ිවි CHARLEY MEYER



**2012:** Worked at wide receiver while taking a redshirt year ... Coaches came close to playing him after a good preseason, but ended up letting him sit out the year to develop ... Recorded a 280-pound bench press, a 350-pound front squat, a 300-pound clean and a 255-pound push jerk in team testing ... Caught a 23-yard pass during the spring game ... Earned a Frank O. Moseley Award as one of the offensive players that showed the most hustle during the off-season and spring workouts.

**High School:** Lettered three times for Coach Greg Lilly at Benedictine ... A first-team All-VISAA all-state selection as a wide receiver as a senior ... Was second-team All-Metro ... Had 784 yards and seven touchdowns receiving ... Also had 45 yards rushing and three scores ... Named second-team all-state as a junior ... Also played lacrosse for two years.

**Personal:** Charles Murphy Meyer ... Born 9/21/93 in Richmond, VA ... Son of Charles Meyer and Eileen Murphy-Meyer ... Has a younger sister ... Enrolled in university studies.

## ANDREW MILLER

7/4

OFFENSIVE LINE • 6-4 • 293 • R-SR. BASSETT, VA. • BASSETT H.S.

2012: Started the first seven games of the season before undergoing season-ending ankle surgery following the Duke game ... Was in on 369 snaps at center ... In on all 72 offensive snaps, grading out at 90 percent, while also tallying six knockdowns in the opener against Georgia Tech ... Was in on all 57 offensive snaps, totaling six knockdowns and grading out at 87 percent at Pittsburgh ... Graded out at 85 percent with five knockdowns against Cincinnati ... Was in on 75 offensive snaps, grading out at 88 percent at North Carolina ... Graded out at 92 percent, but was limited to just 41 plays before going down with a broken ankle against Duke ...Had surgery the following week ... Came back during off-season testing and posted a personal-best 440-pound bench press ... Was given a look at center and right guard during the spring ... Earned

for 2013.

2011: Started all 14 games at center, totaling over 900 offensive snaps ... Had a team-high five knockdown blocks in 45 snaps against Appalachian State ... Had four knockdowns and graded 83 percent at ECU ... Worked every offensive snap and graded out at 85 percent with three knockdowns in the win over Arkansas State ... Played every snap at Marshall and graded out 81 percent with three knockdowns

the Don Williams TEAM UNITED Award as the offensive

player who put the team first during spring drills ...

Named one of the Hokies' permanent team captains

81 percent with three knockdowns ...
Worked every snap against Clemson with six knockdowns ... Posted an 88 percent grade ... Played all 66 snaps with three knockdowns and an 83 percent grade in the win over Miami ... Tied for the O-Line lead

Andrew Miller

hokiesports.com



with a 91 percent grade at Wake Forest ... Went the distance and had six knockdowns ... Had an offensive line best 91 percent grade against BC ... Added five knockdowns ... Worked all 71 snaps at Duke and posted a 90 percent grade with three knockdowns ... Played every snap at Georgia Tech and had seven knockdowns with a 92 percent grade ... Suffered an injury in the second quarter against UNC and did not return ... Returned for the Virginia game and played 61 snaps, while recording five knockdowns ... Went the distance against Clemson in the ACC Championship Game and had seven knockdowns while grading out at 87 percent ... Played every snap at center in the Sugar Bowl against Michigan ... Won the President's Award, given to the offensive player who demonstrates the most outstanding leadership during the off-season program and spring workouts.

**2010:** Worked at both center and guard ... Slowed during preseason practice following shoulder surgery earlier in the year ... Did not see his first action until the East Carolina game ... Had three knockdown blocks in just 12 snaps in that game ... Picked up four plays at NC State ... Worked 12 plays with two knockdowns against Central Michigan ... Picked up 29 snaps against Wake Forest ... Registered a team-leading six knockdown blocks during 35 plays against Duke ... Played six snaps in the GT game ... Had 11 plays at UNC with a pair of knockdowns ... Registered another knockdown while working seven plays at Miami ... Also worked seven plays against Virginia and 12 in the ACC title game against FSU ... Earned Iron Hokie honors during off-season testing ... Had a 400-pound bench press and a 410-pound front squat ... Was named the top offensive newcomer of spring workouts.

**2009:** Worked at center while redshirting ... Posted a 390-pound bench press in preseason testing ... Injured his shoulder during practice for the bowl game ... Won his lone match for the Tech wrestling team before undergoing surgery on his shoulder ... Missed off-season workouts and was not able to participate in contact work during spring practice.

**High School:** Earned first-team All-Group AA honors as a senior for Coach Jay Gilbert at Bassett ... Recorded 102 tackles (58 solo), including 16 for a loss as a defensive lineman his senior season ... Caused three fumbles and had a sack and a safety as a senior ... As a junior, tallied 110 tackles and three sacks ... Ranked the No. 19 prospect in Virginia by The Roanoke Times ... Listed as the No. 50 offensive guard prospect in the nation by ESPN/Scouts, Inc. ... Ranked the No. 33 offensive tackle prospect nationally and the No. 19 player in the state by Rivals ... Rated the No. 88 offensive guard prospect in the nation by Scout.com ... Ranked the No. 21 player in the state of Virginia by SuperPrep ... A member of SuperPrep's Mid-Atlantic Team ... Named to PrepStar's All-Atlantic Region Team as an offensive lineman ... First-team All-Timesland by The Roanoke Times ... The Roanoke Times Defensive Player of the Year ... Named the Piedmont District and the Region IV defensive player of the year ... Won the state championship in wrestling as a heavyweight in both 2008 and 2009.

**Personal:** Andrew Devin Miller ... Born 4/24/90 in Bassett, VA ... Son of Johnny Miller and the late Linda Miller ... Comes from an athletic family: his oldest brother, John, played football at Duke; his sister, Heather, played basketball at Wake Forest; and his older brother, Tim, was on the wrestling squad at Virginia Tech ... Graduated with a degree in agribusiness.





QUARTERBACK • 6-3 • 219 • R-FR. CHRISTIANSBURG, VA. • CHRISTIANSBURG H.S.

**2012:** Worked at quarterback while taking a redshirt year ... Recorded a 265-pound bench press, a 320-pound front squat and a 225-pound push jerk in fall scout team testing ... Suffered a torn meniscus in his left knee during the early stages of spring practice ... Did not participate in any scrimmages or the spring game.

High School: A member of the PrepStar All-Atlantic Region squad for Coach Tim Cromer at Christiansburg High ... A first-team Group AA allstate selection at defensive back by VirginiaPreps and a first-team utility selection by the Virginia High School Coaches Association ... A first-team All-Timesland selection by The Roanoke Times as a senior as a utility player ... Passed for 951 yards and 12 touchdowns his final year ... Ran for 646 yards and 13 scores with four alone coming in the Region IV Division 4 final ... Blocked a punt in state semifinal win at Broadway ... Had 17 tackles and forced a fumble in state final vs. Briar Woods ... Completed 50-of-93 passes for 982 yards and eight touchdowns as a junior ... Rushed for eight touchdowns as well his junior season ... Led Christiansburg to the Group AA Division 4 championship game appearance as a senior ... Also led the Blue Demons to the state semifinals as a junior ... Rated the No. 16 prospect in Virginia by The Roanoke Times ... Ranked as the No. 16 player in the state of Virginia by SuperPrep ... Ranked as the No. 50 "athlete" in the country and the No. 22 player in his state by 247Sports ... Listed as the No. 20 prospect in Virginia by Rivals ... Listed as the No. 80 quarterback in the country by Scout ... Ranked as the No. 105 "athlete" in the country, the No. 141 player in his region and the No. 26 player in the state by ESPN Recruiting Nation.

**Personal:** Brenden Curtis Motley ... Born 6/17/94 in Radford, VA ... Son of Andre and Brenda Motley ... Has an older sister, Daniella, who plays basketball at Wofford ... The nephew of former Tech wide receiver Donald Wayne Snell ... Enrolled in university studies.



**2012:** Played in 10 games, seeing action on 123 defensive snaps and nine special teams plays ... Tallied 17 tackles for the year, including 3.5 for loss and 2.0 sacks ... Also had a forced fumble and fumble recovery ... Was in on three tackles, including 1.5 for loss against Austin Peay ... Had two tackles on seven defensive plays against Bowling Green ... Made two tackles while in on 14 defensive snaps at North Carolina ... Forced a fumble and had a sack for an 8-yard loss against Duke ... Made four tackles and had two QB hurries at Miami ... Had three tackles, including a sack for an 8-yard loss against Florida State ... Made a tackle and broke up a pass at Boston College ... Registered a tackle in the overtime win over Rutgers in the Russell Athletic Bowl ... Clocked at 4.5 in the 40 during off-season testing ...

Forced a fumble and was in on four tackles, two behind the line during the first spring scrimmage ... Posted six tackles, three for losses, in the second scrimmage ... Was in on two more tackles for loss in the spring game ... Won the Richard Bullock Award as the most improved defensive player during spring workouts.

**2011:** Was redshirted while working at defensive end ... Made some strides in the strength and conditioning program ... Posted a 38-inch vertical jump and ran a 4.63 in the 40 ... Collected four tackles, three behind the line during one of the Hokies' spring scrimmages.

**High School:** Played for Coach Chris Bean at Atlantic High ... Rated as the No. 140 defensive end in the country by ESPN.com/Scouts, Inc. ... Ranked the No. 35 player in the area by The Palm Beach Post ... Played just one year of high school football ... Was primarily a basketball player prior to the 2010 season and his senior season at Atlantic ... Had 70 tackles, including 11 sacks, four forced fumbles and two pass break-ups his senior year ... An honorable mention all-area selection by The Palm Beach Post ... Played in the 18th annual Palm Beach County-Treasure Coast All-Star Game.

**Personal:** Dadi Nicolas ... Born 9/29/92 in Port-au-Prince, Haiti ... Son of Esperanta Estime ... Majoring in sociology.

 Tackles
 G
 UT
 AT
 Tot.
 Loss
 Sacks

 2012
 10
 11
 6
 17
 3.5- 18
 2.0-16




OFFENSIVE LINE • 6-8 • 330 • FR. TOANO, VA. • WARHILL H.S.

**2012:** Did not sign an NLI as he graduated from high school early and enrolled at Virginia Tech in January, 2013 ... Went through off-season workouts with the team ... Got a look at both tackle spots during the spring.

High School: Named to the Daily Press All-Star Squad as a first-team offensive lineman ... A first-team All-Bay Rivers District selection ... Second-team All-757 ... Ranked as the No. 548 overall player in the country by PrepStar ... Rated the No. 28 prospect in Virginia by The Roanoke Times ... Ranked as the No. 29 player in the state of Virginia in SuperPrep's preseason issue ... Ranked as the No. 46 offensive tackle in the country and the No. 27 player in his state by 247Sports ... Listed as the No. 48 offensive tackle in the country by Scout ... Ranked as the No. 116 offensive tackle in the country, the No. 168 player in his region and the No. 38 player in the state by ESPN Recruiting Nation ... Caught seven passes for 265 yards as a tight end his junior season.

**Personal:** Jeffrey Parker Osterloh ... Born 9/1/94 in St. Louis, MO ... Son of Jeff and Betsy Osterloh ... Has a younger brother ... Majoring in biological sciences.



16 CARLIS PARKER



QUARTERBACK • 6-3 • 184 • FR. STATESVILLE, N.C. • STATESVILLE H.S.

**2012:** Did not sign an NLI as he graduated from high school early and enrolled at Virginia Tech in January, 2013 ... Went through off-season workouts with the team, running the 40 in 4.45 ... Got a look at quarterback as well as wide receiver over the course of spring drills.

**High School:** Selected to play in the Shrine Bowl of the Carolinas ... Threw for 1,181 yards and 12 touchdowns his senior season ... Also rushed for 959 yards and 10 touchdowns as a senior ... Had 44 tackles as a safety on defense his senior year ... Listed as the No. 81 "athlete" in the country and the No. 21 prospect in North Carolina by Rivals ... Ranked as the No. 183 overall player in the country by PrepStar ... Ranked as the No. 22 player in the state of North Carolina in SuperPrep's preseason issue ... Ranked as the No. 20 dual-threat quarterback in the country and the No. 18 player in his state by 247Sports ... Listed as the No. 137 wide receiver in the country by Scout ... Ranked as the No. 43 "athlete" in the country, the No. 163 player in his region and the No. 12 player in the state by ESPN Recruiting Nation ... Rated as the No. 8 combo quarterback in the country by MaxPreps ... Sat out nearly all of his junior season after tearing an ACL in the first game, but as a sophomore, threw for 1,892 yards and 11 touchdowns, while also rushing for 1,180 yards and 13 touchdowns.

**Personal:** Carlis Parker ... Born 11/24/93 in Statesville, NC ... Son of Teresa Vines and Carlis Parker, Sr. ... Has an older sister and a younger brother ... Enrolled in university studies.



TIGHT END • 6-4 • 239 • R-JR. RICHMOND, VA. • HERMITAGE H.S.

2012: Played in all 13 games, logging 12 snaps on offense and appearing in over 60 special teams plays ... Saw time on special teams in the win over Georgia Tech ... Was in on eight offensive snaps against Austin Peay ... Saw action on special teams at Pittsburgh ... Was in on four offensive snaps against Bowling Green ... Contributed on special teams against Cincinnati and at North Carolina ... Saw action on special teams against Duke and at Clemson ... Played 15 special teams plays at Miami ... Was in on 13 special teams plays against Florida State ... Contributed on 14 special teams plays at Boston College and 13 against Virginia ... Was in on special teams against Rutgers in the Russell Athletic Bowl ... Had four catches during spring scrimmages ... Also had a 6-yard reception during the spring game.

**2011:** Played in all 14 games ... Played 50 snaps on defense and 68 on special teams ... Assisted on three tackles, had a 1/2 tackle for loss and a QB hurry in first collegiate action against Appalachian State ... Was in on three special teams plays and three defensive snaps at ECU ... Had two solo tackles in the win over Arkansas State ... Worked three special teams plays at Marshall and 11 more against Clemson ... Saw brief action on the D-line in the win over Miami while also working seven plays on special teams ... Worked six snaps on defense while seeing action on special

teams at Wake Forest ... Worked a play at defensive end while also seeing action on nine special teams plays against BC ... Saw action for five plays on special teams at Duke and four more at Georgia Tech ... Racked up four snaps on special teams against UNC ... Worked briefly on coverage at Virginia ... Had three tackles during 17 total snaps (nine at defensive end) in the ACC Championship Game against Clemson.

**2010:** Added some weight while redshirting during the fall ... Practiced at end and worked with the scout team ... Had a sack among his five tackles in the Hokies' first full scrimmage of the spring ... Collected three tackles and another TFL in scrimmage No. 4 ... Shared a sack during the Maroon-White game.

**2009:** Injured his shoulder before practice began and did not enroll until January ... Went through off-season workouts ... Went through spring practice at defensive end ... Picked up a tackle in each of the team's first two scrimmages.

**High School:** A three-year letterwinner for Coach Patrick Kane ... Ranked the No. 34 prospect in Virginia by The Roanoke Times ... Rated the No. 26 weakside defensive end in the nation and the No. 26 player in the state by Rivals ... Listed as the No. 34 tight end prospect in the nation by ESPN/Scouts, Inc. ... Rated the No. 137 defensive end prospect nationally by Scout.com ... Ranked the No. 34 player in the state of Virginia by SuperPrep ... A member of SuperPrep's Mid-Atlantic Team ... Named to PrepStar's All-Atlantic Region Team as a defensive lineman ... Played in just six games his senior season because of injuries ... Averaged 27 yards per catch ... A first-team All-Colonial District selection as a tight end and a second-team selection as a defensive end his senior season ... As a junior, accounted for four defensive touchdowns and one safety from his defensive end spot ... Caught 22 passes, including eight for touchdowns, as a receiver his junior season.

**Personal:** Duan Christian Perez-Means ... Born 2/4/91 in Staten Island, NY ... Son of Duan and Eva Means ... Majoring in psychology.



TIGHT END • 6-4 • 258 • R-SO. WASHINGTON, D.C. • H.D. WOODSON H.S.

**2012:** Played in five games, appearing on six offensive plays and 19 special teams plays ... Saw time on special teams in the season opener against Georgia Tech ... Was in on four offensive snaps against Austin Peay ... Appeared on special teams at Pittsburgh ... Saw limited action on offense against Bowling Green ... Contributed on special teams against Cincinnati ... Picked up two catches for 25 yards during the first spring scrimmage ... Caught a 9-yard pass during the spring game.

**2011:** Was redshirted and worked on the scout team ... Turned in the best 40 time among the tight ends (4.82) during spring testing ... Caught three passes for 49 yards during one spring scrimmage.

**High School:** An All-Atlantic Region selection by PrepStar ... A second-team All-Met selection by The Washington Post ... Caught 25 passes for 337 yards and five touchdowns his final year ... Also had five sacks and two blocked punts, one of which he returned for a score ... A preseason All-Atlantic Region selection as a tight end by PrepStar ... Caught 15 passes for 321 yards and three scores, including an 85-yarder, as a junior ... Ranked as the No. 17 player on the Mid-Atlantic 49 by SuperPrep ... Listed as the No. 65 tight end in the country by Scout ... Ranked as the No. 69 tight end in the country by ESPN.com/Scouts, Inc. ... Rated the No. 16 player in the DC/Delaware/Maryland/West Virginia area in SuperPrep's preseason edition.

**Personal:** Darius Walter Redman ... Born 5/9/93 in Washington, DC ... Son of Denise and Michael Redman ... Majoring in sociology.



**2012:** Played in 12 games, appearing on 22 snaps on defense and over 90 special teams plays ... Played three special teams plays in the Georgia Tech game ... Played 13 snaps at cornerback against Austin Peay and had a solo tackle and an assist ... Saw action against Bowling Green, playing five snaps at cornerback and a limited number of special teams plays ... Was in on special teams at North Carolina ... Saw action on eight special teams plays against Duke and 10 at Clemson ... Recorded an interception and returned it for 5 yards against Florida State ... Was in on 12 special teams plays and on a defensive snap at Boston College ... Saw action on 12 special teams plays against Virginia ... Helped on a tackle in the overtime win over Rutgers in the Russell Athletic Bowl ... Turned in a 335-pound bench press and 365-pound front squat on the way the Super Iron Hokie honors during the off-season

program ... Had four tackles in the first spring scrimmage ... Intercepted a

pass and returned it 53 yards for a touchdown in the spring game.

**High School:** A member of the PrepStar All-Atlantic Region squad for Coach Roger Wrenn at Baltimore Polytechnic Institute ... Selected to play in the Chesapeake Bowl for the South (all stars from Maryland, Virginia, Washington, D.C. and West Virginia) against the North (all stars from Delaware, New Jersey and Pennsylvania) ... Recorded 48 tackles (18 solo) and five interceptions his senior season ... Was a first-team Baltimore Sun All-Met defensive back as a senior ... Was a consensus all-state selection ... Caught 18 passes for 340 yards and five touchdowns as a receiver his senior year ... A first-team big school allstate selection as a defensive back following his senior season ... As a junior, had 46 tackles and six interceptions as a defensive back, and offensively. caught 43 passes for 900 yards and six touchdowns ... Also returned two punts for touchdowns as a junior ... Had 16 career interceptions and 14 career touchdowns ... Was a second-team Baltimore Sun All-Met player as a junior ... Listed as the No. 22 prospect in Maryland by Rivals ... Ranked as the No. 20 player in the Maryland/D.C. area by SuperPrep ... Ranked as the No. 78 safety in the country and the No. 24 player in his state by 247Sports ... Listed as the No. 142 safety in the country by Scout ... Ranked as the No. 58 safety in the country, the No. 142 player in his region and the No. 22 player in the state by ESPN Recruiting Nation.

**Personal:** Donovan Riley ... Born 12/14/93 in Baltimore, MD ... Son of Reginald Riley and Leslie Byrd ... Has a younger sister ... Majoring in accounting and information systems.

Tackles	G	UT	AT	Tot.	Lo	ss	Sacks
2012	12	2	2	4	0-	- 0	0-0
Intercepti	ons G	No.	Yds.	Avg.	TD	LG	PBU
2010	12	1	5	5.0	0	5	0





QUARTERBACK • 6-6 • 227 • R-SO. ASHBURN, VA. • STONE BRIDGE H.S.

**2012:** Continued to work on the scout team at quarterback ... Recorded a 360-pound bench press, a 350-pound front squat and a 290-pound clean to earn Super Iron Hokie level honors in off-season testing ... Tossed a 24-yard TD pass during the second spring scrimmage ... Added a 14-yard scoring pass in the final scrimmage ... Was 5-for-11 passing in the spring game for 62 yards.

**2011:** Was redshirted ... Worked with the scout team during the fall ... Improved in strength and conditioning testing ... Completed 12 of 19 passes during spring scrimmages for 177 yards.

**High School:** A standout quarterback for Coach Mickey Thompson at Stone Bridge High ... Led his squad to regional titles his junior and senior seasons ... Was named all-district and all-region his senior season ... A second-team all-region selection by Virginia Preps his final year ... Threw for 2,145 yards and 21 touchdowns while rushing for 300 yards and six scores his final year ... Missed five games his junior year due to injury, but still threw for 800 yards and eight touchdowns ... For his career (three seasons), threw for 3,445 yards and 30 touchdowns ... A member of the National Honor Society.

**Personal:** Brian Frederick Rody ... Born 1/25/93 in Beaufort, SC ... Son of Fred and Julie Rody ... Majoring in apparel, housing and resource management with a concentration in consumer studies.



DEFENSIVE END • 6-4 • 241 • R-SO. ST. AUGUSTINE, FLA. • NEASE H.S.

**2012:** Played in all 13 games and was in on 26 defensive snaps, as well as nearly 140 special teams plays ... Saw time on special teams against Georgia Tech ... Was in on 17 defensive snaps and finished the game against Austin Peay with three tackles ... Appeared on special teams at Pittsburgh ... Forced a fumble and added a sack against Bowling Green ... Contributed on special teams against Cincinnati and at North Carolina ... Made three tackles while in on two defensive plays and 16 special teams plays ... Appeared on special teams at Clemson ... Was in on 16 special teams plays at Miami and nine against Florida State ... Was in on seven special teams plays at Boston College and 13 plays against Virginia ... Appeared on special teams in the Russell Athletic Bowl against Rutgers ... Had a tackle for loss and forced a fumble during the second spring scrimmage ... Posted a sack and two tackles in the spring game.

**2011:** Was redshirted while working at end ... Contributed five tackles, including a sack and two total tackles for loss during one spring scrimmage ... Added two sacks in another scrimmage.

**High School:** An All-Southeast Region selection for Coach Danny Cowgill by PrepStar ... Had 65 tackles, including 17 for loss, as a senior ... Also forced two fumbles, recovered a fumble, had an interception and

scored a touchdown ... A preseason All-Southeast Region selection as a defensive lineman by PrepStar ... Made 88 tackles as a junior, including 27 for loss and 13.5 sacks ... Rated the No. 14 weakside defensive end in the country and the No. 72 player in the state of Florida by Rivals ... Ranked as the No. 29 defensive end in the country by ESPN.com/Scouts, Inc. ... Listed as the No. 145 defensive end in the country by Scout ... Rated the No. 100 player in Florida in SuperPrep's preseason edition.

**Personal:** Matthew Allen Roth ... Born 2/19/93 in Orlando, FL ... Son of Jeff and Annette Roth ... Majoring in human development with a concentration in human services.

Tackles	G	UT	ΑT	Tot.	Loss	Sacks
2012	13	3	4	7	1- 1	1- 1



# T.J. SHAW

ROVER • 5-10 • 180 • R-SO.
ROCKY MOUNT, VA. • FRANKLIN COUNTY H.S.

**2012:** Was hampered by a wrist injury that cost him time in the preseason ... Made the move from the offense to the defense ... Continued to work on the scout team ... Posted three tackles and a 39-yard interception return during the second spring scrimmage ... Picked off a pass and contributed a sack in the spring game.

2011: Was redshirted while working with the scout team.

**High School:** Lettered four times for Coach Chris Jones at Franklin County High School ... Was first-team all-district and the winningest quarterback in school history ... Left school holding 17 school records ... A two-year team captain and four-time Academic All-District team member ... Also ran the hurdles in track, earning second-team all-district ... A member of the National Honor Society.

**Personal:** Thomas John Shaw ... Born 3/1/93 in Allentown, PA ... Son of Pete and Judy Shaw ... Has one younger brother ... Father is the head football coach at Ferrum College ... Majoring in communication with a concentration in multimedia journalism.



OFFENSIVE LINE • 6-7 • 314 • R-JR. FORK UNION, VA. • FORK UNION

**2012:** Appeared in three games, playing 25 snaps on offense ... Saw time on 13 offensive snaps, grading out at 84 percent against Austin Peay ... Was in on 11 offensive snaps in the Bowling Green game ... Worked at both tackle spots during the spring before finishing at left guard.

**2011:** Played in two games, totaling 14 offensive snaps ... Saw first collegiate action on the offensive line at Marshall ... Worked 11 plays at Virginia ... Became the top backup at left tackle during the spring.

**2010:** Redshirted in the fall ... Worked at left tackle on the scout team ... Improved his mobility during the off-season ... Continued to work at left tackle during spring drills.



High School: A SuperPrep All-American for Coach Micky Sullivan at Fork Union ... Rated the No. 7 prospect in Virginia by The Roanoke Times ... Listed as the No. 10 offensive guard in the country by ESPN/Scouts Inc. ... Ranked the No. 31 offensive tackle in the country and the No. 9 player in the state by Scout.com ... Listed as the No. 29 offensive tackle in the country and the No. 8 player in the state by Rivals ... Ranked as the No. 9 player on the Virginia 37 by SuperPrep ... A member of the SuperPrep Mid-Atlantic Team as an offensive lineman ... Named to PrepStar's All-Atlantic Region Team as an offensive tackle ... A preseason All-American by SuperPrep.

Personal: Mark Tyler Shuman ... Born 11/18/91 in Charlottesville, VA ... Son of John and Patricia Shuman ... Brother of former Hokie Ryan Shuman ... Majoring in sociology with a concentration in crime and deviance.



2012: Dressed for a few games, but didn't see any game action ... Earned Iron Hokie honors during the off-season workouts ... Caught three passes for 23 yards during the first spring scrimmage ... Added a pair of catches for 44 yards in the final scrimmage ... Had a 6-yard reception during the spring game.

2011: A young receiver who the coaches took a good look at during the spring ... Pushed for a spot on the depth chart in the preseason, but broke his wrist midway through the season ... Had surgery in October and missed the rest of the season ... Turned in the second-best front squat among the receivers during spring testing at 355 pounds ... Had two catches for 36 yards in one of the team's spring scrimmages.

2010: Worked with the scout team while redshirting in the fall ... Posted a 37-inch vertical jump and a 4.43 time in the 40 on the way to Iron Hokie honors during off-season testing ... Caught three passes for 28 yards during spring scrimmages, including a leaping 17-yard TD grab in the final scrimmage ... Hauled in a 16-yard pass during the Maroon-White game.

**High School:** A talented athlete for Coach Jeff Berry at Brooke Point High ... Ranked the No. 25 prospect in Virginia by The Roanoke Times ... Listed as the No. 116 wide receiver in the country by ESPN/Scouts Inc. ... Ranked the No. 133 wide receiver in the country by Scout.com ... Ranked as the No. 24 player on the Virginia 37 by SuperPrep ... A member of the SuperPrep Mid-Atlantic Team ... Named first-team All-Met by The Washington Post as a senior ... Caught 52 passes for 783 yards and 11 touchdowns his final year ... Also had six interceptions, returning one for a touchdown ... Had 24 receptions for 391 yards and five touchdowns as a junior.

Personal: E.L. Smiling ... Born 6/17/92 in Fort Belvoir, VA ... Son of E.L. and Jeanie Smiling ... Sister, Sheena Tosta, earned the silver medal in the women's 400 hurdles at the 2008 Olympic Games in Beijing ... Majoring in apparel, housing and resource management with a concentration in consumer studies.



VIRGINIA BEACH, VA. • COX H.S.

2012: Worked at defensive tackle while redshirting ... Recorded a 395-pound bench press, a 385-pound front squat and a 270-pound push jerk in fall scout team testing ... Upped his bench press to 420 on the way to Iron Hokie status during the off-season ... Contributed sacks in each of the first two spring scrimmages ... Collected two tackles during the spring game.

High School: A member of the PrepStar All-Atlantic Region squad for Coach Bill Stachelski at Frank W. Cox High ... A second-team All-Eastern Region selection as a defensive lineman as a senior ... Also, a first-team All-Beach District choice as a senior ... Recorded 42 tackles, including 13 for loss and four sacks, along with two fumble recoveries as a senior ... Missed two games with an injury ... Tallied 30 tackles, including four for a loss and six sacks as a junior ... Listed as the No. 24 prospect in Virginia by Rivals ... Rated the No. 25 prospect in Virginia by The Roanoke Times ... Ranked as the No. 30 player in the state of Virginia by SuperPrep ... Ranked as the No. 88 defensive tackle in the country and the No. 34 player in his state by 247Sports ... Listed as the No. 117 defensive tackle in the country by Scout ... Ranked as the No. 91 defensive tackle in the country, the No. 158 player in his region and the No. 31 player in the state by ESPN Recruiting Nation.

Personal: Alston Bernard Smith ... Born 2/28/94 in Norfolk, VA ... Son of Bruce and Carmen Smith ... Father is a former Hokie defensive lineman and NFL Hall of Famer ... Majoring in business.



ROVER • 5-10 • 189 • R-FR. CHRISTIANSBURG, VA. • CHRISTIANSBURG H.S.

2012: Worked at rover while redshirting ... Recorded a 250-pound bench press and a 380-pound front squat in fall scout team testing ... Posted a 35-inch vertical jump during off-season testing ... Was in on two tackles during the first spring scrimmage ... Had a tackle in the spring game.

High School: Lettered three times for Coach Tim Cromer at Christiansburg High ... A first-team All-Timesland pick by The Roanoke Times as a kick returner ... Finished his senior season with 1,361 rushing yards an 22 touchdowns for the Division 4 state runner-up Blue Demons ... Played basketball for two seasons, winning a state title his senior year ... Also ran track for four seasons.

Personal: Zachary Albert Snell ... Born 7/3/94 in Christiansburg, VA ... Son of Donald Wayne and Debbie Snell ... Father (Donald Wayne) and uncle (Sidney) are both former Tech receivers ... Has an older sister ... Majoring in biological sciences.

JOE ST. GERMAIN LONG SNAPPER • 6-0 • 217 • R-SO.

LONG SNAPPER • 6-0 • 217 • R-SO. LOS ALAMITOS, CALIF. • MATER DEI H.S.

**2012:** Appeared in all 13 games, snapping over 130 times on punt, PATs and field goals ... Had the snaps on game-winning field goals over Georgia Tech, Virginia and Rutgers ... Was in on six plays in the season-opening win over Georgia Tech ... Appeared in 11 plays against Austin Peay and made one tackle in the game ... Was on the field for seven plays at Pittsburgh ... Contributed on 13 plays against Bowling Green ... Had a tackle while in on 11 special teams plays against Cincinnati ... Was in on nine plays at North Carolina ... Assisted on a tackle against Duke ... Was in on eight special teams plays at Clemson ... Saw action on 11 special teams plays both at Miami and against Florida State ... Was in on 13 special teams plays at Boston College, and 14 more against Virginia ... Appeared on special teams in the overtime win over Rutgers in the Russell Athletic Bowl.

**2011:** Saw his first collegiate action snapping for a punt against Appalachian State ... Missed the majority of spring practice with a foot injury.

**2010:** Served as the backup snapper ... Dressed for games but did not see action ... Took a redshirt year ... Went through off-season program ... Continued to work on his snapping during spring practice.

**High School:** Was named the special team player of the year as a senior at Mater Dei ... Played for Coach Bruce Rollinson ... Had eight tackles on coverage his final season.

**Personal:** Joseph Edward St. Germain ... Born 12/17/91 in Orange County, CA ... Son of Terrie and Susan St. Germain ... Brother played soccer at Virginia Tech ... Majoring in finance.



WIDE RECEIVER • 6-1 • 189 • R-FR. MISSISSAUGA, ONTARIO, CANADA MARTIN LUTHER KING (GA.) H.S.

**2012:** Caught one pass for 6 yards while in on 11 offensive plays in collegiate debut against Austin Peay ... Suffered a knee injury and missed the rest of the season ... Appealed for a medical hardship waiver ... Recorded a 260-pound bench press, a 340-pound front squat and a 220-pound push jerk in fall scout team testing ... Caught seven passes for 106 yards during three spring scrimmages ... Had a 57-yard reception in the spring game and finished with three catches for 86 yards.

**High School:** As a senior, caught 56 passes for 1,018 yards for Coach Michael Carson at Martin Luther King High ... Had 12 touchdowns, 11 receiving and one on a return ... A first-team Group 2AAAAA all-region selection ... Played his senior year at Martin Luther King High after transferring from Duluth High ... Ranked as the No. 52 wide receiver in the country, the No. 173 player in his region and the No. 39 player in the state by ESPN Recruiting Nation ... Ranked as the No. 193 wide receiver in the country by Scout ... Ranked as the No. 280 wide receiver in the country and the No. 138 player in his state by 247Sports.

**Personal:** Joshua G. Stanford ... Born 7/25/94 in Toronto, Ontario ... Son of Michael and June Stanford ... Has an older brother ... Family still lives in Toronto ... Majoring in human development with a concentration in human services.

75 ADAM TARASCHKE

OFFENSIVE LINE • 6-5 • 296 • R-FR. FREDERICKSBURG, VA. • RIVERBEND H.S.

**2012:** Worked at offensive tackle while redshirting ... Recorded a 385-pound bench press, a 515-pound low box squat and a 310-pound push jerk in off-season testing ... Got reps at left guard and left tackle during spring practice.

**High School:** A member of the PrepStar All-Atlantic Region squad for Coach Todd Campbell at Riverbend High ... A first-team All-Commonwealth District selection as an offensive lineman as a senior ... Named first-team All-Fredericksburg area by The Free Lance-Star ... Rated the No. 35 prospect in Virginia by The Roanoke Times ... Ranked as the No. 38 player in the state of Virginia by SuperPrep ... Listed as the No. 94 offensive tackle in the country by Scout ... Ranked as the No. 138 offensive tackle in the country and the No. 48 player in his state by 247Sports ... Ranked as the No. 158 offensive tackle in the country, the No. 229 player in his region and the No. 46 player in the state by ESPN Recruiting Nation.

**Personal:** Adam V. Taraschke ... Born 9/15/93 in Bethesda, MD ... Son of John and Chris Taraschke ... Has a younger brother and two younger sisters ... Majoring in business.





DEFENSIVE TACKLE • 6-2 • 268 • R-SO.
NORWOOD, N.C. • SOUTH STANLY H.S./HARGRAVE

**2012:** Was in on nine snaps against Austin Peay ... Did not dress for any other games ... Recorded a 390-pound bench press, a personal-best 405-pound front squat and a 315-pound push jerk in fall scout team testing ... Spent spring practice working at tackles ... Had five tackles, including a sack and two other tackles behind the line during the first spring scrimmage.

**2011:** Pushed for playing time, but injuries slowed him down in the preseason ... Did not dress for any games ... His 395-pound bench press was the second-best among defensive lineman during the off-season ... Picked up some reps at tackle during the spring.

**2010:** Enrolled at Tech for second semester in January ... Participated in off-season workouts ... Worked at end during spring practice.

**Prep School:** Attended Hargrave Military Academy for the fall semester ... Played defensive end for Coach Troy Davis.

**High School:** A PrepStar All-Atlantic Region Team member as a defensive lineman for Coach Luke Little at South Stanly High ... Listed as the No. 30 defensive end in the country and the No. 16 player in the state of North Carolina by Rivals ... Rated as the No. 66 defensive end in the country by ESPN/Scouts Inc. ... Ranked the No. 108 defensive end in the country and the No. 21 player in the state by Scout.com ... Ranked as the No. 14 player on the North Carolina 48 by SuperPrep ... A member of the SuperPrep Mid-Atlantic Team ... A preseason All-American by SuperPrep ... Missed the

hokiesports.com

first four games of his senior season but ended up leading the Yadkin Valley conference in sacks with 16 and earned all-conference honors.

**Personal:** Justin Taylor ... Born 5/5/92 in Albemarle, NC ... Son of Sandra Ledbetter ... Majoring in apparel, housing and resource management with a concentration in consumer studies.



# MAURICE TAYLOR

TAILBACK • 5-8 • 171 • R-SO.
DILLWYN, VA. • BUCKINGHAM COUNTY H.S.

**2012:** Continued to provide good looks for the defense while working at tailback on the scout team ... Recorded a 280-pound bench press, a 380-pound front squat and a personal best 245-pound push jerk in fall scout team testing ... Improved his front squat to 390 pounds during the offseason and added a personal-best 300-pound clean ... Had a pair of carries for 9 yards in the final spring scrimmage ... Also caught a 6-yard pass.

**2011:** Was redshirted during the fall ... Posted a 36-inch vertical jump during spring strength and conditioning tests ... Worked at tailback during spring drills.

**High School:** Played for Coach Craig Gill at Buckingham County High School ... Was captain of his team his senior season ... As a senior, was named offensive player of the year, first-team all-district, all-Region B and all-state ... The Central Virginia Offensive Player of the Year ... The Old Spice Player of the Year ... Participated in the 2011 state all-star game ... Ran for 2,300 yards and 23 touchdowns as a senior, including a 301-yard, four-touchdown game against Cumberland County ... As a junior, was the offensive player of the year and first-team all-district ... In two years of playing, rushed for 3,690 yards and 43 touchdowns ... Also had three punt returns for scores ... Set the Buckingham County High single-season rushing record and

single-game rushing record ... Also ran track, participating in the 100 meter and long jump ... Played baseball, as well.

**Personal:** Maurice Allen Taylor ... Born 10/16/92 ... Son of the late Berman M. Taylor and René A. Carwile ... Majoring in agribusiness with a concentration in agribusiness management.

(	LOGAI	N T	НОМ	AS					
I	Passing	G	Att-	Comp	Pct.	Yds.	TD	Int	
I	2010	7	26-	12	46.2	107	0	0	
I	2011	14	391-	234	59.8	3013	19	10	
I	2012	13	429-	220	51.3	2976	18	16	
	Career	34	846-	466	55.1	6096	37	26	
	Rushing	G	No.	Yds.	Avg.	TD	LG		
I	2010	7	6	22	3.7	0	11		
I	2011	14	153	469	3.1	11	23		
I	2012	13	174	524	3.0	9	73		
	Career	34	333	1015	3.0	20	73		
	Receiving	G	No.	Yds.	Avg.	TD	LG		
I	2010	7	1	2	2.0	1	2		

Logan Thomas



OUTSIDE LINEBACKER • 6-1 • 209 • R-FR. CHESTER, VA. • THOMAS DALE H.S.

**2012:** Worked at defensive back while redshirting ... Recorded a 300-pound bench press, a 330-pound low box squat and a 250-pound clean in off-season testing ... Had two tackles in the final spring scrimmage and added a tackle during the spring game.

**High School:** Lettered four times for Coach Kevin Tucker at Thomas Dale High ... Was first-team all-district and All Tri-Cities ... A two-year starter at quarterback who led his team to the 2009 Group AAA, Division 6 Virginia state championship ... Had nearly 3,000 all-purpose yards and 26 touchdowns in his final two seasons.

**Personal:** Quinton Emanuel Taylor ... Born 12/16/93 in Fredericksburg, VA ... Son of David and Laura Taylor ... Has two older brothers ... Cousin, Cornell Urquhart, played football at Virginia Tech (1982-84) ... Majoring in accounting.

# **LOGAN THOMAS**





2012: Started all 13 games, playing 950 snaps on offense ... Completed 220 of 429 passes for 2,976 yards and 18 touchdowns ... Became the first quarterback since Bobby Owens in 1965 to lead the Hokies in rushing, running for 524 yards and nine scores ... Broke his own school record for total offense with 3,500 yards ... Went 21-for-38, throwing for 230 yards and two touchdowns in the season-opening win over Georgia Tech ... Threw for two touchdowns, going 15-for-23 for 212 yards against Austin Peay ... Had his third 200-plus yard game of the season, throwing for 265 yards and one touchdown at Pittsburgh ... Threw for 144 yards and two touchdowns against Bowling Green, also rushing 15 times for 65 yards and a TD of his own ... Completed 17 of 30 passes for 242 yards, with one throwing and one rushing touchdown against Cincinnati ... Threw for 354 yards on 26-for-49 passing, including a 66yard touchdown toss to Corey Fuller at North Carolina ... Became the all-time leader in career 200-yard passing games under head coach Frank Beamer when he threw for 256 yards and two touchdowns against Duke ... Threw for 207 yards and a touchdown, also adding 99 rushing yards and a touchdown of his own at Clemson ... Carried the ball 22 times for 124 vards and a touchdown. including a 73-yarder for a score, while throwing for 199 yards on 19for-37 passing at Miami ... Rushed for a touchdown, and went 19-for-34

with 298 passing yards and a touchdown against Florida State ... Completed 16 of 33 passes, throwing for two TDs, including the overtime game-winner, and rushing for one of his own at Boston College ... Ran the ball 23 times for 89 yards and a TD, also throwing for 129 yards and a touchdown against Virginia. ... Threw for 193 yards and a touchdown - a fourth quarter strike to Corey Fuller - in the overtime win over Rutgers in the Russell Athletic Bowl ... Completed 20 of 53 passes for 368 yards during spring scrimmages ... Had two touchdown tosses and two interceptions ... Also ran for two scores ... Was picked off three times in the spring game ... Finished 16-for-29 with 214 yards ... Won the George Preas Award as the most valuable offensive player of spring practice ... Named one of the team's permanent captains for 2013.

2011: Started all 14 games and racked up nearly 1,000 snaps on offense ... Completed 234 of 391 passes (59.8 percent) for 3,013 yards with 19 touchdowns and 10 interceptions ... Carried 153 times for 469 net yards and 11 TD on the season ... Broke the school's single-season total offense record set by Tyrod Taylor in 2010 ... His 234 completions, 391 attempts and 3,013 yards passing all rank second in Tech history for a single season behind only Don Strock's records set in 1972 ... Made his first career start against Appalachian State ... Completed 9 of 19 passes for 149 yards and two touchdowns ... Tossed a 7-yard touchdown to Randall Dunn in the second quarter for his first career TD pass ... Rushed three times for 16 yards ... Threw for 91 yards and an interception on 8 of 20 passing at East Carolina ... Racked up 66 yards on 11 carries ... Connected on a 21 of 33 passes for 292 yards and two TD in the win over Arkansas State ... Threw touchdown passes to D.J. Coles and Danny Coale to go against two interceptions ... Carried eight times for 28 yards ... Passed for 229 yards on 22 of 33 passing and an interception in the win at Marshall ... Also ran for 8 yards on three carries, including a 5-yard first quarter TD ... Threw for 125 yards on 15 of 27 passing with an interception against Clemson ... Rushed for 8 yards on 12 carries ... Completed 23 of 25 passes (92 percent) for 310 yards and three touchdowns in the win over Miami ... Carried 11 times for 38 yards and two TDs, including the game-winning rush from 19 yards out on fourth-and-one with 56 seconds remaining ... His 92 percent completion rate set a singlegame record under Frank Beamer for a Tech QB (minimum 20 attempts) ... Named ACC Offensive Back of the Week ... Threw for 280 yards and two touchdowns on 17 of 32 passing at Wake Forest ... Also rushed for two scores on 11 carries while gaining 30 yards on the ground ... Completed 22 passes on 36 attempts for 268 yards and a touchdown against Boston College ... Ran for a score while picking up 60 yards on the ground on 16 carries ... Threw 28 passes against Duke, completing 17 for 190 yards ... Had a touchdown pass against two interceptions ... Also carried 10 times for 27 yards ... Accounted for all five touchdowns at Georgia Tech, throwing for three scores while rushing for TDs of one yard and 12 yards ... Named ACC Offensive Back of the Week for the second time on the season ... Was 7 of 13 passing for 209 yards ... Hit Danny Coale with a 63-yard TD strike in the second quarter ... Finished with 70 yards on 18 rushing attempts ... Threw for two scores and ran for a 23-yard TD against UNC ... Was 19 of 32 passing for 195 yards ... Added 32 yards on 13 carries ... Completed 13 of 21 passes for 187 yards and two touchdowns at Virginia ... Also had a 14-yard TD run in the first quarter and finished with seven carries for 27 yards ... Threw for 274 yards on 22 of 44 passing with a touchdown against two interceptions in the ACC Championship Game against Clemson ... Connected with D.J. Coles for a 45-yard TD in the first guarter ... Picked up two yards on the ground ... Threw for 214 yards and rushed for 53, including a touchdown, in the Sugar Bowl against Michigan ... Earned the George Preas Award, given to the offensive MVP of spring practice.

**2010:** Saw action in seven games, including a couple brief appearances as a receiver ... Attempted 26 passes, completing 12 for 107 yards ... Did not throw for a touchdown or an interception ... Worked four plays under center to finish up the ECU game ... Lined up as a receiver and caught a 2-yard touchdown pass against Wake Forest ... Also got 28 snaps at quarterback, hitting 3 of 8 passes for 22 yards and running three times for 15 yards ... Played 29 snaps against Duke, completing 6 of 14 passes for 52 yards and running twice for 14 yards ... Was in for a play as a receiver at UNC ... Was forced into the Miami game for one play and completed a 24-yard pass on a third-and-16 play ... Worked 11 snaps against Virginia, hitting his only pass for a 6-yard gain ... Earned Iron Hokie honors during off-season workouts ... Completed 40 of 70 passing attempts (.571) for 612 yards during Tech's five spring scrimmages ... Tossed four TD passes and just one interception ... Had two touchdown passes and tossed two interceptions during the Maroon-White game ... Hit on 10 of 21 attempts in that game for 131 yards ... Also ran

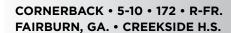
five times for a game-high 37 yards ... Earned the George Preas Award as the offensive MVP of the spring.

**2009:** Competed for the No. 2 quarterback duties during the preseason ... Traveled and dressed for all the games ... Helped signal in the offensive plays ... Did not see action and was redshirted ... Picked up Iron Hokie honors during off-season workouts ... His 315-pound power clean was a position record ... Earned 100% Effort Awards for four of the team's six pre-spring 6 a.m. workouts ... Scrambled 35 yards for a touchdown in Tech's third spring scrimmage ... Completed 9 of 13 passes for 116 yards during the final spring scrimmage ... Was 6-for-12 passing overall in the Maroon-White game for 34 yards and a touchdown ... Won the Paul Torgersen Award as the top offensive newcomer of spring practice.

**High School:** A star athlete for Coach Jeff Woody ... Rated the No. 19 overall prospect nationally by SuperPrep ... Ranked the top tight end prospect nationally, the No. 71 overall player and the No. 4 player in the state by Rivals ... Listed as the No. 33 overall player in the country by PrepStar ... Ranked the top player in the state of Virginia and the No. 1 tight end in the country by SuperPrep ... Rated the No. 4 overall prospect in Virginia by The Roanoke Times ... Listed as the No. 3 tight end prospect in the nation by Scout.com ... Listed the No. 6 athlete prospect nationally by Tom Lemming, earning second-team All-America honors from MaxPreps ... Rated the No. 9 athlete, and the No. 103 overall prospect in the country by ESPN.com's recruiting service ... A member of the PrepStar Top 100 Dream Team ... A SuperPrep and PrepStar All-American ... A member of the SuperPrep Elite 50 Team ... An ESPNU Top 150 player ... A member of the Rivals100 Team ... A member of SuperPrep's Mid-Atlantic Team ... Named to PrepStar's All-Atlantic Region Team as a tight end ... Named the Associated Press Group AA player of the year in Virginia ... Completed 118 of 204 passes for 1,535 yards and 20 touchdowns as a quarterback his senior season ... Competed in the U.S. Army All-American Bowl in San Antonio, catching two passes ... Threw four touchdown passes in a 50-46 loss to James Monroe in the Group AA Division 3 championship game in December ... Ran for 842 yards and 11 touchdowns as a senior ... As a defensive back, recorded 80 tackles and intercepted four passes ... Had more than 1,500 yards of total offense his junior season ... Caught 55 passes as a receiver his sophomore season.

**Personal:** Logan Lamont Thomas ... Born 7/1/91 ... Son of Eddie and Kim Tarazona ... Graduated with a degree in human development ... Working on a second degree in psychology.





**2012:** Worked at cornerback while redshirting ... Recorded a 230-pound bench press and a 320-pound front squat during off-season testing ... Had two tackles and broke up a pass during the first spring practice ... Was in on two tackles during the spring game.

**High School:** A member of the All-Met team as a defensive back by The Atlanta Journal-Constitution for Coach J.T. White at Creekside High ... Finished with 55 tackles and had 14 pass break-ups as a senior ... Also blocked six punts his senior season ... Had three interceptions as a junior – and returned all three for a touchdown ... Listed as the No. 25 cornerback in the country and the No. 34 prospect in Georgia by Rivals ... Ranked as the No. 42 player in the state of Georgia by SuperPrep ... Ranked as the No. 57 cornerback in the country and the No. 59 player in his state by 247Sports ... Listed as the No. 66 cornerback in the country by Scout ... Ranked as the No. 40 cornerback in the country, the No. 352 player in his region and the No. 78 player in the state by ESPN Recruiting Nation.

**Personal:** Davion Cortez Tookes ... Born 10/12/93 in Atlanta ... Son of Anthony Harris and Shun Tookes-Harris ... Has an older sister, a younger sister and four younger brothers ... Enrolled in university studies.



OUTSIDE LINEBACKER • 5-11 • 219 • R-SO. ASHBURN, VA. • BISHOP O'CONNELL H.S.

**2012:** Played in 11 games, appearing on 165 special teams plays and two defensive snaps ... Saw action on special teams in the opener against Georgia Tech, as well as against Austin Peay and at Pittsburgh ... Had one tackle on 14 special teams plays against Bowling Green ... Contributed on special teams against Cincinnati ... Had one tackle while in on 20 special teams plays at North Carolina ... Was in on 16 special teams plays at Clemson ... Was in on 24 special teams plays at Miami ... Recovered a fumble and made one tackle on 23 special teams plays against Florida State ... Saw action on 25 special teams plays at Boston College and against Virginia ... Moved to whip linebacker during spring practice ... Was in on six tackles during the spring game.

**2011:** Joined the team as a walk-on and was redshirted ... Worked at the rover position during the fall ... Switched to the backer position for spring practice ... Collected three tackles during one spring scrimmage and a sack in another.

**High School:** A multi-faceted player for Coach Steve Trimble at Bishop O'Connell High ... Played running back and strong safety in high school, earning first-team all-conference twice ... Was honorable mention All-Met by The Washington Post and a first-team All-DC Sports Fan selection ... Rushed for 763 yards and nine touchdowns and also caught six touchdown passes his senior season ... Defensively, recorded 94 tackles, including three sacks, with four interceptions and three fumble recoveries ... Returned three punts for touchdowns and four kickoffs for scores ... Rushed for 876 yards and six scores his junior season ... Recorded 75 tackles, three interceptions and a defensive touchdown that season ... Also played lacrosse.

**Personal:** Josh Taylor Trimble ... Born 7/14/92 in Fairfax, VA ... Son of Gretchen Trimble and the late Steve Trimble ... Majoring in apparel, housing and resource management with a concentration in consumer studies.

# **JACK TYLER**

LINEBACKER • 6-1 • 225 • R-SR. OAKTON, VA. • OAKTON H.S.

58

2012: A second-team All-ACC and first-team Coaches All-ACC selection at linebacker ... Started all 13 games ... Played 873 plays, including 819 on defense and 54 more on special teams ... Tech's leading tackler on the year, registering 119 stops ... Included in that total were 13.0 tackles for loss and 2.5 sacks ... Also had 13 quarterback hurries and three pass break-ups ... Got out to an impressive start as he made 17 tackles, including one for loss, in the season opener against Georgia Tech ... Was named ACC Linebacker of the Week for his impressive performance in the victory over the Yellow Jackets ... Led the team with eight tackles against Austin Peay ... Tallied

<b>JACK</b>	<b>TYL</b>	ER					)
Tackles	G	UT	ΑT	Tot.	Loss	Sacks	PBU
2010	14	13	12	25	6- 12	0- 0	1
2011	14	20	22	42	2.5- 16	1.5- 13	0
2012	13	55	64	119	13- 44	2.5- 20	3
Career	41	88	98	186	21.5- 72	4- 33	4

Jack Tyler

10 tackles at Pittsburgh ... Broke up a pass and added seven tackles against Bowling Green ... Notched 11 tackles and five QB hurries against Cincinnati ... Sacked North Carolina's quarterback for a 9-yard loss as part of his seven total tackles in the game, 2.5 of which combined for a total of 12 lost yard ... Made eight tackles against Duke ... Had 2.5 TFL, including a sack for an 8-yard loss as part of a nine-tackle performance at Clemson ... Made eight tackles, including two for loss at Miami ... Tallied eight tackles and two hurries against Florida State ... Made 10 tackles and added three hurries at Boston College ... Had nine tackles and a hurry in the win over Virginia ... Broke up a pass and made seven tackles in the overtime win over Rutgers in the Russell Athletic Bowl ... Was in on three tackles during the first spring scrimmage ... Named one of the Hokies' permanent team captains for 2013 at the completion of spring practice.

2011: Played in all 14 games, starting four at mike linebacker ... Played over 300 snaps on defense and 67 on special teams ... Had 42 tackles, including 2.5 tackles for loss and 1.5 sacks, along with a fumble recovery and five quarterback hurries on the season ... Played eight snaps on special teams and three on defense against Appalachian State ... Assisted on a special teams tackle at ECU ... Posted a solo tackle on special teams in the win over Arkansas State ... Credited with two assisted tackles on special teams in the win at Marshall ... Saw brief action on special teams against Clemson ... Picked up a special teams tackle in the win over Miami ... Worked seven plays on special teams at Wake Forest ... Played a snap on defense against BC while also seeing time on special teams ... Made a solo tackle on coverage at Duke ... Started at mike linebacker at Georgia Tech and led the team with 12 stops, including five solo ... Added a sack for six lost yards ... Saw action for 48 defensive snaps at linebacker against UNC and had three tackles to along with two hurries ... Started at mike linebacker at Virginia and made six tackles ... Made a key stop on fourth down in the first quarter on the UVa six-yard line to halt a drive ... Also recovered a fumble in the second quarter and had a QB hurry ... Made another start in the ACC Championship Game against Clemson and made eight tackles, including one for loss ... Had seven tackles, including half a sack, in the Sugar Bowl against Michigan ... Earned the Frank O. Moseley Award, given to the defensive player who exhibits the most hustle during the off-season and spring workouts.

**2010:** Played in every game ... Picked up a start at mike linebacker in the Orange Bowl game ... Started on the kickoff team ... Contributed 25 total tackles, including six behind the line ... Had a tackle on special teams during the Boise State game ... Got three plays at linebacker and eight on special teams



pressed 360 pounds and had a 365-pound front squat during off-season work outs ... Was held out of spring contact work due to back problems.

**2009:** Bench pressed 360 pounds in August when the incoming freshmen were tested ... Practiced at mike linebacker during the fall while redshirting ... Had three tackles, including a tackle for loss during one of the team's spring scrimmages ... Led the defense in tackles during the Maroon-White game with six.

**High School:** A four-year letterman for Joe Thompson at Oakton ... Played linebacker, fullback and tight end during his career ... Was named the state defensive player of the year as a senior after posting a school-record 147 tackles to go with five interceptions, three sacks and a pair of defensive touchdowns ... Named the district and region defensive player of the year ... Had 398 tackles and 10 interceptions for his career ... Set a school mark for tackles in a game with 27 ... Helped the team to a state title as a freshman ... A three-year letterman in lacrosse, winning all-district honors twice and all-region recognition as a senior.

**Personal:** Jack Connor Tyler ...Born 11/27/90 in Fairfax, VA ... Son of Tim Tyler and Maggie Mueller-Tyler ... Majoring in apparel, housing and resource management with a concentration in residential property management.



LINEBACKER • 6-0 • 215 • R-FR. LORTON, VA. • SOUTH COUNTY H.S.

**2012:** Was slowed by knee issues during the fall and redshirted ... Recorded a 365-pound bench press in fall scout team testing ... Worked at the mike linebacker spot during the spring ... Posted three tackles behind the line during the spring game.

High School: A member of the PrepStar All-Atlantic Region squad for Coach Pete Bendorf at South County High ... A first-team Group AAA all-state selection at linebacker by both VirginiaPreps and the Virginia High School Coaches Association ... A first-team All-Met selection his senior year by The Washington Post ... Had 96 tackles, including 15.5 for loss and 4.5 sacks, to go along with three forced fumbles as his team made it to Virginia Group AAA Division 5 final ... The Patriot District defensive player of the year as a senior ... A first-team All-Patriot District and All-Northern Region choice as a linebacker his senior season ... Finished with 92 tackles as a junior ... Listed as the No. 41 outside linebacker in the country and the No. 11 prospect in Virginia by Rivals ... Rated the No. 13 prospect in Virginia by both The Roanoke Times and SuperPrep ... Ranked as the No. 45 outside linebacker in the country and the No. 12 player in his state by 247Sports ... Listed as the No. 66 outside linebacker in the country by Scout ... Ranked as the No. 35 outside linebacker in the country, the No. 44 player in his region and the No. 7 player in the state by ESPN Recruiting Nation.

**Personal:** Devin K. Vandyke ... Born 3/12/94 in Fairfax, VA ... Son of James Vandyke and Gifty Addy ... Has an older brother, Ronny, who plays football for the Hokies, as well as an older sister and a younger sister ... Majoring in business.



37 RONNY VANDYKE

OUTSIDE LINEBACKER • 6-3 • 211 • R-SO. LORTON, VA. • SOUTH COUNTY H.S.

**2012:** Played in all 13 games, making two starts ... Was in on 391 plays, including 239 special teams plays and 152 defensive snaps ... Saw action on special teams in the opener against Georgia Tech ... Was in on 13 defensive snaps against Austin Peay ... Appeared on 10 special teams plays at Pittsburgh ... Had two tackles and a QB hurry against Bowling Green ... Notched two tackles while contributing on special teams and defense ... Made three tackles including one for loss at North Carolina ... Had three tackles against Duke ... Made two tackles at Clemson ... Had two tackles at Miami ... Saw limited action on defense but was in on 28 special teams plays against Florida State ... Made a tackle at Boston College ... Made five tackles in the win over Rutgers in the Russell Athletic Bowl ... Earned Super Iron Hokie honors during off-season testing ... Had three tackles in each of the last two spring scrimmages.

**2011:** Was redshirted after missing key practice time in the preseason with an injury ... Worked at the rover position when he returned to practice ... Switched to whip for the spring Won the Paul Torgersen Award as the top defensive newcomer of spring practice

**High School:** An All-America selection for Coach Pete Bendorf by SuperPrep and PrepStar ... A first-team all-state selection at the Group AAA level by The Associated Press and a second-team all-state selection as a defensive back by VirginiaPreps ... A first-team All-Met selection by The Washington Post ... Made 106 tackles, including 13 for loss, as a senior ... Intercepted three passes (returning two for touchdowns) and blocked three punts. ... A preseason All-American by SuperPrep and PrepStar ... Missed his entire junior season with a shoulder injury ... Rated the No. 7 safety in the country by Tom Lemming on MaxPreps ... Listed as the No. 21 safety in the country and the No. 8 player in the state by Rivals ... Rated the No. 11 player in the state of Virginia by The Roanoke Times ... Ranked as the No. 11 player in the state on the Virginia 43 and the No. 32 defensive back in the country by SuperPrep ... Listed as the No. 18 safety in the country by Scout ... Ranked as the No. 48 safety in the country by ESPN.com/Scouts, Inc. ... Rated the No. 42 defensive back in the country in SuperPrep's preseason edition.

**Personal:** Ronald K. Vandyke ... Born 11/3/92 in Fairfax, VA ... Son of Gifty Addy ... Younger brother, Devin, plays for the Hokies ... Majoring in pyschology.

 Tackles
 G
 UT
 AT
 Tot.
 Loss
 Sacks

 2012
 13
 17
 4
 21
 2.0-4
 0-0





ASHBURN VA. • STONE BRIDGE H.S.

**2012:** Started 10 games at left guard, playing over 500 offensive snaps ... In his first start, was in on all 72 offensive snaps and graded out at 81 percent to help the Hokies top Georgia Tech ... Played 48 snaps and graded

hokiesports.com 7

out at 85 percent against Austin Peay ... Saw limited action due to injury at Pittsburgh, but graded out at 88 percent, playing 30 snaps ... Missed the Bowling Green and Cincinnati games due to injury ... Returned to action at North Carolina but was only in on 43 offensive snaps ... Graded out at 89 percent while in on all 79 snaps at Clemson ... Was in on just 42 plays at Miami ... Had three knockdowns while in on 49 snaps against Florida State ... Was in on 71 snaps, grading out at 87 percent and adding four knockdowns at Boston College ... Was limited to just 25 plays in the win over Virginia ... Made the start against Rutgers in the Russell Athletic Bowl ... An Iron Hokie in off-season testing ... Saw work at guard and center during the spring ... Saw limited practice time during the spring due to ankle troubles ... Saw more work at center than guard ... Was held out of the spring game.

**2011:** Played in two games ... Totaled 37 snaps on offense and 12 on special teams for a total of 49 ... Played 29 snaps and graded 89 percent against Appalachian State ... Played eight snaps on offense and two on special teams at ECU before suffering a broken foot ... Was given the Coaches' Award for his exceptional spring.

**2010:** Played in five games ... Saw his first four snaps in the East Carolina game ... Got 10 plays in the Central Michigan game ... Picked up 19 snaps with a knockdown block against Wake Forest ... Posted a knockdown while playing 25 snaps in the Duke game ... Played a three-snap series in the Virginia game ... Was a Super Iron Hokie during off-season workouts ... Turned in a 410-pound bench press and a 440-pound front squat ... Topped the offensive linemen with 380-pound clean, a 370-pound push jerk, a 35-inch vertical jump and a 4.29 timing in the NFL shuttle ... Worked in the top spot at left guard in the absence of starter Greg Nosal ... Earned the Dr. Richard Bullock Award after showing the most improvement among offensive players during spring workouts.

**2009:** Bench pressed 400 pounds after reporting in August ... Began practice working at right guard ... Suffered a shoulder injury in an early practice and underwent surgery ... Sat out the season and was redshirted ... Returned for off-season workouts and tied for the fourth-best back squat on the team at 530 pounds ... Had the top vertical jump among the offensive linemen at 34 inches ... Earned 100% Effort Awards for four of the team's six pre-spring 6 a.m. workouts ... Spent spring practice working at left guard.

High School: Helped lead Coach Mickey Thompson's team to a 2007 state title ... Ranked the No. 18 prospect in Virginia by The Roanoke Times ... Listed as the No. 44 defensive tackle nationally by ESPN/Scouts, Inc. ... Listed as the No. 59 defensive tackle prospect in the nation by Scout.com ... Rated the No. 44 defensive tackle prospect in the nation and the No. 23 player in the state by Rivals ... Ranked the No. 28 player in the state of Virginia by SuperPrep ... A member of SuperPrep's Mid-Atlantic Team ... Named to PrepStar's All-Atlantic Region Team as a defensive lineman ... An honorable mention selection to the All-Met team by The Washington Post ... A first-team All-Group AAA selection as an offensive lineman his junior season.

**Personal:** David Wang ... Born 10/28/90 in Reston, VA ... Son of Robert and Nancy Wang ... His parents were both members of the Chinese Olympic team in the 1970s ... Brother of former Hokie Ed Wang ... Graduated with a degree in management ... Working on a second degree in marketing.



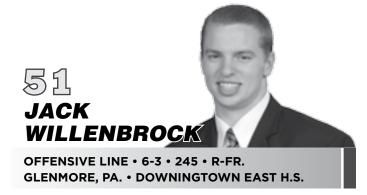


OFFENSIVE LINE • 6-2 • 291 • R-SO. ASHBURN VA. • STONE BRIDGE H.S.

**2012:** Moved to the offensive line as a guard ... Worked with the scout team ... Recorded a 310-pound bench press, a 420-pound low box squat during off-season testing ... Continued to work at guard during the spring. **2011:** Was redshirted while working on the scout team defense.

**High School:** A two-sport athlete at Floyd E. Kellam High School ... Started for three years for Coach Chris Dewitt playing both tight end and on the defensive line ... A three-time, second-team all-district pick in football ... Served as a team captain as a senior ... Ranked the No. 34 player for the South Hampton Roads by The Virginian Pilot ... Also was a four-year starting center in basketball and was team captain for two years ... Helped Kellam to a 27-1 record, district and regional titles and a berth in the state tournament in 2011 ... Named honorable mention all-district as a senior in basketball.

**Personal:** Rosley E. Ward ... Born on 6/2/93 in Norfolk, VA ... Son of Carroll and Alice Ward ... Majoring in apparel, housing and resource management with a concentration in consumer studies.



**2012:** Worked on the offensive line while redshirting ... Recorded a 360-pound bench press and a 475-pound low box squat during off-season testing ... Was tried briefly at tight end during the spring before returning to center

**High School:** A member of the PrepStar All-East Region squad for Coach Mike Matta at Downingtown East High ... A first-team choice to The Daily Local's all-area team as an offensive lineman his senior season ... Ranked as the No. 32 player in the state of Pennsylvania by SuperPrep ... Listed as the No. 73 offensive guard in the country by Scout ... Ranked as the No. 62 offensive guard in the country, the No. 106 player in his region and the No. 32 player in the state by ESPN Recruiting Nation ... Ranked as the No. 88 offensive guard in the country and the No. 52 player in his state by 247Sports.

**Personal:** Jack Stefon Willenbrock ... Born 2/10/94 in West Chester, PA ... Son of Pete and Stephanie Willenbrock ... Has a younger sister and an older brother ... Majoring in business.



LINEBACKER • 6-2 • 230 • R-JR. LEESBURG, VA. • LOUDOUN COUNTY H.S.

**2012:** Played in all 13 games, making one start ... Was in on 303 plays, including 220 special teams plays and 83 defensive snaps ... Tallied seven tackles, including one for a loss, and three quarterback hurries ... Saw time on special teams in the season-opening win over Georgia Tech ... Made first career start against Austin Peay ... Assisted on two tackles, while seeing time on special teams at Pittsburgh ... Made two tackles and added a hurry against Bowling Green ... Was in on 28 special teams plays against Cincinnati ... Saw action on 20 special teams plays at North Carolina ... Contributed on 13 special teams plays against Duke and 16 plays at Clemson ... Was in on 16 special teams plays at Miami ... Saw action on 17 special teams plays against Florida State ... Was in on 19 special teams plays at Boston College ... Made one tackle while in on 19 special teams plays against Virginia ... Saw plenty of action on special teams against Rutgers in the Russell Athletic Bowl ... Had three tackles and a QB hurry in the second spring scrimmage ... Was held out of the spring game.

foot.

2011: Played in all 14 games, mostly on special teams ... Played 13 snaps on defense and 171 on special teams ... Had a tackle in first collegiate action against Appalachian State ... Assisted on a tackle while seeing action for 12 special teams plays at ECU ... Worked 11 special teams plays in the win over Arkansas State ... Saw action on 13 special teams plays at Marshall and five against Clemson ... Picked up a solo tackle on special teams in the win over Miami ... Worked 18 special teams snaps at Wake Forest ... Made an unassisted tackle on coverage against BC ... Had two tackles on coverage at Duke ... Returned a kickoff 14 yards at Georgia Tech ... Notched two solo tackles on special teams against UNC ... Registered two more tackles on special teams at Virginia ... Worked 15 snaps on coverage in the ACC Championship Game against Clemson.

**2010:** Was redshirted after being slowed by a hamstring injury during the preseason ... Worked mainly at the backer spot but got a brief look at mike linebacker ... Had the third best NFL shuttle (4.37) among the inside linebackers during off-season workouts ... Spent six spring practices at backer, then moved to the mike spot ... Had three tackles and a hurry in Tech's third spring scrimmage ... Intercepted a pass in scrimmage four.

**2009:** Came to Tech in January directly from high school ... Was limited during winter workouts by a knee injury from his high school season ... Was in on six tackles during the team's first major scrimmage of the spring ... Had a sack and a fumble recovery in another scrimmage ... Posted four tackles, including two for losses, in the Maroon-White game.

**High School:** Named first-team all-state by The Associated Press and the VHSCA for the Group AA level ... A first-team All-Met selection by The Washington Post ... Posted 173 tackles as a senior for Coach Todd Hill at Loudoun County, including 24 for loss and 11 sacks ... Also had 12 forced fumbles ... Had 163 tackles on defense as a junior ... Also had 36 catches for 481 yards ... Finished his career with 27 straight double-digit tackling performances ... A postseason SuperPrep All-American ... Rated the No. 11 prospect in Virginia by The Roanoke Times ... Listed as the No. 12 inside linebacker in the country and the No. 13 player in the state by Rivals ... Ranked the No. 23 middle linebacker in the country and the No. 21 player in the state by Scout.com ... Listed as the No. 78 athlete in the country by ESPN/Scouts Inc. ... Ranked as the No. 12 player on the Virginia 37 by SuperPrep.

**Personal:** Chase Christopher Williams ... Born 10/16/91 in Houston, TX ... Son of Gregg and Leigh Ann Williams ... Majoring in management.

Tackles	G	UT	AT	Tot.	Loss	Sacks
2011	14	6	4	10	0-0	0-0
2012	13	2	5	7	1-3	0-0
Career	27	8	9	17	1-3	0-0

95 NIGEL WILLIAMS

DEFENSIVE TACKLE • 6-3 • 271 • R-FR. RICHMOND, VA. • BENEDICTINE H.S.

**2012:** Worked at defensive tackle while redshirting ... Recorded a 400-pound low box squat and a 300-pound push jerk in off-season testing ... Registered a sack and three tackles in the first spring scrimmage ... Had a tackle during the spring game.

TYREL WILSON **Tackles** G UT Sacks AT Tot. Loss 2010 14 2 1 3 0- 0 0- 0 2011 14 14 15 29 3- 24 2.5-23 2012 13 20 7 27 7- 29 4.5 - 2323 Career 10-53

High School: A member of the PrepStar All-Atlantic Region squad for Coach Greg Lilly at Benedictine High ... A first-team Virginia Independent School Division I all-state selection as a defensive lineman following both his junior and senior seasons ... Also a first-team All VIS Division I choice as a tight end his senior year ... A first-team All-Met selection at tight end by The Richmond Times-Dispatch as a senior ... Was used as an H-back, fullback and tight end in the running game ... Had 13 receptions for 169 yards and two scores ... On defense, had 57 tackles (34 solo), including 20.5 for loss and eight sacks ... Recorded 17.5 tackles for a loss and 6.5 sacks as a junior ... Also caught 15 passes for 236 yards from his tight end position as a junior ... Ranked as the No. 35 defensive tackle in the country and the No. 16 player in his state by 247Sports ... Listed as the No. 49 defensive tackle in the country and the No. 15 prospect in Virginia by Rivals ... Rated the No. 11 prospect in Virginia by The Roanoke Times ... Ranked as the No. 12 player in the state of Virginia by SuperPrep ... Listed as the No. 82 defensive tackle in the country by Scout ... Ranked as the No. 100 defensive end in the country, the No. 110 player in his region and the No. 22 player in the state by ESPN Recruiting Nation.

**Personal:** Nigel L. Williams ... Born 12/20/93 in Richmond, VA ... Son of Lamar and Charlene Williams ... Has two younger brothers ... Enrolled in university studies.

# TYREL WILSON

1LSON • 6-1 • 225 • R-SR.

DEFENSIVE END • 6-1 • 225 • R-SR. HAMPTON, VA. • HAMPTON H.S.


**2012:** Played in all 13 games, making three starts ... Was in on 378 plays, including 311 on defense and 67 on special teams ... Recorded 27 tackles on the year, including 7.0 for loss and 4.5 sacks ... Also had eight quarterback hurries, a forced fumble and a fumble recovery ... Saw time on 34 defensive snaps, as well as special teams, making four tackles in the opener against Georgia Tech ... Made two tackles including a sack for a 4-yard loss against Austin Peay ... Had three tackles at Pittsburgh ... Tallied three tackles and a sack against Bowling Green ... Had three tackles, including one for loss, against Cincinnati ... Was credited with two tackles and two hurries at North Carolina ... Made three tackles, including one for a 9-yard loss at Clemson ... Recorded

two tackles at Miami ... Forced a fumble and helped on a sack, finishing the Florida State game with three tackles ... Made two tackles, including a sack for a 4-yard loss at Boston College ... Got the start and recovered a key fumble in the overtime defeat of Rutgers in the Russell Athletic Bowl ... Was an Iron Hokie in off-season testing ... Was held out of work during the spring due to a sprained left

first spring

Tyrel Wilson

hokiesports.com



2011: Played in all 14 games, starting two ... Played 326 snaps on defense and 53 on special teams ... Had 29 tackles, including three tackles for loss and 2.5 sacks, along with eight quarterback hurries on the season ... Was in on four tackles, including two solo and 1/2 a tackle for loss against Appalachian State ... Had three tackles, including two solo at ECU ... Credited with a hurry in 22 defensive snaps in the win over Arkansas State ... Recorded three tackles on 16 defensive snaps while also working six plays on special teams at Marshall ... Was in for six snaps at defensive end against Clemson ... Stepped in at defensive end in the Miami game after James Gayle went out with an injury in the first quarter ... Had a team-high four QB hurries and two tackles during 50 defensive snaps ... Made first career start at Wake Forest game and racked up five tackles, including a sack for nine lost yards ... Worked 51 snaps against BC and had two tackles, along with three QB hurries ... Worked seven plays on defense and three on special teams at Duke ... Started at defensive end at Georgia Tech and had seven tackles to along with 1.5 sacks for 14 lost yards ... Saw brief action at defensive end against UNC ... Tallied three tackles in 16 total plays at Virginia ... Worked 15 total plays against Clemson in the ACC Championship Game, including six at end ... Tied for the top front squat among the defensive ends at 440 pounds.

2010: Played in every game ... Started on the kickoff team ... Also worked at defensive end ... Picked up a tackle on kickoff coverage against JMU ... Had eight special team plays versus ECU and six at Boston College ... Picked up seven plays on special teams in the NC State game and nine against Wake Forest ... Had three plays at end and nine on special teams against Duke ... Collected a tackle on coverage in the Virginia game ... Picked up another one against Florida State in the ACC title game ... Had a 405-pound front squat ... Had a pair of tackles in each of the team's first two spring scrimmages and a sack in the third ... Was also in on a sack during the Maroon-White game.

2009: Did not join the team until school started due to an injury ... Was sidelined all fall and redshirted ... Went through off-season workouts ... Posted a 450-pound back squat ... Got some work at both end positions during spring practice ... Had two tackles during one spring scrimmage and a quarterback sack in another ... Posted five tackles, a sack and forced a fumble during the Maroon-White game.

**High School:** A top player for Coach Mike Smith ... Rated the No. 45 prospect in Virginia by The Roanoke Times ... Ranked the No. 61 inside linebacker prospect nationally by Rivals ... Ranked the No. 45 player in the state of Virginia by SuperPrep ... A member of SuperPrep's Mid-Atlantic Team ... Named to PrepStar's All-Atlantic Region Team as a linebacker ... A first-team All-Group AAA selection by the Associated Press as a linebacker his senior season ... A first-team member of The Daily Press Football All-Stars team ... A first-team All-Group AAA selection by the Virginia High School Coaches Association his junior season.

Personal: Tyrel Demonte Wilson ... Born 1/29/90 ... Son of James and Shari Wilson ... His dad played football at the University of Tennessee ... Majoring in chemistry.



**OAKTON, VA. • FLINT HILL SCHOOL** 

2012: Battled in the preseason for the starting job, but ended up redshirting ... Recorded a 190-pound bench press, a 225-pound front squat and a 180-pound push jerk in fall scout team testing ... Missed work in the spring due to a strained quad.

High School: Lettered three times for Coach Michael Wright at Flint Hill School ... A first-team All-Met selection as a kicker his senior year, as named by The Washington Post ... Was also all-state (VISAA) and all-district ... Made four field goals (long of 43 yards) and all 30 PATs ... Averaged 47.1 yards per punt.

Personal: Erich Albert Windmuller III ... Goes by "Hunter" ... Born 5/3/94 in Fairfax, VA ... Son of Erich and Ashley Windmuller ... Father graduated from Virginia Tech ... Uncle, the late Denny Windmuller, lettered in football at Virginia Tech in 1977 and 1978 ... Has an older sister ... Majoring in business.



2012: Signed with Tech in 2012, but deferred his enrollment until January of 2013 ... Joined the team in January and went through off-season workouts ... Got work at fullback during spring practice ... Had a tackle on special teams in the spring game.

High School: Joins a long line of "Springers" to come to Tech, including Derrick and Antoine Hopkins, Macho Harris, Cris Hill, Jim Davis and Noland Burchette ... A member of the PrepStar All-Atlantic Region squad ... Named the "Sleeper of the Year" in the state of Virginia by The Roanoke Times ... Ran for 607 yards and 15 touchdowns this season, with a 13.0-yard rushing average as a senior ... Had 37 tackles, two sacks and an interception on defense his senior season ... An honorable mention All-Met selection at running back by The Richmond Times-Dispatch as a senior ... A first-team All-Capital District selection his final season ... Listed as the No. 29 prospect in Virginia by Rivals ... Ranked as the No. 35 player in the state of Virginia by SuperPrep ... Ranked as the No. 41 running back in the country, the No. 93 player in his region and the No. 21 player in the state by ESPN Recruiting Nation ... Ranked as the No. 90 "athlete" in the country and the No. 33 player in his state by 247Sports.

Personal: Jerome Elex Wright ... Born 1/30/94 in Richmond, VA ... Son of Jerome Wright, Jr. and Sonya Wright ... Has a younger sister ... Enrolled in university studies.

# 2013 RECRUITING CLASS

# **KYLE CHUNG**

OFFENSIVE LINE • 6-4 • 280 • FR.
PONTE VEDRA BEACH, FLA. • PONTE VEDRA H.S.

**High School:** Played for Coach Mike Loyd at Ponte Vedra High ... Ranked as the No. 23 tight end-Y in the country, the No. 460 player in his region and the No. 168 player in the state by ESPN Recruiting Nation ... Rated the No. 29 tight end in the country and the No. 100 player in Florida by 247Sports ... Listed as the No. 49 tight end in the country by Scout ... Was a selection to the Times-Union's Super 24 team ... Also played lacrosse.

**Personal:** Kyle Eugene Chung ... Born 1/6/95 in Falmouth, MA ... Son of Eugene and Liza Chung ... Father was an All-American offensive lineman at Virginia Tech and an NFL player who now coaches in the NFL with the Kansas City Chiefs ... Has a younger brother ... Contemplated major is business marketing.

# CHARLES CLARK, JR.

FREE SAFETY • 6-0 • 180 SUFFOLK, VA. • KING'S FORK H.S.

**High School:** Played for former Hokie football player Joe Jones at King's Fork High ... Listed as the No. 29 prospect in Virginia by Rivals ... Rated the No. 21 prospect in Virginia by The Roanoke Times ... Ranked as the No. 22 player in Virginia in SuperPrep's preseason issue ... Ranked as the No. 26 cornerback in the country and the No. 14 player in his state by 247Sports ... Listed as the No. 62 cornerback in the country by Scout ... Ranked as the No. 68 safety in the country, the No. 145 player in his region and the No. 34 player in the state by ESPN Recruiting Nation ... A second-team Group AAA all-state selection by Virginia Preps ... A first-team All-Eastern Region selection at defensive back ... The Southeastern District Defensive Player of the Year both his junior and senior seasons ... A firstteam All-Tidewater selection by The Virginian Pilot as a senior after picking off four passes, returning three of them for touchdowns ... A two-time All-Tidewater first-team selection ... A first-team all-district defensive back and second-team running back ... First-team All-757 ... Had 57 tackles as a senior ... Returned six punts for 188 yards and a touchdown his senior year ... Recorded 58 tackles and recovered five fumbles as a junior ... Rushed for 788 yards and six touchdowns as a running back his junior season ... Also played basketball and ran track.

**Personal:** Charles Edward Clark, Jr. ... Born 4/19/95 in Philadelphia, PA ... Son of Charles, Sr., and Lashonda Clark ... Has an older brother and two younger sisters ... Contemplated majors are human nutrition, food and exercise or human development.

## **HOLLAND FISHER**

FREE SAFETY • 6-2 • 200 MIDLOTHIAN, VA. • MANCHESTER H.S.

**High School:** Played for Coach Tom Hall at Manchester High ... Listed as the No. 3 outside linebacker in the country by Scout ... Rated as the No. 83 overall player in the country, the No. 10 safety in the country and the No. 7 prospect in Virginia by Rivals ... Ranked as the No. 160 player in the country by PrepStar ... Rated the No. 8 prospect in Virginia by The Roanoke Times ... Ranked as the No. 9 player in Virginia in SuperPrep's preseason issue ... Ranked as the No. 36 overall player in the country, the No. 4 outside linebacker in the country and the No. 3 player in his state by 247Sports ... Ranked as the No. 8 safety in the country, the No. 16 player in his region and the No. 7 player in the state by ESPN Recruiting Nation ... A member of the ESPN 150, ranked 98th ... An Under Armour All-America Game selection ... Participated in the Gridiron Kings and The Opening ... A preseason SuperPrep All-American ... Had 72 tackles, including 11 for a loss and five sacks, with five forced fumbles and one interception in an injury-

shortened senior season ... Recorded 93 tackles, including 11 for a loss, and four sacks as a junior ... Also caught 10 passes for 207 yards and three touchdowns as a tight end his junior season.

**Personal:** Holland Tyrone Fisher ... Born 10/12/94 in Kilmarnock, VA ... Son of Melissa Fisher and Holland Fisher, Sr. ... Has an older brother and a younger brother ... Wants to get into either sports medicine or sports management.

## **KENDALL FULLER**

CORNERBACK • 5-11 • 180
BALTIMORE, MD. • OUR LADY OF GOOD COUNSEL

High School: Listed as the No. 9 overall prospect in the country, the No. 2 cornerback in the nation and the No. 1 prospect in Maryland by Rivals ... Ranked as the No. 21 player in the country by PrepStar ... Ranked as the No. 1 player in the area of Maryland/D.C./Delaware/West Virginia in SuperPrep's preseason issue ... Ranked as the No. 31 player in the country, the No. 3 cornerback in the country and the No. 2 player in his state by 247Sports ... Listed as the No. 3 cornerback in the country by Scout ... Ranked as the No. 5 cornerback in the country, the No. 3 player in his region and the No. 1 player in the state by ESPN Recruiting Nation ... Rated as the No. 55 overall player in the country and the No. 3 cornerback by MaxPreps ... A member of the ESPN150, ranked 18th ... A PARADE First-Team All-American as an athlete ... A U.S. Army All-America Game selection ... A second-team All-American by MaxPreps ... The Gatorade State Player of the Year in Maryland ... The U.S. Army All-American Defensive Player of the Year ... Participated in the Gridiron Kings and The Opening ... A preseason SuperPrep All-American ... The All-Met Offensive Player of the Year, as named by The Washington Post ... Had 44 receptions for 695 yards and seven touchdowns, including three in the WCAC championship game against rival DeMatha ... First-team All-WCAC ... Had three interceptions, eight pass breakups and 28 tackles, including a sack, as teams shied away from his side most of the season ... An All-Met selection at defensive back

**Personal:** Born 2/13/95 in Baltimore, MD ... Son of Vincent Fuller and Nina Dorsey-Fuller ... Has three older brothers, all of whom played or play football for Tech - Vincent, Corey and Kyle ... Cousin of former Hokie football player Damien Russell ... Contemplated majors are accounting or business.

# **BUCKY HODGES**

QUARTERBACK • 6-5 • 230 VIRGINIA BEACH, VA. • SALEM H.S.

High School: Played for Coach Robert Jackson at Salem High ... Listed as the No. 171 overall player in the country, the No. 10 pro-style quarterback in the country and the No. 10 prospect in Virginia by Rivals ... Ranked as the No. 179 overall player in the country by PrepStar ... Rated the No. 4 prospect in Virginia by The Roanoke Times ... Ranked as the No. 5 player in Virginia in SuperPrep's preseason issue ... Ranked as the No. 114 overall player in the country, the No. 4 dual-threat quarterback in the country and the No. 7 player in his state by 247Sports ... Listed as the No. 43 quarterback in the country by Scout ... Ranked as the No. 15 dual-threat quarterback in the country, the No. 40 player in his region and the No. 14 player in the state by ESPN Recruiting Nation ... Rated as the No. 72 overall player in the country and the No. 5 combo quarterback by MaxPreps ... A member of the ESPN300, ranked 277th ... Participated in the Offense-Defense All-America Bowl ... A preseason SuperPrep All-American ... A first-team All-Eastern Region selection as an "athlete" ... A second-team All-Tidewater selection by *The Virginian Pilot* as a senior ... A first-team All-Beach District selection as an "athlete" and second-team selection at quarterback his senior year ... Second-team All-757 ... Completed 126 of 206 for 2,214 yards, with 18 touchdowns and six interceptions his senior

# 2013 RECRUITING CLASS

season ... Also rushed for more than 505 yards and 11 touchdowns as a senior ... Completed 64 percent of his passes for 2,142 yards and 26 touchdowns, with six interceptions as a junior ... Ran for 434 yards and nine touchdowns his junior season.

**Personal:** Temuchin Hodges ... Goes by "Bucky" ... Born 8/8/95 in Virginia Beach, VA ... Son of Temuchin Hodges and Kimberly Thompson ... Has an older brother and a younger sister ... Contemplated major is political science.

# **CEQUAN JEFFERSON**

CORNERBACK • 5-9 • 175 RICHMOND, VA. • HENRICO H.S.

High School: Listed as the No. 57 "athlete" in the country and the No. 17 prospect in Virginia by Rivals ... Ranked as the No. 141 overall player in the country by PrepStar ... Rated the No. 31 prospect in Virginia by The Roanoke Times ... Ranked as the No. 26 player in Virginia in SuperPrep's preseason issue ... Ranked as the No. 33 "athlete" in the country and the No. 20 player in his state by 247Sports ... Listed as the No. 51 cornerback in the country by Scout ... Ranked as the No. 25 "athlete" in the country, the No. 31 player in his region and the No. 9 player in the state by ESPN Recruiting Nation ... A member of the ESPN300, ranked 229th ... Selected to play in the Chesapeake Bowl ... A second-team All-Metro selection at defensive back by The Richmond Times-Dispatch ... A first-team All-Capital District selection as both a defensive back and wide receiver ... A firstteam All-Central Region selection by Virginia Preps ... Caught 25 passes for 653 yards and seven touchdowns as a receiver his senior season ... Finished with 35 tackles, including three for a loss, five pass breakups and two interceptions as a senior ... Combined for eight interceptions his sophomore and junior seasons ... Caught 25 passes for 664 yards and six touchdowns as a receiver his junior season.

**Personal:** Born 10/28/93 in Richmond, VA ... Son of Larry Owens and Katherine Jefferson ... Has four younger brothers and three younger sisters ... Contemplated major is management.

# **JAMIEON MOSS**

LINEBACKER • 6-2 • 210 ELIZABETH CITY, N.C. • NORTHEASTERN H.S.

**High School:** Ranked as the No. 88 outside linebacker in the country and the No. 34 player in his state by 247Sports ... Listed as the No. 88 outside linebacker in the country by Scout ... Ranked as the No. 68 outside linebacker in the country, the No. 309 player in his region and the No. 30 player in the state by ESPN Recruiting Nation ... A two-time, first-team all-area selection by The Daily Advance ... Had 135 tackles, including 12 for loss, as a senior ... Recorded 107 tackles, including eight for a loss, and three sacks his junior season.

**Personal:** Born 1/13/95 in Ruston, LA ... Son of Ernest Winston and Aline Moss ... Has three younger sisters ... Contemplated majors are business or creative writing.

# **ANDREW MOTUAPUAKA**

LINEBACKER • 6-0 • 225 VIRGINIA BEACH, VA. • SALEM H.S.

**High School:** Played for Coach Robert Jackson at Salem High ... Listed as the No. 20 inside linebacker in the country and the No. 13 prospect in Virginia by Rivals ... Rated the No. 24 prospect in Virginia by The Roanoke Times ... Ranked as the No. 23 player in Virginia in SuperPrep's preseason issue ... Ranked as the No. 94 outside linebacker in the country and the No. 36 player in his state by 247Sports ... Listed as the No. 24 middle linebacker in the country by Scout ... Ranked as the No. 24 outside linebacker in the country, the No. 48 player in his region and the No. 15 player in the state by ESPN Recruiting Nation ... Selected to play in the Chesapeake Bowl ... A second-team Group AAA all-state selection by Virginia Preps ... A

first-team All-Tidewater selection by The Virginian Pilot as a senior after posting 115 tackles, including 21 tackles for loss and eight sacks ... Also had three interceptions and five forced fumbles ... A first-team All-Eastern Region selection at linebacker ... A first-team All-Beach District selection at linebacker ... First-team All-757 ... A two-time All-Tidewater selection ... Had 97 tackles and three interceptions his junior year ... Also played basketball and threw the shot put and discus for the track team.

**Personal:** Andrew Warren Motuapuaka ... Born 6/29/95 in Auckland, New Zealand ... Son of Siaosi and Manu Motuapuaka, who are from Tonga and went to school in New Zealand ... Has a younger brother and younger sister ... Family migrated to the U.S. and his father joined the U.S. Army ... Contemplated major is mechanical engineering.

### **DEON NEWSOME**

ATHLETE • 6-0 • 180 HAMPTON, VA. • HAMPTON H.S.

High School: Listed as the No. 28 prospect in Virginia by Rivals ... Ranked as the No. 509 overall player in the country by PrepStar ... Rated the No. 29 prospect in Virginia by The Roanoke Times ... Ranked as the No. 24 player in Virginia in SuperPrep's preseason issue ... Ranked as the No. 50 cornerback in the country and the No. 25 player in his state by 247Sports ... Listed as the No. 114 wide receiver in the country by Scout ... Ranked as the No. 120 "athlete" in the country, the No. 130 player in his region and the No. 32 player in the state by ESPN Recruiting Nation ... A first-team All-Eastern Region selection at defensive back and secondteam at quarterback ... A first-team All-Peninsula District selection at both quarterback and defensive back ... Named to the Daily Press All-Star Squad as a first-team quarterback after accounting for 2,168 yards (1,141 rushing, 1,027 passing) and 29 touchdowns ... First-team All-757 ... Caught 15 passes for 462 yards and three touchdowns as a receiver his junior year ... Also played running back and carried the ball 40 times for 287 yards and two touchdowns his junior season.

**Personal:** Born 2/5/95 in Newport News, VA ... Son of Myron Newsome and Aisha Rogers ... Father played football at Tech ... Has two younger brothers and also has two stepsisters and a stepbrother ... Contemplated majors are engineering or building construction.

### **BRAXTON PFAFF**

OFFENSIVE LINE • 6-4 • 285 LYNCHBURG, VA. • LIBERTY CHRISTIAN ACADEMY

**High School:** Played for Coach Frank Rocco at LCA ... Ranked as the No. 18 offensive guard in the country and the No. 17 player in his state by 247Sports ... Listed as the No. 39 offensive tackle in the country and the No. 20 prospect in Virginia by Rivals ... Rated the No. 27 prospect in Virginia by The Roanoke Times ... Ranked as the No. 31 player in Virginia in SuperPrep's preseason issue ... Listed as the No. 33 offensive guard in the country by Scout ... Ranked as the No. 14 offensive guard in the country, the No. 33 player in his region and the No. 11 player in the state by ESPN Recruiting Nation ... A member of the ESPN300, ranked 254th ... Played in the Semper Fidelis All-American Bowl ... Selected to play in the Chesapeake Bowl ... A first-team all-state selection by Virginia Preps ... Led his team to two state fitles.

**Personal:** Braxton Wayne Pfaff ... Born 9/22/94 in Lynchburg, VA ... Son of Darren and Fran Pfaff ... Has three younger brothers and a younger sister ... Contemplated majors are business and education.

# DAVID PRINCE

ATHLETE • 6-0 • 185
ROANOKE, VA. • PATRICK HENRY H.S.

**High School:** Played for Coach Jeff Johnson at Patrick Henry High ... Listed as the No. 69 "athlete" in the country and the No. 23 prospect in Virginia by Rivals ... Ranked as the No. 372 overall player in the country by



PrepStar ... Rated the No. 25 prospect in Virginia by The Roanoke Times ... Ranked as the No. 27 player in Virginia in SuperPrep's preseason issue ... Ranked as the No. 35 "athlete" in the country and the No. 21 player in his state by 247Sports ... Listed as the No. 98 wide receiver in the country by Scout ... Ranked as the No. 68 "athlete" in the country, the No. 66 player in his region and the No. 21 player in the state by ESPN Recruiting Nation ... Selected to play in the Chesapeake Bowl ... A second-team All-Timesland selection at utility ... Threw for 764 yards and rushed for 772 yards as a quarterback his senior year ... Threw one touchdown his senior season, but led his team to an 8-2 regular-season record (lost in the first round of the playoffs) ... Completed 70 of 121 passes for 1,005 yards and nine touchdowns as a junior ... Rushed for 725 yards on 110 carries as well his junior season ... Was also all-state in track.

**Personal:** David Marcus Prince II ... Born 11/17/94 in Roanoke, VA ... Son of Monica Jones and stepfather Stark Jones ... Son of David Prince, Sr. ... Has one younger brother and two younger sisters ... Contemplated major is business.

# D.J. REID

### TAILBACK • 6-0 • 205 CHESTER, VA. • THOMAS DALE H.S.

**High School:** Listed as the No. 55 "athlete" in the country and the No. 16 prospect in Virginia by Rivals ... Rated the No. 22 prospect in Virginia by The Roanoke Times ... Ranked as the No. 28 player in Virginia in SuperPrep's preseason issue ... Ranked as the No. 234 overall player in the country, the No. 12 "athlete" in the country and the No. 11 player in his state by 247Sports ... Listed as the No. 60 running back in the country by Scout ... Ranked as the No. 43 running back in the country, the No. 76 player in his region and the No. 25 player in the state by ESPN Recruiting Nation ... Selected to play in the Chesapeake Bowl ... An honorable mention All-Metro selection at running back by The Richmond Times-Dispatch ... Rushed for 1,159 yards on 170 carries and scored 10 touchdowns his senior year ... Also caught 10 passes for 190 yards and a score ... Rushed for 1,072 yards on 140 carries and scored 10 touchdowns as a junior.

**Personal:** Born 10/12/94 in Virginia Beach, VA ... Son of Daniel and Wilma Reid ... Has two older sisters and two older brothers ... Contemplated majors are business and accounting.

# **ANTHONY SHEGOG**

FREE SAFETY • 6-2 • 200 STAFFORD, VA. • NORTH STAFFORD H.S.

**High School:** Played for Coach Joseph Mangano at North Stafford ... Rated the No. 16 prospect in Virginia by The Roanoke Times ... Ranked as the No. 18 player in Virginia in SuperPrep's preseason issue ... Ranked

as the No. 68 safety in the country and the No. 31 player in his state by 247Sports ... Ranked as the No. 46 "athlete" in the country, the No. 55 player in his region and the No. 17 player in the state by ESPN Recruiting Nation ... Listed as the No. 62 safety in the country by Scout ... Committed to the Hokies on March 13, 2012 ... A first-team Group AAA all-state selection by Virginia Preps ... Named the All-Area Player of the Year by the Fredericksburg Free Lance-Star ... Scored 16 touchdowns his senior year, including two on defense and two on punt returns ... Compiled 1,111 yards of total offense, had 63 tackles, five forced fumbles, five fumble recoveries, two interceptions and blocked three extra point kicks ... Five of his eight rushing touchdowns covered 56 yards or more, including a 97-yard score against Potomac ... Had scoring touchdowns of 41 and 51 yards ... Earned first-team All-Commonwealth District and first-team All-Northwest Region honors two years in a row.

**Personal:** Anthony Darnell Shegog ... Born 7/24/95 in San Diego, CA ... Son of Darnell and Theresea Shegog ... Father serves in the Navy, and the family lived in San Diego and Hawaii before moving to northern Virginia to be closer to the Pentagon ... Has an older sister and an older brother ... Sister, Chay, was an All-ACC basketball player at the University of North Carolina ... Major is undecided.

### WYATT TELLER

### DEFENSIVE END • 6-5 • 250 BEALETON, VA. • LIBERTY H.S.

**High School:** Listed as the No. 59 overall prospect in the country, the No. 6 strongside defensive end overall and the No. 8 prospect in Virginia by Rivals ... Rated the No. 11 prospect in Virginia by The Roanoke Times ... Ranked as the No. 10 player in Virginia in SuperPrep's preseason issue ... Ranked as the No. 110 overall player in the country, the No. 9 strongside defensive end in the country and the No. 6 player in his state by 247Sports ... Listed as the No. 28 defensive tackle in the country by Scout ... Ranked as the No. 35 defensive tackle in the country, the No. 60 player in his region and the No. 19 player in the state by ESPN Recruiting Nation ... A U.S. Army All-America Game selection ... A second-team 247Sports All-American ... A preseason SuperPrep All-American ... The state's defensive player of the year for the Group AA level, as voted on by the VHSCA ... A first-team Group AA all-state selection by both the VHSCA and Virginia Preps ... Totaled over 120 total tackles, including 11 sacks, and forced four fumbles ... Earned Defensive Player of the Year honors in Region II and the Evergreen District ... Recorded 85 tackles, including 27 for a loss, 9.5 sacks and four forced fumbles his junior year ... Also had three interceptions and five blocked kicks his junior year.

**Personal:** Born 11/21/94 in Manassas, VA ... Son of Richard and Cheryl Teller ... Has an older brother and three older sisters ... Contemplated majors are political science or criminal justice.

hokiesports.com 83

# WALK-ONS AT VIRGINIA TECH

From walk-on to NFL draftee. Sound improbable? Not at Virginia Tech, where it's happened numerous times.

Take John Engelberger for example. The San Francisco 49ers selected Engelberger as the 35th overall pick in the 2000 NFL Draft.

Engelberger, who arrived in Blacksburg as a walk-on in 1995, was following in the footsteps of tight end John Burke, who graduated from Tech's walk-on program as a fourth-round draft pick of the New England Patriots in 1994.

Seven years ago, Will Montgomery was taken by the Carolina Panthers in the seventh round and ended up starting four games at offensive guard as a rookie and almost every game for the Washington Redskins each of the past three seasons.

And in April of 2010, Cody Grimm completed his fairy tale story by being selected in the seventh round by Tampa Bay. He arrived at Tech as an undersized walk-on who played special teams for three years, earning a scholarship along the way for his hard work. But he had a breakout senior season, one in which he earned All-America honors and caught the eyes of NFL scouts in the end. He has started several games at safety for the Bucs in his first three seasons, returning an interception for a touchdown.

Walk-on players are an important part of Virginia Tech football. With scholarship reductions, not all high school football players earn scholarships to compete in college. But that doesn't mean there isn't an opportunity for those individuals, especially at Virginia Tech, where walk-on athletes have a history of contributing.

The walk-ons at Virginia Tech are treated in the same first-class manner as the rest of the squad. Former walk-ons have eventually earned scholarships, earned starting positions, gained all-conference and All-America honors and some eventually played pro football.

"The important thing for a walk-on is to know he's going to be given a chance," Tech head coach Frank Beamer said. "The way you track that is to look at programs around the country to see how many scholarships are given to walk-ons.

"We're one of the top two or three programs in the country in that category. So for a guy who's interested in walking on, there's not a better place

for the team. He arrived in Blacksburg in 1995 as a 6-foot-4, 210-pound tight end and got into the weight room, transforming his body into that of a bigtime college football player. After his redshirt year, he earned a scholarship for his tireless work ethic. Thanks to endless hours of work on the practice field and in the weight room, Engelberger finished his career as one of the best defensive ends in Tech history. His dedication to the game paid off as he played nine years in the NFL as a starting defensive end for the San Francisco

than right here at Virginia Tech. We give people a chance and we treat them

Engelberger was a recruited walk-on, meaning he was invited to try out

the same as everybody else."

49ers and Denver Broncos.

Burke walked on in 1989 and eventually earned a starting position for the Hokies. He was a four-year letterman at Virginia Tech (1990-93) where he caught 21 passes for 303 yards and two touchdowns. Burke was drafted by the New England Patriots in 1994 and was a member of the Patriots' 1997 Super Bowl XXXI team. He also saw action with the New York Jets, San Diego Chargers and the Oakland Raiders.

Burke, Engelberger, Grimm and Montgomery aren't the only Hokies to excel in the walk-on program. Tech had five walk-on players start or see playing time in the 1996 Orange Bowl against Nebraska. All five of those former walk-ons earned scholarships and paid big dividends for Tech in the 1996 season.

None of these players would have lived their dream and reached their potential if Virginia Tech hadn't extended the opportunity they were seeking. Their eventual success has become a cherished part of the Hokie football tradition and heritage.

"Our walk-on program is so successful for two reasons," said Dr. John Ballein, the associate athletics director for football operations, who directs the program. "First, our coaches work at it. When they're out on the road, they're looking for players who can fit into our program. Secondly, we have a head coach in Coach Beamer who is loyal to each player in this program."

Tech's walk-on program has provided countless young men a chance to play collegiate football and prove that the evaluation and recruiting process is far from flawless. It allows a young man to mature physically, improve his football

skills and contribute to the success of Virginia Tech football.

"No one really knows the difference between a walk-on and a scholarship player because each person is treated exactly the same," Ballein said. "Players know they have an opportunity to earn a scholarship and that they'll be in the best weight program in the country. Combine all those factors and you have the reason why Tech's walk-on program has been successful."


There are two types of walk-ons at Virginia Tech: the invited walk-on and the true walk-on. The invited walk-ons are players recruited by coaches to come into the Tech program. The true walk-ons are students already enrolled at Tech who try to earn a spot in the program. Tech has two workouts (one in the spring and one in the fall) for these players. From there, some are invited back to try and earn a spot on the team.


Hokie walk-ons not only get the chance to play in one of the best programs in the nation, they get a chance to play for one of the best coaches in college football as well.

"I think our walk-on program is successful because we work at it," Beamer said. "We work at recruiting guys who will have a chance to be a player in our program. We evaluate them very carefully. We only have so many spots for walk-ons now and so it is very important that we get kids who have a chance to earn a scholarship.

"I've always liked walk-ons because a lot of them have something to prove and they work harder and they go right by some scholarship guys as far as playing time."

The success of the Tech walk-on program continues to grow right along with the success of the football program. This year the Hokies will welcome another class of walk-ons who are anxious to prove they could be the next great walk-on story at Virginia Tech.





# STUDENT SERVICES









# STUDENT-ATHLETE ACADEMIC

# **SUPPORT SERVICES**

# PROVIDING THE TOOLS **NEEDED FOR SUCCESS** IN THE CLASSROOM

Student-Athlete Academic Support Services (SAASS) is committed to providing a comprehensive academic and personal development program with counseling and advising for student-athletes, offering academic counseling to ensure students receive a complete system of support consistent with university and NCAA policies.

Student-athletes have access to department's spacious facilities, located in the West Side of Lane Stadium. Opened during the 2006-07 academic year, the SAASS suite, located in the Quillen Family Academic Center, features 18 private tutor rooms, a state-of-the-art classroom, a 36-station computer lab with printer access, a conference room, three quiet areas for reading and studying and a reference library. The office is available between classes, after practice and in the evenings. Hours of operation are flexible and may be tailored to maximize the student-athlete's limited time. The collection of SAASS programs housed in Lane Stadium guarantees that all student-athletes achieve success during their time at Virginia Tech.

# JERMAINE HOLMES

**DIRECTOR OF** STUDENT-ATHLETE **ACADEMIC SUPPORT SERVICES** 

Responsibilities: As director, Holmes provides leadership for SAASS and, along with his staff, oversees the development and execution of programs aimed to help Hokie student-athletes balance their academic and athletic demands and achieve success in both areas.

Joined VT Staff: January 2009; fifth year.

Education: B.S. Virginia Tech, 1996 (business); M.S. Virginia Tech, 1998 (resource management).

Of Note: A former Hokie himself. Holmes was a member of the Tech football squad from 1991-1996.

Before Virginia Tech: Holmes served

as director of student life at Virginia Tech before taking an athletic academic counselor position at Cal State Fullerton. He then returned to Tech in 2009 after serving as assistant director of Student-Athlete Support Services at The Ohio State University. He started with the Buckeyes in 2004 as an athletic academic counselor and was promoted to assistant director of a support unit that served nearly 1,000 student-athletes. Holmes managed that department's day-to-day activities, office operations, facilities and staff, in addition to overseeing the academic support programs for all student-athletes and serving as the academic counselor for Ohio State's football and track programs.

Family: Holmes and his wife LaTanya reside in Blacksburg with their son Aiden and daughter Ava.



SAASS



Byrd Assistant Director



Sarah Armstrong Associate Director (football)



Mike **Swanhart Assistant** Director



Associate Director



Beth **Noteware** Learning Specialist



Greg Beatty **Assistant** Director (football)



Emily Clinkhammer Learning



Antone Belt **Assistant** Director



Terrie Repass **Administrative** Assistant

# **ACADEMIC SERVICES**

ATHLETIC TRANSITIONS

Freshman student-athletes - An optional course designed to ease the transition from high school to college.

**ORIENTATION** 

Freshman and transfer student-athletes – SAASS schedules team and individual sessions to acclimate new students to Virginia Tech.

All student-athletes - Individual and group tutoring appointments are available on-site.

**ACADEMIC PROGRESS** 

All student-athletes – Professors send academic progress reports to his/ her athletic advisors twice a semester.

**SAASS COMPUTER LAB** 

All student-athletes – The lab features computer and printer access conveniently located in Lane Stadium.

#### **ACADEMIC RECOGNITION**

Qualified student-athletes – SAASS recognizes each student-athlete with a GPA of 3.0 and above at the end of each semester on the Athletic Director's Honor Roll.

STUDY HALL

Freshman student-athletes and upperclassmen with a GPA below the team requirement – Study Hall is mandatory for all freshmen, transfers and currently enrolled students with an overall GPA below 2.30.

ADVISING/COUNSELING

All student-athletes - SAASS works closely with each student's academic advisor within the college of their major.

ACADEMIC AND ATHLETIC ELIGIBILITY

All student-athletes – The department monitors each student-athlete's academic record to ensure that they are making progress toward their degree.

For more information, visit the website: saass.vt.edu

# ATHLETICS OFFICE OF **STUDENT LIFE**

# ASSISTING IN THE DEVELOPMENT OF THE TOTAL PERSON

At Virginia Tech, student-athletes don't just play sports. With help from the Athletics Office of Student Life, Hokie student-athletes work outside the athletic venue to develop into responsible adults who are assets to their communities.

Led by the Virginia Tech Student-Athlete Advisory Committee, Hokie student-athletes volunteered countless hours in the local community last year. In addition, almost 400 Virginia Tech student-athletes and support group members earned a 3.00 grade-point average during one or both semesters, while achieving great success within athletics as well.

Inspired by the NCAA Student-Athlete Affairs commitment areas, the Athletics Office of Student Life creates programs designed to enhance student-athletes in five areas: athletic excellence, academic excellence, personal and leadership development, community outreach and career development. In 2006, the program was recognized as a Division I-A "Program of Excellence" for establishing student welfare as the cornerstone of its operating principles.

# STUDENT-ATHLETE ADVISORY COMMITTEE

The Student-Athlete Advisory Committee (SAAC) is a committee made up of student-athletes assembled to provide insight on the student-athlete experience. It also offers input on the rules, regulations and policies that affect student-athletes' lives on NCAA member institution campuses. Two members of each sports team serve on SAAC each academic year.

#### PERSONAL DEVELOPMENT

The Office of Student Life aims to help studentathletes lead balanced lifestyles, encouraging emotional well-being, personal growth and decision-making skills. Each team is required to attend two personal development programs during the year to educate student-athletes.

#### **CAREER DEVELOPMENT**

Virginia Tech student-athletes go through their collegiate athletic experiences with the understanding that they will need to secure a job upon graduation. The Office of Student Life works to enhance student-athlete career development by collaborating with the Virginia Tech Career Services Office. Student-athletes also receive assistance in learning about majors and minors, preparing for career fairs, and obtaining postgraduate scholarships and internships.

#### **ACADEMIC EXCELLENCE**

The Office of Student Life is also responsible for nominating student-athletes for academic honors and awards. Athletes are nominated for on-campus, Atlantic Coast Conference and national awards. Student-athletes with a 3.0 GPA are rewarded and honored on the Athletic

Director's Honor Roll. In 2012-13, 395 studentathletes and support group members were named to this prestigious list, just a few short from the 401 who were honored during 2011-12.

#### **COMMUNITY OUTREACH**

Virginia Tech student-athletes are now involved more than ever in the local community. In conjunction with the mission of the Office of Student Life and the Ut Prosim motto, studentathletes are encouraged to volunteer throughout their college experience. Each team partners with a local community organization and volunteers time at community-wide events. Along with large volunteer efforts, student-athletes engage in community support with visits to local hospitals and elementary and middle schools. Community organizations can also request Tech student-athletes to attend local outreach events. Involvement in this program helps maintain and improve the positive relationship between student-athletes and the surrounding community.

In 2012-13, the Virginia Tech football team once again partnered with The United Way of Montgomery, Radford and Floyd to raise funds for local programs and services.

Student-athletes D.J. Coles, Duan Perez-Means, Antone Exum and Bruce Taylor helped pack Thanksgiving baskets at Blacksburg High School which were then delivered to families in Montgomery County in time for Thanksgiving. Coach Beamer and senior football student-athletes also traveled to the Salem Veterans Administration Medical Center to visit local heroes and show their appreciation for military service.

Fans were encouraged to donate new and used books at the Sept. 8 home game and proceeds from sales went to Herma's Readers, a non-profit organization formed as a tribute to Coach Beamer's late mother that promotes the power of reading and literacy to youngsters during their formative years, grades K-3. Helmets worn during the game were auctioned off and proceeds from sales, including those donated at the game, made it possible for over 10,000 books to be donated to elementary school children across Virginia.

# STUDENT LIFE STAFF



**Danny White**Director of Student-Athlete Affairs



Johanna Smith Assistant Director, Career Services/ Career Services Liaison for Athletics



#### **REYNA GILBERT-LOWRY**

# ASSISTANT ATHLETICS DIRECTOR FOR STUDENT LIFE

Responsibilities: As assistant athletics director for student life, Gilbert-Lowry develops programs geared to enhance student-athletes' personal development, career awareness and community service endeavors. This includes coordinating each team's philanthropic projects, working with the Student-Athlete Advisory Committee and nominating student-athletes for academic awards. She also helps plan the annual Athletics Director Honors Breakfast and the All Sports Banquet.

Joined VT Staff: 2008; sixth year.
Prior to Virginia Tech: Before joining
the Hokies, Gilbert-Lowry served as the
compliance coordinator and CHAMPS/Life
Skills coordinator at Nova Southeastern
University in Ft. Lauderdale, Fla. In 2005,
she was also the coordinator of athletic
academic services. Prior to NSU, GilbertLowry served as an academic advisor at the
University of Central Florida.

**Education:** Northern Illinois University, 2001 (psychology), where she lettered four years on the women's gymnastics team and was named MVP her senior year; Ball State University, 2004, earning a master's in sport and exercise psychology, and a minor in counseling.

**Personal:** A native of Orlando, Fla., Gilbert-Lowry currently lives in Christiansburg with her husband, Spencer, and their daughter, Brooklyn.

For more information on the Athletics Office of Student Life, visit the website hokiesports.com/studentlife

# ATHLETIC PERFORMANCE

# ONE OF THE NATION'S TOP PROGRAMS HELPS STUDENT-ATHLETES GET BIGGER, FASTER AND STRONGER

Before the lights ever come on, before the players run out of the tunnel for the first game and before the first touchdown is ever scored, college football players work on getting themselves physically and mentally prepared for the rigors of a five-month season. Crucial to this process is the athletic performance program, which includes strength and conditioning, sports nutrition and sport psychology.

Thanks to the direction of Associate Athletics Director for Athletic Performance Mike Gentry, the Virginia Tech athletic performance program is among the best in the nation, helping to make the football program one of the best as well.

One of the main support centers of Tech football is the strength and conditioning program. The results of hard work by the staff and the student-athletes have paid huge dividends as the Hokies have pushed their streak to 20 consecutive bowl game appearances.

The Tech football strength program centers around four major lifts. The bench press and squat are lifts for building all-around strength; the push jerk and power clean help players develop explosive power. Gentry's program also includes conditioning and speed development, which the players do in the speed and agility room, Rector Field House (Tech's indoor practice

facility) and on the Hokies' track facilities.

Each player has personal goals which he works to achieve. The team is broken down into four groups based on positions relevant to the players' body size. The players work to progress from Maroon, Orange, Hokie, Iron Hokie and Super Iron Hokie status to the Excalibur Award.

The Excalibur Award was created in 2000 in order to recognize the elite performers in a comprehensive battery of physical performance tests. These tests include: the previously mentioned weightlifting exercises, as well as 10- and 40-yard sprints, vertical jump, stand and reach flexibility test and the five-ten-five yard shuffle. All players are evaluated in this system during each evaluation period and ranked from superior to poor in each event. Players achieving a mean score of superior across all events earn the Excalibur Award. Among current players, only James Gayle has achieved this recognition.

Assisting Gentry in the weight room this year are four full-time assistant strength and conditioning coaches. Former football players Jarrett Ferguson and Keith Short serve as the director and coordinator, respectively, of strength and conditioning for football. Former Hokie players John Graves and Mark Muncey are the graduate assistants for football's strength and conditioning program.

### DR. MIKE GENTRY

### ASSOCIATE ATHLETICS DIRECTOR FOR ATHLETIC PERFORMANCE

**Responsibilities:** As associate athletics director for athletic performance, Gentry's duties include overseeing the strength and conditioning training of athletes in all 21 varsity sports at Virginia Tech, and he is directly involved in training the football team. Gentry also supervises the sports nutrition and sport psychology programs.

Joined VT Staff: 1987; 27th season.

**Record at Virginia Tech:** Gentry was inducted into the USA Strength and Conditioning Coaches Hall of Fame in 2010. He was named the second-annual Samson Strength & Conditioning Coach of the Year in the March 2005 issue of American Football Monthly.

In May 2003, Gentry was honored by the Collegiate Strength and Conditioning Coaches when he was named a Master Strength and Conditioning Coach. Gentry was one of only 36 coaches in the country to have received the CSCC's highest award when he was honored. In 1995 and 1996, Gentry was recognized by the National Strength and Conditioning Association as a finalist for the National Strength and Conditioning Professional of the Year.

**Prior to Virginia Tech:** Gentry worked as an assistant strength coach at UNC and as the head strength and conditioning coach at East Carolina University prior to coming to Virginia Tech in February 1987.

**Education:** Western Carolina, 1979 (physical education); UNC Chapel Hill, 1981 (master's degree); Virginia Tech, 1999 (doctorate; curriculum and instruction with emphasis in motor behavior).

**Family:** Gentry has a son, Roy Christopher (Bo), a former member of the Hokie football team from 2008-2011. Gentry is married to the former Wendy Ann Williams.



The football strength staff for 2013: (I-r) John Graves, Mark Muncey, Mike Gentry, Jarrett Ferguson, and Keith Short.

### THE FOOTBALL PROGRAM BOASTS TOP-OF-THE-LINE FACILITIES AND TRAINING PROGRAMS

- The team trains in the 17,000-square foot training center on the first level of the Merryman Athletic Center. The weight room facility features free-weight equipment, a full line of Hammer Strength equipment, 12 platforms and a 6,000-square foot state-of-the-art speed and agility room.
- Tech also uses a 10-by-40-yard sand pit located outdoors and adjacent to the weight room for resistive running drills to improve speed. The Hokies also have the practice fields for use in running drills.
- Players can also train in a brand-new, state-of-the-art weight room located on the second floor of Cassell Coliseum. The new weight room, opened in June of this year, is a two-level, 7,800-square foot facility that cost \$1 million to build. It features 10 weight stations, a new sound system, televisions, a plyometrics and agility platform, new offices and the latest in weight room flooring. With the two facilities, the Hokies have more than 24,800-square feet of strength and conditioning training space.

	1	

VIRGINIA TECH FOOTBALL STRENGTH & CONDITIONING RECORDS							
POSITION	BENCH PRESS	FRONT SQUAT	BACK SQUAT	POWER CLEAN	PUSH JERK	VERTICAL JUMP	40 YD TIME
Tight Ends	D. Carter 420 '99	G. Boone 495 '08	G. Boone 620 '09	J. Kinzer 360 '05	J. Kinzer 366 '05	J. Kinzer 37" '05	K. Willis 4.58 '01
Offensive Tackles	N. Acree 505 '13	V. Painter 500 '12	B. Frye 705 '06	A. Conte 353 '13	B. DeChristopher 395 '09	W. Flowers 36" '96	V. Painter 4.74 '12
Offensive Guards	J. Redding 500 '99	T. Barfield 515 '12	W. Boatwright 755 '91	N. Marshman 391 '08	W. Montgomery 410 '05	D. Wang 35" '11	A. Lambo 4.75 '99
Centers	J. Grove 500 '03	A. Miller 410 '11	T. Washington 680 '97	J. Grove 376 '00	A. Miller 390 '12	J. Grove 35" '99	K. Short 4.81 '98
Quarterbacks	S. Glennon 375 '07	T. Taylor 405 '10	B. Randall 575 '03	T. Gresh 330 '13	B. Randall 331 '03	M. Vick 41" '00	M. Vick 4.25 '00
Fullbacks	W. Briggs 450 '01	K. Younger 500 '10	D. Easlick 640 '03	J. Allen 395 '05	W. Briggs 401 '01	J. Spence 40.0" '02	E. Jones 4.37 '86
Tailbacks	D. Evans 405 '10	D. Wilson 445 '11	C. Humes 590 '05	D. Wilson 351 '11	J. Oglesby 361 '11	K. Jones 41.5" '03	L. Suggs 4.27 '00
Wide Receivers	E. Royal 390 '06	D.J. Coles 450 '11	E. Wilford 555 '03	J. Boykin 354 '10	E. Wilford 346 '03	M. Davis 44" '11	E. Royal 4.22 '06
Defensive Tackles	D. Taylor 475 '09	D. Hopkins 505 '11	P. Moronta 700 '88	K. Robertson 405 '07	D. Taylor 410 '09	C. Marshall 37" '12	C. Bradley 4.64 '98
Defensive Ends	A. Chamblee 475 '89	T. Wilson 440 '12	D. Tapp 660 '04	J. Gayle 370 '13	J. Engelberger 401 '99	D. Nicolas 40" '13	C. Moore 4.38 '99
Inside Linebackers	J. Houseright 425 '01	P. Sturdivant 450 '08	R. Cockrell 670 '90	M. Muncey 360 '07	B. Rivers 380 '10	V. Robinson 40.5" '02	X. Adibi 4.41 '06
Whip Linebackers	D. McGreevy 420 '07	W. Brown 435 '11	J. Anderson 555 '05	C. Grimm 326 '09	J. Anderson 370 '05	P. Summers 42" '98	A. Tweedy 4.33 '11
Rovers	C. Bird 400 '00	D. Porch 450 '08	C. Bird 575 '00	C. Bird 341 '00	C. Bird 390 '00	P. Prioleau 43.5" '97	P. Prioleau 4.39 '98
Cornerbacks	A. Banks 400 '96	A. Exum 420 '12	R. Whitaker 555 '02	A. Exum 324 '12	L. Austin 341 '01	L. Austin 42.5" '00	D. Hall 4.15 '03
Free Safeties	K. Chancellor 380 '09	K. Chancellor 450 '08	M. Daniels 550 '04	K. Chancellor 346 '09	K. McCadam 316 '00	R. Cooper 41.5" '08	D. Russell 4.23 '90
Specialists	C. Anders 400 '99	J. Eadie 400 '10	N. Schmitt 605 '04	N. Schmitt 360 '05	N. Schmitt 370 '05	J. Eadie 36" '10	V. Burns 4.35 '01

 $\emph{Bold}$  type indicates records set in 2012/2013 school year testings; as of 6/1/13

# **SUPER IRON HOKIES**

Malcolm Blacken1988
Horatio Moronta1989
Myron Richardson1989
Karl Borden1989,90
David Hackbirth1989
Sean Lucas1989
Frank Mooney1989,90
Scott Rice1990
Marvin Arrington1990
Al Chamblee1990
Phil Bryant1991
William Boatwright1991
Jon Jeffries1991
Kirk Gray1991
Chris Peduzzi1991,93,94
Jim Pyne1992,93
P.J. Preston1992,93
Hank Coleman1992,93
John Burke1992,93
Joe Swarm1992
George DelRicco 1992,93,94,95
Rafael Williams 1992,94,95
Jim Druckenmiller1993,94,95,96
Waverly Jackson 1994,95,96
Keith Gray1994
Ken Oxendine1995,96,97
Jim Baron1995
Danny Wheel 1995,96,97
Antonio Banks1995,96
Myron Newsome1996
Cornelius White1996
Billy Conaty1996
Torrian Gray1996
Steve Tate1996,97
Brian Edmonds1996

lyan Smith1996,97,98	
Cory Bird1996,97,98,99,00	
Gennaro DiNapoli1997	
Corey Moore1997,98,99	
hawn Scales1997	
N Clark1997	
ason Buckland1997	
ohn Engelberger1997,99	
Brad Baylor1997	
odd Washington1997	
Brian Welch1997,98,99,01	
Vayne Briggs 1997,98,99,00,01	
yron Edmond1998	
osh Redding1998,99	
ierson Prioleau1998	
Carl Bradley1998,99	
Daniel Nihipali1998,99	
errell Parham1998,99,00,01	
tick Wright1998,99	
arrett Ferguson1999,00,01	
André Kendrick1999	
Derrius Monroe1999	
Лatt Lehr1999,00	
Browning Wynn1999,00	
hyrone Stith1999	
ticky Hall1999	
Chad Beasley1999	
ake Houseright1999	
ke Charlton1999	
ake Grove1999,00	
Лike Davis1999,00	
arry Austin2000,01	
ee Butler2000	
Dave Meyer2000	
⁄lichael Vick2000	

André Davis	2000
ee Suggs	2000,01,02
rnest Wilford	
osh Spence	2000,01,02
Cols Colas	
egas Robinson	
ason Lallis	
Brandon Manning	2001,02,03,04
Bryan Randall	2002,03
oug Easlick	2002,03
Mikal Baaqee	2002,03,04
(en Keister	2002
Cevin Jones	2003
ames Anderson	2002,03,04,05
Richard Johnson	2002,03
Brandon Gore	
Will Montgomery	
esse Allen	
Chris Clifton	
ustin Hamilton	
Nathaniel Adibi	2003
Darryl Tapp	
Nic Schmitt	
Cedric Humes	
Лike Imoh	
ason Meyers	
ravis Conway	
ohn Kinzer	
Chris Burnette	
ohn Candelas	
eff King	
Omar Hashish	
lick Leeson	
immy Martin	
Brandon Frye	2005,06

Duane Brown	
Corey Gordon2005	
Danny McGrath	
Greg Boone2005,06,07	
Devin Perez2005,06	
Demetrius Taylor . 2005,06,07	
Josh Morgan2005	
Noland Burchette	
Nick Marshman2006	
Jake Patten	
Scott King20	
Dustin Pickle	
Eddie Royal	
Ryan Shuman	
Carlton Weatherford20	
Kenny Younger2006,07,08	
Kam Chancellor2007	
Matt Davidson20	
Josh Hyman	2007
Zach Luckett20	
Dylan McGreevy20	
Dorian Porch2007	
Barquell Rivers20	
Purnell Sturdivant20	
Blake DeChristopher. 2008,09	
Jonas Houseright	
Josh Oglesby2007,08,09	
Jason Worilds	
Mark Muncey	
Tyrod Taylor20	
Kenny Jefferson	
Josh Call2008	
Jake Johnson20	
Joey Phillips2009,10	
Danny Coale	2009

Marcus Davis	2009,10,11
James Brown	2009
Tim Richardson	2009
Jeff Wardach	2009
Mark Carter	2010,11
Davon Morgan	2010
Kwamaine Battle	2010
James Gayle	2010,11,12,13
Eddie Whitley	2010
Rashad Carmichael.	
Riley Beiro	2010,11,12
Vinston Painter	
Tyler Barfield	
David Wang	2011
Wiley Brown	2011
D.J. Coles	2011,13
Antone Exum	2011,12
Cris Hill	2011
Logan Thomas	2011
Martin Scales	2011
Nick Acree	2012
Brent Benedict	2012,13
Laurence Gibson	
Dahman McKinnon.	2012
Justus Hoffmann	2012
Augie Conte	2013
Greg Gadell	2013
Michael Holmes	
Brian Rody	
Nick Bush	
Kyshoen Jarrett	2013
Donovan Riley	
-,	

HOKIE FOOTBALL ALL-TIME ELITE CLUB

BENCH PRESS	BACK SQUAT	POWER CLEAN
N. Acree 505, '13	W. Boatwright 755 '91	K. Robertson 405 '07
J. Grove 500 '03	N. Marshman 710 '06	J. Allen 395 '05
J. Redding 500 '99	B. Frye 705 '06	N. Marshman 391 '08
B. Frye 485 '06	P. Moronta 700 '89	D. Taylor 390 '08
S. Render 480 '06	M. Lehr 700 '00	W. Montgomery 390 '05
A. Chamblee 475 '89	A. Nelson 700 '02	D. Perez 380 '07
M. Udinski 475 '82	C. Burnett 700 '04	D. Wang 380 '11
D. Taylor 475 '09	J. Redding 685 '99	J. Grove 376 '00
W. Jackson 475 '96	T. Washington 680 '97	J. Phillips 375 '12
V. Painter 465 '11	R. Cockrell 670 '88	A. Conte 375 '13

PUSH JERK	VERTICAL JUMP	40 YARD DASH
D. Taylor 410 '09	M. Davis 44" '11	D. Hall 4.15 '03
W. Montgomery 410 '05	P. Prioleau 43.5" '97	K. Burnell 4.21 '02
C. Burnett 405 '05	L. Austin 42.5" '00	E. Royal 4.22 '06
W. Briggs 401 '01	I. Charlton 42" '98	D. Russell 4.23 '03
J. Engelberger 401 '99	P. Summers 42" '97	M. Vick 4.25 '00
D. Wang 400, '11	K. Jones 41.5" '03	R. Carmichael 4.26 '09
B. DeChristopher 395 '09	J. Anderson 41.5" '04	L. Austin 4.26 '00
C. Bird 390 '00	G. Wilds 41.5" '02	L. Suggs 4.27 '00
A. Miller 390 '12	A. Midget 41.5" '99	T. Drakeford 4.28 '92
J. Martin 390 '05	R. Cooper 41.5" '08	B. Dillard 4.28 '08

**Bold** type indicates records set in 2012/2013 school year testings

hokiesports.com 89

# ATHLETIC PERFORMANCE

# MAJOR IMPROVEMENTS HIGHLIGHT THE SUMMER FOR STRENGTH AND NUTRITION FACILITIES

Keeping Tech among the best in the nation in facilities and student-athlete care, the Athletic Performance department has used this offseason to make some upgrades that will be ready for the start of the 2013 season. The Nutrition Oasis has moved into a bigger space, now occupying the front two-thirds of the old football lounge area. The newly renovated Nutrition Oasis acts as a fueling station for athletes to "bookend" their training with pre-exercise and recovery fuel. By upgrading and quadrupling in size, this space offers a smoothie bar, recovery beverages, fresh fruit, nuts, bagels and Gatorade products, as well as space for nutrition education and food demos.

The strength and conditioning department has also made improvements between seasons. During the offseason, Tech has replaced the floors in the 17,000 square foot training center to match that of the brand new W.A. and Mae Street Olympic Sports Complex that opened a year ago in Cassell Coliseum. The Everlast UltraTile is the latest in weight room flooring and now covers the floor and weight rack areas of both of Tech's weight rooms. The Hokies now have more than 30,000 square feet of strength and conditioning space through the two performance centers and a 6,000 square foot agility room, which had a new Mondo turf floor installed to revamp the room and change the color and design as well. This is the first time that either area has been resurfaced.





The athletic performance center is part of the W.A. and Mae Street Olympic Sports Complex.

#### **ELITE LEVEL HOKIES**

James Gayle • defensive end • 2011

Jason Worllds • defensive end • 2007, 2008

Purnell Sturdivant • linebacker • 2007

Kenny Younger • fullback • 2007, 2008

John Kinzer • fullback • 2005

Chris Burnett • defensive tackle • 2004

Brandon Frye • offensive lineman • 2004, 2005, 2006

Jimmy Martin • offensive lineman • 2004

Will Montgomery • offensive lineman • 2004, 2005

Darryl Tapp • defensive end • 2004

James Anderson • linebacker • 2003, 2004, 2005

Cols Colas • defensive end • 2002

Vegas Robinson • linebacker • 2002

Josh Spence • fullback • 2002

Ernest Wilford • wide receiver • 2002, 2003

Larry Austin • defensive back • 2001

Jarrett Ferguson • fullback • 2000, 2001

Matt Lehr • offensive lineman • 2000

Browning Wynn • tight end • 2000



# ATHLETIC PERFORMANCE

### SPORT PSYCHOLOGY

Virginia Tech offers another important service to all of its student-athletes – sport psychology. Dr. Gary Bennett coordinates the sport psychology department, which offers psychological and performance enhancement services for student-athletes. Bennett works to serve the needs of Tech student-athletes. He is also affiliated with the Cook Counseling Center on campus.

The sport psychology department offers an injury group to afford injured athletes the opportunity to meet with a sport psychologist and other injured athletes and talk about the recovery process. On average, Bennett conducts over 50 individual sessions per week and meets weekly with teams as the need arises.

The response to the sport psychology program has been positive. The student-athletes are very receptive to the services offered by the doctors. The sport psychology office reaches out to student-athletes who may not have considered going to the counseling service that is offered to all students at Virginia Tech.



# DR. GARY BENNETT

SPORT PSYCHOLOGIST

**Responsibilities:** Bennett meets with student-athletes on an individual basis for personal counseling and to discuss the mental aspects of the game. He also works on team building, communication and performance enhancement. Bennett has taught and supervised pre-doctoral level interns.

Joined VT Athletics Staff: 2000 (full time since 2007); 14th year.
Record at Virginia Tech: Bennett began working at Virginia
Tech in 1995 at the Cook Counseling Center. Now, as the sport psychologist, he also serves on the committees for nutrition, performance and substance abuse; and the planning committee for the "Summit for Student-Athlete Success" events. He also works with various teams in the area of performance enhancement.

**Education:** Centre (Ky.) College, 1981, B.A. English, where he played baseball; University of Kentucky, 1988, master's in rehabilitation counseling; UK, 1995, Ph.D. in counseling psychology.

**Of Note:** Bennett is licensed as a clinical psychologist and has additional training in sport psychology. He is certified as a sport psychology consultant by the Association of Applied Sport Psychology and is a member of Division 47 (exercise and sport psychology) of the American Psychology Association.

**Personal:** Bennett lives in Blacksburg and enjoys playing golf and basketball, as well as hiking and skiing, in his spare time.

### SPORTS NUTRITION

Eating healthy and making food functional for athletic performance are important aspects of a Virginia Tech student-athlete's life, and that's why the athletics department implemented the sports nutrition program in July of 2002. Jennie Schafer is the department's director of sports nutrition.

The sports nutrition program offers a wide variety of services that aim to enhance the performance of each student-athlete. Services include individual assessments, team talks, body composition analysis using the Bod Pod, grocery store tours, supplement management and education, disordered eating counseling, travel meal arrangements, and football training table menu planning and management. Schafer works closely with coaches, team physicians, athletic trainers, strength coaches and the sport psychologist to address any performance concerns. She directs the nutrition and performance committee that meets monthly to discuss student-athletes of concern.

The sports nutrition staff manages two facilities, the Nutrition Oasis and Fueling Station, that provide athletes fuel in between workouts, classes and meals. Each facility has chocolate milk, lactose-free recovery beverages, Gatorade, fresh fruit, bagels, and nuts along with nutrition handouts and bulletin boards. Gatorade bars and multivitamins are also available in the sports nutrition office.



SPORTS NUTRITIONIST



**Responsibilities:** Schafer is responsible for all nutrition and performance related concerns for varsity student-athletes including individual counseling, team talks, body composition analysis using the Bod Pod, recovery nutrition plans, grocery store tours, training table menu planning, travel meal arrangements, managing the Nutrition Oasis and Fueling Stations, and supplement education.

Joined VT Staff: 2011; third year.

**At Virginia Tech:** Schafer worked as the sports nutrition graduate assistant under former director Amy Freel, before being hired as director. She directs the nutrition and performance committee.

**Education:** Roanoke College, 2005 (B.A., in sociology) while competing in basketball for four years; Virginia Tech, 2009 (B.S., in human nutrition, foods and exercise: dietetics option); Virginia Tech, 2010 (dietetic internship); Virginia Tech, 2013 (master of arts in education).

**Of Note:** Schafer is in her third year as director. She is a member of the Collegiate and Professional Sports Dietitians Association (CPSDA) and Academy of Nutrition and Dietetics.

**Family:** A native of Centreville, Va., Schafer currently lives in Christiansburg.

hokiesports.com 91

# SPORTS MEDICINE

# PROVIDING THE HOKIES WITH EXPERIENCED, PROFESSIONAL CARE

The Sports Medicine Department at Virginia Tech is constantly evolving to incorporate new ideas utilizing state-of-the-art resources for the betterment of all Hokie student-athletes. Under the leadership of Associate Athletics Director for Sports Medicine Mike Goforth, the department is constantly improving and developing new strategies to provide the most current and comprehensive care.

The team of certified athletic trainers, orthopaedic surgeons, Board Certified primary care physicians, chiropractors, physical therapists, sport psychologists, nutritionists, massage therapists and orthotists are available on site to manage the health care needs of Tech athletes. The staff continually looks for ways to enhance the services provided for its athletes as evidenced by its participation in local and national projects pertaining to related topics such as concussion management, prevention of antibiotic resistant types of staph infection (MRSA), high ankle sprains and collegiate health care management strategies. Research is considered instrumental to the sports medicine department. The department has participated in several projects with the engineering department and school of education, respectively.

Tech is entering its 10th full year in the 4,300-square-foot Eddie Ferrell Memorial Training Room, which consolidated the training rooms that existed in the Merryman Center and Cassell Coliseum. The facility gives the training staff a centralized area to care for the needs of all Virginia Tech student-athletes. There is top-of-the-line equipment and a unique style of architecture, developed by Glenn Reynolds, AIA and Larry Perry as the consulting engineer.

Reynolds helped Tech spearhead another expansion project that will double the size of the existing training room and unite the entire medical staff, putting both the athletic trainers and doctors under one roof. Contruction began in the summer of 2013 to convert the current training room into a functional rehabilitation space for preventative and post injury care, while also adding doctor's offices adjacent to a new treatment area.

Tech has more than 10,000 square feet dedicated to sports medicine, placing it in the top five percent nationally. The training room also has offices for the staff, dozens of training tables, two cold tubs, whirlpools, an underwater treadmill, a Biodex System 3 and various other pieces of rehabilitation equipment and treatment modalities.

In addition, a training room has been constructed in Rector Field House to serve the football team when it practices indoors, and the Gordon Family Mobile Sports Medicine Unit is a portable training room that can be transported to various venues.

Athletes have many options to help prevent or protect them from injuries. The sports medicine staff takes great pride in treating athletes year-round. Special attention is paid to offseason activity. The staff will analyze past injury data from each participant and construct a preventative program that is followed over a nine-week period between the end of the season and the beginning of spring practice. This same procedure is followed during the summer.

A vital part of student-athlete medical services is access to the LewisGale Hospital at Montgomery's SWVA Center for Orthopaedics and various specialty services offered through HCA Southwest Virginia and its affiliated hospitals.

"We are privileged to have access to the finest physicians and services that HCA has at its disposal," Goforth said. "It is comforting knowing that our local hospital has the best care available in this region of the country for our student-athletes."

If physical therapy is needed, student-athletes can be seen in the Ferrell Training Room by physical therapists Chris Rogers, Erin Gibson and Katie Rogers, who play a large role in the overall program developed to return an injured athlete to 100 percent. Team chiropractor, Dr. Greg Tilley, provides Tech athletes with specialized treatment for spine-related conditions and plays a huge role in performance enhancement through various chiropractic techniques.

"As certified athletic trainers, for us to have the resources of folks like Erin Gibson, Chris Rogers, Mario Travis, Katie Rogers, Greg Tilley and Gary Bennett is a tremendous asset," Goforth said. "The knowledge and skills that they bring are invaluable."



### **MIKE GOFORTH**

# ASSOCIATE ATHLETICS DIRECTOR FOR SPORTS MEDICINE

**Responsibilities:** As associate athletics director for sports medicine, Goforth oversees healthcare needs of all student-athletes and organizes all trainers and doctors while supervising all other services Tech offers.

Joined VT Staff: 1998; 15th year.

Prior to Virginia Tech: Goforth came to Tech from the Hamilton Medical Center/Bradley Wellness Center in Dalton, Ga., where he was the director of wellness and sports medicine. He has an extensive background in sports medicine, working at East Tennessee State University, William Fleming High School, Tusculum College, Greene County Sports Medicine/Industrial Cooperative and Pioneer Sports Medicine/Physical Therapy Clinic. He also has numerous opportunities to consult on program development throughout the country.

**Education:** East Tennessee State University, 1991, physical education; Virginia Tech, 1995, master's in sport management. **Family:** Goforth and his wife, Tracy, a teacher at Blacksburg

Middle School, have two sons – Ethan, 16, and Luke, 12.

Team orthopaedic surgeons Dr. Marc Siegel and Dr. James Farmer bring a wealth of experience and skill to assist when athletes need orthopaedic consultation for certain types of sports-related injuries. Both surgeons bring a unique skill set and have an excellent bedside manner that ensures that athletes and parents alike are comfortable and confident whenever surgery may be indicated.

Over the past 14 years, Tech has developed the reputation for producing top-level certified athletic trainers. Graduates are now employed in positions across the country at various levels of the profession.

# SPORTS MEDICINE

### VIRGINIA TECH LEADING THE WAY IN HEAD IMPACT RESEARCH

In 2003, Virginia Tech was the first school to use the HIT System to monitor head impacts experienced by its football players. The HIT System consists of a sensor array that integrates into existing football helmets. This device measures head acceleration for every impact that players experience during each game and practice that they participate in. After each impact is recorded, data is sent to a computer on the sideline for real-time feedback.

While researchers have used the HIT System to better understand the biomechanics of concussion and head impact exposure in football, the athletic training and medical staff have used the system as another tool improve concussion identification in athletes. The 2013 football season will be the 11th year that Virginia Tech has collected head impact data from its players. To date, over 165,000 head impacts have been collected and analyzed. The head acceleration data collected at Virginia Tech using the HIT System has allowed researchers to quantify the head impact exposure that collegiate football players experience. In addition, these data have produced valuable insight to the head accelerations associated with concussion.

Knowing the location, severity, and frequency of head impacts experienced during a season of collegiate football, Virginia Tech researchers developed the STAR, an acronym for the Summation of Tests for the Analysis of Risk, Evaluation System. This system evaluates the ability of football helmets to reduce the probability of concussion, and disseminates

the results to the public so that consumers can make informed decisions when purchasing helmets.

The STAR Evaluation System involves a series of 20 drop tests consisting of different impact locations and energies that represents impacts experienced by collegiate football players. Each drop test is weighted based on how often a player experiences that impact scenario throughout a season of play. For each test, risk of concussion is determined based on the head acceleration produced by each helmet.

An overall predicted incidence of concussion is calculated for each helmet for the given impact exposure to assess helmet performance. This is the first tool to assess helmet performance and make the results available to the




As part of his research, biomedical engineering professor Stefan Duma tests football helmets to reduce the risk of concussions to players.

public, allowing consumers to make informed decisions when purchasing a new helmet. Led by Dr. Stefan Duma, this work has resulted in a paradigm shift in the way consumers purchase helmets, as well as how helmets are designed.


Duma's work and data has been featured nationally on ESPN and NBC, as well as in the New York Times and other nationally recognized media outlets.





# SPORTS MEDICINE

# **EXPANSION, IMPROVEMENTS BENEFIT ALL STUDENT-ATHLETES**



The Hokies will see big changes in the Ferrell Training Room in the coming year. Following the completion of the new Nutrition Oasis this summer, construction will begin on expanding the existing training room. The project will double the size of the current training area and unite the entire medical staff in one area. The existing training room will become a new functional rehabilitation space with rubber flooring and a brand new rehab track where student-athletes can utilize a new training center as well as hydrotherapy to do even more preventative work and post injury rehabilitation. The expansion will also include the addition of individual offices for each trainer, a conference room and a larger treatment area that will nearly double the number of tables and space for work.

The new space will also bring together the training room and the doctor's offices, which were previously located in neighboring buildings. The plans call for four physician's offices to be added in the training room expansion and have x-ray, ultra sound and EKG capabilities. The new accommodations will integrate all parts of Tech's medical staff, creating a more cohesive unit working to keep all of Tech's student-athletes in top condition throughout the year.



### SPORTS MEDICINE STAFF



Keith Doolan, ATC Athletic Trainer



Brett Griesemer, ATC Athletic Trainer



Gunnar Brolinson, DO Team Physician



Mark Rogers, DO Head Team Physician



Marc Siegel, M.D. Team Physician/ Surgeon



James Farmer, M.D. Team Physician/ Surgeon



**Dr. Greg Tilley** Team Chiropractor

# SPORTS MEDICINE STAFF NOT PICTURED:

Drs. Newman, Blackstock & Associates & Dr.	Patrick Curran Optometrists
Dr. Jose Rivero	Cardiologist
Dr. John Robertson	Dentist
Dr. Jay Bass	Dentist
Dr. Greg Beato	Team Physician
Dr. Amy Doolan	Team Physician
Erin Gibson	Physical Therapist
Chris Rogers	Physical Therapist
Katie Rogers	
Mario Travis	-



# **2012 SEASON IN REVIEW**

## HOKIES REGISTER AN OVERTIME WIN IN 20TH STRAIGHT BOWL GAME

Virginia Tech entered the 2012 season ranked No. 16 in the nation, then capped off its rollercoaster year with a last-minute win over Rutgers in the Russell Athletic Bowl, continuing its streaks of winning seasons and bowl appearances.

Kicking off the season in an unusual way, the Hokies hosted Georgia Tech on Monday night of Labor Day weekend. The Coastal Division clash was decided on the late heroics of place-kicker Cody Journell, who forced overtime and eventually won the game for the Hokies. Kyle Fuller ended the Yellow Jackets' chances when he intercepted a pass on 3rd and goal, and opened the door for the Hokies to march all the way down to the Georgia Tech 1-yard line and clinch the 20-17 win. Junior linebacker Jack Tyler led the Hokie defense with 17 tackles in the nationally televised game.

Moving up a spot in the rankings and remaining in Lane Stadium, No. 15 Tech kept things rolling just a few days later, taking down Appalachian State 42-7 the following Saturday. The Hokies allowed just 222 yards of total offense and used a 28-0 start to cruise to victory. Logan Thomas threw for 212 yards and 2 TDs, while Michael Holmes rushed for two scores of his own and finished the game with 40 yards.

The Hokies hit the road for the first time in 2012, traveling to soon-to-be conference foe Pittsburgh on Sept. 15. Earning a No. 13 ranking after the lopsided win, Tech suffered its first loss of the season and snapped a 13-game road winning streak. Kyshoen Jarrett earned ACC Specialist of the Week honors after a 94-yard TD punt return in the game, while Thomas finished the game with 265 passing yards and Marcus Davis tallied 129 yards receiving.

Looking to bounce back, the Hokies returned to Blacksburg to host Bowling Green a week later. The Hokies responded in a big way, shutting out the Falcons 37-0. Tech rushed for 265 yards in the game and had three players with 50-plus yards. With a 21-0 lead at the half, the defense, too, did its part in the win, holding Bowling Green to just 266 yards of total offense.

In search of back-to-back wins, Tech shipped up to Landover, Md., to take on the Cincinnati Bearcats at FedEx Field. After multiple lead changes, Tech seemed to have the win in hand, but an 85-yard drive for the Bearcats put them up 27-24 and gave them the lead with just 13 seconds on the clock. Despite the loss, Davis finished the game with 101 yards on five catches and Thomas finished the game with 242 yards passing.

Tech then traveled to North Carolina to face the Tar Heels on Oct. 6. Logan Thomas had a career day in the eventual 48-34 loss, throwing for 354 yards on 26-for-34 passing and a pair of touchdowns. Demitri Knowles also impressed with a 93-yard kickoff return for a touchdown, while Corey Fuller finished the game with 143 yards on five catches.

The Hokies returned home the following weekend to break up the slump. Displeased with Duke's game-opening 20-0 lead, Tech used a big third quarter from Davis and J.C. Coleman to cruise to victory. Davis finished with 144 yards on five catches, including a pair of 40-plus yard touchdown receptions. Coleman gave the Hokies their first 100-plus yard rushing game of the year as he exploded for 183 yards on 13 carries. He scored twice in the outing, most notably on an 86-yard run in the fourth quarter.

Back on the plus side, Tech looked to take its momentum on the road and keep it going at No. 14 Clemson. The Hokie defense made five sacks and an interception in the outing while the offense out-gained Clemson 406-295 in total offense, but Clemson shut the Hokies out in the third quarter to help it earn the 38-17 win.

Following its bye week, Tech went on the road for a Thursday night game at Miami. Logan Thomas racked up 323 total yards of offense, but some costly miscues in the red zone prevented the Hokies from putting points on the board. The Hurricanes got out to a 14-3 lead in the first quarter, helping them to a 30-12 win. Thomas finished the game with 124 rushing yards and 199 passing yards.

No. 8 Florida State made the trip to Blacksburg on Nov. 8 for a Thursday night game. It was a

nail-biter under the lights in Lane Stadium as things came down to the final seconds. Tech had the 22-20 lead with 2:19 left in the game after a Journell field goal. The Hokies left too much time on the clock and Florida State regained the lead and got a stop on Tech's final drive to seal the 28-22 victory.

The Hokies hit a turning point when they traveled to Boston College on Nov. 17. Tech used a strong second half to make up for the 13-3 halftime deficit and forced overtime after Journell put a 41-yarder through the uprights. With the first possession in overtime, the Hokies went up 7 on a Randall Dunn touchdown catch and Alonzo Tweedy made the 30-23 win official with an interception on a BC fourthdown pass attempt.

In the regular season finale, the Hokies became bowl eligible and extended their bowl streak to 20 straight when they defeated rival Virginia, 17-14. The low-scoring game seemed it would end in Tech's favor when Antone Exum intercepted Virginia with less than three minutes remaining. Journell eventually nailed a 29-yard field goal as time expired to decide the game.

Taking on Rutgers in Orlando, Fla., for the Russell Athletic Bowl, the Scarlet Knights got out to a strong start in the low-scoring affair. Rutgers carried a 10-0 lead into the fourth quarter, but Journell eventually got the Hokies on the board late in the game. Minutes later, Exum made an interception to set up a Corey Fuller touchdown that tied the game. As Tech headed to overtime for the third time this season, it was again Journell who helped the Hokies seal the victory, making it 20-straight winning seasons as the Hokies finished the year at 7-6, 4-4 in the ACC.

### **2012 STARTERS GAME BY GAME**

Offense	FL	LT	LG	С	RG	RT	TE	QB	FB	ТВ	SE
Georgia Tech	Davis	Becton	Wang	Miller	Via	Painter	Malleck	Thomas	Phillips	Holmes	Roberts
Austin Peay	Davis	Becton	Wang	Miller	Via	Painter	Malleck	Thomas	Gregory (TB)	Coleman	Roberts
Pittsburgh	Davis	Becton	Wang	Miller	Via	Painter	Martin	Thomas	C Fuller (WR)	Holmes	Roberts
Bowling Green	Roberts	Becton	Arkema	Miller	Via	Painter	Martin	Thomas	C Fuller (WR)	Holmes	Davis
Cincinnati	Roberts	Becton	Arkema	Miller	Via	Painter	Martin	Thomas	Phillips	Holmes	Davis
North Carolina	Roberts	Becton	Wang	Miller	Via	Painter	Martin	Thomas	C Fuller (WR)	Holmes	Davis
Duke	Roberts	Becton	Via	Miller	Benedict	Painter	Malleck	Thomas	Gregory (TB)	Coleman	Davis
Clemson	Roberts	Becton	Wang	Via	Benedict	Painter	Malleck	Thomas	C Fuller (WR)	Coleman	Davis
Miami	Roberts	Becton	Wang	Farris	Benedict	Painter	Malleck	Thomas	C Fuller (WR)	Coleman	Davis
Florida State	Roberts	Becton	Wang	Farris	Benedict	Painter	Malleck	Thomas	Phillips	Coleman	Davis
Boston College	C Fuller	Becton	Wang	Farris	Benedict	Painter	Dunn	Thomas	Asante (WR)	Coleman	Knowles
Virginia	C Fuller	Becton	Wang	Farris	Via	Painter	Dunn	Thomas	Phillips	Scales	Knowles
Rutgers	C Fuller	Becton	Wang	Farris	Benedict	Painter	Dunn	Thomas	Malleck (TE)	Scales	Knowles
Defense	DE	DT	DT	DE	ILB	ILB	WHIP	СВ	ROVER	FS	СВ
Georgia Tech	Wilson	D Hopkins	Maddy	Marshall	Taylor	Tyler	Gouveia-Winslow	K Fuller	Whitley	Exum	Exum
Austin Peay	Gayle	D Hopkins	Maddy	Collins	Williams	Tyler	Gouveia-Winslow	K Fuller	Whitley	Exum	Exum
Pittsburgh	Gayle	D Hopkins	Maddy	Collins	Taylor	Tyler	Gouveia-Winslow	K Fuller	Whitley	Exum	Exum
Bowling Green	Gayle	D Hopkins	Maddy	Collins	Taylor	Tyler	Gouveia-Winslow	K Fuller	Whitley	Exum	Exum
Cincinnati	Gayle	D Hopkins	Maddy	Collins	Taylor	Tyler	Cole (NB)	K Fuller	Whitley	Exum	Exum
North Carolina	Gayle	D Hopkins	A Hopkins	Collins	Taylor	Tyler	Cole (NB)	K Fuller	Whitley	Exum	Exum
Duke	Gayle	D Hopkins	A Hopkins	Collins	Taylor	Tyler	Cole (NB)	K Fuller	Whitley	Exum	Exum
Clemson	Gayle	D Hopkins	Maddy	Collins	Taylor	Tyler	Vandyke	K Fuller	Whitley	Exum	Exum
Miami	Gayle	D Hopkins	Maddy	Marshall	Rivers	Tyler	Vandyke	K Fuller	Whitley	Exum	Exum
Florida State	Gayle	D Hopkins	A Hopkins	Wilson	Tyler	Tyler	Cole (NB)	K Fuller	Whitley	Exum	Exum
Boston College	Gayle	D Hopkins	A Hopkins	Marshall	Rivers	Tyler	Tweedy	K Fuller	Exum	Whitley	Exum
	Gayle	D Hopkins	Maddy	Marshall	Tyler	Tyler	Tweedy	K Fuller	Exum	Whitley	Exum
Virginia	Gayle	Dillopkilis	maday	iviaisiiaii	.,	, -				/	

# 2012 GAME-BY-GAME



# Hokies Rally Late to Down Jackets in Overtime

#### LANE STADIUM/WORSHAM FIELD • BLACKSBURG, VA. Sept. 3, 2012 • Attendance: 65,632

Geo	rgia Tech	0	7	0	10	0	_	17		
No.	16 – Virginia Tech	7	0	0	10	3	_	OT 20		
VT	/T (6:12 re 1st) - Martin 5 pass from Thomas (Journell kick)									
GT	(14:34 re 2nd)	- Godhigh 12 run (Scully kick)								

(14:57 re 4th) - FG Scully 34

(7:46 re 4th) - Knowles 42 pass from Thomas (Journell kick) (0:44 re 4th) - Hill 10 pass from Washington (Scully kick) GT

VT (0:00 re 4th) - FG Journell 41 - FG Journell 17 (OT)

Team Stats	GT	VT
First downs	17	19
Rushing yds.	55-192	35-96
Passing yds.	96	230
Return yds.	1	0
Passes	10-16-1	21-38-0
Punts-avg.	7-40.0	6-36.2
Fumbles-lost	1-0	1-0
Penalties-yds.	5-35	3-15
Time of poss.	34:56	25:04
Sacks by	2-10	2-4

#### **Individual Totals**

Rushing — GT, Washington 19-63, Sims 13-42, Bostic 5-35, Laskey 7-28, Godhigh 3-12, Perkins 3-5, Days 1-4, Smith 4-3; VT, Holmes 13-54, Thomas 15-40, Coleman 4-25, Team 3-(-23). Passing — GT, Washington 10-15-1-96, Bostic 0-1-0-0; VT, Thomas 21-38-0-230. Receiving — GT, Smith 4-52, Godhigh 2-11, Hill 2-9, Bostic 1-19, Sims 1-5; VT, Davis 6-82, C. Fuller 5-82, Malleck 3-3, Holmes 2-7, Roberts 2-5, Knowles 1-42, Martin 1-5, Phillips 1-4.

# Panthers Take it to Hokies at Heinz Field



#### HEINZ FIELD • PITTSBURGH, PA. Sept. 15, 2012 • Attendance: 48,032

No.	13 – Virginia Tech	n 7	14	14	7	_	42	
Pitts	sburgh	14	7	7	7	_	35	
Р	(12:17 re 1st)	- Grahan	12 rı	ın (Ha	rper k	ick)		
Р	(3:19 re 1st)	- Street 13 pass from Sunseri (Harper kick)						:k)
Р	(13:03 re 2nd)	- Graham 5 run (Harper kick)						
VT	(7:57 re 2nd)	- FG Jour	nell 3	2				
VT	(11:57 re 3rd)	- Jarrett	94 pu	nt retu	rn (Jo	urnell	kick)	
Р	(4:58 re 3rd)	- Graham 18 pass from Sunseri (Harper kick)						
VT	(3:30 re 3rd)	- Davis 8	- Davis 85 pass from Thomas (Journell kick)					
Р	(5:33 re 4th)	- Shanah	an 6 p	ass fro	om Su	nseri	(Harper	kick)

Team Stats	VT	P
First downs	14	27
Rushing yds.	26-59	55-254
Passing yds.	265	283
Return yds.	94	47
Passes	14-31-3	19-28-1
Punts-avg.	4-40.8	5-45.0
Fumbles-lost	2-1	1-0
Penalties-yds.	4-39	11-110
Time of poss.	21:33	38:27
Sacks by	1-5	2-4

#### **Individual Totals**

Rushing — VT, Thomas 7-28, Scales 4-16, Holmes 9-6, Davis 1-6, Roberts 1-3, Coleman 4-0; P, Shell 23-157, Graham 24-94, Bennett 2-8, Jones 1-5, Sunseri 3-(-4), Team 2-(-6). Passing - VT, Thomas 14-31-3-265; P, Sunseri 19-28-1-283. Receiving - VT, Davis 4-129, C. Fuller 4-44, Roberts 2-53, Dunn 2-21, Knowles 1-13, Malleck 1-5; P, Shanahan 5-111,

Street 4-73, Carswell 2-27, Jones 2-26,

Graham 2-17, Shell 2-15, Bennett 2-14.

# Tech Overcomes Slow Start to Roll Past Govs



#### LANE STADIUM/WORSHAM FIELD • BLACKSBURG, VA. Sept. 8, 2012 • Attendance: 65,632

Aust	in Peay	0	0	7	0	_	7		
No. :	15 – Virginia Tech	7	14	14	7	_	42		
VT (2:38 re 1st) - Holmes 2 run (Journell kick)									
VT (5:35 re 2nd) - Thomas 1 run (Journell kick)									
VT	(0:26 re 2nd)	(0:26 re 2nd) - C. Fuller 30 pass from Thomas (Journell kick)							
VT	(7:51 re 3rd)	- Holmes	9 rur	ı (Jouri	nell ki	ck)			
ΑP	(5:45 re 3rd)	- Oliver 1	L0 run	(Stans	sell ki	ck)			
VT	(2:30 re 3rd)	:30 re 3rd) - Dunn 13 pass from Thomas (Journell kick)							
VT	(9:30 re 4th) - Gregory 18 run (Journell kick)								

AP	VT
13	22
41-159	38-187
62	232
15	88
8-21-2	18-26-0
10-31.3	5-44.0
2-0	1-1
6-47	5-51
31:38	28:22
2-8	1-4
	13 41-159 62 15 8-21-2 10-31.3 2-0 6-47 31:38

#### **Individual Totals**

Rushing - AP, Kitts 22-110, Oliver 15-29, Tucker 1-17, Ryan 3-3; VT, Davis 2-48, Holmes, 9-40, Scales 6-36, Coleman 6-29, Gregory 5-28, Knowles 2-21, Team 1-(-1), Thomas 7-(-14). Passing — AP, Ryan 8-21-2-62; VT, Thomas 15-23-0-212, Leal 3-3-0-20. Receiving — AP, Stark 4-51, Tucker 1-6, Clack 1-5, Adams 1-4, Embry 1-(-4); VT, Roberts 5-50, Dunn 3-39, C. Fuller 2-44, 2-34, Davis 2-34, Malleck 1-25, Coleman 1-14, Stanford 1-10, Phillips 1-6, Asante 1-1.



# Tech Rebounds Strong With Win Over BGSU



#### LANE STADIUM/WORSHAM FIELD • BLACKSBURG, VA. Sept. 22, 2012 • Attendance: 65,632

Bow	ling Green	0	0	0	0	_	0		
Virg	inia Tech	0	21	6	10	_	37		
VT	(9:25 re 2nd)	- Coleman 10 pass from Thomas (Journell kick)							
VT	(6:42 re 2nd)	- Robei	ts 42 pa	ass fro	m The	omas	(Journell	l kick)	
VT	(1:10 re 2nd)	- Thom	as 1 rur	ı (Jour	rnell k	ick)			
VT	(8:58 re 3rd)	- Holm	es 2 run	(Jour	nell ki	ck fail	ed)		
VT	(13:30 re 4th)	- FG Jo	urnell 3	5					
VT	(9:22 re 4th)	- Scales 4 run (Journell kick)							
Tear	m Stats	BG	VT	1	ndivid	lual To	otals		
Eirct	downs	12 22 Pushing — RG Givens 2 55					Sar		

BG	VT
12	22
26-133	43-246
133	150
0	45
14-42-1	12-29-1
8-43.1	6-39.2
1-1	1-0
9-74	9-60
27:53	32:07
2-20	2-4
	12 26-133 133 0 14-42-1 8-43.1 1-1 9-74 27:53

Rushing — BG, Givens 2-55, Samuel 9-32, Martin 6-31, Johnson 5-12, Pettigrew 1-5, Schilz 3-(-2); VT, Gregory 11-68, Thomas 15-65, Holmes 4-51, Coleman 4-45, Scales 3-15, Leal 2-5, Dyer 1-1, Team 3-(-4).

Passing — BG, Schilz 9-25-1-87, Johnson 5-17-0-46; VT, Thomas 11-26-1-144, Leal 1-3-0-6.

Receiving — BG, Jackson 3-32, Samuel 2-31, Burbrink 2-13, Gallon 2-12, Joplin 1-18, Martin 1-16, Bayer 1-8, Beck 1-3, Stokes 1-0; VT, Roberts 3-63, Davis 2-29, Gregory 2-20, Fuller 1-14, Coleman 1-10, Reeves 1-6, Dunn 1-5, Beiro 1-3.

# Bearcats Stun Hokies in Final Seconds at FedExField



FEDEXFIELD • LANDOVER, MD. Sept. 29, 2012 • Attendance: 46,026

Virg	inia Tech	0 7 0 17 — 24								
Cinc	innati	3 3 7 14 — 27								
С	(6:02 re 1st)	- FG Milia	no 20	)						
С	(8:25 re 2nd)	- FG Milia	- FG Miliano 43							
VT	(2:41 re 2nd)	- Thomas 5 run (Journell kick)								
С	(6:59 re 2nd)	- Thompk	- Thompkins 29 pass from Legaux (Miliano kick)							
VT	(14:56 re 4th)	- FG Journ	nell 28	3						
VT	(8:37 re 4th)	- Holmes	- Holmes 3 run (Journell kick)							
С	(7:51 re 4th)	- Abernat	- Abernathy 76 pass from Legaux (Miliano kick)							
VT	(1:49 re 4th)	- C. Fuller	56 pa	ass fro	om Th	omas	(Journell kick)			
С	(0:13 re 4th)	- Julian 39 pass from Legaux (Miliano kick)								

Team Stats	VT	С
First downs	16	24
Rushing yds.	34-160	32-103
Passing yds.	242	392
Return yds.	3	26
Passes	17-30-2	20-43-1
Punts-avg.	7-45.9	5-44.6
Fumbles-lost	2-1	2-1
Penalties-yds.	7-82	8-50
Time of poss.	29:50	30:10
Sacks by	1-8	1-9

#### **Individual Totals**

**Rushing** — VT, Holmes 11-60, Roberts 5-51, Coleman 7-32, Thomas 9-10, Scales 2-7; C, Winn 17-76, Legaux 11-27, McClung 1-3, Abernathy 1-(-3). Passing — VT, Thomas 17-30-2-242; C, Legaux 19-42-1-376, Kay 1-1-16-0. Receiving — VT, Davis 5-101, C. Fuller 4-80, Coleman 2-33, Martin 2-11, Malleck 2-6, Roberts 1-7, Holmes 1-4; C, Thompkins 7-134, Julian 4-89, Kelce 2-47, McClung 2-26, Winn 2-2, Abernathy 1-76, Mouhon 1-16, Milligan 1-2.

# Tech Responds From Big Early Deficit in Big Way



LANE STADIUM/WORSHAM FIELD • BLACKSBURG, VA. Oct. 13, 2012 • Attendance: 65,632

Duke	9	20	0	0	0	_	20	
Virgi	nia Tech	7 10 17 7 — 41						
DU	(12:16 re 1st)	- Crowde	- Crowder 62 pass from Renfree (Martin ki					
DU	(7:31 re 1st)	- FG Mar	tin 40					
DU	(4:05 re 1st)	- FG Mar	tin 28					
DU	(3:12 re 1st)	- Byas 20 interception return (Martin kick)						ck)
VT	(0:41 re 1st)	- Scales 4 run (Journell kick)						
VT	(2:15 re 2nd)	- FG Journell 37						
VT	(0:19 re 2nd)	- Davis 4	2 pass	from	Thom	as (Jo	urnell k	(ick)
VT	(13:03 re 3rd)	- Colema	n 45 r	un (Jo	urnell	kick)		
VT	(6:55 re 3rd)	- Davis 4	7 pass	from	Thom	as (Jo	urnell k	(ick)
VT	(1:50 re 3rd)	- FG Jour	nell 4	1				
VT	(9:20 re 4th)	- Colema	n 86 n	un (Jo	urnell	kick)		

Team Stats	DU	VT
First downs	20	19
Rushing yds.	29-22	39-269
Passing yds.	307	256
Return yds.	34	57
Passes	25-42-2	14-23-1
Punts-avg.	4-46.8	4-40.5
Fumbles-lost	3-2	2-0
Penalties-yds.	8-50	8-86
Time of poss.	30:36	29:24
Sacks by	3-13	5-38

Rushing — DU, Thompson 5-15, Duncan 5-15, Powell 2-13, Snead 5-10, Connette 2-4, Boone 2-1, Team 2-(-6), Renfree 6-(-30): VT. Coleman 13-183. Thomas 11-50, Gregory 8-33, Holmes 2-9, Roberts 1-1, Scales 2-0, Team 2-(-7). Passing - DU, Renfree 20-33-1-235, Boone 5-9-1-72; VT, Thomas 14-23-1-256. Receiving — DU, Crowder 8-127, Vernon 4-70. Scott 4-57. Blakenev 3-23. Thompson 2-12, Reeves 2-10, Duncan 2-8; VT, Davis 5-144, Roberts 5-31, Dunn 2-48, Malleck 1-30, Coleman 1-3.



# Big Plays Doom Hokies at North Carolina



KENAN STADIUM • CHAPEL HILL, N.C. Oct. 6, 2012 • Attendance: 54,000

inia Tech	14	6	6	8	-	34		
th Carolina	14 14 17 3 — 48							
(12:55 re 1st)	- Thomas	- Thomas 13 run (Journell kick)						
(12:41 re 1st)	- Tapley !	94 kicl	koff ret	turn (I	3arth	kick)		
(4:41 re 1st)	- Renner	4 run	(Barth	kick)				
(2:15 re 1st)	- Davis 4	9 pass	from	Thom	as (Jo	urnell kick)		
(14:53 re 2nd)	- Bernard	d 62 ru	un (Bar	th kic	k)			
(7:41 re 2nd)	- FG Jour	- FG Journell 40						
(4:09 re 2nd)	- Blue 1 run (Barth kick)							
(0:41 re 2nd)	- FG Journell 35							
(7:49 re 3rd)	- Tapley 19 pass from Renner (Barth kick)							
(7:36 re 3rd)	- Knowles 93 kickoff return (pass failed)							
(3:56 re 3rd)	- FG Barth 44							
(1:19 re 3rd)	- Blue 13	run (	Barth k	(ick)				
(8:55 re 4th)	- C. Fuller	66 pas	s from 1	Γhoma	s (C. Fı	Iller pass from Thomas)		
(5:34 re 4th)	- FG Bart	h 40						
	(12:41 re 1st) (4:41 re 1st) (2:15 re 1st) (14:53 re 2nd) (7:41 re 2nd) (4:09 re 2nd) (0:41 re 2nd) (7:49 re 3rd) (7:36 re 3rd) (3:56 re 3rd) (1:19 re 3rd) (8:55 re 4th)	th Carolina 14  (12:55 re 1st) - Thomas (12:41 re 1st) - Renner (2:15 re 1st) - Davis 4 (14:53 re 2nd) - Bernard (7:41 re 2nd) - FG Jour (4:09 re 2nd) - Blue 1 r (0:41 re 2nd) - FG Jour (7:49 re 3rd) - Tapley 3 (7:36 re 3rd) - Knowle (3:56 re 3rd) - FG Bart (1:19 re 3rd) - C. Fuller	th Carolina 14 14  (12:55 re 1st) - Thomas 13 ru (12:41 re 1st) - Renner 4 run (2:15 re 1st) - Davis 49 pass (14:53 re 2nd) - Bernard 62 ru (7:41 re 2nd) - FG Journell 4 (4:09 re 2nd) - FG Journell 4 (0:41 re 2nd) - FG Journell 3 (7:49 re 3rd) - Tapley 19 pas (7:36 re 3rd) - Knowles 93 k (3:56 re 3rd) - FG Barth 44 (1:19 re 3rd) - C. Fuller 66 pas	th Carolina 14 14 17  (12:55 re 1st) - Thomas 13 run (Jou (12:41 re 1st) - Renner 4 run (Barth (2:15 re 1st) - Davis 49 pass from (14:53 re 2nd) - Bernard 62 run (Barth (14:53 re 2nd) - FG Journell 40  (4:09 re 2nd) - Blue 1 run (Barth kin (14:04) re 2nd) - FG Journell 35  (7:49 re 3rd) - Tapley 19 pass from (13:56 re 3rd) - Knowles 93 kickoff re (13:56 re 3rd) - FG Barth 44  (1:19 re 3rd) - Blue 13 run (Barth kin (14:19 re 3rd) - Blue 13 run (Barth kin (15:55 re 4th) - C. Fuller 66 pass from (15:55 re 4th)	th Carolina 14 14 17 3  (12:55 re 1st) - Thomas 13 run (Journell I (12:41 re 1st) - Tapley 94 kickoff return (I (4:41 re 1st) - Davis 49 pass from Thom (14:53 re 2nd) - Bernard 62 run (Barth kick) (7:41 re 2nd) - FG Journell 40  (4:09 re 2nd) - Blue 1 run (Barth kick) (0:41 re 2nd) - FG Journell 35  (7:49 re 3rd) - Tapley 19 pass from Renn (7:36 re 3rd) - Knowles 93 kickoff return (3:56 re 3rd) - FG Barth 44  (1:19 re 3rd) - Blue 13 run (Barth kick) - C. Fuller 66 pass from Thoma	14 14 17 3 —  (12:55 re 1st) - Thomas 13 run (Journell kick) (12:41 re 1st) - Tapley 94 kickoff return (Barth (4:41 re 1st) - Pavis 49 pass from Thomas (Journell 4:53 re 2nd) - Bernard 62 run (Barth kick) (7:41 re 2nd) - FG Journell 40 (4:09 re 2nd) - Blue 1 run (Barth kick) (0:41 re 2nd) - FG Journell 35 (7:49 re 3rd) - Tapley 19 pass from Renner (Barth 4:19 re 3rd) (3:56 re 3rd) - FG Barth 44 (1:19 re 3rd) - FG Barth 44 (1:19 re 3rd) - C. Fuller 66 pass from Thomas (C. Fuller 66 pass from	th Carolina  (12:55 re 1st) (12:41 re 1st) (12:41 re 1st) (2:15 re 1st) (3:26 re 2nd) (4:41 re 2nd) (4:69 re 2nd) (6:41 re 2nd) (7:41 re 2nd) (7:49 re 3rd) (8:55 re 4th) (8:55 re 4th) (8:55 re 4th)	

VT	NC
22	27
25-40	45-339
354	194
28	27
26-49-1	17-30-0
5-36.6	5-40.0
2-1	1-1
8-60	15-126
30:33	29:27
1-9	1-11
	22 25-40 354 28 26-49-1 5-36.6 2-1 8-60 30:33

#### **Individual Totals**

Blue 1-2.

Rushing - VT, Thomas 7-20, Holmes 8-19, Scales 2-8, Davis 1-7, Coleman 6-5, Team 1-(-19); NC, Bernard 23-262, Blue 8-57, Williams 2-15, Renner 8-5, Morris 4-0. Passing — VT, Thomas 26-49-1-354; NC, Renner 17-30-0-194. Receiving — VT, Knowles 6-83, Coleman 6-4, C. Fuller 5-143, Davis 3-66, Malleck 2-26, Roberts 2-25, Holmes 1-6, Scales

1-1; NC, Davis 5-65, Highsmith 4-29, Bernard 3-10, Tapley 2-35, Ebron 2-35,

# Clemson Pulls Away From Hokies in Second Half



CLEMSON MEMORIAL STADIUM • CLEMSON, S.C. Oct. 20, 2012 • Attendance: 81,500

Virg	inia Tech	7	3	0	7	_	17		
No.	14 – Clemson	3	14	14	7	_	38		
VT	(10:28 re 1st)	- C. Fulle	- C. Fuller 29 pass from Thomas (Journell kic						
С	(0:00 re 1st)	- FG Cata	- FG Catanzaro 27						
С	(9:29 re 2nd)	- Boyd 1 run (Catanzaro kick)							
С	(3:46 re 2nd)	- Meeks 74 interception return (Catanzaro kid						ick)	
VT	(0:03 re 2nd)	- FG Jour	nell 4	0					
С	(4:30 re 3rd)	- Ellington 12 run (Catanzaro kick)							
С	(0:50 re 3rd)	- Hopkin	s 37 p	ass fro	m Bo	yd (Ca	tanzaro kick	()	
VT	(9:52 re 4th)	- Thoma	s 19 rı	ın (Jou	rnell	kick)			
С	(1:33 re 4th)	- Boyd 1	run (C	Catanza	ro kio	ck)			

Team Stats	VT	CU
First downs	23	15
Rushing yds.	49-199	45-135
Passing yds.	207	160
Return yds.	-2	121
Passes	15-29-3	12-21-1
Punts-avg.	5-34.2	7-33.4
Fumbles-lost	4-1	2-0
Penalties-yds.	3-21	4-39
Time of poss.	33:57	26:03
Sacks by	5-48	2-9

#### **Individual Totals**

Rushing — VT, Thomas 21-99, Gregory 5-29, Scales 4-27, Coleman 12-19, Holmes 5-18, Roberts 1-17, Knowles 1-(-10); C, Ellington 19-96, Boyd 20-27, Howard 1-11, McDowell 2-2, Watkins 3-(-1). Passing — VT, Thomas 15-28-2-207, Davis

0-1-1-0; C, Boyd 12-21-1-160. Receiving - VT, Davis 6-58, C. Fuller

4-96, Roberts 2-46, Holmes 1-6, Knowles 1-4, Coleman 1-(-3); C, Watkins 8-84, Hopkins 3-68, Ellington 1-8.



SUN LIFE STADIUM • MIAMI GARDENS, FLA. Nov. 1, 2012 • Attendance: 37,219

Virginia Tech	3	9	0	0	_	12
Miami	1.1	6	Λ	10		20

UM	(8:33 re 1st)	- Hurns 16 pass from Morris (Wieclaw kick)
VT	(2:14 re 1st)	- FG Journell 22
UM	(1:15 re 1st)	- James 16 pass from Morris (Wieclaw kick)

VT	(10:39 re 2nd)	- Thomas 73 run (Journell kick)
UM	(9:08 re 2nd)	- FG Wieclaw 22
UM	(3:28 re 2nd)	- FG Wieclaw 31

VT (0:00 re 2nd) - FG Journell 20 UM (7:38 re 4th) - Johnson 7 run (Wieclaw kick)

UM (2:54 re 4th) - FG Wieclaw 37

Team Stats	VT	UM
First downs	24	15
Rushing yds.	45-222	28-157
Passing yds.	199	190
Return yds.	26	40
Passes	19-37-2	14-30-0
Punts-avg.	5-39.6	7-43.9
Fumbles-lost	2-1	0-0
Penalties-yds.	2-20	8-55
Time of poss.	34:21	25:39
Sacks by	0-0	1-8

#### **Individual Totals**

Rushing — VT, Thomas 22-124, Gregory 10-50, Holmes 8-25, Coleman 5-23; UN	1.
Johnson 11-100, James 15-50, Morris	•
2-7.	
Passing — VT, Thomas 19-37-2-199; UM	,
Morris 13-28-0-170, Crawford 0-1-0-0,	
Dorsett 1-1-0-20.	
Receiving — VT, Malleck 4-58, Roberts	
4-47, C. Fuller 4-44, Davis 3-43, Knowle	S
1-6, Gregory 1-4, Coleman 1-2, Dunn	
1-(-5); UM, Scott 3-50, Walford 2-56,	

Dorsett 2-27, Hurns 2-21, Johnson 2-(-1),

Morris 1-20, James 1-16, Hagens 1-1.

# **11**

# Tech Escapes Chestnut Hill With OT Win



ALUMNI STADIUM • CHESTNUT HILL, MASS.

Nov. 17, 2012 • Attendance: 34,266

Virg	inia Tech	3	3 0	14	6	7	_	OT 30
Bost	on College	3	3 10	0	10	0	_	23
ВС	(8:17 re 1st)	- FG Fr	eese 3	6				
VT	(3:25 re 1st)	- FG Jo	urnell	26				

BC (13:30 re 2nd) - Amidon 2 pass from Rettig (Freese kick)
BC (0:04 re 2nd) - FG Freese 35

VT (11:35 re 3rd) - Thomas 1 run (Journell kick)
VT (1:12 re 3rd) - Davis 37 pass from Thomas (Journell kick)

BC (11:18 re 4th) - FG Freese 42 VT (6:14 re 4th) - FG Journell 42

BC (4:11 re 4th) - Dudeck 12 run (Freese kick)

VT (1:05 re 4th) - FG Journell 41

VT (OT) - Dunn 7 pass from Thomas (Journell kick)

VT	ВС
18	20
48-154	45-162
247	129
32	57
16-33-0	13-30-1
7-39.6	7-38.3
3-0	0-0
8-67	4-40
30:04	29:56
7-39	0-0
	18 48-154 247 32 16-33-0 7-39.6 3-0 8-67 30:04

#### **Individual Totals**

Rushing — VT, Gregory 14-69, Coleman 12-48, Scales 7-27, Thomas 13-7, Knowles 1-6, Roberts 1-(-3); BC, Finch 26-133, Dudeck 8-38, Amidon 1-18, Team 1-(-2), Rettig 9-(-25).

**Passing** — VT, Thomas 16-33-0-247; BC, Rettig 13-30-1-129.

Receiving — VT, Davis 5-104, C. Fuller 2-72, Malleck 2-16, Roberts 2-11, Knowles 2-6, Asante 1-17, Coleman 1-14, Dunn 1-7; BC, Finch 5-53, Pantale 4-36, Amidon 2-18, Coleman 1-15, Dudeck 1-7.



# Last-Minute Score Spoils Hokies' Upset Bid



LANE STADIUM/WORSHAM FIELD • BLACKSBURG, VA. Nov. 8, 2012 • Attendance: 65,632

No. 8 – Florida State	3	10	7	8	_	28	
Virginia Tech	3	7	7	5	_	22	
FS (10:47 re 1st)	- FG Hop	kins 52	2				
VT (7:29 re 1st)	- FG Joui	rnell 35					
FS (14:56 re 2nd)	- FG Hop	kins 45	,				
VT (2:49 re 2nd)	- C. Fulle	r 4 pas	s fron	n Thoi	mas (J	ournell kick)	
FS (0:48 re 2nd)	- Greene	25 pas	s fror	n Mai	nuel (I	Hopkins kick)	
FS (6:53 re 3rd)	- Dent 10	0 pass f	rom I	Manu	el (Ho	pkins kick)	
VT (2:54 re 3rd)	- Thoma	s 5 run	(Jour	nell ki	ick)		
VT (6:59 re 4th)	- Team s	afety					
VT (2:19 re 4th)	- FG Joui	rnell 21					
FS (0:40 re 4th)	- Greene	39 pass	from	Manue	el (O'L	eary pass from I	Manuel)

Team Stats	FS	VT
First downs	21	16
Rushing yds.	-15	87
Passing yds.	326	298
Return yds.	0	15
Passes	25-42-1	19-34-2
Punts-avg.	6-36.0	6-44.5
Fumbles-lost	3-1	3-1
Penalties-yds.	5-26	6-62
Time of poss.	28:31	31:29
Sacks by	2-16	5-44

#### **Individual Totals**

Rushing — FS, Pryor 5-22, Wilder, Jr. 4-10, Team 1-(-2), Freeman 7-(-5), Manuel 8-(-40); VT, Coleman 16-41, Gregory 8-19, Thomas 10-13, C. Fuller 1-10, Knowles 1-4.

**Passing** — FS, Manuel 25-42-1-326; VT, Thomas 19-34-2-298.

Receiving — FS, Greene 6-125, Smith 5-23, Dent 4-73, Wilder, Jr. 3-21, Benjamin 2-29, Shaw 2-24, Freeman 2-15, O'Leary 1-16; VT, C. Fuller 7-124, Gregory 3-33, Davis 2-68, Knowles 2-43, Coleman 2-16, Phillips 2-3, Roberts 1-11.

# ¥ 12

# Journell Boots Hokies Into Bowl Eligibility



REVIEW

LANE STADIUM/WORSHAM FIELD • BLACKSBURG, VA. Nov. 24, 2012 • Attendance: 65,632

Virgi	nia	0	7	7	0	_	14
Virgi	nia Tech	0	7	7	3	_	17
VT	(10:30 re 2nd)	- Dunn 7	pass f	rom T	homa	s (Jou	rnell kick)
VA	(3:30 re 2nd)	- Smith 42	2 pass	from	Rocco	(Jarr	ett kick)
VA	(10:55 re 3rd)	- Urban 1	6 fum	ble re	turn (	Jarret	t kick)
VT	(1:25 re 3rd)	- Thomas	4 run	(Jour	nell ki	ck)	
VT	(0:00 re 4th)	- FG Journ	nell 29	)			

Team Stats	VA	VT
First downs	7	23
Rushing yds.	20-30	57-174
Passing yds.	187	129
Return yds.	42	12
Passes	17-36-1	18-38-0
Punts-avg.	9-38.7	9-39.1
Fumbles-lost	1-1	1-1
Penalties-yds.	4-23	1-5
Time of poss.	22:30	37:30
Sacks by	3-26	2-16

#### **Individual Totals**

Rushing — VA, Parks 8-21, Jones 7-18, Hodges 1-6, Richardson 2-1, Rocco 2-(1-6); VT, Thomas 29-89, Scales 10-37, Coleman 13-36, Gouveia-Winslow 1-8, Knowles 2-3, Gregory 2-1.

**Passing** — VA, Rocco 14-29-1-177, Sims 3-7-0-10; VT, Thomas 18-38-0-129.

Receiving — VA, Smith 4-79, Terrell 3-27, Jennings 3-23, Jones 3-18, Richardson 1-20, Freedman 1-8, McGee 1-8, Parks 1-4; VT, Knowles 4-33, Davis 4-33, C. Fuller 3-26, Roberts 3-17, Scales 2-8, Dunn 1-7, Malleck 1-5.

Media

# 2012 RUSSELL ATHLETIC BOWL

Virginia Tech kicker Cody Journell drilled a 22-yard field goal in overtime, and Rutgers kicker Nick Borgese misfired from 42-yards out on the Scarlets Knights' possession, enabling the Hokies to rally for a 13-10 overtime victory in the Russell Athletic Bowl on Dec. 28 at the Florida Citrus Bowl.

The Hokies closed the season by winning their final three games and finished the season with a 7-6 overall mark, thus extending their streak of consecutive winning seasons to 20 and avoiding their first losing season since 1992. Tech also snapped a modest two-game bowl losing streak.

Tech entered the fourth quarter down 10-0 and with just 79 yards of offense. But the Hokies' defense got stop after stop in the second half, and both sides of the ball came up with huge plays.

The first came when Logan Thomas completed a 32-yard pass to Dyrell Roberts and followed that with a 25-yard completion to Corey Fuller. Those two plays set up a 25-yard field goal from Journell that cut the Rutgers lead to 10-3 with 12:14 left in the game.

The second – and arguably the biggest – came moments later when cornerback Antone Exum intercepted a pass by Rutgers quarterback Gary Nova and returned it 32 yards to the Rutgers 21. That put the Hokies in perfect field position with 11:11 remaining.

Tech's defense played outstanding in this one, holding the Scarlet Knights without an offensive touchdown – Rutgers' only touchdown came when Khaseem Greene recovered a botched snap by Tech's Caleb Farris in the end zone on Tech's second offensive play. But the Hokies' defense was particularly good in the fourth quarter and overtime, as that unit gave up just one first down in that span.

The Scarlet Knights finished with just 196 yards of offense, including only 67 on the ground. Tech sacked Nova, who completed just 17 of 40 for 129 yards, three times and intercepted him once – though the Hokies dropped at least three interceptions in the game. Tech finished with 12 tackles for a loss.





# Tech Rallies to Win Russell Athletic Bowl



# FLORIDA CITRUS BOWL • ORLANDO, FLA. Dec. 28, 2012 • Attendance: 48,127

Rutg Virgi	gers inia Tech	10 0	0 0	0 0	0 10	0 3	_	10 OT 13
RU	(14:43 re 1st)	- Greene			eturn (	Borge	se ki	ck)
RU	(2:38 re 1st)	- FG Borg	ese 36	5				
VT	(12:14 re 4th)	- FG Jouri	nell 25	5				
VT	(10:56 re 4th)	- Fuller 2:	1 pass	from	Thom	as (Jo	urne	ll kick)
VT	(OT)	- FG Jouri	nell 22	2				

Team Stats	RU	VT
First downs	14	12
Rushing yds.	39-67	32-3
Passing yds.	129	193
Return yds.	40	84
Passes	17-40-1	15-40-2
Punts-avg.	10-36.3	11-42.2
Fumbles-lost	2-1	5-1
Penalties-yds.	4-35	14-95
Time of poss.	32:34	27:26
Sacks by	4-22	3-21

#### **Individual Totals**

Rushing — RU, Huggins 18-48, Shuler 1-25, Jamison 13-21, Team 1-(-1), Nova 6-(-26); VT, Scales 12-14, Davis 1-11, Coleman 7-6, Gregory 1-2, Roberts 1-2, Holmes 1-(-2), Thomas 7-(-4), Team 2-(-26).

Passing — RU,Nova 17-40-1-129; VT, Thomas 15-39-2-193, Team 0-1-0-0.

Receiving — RU, Coleman 4-55, Harrison 2-23, Pratt 2-13, Jefferson 2-13, Carrezola

2-6, Huggins 2-(-2), Wright 1-11, Shuler 1-9, Jamison 1-1; VT, Coleman 5-39, Davis 4-62, Fuller 2-46, Gregory 1-3, Dunn 1-6, Phillips 1-5, Roberts 1-32.

> Tech's defense held Rutgers scoreless for the final three quarters and overtime.



# **2012 SUPERLATIVES**

INDIVIDUAL GAME HIGHS
-----------------------

INDIVIDUA	LGA	ME NIGNS
Rushes	29	Logan Thomas vs Virginia (Nov 24, 2012)
Yards Rushing	183	J.C. Coleman vs Duke (Oct 13, 2012)
TD Rushes	2	Michael Holmes vs Austin Peay (Sep 08, 2012)
		J.C. Coleman vs Duke (Oct 13, 2012)
Long Rush	86	J.C. Coleman vs Duke (Oct 13, 2012)
Pass attempts	49	Logan Thomas at North Carolina (Oct 06, 2012)
Pass completions	26	Logan Thomas at North Carolina (Oct 06, 2012)
Yards Passing	354	Logan Thomas at North Carolina (Oct 06, 2012)
TD Passes	2	Logan Thomas vs Georgia Tech (Sep 01, 2012)
Logan Thomas vs A	Austin Pe	ay (Sep 08, 2012) • Logan Thomas vs Bowling Green
(Sep 22, 2012) • Lo	ogan Tho	mas at North Carolina (Oct 06, 2012) • Logan Thomas
vs Duke (Oct 13, 20	012) • Lo	gan Thomas at Boston College (Nov 17, 2012)
Long Pass	85	Logan Thomas at Pittsburgh (Sep 15, 2012)
Receptions	7	Corey Fuller vs Florida State (Nov 08, 2012)
Yards Receiving	144	Marcus Davis vs Duke (Oct 13, 2012)
TD Receptions	2	Marcus Davis vs Duke (Oct 13, 2012)
Long Reception	85	Marcus Davis at Pittsburgh (Sep 15, 2012)
Field Goals	3	Cody Journell at Boston College (Nov 17, 2012)
Long Field Goal	42	Cody Journell at Boston College (Nov 17, 2012)
Punts	11	A.J. Hughes vs Rutgers (Dec 28, 2012)
Punting Avg	45.9	A.J. Hughes vs Cincinnati (Sep 29, 2012)
Long Punt	57	A.J. Hughes vs Cincinnati (Sep 29, 2012)
		A.J. Hughes vs Rutgers (Dec 28, 2012)
Punts inside 20	4	A.J. Hughes vs Rutgers (Dec 28, 2012)
Long Punt Return	94	Kyshoen Jarrett at Pittsburgh (Sep 15, 2012)
Long Kickoff Return	93	Demitri Knowles at North Carolina (Oct 06, 2012)
Tackles	17	Jack Tyler vs Georgia Tech (Sep 01, 2012)
Sacks	2.0	Luther Maddy vs Duke (Oct 13, 2012) • Luther Maddy
		<ul> <li>Alonzo Tweedy at Boston College (Nov 17, 2012)</li> </ul>
•		ege (Nov 17, 2012)
Tackles For Loss	3.0	Bruce Taylor at Boston College (Nov 17, 2012)
Interceptions	1	Kyle Fuller vs Georgia Tech (Sep 01, 2012) • Kyle Fuller
		2) • Donaldven Manning vs Austin Peay (Sep 08, 2012)
		(Sep 15, 2012) • Antone Exum vs Bowling Green
		vs Cincinnati (Sep 29, 2012) • Michael Cole vs Duke
		nner vs Duke (Oct 13, 2012) • Michael Cole at Clemson
		tiley vs Florida State (Nov 08, 2012) • Antone Exum
		2012) • Antone Exum vs Virginia (Nov 24, 2012)
Antone Exum vs Ri	ıτgers (D	ec 28, 2012)

### **TEAM GAME HIGHS**

Rushes	57	vs Virginia (Nov 24, 2012)
Yards Rushing	269	vs Duke (Oct 13, 2012)
Yards Per Rush	6.9	vs Duke (Oct 13, 2012)
TD Rushes	4	vs Austin Peay (Sep 08, 2012)
Pass attempts	49	at North Carolina (Oct 06, 2012)
Pass completions	26	at North Carolina (Oct 06, 2012)
Yards Passing	354	at North Carolina (Oct 06, 2012)
Yards Per Pass	11.1	vs Duke (Oct 13, 2012)
TD Passes	2	vs Georgia Tech (Sep 01, 2012) • vs Austin Peay
(Sep 08, 2012) • v	s Bowling	g Green (Sep 22, 2012) • at North Carolina (Oct 06, 2012)
<ul> <li>vs Duke (Oct 13</li> </ul>	, 2012) • :	at Boston College (Nov 17, 2012)
Total Plays	95	vs Virginia (Nov 24, 2012)
Total Offense	525	vs Duke (Oct 13, 2012)
Yards Per Play	8.5	vs Duke (Oct 13, 2012)
Points	42	vs Austin Peay (Sep 08, 2012)
Sacks By	7	at Boston College (Nov 17, 2012)
First Downs	24	at Miami (Nov 01, 2012)
Penalties	14	vs Rutgers (Dec 28, 2012)
Penalty Yards	95	vs Rutgers (Dec 28, 2012)
Turnovers	4	at Pittsburgh (Sep 15, 2012) • at Clemson (Oct 20, 2012)
Interceptions By	2	vs Austin Peay (Sep 08, 2012)
		vs Duke (Oct 13, 2012)
Punts	11	vs Rutgers (Dec 28, 2012)
Punting Avg	45.9	vs Cincinnati (Sep 29, 2012)
Long Punt	57	vs Cincinnati (Sep 29, 2012)
		vs Rutgers (Dec 28, 2012)
Punts inside 20	4	vs Rutgers (Dec 28, 2012)
Long Punt Return	94	at Pittsburgh (Sep 15, 2012)
ODDONEN	T INID	IVIDUAL CAME IUCUS

### **OPPONENT INDIVIDUAL GAME HIGHS**

Rushes	26	Rolandan Finch at Boston College (Nov 17, 2012)
Yards Rushing	262	Giovani Bernard at North Carolina (Oct 06, 2012)
TD Rushes	2	Ray Graham at Pittsburgh (Sep 15, 2012)
A.J. Blue at North	Carolina	(Oct 06, 2012) • Tajh Boyd at Clemson (Oct 20, 2012)
Long Rush	65	Duke Johnson at Miami (Nov 01, 2012)

Pass attempts	42	Munchie Legaux vs Cincinnati (Sep 29, 2012)
		EJ Manuel vs Florida State (Nov 08, 2012)
Pass completion	s 25	EJ Manuel vs Florida State (Nov 08, 2012)
Yards Passing	376	Munchie Legaux vs Cincinnati (Sep 29, 2012)
TD Passes	3	Tino Sunseri at Pittsburgh (Sep 15, 2012) • Munchie
Legaux vs Cincir	nnati (Sep 29	, 2012) • EJ Manuel vs Florida State (Nov 08, 2012)
Long Pass	76	Munchie Legaux vs Cincinnati (Sep 29, 2012)
Receptions	8	Jamison Crowder vs Duke (Oct 13, 2012)
		Sammy Watkins at Clemson (Oct 20, 2012)
Yards Receiving	134	Kenbrell Thompkins vs Cincinnati (Sep 29, 2012)
TD Receptions	2	Rashad Greene vs Florida State (Nov 08, 2012)
Long Reception	76	Ralph David Abernathy IV vs Cincinnati (Sep 29, 2012)
Field Goals	3	Jake Wieclaw at Miami (Nov 01, 2012)
		Nate Freese at Boston College (Nov 17, 2012)
Long Field Goal	52	Dustin Hopkins vs Florida State (Nov 08, 2012)
Punts	10	Justin Doerner vs Rutgers (Dec 28, 2012)
Punting Avg	46.8	Will Monday vs Duke (Oct 13, 2012)
Long Punt	60	Brian Schmiedebusch vs Bowling Green (Sep 22, 2012
Punts inside 20	4	Pat O'Donnell vs Cincinnati (Sep 29, 2012)
Long Punt Return	n 40	Spiffy Evans at Boston College (Nov 17, 2012)
Long Kickoff Ret	<b>urn</b> 94	Sean Tapley at North Carolina (Oct 06, 2012)
Tackles	20	Nick Clancy at Boston College (Nov 17, 2012)
Sacks	2.0	Jamil Merrell vs Rutgers (Dec 28, 2012)
<b>Tackles For Loss</b>	3.5	LaRoy Reynolds vs Virginia (Nov 24, 2012)
Interceptions	2	Jason Hendricks at Pittsburgh (Sep 15, 2012)
Jonathan Meek	s at Clemsor	n (Oct 20, 2012) • Tyler Hunter vs Florida State
(Nov 08, 2012)	Brandon Jo	ones vs Rutgers (Dec 28, 2012)

### **OPPONENT TEAM GAME HIGHS**

OPPONENT	IEA	M GAME HIGHS
Rushes	55	vs Georgia Tech (Sep 01, 2012)
		at Pittsburgh (Sep 15, 2012)
Yards Rushing	339	at North Carolina (Oct 06, 2012)
Yards Per Rush	7.5	at North Carolina (Oct 06, 2012)
TD Rushes	4	at North Carolina (Oct 06, 2012)
Pass attempts	43	vs Cincinnati (Sep 29, 2012)
Pass completions	25	vs Duke (Oct 13, 2012)
		vs Florida State (Nov 08, 2012)
Yards Passing	392	vs Cincinnati (Sep 29, 2012)
Yards Per Pass	10.1	at Pittsburgh (Sep 15, 2012)
TD Passes	3	at Pittsburgh (Sep 15, 2012)
vs Cincinnati (Sep 2	9, 2012)	<ul><li>vs Florida State (Nov 08, 2012)</li></ul>
Total Plays	83	at Pittsburgh (Sep 15, 2012)
Total Offense	537	at Pittsburgh (Sep 15, 2012)
Yards Per Play	7.1	at North Carolina (Oct 06, 2012)
Points	48	at North Carolina (Oct 06, 2012)
Sacks By	4	vs Rutgers (Dec 28, 2012)
First Downs	27	at Pittsburgh (Sep 15, 2012)
		at North Carolina (Oct 06, 2012)
Penalties	15	at North Carolina (Oct 06, 2012)
Penalty Yards	126	at North Carolina (Oct 06, 2012)
Turnovers	4	vs Duke (Oct 13, 2012)
Interceptions By	3	at Pittsburgh (Sep 15, 2012)
	40	at Clemson (Oct 20, 2012)
Punts	10	vs Austin Peay (Sep 08, 2012)
Dunding Aug	46.0	vs Rutgers (Dec 28, 2012)
Punting Avg	46.8	vs Duke (Oct 13, 2012)
Long Punt Punts inside 20	60 4	vs Bowling Green (Sep 22, 2012) vs Cincinnati (Sep 29, 2012)
Long Punt Return	40	at Boston College (Nov 17, 2012)
Points	38	vs Clemson (Dec 03, 2011)
Sacks By	4	vs Clemson (Oct 01, 2011)
First Downs	25	vs Clemson (Dec 03, 2011)
Penalties	9	vs Miami (Oct 08, 2011)
Penalty Yards	84	vs Miami (Oct 08, 2011)
Turnovers	4	vs Appalachian State (Sep 03, 2011)
		at Duke (Oct 29, 2011)
		at Virginia (Nov 26, 2011)
Interceptions By	2	vs Arkansas State (Sep 17, 2011)
at Duke (Oct 29, 201	1) • vs C	lemson (Dec 03, 2011)
Punts	9	vs Appalachian State (Sep 03, 2011)
Punting Avg	45.5	at East Carolina (Sep 10, 2011)
Long Punt	59	vs Appalachian State (Sep 03, 2011)
Punts inside 20	3	at East Carolina (Sep 10, 2011)
		at Duke (Oct 29, 2011)
		at Virginia (Nov 26, 2011)
Long Punt Return	26	at Duke (Oct 29, 2011)

# **STATISTICS**

RECORD & RESU	LTS	OVERALL	HOME	AWAY	NEUTRAL
ALL GAMES		7-6	5-1	1-4	1-1
CONFERENCE		4-4	3-1	1-3	0-0
NON-CONFERE	NCE	3-2	2-0	0-1	1-1
Date	Opi	oonent		Score	Attend
* Sep 01, 2012	GEO	RGIA TECH	WOT	20-17	65632
Sep 08, 2012	AUS	TIN PEAY	W	42-7	65632
Sep 15, 2012	at Pi	ttsburgh	L	17-35	48032
Sep 22, 2012	BOV	LING GREEN	W	37-0	65632
Sep 29, 2012	vs Ci	ncinnati	L	24-27	46026
* Oct 06, 2012	at N	orth Carolina	L	34-48	54000
* Oct 13, 2012	DUK	E	W	41-20	65632
* Oct 20, 2012	at #:	14 Clemson	L	17-38	81500
* Nov 01, 2012	at M	liami	L	12-30	37219
* Nov 08, 2012	#8 F	LORIDA STATE	L	22-28	65632
* Nov 17, 2012	at Bo	oston College	WOT	30-23	34266
* Nov 24, 2012	VIRG	SINIA	W	17-14	65632
Dec 28, 2012	vs R	utgers	WOT	13-10	48127
* ACC Game					

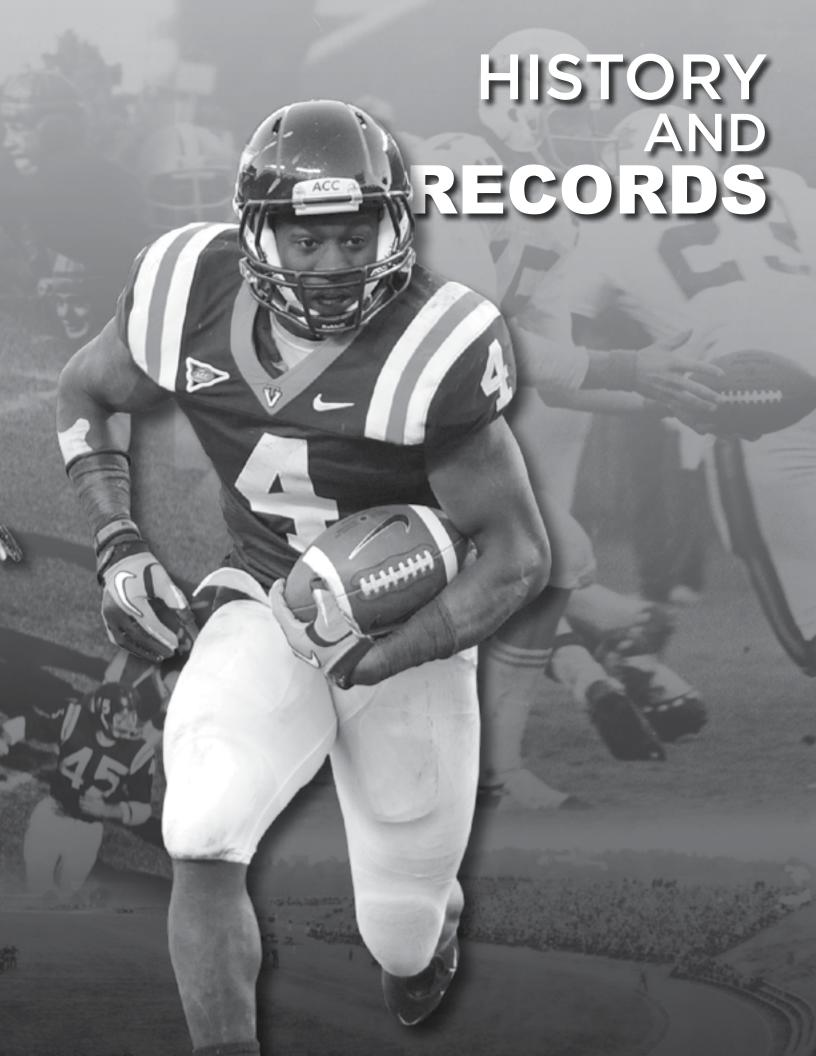
SCORE BY QUARTE	RS	1st	2nd	3rd	4th	OT	Total		
Virginia Tech		51	87	85	90	13	326		
Opponents		84	78	66	69	0	297		
RUSHING	GP	Att	Gain	Loss	Net	Avg	TD	Long	Avg/G
Logan Thomas	13	174	726	202	524	3.0	9	73	40.3
J.C. Coleman	13	109	535	43	492	4.5	2	86	37.8
Tony Gregory	11	64	311	12	299	4.7	1	24	27.2
Michael Holmes	11	70	309	29	280	4.0	4	40	25.5
Martin Scales	13	52	203	16	187	3.6	2	17	14.4
Dyrell Roberts	13	9	74	0	74	8.2	0	25	5.7
Marcus Davis	13	5	72	0	72	14.4	0	26	5.5
Demitri Knowles	13	7	35	11	24	3.4	0	15	1.8
Corey Fuller	13	1	10	0	10	10.0	0	0	0.8
J. Gouveia-Winslow	12	1	8	0	8	8.0	0	8	0.7
Mark Leal	2	2	5	0	5	2.5	0	3	2.5
Daniel Dyer	6	1	1	0	1	1.0	0	1	0.2
Team	10	12	0	80	-80	-6.7	0	0	-8.0
Total	13	507	2289	393	1896	3.7	18	86	145.8
Opponents	13	485	2143	400	1743	3.6	13	65	134.1

TEAM STATISTICS	VT	OPP
Scoring	326	297
Points Per Game	25.1	22.8
First Downs	250	232
Rushing	109	92
Passing	128	113
Penalty	13	27
Rushing Yardage	1896	1743
Yards gained rushing	2289	2143
Yards lost rushing	393	400
Rushing Attempts	507	485
Average Per Rush	3.7	3.6
Average Per Game	145.8	134.1
TDs Rushing	18	13
Passing Yardage	3002	2588
Comp-Att-Int	224-437-17	211-421-13
Average Per Pass	6.9	6.1
Average Per Catch	13.4	12.3
Average Per Game	230.9	199.1
TDs Passing	18	17
Total Offense	4898	4331
Total Plays	944	906
Average Per Play	5.2	4.8
Average Per Game	376.8	333.2
Kick Returns: #-Yards	45-1082	45-1045
Punt Returns: #-Yards	37-382	37-257
Int Returns: #-Yards	13-100	17-169
Kick Return Average	24.0	23.2
Punt Return Average	10.3	6.9
Int Return Average	7.7	9.9
Fumbles-Lost	29-9	19-8
Penalties-Yards	78-663	91-710
Average Per Game	51.0	54.6
Punts-Yards	81-3230	90-3509
Average Per Punt	39.9	39.0
Net punt average	36.0	33.9
Kickoffs-Yards	65-3922	66-4071
Average Per Kick	60.3	61.7
Net kick average	38.7	39.2
Time of Possession/Gar 3Rd-Down Conversions		29:52 57/202
3rd-Down Pct	38%	28%
4Th-Down Conversions		8/18
4th-Down Pct	35%	44%
Sacks By-Yards	35-240	25-156
Misc Yards	0	23-130
Touchdowns Scored	38	35
Field Goals-Attempts	20-25	17-23
On-Side Kicks	0-0	0-0
Red-Zone Scores	(36-41) 88%	(33-41) 80%
Red-Zone Touchdowns	(21-41) 51%	(21-41) 51%
Pat-Attempts	(34-36) 94%	(34-34) 100%
Attendance	393792	255017
Games/Avg Per Game	6/65632	5/51003
Neutral Site Games	-,	2/47076


	DEFENSIVE LEADERS												
			Т	ackle	s	Sacks	Pass	Def-		-Fumbl	es-	Blkd	
	GP	Solo	Ast	Total	TFL/Yds	No-Yards	Int-Yds	BU	PD	Rcv-Yds	FF	Kick	Saf
Jack Tyler	13	55	64	119	13.0-44	2.5-20		3	13				
Kyshoen Jarrett	13	58	25	83	4.5-9			4			1		
Bruce Taylor	12	46	30	76	10.5-60	5.5-48		5	12		1		
Detrick Bonner	13	41	19	60	3.0-9	1.0-8	1-39	10		1-0			
Kyle Fuller	13	44	8	52	3.0-10		2-0	5			1		
Derrick Hopkins	13	16	35	51	10.0-39	3.5-19		1	8		1		
Antone Exum	13	35	13	48	1.5-2		5-44	16		1-0	2		
James Gayle	13	27	16	43	11.0-49	5.0-31		1	27				
Michael Cole	10	22	21	43	1.0-3		2-12	1	2	1-0			
Alonzo Tweedy	13	24	14	38	6.0-28	3.0-23			4				
Luther Maddy	13	15	20	35	6.5-37	4.0-30			13	1-0			
J.R. Collins	13	9	22	31	6.0-15	1.5-9			20				
J. Gouveia-Winslow	12	12	16	28	1.5-3				5		1		
Tyrel Wilson	13	20	7	27	7.0-29	4.5-23			8	1-0	1		
Corey Marshall	13	10	16	26	3.0-14	1.5-12		1	14				
Ronny Vandyke	13	17	4	21	2.0-4				3		1		
Dadi Nicolas	10	11	6	17	3.5-18	2.0-16		1	4	1-0	1		
Antoine Hopkins	13	7	6	13	3.5-8			3	1				
Josh Trimble	11	11	2	13						1-0			
Martin Scales	13	4	4	8							1		
Chase Williams	13	2	5	7	1.0-3				2				
Matt Roth	13	3	4	7	1.0-1	1.0-1					1		
Kris Harley	10	3	3	6			1-0		3				
Desmond Frye	13	3	2	5				1					
Brooks Abbott	7	3	2	5									
A.J. Hughes	13	4		4									
Donaldven Manning	8	4		4			1-0						
Donovan Riley	13	2	2	4			1-5						
Tariq Edwards	7		4	4									
Ryan Malleck	13	2	1	3									
Joe St. Germain	13	2	1	3									
George George	13	3		3									
Zack McCray	13	2	1	3									
Corey Fuller	13	2		2									
Cody Journell	13	2		2									
Marcus Davis	13	1		1									
Christian Reeves	10		1	1									
Griffin Hite	1	1		1									
Kevin Asante	10	1		1						1-0			
Riley Beiro	6		1	1									
Dyrell Roberts	13	1		1									
Randall Dunn	12	1		1									
Logan Thomas	13	1		1									
Joey Phillips	13	1		1									
Derek DiNardo	13	1		1			·						
Deon Clarke	3		1	1	0.5-1								
Tony Gregory	11		-		0.0 1					·		1	
Team	10												1
Total	13	529	376	905	99-386	35-240	13-100	52	139	8-0	12	1	1
Opponents	13	492	482		85.0-327		17-169	54	49	9-24	13	1	_
Opponents	13	732	702	3,4	55.0 527	25 150	1. 105	34	73	3 2-4	13	-	

PASSING	G	I	Effic	Cmp-A	\tt-Int	Pct	Yds	TD	Lng	Avg/G	TOTAL OFFENSE	(	3 I	Plays	Rush	Pa	ss	Total	
n Thomas	13	11	5.94	220-4	129-16	51.3	2976	18	85	228.9	Logan Thomas	1	3	603	524	297	76	3500	
lark Leal	2		3.07		4-6-0	66.7	26	0	10	13.0	J.C. Coleman	1		109	492		0	492	
larcus Davis	13		0.00		0-1-1	0.0	0	0	0	0.0	Tony Gregory	1		64	299		0	299	
eam	10		0.00		0-1-0	0.0	0	0	0	0.0	Michael Holmes	1:	1	70	280		0	280	
Total	13		4.78	224-4	137-17	51.3	3002	18	85	230.9	Martin Scales	13		52	187		0	187	
Opponents	13		8.91		121-13	50.1	2588	17	76	199.1	Dyrell Roberts	1		9	74		0	74	
-  -											Marcus Davis	1		6	72		0	72	
RECEIVING		G	No.	Yds	S	Avg	TD	Long		Avg/G	Mark Leal		2	8	5	2	26	31	
Marcus Davis		13	51	953	)	18.7	5	85		73.3	Demitri Knowles	1		7	24	-	0	24	
orey Fuller		13	43	815		19.0	6	69		62.7	Corey Fuller	1		1	10		0	10	
yrell Roberts		13	33	398		12.1	1	44		30.6	J. Gouveia-Winslow	1		1	8		0	8	
•		13	21	132		6.3	1	24		10.2	Daniel Dyer		6	1	1		0	1	
C. Coleman											Team	10		13	-80		0	-80	
emitri Knowles		13	19	240		12.6	1	42		18.5						200			
yan Malleck		13	17	174		10.2	0	30		13.4	Total	1		944	1896	300		4898	
andall Dunn		12	12	128		10.7	3	35		10.7	Opponents	13	3	906	1743	258	38	4331	
ony Gregory		11	7	60		8.6	0	15		5.5	FIELD COALS FOM	LEGA	Pct	01-10	20-29	30-39	40-40	50-99	۱
1ichael Holmes		11	5	23	3	4.6	0	6	,	2.1	FIELD GOALS FGM	I-FGA	PCI	01-19	20-29	30-39	40-49	50-99	Lg
oey Phillips		13	5	18	3	3.6	0	$\epsilon$	i	1.4	Cody Journell	20-25	80.0	1-1	8-8	5-6	6-9	0-1	42
ric Martin		12	3	16	5	5.3	1	7	,	1.3									
Martin Scales		13	3	g		3.0	0	5		0.7	FG SEQUENCE		Virgin	ia Tech		OPPO	NENTS		
evin Asante		10	2	18		9.0	0	17		1.8									
oshua Stanford		1	1	9		9.0	0	9		9.0	Georgia Tech		38,(	41),(17)			(34)		
			1				0	6			Austin Peay			-			-		
hristian Reeves		10		6		6.0				0.6	Pittsburgh			(32)			35,33		
iley Beiro		6	1	3		3.0	0	3		0.5	Bowling Green			(35)			43		
Total		13	224	3002		13.4	18	85		230.9	Cincinnati			(28)		(20),	(43),41		
Opponents		13	211	2588	3	12.3	17	76	i	199.1	North Carolina		(	40),(35)			4),(40)		
							_			_	Duke			37),(41)			0),(28)		
UNT RETURNS			No.		Yds		Avg	TD		Long	Clemson		,	(40)		,	(27)		
yshoen Jarrett			18		250		13.9	1		94	Miami		(22)	,(20),47		(22) (2	1),(37)		
lichael Holmes			14		103		7.4	0		15	Florida State			,43,(21)			2),(45)		
Villie Byrn			2		14		7.4	0		10									
,			1				16.0	0		0	Boston College		(20),(	42),(41)		(30),(3	5),(42)		
ony Gregory					16						Virginia			42,(29)		-	-		
yrell Roberts			1		0		0.0	0		0	Rutgers		(25)	,51,(22)		(36)	),47,42		
eam			1		-1		-1.0	0		0	Number ::	000-1.	dia-+ f	ald '					
Total			37		382		10.3	1		94	Numbers in (parenthe	eses) in	uicate fi	eia goal i	was made				
Opponents			37		257		6.9	0		40	PUNTING	No.	Yds	Avg	Long	ТВ	FC	120	
NTERCEPTIONS			No.		Yds		Avg	TD		Long	A.J. Hughes	79	3204	40.6		3	18		
ntone Exum			5		44		8.8	0		32	Team	2	26	13.0		0	0		
ichael Cole			2		12		6.0	0		12	Total	81	3230	39.9		3	18	22	
			2		0			0		0	Opponents	90	3509	39.0		4	11	23	
yle Fuller							0.0				Opponents	30	2203	39.0	. 00	4	11	23	
onovan Riley			1		5		5.0	0		5	KICKOFFS	No.	Yds	Avg	ТВ	ОВ	Retn	Net	
onaldven Mannir	ng		1		0		0.0	0		0							Retil	Net	
etrick Bonner			1		39		39.0	0		39	Brooks Abbott	39	2399	61.5	9	1			
ris Harley			1		0		0.0	0		0	Michael Branthover	20	1194	59.7	8	1			
Total			13		100		7.7	0		39	Cody Journell	6	329	54.8	1	0			
Opponents			17		169		9.9	2		74	Total	65	3922	60.3	18	2	1045	38.7	
ICK DETIIDNG			Na		Vda		Ave	TD		l an-	Opponents	66	4071	61.7		0	1082		
ICK RETURNS			No.		Yds		Avg	TD		Long	ALL DUDDOCE	_	Desale	D		VOD	I.P.	<b>T.</b>	
emitri Knowles			21		595		28.3	1		93	ALL PURPOSE	G	Rush	Rec	PR	KOR	IR	Tot	Α
C. Coleman			19		410		21.6	0		34	J.C. Coleman	13	492	132	. 0	410	0	1034	
lartin Scales			2		41		20.5	0		26	Marcus Davis	13	72	953	0	0	0	1025	
hase Williams			1		7		7.0	0		7	Demitri Knowles	13	24	240		595	0		
iley Beiro			1		12		12.0	0		12	Corey Fuller	13	10	815		0	0		
evin Asante			1		17		17.0	0		17	Logan Thomas	13	524	0		0	0		
Total			45	1	1082		24.0	1		93	Dyrell Roberts	13	524 74	398		0	0	472	
Opponents			45		1045		23.2	1		94									
			.5	_	5			-		5-	Michael Holmes	11	280	23		0	0		
UMBLE RETURN	NS		No.		Yds		Avg	TD		Long	Tony Gregory	11	299	60		0	0	375	
											Kyshoen Jarrett	13	0	0		0	0		
Total			0		0		0.0	0		0	Martin Scales	13	187	9		41	0		
Opponents			2		24		12.0	2		16	Ryan Malleck	13	0	174		0	0		
				I	В	ΔΤς					Randall Dunn	12	0	128	0	0	0	128	
CODING	TD		EG-					חעם	C-4	Doints	Antone Exum	13	0	0	0	0	44	44	
CORING	TD		FGs	Kick	Rush	Rcv	Pass	DXP	sar	Points	Detrick Bonner	13	0	0		0	39	39	
ody Journell	0	2	0-25	34-36	0-0	0	0-0	0	0	94	Kevin Asante	10	0	18		17	0	35	
ogan Thomas	9		0-0	0-0	0-0	0	1-2	0	0	54	Joey Phillips	13	0	18		0	0	18	
orey Fuller	6		0-0	0-0	0-0	1	0-0	0	0	38	Eric Martin	12	0	16		0	0	16	
larcus Davis	5		0-0	0-0	0-0	0	0-0	0	0	30									
	4		0-0	0-0	0-0	0	0-0	0	0	24	Riley Beiro	6	0	3		12	0	15	
lichael Holmes											Willie Byrn	6	0	0		0	0	14	
andall Dunn	3		0-0	0-0	0-0	0	0-0	0	0	18	Michael Cole	10	0	0		0	12		
C. Coleman	3		0-0	0-0	0-0	0	0-0	0	0	18	Joshua Stanford	1	0	9	0	0	0	9	
Nartin Scales	2		0-0	0-0	0-0	0	0-0	0	0	12	J. Gouveia-Winslow	12	8	0	0	0	0	8	
	2		0-0	0-0	0-0	0	0-0	0	0	12	Chase Williams	13	0	0	0	7	0	7	
	1		0-0	0-0	0-0	0	0-0	0	0	6	Christian Reeves	10	0	6		0	0	6	
emitri Knowles			0-0	0-0	0-0	0	0-0	0	0	6	Donovan Riley	13	0	0		0	5	5	
Demitri Knowles Lyshoen Jarrett Lony Gregory	1		0-0	0-0	0-0	0	0-0	0	0	6	Mark Leal	2	5	0		0	0	5	
emitri Knowles yshoen Jarrett	1 1		0-0								I IVIAIN LCAI		5	U	· U	U	U	3	
emitri Knowles yshoen Jarrett ony Gregory ric Martin			0-0	0-0	0-0	0	0-0	0	0	6	Daniel Duor	c	4	^	^	^	^	1	
emitri Knowles yshoen Jarrett ony Gregory ric Martin yrell Roberts	1		0-0	0-0							Daniel Dyer	6	1	0		0	0	1	
emitri Knowles yshoen Jarrett ony Gregory ric Martin yrell Roberts eam	1 1 0		0-0 0-0	0-0 0-0	0-0	0	0-0	0	1	2	Team	10	-80	0	-1	0	0	-81	
Demitri Knowles Tyshoen Jarrett Ony Gregory	1	2	0-0	0-0							· ·				-1 382	0			2





# **SCORING**




<b>TEAM</b>	SC	ORING RECORDS	MOST POINTS BY KICKING						
MOST POI	NTS	SCORED	Game	18	Mickey Thomas vs. Vanderbilt1989				
Game 7	7 vs	s. Akron (since 1950) 1995	Season	116	Chris Hazley2010				
		s. Emory & Henry (all-time) 1919	Career	371	Shayne Graham 1996-99				
Season 47	4	2010							
					ATTEMPTED				
MOST TOU	CHI	DOWNS	Game	10	Jon Utin vs. VMI1966				
		s. Akron1995	Season	57	Shayne Graham1999				
Season 6	1	2000 & 2003	_		Carter Warley 2000 & 2003				
			Career	195	Carter Warley 2000-03				
		BY KICKING	EXTRA P	OINT	MADE				
		s. Vanderbilt1989	Game	10	Jon Utin vs. VMI1966				
Season 11	6	2010	Season	56	Shayne Graham1999				
EVTDA DO	INT	S ATTEMPTED	Jeason	30	Carter Warley2000				
		s. VMI1966	Career	190	Carter Warley				
Gaine 1		s. Akron1995			ATTEMPTED				
Season 6		2003	Game	6	Wayne Latimer vs. Florida St1973				
Scuson 0		2003	<b>G</b> uine	ŭ	Mickey Thomas vs. Vanderbilt 1989				
EXTRA PO	INT	S MADE			Atle Larsen vs. Miami1995				
Game 1	0 vs	s. VMI1966	Season	32	Shayne Graham1998				
Season 5	8	2003	Career	93	Shayne Graham 1996-99				
			Career	93	Silayile Granani 1990-99				
		DINT CONVERSIONS	FIELD G	ΟΔΙ S Ι	MADE				
		s. Richmond1959	Game	6	Mickey Thomas vs. Vanderbilt 1989				
Season	7	1958			Dustin Keys2008				
			Season	23	,				
INDIVI	DU	JAL SCORING	Career	68	Shayne Graham 1996-99				
MOST POI	NTS	SCORED	MOST	ONICEC	CUTIVE FIELD COAL C MADE				
Game	36	tb Tommy Francisco vs. VMI 1966			CUTIVE FIELD GOALS MADE				
Season	168	tb Lee Suggs2000	Season	21	Chris Hazley2010				
Career	371	pk Shayne Graham 1996-99	Career	22	Brandon Pace2005-06				
MOST TOL	ICHI	DOWNS	MOST CO	ONSEC	CUTIVE PAT KICKS MADE				
Game	6	tb Tommy Francisco vs. VMI 1966		100	Carter Warley 2000-02				
Season	28	tb Lee Suggs2000			,				
0000011	_0	to 200 000000000000000000000000000000000							

56 tb Lee Suggs...... 1999-02

# **CAREER SCORING LEADERS**

Career

Pos.	Name	Yrs. Played	TDs	EPK/other	FGs	TP
pk	Shayne Graham					
tb	Lee Suggs					
pk	Brandon Pace					
pk	Carter Warley					
pk	Ryan Williams					
pk	Chris Kinzer					
pk	Don Wade					
tb	Kevin Jones					
tb	Branden Ore					
tb	Ryan Williams					
rb	James Barber					
tb	Cyrus Lawrence					
pk	Cody Journell					
rb	Roscoe Coles					
tb	Ken Oxendine					
tb	Tony Kennedy					
wr	André Davis					
tb	Maurice Williams					
tb	Dwayne Thomas	1992-95	25			150
tb	David Wilson					
pk	Wayne Latimer					
tb	Terry Smoot					
se	Antonio Freeman					
qb	Tyrod Taylor	2007-10	23			138
pk	Mickey Thomas					
qb	Bob Schweickert					
tb	Tommy Francisco	1964-66	22	1		134
fb	Sonny Utz	1962-64	22			132
tb	Eddie Hunter					
tb	Darren Evans	2008-10	22			132
Acco	mplishments from 2012	listed in bold type	e.			



### YEAR-BY-YEAR SCORING LEADERS


Year	Player	TDs	EPK/other	FGs	TP
1952	Dickie Beard	5			30
1953	Jack Williams	5			30
1954	Dickie Beard	4	15		39
1955	Don Divers	7			42
	Leo Burke	7			42
1956	Jimmy Lugar	8			48
1957	Barry Frazee	3	13	1	34
1958	Pat Henry	7	1		44
1959	Alger Pugh	11			66
1960	Terry Strock	7			42
1961	Terry Strock	3			18
	Warren Price	3			18
1962	Bob Schweickert.	5			30
1963	Sonny Utz	10			60
1964	Sonny Utz	11			66
1965	Bobby Owens				
1966	Tommy Francisco				
1967	Jon Utin	0	17	10	47
1968	Jack Simcsak	0	24	9	51
1969	Terry Smoot	12			72
1970	Perry Tiberio				
1971	James Barber	9			54

Year			EPK/other		
1972	James Barber	13			78
1973	Wayne Latimer	0	22	13	61
1974	Bruce Arians	11	1		68
1975	Roscoe Coles	10			60
1976	Roscoe Coles	9	1		56
1977	David Lamie	8			48
1978	Kenny Lewis	10			60
1979	Cyrus Lawrence	9			54
1980	Cyrus Lawrence				
	Sidney Snell	8			48
1981	Don Wade	0	23	13	62
1982	Don Wade	0	14	9	41
1983	Don Wade	0	37	8	61
1984	Don Wade	0	24	12	60
1985	Maurice Williams	9			54
1986	Chris Kinzer				
1987	Chris Kinzer				
1988	Chris Kinzer	0	20	12	56
1989	Mickey Thomas	0	14	21	77
1990	Mickey Thomas	0	29	10	59
1991	Tony Kennedy	11			66
1992	Ryan Williams	0	28	12	64

Year	Player	TDs	EPK/other	FGs	TP
1993	Dwayne Thomas				
1994	Ryan Williams	0	27	17	78
1995	Atle Larsen				
1996	Ken Oxendine	13			78
1997	Shayne Graham	0	35	19	92
1998	Shayne Graham	0	37	22	.103
1999	Shayne Graham	0	56	17	.107
2000	Lee Suggs	28			.168
2001	Carter Warley				
2002	Lee Suggs	24			.144
2003	Kevin Jones	21			.126
2004	Brandon Pace	0	43	21	.106
2005	Brandon Pace	0	51	19	.108
2006	Branden Ore	17			.102
2007	Jud Dunlevy	0	45	21	.108
2008	Dustin Keys	0	32	23	.101
2009	Ryan Williams	22			.132
2010	Chris Hazley	0	53	21	.116
2011	Cody Journell	0	43	14	85
2012	Cody Journell	0	34	20	94

### **HIGHEST SCORING TEAMS**

Year	Pts.	Avg.	Year	Pts.	Avg.
1999	455	. 41.4	2004	400	30.8
2000	443	. 40.3	2002	429	30.6
1993	400	. 36.4	1905	305	30.5
2003	460	. 35.4	1995	321	29.2
2010	474	. 33.9	1997	321	29.2
2005	440	. 33.8	2007	402	28.7
2001	359	. 32.6	2011	391	27.9
2009	414	. 31.8	1972	307	27.9
1996	349	. 31.7	1994	304	27.6
1998	343	. 31.2	1983	301	27.4



### TECH IN THE NCAA RECORD BOOK

## CURRENT INDIVIDUAL RECORD HOLDERS

### SAME

Most Yards on Interception Returns Ashley Lee, 182 vs. Vanderbilt, 1983

**Highest Average Gain Per Interception** Ashley Lee, 91.0 vs. Vanderbilt, 1983

Most Field Goals Made by a Freshman Mickey Thomas, 6 vs. Vanderbilt, 1989

### SEASON

Most Games Scoring a Touchdown Lee Suggs, 14, 2002 (nationally tied)

Highest Passing Efficiency by a Freshman Michael Vick, 180.4, 1999

Most Rushing Touchdowns Scored by a Freshman

Ryan Williams, 21, 2009 (nationally tied)

### **CAREER**

Most Consecutive Games Scoring a Touchdown Lee Suggs, 27, 2001-2003

### STATISTICAL CHAMPIONS

### TEAM

### **Total Defense**

2005 – 1. Virginia Tech, 247.6 ypg. 2006 – 1. Virginia Tech, 219.46 ypg.

### **Scoring Defense**

1983 – 1. Virginia Tech, 8.3 ppg. 1999 – 1. Virginia Tech, 10.5 ppg. 2006 – 1. Virginia Tech, 11.0 ppg.

### **Rushing Defense**

1982 – 1. Virginia Tech, 49.5 ypg. 1983 – 1. Virginia Tech, 69.4 ypg. 1995 – 1. Virginia Tech, 77.4 ypg.

### **Pass Defense**

2006 - 1. Virginia Tech, 128.23 ypg.

### **Scoring Offense**

1999 – 1. Virginia Tech, 41.4 ppg.

### Passing

1972 – 1. Virginia Tech, 304.4 ypg.

### **Punt Return Yards**

2000 - 1. Virginia Tech, 18.23

### Interceptions

2002 – 1. Virginia Tech, 24

### Turnover Margin

2010 – 1. Virginia Tech, 1.36 pg (+19)

### **INDIVIDUAL**

### **Total Offense**

1972 – 1. Don Strock, 288.2 ypg.

### Passing

1972 – 1. Don Strock, 3,243 yds.

### Scoring

2000 – 1. Lee Suggs, 15.27 ppg.

### Field Goals

1986 – 1. Chris Kinzer, 2.0 pg.

### **Punt Returns**

1991 – 1. Bo Campbell, 18.2 ypr.

### **Passing Efficiency**

1999 - 1. Michael Vick, 180.4

### Interceptions

2010 – 1. Jayron Hosley, .69 pg (9)

## **RUSHING**



INDIVID	UAL RUSHING
MOST RUSHE	S
Game 42	tb Cyrus Lawrence vs. Memphis St 1981
Season 325	tb Cyrus Lawrence1981
Career 843	tb Cyrus Lawrence1979-82
MOST NET Y	ARDS
Game 253	tb Darren Evans vs. Maryland2008
Season 1709	tb David Wilson2011
Career 3767	tb Cyrus Lawrence1979-82
MOST TOUCH	DOWNS SCORED RUSHING
Game 6	tb Tommy Francisco vs. VMI1966
Season 27	tb Lee Suggs2000
Career 53	tb Lee Suggs1999-02
HIGHEST YAR	RDS-PER-CARRY AVERAGE
Season 6.3	tb André Kendrick1999
(min. 100 carri	es)
Career 5.76	tb David Wilson2009-11
(min. 300 carri	es)
TEAM R	USHING
RUSHING AT	TEMPTS
Game Most:	87 vs. Wake Forest1975
Fewest:	17 vs. Virginia1994
	7281975
MOST NET YA	ARDS GAINED RUSHING
Game 500	vs. Pittsburgh1993

Season 3076 ......1975

MOST T	OUCH	IDOWNS SCORED RUSHING	
Game	8	vs. Akron	1995
Season	46		2000
HIGHES	T YAF	DS-PER-CARRY AVERAGE	
Season	5.28		2003
MOST F	IRST	DOWNS RUSHING	
Game	25	vs. South Carolina	1974
Season	171		1970


### SINGLE-SEASON 1,000-YARD RUSHERS

Name	Year	Carries	Yards
David Wilson	2011	290	1709
Ryan Williams	2009	293	1655
Kevin Jones	2003	281	1647
Cyrus Lawrence	1981	325	1403
Lee Suggs	2002	257	1325
Darren Evans	2008	287	1265
Cyrus Lawrence	1980	271	1221
Lee Suggs	2000	222	1207
Branden Ore	2006	241	1137
Dwayne Thomas	1993	214	1130
Roscoe Coles	1976	209	1119
Shyrone Stith	1999	226	1119
Roscoe Coles	1975	194	1045
Phil Rogers	1973	175	1036
Maurice Williams	1986	166	1029
Kenny Lewis	1978	184	1020

### YEAR-BY-YEAR RUSHING LEADERS

Year	Player		Net Yds.	
1952	Don Welsh	102	392	2
1953	Dickie Beard			
1954	Dickie Beard	128	647	2
1955	Dickie Beard			
1956	Bobby Wolfenden.	74	459	4
1957	Corbin Bailey	89	366	0
1958	Pat Henry			
1959	Alger Pugh	112	615	6
1960	Warren Price	98	350	5
1961	Warren Price	93	356	3
1962	Gerald Bobbitte	95	312	3
1963	Bob Schweickert	155	839	7
1964	Sonny Utz	175	777	10
1965	Bobby Owens	146	526	7
1966	Tommy Francisco	203	753	13
1967	Terry Smoot	68	356	4
1968	Terry Smoot	196	820	8
1969	Terry Smoot	246	940	11
1970	Perry Tiberio	184	764	8
1971	James Barber	93	501	9
1972	James Barber	186	624	13
1973	Phil Rogers	175	1036	1
1974	Phil Rogers	153	663	7
1975	Roscoe Coles	194	1045	10
1976	Roscoe Coles	209	1119	9
1977	Roscoe Coles	158	672	4
1978	Kenny Lewis	184	1020	10
1979	Cyrus Lawrence	177	791	9
1980	Cyrus Lawrence	271	1221	8
1981	Cyrus Lawrence	325	1403	8
1982	Billy Hite	145	622	3

Year	Player	Carries	Net Yds.	TDs
1983	Otis Copeland	158	709	7
1984	Maurice Williams	149	574	6
1985	Maurice Williams	167	936	9
1986	Maurice Williams	166	1029	6
1987	Jon Jeffries	125	599	3
1988	Ralph Brown	140	514	4
1989	Vaughn Hebron	134	584	1
1990	Vaughn Hebron	133	640	3
1991	Tony Kennedy	143	684	10
1992	Vaughn Hebron	105	579	5
1993	Dwayne Thomas	214	1130	11
1994	Dwayne Thomas	142	655	5
1995	Dwayne Thomas	167	673	7
1996	Ken Oxendine	150	890	13
1997	Ken Oxendine	237	904	8
1998	Lamont Pegues	178	745	7
1999	Shyrone Stith	226	1119	13
2000	Lee Suggs	222	1207	27
2001	Kevin Jones	175	957	5
2002	Lee Suggs	257	1325	22
2003	Kevin Jones	281	1647	21
2004	Mike Imoh	158	720	6
2005	Cedric Humes	162	752	11
2006	Branden Ore	241	1137	16
2007	Branden Ore	276	992	9
2008	Darren Evans	287	1265	11
2009	Ryan Williams	293	1655	21
2010	Darren Evans	151	854	11
2011	David Wilson	290	1709	9
2012	Logan Thomas	174	524	9
	_			



### **100-YARD+ RUSHING GAMES**

100	IAN	D. KOSIIII O OAN	LJ		
No.	Pos.	Player	Best		Year
16	tb	Cyrus Lawrence	202 vs.	Virginia	1981
15	tb	Kevin Jones	. 241 vs.	Pittsburgh	2003
14	rb	Roscoe Coles	214 vs.	Tulsa	1976
12	tb	David Wilson	. 175 vs.	Georgia Tech	2011
11	tb	Eddie Hunter			
11	tb	Ken Oxendine			
11	tb	Lee Suggs			
11	tb	Ryan Williams		_	
10	tb	Kenny Lewis			
9	rb-qb	Phil Rogers			
9	tb	Branden Ore			
8	tb	Terry Smoot			
8	tb	Maurice Williams			
8	tb	Shyrone Stith			
7	hb	James Barber			
7	tb	Vaughn Hebron			
7	tb	Dwayne Thomas			
6	qb	Bob Schweickert			
6	fb	Mickey Fitzgerald			
6	qb	Tyrod Taylor			
5	tb	Cedric Humes			
5	tb	Darren Evans			
4	fb	Sonny Utz			
4	tb	Jon Jeffries			
4	tb	Tony Kennedy			
4	tb	Lamont Pegues			
4	qb	Michael Vick		•	
3	tb	Mike Imoh			
3	tb	Perry Tiberio			
3	tb	Tommy Francisco			
2	hb	Alger Pugh			
2	fb	Ken Edwards			
2	fb	Paul Adams			
2	tb	Johnnie Edmonds			
2	tb	Otis Copeland			
2	tb	Desmar Becton			
2	tb	Ralph Brown			
2	qb	Al Clark			
2	fb-tb	Marcus Parker	. 117 vs.	East Carolina	1996
2	tb	Keith Burnell	. 111 vs.	Boston College	2001
2	qb	Bryan Randall	. 132 vs.	Miami	2002
1	hb	Dickie Longerbeam	. 164 vs.	Virginia	1965
1	qb	Bobby Owens	. 158 vs.	VMI	1965
1	qb	Tommy Stafford	. 105 vs.	Tulane	1966
1	fb	George Constantinides	. 117 vs.	Richmond	1967
1	tb	Rich Matijevich	. 119 vs.	William & Mary	1969
1	fb	George Heath	. 104 vs.	South Carolina	1974
1	qb	David Lamie	. 121 vs.	William & Mary	1977
1	qb	Steve Casey	. 101 vs.	West Virginia	1978
1	qb	Mark Cox	. 125 vs.	VMI	1983
1	fb	Earnie Jones			
1	fb	Phil Bryant			
1	tb	Tommy Edwards			
1	tb	André Kendrick			
1	qb	Marcus Vick			
1	tb	J.C. Coleman			
1	qb	Logan Thomas	. 124 vs.	Miami	2012

### THREE 100+ PERFORMANCES IN SAME GAME:

### TWO 100+ PERFORMANCES IN SAME GAME:

Schweickert (204) & Utz (132) vs. Richmond	. 1963
Smoot (147) & Matijevich (119) vs. Wm. & Mary	1969
Tiberio (170) & Edwards (105) vs. Duke	1969
Barber (138) & Rogers (136) vs. Virginia	1973
Rogers (155) & Barber (124) vs. Florida State	1973
Coles (135) & Rogers (128) vs. Auburn	. 1975
Adams (113) & Coles (104) vs. Virginia	. 1975
Rogers (143) & Adams (109) vs. VMI	. 1975
Lewis (120) & Fitzgerald (112) vs. Wake Forest	1978
Lewis (161) & Fitzgerald (115) vs. Appalachian St	. 1979
Lewis (108) & Lawrence (103) vs. Wm. & Mary	. 1979
Lawrence (169) & Edmonds (105) vs. James Madison	1980
Hunter (160) & Becton (114) vs. VMI	1984
M. Williams (165) & Hunter (159) vs. Wm. & Mary	. 1985
E. Jones (116) & M. Williams (102) vs. Vanderbilt	1985



### **CAREER RUSHING LEADERS**

Pos.	Name		Carries	Tot. Yds
tb	Cyrus Lawrence	. 1979-82	843	3767
tb	Kevin Jones	. 2001-03	616	3475
rb	Roscoe Coles	. 1974-77	656	3459
tb	Maurice Williams	. 1983-86	550	2981
tb	Branden Ore	. 2005-07	617	2776
tb	Lee Suggs	. 1999-02	535	2767
tb	Dwayne Thomas	. 1992-95	576	2696
tb	David Wilson	. 2009-11	462	2662
tb	Ken Oxendine	. 1994-97	526	2645
tb	Eddie Hunter	. 1983-86	466	2523
rb-qb	Phil Rogers	. 1973-75	528	2461
tb	Vaughn Hebron	. 1989-92	481	2327
tb	Shyrone Stith	. 1996-99	448	2292
tb	Tony Kennedy	. 1989-92	535	2259
qb	Tyrod Taylor	. 2007-10	501	2196
tb	Ryan Williams	. 2009-10	403	2132
tb	Darren Evans	. 2008-10	438	2119
tb	Terry Smoot	. 1967-69	510	2116
rb	James Barber	. 1971-73	454	2052
fb	Paul Adams	. 1972-76	470	1984
tb	Kenny Lewis	. 1976-79	358	1928
tb	Cedric Humes	. 2002-05	373	1805
qb	Bob Schweickert	. 1962-64	337	1723
fb	Sonny Utz	. 1962-64	375	1605
tb	Tommy Francisco	. 1964-66	366	1555
qb	Bryan Randall	. 2001-04	409	1526
fb	Mickey Fitzgerald	. 1976-79	303	1449

M. Williams (159) & Hunter (125) vs. Syracuse	1986
M. Williams (143) & Hunter (130) vs. Virginia	1986
M. Williams (149) & Hunter (139) vs. Richmond	1986
Hebron (135) & Kennedy (114) vs. East Carolina	1989
Bryant (120) & Kennedy (114) vs. Akron	1991
Oxendine (135) & Clark (120) vs. Akron	1995
Clark (118) & Parker (101) vs. Rutgers	1997
Pegues (166) & Stith (117) vs. Temple	1998
Vick (210) & Suggs (145) vs. Boston College	2000
K. Jones (174) & Suggs (153) vs. Marshall	2002
Suggs (154) & K. Jones (144) vs. Boston College	2002
Suggs (197) & K. Jones (132) vs. Rutgers	2002
Ore (115) & Humes (113) vs. Virginia	2005
Humes (134) & Ore (104) vs. North Carolina	2005
Wilson (165) & R. Williams (164) vs. Marshall	2009
Evans (160) & T.Taylor (121) vs. NC State	2010

### **MOST IN SINGLE SEASON:**

10 by Ryan Williams	2009
David Wilson	2011

### **SEASONS WITH NO 100+ PERFORMANCES:**

1957, '58, '60, '61, '72

## **PASSING**

### **INDIVIDUAL PASSING**

		L PASSING
MOST PAS	SES AT	TEMPTED
Game	53	Don Strock vs. Houston1972
		Sean Glennon vs. Georgia Tech 2006
Season	429	Logan Thomas 2012
Career	920	Will Furrer1988-91
MOST PAS	SES CO	OMPLETED
Game	34	Don Strock vs. Houston 1972
Season	234	Logan Thomas2011
Career	495	Tyrod Taylor2007-10
MOST YAF	RDS GA	INED PASSING
Game	527	Don Strock vs. Houston 1972
Season	3243	Don Strock 1972
Career	7017	Tyrod Taylor2007-10
MOST TO	ICHDO	WN PASSES THROWN
Game	5	Bryan Randall vs. Syracuse 2002
Season	24	Tyrod Taylor
Career	48	Bryan Randall2001-04
MOST INT	EDCED.	TIONS THROWN
Game	5	Don Strock vs. Kentucky1971
Gairie	,	Steve Casey vs. Duke
		Will Furrer vs. N.C. State1991
		Maurice DeShazo vs. Virginia 1994
Season	27	Don Strock 1972
Career	27 47	Don Strock
Career	47	DOIT SCIOCK1970-72
HIGHEST	YARDS-	PER-GAME AVERAGE
Season	294.8	
Career	207.2	Don Strock1970-72
HIGHEST	YARDS-	PER-COMPLETION AVERAGE
Season	20.4	Michael Vick1999
Career	14.4	Maurice DeShazo1991-94

Season	12.1	Michael Vick	1999
(min. 150 a	ttempts	)	
Career	9.82	Michael Vick	.1999-00
(min. 200 a	ttempts	)	
HIGHEST (	COMPL	ETION PERCENTAGE	
Season	.637	Bryan Randall	2002

HIGHEST YARDS-PER-ATTEMPT AVERAGE

(min. 200 completions)

### **TEAM PASSING**

Season

1OST PA	SSES AT	TEMPTED	
Same	54	vs. Georgia Tech	2006
ieason	440		1972
OST PA	SSES CO	OMPLETED	
Same	34	vs. Houston	1972
ieason	243		2011
		INED PASSING	
Same	527	vs. Houston	1972
eason	3348		1972
OST TO	UCHDO	WN PASSES THROWN	
Same	5	vs. Temple1993	
		vs. Syracuse 2002	

24 1993, 2004 & 2010

7 vs. Florida State.......... 1959

Season	28		197
HIGHEST Y	ARDS-	PER-GAME	AVERAGE
•	~~.		40-

MOST INTERCEPTIONS THROWN



### **CAREER PASSING LEADERS**

Name	Yrs. Played	Comp-Att.	TDs	Tot. Yds.
Tyrod Taylor	2007-10	495-865	44	7017
Bryan Randall	2001-04	490-833	48	6508
Logan Thomas	2010	466-846	37	6096
Don Strock	1970-72	440-829	29	6009
Will Furrer	1988-91	494-920	43	5915
Maurice DeShazo	1991-94	397-745	47	5720
Sean Glennon	2004-08	386-656	28	4867
Jim Druckenmiller	1993-96	313-582	34	4383
Steve Casey	1978-81	342-647	29	4299
Mark Cox	1981-85	281-518	22	3526
Michael Vick	1999-00	177-313	20	3074
Erik Chapman	1985-87	234-458	20	2996
Marcus Vick	2003,05	207-346	19	2868
Todd Greenwood	1982-85	234-443	16	2721
Al Clark	1995-98	193-361	19	2622
Grant Noel	1999-02	158-284	18	1971
Bob Schweickert	1962-64	133-266	18	1725
David Lamie	1975-78	79-190	4	1327
Bruce Arians	1972-74	78-174	6	1270
Billy Holsclaw	1956-58	87-169	11	1262
•				

HIGHEST Y Season (min. 100 cc	RDS-PER-COMPLETION AVERAGE 18.61999 npletions)	)
HIGHEST Y Season (min. 200 at	RDS-PER-ATTEMPT AVERAGE 9.62009 empts)	)
HIGHEST O Season (min. 200 at	OMPLETION PERCENTAGE .6182002 empts)	2
MOST FIRS	DOWNS PASSING  22 vs. Houston	_

## YEAR-BY-YEAR PASSING LEADERS

Year	Player	Comp- Att	Yds.	TDs	Int.
1952	Player Johnny Dean	62-136	878	2	17
1953	Johnny Dean	26- 62	314	0	6
1954	Billy Cranwell	18- 37	316	7	6
1955	Billy Cranwell	25- 54	458	4	5
1956	Jimmy Lugar	32- 76	556	6	8
1957	Billy Cranwell				
1958	Billy Holsclaw	70-127	1013	9	7
1959	Frank Eastman				
1960	Warren Price	29- 73	386	7	7
1961	Warren Price				
1962	Pete Cartwright				
1963	Bob Schweickert				
1964	Bob Schweickert	52-109	833	9	3
1965	Bobby Owens				
1966	Tommy Stafford				
1967	Al Kincaid				
1968	Al Kincaid				
1969	Bob German				
1970	Gil Schwabe				
1971	Don Strock				
1972	Don Strock				
1973	Rick Popp				
1974	Bruce Arians				
1975	Phil Rogers				
1976	Mitcheal Barnes				
1977	David Lamie				
1978	Steve Casey				
1979 1980	Steve Casey				
	Steve Casey				
1981 1982	Steve Casey				
	Mark Cox				
1983 1984	Mark Cox				
1984 1985	Todd Greenwood .				
1986	Erik Chapman				
1987	Erik Chapman				
1988	Will Furrer				
1989	Will Furrer				
1990	Will Furrer				
1991	Will Furrer				
1992	Maurice DeShazo.				
1993	Maurice DeShazo.				
1994	Maurice DeShazo.				
1995	Jim Druckenmiller				
1996	Jim Druckenmiller				
1997	Al Clark				
1998	Al Clark	72-148	1050	9	5
1999	Michael Vick				
2000	Michael Vick				
2001	Grant Noel	146-254	1826	16	11
2002	Bryan Randall				
2003	Bryan Randall	150-245	1996	15	10
2004	Bryan Randall	170-306	2264	21.	9
2005	Marcus Vick				
2006	Sean Glennon	170-302	2191	11 .	11
2007	Sean Glennon				
2008	Tyrod Taylor	99-173	1036	2 .	7
2009	Tyrod Taylor				
2010	Tyrod Taylor				
2011	Logan Thomas				
2012	Logan Thomas				

# eola

## **RECEIVING**

### **INDIVIDUAL RECORDS**

IIIDI	VID	JAL RECORDS	
MOST P	ASSES	CAUGHT	
Game	13	se Donald Snell vs. Cincinnati1985	
		se Nick Cullen vs. So. Miss1990	
Season	61	se Jarrett Boykin2011	
Career	184	se Jarrett Boykin2008-11	
MOST Y	ARDS 6	SAINED BY RECEIVING	
Game	279	se Ernest Wilford vs. Syracuse2002	
Season	962	fl André Davis1999	
Career	2884	se Jarrett Boykin2008-11	
MOST T	OUCHD	OWN RECEPTIONS	
Game	4	se Ernest Wilford vs. Syracuse2002	
Season	9	se Antonio Freeman1993	
		fl André Davis1999	
Career	22	se Antonio Freeman	
BEST AVERAGE PER CATCH			

(min. 30 catches)





### **CAREER RECEIVING LEADERS**

Pos.	Name	Yrs. Played	Cgt.	TDs	Yds.
se		2008-11			
fl	Danny Coale	2008-11	165	8	2658
se	Ernest Wilford	2000-03	126	11	2052
se	Josh Morgan	2004-07	122	16	1817
se	Antonio Freeman	1991-94	121	22	2207
fl	Eddie Royal	2004-07	119	12	1778
wr	Ricky Scales	1972-74	113	18	2272
se	Marcus Davis	2009-12	105	13	1827
fl	André Davis	1998-01	103	18	1986
se	Mike Giacolone	1979-82	103	10	1384
se	Myron Richardson	1986-89	100	9	1541
fl	Dyrell Roberts	2008-12	96	6	1363
fl	David Clowney	2003-06	93	6	1373
se		1983-86			
te	Mike Burnop	1970-72	90	5	1141
wb	Sidney Snell	1978-80	86	15	1274
te	Steve Johnson	1984-87	84	8	1058
se	Justin Harper	2004-07	83	9	1338
se	Josh Hyman	2004-07	82	6	1142
se	Cornelius White	1993-96	78	7	1114
fl	Marcus Mickel	1988-91	77	1	868
fl	Bryan Still	1992-95	74	11	1458
se-wb	Jimmy Quinn	1969-71	72	4	1262
se	Nick Cullen	1987-90	70	5	946
wr	Donnie Reel	1970-72	68	5	1260
se	Bo Campbell	1989-92	68	9	1145
te		1965-67			
se	Carroll Dale	1956-59	67	15	1195
se		1992-95			
se	Ricky Hall				

## YEAR-BY-YEAR RECEIVING LEADERS

V	DI	C-4	V-I-	TD-
Year	Player	Cgt.	Yds.	TDs
1952	Bob Luttrell			
1953	Tom Petty			
1954				
1955	Roger Simmons			
1956	Carroll Dale			
1957	Carroll Dale			
1958	Carroll Dale			
1959	Carroll Dale			
1960	Terry Strock			
1961	Terry Strock			
1962	Tommy Marvin			
1963	Tommy Marvin Tommy Marvin			
1964	,			
1965	Gene Fisher			
1966	Ken Barefoot			
1967	Ken Barefoot			
1968	Danny Cupp			
1969	Terry Smoot			
1970	Jimmy Quinn			
1971	Mike Burnop			
1972	Ricky Scales			
1973	Ricky Scales			
1974	Ricky Scales			
1975	Steve Galloway			
1976	Moses Foster			
1977	Ellis Savage			
1978	Dennis Scott			
1979	Sidney Snell			
1980	Sidney Snell			
1981	Mike Giacolone			
1982	Mike Giacolone			
1983	Mike Shaw			
1984	Joe Jones			
1985	Donald Snell			
1986	Donald Snell			
1987	Steve Johnson			
1988	Myron Richardson			
1989	Myron Richardson			
1990	Marcus Mickel			
1991	Bo Campbell			
1992	Antonio Freeman			
1993	Antonio Freeman			
1994	Antonio Freeman			
1995	Bryan Still			
1996	Shawn Scales			
1997	Marcus Parker			
1998	Ricky Hall			
1999	André Davis			
2000	Emmett Johnson			
2001	André Davis			
2002	Ernest Wilford			
2003	Ernest Wilford			3
2004	Eddie Royal			3
2005	David Clowney			
2006	David Clowney			
2007	Josh Morgan			
2008	Danny Coale			
2009	Jarrett Boykin			
2010	Jarrett Boykin			
2011	Jarrett Boykin			
2012	Marcus Davis	51	953	5







Game

## **TOTAL OFFENSE**

INDI'		AL RECORDS	
Game	69	qb Marcus Vick vs. Florida State2005	
Season	603	qb Logan Thomas2012	
Career	1366	qb Tyrod Taylor2007-10	
MOST Y	'ARDS		
Game	516	qb Don Strock vs. Houston1972	d
Season	3500	qb Logan Thomas2012	-1
Career	9213	qb Tyrod Taylor2007-10	١
MOST Y	'ARDS F	PER GAME	7
Season	288.2	qb Don Strock1972	
Career	202.4	qb Don Strock1970-72	
MOST Y	'ARDS F	PER PLAY	
Season	9.3	qb Michael Vick1999	
Career	8.14	qb Michael Vick1999-00	
TEAN	M RE	CORDS	
MOST P	LAYS		
Game	98	vs. Cincinnati1985	
Season	995	2011	

### MOST YARDS PER GAME Season 451.8 ......1999 MOST YARDS PER PLAY FIRST DOWNS 36 vs. UCF......2003 Season 296 ......2011

675 vs. Pittsburgh ......1993

5782 ......2011









Maurice DeShazo

### YEAR-BY-YEAR TOTAL **OFFENSE LEADERS**

U	LLENSE FI	EADE	K3
Year	Player	Plays	Yds.
1952	Johnny Dean	208	914
1953	Jack Williams		
1954	Dickie Beard		
1955	Billy Cranwell	120	593
1956	Jimmy Lugar		
1957	Billy Cranwell		
1958	Billy Holsclaw		
1959	Alger Pugh		
1960	Warren Price		
1961	Warren Price Bob Schweickert		
1962 1963	Bob Schweickert		
1964	Bob Schweickert		
1965	Bobby Owens		
1966	Tommy Stafford		
1967	Al Kincaid		
1968	Terry Smoot		
1969	Terry Smoot		
1970	Gil Schwabe		
1971	Don Strock		
1972	Don Strock		
1973	Phil Rogers	182	1221
1974	Bruce Arians	225	1195
1975	Phil Rogers		
1976	Roscoe Coles		
1977	David Lamie		
1978	Kenny Lewis		
1979	Steve Casey		
1980	Steve Casey		
1981 1982	Cyrus Lawrence		
1982	Todd Greenwood Mark Cox		
1984	Mark Cox		
1985	Maurice Williams		
1986	Erik Chapman		
1987	Erik Chapman		
1988	Will Furrer		
1989	Will Furrer		
1990	Will Furrer	329	2046
1991	Will Furrer	280	1849
1992	Maurice DeShazo	315	1710
1993	Maurice DeShazo		
1994	Maurice DeShazo		
1995	Jim Druckenmiller		
1996	Jim Druckenmiller		
1997	Al Clark		
1998	Al Clark		
1999	Michael Vick Michael Vick		
2000 2001	Grant Noel		
2001	Bryan Randall		
2002	Bryan Randall		
2004	Bryan Randall		
2005	Marcus Vick		
2006	Sean Glennon		
2007	Sean Glennon		
2008	Tyrod Taylor		
2009	Tyrod Taylor		
2010	Tyrod Taylor		
2011	Logan Thomas		
2012	Logan Thomas	603	3500

## **CAREER TOTAL OFFENSE LEADERS**

Pos.	Name	Yrs. Played	Plays	Tot. Yds.	Pos.	Name	Yrs. Played	Plays	Tot. Yds.
qb	Tyrod Taylor	2007-10	1366	9213	qb	Marcus Vick	2003, 05	530	3350
qb	Bryan Randall	2001-04	1242	8034	qb	Al Clark	1995-98	547	3190
qb	Logan Thomas	2010	1179	7111	rb-qb	Phil Rogers	1973-75	589	3025
qb	Maurice DeShazo	1991-94	1026	6105	tb .	Maurice Williams	1983-86	550	2981
qb	Don Strock	1970-72	974	5871	qb	Erik Chapman	1985-87	640	2828
qb	Will Furrer	1988-91	1047	5782	tb	Branden Ore			
qb	Steve Casey	1978-81	982	4987	tb	Lee Suggs			
qb	Sean Glennon	2004-08	826	4695	tb	Dwayne Thomas			
qb	Jim Druckenmiller	1993-96	725	4634	qb	Todd Greenwood			
qb	Michael Vick	1999-00	525	4276	tb	Ken Oxendine			
qb	Mark Cox	1981-85	754	3890	tb	Eddie Hunter			
tb	Cyrus Lawrence	1979-82	844	3767					
tb	Kevin Jones	2001-03	616	3475	tb	Tony Kennedy			
rb	Roscoe Coles	1974-77	658	3458	tb	Vaughn Hebron			
qb	Bob Schweickert	1962-64	603	3448	tb	Shyrone Stith	1996-99	448	2292

## **INTERCEPTIONS**



### **INDIVIDUAL RECORDS**

MOST INTERCEPTION
-------------------

MOSTI	NIE	RCEPTIONS	
Game	3	hb Ron Davidson vs. Florida St	1967
		s Lenny Smith vs. Wake Forest	1968
		hb John Bell vs. Florida St	1973
		hb John Bell vs. West Va	1974
		cb Paul Davis vs. Florida St	1979
		cb Derek Carter vs. VMI	1982
		olb Lorenzo Ferguson vs. Clemson.	1998
		fs Keion Carpenter vs. Pittsburgh	1998
		cb Ike Charlton vs. West Va	1998
		cb/s Anthony Midget vs. Miami	1999
		fs Willie Pile vs. Syracuse	2000
		cb Garnell Wilds vs. Syracuse	2002
		cb Jayron Hosley vs. NC State	2010
Season	9	hb Ron Davidson	1967
		cb Jayron Hosley	2010
Career	18	cb-fs Gene Bunn	1976-78
MOST Y	'ARD	S GAINED ON INTERCEPTION R	ETURNS
Game *	182	fs Ashley Lee vs. Vanderbilt	1983
Season	210	hb Johnny Watkins	1960
Career	351	fs Ashley Lee	1980-84
MOST T	ouc	:HDOWNS ON INTERCEPTION RI	ETURNS
Game	2	lb Don Divers vs. VMI	1954
		fs Ashley Lee vs. Vanderbilt	1983
Season	2	lb Don Divers	
		lb Mike Widger	1968
		fs Ashley Lee	1983
		cb Eric Green	2003
		cb Victor Harris	2008
Career	4	cb Victor Harris	2005-08
*NCAA r	ecord	1	

### **TEAM RECORDS** MOST INTERCEPTIONS

Game	6	vs. Florida State	1968
		vs. Rutgers	1992
		vs. Rutgers	1998
Season	27		1967
MOST \	/ARD	S ON INTERCEPTION RETURNS	
Game	182	vs. Vanderbilt	1983
Season	594		1954

MOST	INTER	CEPTION	TOUCHDOWN	RETURNS	
Game	2	vs. VMI			195
		\/	ela:1#		100

		vs. Vanderbilt	1983
		vs. South Carolina	1988
		vs. Rutgers	1998
		vs. Boston College	2008
Season	5		2005 & 2007

### **CAREER INTERCEPTION LEADERS**

Pos.	Name	Yrs. Played	Int.	TDs	Ret.Yds.
cb-s	Gene Bunn	1976-78	18	0	106
cb	Tyronne Drakeford	1990-93	16	1	144
cb	Victor Harris	2005-08	15	4	278
S	Willie Pile	1999-02	14	2	270
hb	Ron Davidson	1966-68	13	0	174
S	Lenny Smith	1968-70	13	0	120
lb	Mike Widger	1967-69	12	3	220
cb	John Granby	1987-91	12	0	98
cb	Jayron Hosley	2009-11	12	0	166
lb	Mike Johnson	1980-83	11	1	173
fs	Ashley Lee	1980-84	11	2	351
cb-fs	William Yarborough	1992-95	11	0	30
s-cb	John Bell	1972-74	10	1	155
cb	Billy Hardee	1973-75	10	1	168
cb	Derek Carter	1981-84	10	0	77
S	Keion Carpenter	1995-98	10	2	244
cb	Brandon Flowers	2004-07	10	2	172
hb	Frank Beamer	1966-68	9	1	81
S	Carter Wiley	1984-87	9	1	143
S	Torrian Gray	1993-96	9	1	122
cb	Garnell Wilds	2000-03	9	0	32
cb	Jimmy Williams	2002-05	9	2	173





Macho Harris

### YEAR-BY-YEAR INTERCEPTION LEADERS

1952 1953 1954 1955 1956 1957 1958 1959 1960 1961 1962 1963 1964	Julian King Don Booth Leo Burke Dickie Beard Leo Burke Leo Burke Jimmy Lugar Carroll Dale Ken Byrd Billy Holsclaw Alger Pugh Johnny Watkins Buddy Perry Gerald Bobbitte Mike Cahill Vic Kreiter Billy Edwards	2 2 3 3 2 2 5 4 5 4		1	373755988	1982 1983 1984 1985 1986 1987 1988 1989	Derek Carter Jake Clarke Mike Johnson Ashley Lee Carter Wiley Carter Wiley Billy Myers six players with 1 John Granby Roger Brown John Granby Randy Cockrell	4 7 5 3 1 4 3	44 13 155 53 15 9 90 27 55 53	0	33 9 32 15 9 90 27
1954 1955 1956 1957 1958 1959 1960 1961 1962 1963	Leo Burke Dickie Beard Leo Burke Leo Burke Jimmy Lugar Carroll Dale Ken Byrd Billy Holsclaw Alger Pugh Johnny Watkins Buddy Perry Gerald Bobbitte Mike Cahill Vic Kreiter	2 3 3 2 2 4 5 4 2	35	0	3737555	1984 1985 1986 1987 1988	Mike Johnson Ashley Lee Carter Wiley Carter Wiley Billy Myers six players with 1 John Granby Roger Brown John Granby	4 7 5 3 1 4 3	13 155 15 9 90 27 55	0 00 00 101	94432159902755
1955 1956 1957 1958 1959 1960 1961 1962 1963	Dickie Beard Leo Burke Leo Burke Jimmy Lugar Carroll Dale Ken Byrd Billy Holsclaw Alger Pugh Johnny Watkins Buddy Perry Gerald Bobbitte Mike Cahill Vic Kreiter	3 3 2 2 4 5 4 2	119 55 12 58 43 43 2 103 210 45 51	1 0 0 0 0 0 0	5 37 37 5 59	1985 1986 1987 1988	Ashley Lee Carter Wiley Carter Wiley Billy Myers six players with 1 John Granby Roger Brown John Granby	7 5 3 1 4 3	155 53 15 9 90 27 55	0 0 0 0 1 0 1 0	44 32 9 90 27 55
1955 1956 1957 1958 1959 1960 1961 1962 1963	Leo Burke Leo Burke Jimmy Lugar Carroll Dale Ken Byrd Billy Holsclaw Alger Pugh Johnny Watkins Buddy Perry Gerald Bobbitte Mike Cahill Vic Kreiter	3 3 2 2 5 4 5 4	55 12 58 43 43 2 103 210 45	0 00 00 00 10	 37 37    59 88	1985 1986 1987 1988	Carter Wiley Carter Wiley Billy Myers six players with 1 John Granby Roger Brown John Granby	5 3 1 4 3	53 15 9 90 27 55	0	32 9 90 27 55
1956 1957 1958 1959 1960 1961 1962 1963	Leo Burke Jimmy Lugar Carroll Dale Ken Byrd Billy Holsclaw Alger Pugh Johnny Watkins Buddy Perry Gerald Bobbitte Mike Cahill Vic Kreiter	3 3 2 2 5 4 5 4	12 58 43 43 2 103 210 45	00000	37 37 3   59	1986 1987 1988	Carter Wiley Billy Myers six players with 1 John Granby Roger Brown John Granby	3 1 4 3	15 9 90 27 55	0	15 9 90 27 55
1956 1957 1958 1959 1960 1961 1962 1963	Jimmy Lugar Carroll Dale Ken Byrd Billy Holsclaw Alger Pugh Johnny Watkins Buddy Perry Gerald Bobbitte Mike Cahill Vic Kreiter	3 2 2 5 4 5 4 2	58 43 43 2 103 210 45	0 0 0 0 1	37 37  59 88	1987 1988	Billy Myers six players with 1 John Granby Roger Brown John Granby	3 1 4 3	9 90 27 55	0 1 0 1	9 90 27 55
1957 1958 1959 1960 1961 1962 1963	Carroll Dale Ken Byrd Billy Holsclaw Alger Pugh Johnny Watkins Buddy Perry Gerald Bobbitte Mike Cahill Vic Kreiter	2 2 5 4 5 4 2	43 43 2 103 210 45	0	37  59 88	1988	six players with 1 John Granby Roger Brown John Granby	1 4 3	90 27 55	1 0 1	90 27 55
1958 1959 1960 1961 1962 1963	Ken Byrd Billy Holsclaw Alger Pugh Johnny Watkins Buddy Perry Gerald Bobbitte Mike Cahill Vic Kreiter	2 5 4 5 4 5	43 2 103 210 45	0 0 1	 59 88	1988	John Granby Roger Brown John Granby	4 3	27 55 53	0 1	27 55 44
1959 1960 1961 1962 1963	Billy Holsclaw Alger Pugh Johnny Watkins Buddy Perry Gerald Bobbitte Mike Cahill Vic Kreiter	2 5 4 5 4 2	2 103 210 45	0 0 1	59 88		Roger Brown John Granby	3	55 53	1	55 44
1960 1961 1962 1963	Alger Pugh Johnny Watkins Buddy Perry Gerald Bobbitte Mike Cahill Vic Kreiter	5 4 5 4	103 210 45	0 1	59 88	1989	John Granby	3	53	0	44
1960 1961 1962 1963	Johnny Watkins Buddy Perry Gerald Bobbitte Mike Cahill Vic Kreiter	4 5 4 2	210 45 51	1	88		John Granby				
1961 1962 1963	Buddy Perry Gerald Bobbitte Mike Cahill Vic Kreiter	4 5 4 2	45 51	0			•				
1962 1963	Gerald Bobbitte Mike Cahill Vic Kreiter	5 4 2	51		32			3	14	0	9
1963	Mike Cahill Vic Kreiter	4 2		0	25	1990	Tyronne Drakeford	3	22	0	22
	Vic Kreiter	2	32			1991	Tyronne Drakeford	5	1	0	1
			19			1992	Tyronne Drakeford	7	121	1	40
1965	Dilly Euwarus	2	19 12			1993	Antonio Banks	3	22	0	21
1903	Jimmy Richards		12				Torrian Gray	3	48	0	46
	George Foussekis		0			1994	Torrian Gray	4	74	1	66
1966	Frank Beamer		22				William Yarborough				
1967	Ron Davidson		149			1995	William Yarborough				
1968	Mike Widger		203			1996	Antonio Banks			0	
1969	Tim Bosiack	4	36	0	18	1997	Keion Carpenter	4	52	0	32
	Lenny Smith	4	29	0	27	1998	Keion Carpenter			1	
1969	Mike Widger	4	9	0	5		Ike Charlton	5	81	1	26
1970	Ronnie Holsinger	5	82	0	66	1999	Anthony Midget			0	
1971	Kent Henry	5	57	0	25	2000	Willie Pile			1	
1972	Jerry Scharnus	5	31	0	15	2001	Willie Pile			0	
1973	John Bell	5	84	1	36	2002	Garnell Wilds			0	
1974	John Bell	5	71	0	30	2003	Eric Green			2	
1975	Billy Hardee		83			2004	Jimmy Williams			1	
1976	Gene Bunn		23			2005	Aaron Rouse			0	
1977	Gene Bunn		69			2006	Victor Harris			1	
1978	Gene Bunn		14			2007	Brandon Flowers			1	
1979	Jerome Pannell		39			2007	Victor Harris			1	
	Matt Mead		36			2008	Victor Harris			2	
	Paul Davis		27				Stephan Virgil			0	
1980	Mike Scharnus		59 14			2009	Rashad Carmichael			1	
	Paul Davis		14 7			2010	Jayron Hosley			0	
1001	Rick Miley					2011	Jayron Hosley			0	
1981	Mike Johnson Gillett Ford		75 73			2011	Antone Exum			0	
	Gillett Ford	4	/3	1	34	2012	AILUIE LXUIII	J	44	0	32

Season

Season


MOST TDS ON RETURNS

**BEST RETURN AVERAGE** 

### PUNT **RETURNS INDIVIDUAL RECORDS** Game 10 John Ludlow vs. Virginia...... 1982 Bo Campbell vs. Akron ...... 1989 John Ludlow......1982 Season 51 Career 136 John Ludlow ...... 1979-82 MOST YARDAGE ON RETURNS Game 164 Antonio Freeman vs. Pitt ............. 1994 Season Career 1296 Eddie Royal......2004-07 MOST TOUCHDOWNS ON RETURNS 2 DeAngelo Hall vs. Syracuse .......... 2003 Season André Davis...... 2000 DeAngelo Hall ...... 2003 5 DeAngelo Hall ...... 2001-03 Career **BEST RETURN AVERAGE** (15 or more returns) **TEAM RECORDS** MOST RETURNS Game 10 vs. VMI ...... 1971 Season MOST YARDAGE ON RETURNS Game 164 vs. Pittsburgh ...... 1994

3 ......1966, 2000, 2003 & 2007





DeAngelo Hall

### 1952 1953 1954 1955 Bobby Wolfenden......8......123........1 1956 1957 Corbin Bailey ...... 15 ........... 0 Pat Henry......7.....142.......1 1959 Alger Pugh ...... 12 .......... 0 1960 1961 Mike Cahill......20......138.........0 1962 1963 1964 1965 Frank Loria......15 ......145......0 1966 Frank Loria......16......248.........3 1967 Frank Loria......30 ......420 ......1 1968 Wayne Humphries ...... 24 ............. 89........... 0 1969 1970 1971 Jerry Scharnus ........... 25 ............ 0 Jerry Scharnus ...... 26 .......... 2 1972 1973 Billy Hardee ...... 6 ......... 118......... 0 1974 Billy Hardee ...... 30 ........... 0 1975 1976 1977 Henry Bradley......13......58.......0 1978 1979 John Ludlow ...... 13 ......... 14....... 0 John Ludlow ...... 37 ...... 220 ...... 0 1980 John Ludlow ...... 35 .......... 219......... 0 1981 John Ludlow ...... 51 ............ 0 1982 1983 Derek Carter ...... 37 ......... 289 .......... 0 1984 Billy Myers.......34...........0 Billy Myers......24......142......0 1985 1986 Myron Richardson ...... 16 ............ 70.......... 0 1988 Myron Richardson ...... 25 .......... 142......... 0 Bo Campbell ............ 26 ........... 0 1989 1990 1991 1992 Bo Campbell ......20 ............ 0 1993 Antonio Freeman......24......184......0 1994 Antonio Freeman....... 39 ...........467.......... 1 1995 Angelo Harrison.......22......189.......0 1997 Angelo Harrison.......... 10 ...........90........... 0 1998 Angelo Harrison........ 38 .......... 376.......... 0 1999 2000 2001 2002 DeAngelo Hall......22..........2 2003 DeAngelo Hall ...... 33 ............ 487 ............. 3 2004 Eddie Royal ...... 25 .......... 0 2005 Eddie Royal ...... 32 ......263...... 0 2006 2007 2008 Victor Harris ...... 25 ........... 0 Jayron Hosley......31 ......348......1 2009

YEAR-BY-YEAR
PUNT RETURN LEADERS

### **CAREER PUNT RETURN LEADERS**

2010 2011

2012

Name	Yrs. Played	No.	Yds.	TDs	Avg.
Eddie Royal	2004-07	111	1296	3	11.7
André Davis	1998-01	55	872	4	15.9
DeAngelo Hall	2001-03	56	839	5	15.0
John Ludlow	1979-82	136	837	0	6.2
Jayron Hosley	2009-11	68	815	2	12.0
Frank Loria	1965-67	61	813	4	13.3
Billy Myers	1984-87	90	750	0	8.3
Angelo Harrison	1995-98	73	697	0	9.5
Antonio Freeman	1991-94	63	651	1	10.3
Bo Campbell	1989-92	67	587	0	8.8
Billy Anderson	1952-54	43	557	1	13.0
Ricky Hall	1998-99	41	534	1	13.0
Billy Hardee	1973-75	63	529	1	8.4

Frank Loria

Jayron Hosley...... 18 ........... 0

## KICKOFF RETURNS

### **INDIVIDUAL RECORDS**

MOST F	RETURNS		
Game	9	James Barber vs. Tulsa	1971
		Billy Hardee vs. Alabama	1973
Season	33	Billy Hardee	1973
Career	67	Jon Jeffries	1987-91

MOST	VADDAGE	ON RETU	DNC

Game	214	Marcus Mickel vs. Clemso	on 1989
Season	758	Billy Hardee	1973
Carper	1577	Dyrell Roberts	2008-12

### MOST TDS ON RETURNS

Season	2	David Wilson	2010
Career	2	Terry Strock	1959-61
		David Wilson	2009-11

### BEST RETURN AVERAGE

DEST IVE	1011117	VENAGE	
Season	34.3	Tommy Francisco	1965
(10	or more	returns)	
Career	25.4	Mike Imoh	2002-05

### **TEAM RECORDS**

MOST R	ETURNS	;	
Game	12	vs. Alabama	1973
Season	67		1950
MOST Y	ARDAGE	ON RETURNS	
Game	245	vs. South Carolina	1973
Season	1431		1973

### MOST TDS ON RETURNS

65 &	2010
	65 &

### **BEST RETURN AVERAGE**

Season	27.4		1965
--------	------	--	------







Jon Jeffries



### **CAREER KICKOFF RETURN LEADERS**

Yrs. Played	No.	Yds.	TDs	Avg.
2008-12	61	1577	1	25.9
1987-91	67	1447	1	21.6
2004-07	59	1376	0	23.3
2009-11	61	1324	2	21.7
1981-84	51	1088	0	21.3
1988-91	47	963	1	20.5
1983-86	38	889	1	23.4
2002-05	34	864	1	25.4
1965-68	34	842	1	24.8
1973-75	37	833	1	22.5
1964-66	34	789	1	23.2
1969-71	36	780	1	21.7
2001-04	35	752	0	21.5
1962-64	33	741	0	22.5
1976-78	32	689	1	21.5
				Yrs. Played         No.         Yds.         TDs           2008-12         61         1577         1           1987-91         67         1447         1           2004-07         59         1376         0           2009-11         61         1324         2           1981-84         51         1088         0           1988-91         47         963         1           1983-86         38         889         1           2002-05         34         864         1           1965-68         34         842         1           1973-75         37         833         1           1964-66         34         789         1           1969-71         36         780         1           2001-04         35         752         0           1962-64         33         741         0           1976-78         32         689         1

### YEAR-BY-YEAR KICKOFF RETURN LEADERS

Year	Player	No.	Yds.	TDs	Year	Player	No.	Yds.	TDs	Year	Player	No.	Yds.	TDs
1952	Don Booth	18	413	0	1973	Billy Hardee	33	758	1	1994	Bryan Still	19	493	0
1953	Howie Wright	6	125	0	1974	Morris Blueford	15	305	0	1995	Dwayne Thomas	13	238	0
1954	Billy Anderson	5	96	0	1975	Roscoe Coles	14	312	0	1996	Shawn Scales	12	312	0
1955	Dickie Beard	5	115	0	1976	Ellis Savage	17	311	0	1997	Ike Charlton	18	373	0
1956	Bobby Wolfenden	5	173	0	1977	Kenny Lewis				1998	Shyrone Stith	14	282	0
1957	Frank Eastman				1978	Larry Fallen				1999	Shyrone Stith			
1958	Jay Whitesell	5	192	1	1979	Billy Hite	8	156	0	2000	André Kendrick	22	447	0
1959	Alger Pugh	12	305	0	1980	Sidney Snell	11	264	0	2001	Richard Johnson	12	267	0
1960	Terry Strock	6	208	1	1981	Bob Thomas	9	172	0	2002	Richard Johnson	23	485	0
1961	Warren Price				1982	Bob Thomas	22	487	o	2003	Mike Imoh	18	549	1
1962	Sonny Utz				1983	Eddie Hunter				2004	Eddie Royal	12	346	0
1963	Tommy Walker				1984	Bob Thomas				2005	Eddie Royal			
1964	Tommy Francisco				1985	Eddie Hunter				2006	Eddie Royal			
1965	Dickie Longerbeam.				1986	Eddie Hunter				2007	Eddie Royal			
1966	Tommy Francisco				1987	Jon Jeffries				2008	Dyrell Roberts			
1967	Dickie Longerbeam.				1988	Jon Jeffries	15	311	0	2009	Dyrell Roberts			
1968	Ron Davidson				1989	Marcus Mickel				2010	David Wilson			
1969	Rich Matijevich			-	1990	Marcus Mickel				2011	David Wilson			
1970	Rich Matijevich				1991	Jon Jeffries				2012	Demitri Knowles			
1971	Jimmy Quinn				1992	Tony Kennedy								_
1972	Don Testerman				1993	Dwayne Thomas								

## **PUNTING**

Game Season	14 88	Jack Simscak vs. Alabama       1968         Gene Fisher       1967         Brent Bowden       2007
Career	237	Vinnie Burns2001-04
MOST YAR	DS PUN	NTING
Game	564	Jack Simcsak vs. Alabama1968
Season	3742	Brent Bowden2007
Career	9387	Vinnie Burns2001-04

### BEST PUNTING AVERAGE

 Season
 45.1
 Jimmy Kibble
 1997

 Career
 42.6
 Nic Schmitt
 2002-06

 (min. 100 punts)
 1997
 1997

### (min. 100 punts)

### PRINCIPAL PLACE-KICKERS

PRINCIPAL PLACE-KICKERS							
Season(s)	Player	EP	FG	TP			
1920-21	J.G. (Rip) Wallace						
1922-24	Don Rutherford						
1925	Paul Robertson						
1926-28	J.B. (Scotty) MacArthur						
1928-30	Bird Hooper						
1931	Heinie Groth						
1932	Gene Hite						
1933	Ray Mills						
1934	George Sodaro						
1935	Herman (Foots) Dickerson						
1936	George Sodaro						
1937	C.L. Shockey						
1938	Frank Pierce						
1939	Ward Boswell						
1940-42	Roger McClure						
1945-48	Ross M. Orr, Jr						
1949	Ralph Beard						
1950	Ronnie Raugh	5		5			
1951							
1952	Don (Duckie) Welsh						
1953-55	Dickie Beard						
1955-57	Barry Frazee						
1958-59	Chuck Stephens						
1960-62	Aster (Cat) Sizemore						
1962-64	Dickie Cranwell						
1965-67	Jon Utin						
1968-70	Jack Simscak						
1971-72	Dave Strock						
1973-75	Wayne Latimer						
1976-78	Paul Engle						
1979-80	Dennis Laury						
1981-84	Don Wade						
1985	Tom Taricani						
1985-88	Chris Kinzer						
1989-91	Mickey Thomas						
1991-94	Ryan Williams						
1994-95	Atle Larsen						
1996-99	Shayne Graham						
2000-03	Carter Warley						
2004-06	Brandon Pace						
2007	Jud Dunlevy						
2008	Dustin Keys						
2009	Matt Waldron						
2010	Chris Hazley						
2011-	Cody Journell	77-80	34-42	179			

### **CAREER PUNTING LEADERS**

Name	Yrs. Kicked	No.	Yds.	Avg.
Nic Schmitt	2002-06	114	4862	42.6
Brent Bowden	2007-09	214	9022	42.2
George Roberts	1976-77	128	5345	41.8
Dave Smigelsky	1978-80	172	7065	41.1
Jimmy Kibble	1996-99	180	7372	41.0
Jack Williams	1951-53	157	6229	39.7
Vinnie Burns	2001-04	237	9387	39.6
Robbie Colley	1991-94	169	6676	39.5
Jack Simcsak	1968-70	210	8257	39.3
Andy Hromyak	1970-72	115	4513	39.2
David Cox	1982-85	173	6785	39.2
Bruce McDaniel	1972-75	171	6675	39.0
Bill Renner	1981-82	141	5492	39.0
Gene Fisher	1965-67	205	7840	38.2
(Minimum 100 punt	s)			



### YEAR-BY-YEAR PUNTING LEADERS

1952         Jack Williams         66         40.7         David Cox         61         41.0           1953         Jack Williams         30         40.9         1984         David Cox         56         41.9           1954         Tom Petty         40         35.6         1985         David Cox         55         34.9           1955         Bobby Wolfenden         29         39.9         1986         Tony Romero         47         36.0           1956         Bobby Conner         25         34.8         1988         Kelly Fitzgerald         39         36.7           1957         Bobby Conner         25         34.8         1988         Kelly Fitzgerald         39         36.7           1958         Carroll Dale         28         33.6         1989         Chris Baucia         77         37.5           1959         Carroll Dale         36         32.8         1990         Chris Baucia         77         37.5           1950         Carroll Dale         36         32.8         1990         Chris Baucia         77         37.5           1950         Carroll Dale         36         36.5         1992         Robbie Collev         57         38.1	Year	Player No. Punts	Avg.	Year	Player No. Punts. Avg. 1983
1954         Tom Petty         40         35.6         1985         David Cox         55         34.9           1955         Bobby Wolfenden         29         39.9         1986         Tony Romero         47         36.0           1956         Bobby Wolfenden         30         37.3         1987         Tony Romero         51         37.9           1957         Bobby Conner         25         34.8         1988         Kelly Fitzgerald         39         36.7           1958         Carroll Dale         28         33.6         1989         Chris Baucia         77         37.5           1959         Carroll Dale         36         32.8         1990         Chris Baucia         66         38.5           1960         Terry Strock         47         37.2         1991         Jack Wiltshire         55         37.2           1961         Terry Strock         35         36.5         1992         Robbie Colley         57         38.1           1962         Jake Adams         25         38.8         1993         Robbie Colley         57         38.1           1963         Bob Schweickert         45         39.1         1994         Robbie Colley         57 <td>1952</td> <td>Jack Williams66</td> <td> 40.7</td> <td>David</td> <td>Cox 61 41.0</td>	1952	Jack Williams66	40.7	David	Cox 61 41.0
1955         Bobby Wolfenden         29         39.9         1986         Tony Romero         47         36.0           1956         Bobby Wolfenden         30         37.3         1987         Tony Romero         51         37.9           1957         Bobby Conner         25         34.8         1988         Kelly Fitzgerald         39         36.7           1958         Carroll Dale         28         33.6         1989         Chris Baucia         77         37.5           1959         Carroll Dale         36         32.8         1990         Chris Baucia         66         38.5           1960         Terry Strock         47         37.2         1991         Jack Wiltshire         55         37.2           1961         Terry Strock         35         36.5         1992         Robbie Colley         57         38.1           1962         Jake Adams         25         38.8         1993         Robbie Colley         51         38.4           1963         Bob Schweickert         45         39.1         1994         Robbie Colley         57         42.1           1964         Bob Schweickert         42         37.7         1995         John Thomas <t< td=""><td>1953</td><td>Jack Williams30</td><td> 40.9</td><td>1984</td><td>David Cox 56 41.9</td></t<>	1953	Jack Williams30	40.9	1984	David Cox 56 41.9
1956         Bobby Wolfenden         30         37.3         1987         Tony Romero         51         37.9           1957         Bobby Conner         25         34.8         1988         Kelly Fitzgerald         39         36.7           1958         Carroll Dale         28         33.6         1989         Chris Baucia         77         37.5           1959         Carroll Dale         36         32.8         1990         Chris Baucia         66         38.5           1960         Terry Strock         47         37.2         1991         Jack Wiltshire         55         37.2           1961         Terry Strock         35         36.5         1992         Robbie Colley         57         38.1           1962         Jake Adams         25         38.8         1993         Robbie Colley         57         38.1           1963         Bob Schweickert         42         37.7         1995         John Thomas         61         38.4           1964         Bob Schweickert         42         37.7         1995         John Thomas         61         38.9           1965         Gene Fisher         49         40.6         1996         Jimmy Kibble         32<	1954	Tom Petty 40	35.6	1985	David Cox 55 34.9
1957         Bobby Conner         25         34.8         1988         Kelly Fitzgerald         39         36.7           1958         Carroll Dale         28         33.6         1989         Chris Baucia         77         37.5           1959         Carroll Dale         36         32.8         1990         Chris Baucia         66         38.5           1960         Terry Strock         47         37.2         1991         Jack Wiltshire         55         37.2           1961         Terry Strock         35         36.5         1992         Robbie Colley         57         38.1           1962         Jake Adams         25         38.8         1993         Robbie Colley         57         38.4           1963         Bob Schweickert         42         37.7         1995         John Thomas         61         38.9           1965         Gene Fisher         49         40.6         1996         Jimmy Kibble         32         37.3           1966         Gene Fisher         88         37.1         1998         Jimmy Kibble         50         45.1           1968         Jack Simcsak         66         41.2         2000         Robert Peaslee         44 <td>1955</td> <td>Bobby Wolfenden 29</td> <td> 39.9</td> <td>1986</td> <td>Tony Romero 47 36.0</td>	1955	Bobby Wolfenden 29	39.9	1986	Tony Romero 47 36.0
1958         Carroll Dale         28         33.6         1989         Chris Baucia         77         37.5           1959         Carroll Dale         36         32.8         1990         Chris Baucia         66         38.5           1960         Terry Strock         47         37.2         1991         Jack Wiltshire         55         37.2           1961         Terry Strock         35         36.5         1992         Robbie Colley         57         38.1           1962         Jake Adams         25         38.8         1993         Robbie Colley         51         38.4           1963         Bob Schweickert         45         39.1         1994         Robbie Colley         57         42.1           1964         Bob Schweickert         42         37.7         1995         John Thomas         61         38.9           1965         Gene Fisher         49         40.6         1996         Jimmy Kibble         32         37.3           1966         Gene Fisher         88         37.1         1998         Jimmy Kibble         50         45.1           1967         Gene Fisher         88         37.1         1998         Jimmy Kibble         52	1956	Bobby Wolfenden 30	37.3	1987	Tony Romero 51 37.9
1959         Carroll Dale         36         32.8         1990         Chris Baucia         66         38.5           1960         Terry Strock         .47         37.2         1991         Jack Wiltshire         .55         .37.2           1961         Terry Strock         .35         .36.5         1992         Robbie Colley         .57         .38.1           1962         Jake Adams         .25         .38.8         1993         Robbie Colley         .57         .38.4           1963         Bob Schweickert         .45         .39.1         1994         Robbie Colley         .57         .42.1           1964         Bob Schweickert         .42         .37.7         1995         John Thomas         .61         .38.9           1965         Gene Fisher         .49         .40.6         1996         Jimmy Kibble         .32         .37.3           1966         Gene Fisher         .88         .37.1         1998         Jimmy Kibble         .50         .45.1           1967         Gene Fisher         .88         .37.1         1998         Jimmy Kibble         .52         .41.5           1968         Jack Simcsak         .82         .38.7         1999         Jimmy	1957	Bobby Conner 25	34.8	1988	Kelly Fitzgerald 39 36.7
1960         Terry Strock         47         37.2         1991         Jack Wiltshire         55         37.2           1961         Terry Strock         .35         .36.5         1992         Robbie Colley         .57         .38.1           1962         Jake Adams         .25         .38.8         1993         Robbie Colley         .51         .38.4           1963         Bob Schweickert         .45         .39.1         1994         Robbie Colley         .57         .42.1           1964         Bob Schweickert         .42         .37.7         1995         John Thomas         .61         .38.9           1965         Gene Fisher         .49         .40.6         1996         Jimmy Kibble         .32         .37.3           1966         Gene Fisher         .88         .37.1         1998         Jimmy Kibble         .50         .45.1           1967         Gene Fisher         .88         .37.1         1998         Jimmy Kibble         .52         .41.5           1967         Gene Fisher         .88         .37.1         1998         Jimmy Kibble         .52         .41.5           1968         Jack Simcsak         .62         .41.2         2000         Robert	1958	Carroll Dale28	33.6	1989	Chris Baucia7737.5
1961         Terry Strock         35         36.5         1992         Robbie Colley         57         38.1           1962         Jake Adams         25         38.8         1993         Robbie Colley         51         38.4           1963         Bob Schweickert         42         37.7         1995         John Thomas         61         38.9           1965         Gene Fisher         49         40.6         1996         Jimmy Kibble         32         37.3           1966         Gene Fisher         68         37.9         1997         Jimmy Kibble         50         45.1           1967         Gene Fisher         88         37.1         1998         Jimmy Kibble         52         41.5           1968         Jack Simcsak         82         38.7         1999         Jimmy Kibble         52         41.5           1969         Jack Simcsak         66         41.2         2000         Robert Peaslee         44         35.3           1970         Jack Simcsak         66         41.2         2000         Robert Peaslee         44         35.3           1971         Andy Hromyak         57         39.3         2002         Vinnie Burns         59	1959	Carroll Dale36	32.8	1990	Chris Baucia 66 38.5
1962         Jake Adams         .25         .38.8         1993         Robbie Colley         .51         .38.4           1963         Bob Schweickert         .42         .37.7         1995         John Thomas         .61         .38.9           1965         Gene Fisher         .49         .40.6         1996         Jimmy Kibble         .32         .37.3           1966         Gene Fisher         .68         .37.9         1997         Jimmy Kibble         .50         .45.1           1967         Gene Fisher         .88         .37.1         1998         Jimmy Kibble         .52         .41.5           1968         Jack Simcsak         .82         .38.7         1999         Jimmy Kibble         .52         .41.5           1969         Jack Simcsak         .66         .41.2         .2000         Robert Peaslee         .44         .35.3           1970         Jack Simcsak         .62         .38.1         .2001         Vinnie Burns         .59         .37.8           1971         Andy Hromyak         .57         .39.3         .2002         Vinnie Burns         .57         .39.8           1973         Bruce McDaniel         .55         .40.3         .2004	1960	Terry Strock 47	37.2	1991	Jack Wiltshire 55 37.2
1963         Bob Schweickert         .45         .39.1         1994         Robbie Colley         .57         .42.1           1964         Bob Schweickert         .42         .37.7         1995         John Thomas         .61         .38.9           1965         Gene Fisher         .49         .40.6         1996         Jimmy Kibble         .32         .37.3           1966         Gene Fisher         .88         .37.1         1998         Jimmy Kibble         .50         .45.1           1967         Gene Fisher         .88         .37.1         1998         Jimmy Kibble         .52         .41.5           1968         Jack Simcsak         .82         .38.7         1999         Jimmy Kibble         .52         .41.5           1969         Jack Simcsak         .82         .38.7         1999         Jimmy Kibble         .46         .38.4           1969         Jack Simcsak         .82         .38.7         1999         Jimmy Kibble         .46         .38.4           1969         Jack Simcsak         .82         .38.1         1999         Jimmy Kibble         .46         .38.4           1960         Jack Simcsak         .66         .41.2         2000         Rob	1961	Terry Strock 35	36.5	1992	Robbie Colley 57 38.1
1964         Bob Schweickert         .42         .37.7         1995         John Thomas         .61         .38.9           1965         Gene Fisher         .49         .40.6         1996         Jimmy Kibble         .32         .37.3           1966         Gene Fisher         .88         .37.9         1997         Jimmy Kibble         .50         .45.1           1967         Gene Fisher         .88         .37.1         1998         Jimmy Kibble         .52         .41.5           1968         Jack Simcsak         .82         .38.7         1999         Jimmy Kibble         .52         .41.5           1969         Jack Simcsak         .66         .41.2         2000         Robert Peaslee         .44         .35.3           1970         Jack Simcsak         .62         .38.1         2001         Vinnie Burns         .59         .37.8           1971         Andy Hromyak         .42         .41.4         2003         Vinnie Burns         .57         .39.8           1973         Bruce McDaniel         .55         .40.3         2004         Vinnie Burns         .57         .39.8           1975         Bruce McDaniel         .53         .39.6         2005         N	1962	Jake Adams 25	38.8	1993	Robbie Colley 51 38.4
1965         Gene Fisher         49         40.6         1996         Jimmy Kibble         32         37.3           1966         Gene Fisher         68         37.9         1997         Jimmy Kibble         50         45.1           1967         Gene Fisher         88         37.1         1998         Jimmy Kibble         52         41.5           1968         Jack Simcsak         82         38.7         1999         Jimmy Kibble         46         38.4           1969         Jack Simcsak         66         41.2         2000         Robert Peaslee         44         35.3           1970         Jack Simcsak         62         38.1         2001         Vinnie Burns         59         37.8           1971         Andy Hromyak         57         39.3         2002         Vinnie Burns         59         37.8           1972         Andy Hromyak         42         41.4         2003         Vinnie Burns         57         39.8           1973         Bruce McDaniel         53         39.6         2005         Nic Schmitt         52         43.2           1975         Bruce McDaniel         53         39.6         2005         Nic Schmitt         52	1963	Bob Schweickert 45	39.1	1994	Robbie Colley 57 42.1
1966         Gene Fisher         68         37.9         1997         Jimmy Kibble         50         45.1           1967         Gene Fisher         88         37.1         1998         Jimmy Kibble         52         41.5           1968         Jack Simcsak         82         38.7         1999         Jimmy Kibble         46         38.4           1969         Jack Simcsak         66         41.2         2000         Robert Peaslee         44         35.3           1970         Jack Simcsak         62         38.1         2001         Vinnie Burns         59         37.8           1971         Andy Hromyak         57         39.3         2002         Vinnie Burns         64         40.5           1972         Andy Hromyak         42         41.4         2003         Vinnie Burns         57         39.8           1973         Bruce McDaniel         55         40.3         2004         Vinnie Burns         57         39.8           1974         Bruce McDaniel         53         39.6         2005         Nic Schmitt         52         43.2           1975         Bruce McDaniel         60         37.9         2006         Nic Schmitt         52	1964	Bob Schweickert 42	37.7	1995	John Thomas 61 38.9
1967         Gene Fisher         88         37.1         1998         Jimmy Kibble         52         41.5           1968         Jack Simcsak         82         38.7         1999         Jimmy Kibble         46         38.4           1969         Jack Simcsak         66         41.2         2000         Robert Peaslee         44         35.3           1970         Jack Simcsak         62         38.1         2001         Vinnie Burns         59         37.8           1971         Andy Hromyak         .57         39.3         2002         Vinnie Burns         .64         40.5           1972         Andy Hromyak         .42         41.4         2003         Vinnie Burns         .57         39.8           1973         Bruce McDaniel         .55         40.3         2004         Vinnie Burns         .57         40.3           1974         Bruce McDaniel         .53         39.6         2005         Nic Schmitt         .52         43.2           1975         Bruce McDaniel         .60         37.9         2006         Nic Schmitt         .61         .42.2           1976         George Roberts         .68         .41.5         2007         Brent Bowden	1965	Gene Fisher49	40.6	1996	Jimmy Kibble 32 37.3
1968         Jack Simcsak         82         38.7         1999         Jimmy Kibble         46         38.4           1969         Jack Simcsak         66         41.2         2000         Robert Peaslee         44         35.3           1970         Jack Simcsak         62         38.1         2001         Vinnie Burns         59         37.8           1971         Andy Hromyak         57         39.3         2002         Vinnie Burns         64         40.5           1972         Andy Hromyak         42         41.4         2003         Vinnie Burns         57         39.8           1973         Bruce McDaniel         55         40.3         2004         Vinnie Burns         57         39.8           1974         Bruce McDaniel         53         39.6         2005         Nic Schmitt         52         43.2           1975         Bruce McDaniel         60         37.9         2006         Nic Schmitt         52         43.2           1976         George Roberts         68         41.5         2007         Brent Bowden         88         42.5           1977         Dave Smigelsky         58         41.0         2008         Brent Bowden         69 </td <td>1966</td> <td>Gene Fisher68</td> <td> 37.9</td> <td>1997</td> <td>Jimmy Kibble 50 45.1</td>	1966	Gene Fisher68	37.9	1997	Jimmy Kibble 50 45.1
1969         Jack Simcsak         66         41.2         2000         Robert Peaslee         44         35.3           1970         Jack Simcsak         62         38.1         2001         Vinnie Burns         59         37.8           1971         Andy Hromyak         57         39.3         2002         Vinnie Burns         64         40.5           1972         Andy Hromyak         42         41.4         2003         Vinnie Burns         57         39.8           1973         Bruce McDaniel         55         40.3         2004         Vinnie Burns         57         40.3           1974         Bruce McDaniel         53         39.6         2005         Nic Schmitt         52         43.2           1975         Bruce McDaniel         60         37.9         2006         Nic Schmitt         52         43.2           1976         George Roberts         68         41.5         2007         Brent Bowden         88         42.5           1977         Dave Smigelsky         58         41.0         2009         Brent Bowden         69         40.4           1978         Dave Smigelsky         58         41.0         2009         Brent Bowden         57	1967	Gene Fisher88	37.1	1998	Jimmy Kibble 52 41.5
1970         Jack Simcsak         62         38.1         2001         Vinnie Burns         59         37.8           1971         Andy Hromyak         .57         39.3         2002         Vinnie Burns         64         40.5           1972         Andy Hromyak         .42         .41.4         2003         Vinnie Burns         .57         .39.8           1973         Bruce McDaniel         .55         .40.3         2004         Vinnie Burns         .57         .40.3           1974         Bruce McDaniel         .53         .39.6         2005         Nic Schmitt         .52         .43.2           1975         Bruce McDaniel         .60         .37.9         2006         Nic Schmitt         .61         .42.2           1976         George Roberts         .68         .41.5         2007         Brent Bowden         .88         .42.5           1977         George Roberts         .60         .42.1         2008         Brent Bowden         .69         .40.4           1978         Dave Smigelsky         .58         .41.0         2009         Brent Bowden         .57         .43.8           1979         Dave Smigelsky         .58         .42.3         2010         B	1968			1999	Jimmy Kibble 46 38.4
1971         Andy Hromyak         .57         .39.3         2002         Vinnie Burns         .64         .40.5           1972         Andy Hromyak         .42         .41.4         2003         Vinnie Burns         .57         .39.8           1973         Bruce McDaniel         .53         .39.6         2004         Vinnie Burns         .57         .40.3           1974         Bruce McDaniel         .53         .39.6         2005         Nic Schmitt         .52         .43.2           1975         Bruce McDaniel         .60         .37.9         2006         Nic Schmitt         .61         .42.2           1976         George Roberts         .68         .41.5         2007         Brent Bowden         .88         .42.5           1977         George Roberts         .60         .42.1         2008         Brent Bowden         .69         .40.4           1978         Dave Smigelsky         .58         .41.0         2009         Brent Bowden         .57         .43.8           1979         Dave Smigelsky         .58         .42.3         2010         Brian Saunders         .60         .44.0           1980         Dave Smigelsky <td< td=""><td>1969</td><td>Jack Simcsak 66</td><td> 41.2</td><td>2000</td><td>Robert Peaslee 44 35.3</td></td<>	1969	Jack Simcsak 66	41.2	2000	Robert Peaslee 44 35.3
1972     Andy Hromyak     .42     .41.4     2003     Vinnie Burns     .57     .39.8       1973     Bruce McDaniel     .55     .40.3     2004     Vinnie Burns     .57     .40.3       1974     Bruce McDaniel     .53     .39.6     2005     Nic Schmitt     .52     .43.2       1975     Bruce McDaniel     .60     .37.9     2006     Nic Schmitt     .61     .42.2       1976     George Roberts     .68     .41.5     2007     Brent Bowden     .88     .42.5       1977     George Roberts     .60     .42.1     2008     Brent Bowden     .69     .40.4       1978     Dave Smigelsky     .58     .41.0     2009     Brent Bowden     .57     .43.8       1979     Dave Smigelsky     .58     .42.3     2010     Brian Saunders     .60     .44.0       1980     Dave Smigelsky     .53     .39.8     2011     Michael Branthover     .25     .36.6       1981     Bill Renner     .62     .39.5     2012     A.J. Hughes     .79     .40.6	1970			2001	Vinnie Burns 59 37.8
1973         Bruce McDaniel         .55         .40.3         2004         Vinnie Burns         .57         .40.3           1974         Bruce McDaniel         .53         .39.6         2005         Nic Schmitt         .52         .43.2           1975         Bruce McDaniel         .60         .37.9         2006         Nic Schmitt         .61         .42.2           1976         George Roberts         .68         .41.5         2007         Brent Bowden         .88         .42.5           1977         George Roberts         .60         .42.1         2008         Brent Bowden         .69         .40.4           1978         Dave Smigelsky         .58         .41.0         2009         Brent Bowden         .57         .43.8           1979         Dave Smigelsky         .58         .42.3         2010         Brian Saunders         .60         .44.0           1980         Dave Smigelsky         .53         .39.8         2011         Michael Branthover         .25         .36.6           1981         Bill Renner         .62         .39.5         2012         A.J. Hughes         .79         .40.6	1971	Andy Hromyak 57	39.3	2002	Vinnie Burns 64 40.5
1974         Bruce McDaniel         53         39.6         2005         Nic Schmitt         52         43.2           1975         Bruce McDaniel         60         37.9         2006         Nic Schmitt         61         42.2           1976         George Roberts         68         41.5         2007         Brent Bowden         88         42.5           1977         George Roberts         60         42.1         2008         Brent Bowden         69         40.4           1978         Dave Smigelsky         58         41.0         2009         Brent Bowden         57         43.8           1979         Dave Smigelsky         58         42.3         2010         Brian Saunders         60         44.0           1980         Dave Smigelsky         53         39.8         2011         Michael Branthover         25         36.6           1981         Bill Renner         62         39.5         2012         A.J. Hughes         79         40.6	1972	Andy Hromyak 42	41.4	2003	Vinnie Burns 57 39.8
1975         Bruce McDaniel         .60         .37.9         2006         Nic Schmitt         .61         .42.2           1976         George Roberts         .68         .41.5         2007         Brent Bowden         .88         .42.5           1977         George Roberts         .60         .42.1         2008         Brent Bowden         .69         .40.4           1978         Dave Smigelsky         .58         .41.0         2009         Brent Bowden         .57         .43.8           1979         Dave Smigelsky         .58         .42.3         2010         Brian Saunders         .60         .44.0           1980         Dave Smigelsky         .53         .39.8         2011         Michael Branthover         .25         .36.6           1981         Bill Renner         .62         .39.5         2012         A.J. Hughes         .79         .40.6	1973			2004	
1976         George Roberts         .68         .41.5         2007         Brent Bowden         .88         .42.5           1977         George Roberts         .60         .42.1         2008         Brent Bowden         .69         .40.4           1978         Dave Smigelsky         .58         .41.0         2009         Brent Bowden         .57         .43.8           1979         Dave Smigelsky         .58         .42.3         2010         Brian Saunders         .60         .44.0           1980         Dave Smigelsky         .53         .39.8         2011         Michael Branthover         .25         .36.6           1981         Bill Renner         .62         .39.5         2012         A.J. Hughes         .79         .40.6	1974	Bruce McDaniel53	39.6	2005	Nic Schmitt 52 43.2
1977     George Roberts	1975	Bruce McDaniel 60	37.9	2006	Nic Schmitt 61 42.2
1978         Dave Smigelsky	1976	George Roberts 68	41.5	2007	Brent Bowden 88 42.5
1979     Dave Smigelsky     58     42.3     2010     Brian Saunders     60     44.0       1980     Dave Smigelsky     53     39.8     2011     Michael Branthover     25     36.6       1981     Bill Renner     62     39.5     2012     A.J. Hughes     79     40.6	1977	George Roberts 60	42.1	2008	Brent Bowden 69 40.4
1980         Dave Smigelsky	1978	Dave Smigelsky 58	41.0	2009	Brent Bowden 57 43.8
1981 Bill Renner	1979			2010	Brian Saunders 60 44.0
<u> </u>	1980			2011	Michael Branthover 25 36.6
1982 Bill Renner79 38.6	1981	Bill Renner62	39.5	2012	A.J. Hughes7940.6
	1982	Bill Renner79	38.6		

## TEAM **DEFENSE**

<b>GAME HIGHS 8</b>	& LOWS	<b>SINCE 1950</b>
---------------------	--------	-------------------

GAME HIGHS & LOWS SINCE 1930					
TOTAL DEFENSE	. •	west	Most		
Plays	37	by Richmond, 1963	100	by Wm. & Mary, 1971	
		West Virginia, 1966		Ohio,1971 &	
				Syracuse, 2002	
Yards Allowed	35	vs. Duke, 2005		vs. Alabama, 1973	
TDs			11	by Alabama, 1973	
RUSHING DEFENSE					
Rushing Attempts		by East Carolina, 2011		by Wake Forest, 1971	
Yards Allowed	(-28)	vs. Tampa, 1967	748	vs. Alabama, 1973	
		Arkansas St., 1997			
TDs			9	by Alabama, 1973	
PASS DEFENSE					
Passing Attempts	2	by Clemson, 1956	67	by Clemson, 2007	
Completions	0	six times	38	by Clemson, 2007	
Yards Allowed	0	vs. Clemson, 1950	498	vs. Maryland, 1993	
		West Virginia, 1957			
TDs			6	by Vanderbilt, 1982	
PUNT RETURNS					
Returns	0	numerous times	9	by Syracuse, 1988	
Yards Allowed	(-13)	vs. East Carolina, 2011	187	vs. Maryland, 1950	
TDs			1	numerous times	
KICKOFF RETURNS					
Returns	0	four times	9	several times	
Yards Allowed	(-1)	vs. Wake Forest, 1979	226	vs. UNC, 2012	
TDs	` ,		1	numerous times	
FIRST DOWNS					
FDs Allowed	4	vs. Pennsylvania, 1955	34	vs. Wm. & Mary, 1971	
Rushing FDs Allowed		vs. Maryland, 2008		vs. Alabama, 1973	
Passing FDs Allowed	0	10 times		vs. East Carolina, 1992	
FDs by Penalty	0	numerous times		by Villanova, 1970	
FUMBLES				-,	
Fumbles Caused			11	vs. Fla. State, 1958	
Fumbles Recovered				several times	
. ab.cs .tecovered			3	50.0.0.0.0.05	

SEASON HIGHS & LOWS SINCE 1950					
TOTAL DEFENSE	Fe	west	Most		
Plays	552	in 1954 (9 games)	960	in 2007 (14 games)	
,	562	in 1955 (10 games)			
	691	in 1997 (11 games)			
Yards Allowed	1,973	in 1954 (9 games)	5,136	in 1973 (11 games)	
	2,108	in 1957 (10 games)			
	2,401	in 1980 (11 games)			
Yards Per Game	210.8	in 1957 (10 games)	466.9	in 1973	
	218.3	in 1980 (11 games)			
Yards Per Play	3.30	in 1966 (10 games)	6.3	in 1973	
	3.34	in 1984 (11 games)			
RUSHING DEFENSE					
Rushing Attempts	363	in 1966 (10 games)	610	in 1973 (11 games)	
	367	in 1983 (11 games)			
Yards Allowed		in 1982 (11 games)	3,453	in 1973	
Yards Per Game		in 1982 (11 games)	313.9	in 1973	
Yards Per Carry	1.4	in 1982 (11 games)	5.7	in 1973	
TDs Rushing	2	in 1968 (10 games)	37	in 1973	
		in 1982 (11 games)			
PASS DEFENSE					
Passing Attempts		in 1957 (10 games)	518	in 2007 (14 games)	
	177	in 1952 (11 games)			
Completions		in 1957 (10 games)	277	in 2007 (14 games)	
		in 1952 (11 games)			
Yards Allowed		in 1957 (10 games)	3,009	in 2003	
		in 1952 (11 games)			
Yards Per Game		in 1957 (10 games)	251.0	in 1993 (11 games)	
		in 1952 (11 games)			
Yards Per Attempt		in 1957 (10 games)	8.3	in 1973 (11 games)	
		in 2001 (11 games)			
Yards Per Completion		in 1962 (10 games)	16.0	in 1973	
		in 2006 (13 games)			
TDs Passing		in 1963 (10 games)		in 2003 & 2010	
	6	in 1975 & 1983 (11 g	ames);		
		2006 (13 games)			
Completion Pct.		in 1957 (10 games)	60.2	in 2003 (13 games)	
	43.0	in 1980 (11 games)			
SCORING DEFENSE					
Points Allowed		in 1954 (9 games)		in 1950 (10 games)	
		in 1966 (10 games)	380	in 1973 (11 games)	
		in 1983 (11 games)			
Points Per Game	8.27	in 1983		in 1950 (10 games)	
				in 1973 (11 games)	
TDs	11	in 1954 (9 games)	52	in 1973	
		in 1966 (10 games)			

in 1980, 1982 & 1983 (11 games)

### **TACKLING RECORDS SINCE 1974**

MOST TACKI	ES.	
Game:	30	lb Rick Razzano vs. Kentucky1977
Season:	177	lb Rick Razzano1975
		dt Scott Hill1987
Career:	634	lb Rick Razzano1974-77
MOST UNAS	SISTED TA	ACKLES
Game:	21	lb Rick Razzano vs. Richmond1975
Season:	102	lb Rick Razzano1975
Career:	368	lb Rick Razzano1974-77
MOST ASSIS	TED TACK	KLES
Game:	15	lb Ashley Lee vs. Richmond1981
		lb Mike Johnson vs. Miami (Fla.)1982
Season:	110	dt Scott Hill1987
Career:	266	lb Rick Razzano1974-77
MOST QUAR	TERBACK	SACKS
Game:	4	dt Bruce Smith vs. Duke1983
		dt Bruce Smith vs. Wm. & Mary1984
		de Morgan Roane vs. Wm. & Mary1985
Season:	22	dt Bruce Smith1983
Career:	46	dt Bruce Smith1981-84
MOST TACKL	ES FOR I	LOSS (INCLUDES SACKS)
Season:	31	dt Bruce Smith1983
Career:	71	dt Bruce Smith1981-84

### YEAR-BY-YEAR LEADERS

		. = / \ \ = = /		
	1974	lb Rick Razzano165	1993	lb Ken Brown113
	1975	lb Rick Razzano177	1994	lb George DelRicco130
	1976	lb Rick Razzano140	1995	lb George DelRicco137
	1977	lb Rick Razzano152	1996	olb Brandon Semones88
	1978	lb Chip Keatley102	1997	ilb Steve Tate104
	1979	lb Chris Cosh86	1998	ilb Jamel Smith99
	1980	lb Ashley Lee95	1999	ilb Jamel Smith89
	1981	lb Ashley Lee146	2000	ilb Ben Taylor103
	1982	lb Mike Johnson148	2001	ilb Ben Taylor121
	1983	lb Mike Johnson135	2002	ilb Mikal Baaqee112
	1984	lb Vince Daniels113	2003	rov Michael Crawford131
	1985	lb Paul Nelson103	2004	ilb Mikal Baaqee71
	1986	lb Paul Nelson104	2005	ilb Vince Hall112
	1987	dt Scott Hill177	2006	ilb Vince Hall128
	1988	dt Horacio Moronta81	2007	ilb Xavier Adibi115
	1989	ilb Bobby Martin79	2008	ilb Purnell Sturdivant99
	1990	olb Archie Hopkins89	2009	olb Cody Grimm106
	1991	de Wooster Pack70	2010	ilb Bruce Taylor91
	1992	olb P.J. Preston89	2011	fs Antone Exum89
	1992	ilb Melendez Byrd89	2012	ilb Jack Tyler119
_				

PUNT RETURNS				
Returns Allowed	9	in 1999 (11 games)	44	in 1966 (10 games)
			40	in 1970 & 1988
				(11 games)
Yards Allowed		in 1999 (11 games)		in 1952 (11 games)
Yards Per Return	2.4	in 1986 (11 games)		in 1974 (11 games)
TD Returns			2	in 1970 (11 games)*
				in 2008 (14 games)*
KICKOFF RETURNS				
Returns Allowed		in 1961 (9 games)	63	in 2007 (14 games)
		in 1968 (10 games)		in 2009 (13 games)
		in 1978 (11 games)		
Yards Allowed		in 1961 (9 games)	1,461	in 2010 (14 games)
		in 1953 (10 games)		
		in 1975 (11 games)		
Yards Per Return	15.3	in 1980 (11 games)		in 1968 (10 games)
			25.8	in 1970 (11 games)
TD Returns			1	numerous seasons
FIRST DOWNS				
FDs Allowed	111	in 1955 (10 games)	252	in 1971 (11 games)
	143	in 1980 (11 games)		
Rushing FDs Allowed	40	in 1967 (10 games)	151	in 1973 (11 games)
	46	in 1982 (11 games)		
Passing FDs Allowed	20	in 1957 (10 games)	138	in 2007 (14 games)
	34	in 1952 (11 games)		
FDs by Penalty	2	in 1952 (11 games)	27	in 2012 (13 games)
FUMBLES				
Opp. Fumbles	14	in 1992, 1997, 2000, 2010	48	in 1975 (11 games)
Fumbles Recovered	6	in 2000 (11 games)	29	in 1972 (11 games)

<sup>\*</sup>Does not include blocked punts.

hokiesports.com

## INDIVIDUAL RECORDS

IGHEST TOTAL OFFEN 516 (527 pass, -11 rush)	
	Bryan Randall vs. Syracuse200
	Bryan Randall vs. California200
	Don Strock vs. Wake Forest
	Logan Thomas vs. North Carolina201
IGHEST TOTAL OFFEN	SE GAMES (BY OPPONENT)
	Scott Milanovich of Maryland199
	Todd Ellis of South Carolina198
	Russell Wilson, NC State201
	Byron Leftwich of Marshall200
IGHEST PASSING GAM	ES (BY TECH)
	Don Strock vs. Houston197
	Bryan Randall vs. Syracuse200
	Bryan Randall vs. California200
	Don Strock vs. Wake Forest197
	Don Strock vs. Oklahoma State197
IGHEST PASSING GAM	ES (BY OPPONENT)
	Scott Milanovich of Maryland199
	Glenn Foley of Boston College
	David Priestley of Pittsburgh
	Byron Leftwich of Marshall200Troy Nunes of Syracuse200
OST PASSING ATTEMP 53 (34 for 527 yards)	TS (BY TECH) Don Strock vs. Houston
	Sean Glennon vs. Georgia Tech
` '	
	Will Furrer vs. Oklahoma
	Logan Thomas vs. North Carolina201
· ·	Don Strock vs. Florida State
OCT DACCING ATTEMD	TS (DV ODDONENT)
OST PASSING ATTEMP	Cullen Harper of Clemson200
• •	Gary Pajcic of Florida State
	Todd Ellis of South Carolina198
	Randy Joyce of Appalachian St
, ,	Scott Milanovich of Maryland199
	Matt Ryan of Boston College200
OST PASSING COMPLE	TIONS (BY TECH)
	Don Strock vs. South Carolina
	Will Furrer vs. Oklahoma
	Sean Glennon vs. Georgia Tech200
26 (of 52, 335)	Marcus Vick vs. Florida State200
26 (of 49 for 354)	Logan Thomas vs. North Carolina201
OST PASSING COMPLE	ETIONS (BY OPPONENT)
	Cullen Harper of Clemson
	Matt Schaub of Virginia200
	Byron Leftwich of Marshall
	Danny McCoin of Cincinnati
	Marcus Crandell of East Carolina
OST YARDS RUSHING	
	Darren Evans vs. Maryland
	Mike Imoh vs North Carolina200
241 (30)	Kevin Jones vs. Pittsburgh200
	Kenny Lewis vs. VMI197
	Roscoe Coles vs. Tulsa197
210 (16)	Michael Vick vs. Boston College200
	Branden Ore vs. Southern Miss200
	Bob Schweickert vs. Richmond196
204 (29)	Branden Ore vs. Clemson200
• •	
203 (37)	(BY OPPONENT)
203 (37)  OST YARDS RUSHING 262 (23 carries)	Giovani Bernard of North Carolina201
203 (37)  OST YARDS RUSHING 262 (23 carries) 241 (20)	(BY OPPONENT)Giovani Bernard of North Carolina

223 (32)       Barry Redden of Richmond         205 (39)       Willis McGahee of Miami         MOST RUSHING ATTEMPTS (BY TECH)         42 (179 yards)       Cyrus Lawrence vs. Memphis St.         40 (194)       Cyrus Lawrence vs. Virginia         38 (202)       Cyrus Lawrence vs. Virginia         37 (181)       Kevin Jones vs. Virginia         37 (203)       Branden Ore vs. Clemson	
42 (179 yards).       Cyrus Lawrence vs. Memphis St.         40 (194).       Cyrus Lawrence vs. Virginia.         38 (202).       Cyrus Lawrence vs. Virginia.         37 (181).       Kevin Jones vs. Virginia         37 (203).       Branden Ore vs. Clemson.	2002
42 (179 yards)	
42 (179 yards)	
40 (194)       Cyrus Lawrence vs. Virginia         38 (202)       Cyrus Lawrence vs. Virginia         37 (181)       Kevin Jones vs. Virginia         37 (203)       Branden Ore vs. Clemson	
38 (202)       Cyrus Lawrence vs. Virginia         37 (181)       Kevin Jones vs. Virginia         37 (203)       Branden Ore vs. Clemson	
37 (181)       Kevin Jones vs. Virginia         37 (203)       Branden Ore vs. Clemson	
37 (203) Branden Ore vs. Clemson	
OST RUSHING ATTEMPTS (BY OPPONENT)	2000
48 (233 yards)Barry Redden of Richmond	1980
44 (239) Paul Palmer of Temple	
39 (205) Willis McGahee of Miami	2002
38 (197) Derrick Knight of Boston College	2003
34 (149) Larry Russell of Wake Forest	1971
34 (124) Clinton Portis of Miami	2001
OST POINTS SCORED (BY TECH)	
36 (6 TDs) Tommy Francisco vs. VMI	
30 (5 TDs) Lee Suggs vs. UCF	
26 (4 TDs, 1 conversion)	
24 (4 TDs)Terry Smoot vs. VMI	
24 (4 TDs) Kenny Lewis vs. Tulsa	
24 (4 TDs) Cyrus Lawrence vs. Wm. & Mary 24 (4 TDs) Tommy Edwards vs. Pittsburgh	
24 (4 TDs)Lee Suggs vs. Rutgers	
24 (4 TDs)Lee Suggs vs. Kutgers 24 (4 TDs)Lee Suggs vs. Virginia	
24 (4 TDs)Ernest Wilford vs. Syracuse	
24 (4 TDs) Kevin Jones vs. Pittsburgh	
24 (4 TDs) Ryan Williams vs. NC State	
24 (4 TDs)Ryan Williams vs. Virginia	
, ,	
OST POINTS SCORED (BY OPPONENT)	
36 (6 TDs)Willis McGahee of Miami	2002
26 (4 TDs, 2 PATs)Jim Bakhtiar of Virginia	1957
24 (3 TDs, 6 PATs)Dickie Lewis of Wm. & Mary	
24 (4 TDs) Marvin Allen of Tulane	
24 (4 TDs) Mike Dingle of South Carolina	
24 (4 TDs)Chris Brantley of Rutgers	1992
OST RECEPTIONS (BY TECH)	
13 (133 yards)Donald Snell vs. Cincinnati	1985
13 (170) Nick Cullen vs. Southern Miss	
10 (106) Sidney Snell vs. Virginia	
10 (106) Jarrett Boykin vs. North Carolina	
•	1972
9 (213) Ricky Scales vs. Wake Forest	
·	2003
9 (96)Ernest Wilford vs. UCF	2003
9 (96)Ernest Wilford vs. UCF	
9 (96)Ernest Wilford vs. UCF PST RECEPTIONS (BY OPPONENT)  14 (106 yards)Frank Wycheck of Maryland	1990
9 (96)Ernest Wilford vs. UCF	1990
P (96) Ernest Wilford vs. UCF	1990 1966
P (96) Ernest Wilford vs. UCF	1990 1966 1999
PST RECEPTIONS (BY OPPONENT)  14 (106 yards)	1990 1966 1999 2003
ST RECEPTIONS (BY OPPONENT) 4 (106 yards)	1990 1966 1999 2007
ST RECEPTIONS (BY OPPONENT) 4 (106 yards)	1990 1966 1999 2007
STRECEPTIONS (BY OPPONENT)  14 (106 yards). Frank Wycheck of Maryland 13 (138) Ron Sellers of Florida State 13 (215) Antonio Bryant of Pittsburgh 13 (145) Heath Miller of Virginia 13 (92) Andre Callender of Boston College 12 (125) Chuck Albertson of Wm. & Mary 12 (188) Latef Grim of Pittsburgh	1990 1966 1999 2007
ST RECEPTIONS (BY OPPONENT)  14 (106 yards). Frank Wycheck of Maryland 13 (138) Ron Sellers of Florida State 13 (215) Antonio Bryant of Pittsburgh 13 (145) Heath Miller of Virginia 13 (92) Andre Callender of Boston College 12 (125) Chuck Albertson of Wm. & Mary 12 (188) Latef Grim of Pittsburgh  ST RECEIVING YARDAGE (BY TECH)	1990 1966 2003 2007 1966 1999
PST RECEPTIONS (BY OPPONENT)  14 (106 yards)	199619662003200719661999
December 2015 Services Service	199619662003200719661999
PST RECEPTIONS (BY OPPONENT)  14 (106 yards)	1990 1996 2003 2007 1966 1999
STRECEPTIONS (BY OPPONENT)   14 (106 yards)	1990 1996 2003 2007 1966 1999 2002 1972 1993
ST RECEPTIONS (BY OPPONENT)  4 (106 yards)	1990196619992003200719661999200219721993
ST RECEPTIONS (BY OPPONENT)	1990196619902003200719661992200219721993
ST RECEPTIONS (BY OPPONENT)	1990196619992003200719661999200219721993
ST RECEPTIONS (BY OPPONENT)   4 (106 yards)	1990196620071966199920021972199319991999
PST RECEPTIONS (BY OPPONENT)  14 (106 yards)	1990196620071966199920021972199319991999
9 (213)	199019661999200219661999200219721993199919961996
STRECEPTIONS (BY OPPONENT)   14 (106 yards)	199019661966196619992002199919991990199019971990
Page	199019661966196619992002197219931996199619671967196719671967
Section   Sect	1996196619661966199520021999197919901967196719671967

## TEAM RECORDS

	OFFENSE (BY TECH)	F
675	vs. Pittsburgh	
641	vs. Maryland	
638 617	vs. Akron	
606	vs. Connecticut	
605	vs. Wake Forest	
605	vs. Marshall	
605	vs. Houston	
		F
	OFFENSE (BY OPPONENT)	
833	Alabama	
649	Maryland	
646	Houston	
617 608	Boston College	
606	Rutgers	
	•	
	PLAYS (BY TECH)	
98	vs. Cincinnati	
96	vs. Wake Forest	
95 05	vs. Virginia	
95 94	vs. South Carolina	
94	vs. Houston	
94	vs. N.C. State	
34	vs. N.C. State	1
TOTAL	PLAYS (BY OPPONENT)	
100	Syracuse	
100	Ohio10/23/71	
100	William & Mary 10/16/71	
98	Cincinnati	
93	South Carolina 10/6/73	
92	Alabama 11/18/72	ı,
RUSHIN	IG ATTEMPTS (BY TECH)	լ,
87	vs. Wake Forest 11/22/75	
87	vs. South Carolina 10/12/74	
86	vs. Richmond 10/26/74	
85	vs. N.C. State	
81	vs. Virginia 10/27/56	
D. 101	IC ATTEMPTS (DV ODDONENT)	
78	IG ATTEMPTS (BY OPPONENT)  Wake Forest9/18/71	١,
		'
77	Kentucky9/14/74	'
77 77	Kentucky	
77 77 74	Kentucky       9/14/74         Alabama       11/18/72         Kentucky       9/13/75	
77 77	Kentucky	
77 77 74 73 73	Kentucky       9/14/74         Alabama       11/18/72         Kentucky       9/13/75         SMU       9/21/74         Oklahoma State       10/14/72	
77 77 74 73 73	Kentucky       9/14/74         Alabama       11/18/72         Kentucky       9/13/75         SMU       9/21/74         Oklahoma State       10/14/72         IG YARDS (BY TECH)	
77 77 74 73 73 <b>RUSHIN</b> 500	Kentucky       9/14/74         Alabama       11/18/72         Kentucky       9/13/75         SMU       9/21/74         Oklahoma State       10/14/72         IG YARDS (BY TECH)         vs. Pittsburgh       9/11/93	
77 77 74 73 73 73 <b>RUSHIN</b> 500 469	Kentucky       9/14/74         Alabama       11/18/72         Kentucky       9/13/75         SMU       9/21/74         Oklahoma State       10/14/72         IG YARDS (BY TECH)         vs. Pittsburgh       9/11/93         vs. Duke       11/15/69	
77 77 74 73 73 <b>RUSHIN</b> 500 469 467	Kentucky 9/14/74 Alabama 11/18/72 Kentucky 9/13/75 SMU 9/21/74 Oklahoma State 10/14/72 IG YARDS (BY TECH) vs. Pittsburgh 9/11/93 vs. Duke 11/15/69 vs. William & Mary 10/12/85	
77 77 74 73 73 <b>RUSHIN</b> 500 469 467 453	Kentucky 9/14/74 Alabama 11/18/72 Kentucky 9/13/75 SMU 9/21/74 Oklahoma State 10/14/72 IG YARDS (BY TECH) vs. Pittsburgh 9/11/93 vs. Duke 11/15/69 vs. William & Mary 10/12/85 vs. Akron 10/14/95	
77 77 74 73 73 <b>RUSHIN</b> 500 469 467	Kentucky 9/14/74 Alabama 11/18/72 Kentucky 9/13/75 SMU 9/21/74 Oklahoma State 10/14/72 IG YARDS (BY TECH) vs. Pittsburgh 9/11/93 vs. Duke 11/15/69 vs. William & Mary 10/12/85	
77 77 74 73 73 73 <b>RUSHIN</b> 500 469 467 453 451	Kentucky 9/14/74 Alabama 11/18/72 Kentucky 9/13/75 SMU 9/21/74 Oklahoma State 10/14/72 IG YARDS (BY TECH) vs. Pittsburgh 9/11/93 vs. Duke 11/15/69 vs. William & Mary 10/12/85 vs. Akron 10/14/95	
77 77 74 73 73 73 <b>RUSHIN</b> 500 469 467 453 451 <b>RUSHIN</b> 748	Kentucky       9/14/74         Alabama       11/18/72         Kentucky       9/13/75         SMU       9/21/74         Oklahoma State       10/14/72         IG YARDS (BY TECH)       vs. Pittsburgh       9/11/93         vs. Duke       11/15/69         vs. William & Mary       10/12/85         vs. Akron       10/14/95         vs. William & Mary       10/29/83	
77 77 74 73 73 <b>RUSHIN</b> 500 469 467 453 451 <b>RUSHIN</b> 748 577	Kentucky 9/14/74 Alabama 11/18/72 Kentucky 9/13/75 SMU 9/21/74 Oklahoma State 10/14/72 IG YARDS (BY TECH) vs. Pittsburgh 9/11/93 vs. Duke 11/15/69 vs. William & Mary 10/12/85 vs. Akron 10/14/95 vs. William & Mary 10/29/83 IG YARDS (BY OPPONENT) Alabama 10/27/73 Maryland 12/2/50	
77 77 74 73 73 <b>RUSHIN</b> 500 469 467 453 451 <b>RUSHIN</b> 748 577 500	Kentucky 9/14/74 Alabama 11/18/72 Kentucky 9/13/75 SMU 9/21/74 Oklahoma State 10/14/72 IG YARDS (BY TECH) vs. Pittsburgh 9/11/93 vs. Duke 11/15/69 vs. William & Mary 10/12/85 vs. Akron 10/14/95 vs. William & Mary 10/29/83 IG YARDS (BY OPPONENT) Alabama 10/27/73 Maryland 12/2/50 SMU 9/29/73	
77 77 74 73 73 <b>RUSHIN</b> 500 469 467 453 451 <b>RUSHIN</b> 748 577 500 461	Kentucky 9/14/74 Alabama 11/18/72 Kentucky 9/13/75 SMU 9/21/74 Oklahoma State 10/14/72  IG YARDS (BY TECH) vs. Pittsburgh 9/11/93 vs. Duke 11/15/69 vs. William & Mary 10/12/85 vs. Akron 10/14/95 vs. William & Mary 10/29/83  IG YARDS (BY OPPONENT) Alabama 10/27/73 Maryland 12/2/50 SMU 9/29/73 Alabama 11/18/72	
77 77 74 73 73 <b>RUSHIN</b> 500 469 467 453 451 <b>RUSHIN</b> 748 577 500	Kentucky 9/14/74 Alabama 11/18/72 Kentucky 9/13/75 SMU 9/21/74 Oklahoma State 10/14/72 IG YARDS (BY TECH) vs. Pittsburgh 9/11/93 vs. Duke 11/15/69 vs. William & Mary 10/12/85 vs. Akron 10/14/95 vs. William & Mary 10/29/83 IG YARDS (BY OPPONENT) Alabama 10/27/73 Maryland 12/2/50 SMU 9/29/73	
77 77 74 73 73 <b>RUSHIN</b> 500 469 467 453 451 <b>RUSHIN</b> 748 577 500 461 457	Kentucky	
77 77 74 73 73 <b>RUSHIN</b> 500 469 467 453 451 <b>RUSHIN</b> 748 577 500 461 457	Kentucky 9/14/74 Alabama 11/18/72 Kentucky 9/13/75 SMU 9/21/74 Oklahoma State 10/14/72  IG YARDS (BY TECH) vs. Pittsburgh 9/11/93 vs. Duke 11/15/69 vs. William & Mary 10/12/85 vs. Akron 10/14/95 vs. William & Mary 10/29/83  IG YARDS (BY OPPONENT) Alabama 10/27/73 Maryland 12/2/50 SMU 9/29/73 Alabama 11/18/72	1
77 77 74 73 73 <b>RUSHIN</b> 500 469 467 453 451 <b>RUSHIN</b> 748 577 500 461 457 <b>RUSHIN</b>	Kentucky 9/14/74 Alabama 11/18/72 Kentucky 9/13/75 SMU 9/21/74 Oklahoma State 10/14/72 IG YARDS (BY TECH) vs. Pittsburgh 9/11/93 vs. Duke 11/15/69 vs. William & Mary 10/12/85 vs. Akron 10/12/85 vs. William & Mary 10/29/83 IG YARDS (BY OPPONENT) Alabama 10/27/73 Maryland 12/2/50 SMU 9/29/73 Alabama 11/18/72 Houston 11/13/71	1
77 77 74 73 73 <b>RUSHIN</b> 500 469 467 453 451 <b>RUSHIN</b> 748 577 500 461 457 <b>RUSHIN</b>	Kentucky	1
77 77 74 73 73 <b>RUSHIN</b> 500 469 467 453 451 <b>RUSHIN</b> 748 577 500 461 457 <b>RUSHIN</b>	Kentucky 9/14/74 Alabama 11/18/72 Kentucky 9/13/75 SMU 9/21/74 Oklahoma State 10/14/72  IG YARDS (BY TECH)  vs. Pittsburgh 9/11/93 vs. Duke 11/15/69 vs. William & Mary 10/12/85 vs. Akron 10/12/85 vs. William & Mary 10/29/83  IG YARDS (BY OPPONENT) Alabama 10/27/73 Maryland 12/2/50 SMU 9/29/73 Alabama 11/18/72 Houston 11/13/71  IG TOUCHDOWNS (BY TECH) vs. Akron 10/14/95 vs. VMI 11/24/66 Pittsburgh 9/11/93 on 11 occasions	1
77 77 74 73 73 <b>RUSHIN</b> 500 469 467 453 451 <b>RUSHIN</b> 748 577 500 461 457 <b>RUSHIN</b> 8 7	Kentucky	1
77 77 74 73 73 <b>RUSHIN</b> 500 469 467 453 451 <b>RUSHIN</b> 748 577 500 461 457 <b>RUSHIN</b> 8 7	Kentucky 9/14/74 Alabama 11/18/72 Kentucky 9/13/75 SMU 9/21/74 Oklahoma State 10/14/72 IG YARDS (BY TECH) vs. Pittsburgh 9/11/93 vs. Duke 11/15/69 vs. William & Mary 10/12/85 vs. Akron 10/12/85 vs. William & Mary 10/29/83 IG YARDS (BY OPPONENT) Alabama 10/27/73 Maryland 12/2/50 SMU 9/29/73 Alabama 11/18/72 Houston 11/13/71 IG TOUCHDOWNS (BY TECH) vs. Akron 10/14/95 vs. VMI 11/24/66 Pittsburgh 9/11/93 on 11 occasions (most recent: vs. Virginia 11/28/09) on 14 occasions	1
77 77 74 73 73 <b>RUSHIN</b> 500 469 467 453 451 <b>RUSHIN</b> 748 577 500 461 457 <b>RUSHIN</b> 8 7	Kentucky 9/14/74 Alabama 11/18/72 Kentucky 9/13/75 SMU 9/21/74 Oklahoma State 10/14/72 IG YARDS (BY TECH) vs. Pittsburgh 9/11/93 vs. Duke 11/15/69 vs. William & Mary 10/12/85 vs. Akron 10/12/85 vs. William & Mary 10/29/83 IG YARDS (BY OPPONENT) Alabama 10/27/73 Maryland 12/2/50 SMU 9/29/73 Alabama 11/18/72 Houston 11/13/71 IG TOUCHDOWNS (BY TECH) vs. Akron 10/14/95 vs. VMI 11/24/66 Pittsburgh 9/11/93 on 11 occasions (most recent: vs. Virginia 11/28/09)	1
77 77 77 74 73 73 <b>RUSHIN</b> 500 467 453 451 <b>RUSHIN</b> 748 577 500 461 457 <b>RUSHIN</b> 8 7	Kentucky 9/14/74 Alabama 11/18/72 Kentucky 9/13/75 SMU 9/21/74 Oklahoma State 10/14/72  IG YARDS (BY TECH)  vs. Pittsburgh 9/11/569 vs. William & Mary 10/12/85 vs. Akron 10/14/95 vs. William & Mary 10/29/83  IG YARDS (BY OPPONENT)  Alabama 10/27/73 Maryland 12/2/50 SMU 9/29/73 Alabama 11/18/72 Houston 11/13/71  IG TOUCHDOWNS (BY TECH)  vs. Akron 10/14/95 vs. VMI 11/24/66 Pittsburgh 9/11/93 on 11 occasions (most recent: vs. Virginia 11/28/09) on 14 occasions (most recent: vs. JMU 9/6/03)	1
777 777 774 73 73  RUSHIN 500 469 467 453 451  RUSHIN 748 577 500 461 457  RUSHIN 8 7 6 5	Kentucky	-
777 777 774 73 73  RUSHIN 500 469 467 453 451  RUSHIN 748 577 500 461 457  RUSHIN 8 7 6 5	Kentucky	-
777 777 774 73 73 <b>RUSHIN</b> 5000 469 467 453 451 <b>RUSHIN</b> 748 577 5000 461 457 <b>RUSHIN</b> 8 7 6 5 <b>RUSHIN</b> 9 8	Kentucky	-
777 777 74 73 73 <b>RUSHIN</b> 500 469 467 453 451 <b>RUSHIN</b> 748 577 500 461 457 <b>RUSHIN</b> 8 7 6 5 <b>RUSHIN</b> 9 8 6 6	Kentucky	-
777 777 774 73 73 <b>RUSHIN</b> 5000 469 467 453 451 <b>RUSHIN</b> 748 577 5000 461 457 <b>RUSHIN</b> 8 7 6 5 <b>RUSHIN</b> 9 8	Kentucky	1

	G ATTEMPTS (BY TECH)	0/20/00	RUSHI
54 53	vs. Georgia Techvs. Houston		25 24
52	vs. Florida State		23
51	vs. Cincinnati		23
50	vs. Oklahoma		23
49	vs. North Carolina		RUSHI
49	vs. South Carolina	11/11/72	26
SSIN	G ATTEMPTS (BY OPPONENT)	)	23
67	Clemson		23
58	East Carolina		22
57	Maryland		PASSI
57 56	Appalachian State Marshall		23
56	Appalachian State		22
56	Florida State		19
			18
34	G COMPLETIONS (BY TECH)	10/7/72	17
34 31	vs. Houstonvs. South Carolina		PASSIN
29	vs. UCF		22
28	vs. Southern Miss		21
27	vs. Georgia Tech	9/30/06	21
27	vs. Oklahoma	9/28/91	20
SSIN	G COMPLETIONS (BY OPPONI	ENT)	кіско
38	Clemson		245
36	Marshall		243
34	East Carolina		240 214
34	William & Mary		213
33 32	Boston College		211
32	Virginia	11/29/03	206
SSIN	G YARDS (BY TECH)		кіско
527	vs. Houston		226
504	vs. Syracuse		205
413 408	vs. South Carolinavs. Wake Forest		205
398	vs. California		203
380	vs. UCF		203
376	vs. Ohio University		PUNT
CCINI	C VARRE (RV ORRONENT)		164
498	G YARDS (BY OPPONENT)  Maryland	0/25/02	155
448	Boston College		154
442	Marshall		152
427	Pittsburgh	10/30/99	141 135
426	East Carolina		133
408	Florida State	-, ,	PUNT
403	Syracuse	11/9/02	187
SSIN	G TOUCHDOWNS (BY TECH)		171 155
5	vs. Syracuse		127
5	vs. Temple	10/16/93	122
4	on 11 occasions (most recent: vs. Appalachian St. 9/3	2/11\	
	(most recent. vs. Apparachian st. 9/	5/11)	INTER
SSIN	G TOUCHDOWNS (BY OPPON		6
6	Vanderbilt		6
5	Rutgers		5
5 4	Florida State on 10 occasions	11/11/6/	
7	(most recent: Stanford 1/3/11)		INTER
			7
	FIRST DOWNS (BY TECH)	- 4 4	5
36	vs. UCF		
35 34	vs. Wake Forestvs. Akron		INTER
31	vs. Pittsburgh		182
30	vs. Virginia		169
30	vs. Houston	10/7/72	152
30	vs. Pittsburgh	10/28/00	151
	FIRST DOWNS (BY OPPONEN	T)	148
TAI I			1
<b>34</b>			INTER
	William & Mary	10/16/71	INTER
34	William & Mary	10/16/71 10/31/92 9/13/75	

25	G FIRST DOWNS (BY TECH)	
	vs. South Carolina	
24	vs. N.C. State	
23	vs. Pittsburgh	
23	vs. Wake Forest	
23	vs. VMI	10/9/76
DIICHINA	G FIRST DOWNS (BY OPPON	ENT)
26	Alabama	
23		
	Alabama	
23 22	Wake Forest Kentucky	
22	Kentucky	9/13/75
PASSING	FIRST DOWNS (BY TECH)	
23	vs. UCF	8/31/03
22	vs. Houston	
19	vs. Wake Forest	
18	vs. South Carolina	
17	vs. Duke	
PASSING	FIRST DOWNS (BY OPPON	ENT)
22	East Carolina	9/12/92
21	Marshall	
21	Cincinnati	9/6/86
20	William & Mary	10/16/71
KICKOEI	F RETURN YARDAGE (BY TEC	~LI\
245	vs. South Carolina	
243	vs. Alabama	
240	vs. Alabama	
214	vs. Clemson	
213	vs. Alabama	
211	vs. NC State	
206	vs. Maryland	
	,	
	F RETURN YARDAGE (BY OP	•
226	North Carolina	
205	Florida State	
205	Houston	
203	VMI	
203	Richmond	10/20/56
PUNT RE	TURN YARDAGE (BY TECH)	
164	vs. Pittsburgh	10/22/94
155	vs. Syracuse	
154	vs. Richmond	
152	vs. West Virginia	
141	vs. Duke	
141		9/16/06
135	vs. William & Mary	
135	vs. William & Mary	9/22/07
135 PUNT RE	vs. William & Mary ETURN YARDAGE (BY OPPON	9/22/07 IENT)
135 <b>PUNT RE</b> 187	vs. William & Mary  ETURN YARDAGE (BY OPPON Maryland	9/22/07 NENT) 12/2/50
135 PUNT RE 187 171	vs. William & Mary  ETURN YARDAGE (BY OPPON Maryland Florida State	9/22/07 NENT) 12/2/50 11/16/74
135  PUNT RE 187 171 155	vs. William & Mary  ETURN YARDAGE (BY OPPON Maryland Florida State	9/22/07 NENT) 12/2/50 11/16/74 10/28/50
135  PUNT RE 187 171 155 127	vs. William & Mary	NENT) 12/2/50 11/16/74 10/28/50 11/4/78
135  PUNT RE 187 171 155	vs. William & Mary  ETURN YARDAGE (BY OPPON Maryland Florida State	NENT) 12/2/50 11/16/74 10/28/50 11/4/78
135  PUNT RE 187 171 155 127 122	vs. William & Mary	NENT) 12/2/50 11/16/74 10/28/50 11/4/78
135  PUNT RE 187 171 155 127 122	vs. William & Mary	NENT) NENT) 12/2/50 11/16/74 10/28/50 11/4/78 9/17/88
135  PUNT RE 187 171 155 127 122  INTERCE	vs. William & Mary	NENT) 12/2/50 11/16/74 10/28/50 11/4/78 9/17/88 11/21/98
135  PUNT RE 187 171 155 127 122  INTERCE	vs. William & Mary	WENT) 12/2/50 11/16/74 10/28/50 11/4/78 9/17/88 11/21/98 10/31/92
135  PUNT RE 187 171 155 127 122  INTERCE 6 6	vs. William & Mary	NENT) 9/22/07 NENT) 12/2/50 11/16/74 10/28/50 11/4/78 9/17/88 11/21/98 10/31/92 11/2/68
135  PUNT RE 187 171 155 127 122  INTERCE 6 6 6 6	vs. William & Mary	NENT) 9/22/07 NENT) 12/2/50 11/16/74 10/28/50 11/4/78 9/17/88 11/21/98 10/31/92 11/2/68
135 PUNT RE 187 171 155 127 122 INTERCE 6 6 6 5	vs. William & Mary  ETURN YARDAGE (BY OPPON Maryland Florida State	NENT) 9/22/07 NENT) 12/2/50 11/16/74 10/28/50 11/4/78 9/17/88 11/21/98 10/31/92 11/2/68
135 PUNT RE 187 171 155 127 122 INTERCE 6 6 6 5	vs. William & Mary	WENT) 12/2/50 11/16/74 10/28/50 11/4/78 9/17/88 11/21/98 10/31/92 11/2/68 /07)
135 PUNT RE 187 171 155 127 122 INTERCE 6 6 6 5	vs. William & Mary  ETURN YARDAGE (BY OPPON Maryland Florida State	WENT) 12/2/50 11/16/74 10/28/50 11/4/78 9/17/88 11/21/98 10/31/92 11/2/68 /07)
135 PUNT RE 187 171 155 127 122 INTERCE 6 6 6 5 INTERCE 7	vs. William & Mary	WENT) 12/2/50 11/16/74 10/28/50 11/4/78 9/17/88 11/21/98 10/31/92 11/2/68 /07)
135 PUNT RE 187 171 155 127 122 INTERCE 6 6 6 5 INTERCE 7 5	vs. William & Mary  ETURN YARDAGE (BY OPPON Maryland Florida State	9/22/07 <b>IENT)</b> 12/2/50 11/16/74 10/28/50 11/4/78 9/17/88 11/21/98 10/31/92 11/2/68 /07) 10/10/59
135 PUNT RE 187 171 155 127 122 INTERCE 6 6 6 5 INTERCE 7 5	vs. William & Mary	WENT) 12/2/50 11/16/74 10/28/50 11/4/78 9/17/88 11/21/98 10/31/92 11/2/68 /07) 10/10/59
135 PUNT RE 187 171 155 127 122 INTERCE 6 6 6 5 INTERCE 7 5 INTERCE 182	vs. William & Mary	9/22/07 <b>IENT)</b> 12/2/50 11/16/74 10/28/50 11/4/78 9/17/88 11/21/98 10/31/92 11/2/68 /07) 10/10/59 <b>BY TECH)</b> 11/12/83
135 PUNT RE 187 171 155 127 122 INTERCE 6 6 6 5 INTERCE 7 5 INTERCE 182 169	vs. William & Mary	WENT)  WENT)  WENT)  WENT)  WENT  WE
135 PUNT RE 187 171 155 127 122 INTERCE 6 6 6 5 INTERCE 7 5 INTERCE 182 169 152	vs. William & Mary  ETURN YARDAGE (BY OPPON Maryland Florida State	NENT) 9/22/07 NENT) 12/2/50 11/16/74 10/28/50 11/4/78 11/21/98 10/31/92 11/2/68 /07) 10/10/59 BY TECH) 11/12/83 11/21/98 11/21/98 12/7/02
135 PUNT RE 187 171 155 127 122 INTERCE 6 6 6 5 INTERCE 7 5 INTERCE 182 169 152 151	vs. William & Mary  ETURN YARDAGE (BY OPPON Maryland Florida State	9/22/07  IENT) 12/2/50 11/16/74 10/28/50 11/4/78 9/17/88 11/21/98 10/31/92 11/2/68 //07) 10/10/59  BY TECH) 11/12/83 11/21/98 12/7/02 9/23/67
135 PUNT RE 187 171 155 127 122 INTERCE 6 6 6 5 INTERCE 7 5 INTERCE 182 169 152 151 148	vs. William & Mary  ETURN YARDAGE (BY OPPON Maryland Florida State	9/22/07  IENT) 12/2/50 11/16/74 10/28/50 11/4/78 9/17/88 11/21/98 10/31/92 11/2/68 //07) 10/10/59  BY TECH) 11/12/83 11/21/98 12/7/02 9/23/67
135 PUNT RE 187 171 155 127 122 INTERCE 6 6 6 5 INTERCE 7 5 INTERCE 182 169 152 151 148 INTERCE	vs. William & Mary  ETURN YARDAGE (BY OPPON Maryland Florida State	9/22/07  IENT) 12/2/50 11/16/74 10/28/50 11/4/78 9/17/88 11/21/98 10/31/92 11/2/68 //07) 10/10/59  BY TECH) 11/12/83 11/21/98 12/7/02 9/23/67
135 PUNT RE 187 171 155 127 122 INTERCE 6 6 6 5 INTERCE 7 5 INTERCE 182 169 152 151 148 INTERCE (BY OPP	vs. William & Mary  ETURN YARDAGE (BY OPPON Maryland Florida State	WENT)  WENT)  WENT)  WENT)  WENT  WE
135 PUNT RE 187 171 155 127 122 INTERCE 6 6 6 5 INTERCE 7 5 INTERCE 182 169 152 151 148 INTERCE (BY OPP 132	vs. William & Mary  ETURN YARDAGE (BY OPPON Maryland Florida State	9/22/07  IENT) 12/2/50 11/16/74 10/28/50 11/4/78 9/17/88 11/21/98 10/31/92 11/2/68 /07) 10/10/59  BY TECH) 11/12/83 11/21/98 11/21/98 11/13/54
135 PUNT RE 187 171 155 127 122 INTERCE 6 6 6 5 5 INTERCE 182 169 152 151 148 INTERCE (BY OPP 132 128	vs. William & Mary	Jene 1. 1/12/98 Jene 1. 1/16/74 Jene 1. 1/16/7
135 PUNT RE 187 171 155 127 122 INTERCE 6 6 6 5 5 INTERCE 7 5  INTERCE 182 169 152 151 148 INTERCE (BY OPP 132 128 108	vs. William & Mary  ETURN YARDAGE (BY OPPON Maryland Florida State	9/22/07  IENT) 12/2/50 11/16/74 10/28/50 11/4/78 11/4/78 11/21/98 10/31/92 11/2/68 /07) 10/10/59  BY TECH) 11/12/83 11/21/98 11/21/98 11/21/98 11/13/54 11/13/54
135 PUNT RE 187 171 155 127 122 INTERCE 6 6 6 5 5 INTERCE 182 169 152 151 148 INTERCE (BY OPP 132 128	vs. William & Mary	Jent 1/21/98 Jent 11/12/98 Jent 11/13/54 Jen

## SEASON RECORDS

TOT	AL OFFENCE			13	tb Shyrone Stith, 1999	30	in 2010	DACC	DECEDIONS	
Individu	AL OFFENSE	Team		11	tb Terry Smoot, 1969	28	in 1993	Individu	RECEPTIONS	
3500	qb Logan Thomas, 2012		in 2011	11	qb Bruce Arians, 1974	27	in 1983		se Jarrett Boykin	2011
3482	qb Logan Thomas, 2012		in 2011	11	tb Dwayne Thomas, 1993	27	in 1996	60	fl Danny Coale	
3402	gb Tyrod Taylor, 2010		in 2003	11	tb Cedric Humes, 2005			55	se Ernest Wilford	
3170	gb Don Strock, 1972		in 2003	11	tb Darren Evans, 2008			53	se Jarrett Boykin	
2775	gb Bryan Randall, 2004		in 2002	11	tb Darren Evans, 2010			51	se Ernest Wilford	
2773	gb Marcus Vick, 2005		in 1999	11	qb Logan Thomas, 2011			51	se Marcus Davis	
2681	gb Tyrod Taylor, 2009		in 2005					46	te Mike Burnop	
2641	gb Bryan Randall, 2002		in 2003	PASS	SING ATTEMPTS			46	se Josh Morgan	
2425	gb Michael Vick, 1999		in 1993	Individu	al	Team		43	wr Ricky Scales	
2404	gb Don Strock, 1971		in 2004	429	qb Logan Thomas, 2012	440	in 1972	43	wb Sidney Snell	
2404	gb Bryan Randall, 2003		in 2004	427	gb Don Strock, 1972	437	in 2012	43	wb Sidney Snell	
2276	gb Jim Druckenmiller, 1996			391	qb Logan Thomas, 2011	405	in 2011	43	se Corey Fuller	
2177	•		in 1996	356	gb Don Strock, 1971	379	in 2007	41	se Justin Harper	
21//	qb Maurice DeShazo, 1993	4367	111 1990	315	gb Tyrod Taylor, 2010	368	in 1971	40	se Jarrett Boykin	
TOT	AL PLAYS			306	gb Bryan Randall, 2004	343	in 2010	39	te Joe Jones	
Individu		T		302	gb Sean Glennon, 2006	329	in 1990	39	fl André Davis	
		Team	in 2011	296	gb Will Furrer, 1990	324	in 1988		fl Danny Coale	
603	qb Logan Thomas, 2012			296	qb Maurice DeShazo, 1994	322	in 2006	39	II Daility Coale	2010
544	qb Logan Thomas, 2011	944	in 2012	294	qb Jim Druckenmiller, 1995	319	in 2004	DEC	IVING YARDS	
480	qb Don Strock, 1972		in 2007	289	qb Marcus Vick, 2005	317	in 1994	1		
461	qb Tyrod Taylor, 2010		in 2008	279	qb Will Furrer, 1988		in 1991	Individu		1000
442	qb Bryan Randall, 2004		in 2002	257	qb Will Furrer, 1991	313	in 1995		fl André Davis	
436	qb Marcus Vick, 2005		in 2010	254	gb Grant Noel, 2001		in 2003	953	se Marcus Davis	
419	qb Bryan Randall, 2002	900	in 2005	250	qb Jim Druckenmiller, 1996	505	2005	925	se Ernest Wilford	
413	qb Don Strock, 1971		in 2004		42 J 2. descee., 1550			904	fl Danny Coale	
379	qb Maurice DeShazo, 1994	857	in 1972	PASS	SING COMPLETIO	NS		886	se Ernest Wilford	
365	qb Sean Glennon, 2006			Individu		Team		847	se Jarrett Boykin	
355	qb Jim Druckenmiller, 1995	838	in 1974	234	gb Logan Thomas, 2011	243	in 2011	835	se Jarrett Boykin	
349	qb Tyrod Taylor, 2009			228	qb Don Strock, 1972	233	in 1972	826	wr Ricky Scales	
BUICI	UNIC ATTEMPTS			220	qb Logan Thomas, 2012	233 224	in 2012	815	se Corey Fuller	
	HING ATTEMPTS			195	qb Don Strock, 1971	219	in 2012	772	wr Ricky Scales	
Individu		Team		188	qb Tyrod Taylor, 2010	202	in 1971	761	se Jarrett Boykin	
325	tb Cyrus Lawrence, 1981		in 1975	177	qb Marcus Vick, 2005	202	in 2010	732	fl Danny Coale	
293	tb Ryan Williams, 2009		in 1976	177	•	192	in 1990	706	wb Sidney Snell	
290	tb David Wilson, 2011	704	in 1974		qb Will Furrer, 1990		in 2003	705	wr Donnie Reel	
287	tb Darren Evans, 2008	659	in 2002	170 170	qb Bryan Randall, 2004	181 181	in 2005	703	se Antonio Freeman	
281	tb Kevin Jones, 2003			164	qb Sean Glennon, 2006			674	wr Ricky Scales	1974
271	tb Cyrus Lawrence, 1980		in 2008		qb Maurice DeShazo, 1994		in 1991	DE 61	TO CONTRACT OF THE CONTRACT OF	
267	tb Branden Ore, 2007	621	in 1956	158	qb Bryan Randall, 2002	180			EIVING TDS	
257	tb Lee Suggs, 2002	615	in 1983	151	qb Jim Druckenmiller, 1995	179	in 2004	Individu		
246	tb Terry Smoot, 1969	599	in 1978	150	qb Bryan Randall, 2003			9	se Antonio Freeman	1993
241	tb Branden Ore, 2006	599	in 2005	DAC	SING YARDS			9	fl André Davis	
237	tb Ken Oxendine, 1997	597	in 1969			_		8	wb Sidney Snell	1980
226	tb Shyrone Stith, 1999	597	in 1969	Individu		Team		8	se Ricky Hall	1998
		590	in 2011	3243	qb Don Strock, 1972		in 1972	7	wr Ricky Scales	1972
DHIC	HING YARDS			3013	qb Logan Thomas, 2011			7	wr Ricky Scales	1973
		_		2976	qb Logan Thomas, 2012		in 2012	7	wb Sidney Snell	1979
Individu		Team	. 4075	2743	qb Tyrod Taylor, 2010			7	se Mike Giacolone	1981
	tb David Wilson, 2011		in 1975	2577	qb Don Strock, 1971		in 2007	7	se Bo Campbell	1991
1655	tb Ryan Williams, 2009	3069	in 1983	2393	qb Marcus Vick, 2005	2695	in 1971	7	fl André Davis	2001
1647	tb Kevin Jones, 2003			2311	qb Tyrod Taylor, 2009	2502	in 2003	7	se Ernest Wilford	2002
1403	tb Cyrus Lawrence, 1981		in 2000	2264	qb Bryan Randall, 2004	2473	in 2005	6	nine times, incl. Corey Fuller	2012
1325	tb Lee Suggs, 2002		in 2002	2191	qb Sean Glennon, 2006	2435	in 2004		-	
1265	tb Darren Evans, 2008		in 1974	2134	qb Bryan Randall, 2002	2391	in 2009	TOTA	L TOUCHDOWNS	
1221	tb Cyrus Lawrence, 1980	2835	in 1956	2122	qb Will Furrer, 1990	2373	in 1990	Individu		Team
1207	tb Lee Suggs, 2000		in 1999	2110	qb Maurice DeShazo, 1994	2363	in 2006	1	tb Lee Suggs, 2000	61 in 2000
1137	tb Branden Ore, 2006		in 2010	2103	qb Jim Druckenmiller, 1995	2229	in 2002	22	tb Lee Suggs, 2002	61 in 2003
1130	rb Dwayne Thomas, 1993	2757	in 1976					22	tb Ryan Williams, 2009	59 in 2010
1119	rb Roscoe Coles, 1976	2721	in 2003	PASS	SING TOUCHDOW	'NS		21	tb Kevin Jones, 2003	57 in 1999
1119	tb Shyrone Stith, 1999	2706	in 2009	Individu	al	Team		17	tb Branden Ore, 2006	56 in 2002
1045	rb Roscoe Coles, 1975	2616	in 2011	24	qb Tyrod Taylor, 2010	24	in 1993	14	tb Tommy Francisco, 1966	55 in 1993
1036	rb Phil Rogers, 1973	2600	in 1978	22	qb Maurice DeShazo, 1993	24	in 2004	13	rb James Barber, 1972	55 in 2005
1029	tb Maurice Williams, 1986			21	gb Brian Randall, 2004	24	in 2010	13	tb Ken Oxendine, 1996	51 in 2009
				19	qb Will Furrer, 1990		in 2011	13	tb Shyrone Stith, 1999	48 in 2004
RUSI	HING TOUCHDOW	/NS		19	qb Logan Thomas, 2011	20	in 1990	12	tb Terry Smoot, 1969	48 in 2007
Individu	ıal	Tear	m	18	qb Logan Thomas, 2012		in 1972	12	tb Dwayne Thomas, 1993	48 in 2011
27	tb Lee Suggs, 2000	46	in 2000	17	qb Jim Druckenmiller, 1996	18	in 2005	1	fl André Davis, 1999	70 111 2011
22	tb Lee Suggs, 2002	35	in 1999	17	qb Marcus Vick, 2005	18	in 2012	12	II AIIGIC Davis, 1333	
21	tb Kevin Jones, 2003	35	in 2002	16	qb Don Strock, 1972		in 1996	TOT	L POINTS	
21	tb Ryan Williams, 2009	33	in 1974	16	gb Grant Noel, 2001	17	in 2003	1		Toom
16	tb Branden Ore, 2006	33	in 2003	15	gb Will Furrer, 1991		in 2007	Individu		Team
13	tb Tommy Francisco, 1966	33	in 2009	15	qb Bryan Randall, 2003	1,	2007	168	tb Lee Suggs, 2000	474 in 2010
13	tb James Barber, 1972	32	in 1956	14	qb Jim Druckenmiller, 1995			144	tb Lee Suggs, 2002	460 in 2003
13	tb Ken Oxendine, 1996	30	in 2005	14	que sim Di descinimer, 1999			132	tb Ryan Williams, 2009	455 in 1999
	,							126	tb Kevin Jones, 2003	443 in 2000

116	pk Chris Hazley, 2010	440	in 2005
108	pk Brandon Pace, 2005	429	in 2002
108	pk Jud Dunlevy, 2007	414	in 2009
108	pk Matt Waldron, 2009	402	in 2007
107	pk Shayne Graham, 1999	400	in 1993
106	pk Brandon Pace, 2004	400	in 2004
103	pk Shayne Graham, 1998	391	in 2011
102	tb Branden Ore, 2006	359	in 2001
101	pk Dustin Keys, 2008	349	in 1996

### **PUNTS**

dividual		Tea	m
88	Gene Fisher, 1967	89	in 2007
88	Brent Bowden, 2007	88	in 1967
82	Jack Simcsak, 1968	82	in 1968
79	Bill Renner, 1982	81	in 2012
79	A.J. Hughes, 2012	80	in 1982
77	Chris Baucia, 1989	79	in 1970
69	Brent Bowden, 2008	79	in 1989
68	Gene Fisher, 1966	74	in 1988
68	George Roberts, 1976	72	in 2008
66	Jack Williams, 1952	71	in 1950
66	Jack Simcsak, 1969		
66	Chris Baucia, 1990		

### **PUNTING AVERAGE**

Individu	al	Team			
45.1	Jimmy Kibble, 1997	43.8	in 2009		
44.0	Brian Saunders, 2010	43.3	in 2010		
43.8	Brent Bowden, 2009	43.2	in 2005		
43.2	Nic Schmitt, 2005	42.3	in 2007		
42.5	Brent Bowden, 2007	42.3	in 1979		
42.3	Dave Smigelsky, 1979	42.1	in 1994		
42.2	Nic Schmitt, 2006	42.0	in 1997		
42.1	George Roberts, 1977	41.9	in 1984		
42.1	Robbie Colley, 1994	41.6	in 2006		
41.9	David Cox, 1984	41.5	in 1976		
41.5	George Roberts, 1976	41.4	in 1977		
41.5	Jimmy Kibble, 1998	41.2	in 1969		
41.4	Andy Hromyak, 1972	40.8	in 1998		
41.2	Jack Simcsak, 1969	40.7	in 1952		
41.0	Dave Smigelsky, 1978	40.4	in 1978		
41.0	David Cox, 1983	40.3	in 1983		

### **PUNT RETURNS**

า 1982
า 1998
n 2004
n 2005
n 1969
า 1983
า 1980
า 1994
n 1996
n 1970
n 1 n 1

### **PUNT RETURN YARDAGE**

•						
ndivi	dual	Tea	Team			
51	0 Ricky Hall, 1999	711	in 2000			
48	7 DeAngelo Hall, 2003	659	in 2007			
46	7 Antonio Freeman, 1994	589	in 1994			
45	5 Eddie Royal, 2007	572	in 1998			
42	0 Frank Loria, 1967	572	in 2002			
43	7 André Davis, 2001	560	in 2001			
39	6 André Davis, 2000	558	in 1952			
37	6 Angelo Harrison, 1998	554	in 1967			
37	5 Billy Anderson, 1952	537	in 1957			
35	2 DeAngelo Hall, 2002	537	in 2003			
34	8 Jayron Hosley, 2009	518	in 1999			
33	5 Billy Myers, 1984	451	in 1956			
30	4 Eddie Royal, 2006	446	in 1958			

### **KICKOFF RETURNS**

ndividual			Tea	Team		
	33	Billy Hardee, 1973	67	in 1950		
	25	Rich Matijevich, 1970	64	in 1973		
	25	Marcus Mickel, 1989	50	in 1988		
	24	Kenny Lewis, 1977	50	in 2010		
	23	Larry Fallen, 1978	48	in 1971		
	23	Richard Johnson, 2002	47	in 2011		
	22	Bob Thomas, 1982	46	in 1974		
	22	Jon Jeffries, 1987	46	in 2008		
	22	André Kendrick, 2000	45	in 1977		
	22	Dyrell Roberts, 2008	45	in 2007		
	22	David Wilson, 2010	45	in 2012		
	22	David Wilson, 2011				

### KICKOFF RETURN YARDAGE

ln	dividu	al	Team	
	758	Billy Hardee, 1973	1431	in 1973
	595	Demitri Knowles, 2012	1136	in 2010
	584	David Wilson, 2010	1082	in 2012
	574	Dyrell Roberts, 2009	1075	in 1950
	561	Jon Jeffries, 1987	994	in 2009
	549	Mike Imoh, 2003	962	in 1971
	546	Marcus Mickel, 1989	947	in 2008
	545	Dyrell Roberts, 2008	941	in 2011
	540	Kenny Lewis, 1977	909	in 1987
	526	Larry Fallen, 1978	872	in 1988
	501	Rich Matijevich, 1970	866	in 1977

### **INTERCEPTIONS**

Individual			Team	
9	hb Ron Davidson, 1967	27	in 1967	
9	cb Jayron Hosley, 2010	25	in 1968	
7	lb Mike Widger, 1968	24	in 2002	
7	cb Billy Hardee, 1975	23	in 1954	
7	cb Gene Bunn, 1976	23	in 1998	
7	fs Ashley Lee, 1984	23	in 2000	
7	cb Tyronne Drakeford, 1992	23	in 2010	
6	s Lenny Smith, 1968	22	in 1984	
6	cb Gene Bunn, 1977	22	in 2007	
6	fs Willie Pile, 2000	21	in 1983	
6	cb Victor Harris, 2008	20	in 1963	
6	cb Stephan Virgil, 2008	20	in 2008	
6	cb Rashad Carmichael, 2009			

### INTERCEPTION YARDAGE

ndi	vidu	al	Team	
2	210	hb Johnny Watkins, 1960	594	in 1954
2	203	lb Mike Widger, 1968	475	in 1998
1	182	fs Ashley Lee, 1983	423	in 1968
1	171	fs Willie Pile, 2002	409	in 2002
1	166	cb Eric Green, 2003	404	in 2003
1	155	fs Ashley Lee, 1984	397	in 1967
1	149	hb Ron Davidson, 1967	365	in 2004
1	142	cb Victor Harris, 2008	364	in 2010
1	121	cb Tyronne Drakeford, 1992	355	in 1983
1	119	hb Dickie Beard, 1954	350	in 1984
1	119	rov Davon Morgan, 2010	335	in 2008
			325	in 1960

### MISCELLANEOUS RECORDS

Overall record: \*697-440-46 (119 seasons)

Overall winning seasons: 83 Overall losing seasons: 27 Overall .500 seasons: 9

Most wins in a season: 11 in 1999, 2000,

2005, 2007, 2010 & 2011 Most losses in a season: 10 in 1950

Most consecutive wins: 13 (Sept. 23, 1995 vs. Miami through Sept. 21, 1996 vs. Rutgers ... Ended by Syracuse, Sept. 28, 1996)

Most consecutive losses: 10 (Sept. 30, 1950 vs. Quantico through Dec. 2, 1950 vs. Maryland ... Ended against Marshall, Sept. 15, 1951)

Most wins at home in a season: 7 in 1996 & 2006

Most losses at home in a season: 4 in 1992 Most consecutive wins at home: 23 (Nov. 7, 1914 vs. Marshall through Oct. 9, 1920 vs.

Emory & Henry ... Ended by Maryland, Oct. 23, 1920)

Most consecutive losses at home: 9 (Sept. 25,

1948 vs. George Washington through Oct. 27, 1951 vs. N.C. State ... Ended against Richmond, Nov. 17, 1951) Most wins on the road in a season: 7 in 1963 & 1995 (includes neutral sites)

Most consecutive wins on the road: 9 (Sept.

30, 1995 vs. Pittsburgh through Sept. 14, 1996 vs. Boston College ... Ended by

14, 1996 vs. Boston College ... Ended by Syracuse, Sept. 28, 1996)

Most losses on the road in a season: 7 in 1950 (includes neutral sites)

Most consecutive losses on the road: 9 (Sept. 19, 1987 vs. Virginia through Sept. 24, 1988 vs. Syracuse ... Ended against Cincinnati, Oct. 15, 1988)

**Undefeated seasons:** 2; 1918 (7-0) & 1954 (8-0-1)

Winless seasons: 3; 1893 (0-2), 1948 (0-8-1) & 1950 (0-10)

Undefeated seasons at home: 55
Winless seasons at home: 6

Undefeated seasons on the road: 4; 1901, 1918, 1954 & 1995 (includes neutral sites)

Winless seasons on the road: 7 (includes neutral sites)

Most consecutive winning seasons: 20 (1993 through present)

Most consecutive losing seasons: 8 (1945 through 1952)

Overall record in season openers: 83-35-1 Overall record in season openers at home: 63-13-0

Most consecutive opening-game wins: 40 (1903 through 1942)

Most consecutive opening-game losses: 8 (1968 through 1975)

Most consecutive games scoring: 230 (Sept. 23, 1996 vs. Miami ... still ongoing at start of the 2013 season)

Most shutouts in a season: 7 in 1905 & 1906 Most consecutive shutouts: 7 (Nov. 7, 1903 vs. UNC through Oct. 22, 1904 vs. William & Mary ... Ended by UNC, Oct. 29, 1904)

**Most shutouts by opponents in a season:** 5 in five different seasons

### Most consecutive shutouts by opponents:

5 (Sept. 25, 1948 vs. George Washington through Oct. 23, 1948 vs. Duke ... Ended against Army, Oct. 30, 1948)

Most ties in a season: 3; 1924, 1933 & 1946 Most consecutive ties: 2; five different times

\*Temple forfeited a win to Tech during the 1986 season because of an ineligible player. (This win is not recognized by the NCAA.)

hokiesports.com

## LONGEST PLAYS SINCE 1954

### **PUNT RETURNS**

Yds.	Player	Opponent	Date
95	Frank Loria	Miami	11/4/67
94	Kyshoen Jarrett	Pittsburgh	9/15/12
87	André Davis	East Carolina	9/7/00
84	Justin Harper	Kansas	1/3/08
82	Bob Schweickert	VMI	11/28/63
82	Eddie Royal	Clemson	10/6/07
80	Frank Loria	Geo. Washington	9/24/66
80	Frank Loria	Florida State	10/29/66
80	Antonio Freeman	Pittsburgh	10/22/94
80	Jayron Hosley	Central Michigan	10/9/10
77n	Billy Hardee	Virginia	10/19/74
76	André Davis	West Virginia	10/12/00

### **KICKOFF RETURNS**

Yds.	Player	Opponent	Date
100	Larry Fallen	Clemson	10/7/78
100	Victor Harris	Clemson	10/6/07
99	Tommy Walker	VMI	11/28/63
99	Eddie Hunter	South Carolina	10/11/86
98	Dyrell Roberts	Alabama	9/5/09

93	Demitri Knowles		
93	Tommy Francisco	VMI	11/25/65
95	Dickie Longerbeam	Richmond	9/25/65
96	Billy Hardee	South Carolina	10/6/73
96	Terry Strock	Virginia	10/21/61

### INTEDCEDTION DETLIDNS

114	IERCEPTIO	1 KEI UKI	13
Yds.	Player	Opponent	Date
100	s Keion Carpenter	.Miami	11/16/96
98	lb Jamel Smith	.Rutgers	11/21/98
96	fs Willie Pile	.Miami	12/7/02
95	s Kirk Alexander	.Cincinnati	10/19/91
94	s Ashley Lee	.Vanderbilt	11/12/83
90	Ib Randy Cockrell	.Navy	10/3/87
88n	hb Johnny Watkins	.William & Mary	10/15/60
88	fs Ashley Lee	.Vanderbilt	11/12/83
87	Ib Clarence Culpepper.	.William & Mary	9/23/67
85	lb Mike Johnson	.Appalachian St	10/23/82
85	rov Pierson Prioleau	.Boston College	10/8/98

### **FIELD GOALS**

Yds.	Player	Opponent	Date	
61	c Wayne Latimer	.Florida State	.10/11/75	
59	c Dave Strock	.So. Mississippi	11/4/72	
56	s Paul Engle	.Virginia	.10/15/77	
55	c Jack Simcsak	.Kentucky	.10/11/69	
55	c Dave Strock	.So. Mississippi	11/4/72	
53	s Shayne Graham	.Clemson	9/12/98	
55	c Wayne Latimer	.Virginia	.10/20/73	
53	c Dave Strock	.Oklahoma State	.10/14/72	
52	s Shayne Graham	.Pittsburgh	.10/30/99	
52	s Jud Dunlevy	.UNC	9/29/07	
52	s Chris Hazley	.UNC	.11/13/10	
51	c Wayne Latimer	.Houston	.10/12/73	
c: conventional-style s: soccer-style				

### **PUNTS**

Player	Opponent	Date
Gene Fisher	at West Virginia	10/28/67
Jimmy Kibble	at Pittsburgh	11/22/97
Michael Branthover	at Duke	10/29/11
Bill Renner	Appalachian State	10/24/81
Jack Simcsak	at Richmond	10/4/69
	Jimmy Kibble Michael Branthover Bill Renner	Player Opponent Gene Fisher

### **RUNNING PLAYS**

Yds.		Player	Opponent	Date
96	qb	Bob Schweickert	Wake Forest	11/10/62
89	rb	Roscoe Coles	Auburn	10/4/75
88	fb	Ken Edwards	Florida State	11/2/68
87	tb	Kevin Jones	Temple	11/10/01
86	tb	J.C. Coleman	Duke	10/13/12
84	tb	Ryan Williams	Miami	11/20/10
82	hb	Phil Rogers	VMI	11/15/75
82	qb	Michael Vick	Boston College	9/30/00
81	qb	Al Clark	Rutgers	8/30/97
80	tb	Kevin Jones	Pittsburgh	11/8/03
77	qb	Warren Price	William & Mary	9/16/61
77n	tb	Tommy Francisco	Wake Forest	9/18/65
77	qb	David Lamie	William & Mary	10/8/77
76	fb	George Constantinides	Richmond	10/21/67
76	fb	Jarrett Ferguson	Syracuse	11/14/98
75	qb	Michael Vick	Temple	11/20/99
75	qb	Bryan Randall	Syracuse	10/11/03

### PASS PLAYS

Yds.		Players (Opponent)	Date
91	qb	Steve Casey to wb Sidney Snell (VMI)	11/17/79
88	qb	Erik Chapman to se Donald Wayne Snell (UR)	11/8/86
87	qb	Bryan Randall to se Ernest Wilford (Syracuse)	11/9/02
87n	qb	Bryan Randall to te Keith Willis (Syracuse)	11/9/02
85n	qb	Jim Druckenmiller to fl Bryan Still (Pittsburgh)	9/30/95
85	qb	Logan Thomas to se Marcus Davis (Pittsburgh)	9/15/12
83	qb	Treg Koel to se Antonio Freeman (West Va.)	9/26/92
81n	qb	Tyrod Taylor to fl Danny Coale (Nebraska)	9/19/09
80	hb	Phil Rogers to wr Ricky Scales (Virginia)	10/20/73
80	qb	Jim Druckenmiller to fl Bryan Still (Boston College)	9/7/95
80	qb	Al Clark to fl Marcus Gildersleeve (Rutgers)	8/30/97
80	qb	Bryan Randall to Eddie Royal (Georgia Tech)	10/28/04
80	qb	Bryan Randall to Josh Morgan (Auburn)	1/3/05
80	qb	Ju-Ju Clayton to se Marcus Davis (Boston College)	10/10/09
78	qb	Don Strock to se Jimmy Quinn (Ohio)	10/23/71
78	qb	Will Furrer to tb Vaughn Hebron (West Va.)	10/6/90
75	qb	Bryan Randall to se Ernest Wilford (Syracuse)	11/9/02
n: non-sc	oring pl	ays	

### THE LAST TIME ...

### A PUNT WAS RETURNED FOR A TOUCHDOWN:

Kyshoen Jarrett vs. Pittsburgh, at Pittsburgh, Pa., 94 yards Sept. 15, 2012 Rich Gunnell of Boston College, at Boston, Mass., 65 yards Opp Oct. 18, 2008

### A KICKOFF WAS RETURNED FOR A TOUCHDOWN:

VT Oct. 6. 2012 Demitri Knowles vs. North Carolina, at Chapel Hill, N.C., 93 yards Sean Tapley of North Carolina, at Chapel Hill, N.C., 94 yards Oct. 6, 2012

### A PASS INTERCEPTION WAS RETURNED FOR A TOUCHDOWN:

VT Dec. 4, 2010 Jeron Gouveia-Winslow vs. Florida State, at Charlotte, N.C., 24 vards Opp. Oct. 20, 2012 Jonathan Meeks of Clemson, at Clemson, S.C., 74 yards

### A PUNT WAS BLOCKED:

Sept. 8, 2012 Tony Gregory vs. Austin Peay, at Blacksburg, Va. Nov. 1. 2012 Gabriel Terry of Miami, at Miami Gardens, Fla. Onn

### A PUNT WAS BLOCKED FOR A TOUCHDOWN:

Sept. 3, 2011 Tony Gregory blocked an Appalachian State punt and Kyle Fuller recovered for a TD,

Aug. 30, 2008 T.J. Lee of ECU blocked a punt and returned it for a TD, at Charlotte, N.C. Opp.

### A SAFETY WAS RECORDED:

Nov. 8, 2012 Florida State runner tackled in end zone, at Blacksburg, Va. Opp.

Dec. 6, 2008 Tech punter intentionally ran out of end zone vs. Boston College, at Tampa, Fla.

### A FUMBLE WAS RECOVERED FOR A TOUCHDOWN:

VT Oct 16 1999 Tee Butler vs. Syracuse, at Blacksburg, Va.

Opp. Dec. 28, 2012 Khaseem Greene of Rutgers, at Orlando, Fla.

### A FUMBLE OR INTERCEPTED FUMBLE WAS RETURNED FOR A TOUCHDOWN:

Dec. 6, 2008 Orion Martin vs. Boston College, at Tampa, Fla., returned fumble 17 yards Brent Urban of Virginia, at Blacksburg, Va., returned fumble 16 yards Nov. 24, 2012 Onn

### TEAMMATES RUSHED FOR 100 YARDS IN SAME GAME:

Oct. 2, 2010 Darren Evans (160) and Tyrod Taylor (121) vs. NC State, at Raleigh, N.C. VT Opp. Oct. 1, 1994 Malcolm Thomas (185) and Kirby Dar Dar (108) of Syracuse, at Syracuse, N.Y.

### A QB SURPASSED THE CENTURY MARK IN RUSHING AND PASSING IN ONE GAME:

Logan Thomas (124 rushing; 199 passing) vs. Miami, at Miami Gardens, Fla. V/T Nov. 1, 2012 Nov. 28, 2009 Jameel Sewell (104 yds. rushing; 120 yds. passing) of Virginia, at Charlottesville, Va. Opp.

### **OPPONENTS'** LONGEST PLAYS

Longest run from scrimmage: 97 yards, rb Larry Key of Florida State, Nov. 20, 1976, at Tallahassee

Longest pass completion: 97 yards, qb Tim Hasselbeck to wr Dedrick Dewalt of Boston College, Nov. 26, 1999, at Blacksburg

Longest kickoff return: 100 yards, Leon Bright of Florida State, Nov. 16, 1974, at Tallahassee and Jim Stewart of Tulsa, Nov. 6, 1976, at Blacksburg

Longest punt return: 89 yards, Tommy Warner of Tulane, Sept. 20, 1957, at New Orleans

Longest interception return: 99 yards, Marcus Mauney of West Virginia, Nov. 23, 1974, at Blacksburg

Longest field goal: 56 yards, Ken Stadlin of Virginia, Sept. 29, 1984, at Blacksburg

Longest punt: 78 yards, Mark Fazzolari of West Virginia, Nov. 6, 1999, at Morgantown, W.Va

## VARSITY LETTERMEN (1932-2012)

Α	
Abbott, Brooks	2012
Abraham, Jack	1969, 1970, 1971
Adams, Jake	1961, 1962, 1963
Adams, Jim	1946, 1947
Adams, Paul	1972, 1974, 1975, 1976
Adibi, Nathaniel	2000, 2001, 2002, 2003
Adibi, Xavier	2004, 2005, 2006, 2007
Agee, Peery	1983, 1984
Agemy, Jamel	1984, 1985, 1986, 1987
	1968
Albright, Kyle	1961, 1962, 1963
	1977, 1978
Alexander, Kirk	1989, 1990, 1991, 1992
Allen, Bob	1952
Allen, Bobby	1979, 1980, 1981
Allen, Jesse	2004, 2005, 2006
Ambers, Andy	1984, 1985, 1986
Amos, Mike	1988
Anders, Cliff	1997, 1998, 1999
	1952, 1953, 1954
	2002, 2003, 2004, 2005
	1980
Anderson, Van	1939, 1940, 1941
Andreadis, Chris	1996
Arbaugh, Mike	1973, 1974, 1976
Arians, Bruce	1972, 1973, 1974
Arkema, Matt	2012
	2011
	1990, 1991, 1992
	1973
	2012
	1942
	1983, 1984, 1985
	1998, 1999, 2000, 2001
, ,	, ., .,,

Austin, Larry	1998,	1999,	2000,	2001
В				
Baaqee, Mikal	2001,	2002,	2003,	2004
Babb, Billy			.1962,	1963
Babione, Dale		1975,	1976,	1977
Baggett, Mason				2006
Bailey, Corbin			.1956,	1957
Bailey, Darryl		1962,	1963,	1964
Bailey, Dave		1968,	1969,	1970
Bailey, Jeff	1977,	1978,	1979,	1980
Bailey, Leslie	1986,	1987,	1988,	1989
Bailey, Ricky				.1983
Ballance, Jeff		1984,	1985,	1986
Ballard, Frank		1945,	1946,	1947
Banks, Antonio	1993,	1994,	1995,	1996
Banks, Jim				1976
Banks, Mac				
Barber, J.B		.1971,	1972,	1973
Barbour, Billy		1942.	1946.	1947
Barefoot, Ken				
Barefoot, Ken (Jr.)				
Barfield, Tyler				
Barile, Ray				
Barnes, Mitcheal				
Barnette, Clyde				
Barns, Clinton				
Baron, Jim				
Barry, Chris				
Barton, Bill				
Bartrug, Ed				
Basham, Bernard				
Bass, Trenton				
Battle, Kwamaine				
Baucia, Chris			,	
Baylor, Brad				
Beamer, Frank			,	
Beamer, Shane				
Beard, Dickie				
Beard, Ralph				
Bearekman, Larry				
Beasley, Chad				
Beasley, Ray				
Beasley, Tom				
Becton, Desmar				
		_555,	,	_505

Becton, Nick	
Behl, Dennis	
Beiro, Riley Belcher, A.H	,
Belcher, Gippy	
Belcher, J.R	
Bell, John	
Benedict, Brent	
Bennett, Bill	
Bennett, Kevin	
Berish, Jason	1995, 1996
Bertovich, Tony	1971
Beyer, Jeff	
Bianchin, Mike	
Bigelow, Jud	
Bird, Cory1997	
Birtsch, Greg1974	
Blackburn, Preston 1985	
Blackmon, Tony1985	
Blandford, Mason	
Blankenship, Bo	
Blankenship, Charlie	
Blankenship, Herb	
Bledsoe, Brent	1973, 1974
Bloomer, Joe	1962, 1964
Blueford, Morris	
Blunt, Larry 1973	
Boatwright, William1988	
Bobbitte, Gerald	
Bocko, Steve	
Boitnott, Tim Bolton, Jeff	
Bond, Bob	, ,
Bonner, Detrick	
Booker, Barry	
Boone, Greg2006	
Booth, Don	
Booth, Jack	
Borden, Karl	.1987, 1988, 1990
Borden, Mike	1979, 1980
Bosiack, Tim	
Boswell, I.W.	
Botnick, Benny	
Bowden, Brent	
Bowe, Nigel Bowen, Rich	
Bowles, Floyd (Jr.)	
Bowling, Andy	
Bowling, Herb	
Bowman, Andrew	
Bowser, Franklin	
Boyce, Xavier	2009, 2010
Boykin, Jarrett2008	, 2009, 2010, 2011
Boyle, Dean	1950, 1951
Bradley, Carl1996	
Bradley, Frank	
Bradley, Henry1974	
Bradley, Nate	
Bradshaw, Bill Brammer, Mike	
Branch, Tyrone	
Branthover, Michael	
Breen, Gene	
Breheny, Chris	
Bria, Sammy	
Briggs, Wayne	2000, 2001
Brilliant, Ricky	
Brinkley, Ed	
Briscoe, Mark	
Britts, Bill	
Brooks, Greg1982	
Brooks, Jaymes2008	
Brown, Cornell1993 Brown, Duane2004	
Brown, Frank1952	
Brown, Geoff1932	
Brown, Glenn	
	1972
Brown, Ken1991	
Brown, Ken	, 1992, 1993, 1994

Brown, Ralph1987, 1988, 1990
Brown, Robert
Brown, Roger1986, 1987, 1988, 1989
Brown, Todd
Brown, Wiley2010, 2011
Brown, Wilson1935, 1936
Browne, Wally1979, 1980, 1981, 1982
Brownell, Jud1967, 1968
Bruce, Donnie1964, 1965, 1966
Bruce, George1987
Bruce, Maynard1946, 1947
Bryant, Phil1988, 1989, 1990, 1991
Bryant, Tommy1951
Bryson, Jimmy1989, 1990
Buchanan, G.S1939
Buckland, Jason1998
Buie, Chris2000, 2002
Bulheller, Eddie1964, 1965, 1966
Bunn, Gene1976, 1977, 1978
Burchette, Noland 2003, 2004, 2005, 2006
Burke, John1990, 1991, 1992, 1993
Burke, Leo1952, 1953, 1954, 1955
Burks, Jim1956, 1957, 1958
Burleigh, Bryan1982, 1983, 1984
Burleson, Hayes1954, 1955
Burnell, Keith2000, 2001
Burnett, Chris2006
Burnette. Gene
Burnop, Mike1970, 1971, 1972
Burns, Tommy
Burns, Vinnie2001, 2002, 2003, 2004
Bush, Rickey1974
Buskirk, Blair
Butler, Reggie2003, 2004, 2005
Butler, Tee
Byrd, Ken
Byrd, Melendez1989, 1990, 1991, 1992
Byrn, Willie2012
Dyrri, writine2012

С	
	1962, 1963
,	1975
,	1962. 1963
,	1937, 1938
	1979, 1980, 1981
	1954
	1989, 1990, 1991, 1992
	1988, 1989, 1990, 1991
	1998
	1950
	2005
	1980, 1981
"	1975, 1976
	2003
	1974, 1975, 1976
	2007, 2008, 2009, 2010
	1955, 1956, 1957
	1970, 1971, 1972
Carpenter, Buck	1934, 1935
Carpenter, Keion	1995, 1996, 1997, 1998
Carroll, Collin	2008, 2009, 2010, 2011
	2004, 2005
Carter, Derek	1981, 1982, 1983, 1984
Carter, Derek	1997, 1998, 1999, 2000
Carter, Eddie	1967, 1968
Cartwright, Matt	1970
Cartwright, Pete	1962
Cary, Phil	1962, 1963
Casey, Al	1932, 1933
	1975
Casey, Steve	1978, 1979, 1980, 1981
Casto, Ron	1948, 1949, 1950
Chambers, Coy	1946, 1947, 1949
Chamblee, Al	1987, 1988, 1989, 1990
Chancellor, Kam	2006, 2007, 2008, 2009
	1986, 1987
,	1997, 1998, 1999
	1992, 1994
	1941, 1942
Cheeseman, Jahre	2007



Chung, Eugene	1000 1000 1000 1001
Church, Joe	
Churchill, Bob	
Clapp, Mike	
Clark, Al	
Clark, Daniel	1942
Clark, Gerald	1939, 1940, 1941
Clarke, Jake	1980, 1981, 1982, 1983
Clayton, Ju-Ju	
Clifton, Chris	
Clowney, David	2002, 2003, 2004, 2005
Coale, Danny	
Cobb, Freddie	
Cobb, Lamar	
Cockrell, Randy	
Cogan, Dennis	
Colas, Cols	2000, 2001, 2002, 2003
Cole, Michael	2012
Coleman, Hank	1992, 1993, 1994, 1995
Coleman, J.C	2012
Coleman, Jim	
Coleman, Rainer	
Coles, D.J	
Coles, Roscoe	19/4, 19/5, 19/6, 19//
Colley, Robbie	
Collins, J.R	
Collis, Chris	
Collum, Pete	1947, 1948, 1949
Colobro, Nick	1970, 1971, 1972
Comer, Glen	1977
Conaty, Billy	1993, 1994, 1995, 1996
Conlin, Jon	
Connor, Bobby	
Constantinides, George	
Conway, Travis	
Cook, Rusty	
Cooke, Donnie	
Cooke, Jack	
Cooper, Chad	
Cooper, Ron	
Cooper, Tom	1974, 1975, 1976
Copeland, Otis	1982, 1983
Copenhaver, Jim	1933, 1934
Cosh, Chris	
Cothran, Bo	
Courtney, Chris	
Cowan, Howard	
COWall, HOWard	4000 4004 4002 4002
Cowne, John	1980, 1981, 1982, 1983
Cox, David	
Cox, Joe	1962
Cox, Mark	
Cox, Mike	
Cox, Rod	1969, 1970
Covner, Doug	
Crabtree, Bob	
Cramer, Bryson	
Cranwell, Billy	105/ 1055 1057
Cranwell, Dilly	

## **VARSITY LETTERMEN**



Tyronne Drakeford

Cranwell, Dickie	1963, 1964
Crawford, James	1996
Crawford, Michael	.2000, 2001, 2002, 2003
Creasey, Skip	1973, 1974
Creekmore, Larry	1967, 1968, 1969
Creger, Doug	1952, 1953
	1935, 1936, 1937
Crigger, Dee	1967, 1968, 1969
	1992
Cruickshank, Bobby	1954, 1955, 1956
Cruise, Scott	1983, 1984, 1985
Cuba, Chuck	1954, 1955
Culicerto, Phil	1982
Cullen, Nick	.1987, 1988, 1989, 1990
Culpepper, Clarence	1965, 1966, 1967
Cupp, Danny	1966, 1968
Cure, Allen	1974, 1975
Cyrus, Chris	1997, 1998, 1999

D				
Dabbs, Bobby				
Dahl, Jeff		1979,	1980, 1983	L
Dale, Carroll	.1956,	1957,	1958, 1959	Э
Daley, Bill		1954,	1955, 1956	ŝ
Dalzell, Tom			1954, 1956	ŝ
Daniels, Greg	.1988,	1989,	1990, 1993	L
Daniels, Mike	.2001,	2002,	2003, 2004	1
Daniels, Sam			1992	2
Daniels, Vince			1984	1
Darnell, W.T			193	7
Davidson, Ron		1966,	1967, 1968	3
Davie, Jim	.1983,	1984,	1985, 1986	õ
Davis, André	.1998,	1999,	2000, 200	l
Davis, Anthony	.1999,	2000,	2001, 2002	2
Davis, Don		1990,	1991, 1992	2
Davis, Ernie	.1986,	1987,	1988, 1989	Э
Davis, George			1949	ð
Davis, Jim	.2000,	2001,	2002, 2004	1
Davis, Junior				
Davis, Marcus	.2009,	2010,	2011, 2012	2
Davis, Paul			1979, 1980	)
Davis, Robert			1990	)
Davis, Ron		1973,	1974, 1975	5
Davis, Rondal		1974,	1975, 1976	ŝ
Davis, William			1941, 1942	2
Davison, Bloice		1958,	1959, 1963	l
Dawson, Scott			1966, 196	7
Dawyot, Pete		1967,	1968, 1969	ð
Dean, Johnny	. 1951,	1952,	1953, 1954	1
DeChristopher, Blake	.2008,	2009,	2010, 2013	l
Dedo, Damon		1965,	1966, 1967	7
DeHart, David		1975,	1976, 1977	7
DelRicco, George	.1992,	1993,	1994, 1995	5
DelViscio, Nick		1968,	1969, 1970	)
DeMarr, Buddy			1970, 197	L
DeMasi, Steve				
DeMuro, Phil		1937,	1938, 1939	)
Denardo, Bruce			1970	)

Denardo, Pat		1947, 194
DePoy, James	1990	), 1991, 199
DeShazo, Dick		1946, 194
DeShazo, Maurice	1992	2, 1993, 199
Develli, Jared	. 2004, 2005	s, 2006, 200°
Devlin, W.H		1937, 193
Dew, Nick		201
Dick, Kevin	1973	3, 1974, 197
Dickerson, Herman		
Dillard, Brandon		2007, 200
DiNapoli, Gennaro	. 1994, 1995	, 1996, 199 <sup>°</sup>
DiNardo, Derek		2011, 201
Divers, Don	1954	, 1955, 195
Dobbins, John	1970	), 1971, 197
Dodge, Ben		1934, 193
Dodson, Dennis	1971	, 1972, 197
Dodson, George		197
Dolphin, Dave		
Donahue, Mike		
Donnelly, Sean	1985	5, 1986, 198 <sup>°</sup>
Dotson, William		1990, 199
Doty, Jeff		
Dove, Mitch		1986, 198
Dovel, Scott		
Doxey, Lloyd		
Dozier, Vernon		1993, 199
Drager, Chris	.2008, 2009	, 2010, 201
Drakeford, Tyronne	. 1990, 1991	, 1992, 199
Drew, Greg		1986, 198
Drinkard, John		
Druckenmiller, Jim		
Dudley, Tim		198
Dunlevy, Jud		200
Dunn, Jon	.2001, 2002	2, 2003, 200
Dunn, Randall		2011, 201
Dutton, Hubert		
Dyer, Daniel		
•		
_		

Eadie, Josh	2010
Eakin, Lowell	1980
Easlick, Doug	2001, 2002, 2003
Eastman, Frank	
Ebert, Dave	1954, 1955, 1956
Eddy, Danny	1987, 1988, 1989
Edison, Pedro	
Edmond, Tyron	1995, 1996, 1997, 1998
Edmonds, Brian	1993, 1994, 1995, 1996
Edmonds, Johnnie	1980
Edwards, Billy	1963, 1964, 1965
Edwards, Danny	1995
Edwards, Ken	1967, 1968, 1969
Edwards, Lacy	1962, 1963, 1964
Edwards, Randall	1961
Edwards, Tariq	2010, 2011
Edwards, Tommy	
Ellenbogen, Bill	1971, 1972
Ellis, Chris	2004, 2005, 2006, 2007
Ellison, M.L	1938, 1939
Ellison, Shelly	1996, 1997
Ellsworth, Steve	1983, 1984, 1985, 1986
Engelberger, John	1996, 1997, 1998, 1999
England, Ray	1955, 1956, 1957
Engle, Paul	1976, 1977, 1978
English, Red	1932, 1933
Evans, Darren	2008, 2010
Evans, George	1979, 1980, 1981, 1982
Everett, David	1985, 1986, 1987
Exum, Antone	2010, 2011, 2012

F	
Fallen, Larry	1977, 1978
Farmer, Dave	1965, 1966
Farmer, John	1961
Farr, Jim	1958, 1959, 1960
Farris, Caleb	2012
Faulkner, Mike	. 1975, 1976, 1978, 1979
Felber, Matt	2001
Ferebee, Rashad	2005
Ferguson, Jarrett	.1998, 1999, 2000, 2001

Ferguson, Lorenzo			.1997,	1998
Ferrell, William		.1992,	1993,	1994
Finnegan, Matt				
Fisher, Bud		.1948,	1949,	1950
Fisher, Gene				
Fittro, Louis				
Fitts, Ray				
Fitzgerald, John				
Fitzgerald, Kelly				
Fitzgerald, Mickey				
FitzHugh, John				
Fixx, Jimmy				
Fleenor, Glen				
Flowers, Brandon				
Flowers, William				
Foltz, Joe				
Foran, Jay				
Forbes, Charles				
Ford, Gillett				
Forrest, Chris				
Forrest, Jamie				
Foster, Moses		.1974,	1975,	1976
Foussekis, George		.1965,	1966,	1967
Fox, Bill				.1977
Fox, Rich	.1986,	1987,	1988,	1989
Francisco, Tommy				
Frank, Ron				
Franklin, Milton				
Frazee, Barry				
Frederick, Eustace			,	
Freeman, Antonio				
Freund, Scott				
Friday, Steven				
Frontain, Ken				
Frulla, Bob				
Fry, Hannon				
Fry, Keener				
Frye, Brandon				
Frye, Desmond				
Fuerst, Gary				
Fuller, Austin				
Fuller, Corey				
Fuller, Kyle				
Fuller, Nelson		.1941,	1942,	1946
Fuller, Vincent	.2001,	2002,	2003,	2004
Furrer, Will				
G				

G			
Gaines, Jerry			.1971
Gallagher, Jack	.1941,	1942,	1946
Galloway, Steve	.1972,	1973,	1975
Gambone, John	.1978,	1979,	1980
Garber, Barry	.1972,	1973,	1974
Garcia, Sal	.1964,	1965,	1966
Garland, Roger		.1990,	1991
Gates, Chester			
Gaugler, Jim		.1936,	1938
Gayle, James	.2010,	2011,	2012
Gentry, Bo			.2011
George, George			
German, Bob			
Giacolone, Mike1979			
Gibson, Jacob	.2001,	2002,	2003
Gibson, Keith1973	, 1974,	1975,	1976
Gibson, Laurence			
Gibson, Lyndell			
Gilchrist, Jeremy			
Gildersleeve, Marcus	.1996,	1997,	1998
Gillespie, Dave			
Gilley, Richard	.1948,	1949,	1950
Glatthorn, Bruce			
Glennon, Sean2004	, 2006,	2007,	2008
Glick, Chris			.1994
Goff, Lance			2004
Good, Rodney		.1986,	1987
Goode, Dick			.1961
Goodman, Richard		.1948,	1949
Goodwin, John			.1976
Gordon, Corey2004,	2005,	2006,	2007
Gordon, Leon1981,	, 1982,	1983,	1984

Gore, Brandon	.2003,	2004,	2005,	2006
Gorham, Billy			2006,	2007
Gosney, H.W			.1938,	1939
Gouveia-Winslow, Jero	n	.2010,	2011,	2012
Gowin, Will			.1987,	1988
Graham, Richard		.2007,	2008,	2009
Graham, Shayne				
Granby, John	.1987,	1988,	1989,	1991
Grantham, Todd	. 1985,	1986,	1987,	1988
Grantz, Shon				1989
Graves, John	.2007,	2008,	2009,	2010
Graves, Preston			.1939,	1940
Gray, Keith				
Gray, Torrian	. 1993,	1994,	1995,	1996
Grayson, Shawn			1990,	1992
Green, Dave		.1961,	1962,	1963
Green, Eric	.2000,	2001,	2003,	2004
Green, Jerry		.1967,	1968,	1969
Green, Larry				
Green, Newt		.1961,	1962,	1963
Greenwood, Todd				
Gregory, Bob				1962
Gregory, Tony		.2010,	2011,	2012
Gresh, Trey			.2011,	2012
Griffin, James			.2003,	2004
Griffith, Bob				
Grimm, Chad				
Grimm, Cody	.2006,	2007,	2008,	2009
Grinus, Bill				
Grizzard, Harold		.1951,	1952,	1953
Groom, Tommy		.1964,	1965,	1966
Grove, Jake		.2000,	2002,	2003
Grube, Chad			.1989,	1990
Gwaltney, Dwayne		.1984,	1985,	1986

Н				
Hackbirth, David			.1989,	1990
Hagood, Jay	. 1993,	1994,	1995,	1996
Hair, Tally				1994
Hairston, Kerwin			.1996,	1997
Hale, Steve	. 1985,	1986,	1987,	1988
Hall, Bus				1932
Hall, DeAngelo				
Hall, George		1968,	1969,	1970
Hall, John		1954,	1955,	1956
Hall, Ricky				1979
Hall, Ricky			1998,	1999
Hall, Tom				
Hall, Vince				
Halstead, David			1972,	1973
Hamilton, J.L				
Hamilton, Justin				
Hamlette, Isaiah				
Hamlin, Jared				
Handy, Ken				
Hanly, Les				
Hansrote, Larry				
Hardee, Billy (III)				
Hardee, Billy (Jr.)				
Haren, Jim				
Hargrove, Frank		1331,	1949	1950
Hargrove, James				
Harley, Kris				
Harman, Rick				
Harper, Justin				
Harris, Alan				
Harris, Bob				
Harris, Victor				
Harris, Walt				
Harrison, Angelo				
Hartman, Tom				
Hartzog, Jeff				
Harvey, Waddey				
Hash, Ryan				
Hawkes, Michael				
Hawkins, Cullen				
Hawkins, Ron				
Hawkins, Scott				
Hawkins, Tommy				
Hayes, Eric				
ilayes, Elic			. 1304,	1202

	(	5	
	7	2	
	1	2	

Havnes, Jeff	1965, 1966, 1967
	2010
Hazzard, Noland	1982, 1983, 1984, 1985
	1973, 1974, 1975, 1976
	1989, 1990, 1991, 1992
	1954, 1956
	1945, 1948
	1972, 1973
	1975, 1976, 1977 1967, 1968, 1969
	1986, 1987, 1988
	1938, 1939, 1940, 1941
	1991, 1992, 1993, 1994
	1971, 1972, 1973
	1935, 1936, 1937
Henry, Pat	1958, 1959
Herb, Charlie	1950, 1952, 1953
	1987, 1988, 1990, 1990
	1954, 1955, 1957
	1973
	1945, 1946, 1947
	1964
	1962, 1963
	1999
	2004, 2005, 2006
	2008, 2009, 2010, 2011
	1976, 1977, 1978, 1979
	1981, 1982
	1980
Hill, Scott	1986, 1987, 1988, 1989
Hilman, J.B	1951
Hines, Charlie	1959, 1960, 1961
	1979, 1980, 1981, 1982
	1932
	1950
	1942
	1990, 1991, 1992
	1950
,	1942, 1946
Holbrook, Gerald	1960, 1961
Holbrook, Gerald Holbrook, Wynston	1960, 1961 1962
Holbrook, Gerald Holbrook, Wynston Holland, Brandon	1960, 1961
Holbrook, Gerald Holbrook, Wynston Holland, Brandon Holland, Jeff	1960, 1961 1962 2007
Holbrook, Gerald Holbrook, Wynston Holland, Brandon Holland, Jeff Holloway, Stephan	1960, 1961 1962 2007 1993, 1994, 1995
Holbrook, Gerald Holbrook, Wynston Holland, Brandon Holloway, Stephan Holmes, Jermaine Holmes, Michael	
Holbrook, Gerald Holbrook, Wynston Holland, Bfrandon Hollond, Jeff Holloway, Stephan Holmes, Jermaine Holmes, Michael Holsclaw, Billy	
Holbrook, Gerald Holbrook, Wynston Holland, Brandon Holland, Jeff Holloway, Stephan Holmes, Jermaine Holmes, Michael Holsclaw, Billy Holsclaw, Duncan	
Holbrook, Gerald Holbrook, Wynston Holland, Brandon Holland, Jeff Holloway, Stephan Holmes, Jermaine Holmes, Michael Holsclaw, Billy Holsclaw, Duncan Holsclaw, Duncan	
Holbrook, Gerald Holbrook, Wynston Holland, Brandon Holloway, Stephan Holloway, Stephan Holmes, Jermaine Holmes, Michael Holsclaw, Billy Holsclaw, Duncan Holsclaw, Duncan Holsclaw, Duncan	
Holbrook, Gerald Holbrook, Wynston Holland, Brandon Holloway, Stephan Holloway, Stephan Holmes, Jermaine Holsclaw, Billy Holsclaw, Duncan Holsclaw, Duncan Holsinger, Ron Holt, Chris	
Holbrook, Gerald Holbrook, Wynston Holland, Brandon Holland, Jeff Holloway, Stephan Holmes, Jermaine Holmes, Michael Holsclaw, Billy Holsclaw, Duncan Holsclaw, Duncan Holsinger, Ron Holt, Chris	
Holbrook, Gerald Holbrook, Wynston Holland, Brandon Holland, Jeff Holloway, Stephan Holmes, Jermaine Holsclaw, Billy Holsclaw, Duncan Holsclaw, Duncan Holsclaw, Duncan Holsclaw, Cory Holt, Cory Holt, Cory Holway, Dickie	
Holbrook, Gerald Holbrook, Wynston Holland, Bfrandon Holland, Jeff Holloway, Stephan Holmes, Jermaine Holsclaw, Billy Holsclaw, Duncan Holsclaw, Duncan Holsclaw, Cuncan Holsclaw, Duncan Holsclaw, Duncan Holt, Chris Holt, Cory Holway, Dickie Hopkins, Antoine	
Holbrook, Gerald Holbrook, Wynston Holland, Brandon Holland, Jeff Holloway, Stephan Holmes, Jermaine Holsclaw, Billy Holsclaw, Duncan Holsclaw, Duncan Holsclaw, Cuncan Holst, Chris Holt, Cory Holtway, Dickie Hopkins, Antoine Hopkins, Archie	
Holbrook, Gerald Holbrook, Wynston Holland, Brandon Hollowy, Stephan Hollowy, Stephan Holmes, Jermaine Holsclaw, Billy Holsclaw, Duncan Holsclaw, Duncan Holsclaw, Duncan Holt, Chris Holt, Cory Holway, Dickie Hopkins, Antoine Hopkins, Archie Hopkins, Derrick	
Holbrook, Gerald Holbrook, Wynston Holland, Brandon Holland, Jeff Holloway, Stephan Holmes, Jermaine Holmes, Michael Holsclaw, Billy Holsclaw, Duncan Holsclaw, Duncan Holsclaw, Duncan Holsclaw, Duncan Holt, Chris Holt, Cory Holway, Dickie Hopkins, Antoine Hopkins, Archie Hopkins, Derrick Hopkins, Oren	
Holbrook, Gerald Holbrook, Wynston Holland, Brandon Holland, Jeff Holloway, Stephan Holmes, Jermaine Holsclaw, Billy Holsclaw, Duncan Holt, Cory Holt, Cory Howay, Dickie Hopkins, Antoine Hopkins, Archie Hopkins, Oernick Hopkins, Oern Hopper, James Hoproszko, Pete	
Holbrook, Gerald Holbrook, Wynston Holland, Brandon Holland, Jeff Holloway, Stephan Holmes, Jermaine Holmes, Michael Holsclaw, Billy Holsclaw, Duncan Holsclaw, Duncan Holsinger, Ron Holt, Cory Holt, Cory Holtway, Dickie Hopkins, Antoine Hopkins, Archie Hopkins, Operick	
Holbrook, Gerald Holbrook, Wynston Holland, Brandon Holland, Jeff Holloway, Stephan Holmes, Jermaine Holmes, Michael Holsclaw, Billy Holsclaw, Duncan Holsclaw, Duncan Holsclaw, Duncan Holt, Cory Holt, Cory Holtway, Dickie Hopkins, Antoine Hopkins, Archie Hopkins, Archie Hopkins, Oren Hopkins, Oren Hopper, James Horoszko, Pete Hosley, Jayron Hosp, Bob	
Holbrook, Gerald Holbrook, Wynston Holland, Brandon Holland, Jeff Holloway, Stephan Holmes, Jermaine Holmes, Michael Holsclaw, Billy Holsclaw, Duncan Holsclaw, Duncan Holsclaw, Duncan Holt, Chris Holt, Cory Holway, Dickie Hopkins, Antoine Hopkins, Archie Hopkins, Derrick Hopkins, Oren Hopper, James Horszko, Pete Hosey, Jayron Hosp, Bob	
Holbrook, Gerald Holbrook, Wynston Holland, Brandon Holland, Jeff Holloway, Stephan Holmes, Jermaine Holmes, Michael Holsclaw, Duncan Holsclaw, Duncan Holsclaw, Duncan Holsclaw, Duncan Holsinger, Ron Holt, Cory Holt, Cory Holway, Dickie Hopkins, Antoine Hopkins, Archie Hopkins, Derrick Hopkins, Oren Hopper, James Horoszko, Pete Hospe, Jayron Hosp, Bob House, Bill	
Holbrook, Gerald Holbrook, Wynston Holland, Brandon Holland, Jeff Holloway, Stephan Holmes, Michael Holsclaw, Billy Holsclaw, Duncan Holsclaw, Duncan Holsclaw, Duncan Holsclaw, Duncan Holsinger, Ron Holt, Cory Holt, Cory Holway, Dickie Hopkins, Artoine Hopkins, Archie Hopkins, Oren Hopkins, Oren Hopper, James Horoszko, Pete Hosley, Jayron Hosg, Bob Houff, Tony House, Bill Houseright, Bill 1973	
Holbrook, Gerald Holbrook, Wynston Holland, Brandon Holland, Jeff Holloway, Stephan Holmes, Jermaine Holmes, Michael Holsclaw, Billy Holsclaw, Duncan Holsclaw, Duncan Holsinger, Ron Holt, Chris. Holt, Cory Holway, Dickie Hopkins, Artoine Hopkins, Artoine Hopkins, Archie Hopkins, Oren Hopper, James Hopsey, Jayron Hosp, Bob Houseright, Bill1973 Houseright, Bill1973	
Holbrook, Gerald Holbrook, Wynston Holland, Brandcon Holland, Jeff Holloway, Stephan Holmes, Jermaine Holmes, Michael Holsclaw, Billy Holsclaw, Duncan Holsclaw, Duncan Holsclaw, Duncan Holsclaw, Duncan Holt, Cory Holt, Cory Holt, Cory Holtway, Dickie Hopkins, Archie Hopkins, Archie Hopkins, Oren Hopkins, Oren Hopper, James Horoszko, Pete Hosley, Jayron Hosp, Bob Houseright, Bill1973 Houseright, Bill1973 Houseright, Bill1973	
Holbrook, Gerald Holbrook, Wynston Holland, Brandon Holland, Jeff Holloway, Stephan Holmes, Jermaine Holmes, Michael Holsclaw, Billy Holsclaw, Duncan Holsclaw, Duncan Holsclaw, Duncan Holt, Cory Holway, Dickie Hopkins, Antoine Hopkins, Artoine Hopkins, Archie Hopkins, Oren Hopper, James Horszko, Pete Hosley, Jayron Hosp, Bob Houseright, Bill1973 Houseright, Bill (Jr.) Houseright, Jake	
Holbrook, Gerald Holbrook, Wynston Holland, Brandon Holland, Jeff Holloway, Stephan Holmes, Jermaine Holmes, Jermaine Holsclaw, Duncan Hopkins, Antoine Hopkins, Archie Hopkins, Archie Hopkins, Derrick Hopkins, Oren Hopper, James Horszko, Pete Hospe, Jayron Hosp, Bob Houseright, Bill Houseright, Bill Houseright, Jake Houseright, Jake Houseright, Jake Houseright, Jake	
Holbrook, Gerald Holbrook, Wynston Holland, Brandon Holland, Jeff Holloway, Stephan Holmes, Jermaine Holmes, Jermaine Holsclaw, Billy Holsclaw, Duncan Holsclaw, Duncan Holsinger, Ron Holt, Cory Holt, Cory Holway, Dickie Hopkins, Antoine Hopkins, Archie Hopkins, Oren Hopper, James Horoszko, Pete Hosley, Jayron Hosp, Bob Houseright, Bill 1973 Houseright, Bill (Ir) Houseright, Jake Houseright, Jake Houseright, Jonas Howard, Harry Howell, Terrence	
Holbrook, Gerald Holbrook, Wynston Holland, Brandon Holland, Jeff Holloway, Stephan Holmes, Jermaine Holmes, Michael Holsclaw, Billy Holsclaw, Duncan Holsclaw, Duncan Holsinger, Ron Holt, Cory Holt, Cory Holtway, Dickie Hopkins, Artoine Hopkins, Artoine Hopkins, Orerick Hopkins, Orerick Hopkins, Oren Hopper, James Horoszko, Pete Hosey, Jayron Hose, Bill Houseright, Bill1973 Houseright, Bill1973 Houseright, Jake Houseright, Janas Houseright, Jonas Howard, Harry Howell, Terrence Hromyak, Andy	
Holbrook, Gerald Holbrook, Wynston Holland, Brandcon Holland, Jeff Holloway, Stephan Holmes, Jermaine Holmes, Michael Holsclaw, Billy Holsclaw, Duncan Holsclaw, Duncan Holsclaw, Duncan Holt, Chris Holt, Cory Holway, Dickie Hopkins, Archie Hopkins, Archie Hopkins, Archie Hopkins, Oren Hopper, James Hopsey, Jayron Hosp, Bob Houseright, Jony Houseright, Bill1973 Houseright, Jonas Houseright, Jonas Houseright, Jonas Howard, Harry Howell, Terrence Hromyak, Andy Houson, Rankin	
Holbrook, Gerald Holbrook, Wynston Holland, Brandon Holland, Jeff Holloway, Stephan Holmes, Jermaine Holmes, Michael Holsclaw, Billy Holsclaw, Duncan Holsclaw, Duncan Holsclaw, Duncan Holsclaw, Duncan Holt, Cory Holway, Dickie Hopkins, Antoine Hopkins, Archie Hopkins, Archie Hopkins, Oren Hopper, James Horoszko, Pete Hospe, Jayron Hosp, Bill Houseright, Bill Houseright, Bill Houseright, Jake Houseright, Jake Houseright, Jonas Howard, Harry Howell, Terrence Hromyak, Andy Hudson, Rankin Hudson, Robby Hudson, Robby Huff, Dick	
Holbrook, Gerald	

Hunt, Steven	1996, 1997, 1998, 1999
Hunter, Ben	1959
Hunter, Eddie	1983, 1984, 1985, 1986
Hurd, Caleb	1996, 1997, 1998, 1999
Hurd, Scott	1975, 1976
Hvozdovic, Mike	1962, 1963, 1964
Hyman, Josh	2004, 2005, 2006, 2007

1	
lardo, Leno	1982
mmel, Hank	1968
moh, Mike	2003, 2004, 2005
nge, Jerry	1973, 1974, 1975
ngles, Bud	1935, 1936
rby, Korey	1994, 1995, 1996, 1997
ttner, Jack	1946, 1947, 1948, 1949
vanac, John	1969, 1970

	_	_		_
J				
Jackson, Pete				
Jackson, Robby		1983,	1984, 1	.985
Jackson, T.J			2000, 2	2001
Jackson, Waverly	1993,	1994,	1995, 1	.996
Jacobsen, Steve		1977,	1980, 1	.981
Jamerson, Bill			1954, 1	.955
Jamerson, Phil			1	.980
James, Bill		1940,	1941, 1	942
Jamison, Randy		1982,	1985, 1	986
Jarrett, Kyshoen			2011, 2	012
Jefferson, Kenny			2008, 2	2009
Jeffries, Jon				
Jennings, Bryan				
Joe, Tony				
Johns, Eddie				
Johnson, Emmett				
Johnson, Erick				
Johnson, Jake				
Johnson, James			,	
Johnson, Loren				
Johnson, Mark				
Johnson, Mike				
Johnson, Richard				
Johnson, Robert			,	
Johnson, Stacy				
Johnson, Steve				
Johnson, Stud				
Johnson, Ted				
Johnson, Vincent				
Jones, Brad				
Jones, Calvert				
Jones, Dave				
Jones, Earnie				
Jones, Grover				
Jones, Jerry				
Jones, Jock				
Jones, Joe				
Jones, Kevin				
Jones, Lynn				
Jones, Scott				
Jones, Victor				
Joseph, Bernard				
Journell, Cody				
Joyce, Eddie			,	
Judy, Ben				
Juuy, Bell		1940,	1941, 1	.542

K	
Kadela, Dave	1998, 1999, 2000
Kapp, Anthony	1995
Karlsen, Bob	1970, 1971, 1972
Kassem, Shakeep	1950
Kautz, J.R	1945
Keatley, Chip	1976, 1977, 1978
Keeffe, Kevin	1984, 1985, 1986, 1987
Keeton, Bunky	1950
Keiffer, Ed	1981, 1982, 1983
Keister, Ken	2000, 2001, 2002
Kelly, Dickie	1963, 1964
Kendrick, André	1997, 1998, 1999, 2000
Kenley, Mike	1977, 1978
Kennedy, Tony	1989, 1990, 1991, 1992
Kennedy, W.P	1935
Kerfoot, Billy	1952, 1953, 1954

Kern, Dick	1939,	, 1940, 1941
Kernan, Charlie	1948,	, 1949, 1950
Keyes, Howard		1972
Keys, Dustin		2008
Keys, Greg	1981,	, 1983, 1984
Kezmarsky, Greg		2005
Kibble, Jimmy	. 1996, 1997,	, 1998, 1999
Kidd, Randolph		1987
Kilpatrick, Baird		1988
Kincaid, Al	1967,	, 1968, 1969
King, Billy		
King, Brad		
King, Chad		,
King, E.S		
King, Eric		
King, Jeff	.2002, 2003,	2004, 2005
King, Julian		
King, Scott		
Kinzer, Chris	. 1985, 1986,	, 1987, 1988
Kinzer, John		
Kitts, Jimmy (Jr.)		.1947, 1949
Knight, DeWayne	. 1990, 1991,	, 1992, 1993
Knowles, Demitri		2012
Knupp, Kent	1976,	, 1977, 1978
Kocicka, Mike		1997
Koel, Treg		.1992, 1993
Kosco, Joe		1950
Kovac, Mike	1978,	, 1979, 1980
Kraynak, Ed		1950
Krebs, Chris	. 1998, 1999,	, 2000, 2001
Kreiter, Vic	1962,	, 1963, 1964
Kritsky, Thor	1980,	, 1981, 1982
Kroehling, J.H		.1946, 1947
Kuhn, Richard		.1949, 1950
Kujawa, Anthony		1941
Kushner, Larry	1968,	, 1969, 1970
Kwiatkowski, Frank	1950,	, 1951, 1952

L		
Lagana, Lou		
Lallis, Jason2001, 2002, 2	003,	2004
Lambert, Ken		1974
Lambo, Anthony1997, 1998, 1		
Lamie, David1975, 1976, 1	977,	1978
Landrum, Ken1991, 1992, 1	993,	1994
Lanier, Andrew2009, 2	010,	2011
Larsen, Atle1	994,	1995
LaRue, Don1977, 1	978,	1979
Lassiter, Greg1989, 1990, 1		
Lathan, Kevin1	985,	1986
Latimer, Wayne1973, 1		
Latina, John1976, 1		
Laury, Dennis1979, 1	980,	1981
Law, Rick		
Lawler, Tim1948, 1		
Lawlor, Bob		
Lawrence, Cyrus1979, 1980, 1		
Lawrence, Paul		
Lawson, Bob1939, 1		
Lawson, Chip		
Lawson, Frank		
Lawson, Leland		
Layne, Aaron		
Leal, Mark2		
Ledbetter, Joe1		
Lee, Ashley1980, 1		
Leeson, Billy1982, 1		
Leeson, Nick2003, 2		
Lehr, Matt1998, 1		
Leland, Harry		
Lemmert, Bruce1		
Leonard, Carl1946, 1		
Lewis, Ed1		
Lewis, Jonathan2002, 2003, 2	004,	2005
Lewis, Kenny (Jr.)2006, 2		
Lewis, Kenny (Sr.)1977, 1		
Lewis, Kevin2000, 2002, 2		
Lewis, Lawrence 1992, 1993, 1		
Lindon, Ronnie		
Lindsey, K.T		
Linson, Billy		
Little, Allen1982, 1		
Lloyd, Stevie Ray		2004



ocke, Jim	1954, 1955
ongerbeam, Dickie	1965, 1967, 1968
oPresti, Mike	1988
oria, Frank	1965, 1966, 1967
owe, Zac	2006
owery, Curt	. 1973, 1974, 1975, 1976
ucas, Sean	1986, 1988, 1989
uckett, Zach	2007, 2009, 2010
uczak, Ki	1949, 1950, 1951
udd, Danny	1973
udlow, John	. 1979, 1980, 1981, 1982
ugar, Jimmy	1956, 1957
uongo, Len	1967, 1968
uraschi, Ron 1977,	1978, 1979, 1980, 1981
uttrell, Bob	. 1951, 1952, 1953, 1954

М		
Maccaroni, Warren	1960, 196	1
Maddy, Luther	2011, 201	2
Maguigan, Steve	1970, 1971, 197	2
Majcher, Stanley	194	5
Maksanty, Dick	197	1
Malleck, Ryan	2011, 201	2
Malone, Chris	1992, 1993, 1994, 199	5
Malone, Michael	2003, 2004	4
Mangum, Bob	195	7
Mann, Tim	1984	4
Manning, Brandon	2001, 2002, 2003, 2004	4
Manning, Donaldven	201	2
Marchant, Joe	1998, 200	0
Markogiannakis, Alex .	200	2
Marshall, Corey	2011, 201	2
Marshman, Nick	2005, 2006, 2007, 200	8
	197	
	1986, 1987, 1988, 198	
	2006, 2007, 2008, 200	
Martin, Charlie	1972, 1973, 197	4
	2010, 2011, 201	
	2002, 2003, 2004, 200	
	1992, 1993, 199	
	2005, 2006, 2007, 200	
Marvel, David	1980, 1981, 1982, 198	3
	1962, 196	
	1941, 1942, 194	
	1960, 196	
	193	
	1987, 1989	
	1969, 1970, 197	
	1967, 196	
	199	
	2001, 2002, 2003, 200	
	2000, 200	
	1986, 1987, 1988, 198	
	1971, 1972, 197	
	1973, 1974, 1975, 197	
	1941, 194	
	1990, 1991, 1992, 199	
, ,	1940, 1941, 194	
	195	
McCoy, Lynn	1973, 1974	4

## **VARSITY LETTERMEN**

VARSI	ı	I	
McCraw, Cordell			1947
McCray, Zack			.2011, 2012
McDaniel, Bruce		.1973,	1974, 1975
McDonald, Carl			
McDougald, Doug			
McGinley, Ray McGinnis, Bill			
McGlothlin, Dave			
McGrath, Danny			
McGreevy, Dylan			
McGuigan, Ron		1964,	1965, 1966
McIntire, J.A			
McKee, Tony			
McMahon, Damien			
McMillin, Bart		1077	1079 1070
Mead, Matt Meade, Todd	•••••	1090	1000 1001
Meehan, Kevin			
Mehr, Tom			
Mengulas, Gus			
Meriwether, Otey (Jr.)			
Messamore, Claude			
Methfessel, Bucky			
Meyer, Dave			
Mickel, Marcus			
Midget, Anthony			
Mihalas, Nick Mikulski, Tim			
Mikus, Tom			
Miles, Shaine			
Miley, Rick			
Miller, Al			.1937, 1938
Miller, Andrew		2010,	2011, 2012
Miller, Andy			
Miller, Barry			
Miller, James			
Miller, Milt			
Mills, Ray Minichan, John			
	• • • • • • • • • • • • • • • • • • • •		1900
		2004	2005 2006
Minor, Roland Mitchem. Steve			
Mitchem, Steve Mitchess, Gary	. 1985,	1986,	1987, 1988
Mitchem, Steve	.1985,	1986,	1987, 1988 1952
Mitchem, Steve Mitchess, Gary Mollerup, Jon Mollo, Richard	.1985,	1986, 	1987, 1988 1952 .2001, 2002 1966, 1967
Mitchem, Steve	. 1985,	1986, .1964, .1998,	1987, 1988 1952 .2001, 2002 1966, 1967 1999, 2001
Mitchem, Steve	.1985,	1986, 1964, 1998,	1987, 1988 1952 .2001, 2002 1966, 1967 1999, 2001 2003
Mitchem, Steve	.1985,	1986, 1964, 1998,	1987, 1988 1952 .2001, 2002 1966, 1967 1999, 2001 2003 2004, 2005
Mitchem, Steve Mitchess, Gary Mollerup, Jon Mollo, Richard Monroe, Derrius Montgomery, Isaac Montgomery, Will Moody, John	.1985,	1986, 1964, 1998, 2003, 1953,	1987, 1988 1952 .2001, 2002 1966, 1967 1999, 2001 2003 2004, 2005 1956, 1957
Mitchem, Steve Mitchess, Gary Mollerup, Jon Mollo, Richard Monroe, Derrius Montgomery, Isaac Montgomery, Will Moody, John Moon, Russ	.1985,	1986, 1964, 1998, 2003, 1953,	1987, 1988 1952 2001, 2002 1966, 1967 1999, 2001 2003 2004, 2005 1956, 1957 1956, 1957
Mitchem, Steve Mitchess, Gary Mollerup, Jon Mollo, Richard Monroe, Derrius Montgomery, Isaac Montgomery, Will Moody, John	.1985,	1986, 1964, 1998, 2003, 1953,	1987, 1988 1952 .2001, 2002 1966, 1967 1999, 2001 2003 2004, 2005 1956, 1957 1975
Mitchem, Steve Mitchess, Gary. Mollerup, Jon Mollo, Richard Monroe, Derrius Montgomery, Isaac Montgomery, Will Moody, John Moon, Russ Moon, Wayne Mooney, Dan Moore, Corey	.1985,	1986, 1964, 1998, 2003, 1953, 1965,	1987, 1988 
Mitchem, Steve Mitchess, Gary. Mollerup, Jon Mollo, Richard Monroe, Derrius Montgomery, Isaac Montgomery, Will Moody, John Moon, Russ Moon, Wayne Mooney, Dan Moore, Corey Morgan, Charlie	.1985,	1986, 1964, 1998, 2003, 1953, 1965,	1987, 1988 
Mitchem, Steve Mitchess, Gary. Mollerup, Jon Mollo, Richard Monroe, Derrius Montgomery, Isaac Montgomery, Will Moody, John Moon, Russ Moon, Wayne Mooney, Dan Moore, Corey Morgan, Charlie Morgan, Davon	.1985,	1986, 1964, 1998, 2003, 1953, 1965, 1997,	1987, 1988 1952 2001, 2002 1966, 1967 1999, 2001 2004, 2005 1956, 1957 1956, 1957 1966, 1967 1998, 1999 1932, 1933 2009, 2010
Mitchem, Steve Mitchess, Gary Mollerup, Jon Molle, Richard Monroe, Derrius Montgomery, Isaac Montgomery, Will Moody, John Moon, Russ Moon, Wayne Mooney, Dan Mooney, Dan Moore, Corey Morgan, Charlie Morgan, Davon Morgan, Josh	.1985,	1986, 	1987, 1988 1952 .2001, 2002 1966, 1967 1999, 2001 2003 2004, 2005 1956, 1957 1975 1966, 1967 1998, 1999 1932, 1933 2009, 2010 2006, 2007
Mitchem, Steve	.1985,	1986, 1964, 1998, 2003, 1953, 1965, 1997, 2008, 2005,	1987, 1988 1952 2001, 2002 1966, 1967 1999, 2001 2003 2004, 2005 1956, 1957 1956, 1957 1966, 1967 1998, 1999 1932, 1933 2009, 2010 2006, 2007
Mitchem, Steve	.1985,	1986, 1964, 1998, 2003, 1953, 1965, 1997, 2008, 2005,	1987, 1988 1952 .2001, 2002 .1966, 1967 1999, 2001 2003 2004, 2005 1956, 1957 1975 1966, 1967 1998, 1999 1932, 1933 2009, 2010 2006, 2007 1989 1986, 1988
Mitchem, Steve	.1985,	1986, 	1987, 1988 1952 .2001, 2002 .1966, 1967 .1999, 2001 2003 .2004, 2005 .1956, 1957 1975 .1966, 1967 1975 .1998, 1999 .1932, 1933 .2009, 2010 1989 .1986, 1988 .1986, 1988 .1993, 1994
Mitchem, Steve Mitchess, Gary. Mollerup, Jon Mollo, Richard Monroe, Derrius Montgomery, Isaac Montgomery, Will Moody, John Moon, Russ Moon, Wayne Mooney, Dan Morgan, Corey Morgan, Josh Morgan, Josh Morgan, Tim Mororta, Horacio Morrell, Matt Morrison, Tony	.1985,	1986, 	1987, 1988 
Mitchem, Steve	.1985,	1986, 	1987, 19881952 2001, 2002 1966, 1967 1999, 2001 2004, 2005 1956, 1957 1956, 1957 1966, 1967 1998, 1999 1932, 1933 2009, 2010 2006, 20071989 1986, 1988 1993, 1994 1995, 1996
Mitchem, Steve Mitchess, Gary. Mollerup, Jon Molle, Richard Monroe, Derrius Montgomery, Isaac Montgomery, Will Moody, John Moon, Russ Moon, Wayne Mooney, Dan Moore, Corey Morgan, Charlie Morgan, Davon Morgan, Josh Morgan, Josh Morgan, Tim Morgan, Horacio Mornta, Horacio Morrell, Matt Morrison, Tony Moss, Andrew	.1985,	1986, 1964, 1998, 2003, 1953, 1965, 1997, 2008, 2005, 1985, 1994,	1987, 1988
Mitchem, Steve	.1985,	1986, 1964, 1998, 2003, 1953, 1965, 1997, 2008, 1985, 1994,	1987, 1988 1952 .2001, 2002 .2001, 2003 .2004, 2005 .1956, 1957 .1956, 1957 .1956, 1957 .1975 .1966, 1967 .1998, 1999 .1932, 1933 .2009, 2010 .2006, 2007 1989 .1986, 1988 .1993, 1994 .1995, 1996 1992 1992
Mitchem, Steve	.1985,	1986,	1987, 1988 1952 2001, 2002 1966, 1967 1999, 2001 2004, 2005 1956, 1957 1956, 1957 1966, 1967 1998, 1999 1932, 1933 2009, 2010 2006, 2007 1989 1986, 1988 1993, 1994 1995, 1996 1992 1959, 1961 1994 1974, 1975
Mitchem, Steve Mitchess, Gary. Mollerup, Jon Mollo, Richard Monroe, Derrius Montgomery, Isaac Montgomery, Will Moody, John Moon, Russ Moon, Wayne Mooney, Dan Morgan, Corey Morgan, Charlie Morgan, Josh Morgan, Josh Morgan, Josh Mororta, Horacio Morrell, Matt Morrison, Tony Moss, Andrew Moss, Joe Moyer, Keith Mullinax, Greg Mullinax, Greg Mullinax, Greg Mullinax, Greg	.1985,	1986, 1964, 1998, 2003, 1953, 1965, 1997, 2008, 2005, 1985, 1994,	1987, 1988
Mitchem, Steve	.1985,	1986, 1964, 1998, 2003, 1953, 1965, 1997, 2008, 1985, 1994, 1958,	1987, 1988
Mitchem, Steve	.1985,	1986, 1964, 1998, 2003, 1953, 1965, 1997, 2008, 2005, 1994, 1958, 1973, 2002,	1987, 1988
Mitchem, Steve	.1985,	1986, 1964, 1998, 2003, 1953, 1965, 1997, 2008, 2005, 1985, 1973, 2002,	1987, 1988
Mitchem, Steve		1986, 1964, 1998, 2003, 1953, 1965, 1997, 2008, 2005, 1985, 1973, 1958, 1973,	1987, 1988
Mitchem, Steve	.1985,	1986, 1964, 1998, 2003, 1953, 1965, 1997, 2008, 2005, 1985, 1973, 1973, 2002,	1987, 1988
Mitchem, Steve	.1985, 	1986,	1987, 1988
Mitchem, Steve	.1985, 	1986,	1987, 1988
Mitchem, Steve	. 1985, . 1952, . 2007, . 2004, 	1986, 1964, 1998, 2003, 1953, 1965, 1997, 2008, 1994, 1958, 1973, 2002, 1935, 1979, 2009,	1987, 1988
Mitchem, Steve		1986, 1964, 1998, 2003, 1953, 1965, 1997, 2008, 1994, 1973, 1935, 1973, 1935, 1979, 2002,	1987, 1988
Mitchem, Steve		1986,	1987, 1988
Mitchem, Steve	.1985,	1986,	1987, 1988
Mitchem, Steve	.1985,	1986, 1964, 1998, 2003, 1953, 1965, 1997, 2008, 1998, 1973, 1973, 2002, 1985, 1979, 1985,	1987, 1988
Mitchem, Steve		1986, 1998, 2003, 1953, 1965, 1997, 2008, 1994, 1958, 1973, 2002, 1985, 1978, 1978, 1978, 1978, 1978, 1978, 1978, 1978,	1987, 1988
Mitchem, Steve	.1985,	1986,	1987, 1988

1 F1Z1A1	
Nelson, Clarence	1982, 1983, 1984
Nelson, Jomo	1995, 1996
Nelson, Paul	1983, 1984, 1985, 1986
Neve, Kyle	1982
Newsome, Myron	1995, 1996
Nicolas, Dadi	2012
Nihipali, Daniel	1999
Noel, Grant	2001, 2002
Norment, James	1942
Nosal, Greg	2009, 2010, 2011
Novell, Charles	1977, 1978
Nutter, Buzz	1950, 1951, 1952
Nuttycombe, Chuck	1975, 1976
0	
O'Brien, Tommy	1958
	1936
	4050 4050 4060

0	
O'Brien, Tommy	1958
	1936
Oakes, Don	1958, 1959, 1960
Ochs, Norman	1933, 1934
Odom, Quillie	2008
Oglesby, Josh	.2008, 2009, 2010, 2011
Oliver, Frank	1938
Olson, Hilmer	1956
Onderko, Joe	1951
Onhaizer, Jerry	1977
Ore, Branden	2005, 2006, 2007
Orr, Ross	.1945, 1946, 1947, 1948
Osborne, Danny	1993, 1994
Otey, Eddie	1980, 1981
	1934
Owens, Bobby	1964, 1965
Owens, Luke	.1999, 2000, 2001, 2002
Oxendine, Ken	.1994, 1995, 1996, 1997

Overraine, item immini	155 .,	1000,	1550,	155.
P				
Pace, Brandon	2003,	2004,	2005,	2006
Pack, Anthony	1988,	1989,	1990,	1991
Page, Darrell		1962,	1963,	1964
Page, Taron				1988
Paige, Tony	1980,	1981,	1982,	1983
Paine, Jim				
Painter, Vinston				
Palmer, Benny				1932
Pannell, Jerome	1977,	1978,	1979,	1980
Parham, Terrell		1999,	2001,	2002
Parker, D.J	2004,	2005,	2006,	2007
Parker, Marcus	1994,	1995,	1996,	1997
Parker, Nate			1978,	1979
Parker, Prince				2010
Parker, Robert				
Parks, Tom				
Pasi, Steve				1973
Patten, Jake				
Patterson, Danny				
Patterson, James				
Patterson, Stuart				
Pavlik, Skip				
Payne, Greg				
Peak, Bob				
Pearce, Horace (Jr.)				
Peaslee, Robert				
Peduzzi, Chris				
Peery, Larry				
Pegues, Lamont				
Pendleton, Rusty				
Penn, Jesse				
Perdue, Chuck				
Perez, Devin				
Perez-Means, Duan				
Perry, Buddy				
Perry, Joe				
Petrovich, Jim				
Petty, Doug				
Petty, Tom				
Philbrick, Steve				
Phillips, Joey				
Phillips, Padro				
Philpot, Larry				
Pickle, Dustin		,		
Pierce, Frank Pigninelli, Jim				
rigiliilelli, Jilli		1908,	1909,	19/0

Piland, O.G	1934, 1935, 1936
Piland, Rick	1966, 1967, 1968
Pile, Willie	2000, 2001, 2002
Piniella, Derek	1998, 1999
Pitts, Dave	1938, 1939
Plank, Stuart	1983, 1985
Poindexter, Mark	1990, 1991, 1992
	1983
Polito, Jim	1970, 1971, 1972
Popp, Rick	1973
	. 2006, 2007, 2008, 2009
	1932, 1933
Powell, Carlton	. 2004, 2005, 2006, 2007
Powers, Sonny	1938
	1951, 1954, 1955
Preas, George	. 1951, 1952, 1953, 1954
Preston, Jerome	. 1989, 1990, 1991, 1992
Preston, P.J	1990, 1991, 1992
	2006
Price, J.C	. 1992, 1993, 1994, 1995
	1960, 1961
Prince, Courtney	2011
	. 1995, 1996, 1997, 1998
Provitt, Deon	2000, 2001
	1959, 1960, 1961
	1983
	1957, 1958, 1959
Pugh, David	. 1998, 1999, 2000, 2001
	1979, 1980, 1981
Pyne, Jim	. 1990, 1991, 1992, 1993

Quinn, Jimmy	1969, 1970, 1971
R	
Raible, John	1964, 1965, 1966
Rand, Erving	1947
	2001, 2002, 2003, 2004
	1952, 1953, 1957
	1946
	1974, 1977, 1978
	1965
	1972
Ratliff, Jay	1945, 1948, 1949, 1950
Raugh, Ronnie	1950
	1974, 1975, 1976, 1977
	1990, 1991, 1992
	1966
	1997, 1998, 1999, 2000
Reed. Channing	2000, 2001
	1971, 1972
,	2012
,	1989, 1990, 1991
	2007
	2007, 2008, 2009
	1997
	2006, 2007, 2008, 2009
	1979, 1980, 1981, 1982
	1934, 1935
	1971, 1972, 1973
	1981, 1982, 1983
	1986, 1987, 1988, 1990
	1965, 1966, 1967
	1952, 1954, 1955
	1986, 1987, 1988, 1989
	1983, 1984, 1985
	2012
,,	1958
0 ,	1967, 1968
	1981, 1982, 1983
	2008, 2009, 2011
, ,	1990, 1991, 1992
	1983, 1984, 1985, 1986
	2008, 2009, 2010, 2012
	1976, 1977
	1986, 1987, 1988
	1993
,	2005, 2006, 2007
	1950
Robinson, James	1980, 1981, 1982, 1983
	2001, 2002, 2003
,	, ,====



George Preas

Robison, Arthur	1935, 1936, 1937
Robison, Carl	1933
Rodgers, Burt Mack	1962, 1963
Rogers, Mickey	1977, 1978, 1979
Rogers, Phil	1973, 1974, 1975
Romagnoli, Mike	1977, 1978
Romero, Tony	1986, 1987
Rosenbaum, Dick	1950
Roth, Matt	2012
Rouse, Aaron	. 2003, 2004, 2005, 2006
Roy, Mike	1976
Royal, Eddie	. 2004, 2005, 2006, 2007
Rucker, John	1941, 1942
Rudzinski, Don	1974
Ruff, Bob	2003, 2004
Ruffing, Sean	1997
Runyan, Bruce	1969, 1970, 1971
Russell, Damien	. 1988, 1989, 1990, 1991
Russell, J.D	1934, 1935
Russo, Vince	1969, 1970, 1971

S		
Samuel, Reggie		1998
Sanchez, Eros		1989
Sanders, Steve	1991, 1992	, 1993
Sandidge, Tim	2002, 2003, 2004	, 2005
Sansone, Joe	1977	, 1978
Satterwhite, Jim		1999
Saunders, Brian		2010
Saunders, Mike	1964	, 1965
Savage, Ellis	1976, 1977	, 1978
Scaggs, Steve	1980, 1981	, 1982
Scales, Martin	2010, 2011	, 2012
Scales, Ricky	1972, 1973	, 1974
Scales, Shawn	1994, 1995, 1996	, 1997
Scharnus, Jerry	1971, 1972	, 1973
Scharnus, Mike	1978, 1979, 1980	, 1981
Schmidt, Ben	1956	, 1957
Schmidt, Larry	1975	, 1976
Schmitt, Nic	2005	, 2006
Schnecker, Tim	1998	, 1999
Schneider, John	1970, 1971	, 1972
Schnurr, Rodney	1972	, 1973
Schoenadel, Chuck		1972
Schrews, Bill		1974
Schwabe, Gil	1969	, 1970
Schweickert, Bob	1962, 1963	, 1964
Scott, Dennis	1976, 1977	, 1978
Scott, John	1979, 1980, 1981	, 1982
Scott, Mark		
Scott, Steve	1975, 1976	, 1977
Scruggs, Bobby	1952, 1953, 1954	, 1955
Seal, Bobby		1952
Seaman, Al		1932
Sebeck, Ron		1970
Sedwick, Rod	1971, 1972	, 1973
Segaar, Chris		1996
Selmon, Tim		2001
Semones, Brandon	1993, 1994, 1995	, 1996

Semones, Dennis		1966
Semones, Dennis	.1957,	1958, 1959
Sharpe, J		
Shaw, Mike1980,		
Shawhan, D.G		1939
Sheehan, Jerry	.19/6,	19//, 19/8
Sheehy, JohnShields, Jon		
Shipley, John		
Shirley, Tom		
Shockey, Carol		
Shockley, Greg		
Short, Keith	.1997,	1998, 1999
Shorter, Chuck		
Shreve, Chris		
Shuman, Ryan		
Simcsak, Jack		
Simmons, Roger		
Simpson, Donnie Singleton, Rick		
Singleton, Ron		
Sink, Donald		
Sizemore, Aster		
Skinner, Bill		
Slaughter, Bobby		
Slowikowski, Bob1998,		
Smigelsky, Dave		
Smith, Alonzo		
Smith, Andre2007,		
Smith, Bobby		
Smith, Bruce		
Smith, Derek Smith, Eric		
Smith, G.L.		
Smith, Gary1975,	1976	1977 1978
Smith, Gary1978,		
Smith, George		
Smith, Henry		
Smith, J.F		1940
Smith, J.O		1940
Smith, Jamel1996,		
Smith, Jim		
Smith, Jimmy		
Smith, Lamar1987,		
Smith, Larry Smith, Lenny		
Smith, Mike		
Smith, Okesa		1992, 1995
Smith, Pete		1947
Smith, Ryan		
Smith, Terry		.1997, 1998
Smith, Tory		.1997, 1998 1990
		.1997, 1998 1990 .1977, 1978
Smith, Tory	 .1967,	.1997, 1998 1990 .1977, 1978 1968, 1969
Smith, Tory Smoot, Terry Snead, Dickie Snell, Donald Wayne	 .1967, .1957, .1984,	.1997, 1998 1990 .1977, 1978 1968, 1969 1958, 1959 1985, 1986
Smith, Tory	 .1967, .1957, .1984,	.1997, 1998 
Smith, Tory	 .1967, .1957, .1984, 	.1997, 1998 1990 .1977, 1978 1968, 1969 1958, 1959 1985, 1986 .1976, 1977 1979, 1980
Smith, Tory		.1997, 1998 1990 .1977, 1978 1968, 1969 1958, 1959 1985, 1986 .1976, 1977 1979, 1980 1935, 1936
Smith, Tory	.1967, .1957, .1984, .1988, .1978,	.1997, 1998 
Smith, Tory         Smoot, Terry         Snead, Dickie         Snell, Donald Wayne         Snell, Eddie         Snell, Sidney       1977,         Sodaro, George         Soncini, Dale         Sorensen, Nick       1997,	.1967, .1957, .1984, .1984, .1978, .1934,	.1997, 1998 1990 .1977, 1978 1968, 1969 1958, 1959 1985, 1986 .1976, 1977 1979, 1980 1935, 1936 1972 1999, 2000
Smith, Tory           Smoot, Terry           Snead, Dickie           Snell, Donald Wayne           Snell, Eddie           Snell, Sidney         1977,           Sodaro, George           Sorcini, Dale           Sorensen, Nick         1997,           Spain, Dennis		.1997, 1998 
Smith, Tory		.1997, 1998 1990 .1977, 1978 1968, 1969 1958, 1959 1985, 1986 .1976, 1977 1979, 1980 1935, 1936 1972 1999, 2000 1990, 1991
Smith, Tory           Smoot, Terry           Snead, Dickie           Snell, Donald Wayne           Snell, Eddie           Snell, Sidney         1977,           Sodaro, George           Sorcini, Dale           Sorensen, Nick         1997,           Spain, Dennis	.1967, .1957, .1984, .1978, .1934,  .1998, 	.1997, 1998 1990 .1977, 1978 1968, 1969 1958, 1959 1985, 1986 .1976, 1977 1979, 1980 1935, 1936 1972 1999, 2000 .1990, 1991 1960, 1961 2002
Smith, Tory	.1967, .1957, .1984, .1978, .1934, 	.1997, 1998 
Smith, Tory	.1967, .1957, .1984, .1978, .1934,  .1959, 	.1997, 1998 1990 .1977, 1978 1968, 1969 1958, 1959 1985, 1986 .1976, 1977 1979, 1980 1935, 1936 1972 1999, 2000 .1990, 1991 1960, 1961 2002 1994 1971, 1972
Smith, Tory	.1967, .1957, .1984, .1978, .1934, .1959, .1959,	.1997, 1998 1990 1990 .1977, 1978 1968, 1969 1958, 1959 1985, 1986 .1976, 1977 1979, 1980 1972 1999, 2000 .1990, 1991 1960, 1961 2002 1994 1971, 1972 .1971, 1972
Smith, Tory	1967, 1957, 1984, 1978, 1934, 1998, 1959,	.1997, 1998 
Smith, Tory		.1997, 1998 
Smith, Tory	1967, 1957, 1984, 1978, 1934, 1998, 1970, 1970,	.1997, 1998 1990 .1977, 1978 1968, 1969 1958, 1959 1985, 1986 .1976, 1977 1979, 1980 1972 1999, 2000 .1990, 1991 1960, 1961 2002 1994 1971, 1972 .1971, 1972 1934 1949 2012
Smith, Tory	1967, 1957, 1984, 1978, 1978, 1998, 1999, 1959, 1970,	.1997, 1998 1990 .1977, 1978 1968, 1969 1958, 1959 1985, 1986 .1976, 1977 1979, 1980 1935, 1936 1972 1999, 2000 .1990, 1991 1960, 1961 2002 1994 1971, 1972 1934 1945
Smith, Tory	1967, 1957, 1984, 1978, 1978, 1998, 1999, 1959, 1964,	.1997, 1998 1990 1977, 1978 1968, 1969 1958, 1959 1985, 1986 .1976, 1977 1979, 1980 1935, 1936 1972 1999, 2000 .1990, 1991 1960, 1961 2002 1994 1971, 1972 1934 1949 1945 1945 1945 1945 1945
Smith, Tory	1967, 1957, 1984, 1978, 1978, 1998, 1999, 1959,	.1997, 1998 1990 1990 1977, 1978 1986 .1958, 1959 .1985, 1986 .1976, 1977 .1979, 1980 1972 .1999, 2000 .1990, 1991 2002 1994 1971, 1972 1934 1949 1949 1945 2010 1945 2010
Smith, Tory	1967, 1957, 1984, 1978, 1978, 1998, 1959, 1970,	.1997, 1998 
Smith, Tory	1967, 1957, 1984, 1978, 1934, 1998, 1959, 1959,	.1997, 1998
Smith, Tory	1967, 1957, 1984, 1978, 1934, 1998, 1959, 1959,	.1997, 19981990 .1977, 1978 .1968, 1969 1958, 1959 1985, 1986 .1976, 1977 1979, 19801972 1999, 2000 .1990, 1991 1960, 196120021994 1971, 1972193419492012 1965, 19661945195919771958, 1959
Smith, Tory	1967, 1957, 1984, 1978, 1978, 1978, 1998, 1999, 1970,	.1997, 1998
Smith, Tory	1967, 1957, 1984, 1978, 1934, 1998, 1959, 1970,	.1997, 1998
Smith, Tory	1967, 1957, 1984, 1978, 1978, 1998, 1959, 1970,	.1997, 1998
Smith, Tory	1967, 1957, 1984, 1978, 1934, 1998, 1959, 1970,	.1997, 19981990 .1977, 1978 .1968, 1969 1958, 1959 1985, 1986 .1976, 1977 1979, 19801972 1999, 2000 .1990, 1991 1960, 19611994 1971, 19721934194919491949195019501950195119511951195119511951195119511983, 19841971, 1972
Smith, Tory	1967, 1957, 1984, 1978, 1978, 1998, 1998, 1999, 1970,	.1997, 1998
Smith, Tory	1967, 1957, 1984, 1978, 1978, 1998, 1998, 1959, 1970,	.1997, 1998

Stollings, Mike	1975, 1976
-	1967, 1969
Stortz, Bobby	1950
Strager, Duke	1968, 1969, 1970
Streiff, F.A	1939
Striffler, Pete	1973
Strock, Dave	1970, 1971, 1972
Strock, Don	1970, 1971, 1972
Strock, Terry	1959, 1960, 1961
Stuart, Lewis	1977, 1978, 1979, 1980
Stuewe, Michael	1995, 1996, 1997
Stultz, C.W	1949
Stump, Bob	1933
	1984
Sturdivant, Michael	1990, 1991
Sturdivant, Purnell	2005, 2006, 2007, 2008
Suggs, Lee	1999, 2000, 2002
	1997
Summers, Phillip	1997, 1998, 1999, 2000
Sustek, Mike	1983, 1984
Swarm, Billy	1991, 1992
Swarm, Joe	1992, 1993
Swink, Hunter	1952, 1953
	1968
Sykes, Jacob	2008, 2010
T	
Talbott, Allen	1982, 1983, 1984, 1985
Taliaferro, Curtis	1985, 1986
Tan. Edmund	1996

Sykes, Jacob	•••••		.2008,	2010
T				
•	4002	4000	4004	4005
Talbott, Allen				
Taliaferro, Curtis				
Tan, Edmund				
Tapp, Darryl				
Taricani, Tom				
Tate, Ben				
Tate, Bill				
Tate, Steve				
Taylor, Alfred				
Taylor, Ben				
Taylor, Bob				
Taylor, Bruce				
Taylor, Demetrius				
Taylor, Dirk				
Taylor, Frank				
Taylor, G.E.				
Taylor, Tyrod				
Tennessee, Andre				
Tennis, Ed				
Testerman, Don				
Thacker, Don				
Thacker, Doug				
Thibodeau, Anthony				
Thomas, Allan				
Thomas, Bob				
Thomas, Dave				
Thomas, Dave				
Thomas, Dwayne				
Thomas, Herb				
Thomas, Jeremiah				
Thomas, John I				
Thomas, John M				
Thomas, Kent				
Thomas, Logan				
Thomas, Mickey				
Thomas, Mike				
Thompson, Cordarrow.				
Thompson, Jeff				
Throckmorton, Grant				
Tiberio, Perry				
Tilling, Billy				
Tilson, Sumner				
Toal, Greg				
Todd, Andy				
Tolley, Rick				
Tomblin, Leon				
Tommelleo, Andy				
Trask, Steve			.1976,	19//
Traynham, Pete				
Treadwell, Randy				
Trice, Tom				
Trimble, Josh				
Trimble, W.H				
Trott, Jordan				
Tucker, Dwight			.2010,	2011
Tucker, Joe		.1967,	1968,	1969

Tuggle, John	1982, 1983
Turner, Joe	1984, 1985, 1986
Turner, Tom	1973, 1974
Tuttle, Matt	2009
Tweedy, Alonzo	. 2009, 2010, 2011, 2012
Tyler, Jack	2010, 2011, 2012

U	
Udinski, Mark	. 1979, 1980, 1981, 1982
Uglow, Dave	1980
Unger, Phil	1954, 1955
Unterzuber, R.T	1940
Urquhart, Cornell	1982, 1983, 1984
Utin, Jon	1965, 1966, 1967
Utz, Kit	1971, 1972
Utz, Sonny	1962, 1963, 1964

V		
Valentine, Craig	1971,	1972
Vali, Viktor	1988,	1989
Van Schoick, Craig 197	77, 1978, 1979,	1980
Vandyke, Ronny		2012
Varney, Rodney	1986,	1987
Vaughan, Rob198	37, 1988, 1989,	1990
Vaughn, Chad		1995
Vaught, Don	1958, 1959,	1960
Vecellio, Leo		
Verniel, Marc198	39, 1990, 1991,	1992
Vey, Randy	1973,	1974
Via, Michael	2009, 2011,	2012
Vick, Dwight	1996, 1997,	1998
Vick, Marcus	2003,	2005
Vick, Michael	1999,	2000
Vincent, A.F		1942
Virgil, Stephan200	06, 2007, 2008,	2009
Vishneski, Bernie	1958, 1959,	1960
Vorhies, Bob		1977

vornics, 500	
W	
Wachter, Bob	1949, 1950
Wade, Cary	2002, 2004, 2005, 2006
Wade, Don	1981, 1982, 1983, 1984
Wade, Tim	1994, 1995, 1996
Waldron, Matt	2009
Waldron, Roe	1977, 1978, 1979, 1980
Walker, Leonard	1975, 1976, 1977, 1978
Walker, Tommy	1962, 1963
Wallace, Bill	1973, 1974
Waller, Quinton	1995
Walton, D.J	2002
Walton, Harry	1946, 1947, 1948
Wang, David	2011, 2012
Wang, Ed	2006, 2007, 2008, 2009
Ward, Wayne	1998, 1999, 2000, 2001
Wardach, Jeff	2010
	2000, 2001, 2002, 2003
	1941, 1942
	2007, 2008, 2009, 2010
	2002, 2003, 2004, 2005
Warren, Brett	2004, 2005, 2007, 2008
	1938, 1939, 1940
	1994, 1995, 1996
	1995, 1996, 1997
Watkins, Johnny	1958, 1960
Watkins, Paul	1978, 1979
	1981, 1982, 1983
	1985, 1986, 1987
	1987, 1988, 1990
	1982
	2006, 2007
	1946, 1948, 1949
	1983, 1984, 1985, 1986
	1976, 1977, 1978, 1979
	1956
	1961, 1962, 1963
	2011
	1998, 2000, 2001
	1945
	1951, 1952, 1953
	2007
	1995
	1995, 1996, 1997
Wheeler, E.H	1940, 1941

wileelei, 3aiii	2000, 2007, 2003
	1996
	2006
	.1999, 2000, 2001, 2002
White, Chad	1950, 1951, 1952
White, Cornelius	.1993, 1994, 1995, 1996
	1984, 1985, 1986
	1992, 1993, 1994
	1932, 1939, 1934
	1949
wnitesell, Jay	1957, 1958
	.2008, 2009, 2010, 2011
	1963, 1964, 1966
	.1987, 1988, 1989, 1990
Whittier, Allen	1958, 1959, 1960
Widger, Mike	1967, 1968, 1969
Wilds, Garnell	.2000, 2001, 2002, 2003
Wiley, Al	1986, 1987
Wilev. Carter	. 1984, 1985, 1986, 1987
	.2000, 2001, 2002, 2003
	1993
	2000, 2001
	1989, 1991
	2011, 2012
	1951, 1952, 1953
	2002
Williams, Jimmy F	. 2002, 2003, 2004, 2005
Williams, Lorenzo	2008
	. 1983, 1984, 1985, 1986
	1993, 1994
	. 1996, 1997, 1998, 1999
	1990, 1997, 1998, 1999
,	
	1992, 1995
	1987, 1988
	. 1991, 1992, 1993, 1994
	2009, 2010
Willis, Keith	. 2000, 2001, 2002, 2003
Willson, Louis	1939
Wilson, David	2009, 2010, 2011
	1941, 1942, 1946
	1988, 1989, 1990
	2001
	2010, 2011, 2012
	1991, 1992
	. 1989, 1990, 1991, 1992
	. 1998, 1999, 2000, 2001
	1977, 1978
	1973
	. 1947, 1948, 1949, 1950
Wirt, Steve	.1977, 1978, 1979, 1980
Witten, Shawn	.1999, 2000, 2001, 2002
	1998, 1999, 2000
	1953, 1954
	1954, 1955, 1956
wood, N.S	1938
	1964, 1965, 1966
	1940
Wooten, Rodd	1989, 1990, 1991
Worilds, Jason	2007, 2008, 2009
	1936, 1937, 1938
	1966, 1967
	1952, 1953, 1954
	1932, 1933, 1934
	.1998, 1999, 2000, 2001
wwyiiii, DiOWilling	. 1000, 1000, 2000
v	

Wheeler, Sam ......2006, 2007, 2009

Yarborough, Frank	1949
Yarborough, William19	92, 1993, 1994, 1995
Yeager, George	1981, 1982, 1983
Young, Cam	1988, 1989
Young, Lawrence	1978, 1979, 1980
Younger, Kenny	2007, 2009, 2010

Z	
Zban, Tom	1991
Zekert, Gerry	1945, 1946, 1947
Zender, Paul	1946
Zeno, Mike	1958, 1959, 1960
Zollicoffer, Ron	1977, 1978
Zouzalik, Mike	1977, 1978, 1979
Zwinak, B.J	.1980, 1981, 1982, 1983
Zydiak, Bill	1939, 1940, 1941

## HOKIE ALL-AMERICANS

## VIRGINIA TECH'S UNANIMOUS ALL-AMERICA SELECTIONS



### JIM PYNE

Center • 1993

In 1993, Jim Pyne achieved something even Bruce Smith failed to do – earn unanimous All-America honors. Pyne helped pave the way for an offensive unit that set school season marks for total offense and scoring in 1993.

The Hokies averaged 444.1 yards and 36.4 points per game and finished 14th nationally in total offense,  $\,$ 

11th in scoring offense and 10th in rushing.

Pyne was named first-team All-America by the AP, UPI, Walter Camp, the Football Writers Association and the Football Coaches Association (Kodak). He was one of the 12 semifinalists for the Lombardi Award, which goes to the nation's top lineman.

In four seasons at Tech, Pyne played more than 2,700 snaps and allowed just one quarterback sack. He started 35 consecutive games and 41 of the 42 games in which he played.



### **COREY MOORE**

Def. End • 1998, 1999 (Unanimous)

Following an outstanding senior season in 1999, Corey Moore was voted first-team on all six major All-America teams to become the Hokies' second unanimous All-American. He was selected first-team by the AP, the Football Writers Association, the Football Coaches Association, Walter Camp, The Sporting News and Football News.

Moore posted a BIG EAST record 17 sacks during the '99 season to go with 11 other TFLs and 60 total tackles.

He also earned All-America honors in 1998 when he led the BIG EAST with 13.5 sacks. He gained first-team All-America recognition from the Football Coaches Association. Moore was a second-team pick by the AP and The Sporting News and a third-team choice of Football News.



### **JAKE GROVE**

Center • 2003

Jake Grove became the third unanimous All-American in Tech football history when he was named to the first team of all five recognized All-America squads: the Football Writers Association of America, the American Football Coaches Association, The Sporting News, the Walter Camp Football Foundation and the AP.

As a senior, he was named first-team All-BIG EAST and was presented the Rimington Trophy in Lincoln, Neb., honoring the nation's top collegiate center.

In 13 regular season games, Grove graded out at 91.8 percent on over 700 offensive plays and led the offensive line in knockdowns with 48.

He went on to be drafted in the second round by the Oakland Raiders in the 2004 NFL Draft as the first center taken.



### **JIMMY WILLIAMS**

Defensive Back • 2005

Jimmy Williams became Tech's fourth unanimous All-American in football history when he was named to the first team of all five recognized All-America squads: the Football Writers Association of America, the American Football Coaches Association, The Sporting News, the Walter Camp Football Foundation and the AP.

As a senior, he was named first-team All-Atlantic Coast Conference and was one of three finalists for the Jim Thorpe award, honoring the nation's top collegiate defensive back.

In 13 games, he recorded 44 tackles, including two for loss and a sack, along with 14 quarterback hurries, five pass break ups and an interception.

He went on to be drafted in the second round by the Atlanta Falcons in the 2006 NFL Draft.

### THE HOKIES' OTHER FIRST-TEAM SELECTIONS



### **CARROLL DALE**

E • 1959

After earning second-team Associated Press All-America honors as a junior in 1958, Carroll Dale went on to become the first Virginia Tech football player to earn first-team All-America honors following the 1959 season. Dale was named to the Football Writers Association (LOOK Magazine) and Newspaper Enterprise Association

first teams as a senior and was once again a second-team choice by the AP. He led Tech in receiving four straight years and finished the '59 season with 17 receptions for 408 yards and six touchdowns.



### **BOB SCHWEICKERT**

QB • 1964

One of the finest triple-threat quarterbacks in the history of the Southern Conference, Bob Schweickert was named to the *LOOK* All-America team picked by the Football Writers Association following the 1964 season. Schweickert fought off injuries during the '64 season to rush for 576 yards and nine touchdowns and pass for 833

yards and nine more TDs. He also handled the punting duties with a 37.7-yard average. As a junior in 1963, Schweickert earned third-team All-America honors from The Associated Press.



### **FRANK LORIA**

S • 1966, 1967 (Consensus)

Safety Frank Loria was the first Tech football player to gain first-team All-America honors in back-to-back seasons and became the Hokies' first consensus All-America pick in 1967. As a junior in 1966, Loria helped Tech to the Liberty Bowl, contributing three interceptions and returning three punts for touchdowns. He was named

to first-team A-A squads picked by The Associated Press and the Football Writers Association and was a second-team selection by the Helms Athletic Foundation. Loria was named to six major All-America squads following the 1967 season. He finished the year with three interceptions and 420 yards on punt returns, including a 95-yard return for a TD against Miami. His first-team honors came from the AP, United Press International, NEA, the Football Coaches Association, the Football Writers Association and the Walter Camp Foundation.



### **MIKE WIDGER**

LB • 1968

Mike Widger capped an incredible junior season by earning first-team All-America honors from The Associated Press and the Football Writers Association. Widger compiled a record 825 tackling points and was among the national leaders in pass interceptions (7) and return yardage (203 yards). He returned two of his

interceptions for touchdowns and scored another TD after pulling the football loose from a Kansas State running back and racing 46 yards to the end zone.



### **BRUCE SMITH**

DT • 1983, 1984 (Consensus)

Bruce Smith was named to first-team All-America squads picked by the Football Coaches Association and the Newspaper Enterprise Association after registering an incredible 22 quarterback sacks as a junior in 1983. Smith, who also was named to The Associated Press second

team that year, finished with a total of 55 tackles, 31 of which were behind the line of scrimmage. As a senior in 1984, Smith accumulated 16 sacks and nine other tackles behind the line. He finished the year with 69 total tackles and was a consensus All-America pick, making first teams selected by the AP, the Football Writers of America, Kodak and Walter Camp.



## EUGENE CHUNG



When Eugene Chung was named to the Football Writers Association All-America team following his senior season, he became the first Tech offensive lineman to win first-team All-America honors. Chung started every game at tackle for the Hokies in 1991, allowing just one

quarterback sack in 730 plays. The Washington Gridiron Club honored Chung as the National Lineman of the Year.





Cornell Brown became the first Virginia Tech football player to gain consensus All-America honors as a junior when he was named to five first teams in 1995. Brown was a first-team A-A pick by AP, UPI, the Football Writers Association, The Sporting News and Football News. He finished the year with 103 total tackles, including a BIG

EAST-leading 14 sacks. He was selected National Defensive Player of the Year by Football News and was one of five finalists for the Defensive Player of the Year. In 1996, Brown missed three games, but still earned first-team honors from Walter Camp and second-team recognition from AP. He posted eight sacks, five other tackles behind the line, 19 quarterback hurries and 58 total tackles during the '96 season.





Considered one of the top offensive linemen in school history, Billy Conaty saw action on 98 percent of Virginia Tech's offensive plays in 1996 and went on to earn first-team All-America honors from The Sporting News. Conaty helped the Hokies to a 10-2 record and a trip to the Orange

Bowl that season, grading a winning percentage in 10 of the 12 games and leading the squad with 65 knockdown blocks. He finished his career by setting an all-time school record for starts and consecutive starts with 48.

MICHAEL VICK QB • 1999



In a spectacular freshman season that saw him lead Virginia Tech to its first ever 11-0 regular season and its first appearance in the national championship game, Michael Vick became the first Tech freshman football player to earn first-team All-America honors. Vick was named first-team by The Sporting News. He also was a

second-team pick by The Associated Press. The redshirt freshman quarterback was third in the voting for the 1999 Heisman Trophy and second in the voting for the AP Player of the Year. Vick led Division I-A in passing efficiency (180.37), setting an NCAA record for a freshman in the process. He completed 59.2 percent of his passes for 1,840 yards and 12 touchdowns. He also contributed 585 yards and eight TDs rushing.

ANDRÉ DAVIS PR • 2000



André Davis finished the 2000 season second in the Division I-A ranks in punt returns and earned first-team All-America honors on the American Football Coaches Association team as a return specialist. Davis returned 18 punts for 396 yards for a school-record average of 22

yards per return. He tied another school season mark when he returned three punts for touchdowns. His 87-yard TD return against East Carolina was the second-longest in school history.





One of the highest-rated recruits ever to sign with Virginia Tech, Kevin Jones rushed for a school-record 1,647 yards, including 241 yards against Pittsburgh, on 281 attempts with 21 touchdowns as a junior in '03. He went on to earn first-team All-America honors from The

Sporting News, The Walter Camp Football Foundation, FWAA and AFCA. He was named to the second team by AP.

### DARRYL TAPP DE • 2005



Considered one of the best defensive ends in school history, Darryl Tapp capped an incredible career, earning first-team All-America honors by AFCA and second-team honors by The Associated Press. During his senior season, Tapp, who started all 13 games, recorded team-bests for

sacks, tackles for loss and forced fumbles. He recorded 10

sacks, 14.5 tackles for loss and three forced fumbles. Tapp was also fifth on the team in tackles. He won the Dudley Award, given to the state's top player, and was a Lott Trophy finalist.

## XAVIER ADIBI



Xavier Adibi teamed with fellow linebacker Vince Hall throughout his career to form what was arguably the best linebacking duo in school history. Though he enjoyed a breakout season as a junior, Adibi put up eye-popping numbers as a senior on his way to first-team All-America

honors from the American Football Coaches Association.

He led the team with 115 tackles, including 12 tackles for loss, while chipping in three sacks and two interceptions – one of which he returned for a touchdown. In addition to being named first-team All-ACC, Adibi was also awarded a spot on The Associated Press All-America third team.





Despite leaving a year early for the NFL, cornerback Brandon Flowers became only the seventh Hokie to be named a two-time All-American when he was placed on the American Football Coaches Association first team after his junior season. He was also named second team by both The Associated Press and the Walter Camp Football

Foundation. Flowers was a third-team AP honoree as a sophomore. In 2007, he placed third on the team with 86 tackles from his secondary spot, adding eight tackles for loss in the process. After leading the ACC in 2006 in passes broken up and passes defended, opponents shied away from him as a junior, but he still managed nine breakups, 14 passes defended and a career-high five interceptions.

## VICTOR "MACHO" HARRIS



One of the nation's top cornerbacks, Victor Harris earned first-team All-America honors from *Sporting News* and was a second-team pick by The Associated Press after a stellar senior season. Harris considered entering the NFL Draft following his junior year, but decided to return, earning his degree along with A-A honors. He tied for 11th nationally

in interceptions with six, two of which he returned for touchdowns. A two-time first-team All-ACC selection, he finished fourth in the league in interceptions and passes defended, and third in punt returns. His 15 career interceptions rank third all-time at Tech, while his four career TDs on picks are an all-time record for a Hokie.

JAYRON HOSLEY



Jayron Hosley tied a 43-year old Virginia Tech season record for interceptons on the way to being selected first-team on the Walter Camp All-America squad. Hosley led the nation in interceptions with nine and tied for third in most passes defended with 17. The sophomore cornerback was also a second-team A-A pick by The Associated Press

and earned the National Defensive Back Trophy from the College Football Performance Awards. Hosley was named first team All-ACC after topping the league in both interceptions and passes defended. He also ranked second among ACC players in punt returns.

hokiesports.com 129

## **HOKIE ALL-AMERICANS**

### **SECOND & THIRD-TEAM ALL-AMERICANS**



Tech defenders (clockwise from top right) Robert Brown, John Engelberger and Ben Taylor

### **CARROLL DALE**

E • 1958 2nd-team Associated Press

### **GEORGE FOUSSEKIS**

**DE • 1966**2nd-team Associated Press

### **DON STROCK**

QB • 1972 3rd-team Associated Press

### **ROBERT BROWN**

**DE • 1981**2nd team-Newspaper
Enterprise Association

### **CHRIS KINZER**

PK • 1986 2nd-team Associated Press 2nd-team United Press International

### J.C. PRICE

DT • 1995 3rd-team Associated Press

### PIERSON PRIOLEAU

ROV • 1997 3rd-team Sporting News

### **DEREK SMITH**

OT • 1998 3rd-team Football News

### JOHN ENGELBERGER

**DE • 1999**2nd-team Associated Press

### **JAMEL SMITH**

LB • 1999 2nd-team Associated Press

### **ANTHONY MIDGET**

**CB • 1999**3rd-team Sporting News

### MATT LEHR

OG • 2000 2nd-team Walter Camp

### **LEE SUGGS**

TB • 2000 3rd-team Associated Press 3rd-team Football News

### **BEN TAYLOR**

LB • 2000 3rd-team Associated Press LB • 2001 2nd-team Associated Press 2nd-team Football News 3rd-team Sporting News

### **RONYELL WHITAKER**

**CB • 2001**3rd-team Associated Press

### **DAVID PUGH**

**DT • 2001**3rd-team Sporting News

### **WILLIE PILE**

FS • 2002 2nd-team Sporting News

### **DEANGELO HALL**

**DB • 2003**2nd-team Sporting News

### **BRANDON FLOWERS**

**CB • 2006** 3rd-team Associated Press

### **CODY GRIMM**

LB • 2009 3rd-team Associated Press

### **RYAN WILLIAMS**

TB • 2009 3rd-team Sporting News

### **DAVID WILSON**

TB • 2011 2nd-team Associated Press

## JAKE GROVE WON THE RIMINGTON TROPHY IN 2003


Jake Grove arrived on the Virginia Tech campus as a lightly recruited guard from Forest, Va. He left as a unanimous All-American, winner of the Rimington Trophy as the nation's top center and a second-round draft pick of the Oakland Raiders.

Heading into his junior season, Grove made the switch over to the center position and became a natural fit. By the time he headed into his final season, he was gaining headlines and recognition for his play. He was rewarded by being named to all five major All-America first teams. He was awarded the Dave Rimington Trophy, given to the nation's top collegiate center.



COREY MOORE EARNED THE LOMBARDI AND NAGURSKI AWARDS IN 1999

In three years on campus, Corey Moore amassed 35 sacks for losses, totaling 292 yards. He left Tech as the most decorated player ever to put on the Hokie uniform. He won the 1999 Bronko Nagurski Award as college football's Defensive Player of the Year. Moore also won the 1999 Lombardi Award as college football's lineman of the year. He became Tech's second-ever unanimous All-American, joining Jim Pyne. Moore won the Dudley Award as the top college player in Virginia, the BIG EAST Defensive Player of the Year award and was selected as Football News' Defensive Player of the Year.



MICHAEL VICK WON AN ESPY AS THE NATIONAL PLAYER OF THE YEAR IN 1999

When Michael Vick took to the field against James Madison on Sept. 4, 1999, little did people in attendance or watching on television realize they would be witnessing the beginning of the most exciting two years in Virginia Tech football history.

In 1999, Vick led the Hokies to a perfect 11-0 regular season and a berth in the national championship game, both firsts in school

history. The Hokies lost that game to Florida State, but all the talk was about the performance the redshirt freshman put on in that game.

For his accomplishments that year, he was awarded an ESPY by ESPN, given to the nation's top college football player. Vick was awarded the trophy at the ESPY ceremonies on Feb. 14, 2000, in Las Vegas as he mingled with some of sports' all-time greats.





Bruce Smith, "The Sack Man" of Virginia Tech football, capped his sensational college career in 1984 by winning the Outland Trophy as America's top lineman.

The big announcement was made by Wilt Browning at a press luncheon in Tech's Bowman Room. Browning, a sports columnist of The Greensboro Daily News and a committee member of the Football Writers' Association of America, began by reading a long list of former Outland Trophy winners. He then said, "Add to that list today, the 1984 winner – Bruce Smith of Virginia Tech."

"The one thing though, that stuck in my mind was the statistic on his tackles for losses," Browning said. "In four years at Virginia Tech, he accounted for losses totaling more than five times the length of a football field (504 yards). That's amazing."

Smith was a consensus All-American and was the first Virginian to win one of the national awards (including the Heisman and the Lombardi).

7+0

okies

Review


HISTORY

ros

 $\bigcirc$ 

eola

## RETIRED NUMBERS & JERSEYS



## 84 CARROLL DALE

A native of Wise, Va., Carroll Dale entered Virginia Tech in 1956 as an offensive and defensive end. After seeing varsity action as a reserve in the first game of the '56 season, Dale went on to start the remaining 39 games of his college career and became Tech's first bona fide All-American. As a junior in 1958, he was named the Southern Conference Player of the Year. In 1959, Dale was

captain of the Tech team and earned first-team A-A honors. Dale led the Hokies in pass receiving each of his four seasons and finished his Tech career with 67 catches for 1,195 yards and 15 touchdowns. He went on to a pro football career that lasted more than a decade and was inducted into the College Football Hall of Fame in 1987. His Tech jersey was the first to be retired.



## **78**BRUCE SMITH

Known as "The Sack Man" of Virginia Tech football, Bruce Smith capped his sensational college career in 1984. As a Tech player, Smith had a career total of 71 tackles behind the line of scrimmage for losses totaling 504 yards. Smith had 46 career quarterback sacks, including 22 during his junior season in 1983 when he was named first-team All-America. In 1984, the Norfolk, Va.,

native won the Outland Trophy as America's top lineman and was a consensus All-American. Smith was the No. 1 player picked in the 1985 National Football League draft. During his pro career, he established himself as one of the greatest defensive players ever to play the game. He ended his career in 2003 as the NFL's all-time sack leader with 200.



## 10 FRANK LORIA

Despite his 5-9, 175-pound frame, Frank Loria was one of the most tenacious football players ever to play for Virginia Tech. Loria, who started every game at safety from 1965-67, rapidly established himself as one of Tech's all-time greats. During his junior year, he earned first-team All-American honors. As a senior in 1967, Loria became Tech's first consensus All-American, making seven first-

team All-American squads. He finished his Tech career with seven interceptions and a number of punt return records. He went on to coach at Marshall. In 1970, at age 23, he died in an airplane tragedy that claimed the lives of the Marshall football team and staff. He was inducted into the College Football Hall of Fame in 1999. His number was retired prior to the 1971 season.



## **73** JIM PYNE

Center Jim Pyne became Virginia Tech's first unanimous All-American when he made all five major teams that were selected in 1993. In addition to All-America honors, Pyne was named winner of the Dudley Award as Virginia's Player of the Year. During his four seasons at Tech, he established himself as one of the Hokies' top linemen of all time, leading the charge for the 1993 team that

rewrote the school record books for scoring and total offense. Pyne started 35 consecutive games and 41 of the 42 Tech games in which he played. He allowed just one quarterback sack by the man he was assigned to block during more than 2,700 career snaps. Pyne spent nine seasons as an NFL lineman before becoming an assistant coach in the pro ranks.

## BEAMER AMONG FIVE WHO HAVE HAD JERSEYS RETIRED

In 2002, the Virginia Tech Athletics Department developed a new policy on retiring football jerseys. This special honor is bestowed to acknowledge an individual who has won an established national award in their sport, while allowing the number to continue to be worn by others. Tech no longer retires numbers. That year, three jerseys were retired in ceremonies. The jerseys of Frank Beamer, Cornell Brown and Michael Vick were the first to be honored. In 2006, Jake Grove had the same honor bestowed upon him. Corey Moore's jersey has been retired since 2009.



Frank Beamer Sept. 12, 2002 Winner of eight national coach of the year awards following Tech's 1999 season.



Michael Vick Sept. 1, 2002 Won 2000 ESPY as College Football's Performer of the Year.



Cornell Brown
Nov. 20, 2002
Named 1995 National Defensive
Player of the Year by Football News
in 1995



Jake Grove Sept. 23, 2006 Winner of the 2003 Rimington Trophy, given to the nation's top collegiate center.



**Corey Moore** Oct. 23, 2010 Winner of the 1999 Lombardi and Bronko Nagurski Awards

## YEAR-BY-YEAR SCORES & RESULTS

### 1890s

### 1892 (1-1)

Coach: E.A. Smyth					
10/21	hW	14-10	St. Albans		
10/29	aL	0-10	St. Albans		
VT 14-20					

### 1893 (0-2)

Coach: E.A. Smyth				
10/21	aL	0-6	Emory & Henry	
11/11	nL7	6-34	Randolph-Macon	
	١.			

1894 (4-1) Coach: Joseph Massie					
Coacn:	Joseb	n iviassie			
10/20	hW	16-0	Emory & Henry		
10/29	hW	36-0	Roanoke College		
11/10	hW	42-0	St. Albans		
11/17	aW	12-0	St. Albans		
11/30	nL8	6-10	VMI		
VT 112-10					

### 1895 (4-2)

Coach: A.C. Jones				
10/05	aL	0-38	Virginia	
10/12	hW	12-0	St. Albans	
10/26	aW	30-0	W&L	
11/09	aW	16-2	Roanoke YMCA	
11/16	nL9	5-32	UNC	
11/28	nW3	6-4	VMI	
VT 60-76				

### 1896 (5-2-1)

Coucii. A.C. Joiles						
10/10	hW	20-0	Alleghany Inst.			
10/20	hW	12-0	Roanoke College			
10/24	nT10	0-0	UNC			
10/31	aL	0-44	Virginia			
11/02	nW3	46-0	Hampden-Sydney			
11/14	aL	4-6	Tennessee			
11/16	nW11	52-0	Maryville College			
11/26	nW1	24-0	VMI			
VT 158-50						

### 1897 (5-2)

Coach: Charles Firth				
10/16	hW	54-0	King College	
10/30	nW10	4-0	UNC	
11/02	hW	41-0	Roanoke College	
11/06	nL4	4-18	Maryland-Baltimore	
11/13	aW	36-0	Richmond	
11/15	aW	10-0	Hampden-Sydney	
11/25	nL1	0-18	Tennessee	
	VT 14	49-36		

### 1898 (3-2)

Coach:	J. Lew	is Ingles	
11/04	nL5	6-28	UNC
11/05	aW	17-0	Guilford
11/07	nL3	0-23	Maryland-Baltimore
11/11	hW	58-0	King College
11/12	hW	29-0	Bellevue
	VT	110-51	

### 1899 (4-1)

Coach:	James	Morriso	n	
10/13	hW	21-0	St. Albans	
10/27	aW	5-0	Tennessee	
11/11	aL	0-28	Virginia	
11/18	nW1	45-0	Roanoke College	
11/25	nW1	35-0	W&L	
VT 106-28				
	10/13 10/27 11/11 11/18	10/13 hW 10/27 aW 11/11 aL 11/18 nW1 11/25 nW1	Coach: James Morriso 10/13 hW 21-0 10/27 aW 5-0 11/11 aL 0-28 11/18 nW1 45-0 11/25 nW1 35-0 VT 106-28	

### 1900s

### 1900 (3-3-1)

1900 (3-3-1)					
Coach.	Coach. Dr. Davis				
10/06	hW	21-0	St. Albans		
10/20	aW	16-6	St. Albans		
10/25	aW	18-2	N.C. State		
10/27	aT	0-0	UNC		
11/14	aL	5-17	Virginia		
11/24	nL9	5-12	Clemson		
11/25	nL1	0-5	VMI		
VT 65-42					

### 1901 (6-1)

(	Coach:	A.B. Mo	orrison		
9	9/28	aW	16-0	Roanoke College	
	10/12	hW	11-0	W&L	
	10/19	aW	32-6	Georgetown	
	10/26	hL	0-16	Virginia	
:	10/31	nW12	17-11	Clemson	
:	11/16	nW2	18-0	Maryland-Baltimore	
:	11/28	nW4	21-0	VMI	
	VT 115-33				

1902 (3-2-1)					
Coach:	R.R. Br				
10/11	nL3	0-6	W&L		
10/18	hW	11-6	N.C. State		
10/25	nT1	0-0	UNC		
11/08	hW	28-0	Georgetown		
11/15	aL	0-6	Virginia		
11/27	nW4	50-5	VMI		
VT 89-23					

### 1903 (5-1)

1303 (3 1)				
Coach: C. A. Lueder				
10/14	hW	29-0	St. Albans	
10/17	hW	21-0	N.C. State	
10/24	nL2	0-21	Virginia	
11/07	nW4	21-0	UNC	
11/21	aW	11-0	Navy	
11/25	nW1	26-0	Davidson	
VT 108-21				

### 1904 (5-3)

Coach:	John O				
10/01	hW	18-0	Richmond		
10/07	hW	24-0	W&L		
10/12	hW	32-0	Nashville		
10/22	hW	30-0	William & Mary		
10/29	hL	0-6	UNC		
11/05	nL2	0-5	Virginia		
11/19	aL	0-11	Navy		
11/24	nW1	17-5	VMI		
VT 121-27					

### 1905 (9-1)

1303 (3 1)					
Coach: C.P. Miles					
9/30	hW	86-0	Roanoke College		
10/06	hW	12-0	Cumberland		
10/14	aW	16-6	Army		
10/21	hW	56-0	Gallaudet		
10/28	nW2	35-6	UNC		
11/04	aW	11-0	Virginia		
11/11	hW	15-0	W&L		
11/18	nW1	34-0	South Carolina		
11/25	aL	6-12	Navy		
11/30	nW2	34-0	VMI		
	VT 3				

### 1906 (5-2-2)

1900 (3-2-2)					
Coach:	C.P. Mi	les			
10/06	nW1	12-0	William & Mary		
10/08	hW	28-0	William & Mary		
10/13	aT	0-0	Clemson		
10/27	nT2	0-0	UNC		
11/03	hW	18-0	Roanoke College		

11/10	nL4	0-10	Bucknell		
11/17	hW	10-0	Davidson		
11/24	aL	0-5	Navy		
11/29	nW2	6-0	N.C. State		
VT 74-15					

### 1907 (7-2)

Coach: C.R. Williams				
10/05	hW	33-0	Roanoke College	
10/12	hW	18-0	Hampden-Sydney	
10/19	nW3	5-0	W&L	
10/20	nL1	5-12	Davidson	
11/02	nW2	20-0	Georgetown	
11/09	nW1	22-0	VMI	
11/16	hW	34-0	G-W	
11/23	aL	0-12	Navy	
11/28	nW2	20-6	UNC	
	VT 1	57-30		

### 1908 (5-4)

,					
Coach: R.M. Brown					
hW	50-0	Hampden-Sydn			
aW	6-0	Clemson			
aL	4-10	Princeton			
nW1	10-0	VMI			
nW3	15-4	W&L			
nW2	10-0	UNC			
hL	0-6	G-W			
aL	4-15	Navy			
nL4	5-6	N.C. State			
VT 104-41					
	hW aW aL nW1 nW3 nW2 hL aL nL4	hW 50-0 aW 6-0 aL 4-10 nW1 10-0 nW3 15-4 nW2 10-0 hL 0-6 aL 4-15 nL4 5-6			

### 1909 (6-1)

Coach: Branch Bocock					
10/02	hW	6-0	Clemson		
10/13	aL	6-8	Princeton		
10/23	aW	52-0	Richmond		
10/30	nW3	34-6	W&L		
11/06	nW2	15-0	UNC		
11/13	aW	17-8	G-W		
11/25	nW4	18-5	N.C. State		
\/T 1/18-27					

### 1910s

### 1910 (6-2)

	· -,		
Coach:	Branch	Bocock	
10/01	hW	18-0	Hampden-Sydn
10/05	hW	16-6	Davidson
10/15	hW	13-0	Western Md.
10/22	aL	0-3	Navy
10/29	nW1	23-0	W&L
11/05	nW2	20-0	UNC
11/12	nW3	16-5	G-W
11/24	nL4	3-5	N.C. State
	VT 1		

### 1011 /6-1-2\

1911 (0-1-2)						
Coach: L.W. Reiss						
9/30	hW	16-0	Hampden-Sydney			
10/06	nW4	12-0	Maryland-Baltimore			
10/14	aL	0-33	Yale			
10/21	hW	94-0	Roanoke College			
10/28	nT1	5-5	W&L			
11/04	nT2	0-0	UNC			
11/11	hW	36-11	Tennessee			
11/18	hW	10-3	Morris Harvey			
11/30	nW4	3-0	N.C. State			
	VT	176-52				

1912 (	5-4)		
Coach:	Branch	Bocock	
9/30	hW	40-0	Roanoke College
10/05	hW	42-7	Hampden-Sydney
10/12	aL	0-31	Princeton
10/19	hW	44-0	Western Md.
10/26	nW19	26-0	UNC
	Coach: 9/30 10/05 10/12 10/19	9/30 hW 10/05 hW 10/12 aL 10/19 hW	Coach: Branch Bocock 9/30 hW 40-0 10/05 hW 42-7 10/12 aL 0-31

11/02 11/09 11/16 11/28	nL1 hW	0-10 6-20 41-0	MCV W&L West Virginia
11/28	aL	3-24	Georgetown
	VT		

### 1913 (7-1-1)

Coach: Branch Bocock					
9/27	hW	26-0	Roanoke College		
10/04	hW	14-0	Hampden-Sydney		
10/11	hW	34-13	Mississippi		
10/18	hW	20-12	VPI Stars		
10/25	nW5	14-7	UNC		
11/01	nL1	0-21	W&L		
11/08	hW	47-0	Marshall		
11/15	hW	14-0	Morris Harvey		
11/27	nT1	6-6	VMI		
	VT	175-59			

### 1914 (6-2-1)

1317(	0-2-1,		
Coach:	Branch	Bocock	
9/26	hW	35-0	King College
10/03	hW	13-0	Randolph-Macon
10/10	hW	22-0	Hampden-Sydney
10/17	nL16	0-13	W. Va. Wesleyan
10/24	hT	7-7	Roanoke College
10/31	nL1	6-7	W&L
11/07	hW	54-6	Marshall
11/14	nW1	3-0	N.C. State
11/26	nW1	3-0	VMI
	VT 1	43-33	

### 1915 (4-4)

Coach: Branch Bocock					
9/26	hW	26-0	Roanoke College		
10/02	hW	19-3	Randolph-Macon		
10/09	hW	19-0	Hampden-Sydney		
10/16	nL1	0-13	W&L		
10/23	aL	0-20	Navy		
10/30	aL	0-45	Cornell		
11/13	aL	0-19	West Virginia		
11/25	nW1	27-9	VMI		
VT 91-109					

### 1916 (7-2)

Coach: Jack Ingersoll					
9/30	hW	13-0	Richmond		
10/07	hW	10-0	Hampden-Sydney		
10/14	nL16	0-20	West Virginia		
10/20	aL	0-19	Yale		
10/28	nW4	40-0	N.C. State		
11/04	nW1	14-7	UNC		
11/11	hW	52-0	Wake Forest		
11/18	hW	41-0	Roanoke College		
11/30	nW1	23-14	VMI		
VT 193-60					

### 1917 (6-2-1)

	Coacn:	Charles	Bernier	
	10/06	hW	12-0	Hampden-Sydney
	10/13	hW	59-6	Emory & Henry
	10/20	hW	13-7	Davidson
	10/27	aL	0-28	Georgetown
	11/03	hW	50-0	Wake Forest
	11/10	nL13	3-27	West Virginia
	11/17	nT4	7-7	N.C. State
	11/24	hW	70-0	Roanoke College
	11/29	nW1	6-0	VMI
VT 220-75				

### 1918 (7-0)

Coach:	Coach: Charles Bernier						
10/19	hW	30-0	Belmont Ath. Club				
10/26	hW	33-6	Camp Humphreys				
11/02	nW1	13-0	W&L				
11/09	hW	27-0	Wake Forest				
11/16	nW4	25-0	N.C. State				

11/23	aW	18-7	UNC (club team)
11/28	nW1	6-0	VMI
	VT 1	52-13	

### 1919 (5-4) Coach: Charles Bernier

Coacii.	Citatio		
10/04	hW	13-0	Hampden-Sydne
10/11	hW	21-0	Richmond
10/18	aL	7-33	Georgetown
10/25	aW	6-0	Maryland
11/01	nL3	0-3	W&L
11/08	hW	40-0	Wake Forest
11/15	nL4	0-3	N.C. State
11/22	hW	99-0	Emory & Henry
11/27	nL1	0-13	VMI
	VT	186-52	

### 1920s

### 1920 (4-6)

Coach:	Stanley		
9/25	hW	35-0	Hampden-Sydney
10/02	hW	21-0	William & Mary
10/09	hW	75-6	Emory & Henry
10/16	aL	6-19	Rutgers
10/23	hL	0-7	Maryland
10/30	nL3	0-13	W&L
11/06	aW	21-0	Richmond
11/11	nL4	6-14	N.C. State
11/20	nL17	0-28	Centre
11/25	nL1	7-24	VMI
	VT 17		

### 1921 (7-3)

Coach:	B.C. Cu	bbage	
9/24	hW	14-6	Hampden-Sydne
10/01	hW	14-0	William & Mary
10/08	aL	0-14	Centre
10/15	aW	34-0	Richmond
10/22	nL18	7-10	Maryland
10/29	nL3	0-3	W&L
11/05	hW	54-7	Morris Harvey
11/11	nW4	7-3	N.C. State
11/19	hW	35-0	Roanoke College
11/24	nW1	26-7	VMI

### 1922 (8-1-1)

Coach: B.C. Cubbage					
9/23	hW	38-0	Hampden-Sydney		
9/30	hW	25-0	King College		
10/07	hW	20-6	William & Mary		
10/14	nL2	6-10	Centre		
10/21	aT	7-7	Davidson		
10/28	hW	73-0	Catholic U.		
11/04	hW	21-0	Maryland		
11/11	nW4	24-0	N.C. State		
11/18	nW3	41-6	W&L		
11/30	nW1	7-3	VMI		
	VT 2	62-32			

VT 191-50

1923 (	6-3)		
Coach:	B.C. Cu	ıbbage	
9/29	hW	29-0	Hampden-Sydney
10/06	hW	7-0	Davidson
10/13	aL	17-21	3rd Corps Area
10/20	nW18	16-7	Maryland
10/27	nL3	0-12	W&L
11/03	hW	25-6	Clemson
11/10	nW4	16-0	N.C. State
11/17	aW	6-3	Virginia
11/29	nL1	0-6	VMI
	VT 1	116-55	

hokiesports.com

## YEAR-BY-YEAR SCORES & RESULTS

1924 (	1924 (4-2-3)					
Coach:	Coach: B.C. Cubbage					
9/27	hW	28-0	Richmond			
10/04	hW	10-0	Hampden-Sydney			
10/11	nT2	0-0	Auburn			
10/17	nW18	12-0	Maryland			
10/25	nT3	0-0	W&L			
11/01	aW	50-6	Clemson			
11/08	aL	3-6	N.C. State			
11/15	hL	0-6	Virginia			
11/27	nT1	0-0	VMI			
	VT 10	03-18				

### 1925 (5-3-2) Coach: B.C. Cubbage

Coucii.	D.C. Cui	Juge	
9/19	hW	10-0	Lynchburg Colle
9/26	hT	0-0	Roanoke Colleg
10/03	hW	13-3	Hampden-Sydne
10/10	aL	0-19	Auburn
10/17	nW18	3-0	Maryland
10/24	nL3	0-20	W&L
10/31	nW2	6-0	South Carolina
11/07	hT	0-0	N.C. State
11/14	aL	0-10	Virginia
11/26	nW1	7-0	VMI
	VT 3	39-52	

### 1926 (5-3-1)

Coach: A.F. Gustafson				
9/25	hW	47-0	Roanoke College	
10/02	hW	30-0	Hampden-Sydne	
10/09	aL	0-21	Dartmouth	
10/16	nW4	24-8	Maryland	
10/23	hW	6-0	Virginia	
10/30	aT	13-13	Kentucky	
11/06	nL2	0-19	South Carolina	
11/13	nL3	0-13	W&L	
11/25	nW1	14-7	VMI	
	VT :			

### 1927 (5-4)

Coach:	A.F. Gu		
9/24	hW	21-2	Roanoke College
10/01	hW	13-0	Hampden-Sydney
10/08	aW	6-0	Colgate
10/15	nL4	7-13	Maryland
10/22	aL	0-7	Virginia
10/29	aL	13-14	Chattanooga
11/05	nW2	35-0	South Carolina
11/12	hW	21-0	W&L
11/24	nL1	9-12	VMI
	VT :		

### 1928 (7-2)

Coach: A.F. Gustafson					
9/29	hW	34-7	Roanoke College		
10/06	hW	32-7	Hampden-Sydney		
10/13	aL	14-35	Colgate		
10/20	aW	16-14	UNC		
10/27	hW	54-0	King College		
11/03	nW4	9-6	Maryland		
11/10	hW	20-0	Virginia		
11/17	aW	13-7	W&L		
11/29	nL1	6-16	VMI		
	VT:	198-92			

### 1929 (5-4)

	,		
Coach:	A.F. Gu	ustafson	
9/28	hW	19-0	Roanoke College
10/05	hW	37-6	Hampden-Sydney
10/12	aL	8-14	Pennsylvania
10/19	nW2	25-14	William & Mary
10/26	aL	13-38	UNC
11/02	nW3	36-6	W&L
11/09	aW	32-12	Virginia
11/16	nL4	0-24	Maryland
11/28	nL1	0-14	VMI

VT 170-128

### **1930**s

1930 (5-3-1)					
Coach:	O.E. N	eale			
9/24	hW	9-0	Roanoke College		
10/04	hL	21-39	UNC		
10/11	aL	0-40	Vanderbilt		
10/18	nW2	7-6	William & Mary		
10/25	aW	20-19	Davidson		
11/01	aT	0-0	W&L		
11/08	hW	34-13	Virginia		
11/15	nL4	7-13	Maryland		
11/27	nW1	24-0	VMI		

### 1931 (3-4-2)

VT 122-130

Coach: O.E. Neale					
9/26	hW	33-0	King College		
10/03	aL	0-40	Georgia		
10/10	hW	18-6	Davidson		
10/17	nT2	6-6	William & Mary		
10/24	aL	6-20	Kentucky		
10/31	hL	0-20	Maryland		
11/07	nL1	0-6	W&L		
11/14	aT	0-0	Virginia		
11/26	nW1	13-6	VMI		
	VT 7				

### 1932 (8-1)

Coach:	Henry	B. Redd	
9/24	hW	32-7	Roanoke College
10/01	aW	7-6	Georgia
10/08	aW	23-0	Maryland
10/15	nW2	7-0	William & Mary
10/22	hW	7-0	Kentucky
10/29	aW	32-6	W&L
11/05	aL	6-9	Alabama
11/12	hW	13-0	Virginia
11/24	nW1	26-0	VMI
	VT 1	.53-28	

### 1933 (4-3-3)

1933 (	, <del>-</del> -3-3	,	
Coach:	Henry	B. Redd	
9/23	hW	7-0	Roanoke College
9/30	aL	0-27	Tennessee
10/07	nW4	14-0	Maryland
10/14	nW2	13-7	William & Mary
10/21	aW	7-0	Richmond
10/28	hL	0-12	South Carolina
11/04	hT	7-7	W&L
11/11	aL	0-27	Alabama
11/18	aT	6-6	Virginia
11/30	nT1	0-0	VMI
	VT		

### 1934 (5-5)

Coach:	Henry	B. Redd	
9/22	hW	21-0	Roanoke College
9/29	aL	0-34	Temple
10/06	hL	13-20	Florida
10/13	nW2	6-0	William & Mary
10/20	nL4	9-14	Maryland
10/27	aL	7-13	W&L
11/03	aL	0-20	South Carolina
11/10	nW21	7-6	N.C. State
11/17	hW	19-6	Virginia
11/29	nW1	13-0	VMI
	VT 9	5-113	

### 1935 (4-3-2)

Coach:	Henry		
9/21	hW	7-0	Roanoke College
9/28	hL	7-28	Clemson
10/05	nL23	0-7	Maryland
10/12	nT2	0-0	William & Mary
10/26	nW6	15-0	W&L
11/02	hW	27-0	South Carolina
11/09	nL21	0-6	N.C. State
11/16	aT	0-0	Virginia
11/28	nW1	12-6	VMI
	VT		

### 1936 (5-5)

Coach:	Henry	B. Redd	
9/17	hW	16-7	Roanoke College
9/26	aL	0-20	Clemson
10/03	nL1	0-6	Maryland
10/10	nW2	14-0	William & Mary
10/17	aL	0-14	South Carolina
10/24	aL	0-13	N.C. State
10/31	hW	20-7	Richmond
11/07	aL	0-27	W&L
11/14	hW	7-6	Virginia
11/26	nW1	6-0	VMI
	VT 6		

## **1937 (5-5)**Coach: Henry B. Redd

Coacn:	Henry I	s. keaa	
9/18	hW	27-7	Roanoke College
9/25	nL15	0-25	Duke
10/02	aL	0-27	Tennessee
10/09	nL2	0-12	William & Mary
10/16	aL	7-13	N.C. State
10/23	hW	19-7	W&L
10/30	hW	31-0	Hampden-Sydney
11/06	aL	7-12	Richmond
11/13	aW	14-7	Virginia
11/25	nW1	12-6	VMI
	VT 11		

### 1938 (3-5-2)

Coach: Henry B. Redd						
	9/17	hW	33-0	Emory & Henry		
	9/24	nL15	0-18	Duke		
	10/01	aL	0-39	Army		
	10/08	nW2	27-0	William & Mar		
	10/15	hL	6-14	Virginia		
	10/22	aL	0-6	W&L		
	10/29	hW	7-0	N.C. State		
	11/05	aL	0-7	UNC		
	11/11	aT	0-0	Richmond		
	11/24	nT1	2-2	VMI		
	VT 75-86					

### 1939 (4-5-1)

Coach:	Henry E		
9/23	hW	26-0	Randolph-Macon
9/30	aL	0-20	Marshall
10/07	nL4	6-13	UNC
10/14	nT2	6-6	William & Mary
10/21	hW	28-0	Centre
10/28	nL3	0-6	W&L
11/04	hW	20-7	Furman
11/11	aL	0-13	Richmond
11/18	aW	13-0	Virginia
11/30	nL1	7-19	VMI
	VT 1	06-84	

### 1940s

### 1940 (5-5)

1340	(5 5)		
Coach:	Henry	B. Redd	
9/21	hW	34-12	Catawba
9/28	aL	7-13	Marshall
10/05	hL	7-13	Richmond
10/12	nL2	13-20	William & Mary
10/19	aL	4-46	Georgetown
10/26	nW3	21-0	W&L
11/02	nW4	6-0	Virginia
11/09	hW	38-21	Furman
11/16	aW	10-6	Centre
11/21	nL1	0-14	VMI
	VT 1	40-145	

### 1941 (6-4)

Coach:	James		
9/20	hW	22-2	Catawba
9/27	nL17	14-37	Kentucky
10/04	hW	3-0	Georgetown
10/11	nL2	7-16	William & Mary
10/18	aW	16-0	Davidson
10/25	nW3	13-3	W&L

1/01	nL4	0-34	Virginia
11/08	nW5	14-13	N.C. State
1/20	nL3	10-15	VMI
11/29	hW	13-0	Richmond
	VT 13		

### 1942 (7-2-1)

1342	1342 (/-2-1)				
Coaches: S.D. Tilson/H.M. McEver					
9/19	hW	28-14	Catawba		
9/26	aW	7-6	Furman		
10/03	hL	7-21	William & Mar		
10/10	hW	16-0	Davidson		
10/17	nT1	21-21	Kentucky		
10/24	nW3	19-6	W&L		
10/31	nW4	20-14	Virginia		
11/07	aW	16-7	Richmond		
11/14	aL	7-19	Army		
11/26	nW1	20-6	VMI		
	VT 1				

### 1945 (2-6)

Coach: H.M. McEver						
10/06	nL1	0-14	UNC			
10/13	nL2	0-38	William & Mary			
10/20	hW	21-13	Maryland			
10/27	nL1	13-31	Virginia			
11/03	aL	0-6	N.C. State			
11/10	aL	0-35	Clemson			
11/17	hW	44-6	Richmond			
11/22	nL1	0-7	VMI			
	VT					

1946 (3-4-3)					
Coach:	Coach: James R. Kitts				
9/28	aT	14-14	UNC		
10/05	nT1	21-21	Virginia		
10/12	aL	0-49	William & Mar		
10/18	aL	0-6	Maryland		
10/26	hW	14-6	N.C. State		
11/02	hL	7-14	Clemson		
11/09	nW3	13-7	W&L		
11/16	aT	7-7	Richmond		
11/28	nW1	20-7	VMI		
VT 96-131					

### Sun Bowl

(Jan. 1, 1947 at El Paso, Texas) nL 6-18 Cincinnati

### 1947 (4-5)

Coacn:	James	K. KIπs	
9/27	hW	20-6	Furman
10/04	nL1	7-41	Virginia
10/11	nL2	7-21	William & Mary
10/18	aL	0-40	Army
10/25	hL	19-21	Maryland
10/31	aW	42-6	G-W
11/08	nW3	27-14	W&L
11/15	hW	26-14	Richmond
11/27	nL1	14-28	VMI

VT 162-191

### 1948 (0-8-1)

Coach: Robert C. McNeish					
9/25	hL	0-13	G-W		
10/02	nL1	0-28	Virginia		
10/09	nL18	0-28	Maryland		
10/16	hL	0-30	William & Mary		
10/23	nL1	0-7	Duke		
10/30	aL	7-49	Army		
11/06	nL3	7-14	W&L		
11/13	aT	7-7	Richmond		
11/25	nL1	7-33	VMI		
	VT 28-209				

### 1949 (1-7-2)

Coach: Robert C. McNeish				
9/17	nL22	14-33	Quantico	
9/24	hL	7-34	Maryland	
10/01	aL	13-39	William & Mary	
10/08	nL1	0-26	Virginia	
10/15	hL	14-24	G-W	

10/22	aL	7-55	Duke		
10/29	nL4	13-14	N.C. State		
1/05	nT3	6-6	W&L		
1/12	aW	28-13	Richmond		
1/24	nT1	28-28	VMI		
VT 130-272					

### 1950s

### 1950 (0-10)

	•	•	
Coache	es: Rob	ert C. M	cNeish/
Allan N	1. Lear	ned	
9/30	hL	21-61	Quantico
10/07	nL1	6-45	Virginia
10/13	aL	7-42	G-W
10/21	hL	0-54	William & Mary
10/28	aL	6-34	N.C. State
11/04	aL	7-25	W&L
11/11	hL	12-32	Richmond
11/18	nL5	6-47	Duke
11/23	nL1	0-27	VMI
12/02	aL	7-63	Maryland
	VT	72-430	

1951 (2-8)						
Coach	Coach: Frank O. Moseley					
9/15	nW6	18-12	Marshall			
9/29	hL	20-32	Davidson			
10/06	nL1	0-33	Virginia			
10/12	nL22	13-38	G-W			
10/20	nL4	6-55	Duke			
10/27	hL	14-19	N.C. State			
11/03	nL2	0-60	W&L			
11/10	aL	7-28	William & Mary			
11/17	hW	20-14	Richmond			
11/22	nL1	7-20	VMI			
	VT 105-311					

### 1952 (5-6)

1002					
Coach: Frank O. Moseley					
9/13	nW6	19-14	Marshall		
9/20	aW	27-14	Davidson		
9/27	aW	14-7	The Citadel		
10/04	nL1	0-42	Virginia		
10/11	aL	0-33	Alabama		
10/18	hL	0-6	G-W		
10/25	aL	27-34	W&L		
11/01	aW	20-2	Richmond		
11/08	hL	15-35	William & Mary		
11/15	aL	7-27	West Virginia		
11/27	nW1	26-7	VMI		
	VT 1	55-221			

1953 (5-5)							
Coach:	Coach: Frank O. Moseley						
9/19	nW6	7-0	Marshall				
9/26	aW	20-6	Virginia				
10/03	aL	13-20	Rutgers				
10/10	hW	21-7	Richmond				
10/17	aL	7-13	William & Mary				
10/24	hW	32-12	W&L				
10/30	nW1	22-0	The Citadel				
11/07	nL6	7-12	West Virginia				
11/13	aL	0-26	Miami (Fla.)				
11/26	nL1	13-28	VMI				
	VT 1/12-12/						

1954	1954 (8-0-1)						
Coach:	Coach: Frank O. Moseley						
9/18	hW	30-21	N.C. State				
9/25	nW2	32-0	Wake Forest				
10/02	aW	18-7	Clemson				
10/16	aW	19-12	Richmond				
10/23	nW1	6-0	Virginia				
10/30	hT	7-7	William & Mar				
11/05	aW	20-13	G-W				
11/13	hW	20-6	Waynesburg				
11/25	nW1	46-9	VMI				
	VT :	198-75					

1955 (6-3-1)						
Coach:	Coach: Frank O. Moseley					
9/17	aL	0-13	Wake Forest			
9/24	aW	33-0	Pennsylvania			
10/01	aW	14-7	William & Mary			
10/08	aW	24-20	Florida State			
10/15	hT	7-7	Richmond			
10/22	nW1	17-13	Virginia			
10/29	hL	7-13	G-W			
11/05	nL1	16-21	Clemson			
11/12	nW6	34-26	N.C. State			
11/24	nW1	39-13	VMI			
	VT 191-133					

### 1956 (7-2-1)

	1930 (	,/-2-1	,			
	Coach: Frank O. Moseley					
	9/15	nW6	37-2	East Carolina		
	9/22	aL	14-21	Tulane		
	9/29	nW4	35-6	N.C. State		
	10/06	aW	20-7	Florida State		
	10/13	hW	34-7	William & Mary		
	10/20	aW	46-14	Richmond		
	10/27	nW1	14-7	Virginia		
	11/03	aL	6-21	Clemson		
	11/10	hT	13-13	Wake Forest		
	11/22	nW1	45-0	VMI		
VT 264-98						

### 1957 (4-6)

Coach: Frank O. Moseley					
9/20	aW	14-13	Tulane		
9/28	aL	0-14	West Virginia		
10/05	aL	7-13	William & Mary		
10/12	hW	21-14	Villanova		
10/19	nL2	7-38	Virginia		
10/26	aL	7-20	Florida State		
11/02	hW	42-7	Richmond		
11/09	aW	10-3	Wake Forest		
11/16	nL1	0-12	N.C. State		
11/28	nL1	6-14	VMI		
VT 114-148					

### 1958 (5-4-1)

Coach: Frank O. Moseley					
9/20	nW1	28-12	West Texas State		
9/27	nL4	6-13	Wake Forest		
10/04	hW	27-15	William & Mary		
10/11	nW1	22-13	Virginia		
10/18	aL	0-28	Florida State		
10/25	nL2	20-21	West Virginia		
11/01	aT	14-14	N.C. State		
11/08	hW	27-23	Richmond		
11/15	aL	0-41	Southern Miss		
11/27	nW1	21-16	VMI		
	VT 16	55-196			

### 1959 (6-4)

Coach: Frank O. Moseley					
9/19	nL4	13-15	N.C. State		
9/26	aL	18-27	Wake Forest		
10/03	nW1	20-14	William & Mary		
10/10	hL	6-7	Florida State		
10/17	nW2	40-14	Virginia		
10/24	aW	24-14	Villanova		
10/31	hW	51-29	Richmond		
11/07	aW	26-21	West Texas State		
11/14	aW	12-0	West Virginia		
11/26	nL1	12-37	VMI		
VT 222-178					

### 1960s

### 1960 (6-4)

1300 (0-4)						
Coach:	Coach: Frank O. Moseley					
9/17	aL	14-29	N.C. State			
9/24	nW2	15-0	West Virginia			
10/01	aL	7-13	Clemson			
10/08	hW	22-13	Wake Forest			
10/15	aW	27-0	William & Mary			
10/22	nW1	40-6	Virginia			
10/29	aW	20-0	Richmond			
11/05	hL	7-9	Davidson			
11/11	aL	8-21	G-W			
11/24	nW1	13-12	VMI			
VT 173-103						

### 1961 (4-5)

Coach: Jerry Claiborne						
9/16	nW1	20-6	William & Mary			
10/07	aL	0-28	West Virginia			
10/14	aL	14-27	Tulane			
10/21	nW1	20-0	Virginia			
10/28	hW	10-7	Florida State			
11/04	aL	0-11	Richmond			
11/11	aL	15-24	Wake Forest			
11/17	hW	14-3	G-W			
11/23	nL1	0-6	VMI			
VT 93-112						

1962 (5-5)						
Coach:	Jerry (	Claiborne	<u> </u>			
9/15	aL	0-3	William & Mary			
9/22	nW1	15-14	G-W			
9/29	nL2	0-14	West Virginia			
10/06	nW1	20-15	Virginia			
10/13	hW	13-7	Richmond			
10/20	aL	12-20	Army			
10/27	aL	7-20	Florida State			
11/03	aW	24-22	Tulane			
11/10	hW	37-8	Wake Forest			
11/22	nL1	9-14	VMI			
	VT 13					

### 1963 (8-2)

1903 (	,0-2)				
Coach:	Jerry (	Claiborne	<u> </u>		
9/21	aL	14-33	Kentucky		
9/28	aW	27-0	Wake Forest		
10/05	nW1	10-0	Virginia		
10/11	aW	22-8	G-W		
10/19	hW	28-13	William & Mary		
10/26	aW	31-23	Florida State		
11/02	aW	14-13	Richmond		
11/09	aL	7-13	N.C. State		
11/16	aW	28-3	West Virginia		
11/28	nW1	35-20	VMI		
VT 216-126					

### 1964 (6-4)

Coach: Jerry Claiborne							
9/19	aW	18-14	Tampa				
9/26	nL1	21-38	Wake Forest				
10/03	aL	17-20	Virginia				
10/10	hW	33-0	G-W				
10/17	hL	10-23	West Virginia				
10/24	hW	20-11	Florida State				
10/31	aW	27-20	William & Mary				
11/07	hW	28-19	N.C. State				
11/14	aL	15-20	Syracuse				
11/26	nW1	35-13	VMI				
	VT 2	24-178					

### 1965 (7-3)

Coach: Jerry Claiborne					
nW1	12-3	Wake Forest			
aW	25-7	Richmond			
hW	9-7	William & Mary			
aW	17-12	G-W			
aL	10-21	Vanderbilt			
hW	22-14	Virginia			
aL	6-7	Florida State			
aL	22-31	West Virginia			
hW	21-19	Villanova			
nW1	44-13	VMI			
VT 18	88-134				
	nW1 aW hW aU hW aL hW aL hW aL hW nW1	nW1 12-3 aW 25-7 hW 9-7 aW 17-12 aL 10-21 hW 22-14 aL 6-7 aL 22-31			

1966 (	(8-2-1	)			
Coach:	Jerry C	laiborn	e		
9/17	aL	0-13	Tulane		
9/24	hW	49-0	G-W		
10/01	hT	13-13	West Virginia		
10/08	aW	7-0	Kentucky		
10/15	nW2	21-6	Vanderbilt		
10/22	aW	24-7	Virginia		
10/29	hW	23-21	Florida State		
11/05	aW	11-0	Wake Forest		
11/12	aW	20-18	William & Mary		
11/24	nW1	70-12	VMI		
VT 238-90					
Liberty	Bowl				
(Dec. 1	0, 1966	at Mer	mphis, Tenn.)		
	nL	7-14	Miami (Fla.)		

### 1967 (7-3)

Coach: Jerry Claiborne							
9/16	aW	13-3	Tampa				
9/23	hW	31-7	William & Mar				
9/30	aW	15-3	Kansas State				
10/07	hW	3-0	Villanova				
10/14	aW	24-14	Kentucky				
10/21	hW	45-14	Richmond				
10/28	aW	20-7	West Virginia				
11/04	hL	7-14	Miami (Fla.)				
11/11	aL	15-38	Florida State				
11/23	nL1	10-12	VMI				
VT 183-112							

### 1968 (7-4)

1300 (	,-4,					
Coach: Jerry Claiborne						
9/21	nL14	7-14	Alabama			
9/28	aW	12-0	William & Mary			
10/05	hL	19-34	Kansas State			
10/12	hW	7-6	Wake Forest			
10/18	aL	8-13	Miami (Fla.)			
10/26	hW	27-12	West Virginia			
11/02	aW	40-22	Florida State			
11/09	hW	31-18	Richmond			
11/16	aW	17-6	South Carolina			
11/28	nW1	55-6	VMI			
VT 223-131						
Liberty	Bowl					
(Dec. 14	4, 1968	at Mem	phis, Tenn.)			

nL 17-34 Mississippi

### 1969 (4-5-1)

Coach: Jerry Claiborne						
9/20	hL	13-17	Alabama			
9/27	aL	10-16	Wake Forest			
10/04	aL	10-17	Richmond			
10/11	hL	6-7	Kentucky			
10/18	hL	16-17	South Carolina			
10/25	aW	21-7	Buffalo			
11/01	nW1	48-7	William & Mary			
11/08	hT	10-10	Florida State			
11/15	nW4	48-12	Duke			
11/27	nW1	52-0	VMI			
VT 234-110						

### 1970 (5-6)

Coach: Jerry Claiborne						
9/12	hL	0-7	Virginia			
9/19	nL14	18-51	Alabama			
9/26	hL	20-21	Memphis State			
10/03	aL	7-24	South Carolina			
10/10	aL	9-28	Wake Forest			
10/17	hW	17-14	Tulsa			
10/24	hW	31-14	Buffalo			
10/31	aW	35-14	William & Mary			
11/07	hW	34-7	Villanova			
11/14	aL	8-34	Florida State			
11/21	nW1	20-14	VMI			
	VT 19					
1071 / / 7						

### 1971 (4-7)

,				
Coach:	Coach: Charlie Coffey			
9/18	hL V	Wake Forest		
9/25	aL	16-24	Okla. State	
10/02	hL	3-17	Florida State	
10/09	aL	39-46	Tulsa	
10/16	hW	41-30	William & Mary	
10/23	hW	37-29	Ohio Univ.	
10/30	aL	27-33	Kentucky	
11/06	aW	6-0	Virginia	
11/13	aL	29-56	Houston	
11/20	hL	8-17	Southern Miss	
11/27	nW1	34-0	VMI	
	VT 2			

### 1972 (6-4-1)

		.,	
Coach:	Charli	e Coffey	
9/16	aL	20-24	Virginia
9/23	aL	15-27	Florida Stat
9/30	hW	13-10	SMU
10/07	hT	27-27	Houston
10/14	hW	34-32	Okla. State

10/21	aW	53-21	Ohio Univ.
10/28	nL2	16-17	William & Mary
11/04	hW	27-14	Southern Miss
11/11	hW	45-20	South Carolina
11/18	aL	13-52	Alabama
11/25	aW	44-9	Wake Forest
VT 307-253			

### 1973 (2-9)

13/3	2-3)		
Coach:	Charli	e Coffey	
9/08	hL	24-31	William & Mary
9/15	aL	26-31	Kentucky
9/22	aL	10-24	West Virginia
9/29	aL	6-37	SMU
10/06	hL	24-27	South Carolina
10/12	aL	27-54	Houston
10/20	hW	27-15	Virginia
10/27	aL	6-77	Alabama
11/03	aL	16-49	Memphis State
11/10	hW	36-13	Florida State
11/17	hL	21-22	VMI
	VT 2	23-380	

### 1974 (4-7)

Coach:	Jimm	y Sharpe	
9/14	hL	7-38	Kentucky
9/21	aL	25-28	SMU
9/28	hL	12-49	Houston
10/05	nL2	17-22	VMI
10/12	aW	31-17	South Carolina
10/19	aL	27-28	Virginia
10/26	hW	41-7	Richmond
11/01	aL	7-14	Miami (Fla.)
11/09	aW	34-15	William & Mary
11/16	aW	56-21	Florida State
11/23	hL	21-22	West Virginia
	VT 2	78-261	

### 1975 (8-3)

19/3 (0-3)			
Coach: Jimmy Sharpe			
9/13	aL	8-27	Kentucky
9/20	aL	11-17	Kent State
9/27	hW	21-9	Richmond
10/04	aW	23-16	Auburn
10/11	hW	13-10	Florida State
10/18	hW	24-17	Virginia
10/25	aL	7-10	West Virginia
11/01	nW4	24-7	William & Mary
11/08	aW	34-28	Houston
11/15	hW	33-0	VMI
11/22	hW	40-10	Wake Forest
	VT 2	38-151	

### 1976 (6-5)

Coach:	Coach: Jimmy Sharpe			
9/04	aW	23-6	Wake Forest	
9/11	aL	0-19	Texas A&M	
9/18	hW	16-7	Southern Miss	
10/02	hL	15-27	William & Mary	
10/09	nW2	37-7	VMI	
10/16	aW	14-10	Virginia	
10/23	hW	42-14	Kent State	
10/30	hW	24-7	West Virginia	
11/06	hL	31-35	Tulsa	
11/13	aL	0-16	Richmond	
11/20	aL	21-28	Florida State	
	VT 22	23-176		

### 1977 (3-7-1)

Coach:	Jimmy	Sharpe	
9/17	hL V	T 6-27	Texas A&M
9/24	aL	20-21	Memphis State
10/01	hL	13-31	Clemson
10/08	nW2	17-8	William & Mar
10/15	hT	14-14	Virginia
10/22	aL	14-17	Richmond
10/29	aL	0-32	Kentucky
11/05	hL	21-23	Florida State
11/12	aL	14-20	West Virginia
11/19	hW	28-10	Wake Forest
11/26	hW	27-7	VMI
	VT 1	74-210	

1978 (4-7)				
Coach: Bill Dooley				
9/09	hL	33-35	Tulsa	
0/40	141	20.0	147.1	

9/16	aW	28-6	Wake Forest
9/23	hL	7-18	Auburn
9/30	hW	22-19	William & Mar
10/07	aL	7-38	Clemson
10/14	hW	16-3	West Virginia
10/21	aL	7-17	Virginia
10/28	aL	0-35	Alabama
11/04	hL	0-28	Kentucky
11/11	aL	14-24	Florida State
11/18	hW	28-2	VMI

VT 162-225

### 1979 (5-6) Coach: Bill Dooley

9/08	aW	15-14	Louisville
9/15	hW	41-32	Appalachian St
9/22	hW	35-14	William & Mar
9/29	hL	10-17	Florida State
10/06	hL	14-19	Wake Forest
10/13	hL	0-21	Clemson
10/20	hW	34-0	Richmond
10/27	aL	7-31	Alabama
11/03	aL	23-34	West Virginia
11/10	aL	18-20	Virginia
11/17	hW	27-20	VMI
	VT 2	24-222	

### 1980s

1980	(8-	4)	
Coach:	Bill	Dool	•

		,				
9/06	aW	16-7	Wake Forest			
9/13	hW	35-7	East Tenn. St.			
9/20	hW	7-3	William & Mary			
9/27	hW	38-6	James Madison			
10/04	aL	10-13	Clemson			
10/11	hW	34-7	Rhode Island			
10/18	hW	30-0	Virginia			
10/25	aL	7-18	Richmond			
11/01	hW	34-11	West Virginia			
11/08	aL	7-31	Florida State			
11/15	nW4	21-6	VMI			
	VT 239-109					
0 10 1						

### Peach Bowl (Jan. 2, 1981 at Atlanta, Ga.) nL 10-20 Miami (Fla.)

### 1981 (7-4)

	,					
Coach:	Coach: Bill Dooley					
9/12	hW	28-12	Richmond			
9/19	hW	47-3	William & Mary			
9/26	hW	30-14	Wake Forest			
10/03	hW	17-13	Memphis State			
10/10	aL	7-14	Duke			
10/17	aL	6-27	West Virginia			
10/24	hW	34-12	Appalachian St.			
10/31	aW	29-3	Kentucky			
11/14	aL	14-21	Miami (Fla.)			
11/21	hL	0-6	VMI			
11/28	aW	20-3	Virginia			

VT 232-128

### 1982 (7-4)

1902 (	1302 (7-4)					
Coach:	Coach: Bill Dooley					
9/04	aW	20-9	Richmond			
9/18	hL	8-14	Miami (Fla.)			
9/25	hW	47-3	William & Mary			
10/02	hL	10-13	Wake Forest			
10/09	aW	22-21	Duke			
10/16	hL	6-16	West Virginia			
10/23	hW	34-0	Appalachian St			
10/30	hW	29-3	Kentucky			
11/13	aL	0-45	Vanderbilt			
11/20	nW4	14-3	VMI			
11/25	hW	21-14	Virginia			

VT 211-141

YEAR-BY-	/EAR <b>Scof</b>	RES & RES	ULTS	
<b>1983 (9-2)</b> Coach: Bill Dooley	1988 (3-8) Coach: Frank Beamer	9/11 aW 63-21 Pittsburgh 9/18 aL 2-21 Miami (Fla.)	11/29 aL 20-34 Virginia VT 321-185	2002 (10-4) Coach: Frank Beamer
9/10 hL 6-13 Wake Forest	9/03 aL 7-40 Clemson	9/25 hW 55-28 Maryland	Gator Bowl	8/25 hW 63-7 Arkansas State
9/17 aW 17-10 Memphis State 9/24 hW 28-0 VMI	9/10 hW 27-16 East Carolina 9/17 aL 13-35 Southern Miss	10/02 aL 13-14 West Virginia 10/16 hW 55-7 Temple	(Jan. 1, 1998 at Jacksonville, Fla.) nL 3-42 North Carolina	9/01 hW 26-8 LSU 9/12 hW 47-21 Marshall
10/01 hW 31-0 Louisville	9/24 aL 0-35 Syracuse	10/23 hW 49-42 Rutgers	3 12 110/11/ 64/5///	9/21 aW 13-3 Texas A&M
10/08 hW 27-14 Duke	10/01 hL 10-22 West Virginia	10/30 hW 31-12 East Carolina	1998 (9-3)	9/28 aW 30-0 Western Michigan
10/15 aL 0-13 West Virginia	10/08 hL 24-26 South Carolina	11/06 aL 34-48 Boston College	Coach: Frank Beamer 9/05 hW 38-3 East Carolina	10/10 aW 28-23 Boston College
10/22 hW 38-0 Richmond 10/29 hW 59-21 William & Mary	10/15 aW 41-14 Cincinnati 10/29 hL 10-16 Virginia	11/13 hW 45-24 Syracuse 11/20 aW 20-17 Virginia	9/05 hW 38-3 East Carolina 9/12 aW 37-0 Clemson	10/19 hW 35-14 Rutgers 10/26 hW 20-10 Temple
11/05 aW 26-10 Tulane	11/05 aL 3-13 Louisville	VT 400-250	9/19 aW 27-20 Miami (Fla.) (OT)	11/02 hL 21-28 Pittsburgh
11/12 hW 21-10 Vanderbilt	11/12 aL 14-41 Florida State	Independence Bowl	9/26 hW 27-7 Pittsburgh	11/09 aL 42-50 Syracuse (3OT)
11/19 aW 48-0 Virginia	11/19 hW 27-6 James Madison	(Dec. 31, 1993 at Shreveport, La.) nW 45-20 Indiana	10/08 aW 17-0 Boston College 10/17 hL 24-28 Temple	11/20 hL 18-21 West Virginia
VT 301-91	VT 176-264	11VV 45-20 IIIdiana	10/17 hL 24-28 Temple 10/24 aW 41-0 UAB	11/30 hW 21-9 Virginia 12/07 aL 45-56 Miami
1984 (8-4)	1989 (6-4-1)	1994 (8-4)	10/31 hW 27-13 West Virginia	San Francisco Bowl
Coach: Bill Dooley	Coach: Frank Beamer	Coach: Frank Beamer	11/14 aL 26-28 Syracuse	(Dec. 31, 2002 at San Francisco, Calif.)
9/08 aW 21-20 Wake Forest 9/15 hL 7-14 West Virginia	9/02 hW 29-3 Akron 9/09 aT 17-17 South Carolina	9/03 hW 34-7 Arkansas State 9/10 aW 24-14 Southern Miss	11/21 hW 47-7 Rutgers 11/28 hL 32-36 Virginia	nW 20-13 Air Force VT 429-263
9/22 hW 21-13 Richmond	9/09 aT 17-17 South Carolina 9/16 hL 7-27 Clemson	9/17 aW 12-7 Boston College	VT 343-142	V1 429-203
9/29 hL 23-26 Virginia	9/23 hW 23-0 Temple	9/22 hW 34-6 West Virginia	Music City Bowl	2003 (8-5)
10/06 nW4 54-7 VMI 10/13 hW 27-0 Duke	10/07 aW 12-10 West Virginia	10/01 aL 20-28 Syracuse	(Dec. 29, 1998 at Nashville, Tenn.)	Coach: Frank Beamer
10/13 hW 27-0 Duke 10/20 hW 38-14 William & Mary	10/14 hL 7-41 Florida State 10/21 aL 10-14 East Carolina	10/08 hW 41-13 Temple 10/15 aW 27-20 East Carolina	nW 38-7 Alabama	8/31 hW 49-28 UCF 9/06 hW 43-0 James Madison
10/27 aW 9-7 Temple	10/21 at 10-14 tast carollila 10/28 hW 30-13 Tulane	10/22 hW 45-7 Pittsburgh	1999 (11-1)	9/18 hW 35-19 Texas A&M
11/03 hW 13-6 Tulane	11/04 hW 18-0 Vanderbilt	10/29 aL 3-24 Miami (Fla.)	Coach: Frank Beamer	9/27 hW 47-13 Connecticut
11/10 aL 10-17 Clemson 11/17 aW 23-3 Vanderbilt	11/11 aL 25-32 Virginia	11/12 hW 41-34 Rutgers	9/04 hW 47-0 James Madison	10/04 aW 48-22 Rutgers
VT 246-127	11/18 aW 25-23 N.C. State VT 203-180	11/19 hL 23-42 Virginia VT 304-202	9/11 hW 31-10 UAB 9/23 hW 31-11 Clemson	10/11 hW 51-7 Syracuse 10/22 aL 7-28 West Virginia
Independence Bowl	V1 203 100	Gator Bowl	10/02 aW 31-7 Virginia	11/01 hW 31-7 Miami
(Dec. 15, 1984 at Shreveport, La.)	1990s	(Dec. 30, 1994 at Gainesville, Fla.)	10/09 aW 58-20 Rutgers	11/08 aL 28-31 Pittsburgh
nL 7-23 Air Force	1990s	nL 23-45 Tennessee	10/16 hW 62-0 Syracuse	11/15 aW 24-23 Temple (OT)
1985 (6-5)	1990 (6-5)	1995 (10-2)	10/30 aW 30-17 Pittsburgh 11/06 aW 22-20 West Virginia	11/22 hL 27-34 Boston College 11/29 aL 21-35 Virginia
Coach: Bill Dooley	Coach: Frank Beamer	Coach: Frank Beamer	11/13 hW 43-10 Miami (Fla.)	Insight Bowl
8/31 aL 14-31 Cincinnati 9/07 hL 14-24 Richmond	9/01 aL 13-20 Maryland 9/08 hW 21-7 Bowling Green	9/07 hL 14-20 Boston College	11/20 aW 62-7 Temple	(Dec. 26, 2003 at Phoenix, Ariz.)
9/14 hL 17-20 Clemson	9/15 aW 24-23 East Carolina	9/16 hL 0-16 Cincinnati 9/23 hW 13-7 Miami (Fla.)	11/26 hW 38-14 Boston College VT 455-116	nL 49-52 California
9/28 hW 24-14 Syracuse	9/22 hL 24-35 South Carolina	9/23 hW 13-7 Miami (Fla.) 9/30 aW 26-16 Pittsburgh	Sugar Bowl	VT 460-299
10/05 aL 9-24 West Virginia	9/29 aL 28-39 Florida State	10/07 aW 14-0 Navy	(Jan. 4, 2000 at New Orleans, La.)	2004 (10-3)
10/12 hW 40-10 William & Mary 10/19 aW 28-10 Virginia	10/06 hW 26-21 West Virginia 10/20 aL 28-31 Temple	10/14 hW 77-27 Akron	nL 29-46 Florida State	Coach: Frank Beamer
10/26 aL 18-35 Florida	10/27 hW 20-16 Southern Miss	10/21 aW 45-17 Rutgers 10/28 aW 27-0 West Virginia		8/28 nL24 13-24 Southern Cal 9/11 hW 63-0 Western Michigan
11/02 hW 31-10 Memphis State	11/03 hW 20-16 N.C. State	11/04 hW 31-7 Syracuse	2000s	9/18 hW 41-17 Duke
11/09 hW 41-17 Louisville	11/10 aL 3-6 Georgia Tech 11/24 hW 38-13 Virginia	11/11 nW1838-16 Temple	2000 (11-1)	9/25 hL 16-17 N.C. State
11/16 aW 38-24 Vanderbilt VT 274-219	VT 245-227	11/18 aW 36-29 Virginia	Coach: Frank Beamer	10/02 hW 19-13 West Virginia
		VT 321-155 Sugar Bowl	9/02 hW 52-23 Akron	10/09 aW 17-10 Wake Forest 10/16 hW 62-0 Florida A&M
<b>1986 (10-1-1)*</b> Coach: Bill Doolev	1991 (5-6)	(Dec. 31, 1995 at New Orleans, La.)	9/07 aW 45-28 East Carolina 9/16 hW 49-0 Rutgers	10/28 aW 34-20 Georgia Tech
9/06 hL 20-24 Cincinnati	Coach: Frank Beamer 8/31 hW 41-12 James Madison	nW 28-10 Texas	9/16 hW 49-0 Rutgers 9/30 aW 48-34 Boston College	11/06 aW 27-24 North Carolina
9/13 aW 20-14 Clemson	9/07 aL 0-7 N.C. State	1996 (10-2)	10/07 hW 35-13 Temple	11/18 hW 55-6 Maryland 11/27 hW 24-10 Virginia
9/20 aW 26-17 Syracuse	9/21 aL 21-28 South Carolina	Coach: Frank Beamer	10/12 hW 48-20 West Virginia	12/04 aW 16-10 Miami
9/27 hW 37-10 East Tenn. St. 10/04 hW 13-7 West Virginia	9/28 aL 17-27 Oklahoma 10/05 aW 20-14 West Virginia	9/07 aW 21-18 Akron	10/21 aW 22-14 Syracuse 10/28 hW 37-34 Pittsburgh	Sugar Bowl
10/11 hT 27-27 South Carolina	10/12 nL20 20-33 Florida State	9/14 aW 45-7 Boston College	11/04 aL 21-41 Miami	(Jan. 3, 2005 at New Orleans, La.)
10/18 Fn4 13-29 Temple	10/19 hW 56-9 Cincinnati	9/21 hW 30-14 Rutgers 9/28 aL 21-52 Syracuse	11/11 aW 44-21 UCF	nL 13-16 Auburn VT 400-167
10/25 hW 42-10 Virginia	10/26 hW 41-13 Louisville	10/12 hW 38-0 Temple	11/25 hW 42-21 Virginia	
11/01 hW 17-15 Kentucky 11/08 aW 17-10 Richmond	11/09 hW 42-24 Akron 11/16 hL 17-24 East Carolina	10/26 hW 34-17 Pittsburgh	VT 443-249 Gator Bowl	2005 (11-2)
11/15 hW 29-21 Vanderbilt	11/23 aL 0-38 Virginia	11/02 hW 47-16 SW Louisiana 11/09 hW 35-14 East Carolina	(January 1, 2001 at Jacksonville, Fla.)	Coach: Frank Beamer 9/04 aW 20-16 N.C. State
VT 261-184	VT 275-229	11/16 aW 21-7 Miami (Fla.)	nW 41-20 Clemson	9/10 aW 45-0 Duke
New Peach Bowl (Dec. 31, 1986 at Atlanta, Ga.)	1992 (2-8-1)	11/23 hW 31-14 West Virginia	2001 (8-4)	9/17 hW 45-0 Ohio
nW 25-24 N.C. State	Coach: Frank Beamer	11/29 hW 26-9 Virginia	Coach: Frank Beamer	9/24 hW 51-7 Georgia Tech
*Temple forfeited game because	9/05 hW 49-20 James Madison	VT 349-168 Orange Bowl	9/01 hW 52-10 Connecticut	10/01 aW 34-17 West Virginia 10/08 hW 41-14 Marshall
of an ineligible player.	9/12 aL 27-30 East Carolina	(Dec. 31, 1996 at Miami, Fla.)	9/08 hW 31-0 Western Michigan	10/20 aW 28-9 Maryland
1987 (2-9)	9/19 aW 26-7 Temple 9/26 hL 7-16 West Virginia	nL 21-41 Nebraska	9/22 aW 50-0 Rutgers 9/29 hW 46-14 UCF	10/27 hW 30-10 Boston College
Coach: Frank Beamer	10/10 aL 17-21 Louisville	1997 (7-5)	10/06 aW 35-0 West Virginia	11/05 hL 7-27 Miami 11/19 aW 52-14 Virginia
9/12 hL 10-22 Clemson	10/17 hT 13-13 N.C. State	Coach: Frank Beamer	10/13 hW 34-20 Boston College	11/26 hW 30-3 North Carolina
9/19 aL 13-14 Virginia 9/26 hL 21-35 Syracuse	10/24 hL 23-43 Miami (Fla.)	8/30 aW 59-19 Rutgers	10/27 hL 14-22 Syracuse 11/03 aL 7-38 Pittsburgh	12/03 nL25 22-27 Florida State
10/03 hW 31-11 Navy	10/31 aL 49-50 Rutgers 11/07 aL 9-28 Syracuse	9/13 hW 31-3 Syracuse	11/03 aL 7-38 Pittsburgh 11/10 aW 35-0 Temple	Gator Bowl
10/10 aL 10-40 South Carolina	11/14 hL 12-13 Southern Miss	9/20 aW 23-13 Temple 9/27 hW 50-0 Arkansas State	11/17 aW 31-17 Virginia	(Jan. 2, 2006 at Jacksonville, Fla.) nW 35-24 Louisville
10/17 hL 23-32 East Carolina 10/24 aL 38-57 Tulane	11/21 hL 38-41 Virginia	10/04 hL 17-24 Miami (Ohio)	12/01 hL 24-26 Miami	VT 440-168
10/24 aL 38-57 Tulane 10/31 aL 7-14 Kentucky	VT 270-282	10/11 hW 17-7 Boston College	VT 359-147 Gator Bowl	
11/07 aL 16-28 West Virginia	1993 (9-3)	10/25 aL 17-30 West Virginia	(Jan. 1, 2002 at Jacksonville, Fla.)	2006 (10-3)
11/14 aL 13-27 Miami (Fla.)	Coach: Frank Beamer	11/01 hW 37-0 UAB 11/08 hW 27-25 Miami (Fla.)	nL 17-30 Florida State	Coach: Frank Beamer 9/02 hW 38-0 Northeastern
11/21 hW 21-20 Cincinnati VT 203-300	9/04 hW 33-16 Bowling Green	11/22 aL 23-30 Pittsburgh		9/09 aW 35-10 North Carolina
200 000				

9/16	hW	36-0	Duke		
9/23	hW	29-13	Cincinnati		
9/30	hL	27-38	Georgia Tech		
10/12	aL	3-22	Boston College		
10/21	hW	36-6	Southern Miss		
10/26	hW	24-7	Clemson		
11/04	aW	17-10	Miami		
11/11	hW	23-0	Kent State		
11/18	aW	27-6	Wake Forest		
11/25	hW	17-0	Virginia		
Chick-fil-A Bowl					
(Dec. 30, 2006 at Atlanta, Ga.)					

nL 24-31 Georgia VT 336-143

### 2007 (11-3)

Coach:	Frank	Beamer	
9/01	hW	17-7	East Carolina
9/08	aL	7-48	LSU
9/15	hW	28-7	Ohio
9/22	hW	44-3	William & Mar
9/29	hW	17-10	North Carolina
10/06	aW	41-23	Clemson
10/13	aW	43-14	Duke
10/25	hL	10-14	Boston College
11/01	aW	27-3	Georgia Tech
11/10	hW	40-21	Florida State
11/17	hW	44-14	Miami
11/24	aW	33-21	Virginia
12/01	nW2	5 30-16	Boston College
Orange	Bowl		
(Jan. 3,	2008	at Miami,	Fla.)
	nL	21-24	Kansas

### 2008 (10-4)

VT 402-225

Coach:	Frank	Beamer	
8/30	nL9	22-27	East Carolina
9/06	hW	24-7	Furman
9/13	hW	20-17	Georgia Tech
9/20	aW	20-17	North Carolina
9/27	aW	35-30	Nebraska
10/04	hW	27-13	Western Kentuck
10/18	aL	23-28	Boston College
10/25	aL	20-30	Florida State
11/06	hW	23-13	Maryland
11/13	aL	14-16	Miami
11/22	hW	14-3	Duke

11/29	hW	17-14	Virginia			
12/06	nW27	30-12	Boston College			
Orange Bowl						
(Jan. 1. 2009 at Miami, Fla.)						

20-7 Cincinnati

### 2009 (10-3)

nW 20-7 VT 309-234

2009 (10-3)					
Coach: Frank Beamer					
9/05	nL26	24-34	Alabama		
9/12	hW	52-10	Marshall		
9/19	hW	16-15	Nebraska		
9/26	hW	31-7	Miami		
10/03	aW	34-26	Duke		
10/10	hW	48-14	Boston College		
10/17	aL	23-28	Georgia Tech		
10/29	hL	17-20	North Carolina		
11/05	aW	16-3	East Carolina		
11/14	aW	36-9	Maryland		
11/21	hW	38-10	NC State		
11/28	aW	42-13	Virginia		
Chick-fil-A Bowl					
(Dec. 31, 2009 at Atlanta, Ga.)					

### **2010**s

37-14 Tennessee

2010	/11	-3)
2010	, , ,	-3,

nW 37-14 VT 414-203

2010 (11-3)					
Coach: Frank Beamer					
9/06	nL24	30-33	Boise State		
9/11	hL	16-21	James Madison		
9/18	hW	49-27	East Carolina		
9/25	aW	19-0	Boston College		
10/02	aW	41-30	NC State		
10/09	hW	45-21	Central Michigan		
10/16	hW	52-21	Wake Forest		
10/23	hW	44-7	Duke		
11/04	hW	28-21	Georgia Tech		
11/13	aW	26-10	North Carolina		
11/20	aW	31-17	Miami		
11/27	hW	37-7	Virginia		
12/04	nW9	44-33	Florida State		
Orange	Bowl				
(Jan. 3,	2011 a	t Miami G	ardens, Fla.)		

12-40 Stanford

VT 474-288

## **2011 (11-3)**Coach: Frank Beamer

9/03	hW	66-13	Appalachian St.			
9/10	aW	17-10	East Carolina			
9/17	hW	26-7	Arkansas State			
9/24	aW	30-10	Marshall			
10/01	hL	3-23	Clemson			
10/08	hW	38-35	Miami			
10/15	aW	38-17	Wake Forest			
10/22	hW	30-14	Boston College			
10/29	aW	14-10	Duke			
11/10	aW	37-26	Georgia Tech			
11/17	hW	24-21	North Carolina			
11/26	aW	38-0	Virginia			
12/03	nL9	10-38	Clemson			
Sugar Bowl						
(Jan. 3,	2012	at New C	Orleans, La.)			
	nL	20-23	Michigan (OT)			
VT 201 247						

### 2012 (7-6)

Coach: Frank Beamer 9/01 hW 20-17 Georgia Tech (OT)											
hW	20-17	Georgia Tech (OT)									
hW	42-7	Austin Peay									
aL	17-35	Pittsburgh									
hW	37-0	Bowling Green									
nL24	24-27	Cincinnati									
aL	34-48	North Carolina									
hW	41-20	Duke									
aL	17-38	Clemson									
aL	12-30	Miami									
hL	22-28	Florida State									
aW	30-23	Boston College (OT)									
hW	17-14	Virginia									
Athlet	ic Bowl										
8, 2012	2 at Orlai	ndo, Fla.)									
nW	13-10	Rutgers (OT)									
VT 326-297											
	hW hW aL hW nL24 aL hW aL aL hL aW hW Athlet	hW 20-17 hW 42-7 aL 17-35 hW 37-0 nL24 24-27 aL 34-48 hW 41-20 aL 17-38 aL 12-30 hL 22-28 aW 30-23 hW 17-14 Athletic Bowl 8, 2012 at Orlan nW 13-10									

### **NEUTRAL SITES**

1. Roanoke	15. Greensboro, N.C.
2. Richmond	16. Charleston, W. Va
3. Lynchburg	17. Louisville, Ky.
4. Norfolk	18. Washington, D.C.
5. Winston-Salem, N.C.	19. Raleigh, N.C.
6. Bluefield, W. Va.	20. Orlando, Fla.
7. Bedford	21. Portsmouth
8. Staunton	22. Alexandria
9. Charlotte, N.C.	23. Baltimore, Md.
10. Danville	24. Landover, Md.
11. Knoxville, Tenn.	25. Jacksonville, Fla.
12. Columbia, S.C.	26. Atlanta, Ga.
13. Huntington, W. Va.	27. Tampa, Fla.
14. Birmingham, Ala.	

### **COACHING RECORDS**

(Listed in order of number of victories)

	ars	W	L	Т	Pct.	Years
Frank Beamer	26	216	104	2	.674	1987-
Bill Dooley	9	†64	37	1	.632	1978-86
Jerry Claiborne	10	61	39	2	.608	1961-70
Frank Moseley	10	54	42	4	.560	1951-60
H.B. Redd	9	43	37	8	.534	1932-40
Branch Bocock	6	34	14	2	.680	1909-10
						1912-15
Ben Cubbage	5	30	12	6	.688	1921-25
Andy Gustafson	4	22	13	1	.625	1926-29
Jimmy Sharpe	4	21	22	1	.489	1974-77
Charles Bernier	3	18	6	1	.740	1917-19
C.P. Miles	2	14	3	2	.737	1905-06
James Kitts	3	13	13	3	.500	1941
						1946-47
Charlie Coffey	3	12	20	1	.379	1971-73
A.C. Jones	2	9	4	1	.679	1895-96
H.M. McEver §	2	9	8	1	.528	1942, '45
O.E. Neale	2	8	7	3	.528	1930-31
C.R. Williams	1	7	2	0	.778	1907
Jack Ingersell	1	7	2	0	.778	1916
A.B. Morrison, Jr.	1	6	1	0	.857	1901
L.W. Reiss	1	6	1	2	.778	1911
C.A. Lueder	1	5	1	0	.833	1903
Charles Firth	1	5	2	0	.714	1897
John C. O'Conner	1	5	3	0	.625	1904
R.M. Brown	1	5	4	0	.556	1908
J.A. Massie	1	4	1	0	.800	1894
James Morrison	1	4	1	0	.800	1899
Stanley Sutton	1	4	6	0	.400	1920
J.L. Ingles	1	3	2	0	.600	1898
R.R. Brown	1	3	2	1	.583	1902
Dr. Davis	1	3	3	1	.500	1900
E.A. Smyth	2	1	3	0	.250	1892-93
Robert McNeish	3	1	25	3	.086	1948-50

- † Includes a forfeit by Temple during the 1986 season.
- § Shared head coaching duties with S.D. Tilson in 1942 when team finished 7-2-1.



The 2013 season will be Frank Beamer's 27th as head coach of the Hokies.

hokiesports.com 137

## THE HOKIES vs. ALL OPPONENTS

## **ALL-TIME RECORD: 697\*-440-46 (1,183 GAMES, 119 SEASONS)**

	Times	Series	Last	ast Meeting			I	Times	Series	Last	Meeting					
	Met	Began	Year	Score	w	L	Т		Met	Began	Year	Score	w	L	Т	
Air Force	2	1984	2002	20-13	1	1	0	Maryland-Baltimore	4	1897	1911	12-0	2	2	0	
Akron	5	1989	2000	52-23	5	0	0	Maryville College	1	1896	1896	52-0	1	0	0	
Alabama	12	1932	2009	24-34	1	11	0	Medical College of Va.	1	1912	1912	0-10	0	1	0	
Alabama-Birmingham	3	1997	1999	31-10	3	0	0	Memphis State	6	1970	1985	31-10	3	3	0	
Alleghany Institute	1	1896	1896	20-0	1	0	0	Miami, Fla.	30	1953	2012	12-30	12	18	0	
Appalachian State	4	1979	2011	66-13	4	0	0	Miami, Ohio	1	1997	1997	17-24	0	1	0	
Arkansas State	4	1994	2011	26-7	4	0	0	Michigan	1	2012	2012	20-23	0	1	0	
Army	6	1905	1962	12-20	1	5	0	Mississippi	2	1913	1969	17-34	1	1	0	
Auburn	5	1924	2004	13-16	1	3	1	Morris-Harvey	3	1911	1921	54-7	3	0	0	
Austin Peay	1	2012	2012	42-7	1	0	0								_	
Bellevue	1	1898	1898	29-0	1	0	0	Nashville	1	1904	1904	32-0	1	0	0	
Belmont Athletic Club	1	1918	1918	30-0	1	0	0	Navy	10	1903	1995	14-0	3	7	0	
Boise State	1	2010	2010	30-33	0	1	0	Nebraska	3	1996	2009	16-15	2	1	0	
Boston College	21	1993		30-23 (OT)	15	6	Ö	North Carolina	34	1895	2012	34-48	17	11	6	
Bowling Green	3	1990	2012	37-0	3	0	0	North Carolina (club team		1918	1918	18-7	1	0	0	
Bucknell	1	1906	1906	0-10	0	1	0	North Carolina State	48	1900	2010	41-30	26	18 0	4 0	
Buffalo	2	1969	1970	31-14	2	0	0	Northeastern	1	2006	2006	38-0	1	U	U	
								Ohio	4	1971	2007	28-7	4	0	0	
California	1	2003	2003	49-52	0	1	0	Oklahoma	1	1971	1991	17-27	0	1	0	
Camp Humphreys	1	1918	1918	33-6	1	0	0	Oklahoma State	2	1971	1972	34-32	1	1	0	
Catawba	3	1940	1942	28-14	3	0	0	Oklanoma State	-	1371	1372	34 32	•	-	Ü	
Catholic University	1	1922	1922	73-0	1	0	0	Pennsylvania	2	1929	1955	33-0	1	1	0	
Central Florida	3	2000	2003	49-28	3	0	0	Pittsburgh	12	1993	2012	17-35	7	5	0	
Central Michigan	1	2010	2010	45-21	1	0	0	Princeton	3	1908	1912	0-31	0	3	0	
Centre	5	1920	1940	10-6	2	3	0	Quantico Marines	2	1949	1950	21-61	0	2	0	
Chattanooga	1	1927	1927	13-14	0	1	0									
Cincinnati	10	1946	2012	24-27	5	5	0	Randolph-Macon	4	1893	1939	26-0	3	1	0	
Citadel	2	1952	1953	22-0	2	0	0	Rhode Island	1	1980	1980	34-7	1	0	0	
Clemson	33	1900	2012	17-38	12	20	1	Richmond	51	1897	1986	17-10	37	10	4	
Colgate	2	1927	1928	14-35	1	1	0 0	Roanoke College	28 1	1894	1937 1895	27-7 16-2	26	0	2 0	
Connecticut Cornell	2	2001 1915	2003 1915	47-13 0-45	2 0	0 1	0	Roanoke YMCA Rutgers	15	1895 1920		13-10 (OT)	1 12	3	0	
	1 1				1	0	0	Rutgers	13	1320	2012	13 10 (01)	12	,	U	
Cumberland	1	1905	1905	12-0	1	U	U	Saint Albans	9	1893	1903	29-0	8	1	0	
Dartmouth	1	1926	1926	0-21	0	1	0	SMU	3	1972	1974	25-28	1	2	0	
Davidson	14	1903	1960	7-9	10	3	1	South Carolina	20	1905	1991	21-28	7	11	2	
Duke	20	1937	2012	41-20	13	7	0	Southern California	1	2004	2004	13-24	0	1	0	
						_		Southern Mississippi	9	1958	2006	36-6	5	4	0	
East Carolina	17	1956	2011	17-10	12	5	0	Southwestern Louisiana		1996	1996	47-16	1	0	0	
East Tennessee State	2	1980	1986	37-10	2	0	0	Stanford	1	2011	2011	12-40	0	1	0	
Emory & Henry	6	1893	1938	33-0	5	1	0	Syracuse	17	1964	2003	51-7	8	9	0	
Florida	2	1934	1985	18-35	0	2	0	Tamana	2	1001	1007	12.2	2	0	0	
Florida A&M	1	2004	2004	62-0	1	0	0	Tampa Temple	2 17	1964 1934	1967 2003	13-3 24-23 (OT)	2 14	3	0 0	
Florida State	36	1955	2012	22-28	12	23	1	Tennessee	8	1896	2003	37-14	3	5	0	
Furman	5	1939	2008	24-7	5	0	0	Texas	1	1995	1995	28-10	1	0	0	
								Texas A&M	4	1976	2003	35-19	2	2	0	
Gallaudet	1	1905	1905	56-0	1	0	0	Third Corps Area	1	1923	1923	17-21	0	1	0	
George Washington	19	1907	1966	49-0	11	8	0	Tulane	9	1956	1989	30-13	5	4	0	
Georgetown Georgia	8 3	1901 1931	1941 2006	3-0 24-31	4 1	4 2	0	Tulsa	4	1970	1978	33-35	1	3	0	
Georgia Tech	10	1990		20-17 (OT)	7	3	0									
Guilford	1	1898	1898	17-0	1	0	Ō	Vanderbilt	9	1930	1989	18-0	6	3	0	
								Villanova	5	1957	1970	34-7	5	0	0	
Hampden-Sydney	24	1896	1937	31-0	24	0	0	Virginia VMI	<b>94</b> 79	1895	<b>2012</b> 1984	<b>17-14</b> 54-7	<b>52</b> 49	<b>37</b> 25	5	
Houston	5	1971	1975	34-28	1	3	1	VPI Stars	1	1894 1913	1913	20-12	49	0	5 0	
Indiana	1	1993	1993	45-20	1	0	0	Vristais	1	1913	1913	20-12	1	U	U	
IIIuIdIId	1	1995	1995	45-20	1	U	U	Wake Forest	36	1916	2011	38-17	24	11	1	
James Madison	7	1980	2010	16-21	6	1	0	Washington & Lee	48	1895	1953	32-12	23	20	5	
								Waynesburg	1	1954	1954	20-6	1	0	0	
Kansas	1	2008	2008	21-24	0	1	0	West Texas State	2	1958	1959	26-21	2	0	0	
Kansas State	2	1967	1968	19-34	1	1	0	West Virginia Wesleyan		1914	1914	0-13	0	1	0	
Kent State	3	1975	2006	23-0	2	1	0	West Virginia	51	1912	2005	34-17	22	28	1	
Kentucky King College	19 6	1926 1897	1987 1931	7-14 33-0	6 6	11 0	2 0	Western Kentucky	1	2008	2008	27-13	1	0	0	
King College	0	103/	1321	33-0	O	U	U	Western Maryland	2	1910	1912	44-0	2	0	0	
LSU	2	2002	2007	7-48	1	1	0	Western Michigan	3	2001	2004	63-0	3	0	0	
Louisville	7	1979	2006	35-24	5	2	0	William & Mary	62	1904	2007	44-3	40	18	4	
Lynchburg College	1	1925	1925	10-0	1	0	0	Yale	2	1911	1916	0-19	0	2	0	
8.4l II		4645	224	20.40	_	_	•	laic	۷	1/11	1910	0-19	J	_	J	
Marshall Maryland	11 30	1913 1919	2011 2009	30-10 36-9	9 15	2 15	0	*includes a forfeit by Ten	nple duri	ng the 1986	6 season th	at is not recog	nized by t	he No	CAA.	
ar yrania	30	1313	2003	30-3	13		•	2012 opponents in <b>bold</b>								

## TECH vs. TEAMS IN THE AP POLL

VT	т					VT						VT				
		Opponent Rank	W/L	Score	Date		Opponent	Rank	W/L	Score	Date		Opponent	Rank	W/L	Score
10/26/46 -		N.C. State12	-		11/11/89	_	Virginia		-	I	9/1/02	16	LSU		-	
10/18/47 -		Army7					· ·				9/12/02	11	Marshall	16 .	hW	47-21
10/23/48 -		Duke16			9/29/90	_	Florida State	2	aL	28-39	9/21/02	7	Texas A&M	19	aW	13-3
10/30/48 -		Army5			11/10/90	_	Georgia Tech.			I	12/7/02	18	Miami	1	aL	45-56
10/4/52 -		Virginia16			11/24/90	_	Virginia									
10/11/52 -		Alabama18			11,2 1,30					30 13	11/1/03	10	Miami			
11/07/53 -		West Virginia7			9/28/91	_	Oklahoma	6	al	17-27	11/8/03	5	Pittsburgh	25	aL	28-31
9/29/56 -	_	N.C. State20			10/12/91	_	Florida State			I	0/00/01					
11/3/56 15	5	Clemson13			11/16/91	_	East Carolina.			I	8/28/04	-	Southern Cal .			
11/16/57 -		N.C. State19			11/23/91		Virginia			I	10/2/04	-	West Virginia.			
11/28/57 -		VMI17			11/23/31		viigiiiia	20	aL	0-36	11/27/04	11	Virginia			
10/1/60 -		Clemson7			10/17/02		N.C. Choho	21	ьт	12.12	12/4/04	10	Miami	9	avv	16-10
10/24/64 -	_	Florida State10			10/17/92	-	N.C. State			I	1/3/05	9	Auburn	2	nl	12-16
12/10/66 -		Miami9			10/24/92	-	Miami				9/24/05	4	Georgia Tech.			
9/21/68 -		Alabama7			11/7/92	-	Syracuse	10	aL	9-28	10/27/05	3	Boston College			
10/18/68 -	_	Miami12									11/5/05	3	Miami			
11/2/68 -		Florida State18			9/18/93	-	Miami				11/5/05	3	141101111111111111111111111111111111111			/ 2/
9/20/69 -					10/2/93	-	West Virginia.			I	1/2/06	12	Louisville	15	nW	35-24
11/13/71 -		Alabama15			11/20/93	25	Virginia	23	aW	20-17	9/30/06	11	Georgia Tech.			
		Houston18			12/31/93	22	Indiana	21	nW	45-20	10/26/06		Clemson			
9/23/72 -		Florida State17									11/18/06	19	Wake Forest			
10/14/72 -	-	Oklahoma State19			10/29/94	13	Miami	6	aL	3-24	, -,					
11/18/72 -		Alabama2			11/19/94	14	Virginia	16	hL	23-45	9/8/07	9	LSU	2	aL	7-48
10/12/73 -	-	Houston14									10/6/07	15	Clemson	22	aW	41-23
10/27/73 -		Alabama2			9/23/95	-	Miami	17	hW	13-7	10/25/07	8	Boston College	e2	hL	10-14
9/11/76 -		Texas A&M14			11/4/95	-	Syracuse	20	hW	31-7	11/24/07	8	Virginia	16	aW	33-21
9/17/77 -	-	Texas A&M7			11/18/95	20	Virginia			I	12/1/07	6	Boston College	e11	nW	30-16
10/29/77 -	-	Kentucky7			12/31/95	13	Texas			I						
11/5/77 -	-	Florida State15									1/3/08	5	Kansas			
10/28/78 -	-	Alabama3			11/16/96	21	Miami	18	aW	21-7	10/25/08	-	Florida State			
9/29/79 -	-	Florida State12			11/23/96	17	West Virginia.			I	11/6/08	-	Maryland			
10/27/79 -	-	Alabama1			11/29/96	17	Virginia				12/6/08	-	Boston College	e18	nw	30-12
11/8/80 -	-	Florida State3			12/31/96	10	Nebraska			I	1 /1 /00	21	Cincinnati	12	\ A /	20.7
1/2/81 -	-	Miami20			,,						1/1/09 9/5/09	21 7	Cincinnati Alabama			
11/14/81 -	-	Miami12			10/25/97	19	West Virginia.	21	al	17-30	9/19/09	13	Nebraska			
9/18/82 -	-	Miami15			10/23/37	13	west viigiiia.	21	a L	1, 30	9/26/09	11	Miami			
10/16/82 -	-	West Virginia13			1/1/98		North Carolina	. 7	nl	2.42	10/17/09	4	Georgia Tech.			
10/15/83 -	-	West Virginia4			10/31/98	20	North Carolina			I	10/1//03	•	Georgia reen.			23 20
10/26/85 -	-	Florida2				20	West Virginia.			I	9/6/10	10	Boise State	3 .	nL	30-33
12/31/86 -	-	N.C. State18	nW	25-24	11/28/98	20	Virginia	10		32-30	10/2/10	-	NC State			
					10/2/00	•		2.4		24 7	11/20/10	14	Miami			
9/12/87 -	-	Clemson10			10/2/99	8	Virginia			I	12/4/10	12	Florida State			
11/14/87 -	-	Miami3	aL	13-27	10/16/99	4	Syracuse			I						
					11/13/99	2	Miami				1/3/11	12	Stanford	5	nL	12-40
9/3/88 -	-	Clemson4	aL	7-40	11/26/99	2	Boston College	e22	hW	38-14	10/1/11	11	Clemson	13	hL	3-23
10/1/88 -	-	West Virginia7									11/10/11	10	Georgia Tech.	20	aW	37-36
10/8/88 -	-	South Carolina8	hL	24-26	1/4/00	2	Florida State			I	11/26/11	6	Virginia			
11/12/88 -	-	Florida State5	aL	14-41	11/4/00	2	Miami	3	aL	21-41	12/3/11	5	Clemson	21	nL	10-38
9/16/89 -	-	Clemson7	hL	7-27	1/1/01	6	Clemson	16	nW	41-20	1/3/12	17	Michigan			
10/7/89 -	-	West Virginia9			12/1/01	14	Miami	1	hL	24-26	10/20/12	-	Clemson	14	aL	17-38
10/14/89 -	-	Florida State19	hL	7-41	1/1/02	15	Florida State	24	nL	17-30	11/8/12	-	Florida State	8	hL	22-28

### MISCELLANEOUS RANKINGS AND INFORMATION

VIRGINIA TECH'S FIRST RANKING IN THE AP POLL Oct. 4, 1954 – #19

LONGEST CONSECUTIVE-POLL STREAK
84 – Jan. 5, 1999 (final postseason) through Nov. 23, 2003

**HIGHEST PRESEASON RANKING #7** – 2005 season

HIGHEST REGULAR SEASON RANKING #2 – During the 1999 and 2000 seasons

HIGHEST FINAL RANKING #2 – after the 1999 season

FIRST GAME AGAINST A RANKED OPPONENT
Oct. 26, 1946 vs. #12 N.C. State – W, 14-6 at Blacksburg

FIRST GAME BETWEEN TWO RANKED TEAMS

Nov. 3, 1956 – #15 Virginia Tech vs. #13 Clemson – L, 21-6 at Clemson, S.C.

HIGHEST RANKED OPPONENT DEFEATED #2 Miami on Nov. 1, 2003 – W, 31-7 at Blacksburg

VIRGINIA TECH HAS FACED #1 SEVEN TIMES
Oct. 27, 1979 vs. Alabama – L, 31-7 at Tuscaloosa, Ala.

Oct. 12, 1991 vs. Florida State – L, 33-20 at Orlando, Fla.

Oct. 24, 1992 vs. Miami - L, 43-23 at Blacksburg

Jan. 4, 2000 vs. Florida State – L, 46-29 at New Orleans, La.

Dec. 1, 2001 vs. Miami – L, 26-24 at Blacksburg

Dec. 7, 2002 vs. Miami – L, 56-45 at Miami, Fla.

Aug. 28, 2004 vs. Southern Cal – L, 24-13 at Landover, Md.

## BEAMERBALL

- During the Frank Beamer era at Tech, putting points on the scoreboard
  has always been a team effort the offense, the defense and the special
  teams. It's called BeamerBall, and what sets it apart are the contributions
  of the defense and special teams.
- During Beamer's time at Tech, a player at every position on the defensive unit has produced at least one touchdown, and 37 different players have scored touchdowns while playing on Tech's special teams. Altogether, the defense and special teams have combined for 132 TDs since Beamer arrived in 1987, including 115 in Tech's past 245 games.
- Under Beamer, Tech's defense has scored 82 TDs, with 54 coming on pass interceptions, 26 on fumble returns and two on fumble recoveries. The special teams have added 50 TDs, including 17 on blocked punts, 19 on punt returns, nine on kickoff returns, four on blocked field goals and one on a fumble recovery.
- Fittingly, the trend started in Beamer's first game as Tech's head coach
  when true freshman Jon Jeffries returned a kickoff 92 yards for a
  touchdown against Clemson. It was the Hokies' first TD under Beamer,
  and it was the first of many scored by the special teams.
- Under Beamer, 83 different players on defense and special teams have scored TDs. Twenty-three of those players – Don Stokes, Jock Jones, Roger Brown, Lawrence Lewis, Antonio Banks, Jim Baron, Keion Carpenter, Pierson Prioleau, Anthony Midget, Cory Bird, Kevin McCadam, Willie Pile, Jimmy Williams, Roland Minor, Vince Hall, D.J. Parker, Brandon Flowers, Chris Ellis, Vincent Fuller, Eric Green, Rashad Carmichael, David Wilson, Jayron Hosley – scored twice.
- Eddie Royal, Xavier Adibi, Jason Lallis, Ike Charlton and Ricky Hall each had three scores; André Davis had four; Victor Harris had five, and DeAngelo Hall had seven.
- Since the start of the 1993 season, Tech is 75-15 in games it scores at least one TD on defense or special teams. Tech is 79-25 under Beamer when scoring a non-offensive touchdown.

### **BEAMERBALL II**

- Tech's tradition for blocking kicks is another part of BeamerBall. It was carried to new heights in 1998 with 10 blocks during the regular season and two more in the Hokies' Music City Bowl game against Alabama.
- Tech now has 129 blocks in Frank Beamer's 322 games as the head coach.
   The Hokies have blocked 64 punts (17 returned or recovered for TDs), 38 field goals and 27 extra points.



Demitri Knowles returns a kickoff for a touchdown at North Carolina last year.

- The most prolific kick blockers under Beamer have been defensive lineman Bernard Basham (7 kicks) and safety Keion Carpenter (6 kicks).
   Basham blocked three field goals and four PATs, while Carpenter blocked six punts.
- Tech blocked more kicks in the 1990s than any other Division I-A team.
   The Hokies blocked 63 kicks during the decade 31 punts, 18 PATs and 14 FGs. Tech had 46 blocks in the last decade.
- During the Beamer era, Tech has blocked two kicks in a game 22 times, winning 16 of those games. Tech blocked two kicks against four different teams in 1998.



Kyshoen Jarrett's 94-yard punt return for a touchdown helped him earn ACC Specialist of the Week honors.

# TOUCHDOWNS BY DEFENSE & SPECIAL TEAMS UNDER FRANK BEAMER

- **1987:** Jon Jeffries, 92-yd. kickoff return vs. Clemson; Don Stokes, recovered blocked punt in end zone vs. Syracuse; Randy Cockrell (ilb), 90-yd. interception return vs. Navy.
- 1988: Don Stokes, recovered blocked punt in end zone vs. Southern Miss; Jock Jones, recovered blocked punt in end zone vs. West Virginia; Roger Brown (cb), 55-yd. interception return vs. South Carolina; Leslie Bailey (ilb), 19-yd. interception return vs. South
- **1989:** Marcus Mickel, 90-yd. kickoff return vs. Clemson; Jock Jones (olb), 55-yd. interception return vs. Tulane; Roger Brown (cb), 55-yd. interception return vs. North Carolina State.
- **1990:** The '90 season marked the first and only season to date during Beamer's tenure that Tech failed to score at least one TD on either defense or special teams.
- **1991:** P.J. Preston (olb), recovered fumble in end zone vs. Oklahoma; Ken Landrum, 18-yd. blocked punt return vs. Cincinnati; Kirk Alexander (fs), 95-yd. interception return vs. Cincinnati.
- **1992:** Tyronne Drakeford (cb), 40-yd. interception return vs. East Carolina; Tony Kennedy, 91-yd. kickoff return vs. Louisville; Ken Brown (olb), 18-yd. interception return vs. Rutgers.
- **1993:** William Ferrell, 7-yd. blocked punt return vs. Rutgers; DeWayne Knight (olb), 23-yd. fumble return vs. Syracuse; Jeff Holland (dt), 8-yd. fumble return vs. Virginia; Lawrence Lewis (de), 20-yd. fumble return vs. Indiana; Antonio Banks, 80-yd. blocked field goal return vs. Indiana.
- **1994:** Torrian Gray (rov), 66-yd. interception return vs. Boston College; Stacy Henley, 25-yd. blocked punt return vs. Temple; Lawrence Lewis (de), 60-yd. fumble return vs. East Carolina; Antonio Freeman, 80-yd. punt return vs. Pittsburgh.
- 1995: Jermaine Holmes, recovered blocked punt in end zone vs. Akron; Hank Coleman (de), 51-yd. fumble return vs. Rutgers; Myron Newsome (ilb), 71-yd. interception return vs. Rutgers; Larry Green (cb), 37-yd. interception return vs. West Virginia; Jim Baron (dt), 46-yd. fumble return vs. Temple; J.C. Price (dt), 19-yd. interception return vs. Temple; Antonio Banks (cb), 65-yd. interception return vs. Virginia; Bryan Still, 60-yd. punt return vs. Texas; Jim Baron (dt), 20-yd. fumble return vs. Texas.
- **1996:** Cornelius White, 60-yd. blocked punt return vs. Syracuse; Keion Carpenter (fs), 100-yd. interception return vs. Miami.
- 1997: Carl Bradley (dt), recovered fumble in end zone vs. Rutgers; Pierson Prioleau (rov), 43-yd. fumble return vs. Rutgers; Lorenzo Ferguson (fs), 84-yd. interception return vs. Arkansas St.; Anthony Midget (cb), 22-yd. fumble return vs. Pittsburgh.
- 1998: Keion Carpenter (fs), 16-yd. interception return vs. Pittsburgh; Pierson Prioleau (rov), 85-yd. interception return vs. Boston College; Marcus Gildersleeve, recovered blocked punt in end zone vs. UAB; Ricky Hall, 17-yd. blocked punt return vs. West Virginia; Ricky Hall, recovered blocked punt in end zone vs. Syracuse; Loren Johnson (cb), 78-yd. fumble return vs. Syracuse; Ike Charlton (cb), 26-yd. interception return vs. Rutgers; Jamel Smith (lb), 98-yd. interception return vs. Rutgers; Anthony Midget (cb), 27-yd. interception return vs. Alabama.
- 1999: Ike Charlton (cb), 34-yd. interception return vs. Clemson; Corey Moore (de), 32-yard fumble return vs. Clemson; Cory Bird (rov), 26-yd. fumble return vs. Syracuse; Phillip Summers (rov), 43-yd. interception return vs. Syracuse; Tee Butler, recovered fumble by punter in end zone vs. Syracuse; Ricky Hall, 64-yd. punt return vs. Miami; Ike Charlton (cb), 51-yd. fumble return vs. Miami; Larry Austin (cb), 31-yd. interception return vs. Temple.
- 2000: Willie Pile (fs), 11-yd. interception return vs. Akron; Cory Bird, 9-yd. blocked punt return vs. East Carolina; André Davis, 87-yd. punt return vs. East Carolina; André Davis, 71-yd. punt return vs. Boston College; André Davis, 76-yd. punt return vs. West Virginia; Nathaniel Adibi (de), 36-yd. fumble return vs. UCF.

- 2001: Channing Reed (dt), 8-yd. fumble return vs. Rutgers; Kevin McCadam (rov), 69-yd. interception return vs. UCF; André Davis, 55-yd. punt return vs. UCF; Jim Davis (de), 27-yd. interception return vs. West Virginia; Kevin McCadam (rov), 9-yd. fumble return vs. Boston College; Ronyell Whitaker, 71-yd. blocked field goal return vs. Pittsburgh; Brandon Manning, 22-yd. blocked punt return vs. Miami.
- 2002: DeAngelo Hall, 69-yd. punt return vs. Arkansas State; DeAngelo Hall (cb), 49-yd. interception return vs. Arkansas State; Jason Lallis (dt), 59-yd. fumble return vs. Arkansas State; Alex Markogiannakis (ilb), 25-yd. fumble return vs. Western Michigan; DeAngelo Hall, 51-yd. punt return vs. Rutgers; Darryl Tapp, 11-yd. blocked punt return vs. Virginia; Willie Pile (fs), 96-yd. interception return vs. Miami.
- 2003: Jason Lallis (dt), 45-yd. interception return vs. UCF; Eric Green (cb), 84-yd. interception return vs. UConn; Mike Imoh, 91-yd. kickoff return vs. UConn; Chris Clifton, 16-yd. blocked punt return vs. UConn; Jimmy Williams (fs), 55-yd. interception return vs. Rutgers; DeAngelo Hall, 58-yd. punt return vs. Syracuse; DeAngelo Hall, 60-yd. punt return vs. Syracuse; Vincent Fuller (cb), 50-yd. fumble return vs. West Virginia; DeAngelo Hall (cb), 28-yd. fumble return vs. Miami; Eric Green (cb), 51-yd. interception return vs. Miami; DeAngelo Hall, 52-yd. punt return vs. Cal.
- 2004: Jason Lallis (de), 28-yd. fumble return vs. Western Michigan; Brandon Flowers (cb), 38-yd. interception return vs. Western Michigan; Vincent Fuller, 74-yd. blocked field goal return vs. West Virginia; Bl. Warren (ilb), 46-yd. interception return vs. Florida A&M; Roland Minor (cb), 64-yd. interception return vs. Georgia Tech; Jimmy Williams (cb), 34-yd. interception return vs. Maryland.
- 2005: Roland Minor (cb), 23-yd. interception return vs. Duke; D.J. Parker, 78-yd. blocked field goal return vs. Georgia Tech; Xavier Adibi (ilb) 25-yd. interception return vs. Georgia Tech; Chris Ellis (de), 29-yd. interception return vs. Georgia Tech; Vince Hall (ilb) 15-yd. fumble return vs. Marshall; Vince Hall (ilb) 13-yd. interception return vs. Boston College; James Anderson (olb) 39-yd. interception return vs. Louisville.
- 2006: Brenden Hill (olb), 69-yd. interception return vs. North Carolina; Eddie Royal, 58-yd. punt return vs. Duke; Victor "Macho" Harris (cb), 72-yd. interception return vs. Cincinnati; Noland Burchette (de), 15-yd. fumble return vs. Kent State; Xavier Adibi (ilb), 35-yd. fumble return vs. Wake Forest.
- 2007: Victor "Macho" Harris (cb), 17-yd. interception return vs. East Carolina; Brandon Flowers (cb), 49-yd. interception return vs. William & Mary; Eddie Royal, 60-yd. punt return vs. William & Mary; D.J. Parker (fs), 32-yd. interception return vs. Clemson; Eddie Royal, 82-yd. punt return vs. Clemson; Victor "Macho" Harris, 100-yd. kickoff return vs. Clemson; Chris Ellis (de), 5-yd. interception return vs. Florida State; Xavier Adibi (lb), 40-yd. interception return vs. Boston College; Justin Harper, 84-punt return vs. Kansas.
- 2008: Stephan Virgil (cb), 30-yd. fumble return vs. East Carolina; Brett Warren (ilb), 36-yd. interception return vs. Boston College; Victor "Macho" Harris (cb), 55-yd. interception return vs. Boston College; Victor "Macho" Harris (cb), 23-yd. interception return vs. Duke; Orion Martin (de), 17-yd. fumble return vs. Boston College.
- **2009:** Dyrell Roberts, 98-yd. kickoff return vs. Alabama; Jayron Hosley, 64-yd. punt return vs. Marshall; Matt Reidy, 1-yd. blocked punt return vs. Miami; Rashad Carmichael (cb) 22-yd. interception return vs. Boston College.
- 2010: Rashad Carmichael (cb), 68-yd. interception return vs. East Carolina; David Wilson, 92-yd. kickoff return vs. NC State; Jayron Hosley, 80-yd. punt return vs. Central Michigan; David Wilson, 90-yd. kickoff return vs. Georgia Tech; Jeron Gouveia-Winslow (olb), 24-yd. interception return vs. Florida State.
- **2011:** Kyle Fuller, recovered blocked punt in end zone vs. Appalachian State.
- **2012:** Kyshoen Jarrett, 94-yd. punt return vs. Pittsburgh; Demitri Knowles, 93-yd. kickoff return vs. North Carolina.

## VIRGINIA TECH'S

## BLOCKED KICKS UNDER FRANK BEAMER

### **TOTALS: 129 IN 322 GAMES (64 PUNTS, 38 FGS, 27 PATS)**

### 1987 (1 PUNT, 1 PAT, 1 FG)

Syracuse – punt\* (Jimmy Whitten) hL East Carolina – PAT (na) hL Cincinnati – FG (Roger Brown) hW

### 1988 (4 PUNTS, 3 FGS)

Clemson – punt (Jock Jones) aL Southern Miss – punt\* (Archie Hopkins) aL West Virginia – punt\* (Archie Hopkins) hL Cincinnati – punt‡ (Jock Jones) aW Louisville – FG (Jimmy Whitten) aL Florida State – FG (Roger Brown); FG‡ (Roger Brown) aL

### 1989 (1 PUNT, 1 FG)

Tulane – punt‡ (Archie Hopkins) hW NC State – FG (Jock Jones) aW

### 1990 (2 PUNTS, 3 PATS, 1 FG)

East Carolina – PAT (John Rivers) aW South Carolina – PAT (John Rivers) hL Florida State – punt‡ (Scott Jones) aL West Virginia – FG‡ (Bernard Basham) hW Temple – punt (Archie Hopkins) aL NC State – PAT (Bernard Basham) hW

### 1991 (3 PUNTS, 3 FGS)

James Madison – FG (Bernard Basham) hW Oklahoma – FG (Bernard Basham) aL Cincinnati – punt‡ (P.J. Preston); punt\* (Kirk Alexander) hW Louisville – FG (John Rivers) hW East Carolina – punt (Marcus McClung) hL

### 1992 (5 PATS, 1 FG)

James Madison – PAT (John Rivers); FG‡ (Kirk Alexander) hW East Carolina – PAT (Bernard Basham) aL West Virginia – PAT (David Wimmer) hL Miami – PAT (Bernard Basham) hL Virginia – PAT (David Wimmer) hL

### 1993 (4 PUNTS, 2 FGS)

Miami – punt† (Willie Wilkins) aL Maryland – FG (George DelRicco) hW Rutgers – punt\* (Marcus McClung) hW Syracuse – punt‡ (William Ferrell) hW Virginia – punt# (Brandon Semones) aW Indiana – FG\* (Jeff Holland) nW Independence Bowl

### 1994 (2 PUNTS, 2 FGS)

Arkansas St. – FG (Cornell Brown) hW Temple – punt\* (William Ferrell) hW Miami – punt# (Michael Williams) aL Rutgers – FG (Michael Williams) hW

### 1995 (4 PUNTS, 3 PATS, 1 FG)

BC – PAT (Waverly Jackson) hL
Cincinnati – FG (Jim Baron);
PAT (Lawrence Lewis) hL
Miami – punt# (Angelo Harrison) hW
Pittsburgh – punt# (Angelo Harrison);
punt# (Angelo Harrison) aW
Akron – punt\* (Okesa Smith);
PAT (Lawrence Lewis) hW
1996 (5 punts, 1 PAT)

Akron - PAT (John Engelberger) aW

BC – punt‡ (Keion Carpenter) aW Syracuse – punt\* (Cornelius White) aL Temple – punt (Keion Carpenter) hW SW Louisiana – punt (Michael Stuewe); punt‡ (Keion Carpenter) hW

### 1997 (2 PUNTS, 3 PATS, 2 FGS)

Arkansas St. – FG‡ (Carl Bradley) hW WVU – punt# (Phillip Summers) aL Miami – PAT (Carl Bradley) hW Pittsburgh – PAT (Corey Moore); PAT (John Engelberger) aL Virginia – punt (Keion Carpenter); FG (John Engelberger) aL

### 1998 (8 PUNTS, 2 PATS, 2 FGS)

### 1999 (1 PUNT, 1 PAT)

Rutgers – PAT^ (Carl Bradley) aW Pittsburgh – punt‡ (André Davis) aW

### 2000 (4 PUNTS, 2 FGS, 2 PATS)

Akron – FG‡ (Cory Bird) hW
East Carolina – punt\* (Wayne Ward);
FG (Larry Austin) aW
Rutgers – punt‡ (Eric Green) hW
Temple – punt‡ (Wayne Ward) hW
West Virginia – punt (Lee Suggs)
PAT (Lamar Cobb) hW
Pittsburgh – PAT (David Pugh) hW

### 2001 (5 PUNTS, 2 FGS)


W. Michigan – punt‡ (Wayne Ward) hW Rutgers – punt† (Eric Green) aW UCF – punt† (Brandon Manning) hW Pittsburgh – FG\* (Lamar Cobb) aL Virginia – punt (Wayne Ward) aW Miami – FG# (David Pugh); punt\* (Eric Green) hL

### 2002 (5 PUNTS, 2 FGS)

LSU – punt‡ (Justin Hamilton); punt† (Jason Lallis) hW Marshall – FG‡ (Team) hW Western Michigan – FG (Jeff King) aW Pittsburgh – punt‡ (Nathaniel Adibi) hL West Virginia – punt# (Ernest Wilford) hL Virginia – punt\* (Justin Hamilton) hW

### 2003 (1 PUNT, 3 FGS)

UConn – punt\* (Nathaniel Adibi) hW Rutgers – FG (Jeff King) aW Syracuse – FG (Vincent Fuller) hW Miami – FG (Eric Green) hW



### 2004 (1 PUNT, 3 FGS)

W. Michigan – FG‡ (Jim Davis); punt‡ (Darryl Tapp) hW West Virginia – FG\* (Jim Davis) hW Virginia – FG (Jim Davis) hW

### 2005 (2 FGS, 1 PUNT)

Georgia Tech – FG\* (Jeff King) hW North Carolina – FG‡ (Darryl Tapp); punt‡ (Macho Harris) hW

### 2006 (3 PUNTS, 2 FGS)

Northeastern – punt‡ (Cary Wade); FG (Kory Robertson) hW North Carolina – punt‡ (Josh Morgan) aW Cincinnati – punt‡ (Josh Morgan) hW Miami – FG (Duane Brown) aW

### 2007 (2 PUNTS, 1 FG, 1 PAT)

Duke – punt‡ (Stephan Virgil) aW Virginia – punt# (Davon Morgan) aW Boston College (ACC) – FG (Duane Brown) PAT ^ (Duane Brown) nW

### 2008 (2 PAT, 2 FGS, 1 PUNT)

East Carolina – PAT^ (John Graves) nL Furman – FG (John Graves) hW Georgia Tech – PAT (John Graves) hW Nebraska – punt† (Stephan Virgil) aW BC – FG# (Jason Worilds) aL

### 2009 (1 PUNT)

Miami - punt\* (Jacob Sykes) hW

### 2010 (2 PAT, 1 PUNT)

Boise State – punt (Davon Morgan) PAT (Andre Smith) nL Stanford – PAT (Andre Smith) nL

### 2011 (1 PUNT)

Appalachian State – punt\* (Tony Gregory) hW

### 2012 (1 PUNT)

Austin Peay - punt‡ (Tony Gregory) hW

- \* recovered or returned for TD;
- ‡ led to TD;
- † led to safety;
- # led to field goal;
- ^ led to a two-point defensive extra point

# TECH DEFENSE

"I believe in an attacking, aggressive style of defense. We want to put speed and athleticism on the field and use that to attack and pressure opposing offenses."

- Bud Foster

# DURING BUD FOSTER'S TENURE AS DEFENSIVE COORDINATOR, TECH HAS ...

- had at least one defensive player earn All-America honors in 16 of 18 seasons. Four players gained A-A recognition in 1999 and three in 2001.
- been nationally ranked in the top five of a major defensive category 35 times.
- produced its first Lombardi Award winner and its first Nagurski Trophy winner in Corey Moore.
- had 45 different defensive players score touchdowns.
- held opponents to an average of 108.0 yards rushing and 16.8 points per game in 232 games.
- had 35 players drafted by NFL teams.
- produced two BIG EAST defensive players of the year Corey Moore, who earned the honor in both 1998 and 1999, and Cornell Brown, who won it in 1995.



- finished in the top 30 nationally in six major categories, including 18th in total defense and tied for ninth in tackles for loss per game.
- also finished 14th in pass efficiency defense, 19th in sacks per game, 24th in pass defense and 29th in rushing defense.
- placed two members of the defense on the All-ACC squad.
- had seven different players combine to record the Hokies' 13 interceptions on the season, including three players with multiple interceptions.
- started 10 players who will return in 2013 in the bowl game, but still held Rutgers to just 196 yards of total offense.

### TECH'S TOP 20 NATIONAL DEFENSIVE RANKINGS UNDER COACH BUD FOSTER

### 1995\*

1st Rushing Defense (77.36 ypg) 5th Scoring Defense (14.09 ppg) 10th Total Defense (285.9 ypg)

### 1996

Tied-9th Scoring Defense (15.27 ppg)

### 1997

13th Scoring Defense (16.82 ppg)

### 1998

2nd Interceptions (23) 4th Scoring Defense (12.9 ppg) 7th Total Defense (284.9 ypg) 11th Rushing Defense (102.2 ypg) 11th Pass Efficiency Defense (103.4)

### 1999

1st Scoring Defense (10.5 ppg) 3rd Total Defense (247.3 ypg) 3rd Rushing Defense (75.9 ypg) 7th Pass Efficiency Defense (98.1)

### 2000

Tied-3rd Interceptions (23)

### 2001

2nd Total Defense (237.81 ypg) 2nd Rushing Defense (71.6 ypg) 2nd Scoring Defense (13.4 ppg) 3nd Pass Efficiency Defense (85.62) Tied-7th Interceptions (19) 8th Pass Defense (166.27 ypg)

### 2002

1st Interceptions (24) 5th Turnovers Gained (37)

### 2004

2nd Scoring Defense (12.85 ppg) Tied-2nd Turnovers Gained (32) 4th Total Defense (268.00 ypg) 4th Pass Defense (152.77 ypg) Tied-4th Interceptions (19) 7th Pass Efficiency Defense (100.95) 9th Turnover Margin (1.00)

### 2005

1st Total Defense (247.62 ypg) 2nd Scoring Defense (12.92 ppg) 2nd Pass Efficiency Defense (92.68) 3rd Pass Defense (154.23 ypg) 8th Rushing Defense (92.68 ypg) Tied-9th Interceptions (19)

### 2006

1st Total Defense (219.46 ypg) 1st Scoring Defense (11.00 ppg) 1st Pass Defense (128.23 ypg) 2nd Pass Efficiency Defense (91.37) 11th Rushing Defense (91.23 ypg) Tied-15th Interceptions (17)

### 2007

3rd Scoring Defense (16.07 ppg) 4th Total Defense (293.31 ypg) 5th Pass Efficiency Defense (99.12) 5th Rushing Defense (86.64 ypg) 5th Sacks (3.36) Tied-8th Interceptions (22) Tied-13th Turnovers Gained (31)

### 2008

Tied-4th Turnovers Gained (34)
7th Total Defense (279.43 ypg)
Tied-8th Interceptions (20)
9th Scoring Defense (16.71 ppg)
14th Rushing Defense (104.43 ypg)

### 2009

8th Pass Efficiency Defense (99.21) 9th Scoring Defense (15.62 ppg) 11th Pass Defense (167.08) 12th Total Defense (295.46 ypg) 13th Turnover Margin (.69) 14th Sacks (2.77 spg) Tied-15th Tackles For Loss (7.08 pg)

### 2010

1st Turnover Margin (1.36) Tied-2nd Interceptions (23) Tied-8th Turnovers Gained (32) 15th Pass Efficiency Defense (122.45)

### 2011

7th Scoring Defense (17.64 ypg) 10th Total Defense (304.64 ypg) 12th Sacks (2.93) 14th Pass Efficiency Defense (112.05) 14th Rushing Defense (104.07 ypg)

### 2012

Tied-9th Tackles For Loss (7.62 pg) 14th Pass Efficiency Defense (108.89)

\*co-coordinator in 1995

# TECH'S BOWL HISTORY

### NATIONAL CHAMPIONSHIP APPEARANCE HIGHLIGHTS BOWL STREAK FOR THE HOKIES

The Virginia Tech bowl tradition dates back to 1947 when the Hokies appeared in the Sun Bowl, and in the 66 years since, more than one million fans have passed through the turnstiles to witness Tech compete in 26 bowl games in 12 different stadiums and in seven states. The closest distance Tech has traveled for a bowl game was to Atlanta, Ga., which is 413 miles from Lane Stadium, while in 2003, the Hokies traveled to San Francisco for their farthest game, 2,440 miles away.

No matter the mileage, members of the Hokie Nation have always showed up in droves to show their support. Tech's invitation to the Russell Athletic Bowl in Orlando, Fla., extended its bowl appearance streak to 20 consecutive years, the third-longest active streak in the country.

### **1947 SUN BOWL**

The first bowl bid that Tech received followed the 1946 season, when the Hokies played Cincinnati in the Sun Bowl in El Paso, Texas. An early snow covered Blacksburg that year and threatened to end all football practices. Bulldozers and snowplows were used to clear a practice area on the Drillfield and the Hokies got in their bowl preparations. The Tech team encountered more snowy weather when it reached El Paso. The Cincinnati team handled the weather and the Hokies, winning 18-6.

### 1966 LIBERTY BOWL

It was not until 1966 that Tech received another bowl bid. The Hokies were chosen to participate in the Liberty Bowl in Memphis, Tenn., against Miami (Fla.). The Hokies were 8-1-1 entering the contest and were led by All-American defensive back Frank Loria.

Miami, ranked ninth nationally, won 14-7 in a hard-hitting defensive struggle. The Hokies scored first on a 2-yard plunge by Tommy Francisco. But the Miami defense held Tech to only one first down in the last three quarters.

### 1968 LIBERTY BOWL

Tech returned to the Liberty Bowl two years later in 1968 and squared off against Mississippi. The Hokies were 7-3 after a rocky 2-3 start and were led by another defensive All-



American, linebacker Mike Widger. Ole Miss had a quarterback by the name of Archie Manning and he sparked the Rebels to a 34-17 victory after Tech had taken a 17-0 first-quarter lead.

A member of Tech's 1966 and '68 bowl teams was none other than current head coach Frank Beamer, who was a starting defensive back. He was credited with three tackles in the 1968 game.

### 1980 PEACH BOWL

Tech next went bowling against Miami following the 1980 season and lost 20-10 in a hard-fought Peach Bowl contest. That Hokie team sported an 8-3 record and featured one of the finest defensive units in college football.

Tech tailback Cyrus Lawrence emerged as one of the biggest stars of the game. He rushed for 134 yards and scored the lone Hokie touchdown. Ashley Lee, then a freshman linebacker, had 15 tackles for the Techmen.

### 1984

### INDEPENDENCE BOWL

In Tech's first trip to the Independence Bowl in 1984, Outland Trophy winner Bruce Smith led Tech against the Air Force Falcons. Tech's powerful defensive unit held Air Force to only three first downs in the first half, but the Falcons got rolling in the second half. Quarterback Bart Weiss, named the game's Most Valuable Player, was the ringleader as Air Force won the battle, 23-7.

### 1986 PEACH BOWL

Who will ever forget "The Kick"? It ended perhaps the most stirring bowl game of the 1986 season as Virginia Tech's Chris Kinzer booted a 40-yard field goal to vault the Hokies past North Carolina State in the New Peach Bowl. The 25-24 victory came with no time showing on the clock and provided Tech with one of its top moments in football history.

### 1993

### INDEPENDENCE BOWL

Almost as dynamic was Tech's 45-20 win over Indiana of the Big Ten Conference in the 1993 Independence Bowl game.

The last minute of the first half of the Independence Bowl will be most remembered for its unbelievable action-packed ending. Virginia Tech was leading Indiana, 14-13, with only 35 seconds left until halftime. Indiana had the ball on the Tech 49-yard line, when DeWayne Knight exploded through the IU offensive line to cause a fumble. That is when Lawrence Lewis got "the world's greatest bounce," returning the loose ball 20 yards for a touchdown to give Tech a 21-13 lead over the Hoosiers.

The Hokies, however, were not finished with their dramatics. Tech's Jeff Holland blocked a Hoosiers' field goal try with no time left in the first half and Antonio Banks settled under the ball and raced 80 yards for a score to give the Hokies a 28-13 halftime lead.

### 1994 GATOR BOWL

At the end of the 1994 season, the Hokies fell to a tough Tennessee team, 45-23, in a transplanted Gator Bowl contest that was held at Florida Field in Gainesville.

The high-powered Volunteer offense totaled 495 yards in the affair behind another Manning, this time Archie's son Peyton, and highly touted tailback James (Little Man) Stewart. Stewart, Tennessee's all-time leading rusher, ran for three touchdowns and threw for another score en route to earning the game's Most Valuable Player award.

Tech's Dwayne Thomas would not be outdone, dazzling the 62,200 fans in attendance by rushing 19 times for 102 yards and one touchdown. Thomas had a 1-yard burst for a score in the second quarter and rambled 27 yards to set up Maurice DeShazo's 7-yard touchdown run in the third quarter.



1993 Independence Bowl



### 1995 NOKIA SUGAR BOWL

Tech's 28-10 Nokia Sugar Bowl victory over Texas in 1995 stands alone as the Hokies' biggest win in football postseason play.

The 1995 Sugar Bowl was special, indeed. It was, at the time, the most prestigious bowl appearance for the Hokies and they made the most of it. Tech overcame a 10-point deficit to beat Texas and earn one of the most stirring victories in the school's athletic history.

The momentum changed dramatically when game MVP Bryan Still returned a punt 60 yards for a Tech touchdown with 2:34 left in the first half.

Tech gained a lead in the third quarter (14-10) on a 1-yard plunge by Marcus Parker. Then Still hauled in a 54-yard touchdown pass from quarterback Jim Druckenmiller on a play that spelled doom for the Longhorns.

It was Tech's defense that accounted for the team's final touchdown with 5:06 left in the game. All-American Cornell Brown picked up his second sack of the game, causing a fumble, and tackle Jim Baron scooped up the ball and ran 20 yards to score

# 1996 FEDEX ORANGE BOWL

In 1996, the Hokies played Nebraska in another Alliance bowl, the FedEx Orange Bowl. That game, too, was a pressure cooker from start to finish. Nebraska won, 41-21, but led by only three points at 24-21 late in the third quarter.

A crowd of 51,212 at Pro Player Stadium saw Tech quarterback Jim Druckenmiller throw three touchdown passes despite a fierce rush by Cornhusker defenders.

### 1998 GATOR BOWL

The Hokies made their second trip to the Gator Bowl following the 1997 season to face North Carolina.

The Tar Heels impressed a crowd of 54,116 at Alltel Stadium by holding Tech to a total of 185 yards, its lowest total of the season, and beating the Hokies, 42-3. Tech's only points came on a 40-yard field goal by Shayne Graham late in the third quarter.

### 1998 MUSIC CITY BOWL

Tech bounced back strong in 1998 by capping a 9-3 season with an eye-opening 38-7 victory over Alabama in the inaugural Music City Bowl in Nashville. A sellout crowd braved freezing rain and a wind chill that dipped below 15 degrees to watch Tech post its first ever win against the Crimson Tide.

Tech clung to a 10-7 lead at halftime before pulling away in the second half behind the defensive and special teams play of bowl MVP Corey Moore. The junior defensive end forced an interception that set up a Tech touchdown midway through the third quarter. Minutes later, he blocked an Alabama punt to pave the way for another Hokie TD. Tech went on to secure the win with two more touchdowns in the fourth quarter.

### 2000 NOKIA SUGAR BOWL

In the 1999 season, after a perfect 11-0 regular season campaign, the Hokies returned to the Nokia Sugar Bowl – this time to play for the national championship.

Tech once again put on a great show after a furious comeback led by quarterback Michael Vick. The Hokies led heavily favored Florida State heading into the fourth quarter before falling to the top-ranked Seminoles, 46-29.

### 2001 GATOR BOWL

For the second time in school history, the Hokies appeared in the same bowl back-to-back when they made the trip to the Gator Bowl in both 2001 and 2002.

Nearly 20,000 Hokie faithful watched Vick play his last game in a Tech uniform in the 2001 game in Jacksonville, Fla., against Clemson. Tailback Lee Suggs ran for three scores and the defense limited the Tigers to 88 yards rushing as the Hokies earned the fifth bowl win in school history. Tech capped its 10-1 season with 41-20 victory over Clemson.

### 2002 GATOR BOWL

Despite André Davis' 158 receiving yards in his final game as a Hokie, Tech was unable to hold off Florida State and lost the 2002 Gator

Bowl, 30-17. The senior class that joined Davis in its last game at the Gator Bowl went down as the winningest class in school history, at the time, with a 39-9 record.

# 2002 DIAMOND WALNUT SAN FRANCISCO BOWL

The Hokies took their show to the West Coast following the 2002 season and captured a win in the Diamond Walnut San Francisco Bowl. Tech's 20-13 victory over Air Force gave the Hokies a 10-4 final record and marked the third time in four years that Tech had posted 10 or more victories. Tech quarterback Bryan Randall was named the game's most valuable offensive player. He completed 18 of 23 passes for 177 yards and did not have any turnovers.

### 2003 INSIGHT BOWL

Following the 2003 season, the Hokies made the trip out to Arizona, where they were downed by the California Bears 52-49 in the 2003 Insight Bowl, which was held in front of 42,364 fans at Bank One Ballpark in Phoenix. Cal kicker Tyler Frederickson made a 35-yard field goal on the final play of the game that lifted the Bears past the Hokies. The Hokies, who were playing in their 11th consecutive bowl game, finished the season 8-5 overall.

The loss overshadowed a brilliant game by Tech's offense. Randall had four touchdown passes and a rushing TD, while Keith Willis became the first Tech player ever to catch two touchdown passes in a bowl game. Ernest Wilford broke Antonio Freeman's career mark for receptions, and Kevin Jones, who played in his final game as a Hokie before heading to the NFL, led the Hokie rushing attack with 16 carries for 153 yards and a touchdown.

# 2005 NOKIA SUGAR BOWL

In the 2004 season, Tech capped its improbable run to the Atlantic Coast Conference title by beating Miami, which led to a berth in the Nokia Sugar Bowl for the third time. Like in 1995 and 1999, Tech fans came out in droves to support their Hokies as the game was a sellout and resulted in a an economic impact of \$209.92



2000 Nokia Sugar Bowl

### TECH'S BOWL **HISTORY**

million for the city and state.

Randall had a pair of touchdown passes, but the third-ranked Auburn Tigers held on for a 16-13 win over the Hokies in a hard-fought battle in New Orleans. Randall's final toss, an 80-yarder to freshman Josh Morgan, broke the Tech career touchdown passing mark. The loss couldn't take away from a dream season which saw the Hokies win the ACC title in their first year in the league while posting a 10-3 mark and a final national ranking of No. 10.

### 2006 TOYOTA **GATOR BOWL**

Although the Hokies got off to a slow start in the Toyota Gator Bowl after the 2005 campaign, they twice rallied from an 11-point deficit to beat Louisville, 35-24, on Jan. 2, 2006, to break a twogame bowl losing streak.

The high-powered Cardinals' offense scored on both of its first two possessions to take a 14-3 lead, but Tech cut that margin to 17-10 at the half. Louisville built the lead back to 11 at 24-13 before the Hokies scored 22 fourth-guarter points capped by an interception return for a touchdown by linebacker James Anderson - to rally for the win. Cedric Humes was named the game's MVP, and the defense gave up 343 yards of total offense to finish the season ranked No. 1 in the nation in total defense.

### 2006 CHICK-FIL-A BOWL

The Chick-fil-A Bowl matchup with Georgia on Dec. 30, 2006 was a tale of two halves, with the Bulldogs emerging by a score of 31-24 to halt the Hokies' six-game winning streak. At the intermission, it looked as if Tech might waltz to an easy victory after holding Georgia to 47 yards of offense while building a 21-3 lead.

The Hokies collapsed in the second half, however, as their opponent racked up 28 unanswered points and Tech turned the ball over on four straight possessions. Despite the loss, the Hokies ended the season with at least 10 wins for the ninth time in their history, and finished as the nation's top-ranked defense for the secondstraight year.

### **2008 FEDEX ORANGE BOWL**

After winning the ACC championship, the Hokies were awarded a bid to the 2008 FedEx Orange Bowl, their 15th consecutive bowl game. Tech trimmed a 17-point first-half deficit to three points in the second half, but couldn't quite get over the hump, falling to the Kansas Jayhawks 24-

With the loss, Tech's season ended at 11-3 overall, and the Hokies saw their five-game winning streak snapped.

It certainly was not the best of evenings for the Hokies. Tech turned the ball over three times and those three turnovers led to 17 Kansas points. The Hokies also had a field goal blocked, allowed a first down on a fake punt that ultimately led to a score, and gave up five sacks.

Even with the loss, Tech's 20 seniors finished as the winningest class in school history, recording a 42-11 overall record.

### **2009 FEDEX** ORANGE BOWL

The Hokies earned a return trip to the FedEx Orange Bowl after beating Boston College for the second straight season in the ACC Championship Game. This time Tech approached its bowl preparation in a different manner and it paid off with a convincing 20-7 victory over No. 12 Cincinnati.

After giving up a touchdown on UC's first drive. Tech manhandled the BIG EAST champion Bearcats for the final 57 minutes of the game. The Hokies controlled the football for nearly 40 minutes, piling up 258 yards on the ground.

Redshirt freshman tailback Darren Evans spearheaded the rushing attack, carrying the football 28 times for 153 yards on the way to MVP honors in the game. Evans and quarterback Tyrod Taylor ran for touchdowns, while kicker Dustin Keys contributed a pair of field goals.

The defense stalled the high-powered Cincinnati offense and intercepted a Tech bowlrecord four passes. One of those interceptions, a pick by end Orion Martin at the UC 10-yard line early in the fourth quarter, was the play of the game for the Hokies.

The win capped a 10-4 season for the Hokies and vaulted them to No. 15 in the final AP poll.

### 2009 CHICK-FIL-A BOWL

Tech played a near-flawless second half on the way to an impressive 37-14 victory over the University of Tennessee in the Chick-fil-A Bowl. The win capped a late-season run that saw the Hokies win their final five games to finish 10-3 and earn the No. 10 spot in the final AP poll.

Record-setting tailback Ryan Williams helped Tech bolt to a 14-0 lead early in the game with a pair of short touchdown runs. The Volunteers managed to tie the game in the second quarter, but with just 18 seconds remaining in the half, the Hokies stole the Vols' momentum. With the ball at its own 33-yard line, Tech gambled, and quarterback Tyrod Taylor connected with end Jarrett Boykin on a 63-yard pass that set up a Matt Waldron field goal as time expired.

Taylor's play set the tone for what would be a dominating second half for the Hokies. Williams carried the football on seven straight plays on Tech's opening possession of the second half. On the eighth play, Taylor scored from a yard out to give Tech a 24-14 lead.

The Hokies' offense scored on four of five second-half possessions, with Waldron booting two more field goals and true freshman David Wilson adding a final touchdown. Waldron's three field goals were a Tech record for a bowl game.

Defensively, the Hokies were relentless, posting six QB sacks, intercepting a pass, causing and recovering a fumble and holding UT to just 240 total yards. Tennessee managed only 5 yards rushing on 31 attempts and converted just four third downs into first downs. The Tech defense finished the season without allowing a point in the second half of the final five games.

### 2011 DISCOVER **ORANGE BOWL**

Stanford scored touchdowns on its first four possessions of the second half to break open a close game and down the Hokies 40-12 in the

### TECH'S BOWL TIMELINE





LIBERTY BOWL Mississippi 34, Virginia Tech 17

INDEPENDENCE BOWL Air Force 23, Virginia Tech 7



INDEPENDENCE BOWL Virginia Tech 45, Indiana 20



SUGAR BOWL Virginia Tech 28, Texas 10



1995

**GATOR BOWL** North Carolina 42, Virginia Tech 3



1998

SUGAR BOWL Florida State 46, Virginia Tech 29



2000

1966



LIBERTY BOWL Miami (Fla.) 14, Virginia Tech 7

1980



PEACH BOWL Miami (Fla.) 20, Virginia Tech 10

1986



PEACH BOWL Virginia Tech 25, N. C. State 24



GATOR BOWL Tennessee 45. Virginia Tech 23



ORANGE BOWL Nebraska 41 Virginia Tech 21



Music City Bowl Virginia Tech 38, Alabama 7

Discover Orange Bowl played in front of 65,453 fans at Sun Life Stadium. The loss snapped an 11game winning streak, leaving Tech with an 11-3 overall record.

Stanford quarterback Andrew Luck led the Cardinal attack, which posted 534 yards of total offense. Luck completed 18-of-23 for 287 yards and four touchdowns.

Tech's lone touchdown came early in the second quarter. Trailing 7-2 at the time, the Hokies went 75 yards in 10 plays in a drive that ended with a miraculous play by Tyrod Taylor. The senior from Hampton, Va., scrambled to his left, avoided a Stanford defender, made a pirouette, and fired an 11-yard touchdown pass to tailback David Wilson, who managed to get a foot down before falling out of bounds. Taylor completed 16 of 31 passes for 222 yards, with a touchdown and interception.

Tech's other scores came on a safety and a field goal by Chris Hazley right before halftime. The Hokies trailed just 13-12 heading into the second half but a pair of missed opportunities by Tech, coupled with a number of long plays by the No. 5 ranked Cardinal, quickly put Stanford in charge.

### 2012 ALLSTATE SUGAR BOWL

Michigan kicker Brendan Gibbons booted a game-winning 37-yard field goal in overtime, as the Wolverines knocked off Virginia Tech 23-20 in a wild Sugar Bowl game played at the Superdome.

The game certainly wasn't without its share of controversy, but the biggest call of the night went against the Hokies.

Tech lost the coin flip in overtime, and Michigan decided to play defense first. On thirdand-5 from the Michigan 20, Tech quarterback Logan Thomas appeared to have thrown a touchdown pass to receiver Danny Coale in the corner of the end zone. Officials originally ruled the play a touchdown, but reviewed it, and then reversed the call, saying Coale didn't maintain control of the ball.

The reversal forced Tech to attempt a field goal, and Justin Myer, subbing for starting kicker Cody Journell, pushed a 37-yard attempt wide right. That meant Michigan only needed a field goal to win.



2012 Russell Athletic Bowl

The Wolverines (11-2) ran the ball three straight times to set up Gibbons' attempt. He nailed it, giving Michigan the victory.

For the Hokies, it marked a bitter end to a game in which they dominated statistically. They finished 377 yards of offense and held the Wolverines to just 184. Tech's defense kept elusive Michigan quarterback Denard Robinson under wraps. Robinson rushed for just 13 yards and completed only 9 of 21 attempts, though he did throw two touchdown passes compared to one interception.

Still, the Hokies showed resiliency, coming back to tie the game twice. Trailing 17-6, Tech got a field goal from Myer with 4:48 left in the third and a 1-yard touchdown from Thomas with 10:22 left in the game. Thomas' pass to Marcus Davis gave the Hokies the needed two points to tie the game at 17.

### 2012 RUSSELL ATHLETIC BOWL

Virginia Tech kicker Cody Journell drilled a 22yard field goal in overtime, and Rutgers kicker Nick Borgese misfired from 42-vards out on the Scarlet Knights' possession, enabling the Hokies to rally for a 13-10 overtime victory in the Russell Athletic Bowl played at the Florida Citrus Bowl.

Plagued by an inconsistent, struggling offense, Tech entered the fourth guarter down 10-0 and with just 79 yards of offense. But the Hokies' defense got stop after stop in the second half, and both sides of the ball came up with huge plays.

The first came when Logan Thomas completed a 32-yard pass to Dyrell Roberts and followed that with a 25-yard completion to Corey Fuller. Those two plays set up a 25-yard field goal from Journell that cut the Rutgers lead to 10-3 with 12:14 left in the game.

The second – and arguably the biggest – came moments later when cornerback Antone Exum intercepted a pass by Rutgers quarterback Gary Nova and returned it 32 yards to the Rutgers 21. The interception marked the fifth of the season for Exum, who was named the game's MVP.

Tech capitalized on the Exum interception. On third-and-10 from the 21, Thomas threw a perfect pass to Fuller toward the corner of the end zone, and Fuller hauled it in for the touchdown. Journell's extra point tied things at 10 with 10:56 left in the game.

Journell nearly won the game in regulation for the Hokies, but his 51-yard attempt with 2:20 remaining came up just short, and the game ultimately went into overtime.

**GATOR BOWL** Florida State 30, Virginia Tech 17



2002

INSIGHT BOWL California 52



GATOR BOWL Virginia Tech 35,



2006

ORANGE BOWL Kansas 24, Virginia Tech 21



CHICK-FIL-A BOWL Virginia Tech 37,



2009

SUGAR BOWL Michigan 23 Virginia Tech 20



2001



Virginia Tech 41. Clemson 20

2002



GATOR BOWL SAN FRANCISCO BOWL Virginia Tech 20. Air Force 13

2005



SUGAR BOWL Auburn 16. Virginia Tech 13

2006



CHICK-FIL-A BOWL Georgia 31, Virginia Tech 24

2009

ORANGE BOWL Virginia Tech 20. Cincinnati 7



ORANGE BOWL Stanford 40 Virginia Tech 12



RUSSELL ATHLETIC BOWL Virginia Tech 13. Rutgers 10 (OT)

# FOOTBALL TEAM AWARDS

# PLAYERS WHO HAVE LED THE HOKIES UNDER COACH BEAMER

М	os	ŧ۷	'a	lua	ab	le	Ρ	lay	е

1989Scott Hill, Randy Cockrell
1990 Jimmy Whitten, Will Furrer
1991 Phil Bryant
1992Jerome Preston
1993 Maurice DeShazo
1994Cornell Brown
1995Cornell Brown
1996Jim Druckenmiller
1997 Al Clark, Marcus Parker
1998 Corey Moore, Al Clark
1999 Michael Vick
2000Lee Suggs
2001Ben Taylor
2002Lee Suggs
2003 Kevin Jones
2004 Bryan Randall
2005 Darryl Tapp
2006 Branden Ore
2007 Xavier Adibi
2008 Victor "Macho" Harris
2009 Ryan Williams
2010Tyrod Taylor
2011 Logan Thomas, David Wilson
2012 Logan Thomas

Outstanding	g Senior
1989	Sean Lucas
1990	Darwin Herdmar
1991	Greg Daniels
1992	Mark Poindexter
1993	Steve Sanders
1994	Kevin Martir
1995	Bryan Stil
1996	Waverly Jackson
	Bryan Jennings
1997	Michael Stuewe
1998	Loren Johnson
1999	Carl Bradley
2000	Cory Bird

2001E	Browning W	ynn
2002	Lee Su	ggs
2003 Nathaniel A	dibi, Jake Gr	ove
2004 R	ichard John	son
2005Jeff Ki	ng, Darryl Ta	арр
2006 No	land Burche	ette
2007	Xavier A	dibi
2008	Orion Ma	rtin
2009	Cody Grii	mm
2010		
2011	Danny Co	oale
2012	Bruce Ta	ylor
Outstanding Defe		
1989	Scott	Hill
1990	limmy Whit	ten

Outstanding	Defensive Lineman
1989	Scott Hill
1990	Jimmy Whitten
1991	Wooster Pack
1992	Jerome Preston
1993	J.C. Price
1994	Cornell Brown
1995	J.C. Price

1333	
1994	Cornell Brown
1995	J.C. Price
1996	Cornell Brown
1997	Kerwin Hairston
1998	John Engelberger
1999	Corey Moore
2000	David Pugh
2001	David Pugh
2002	Nathaniel Adibi
2003	Nathaniel Adibi
2004	Jim Davis
2005	Jonathan Lewis
2006	Noland Burchette
2007	Chris Ellis
2008	Jason Worilds
2009	Jason Worilds

2012	Derrick Hopkins
Outstanding	Linebacker
1989	Randy Cockrell

2010......Steven Friday 2011..... Derrick Hopkins

1990	Archie Hopkins
1991	P.J. Preston
1992	Ken Brown
1993	Ken Brown
1994	George DelRicco
1995	George DelRicco
1996	Myron Newsome
1997	Steve Tate
1998	Jamel Smith
1999	Jamel Smith
2000	Ben Taylor
2001	Ben Taylor
2002	Mikal Baagee
2003	Vegas Robinson
2004	Mikal Baagee
2005	Vince Hall
2006	Vince Hall
2007	Xavier Adibi
2008	Brett Warren
2009	Cody Grimm
2010	Bruce Taylor
2011	Tariq Edwards
	Jack Tyler

### Outstanding Defensive Back Damien Russell

Daimen Nussen	1909
Damien Russell	1990
Damien Russell	1991
Tyronne Drakeford	1992
Scott Jones	1993
William Yarborough	1994
William Yarborough	1995
Torrian Gray	1996
Pierson Prioleau	1997
Pierson Prioleau	1998
Anthony Midget	1999
Ronyell Whitaker	2000
Ronvell Whitaker	2001

2001	onyen wintakei
Willie Pile,	Kevin McCadami
2002	Willie Pile

2003.	Michael Crawford
2004.	Vincent Fuller
	Eric Green, Jimmy William
2005.	Jimmy Williams
2006.	Brandon Flowers
2007.	Brandon Flowers
2008.	Victor "Macho" Harris
2009.	Rashad Carmichae
2010.	Jayron Hosley
2011.	Kyle Fuller
2012.	Anton Exum

Outstanding Specialist
1989Mickey Thomas
1990 Chris Baucia, Marcus Mickel
1991 Bo Campbell
1992 James Depoy, Brian Reaves
1993Robbie Colley
1994Robbie Colley
1995Atle Larsen
1996 Shawn Scales
1997 Shayne Graham
1998 Jimmy Kibble
1999 Shayne Graham
2000 Carter Warley
2001Wayne Ward
2002 Vinnie Burns
2003 James Anderson, Vinnie Burns
2004 Vinnie Burns
2005 Brandon Pace, Nic Schmitt
2006 Brandon Pace
2007Jud Dunlevy
2008 Dustin Keys
2009 Matt Waldron
2010Chris Hazley
2011Danny Coale, Justin Myer
2012 Cody Journell

Outstanding	Offensive Lineman
1989	Eugene Chung
1990	Fugene Chung

1991Eugene Chun	g
1992 Jim Pyn	e
1993 Jim Pyn	e
1994 Jay Hagood, Chris Malon	e
1995Billy Conat	y
1996Billy Conat	y
1997Gennaro DiNapo	li
1998Derek Smit	h
1999Keith Shor	t
2000 Matt Leh	r
2001 Matt Wincek, Steve DeMas	si
2002 Jake Grov	e
2003 Jake Grov	e
2004 Will Montgomer	У
2005 Jimmy Marti	n
2006Duane Brow	n
2007Duane Brow	n
2008Ryan Shuma	n
2009 Ed Wan	g
2010 Greg Nosa	ı
2011Blake DeChristophe	r
2012 Nick Becto	n

Outstan	iding Offensive Back
1989	Vaughn Hebron
1990V	aughn Hebron, Phil Bryant
1991	Phil Bryant
1992	Tony Kennedy
1993	Dwayne Thomas
1994	Dwayne Thomas
	Dwayne Thomas
1996	Ken Oxendine,
	Brian Edmonds
1997	Ken Oxendine
1998	Shyrone Stith
	Shyrone Stith
2000	Lee Suggs
2001	Jarrett Ferguson
2002	Lee Suggs
2003	Kevin Jones

# FOOTBALL LOCKER ROOM





In November of 2010, the Virginia Tech football team moved into its new locker room – a locker room that ranks as one of the best in the nation.

The \$18 million building is nearly 42,000 square feet. The locker room, which is on the first floor of the building and was named in honor of longtime coach Frank Beamer thanks to the generosity of several donors, is 14,800 square feet and has lockers that are among the biggest in the nation. The lockers, which are 42 inches wide and made of wood, include a ventilation system to keep football pads and helmets dry, as well as individual safes for players to store valuables. Each locker also has electrical outlets for cell phone chargers and other electrical equipment.

At the entrance to each small hallway of lockers are words that define the Virginia Tech football program. These words include family, loyalty, trust and consistency.

The locker room also includes showers, a cold tub, a hot tub, a steam room and a sauna that is used extensively to help players recover from injuries and everyday aches and pains. The coaches also have their own locker room, which is adjacent to the large room with the hot and cold tubs, and the steam room and sauna.

The locker room has a definite Virginia Tech feel to it. It features a time clock and a lunch pail as soon as a player walks through the main entrance. These two things signify hard work and that one needs to put in the time to reap the rewards.

The second floor of the building is 12,900 square feet and includes a players' lounge and a study room. The lounge area has multiple 65-inch high definition televisions, pool tables and couches for players to sit and re-hydrate after practice. The study area features 12 study stations, with a computer at each station.

Adjacent to the lounge area is a 2,900 square-foot balcony that overlooks the Steve Johnson Practice Fields. Grills on the balcony allow for team cookouts, while also providing an area for recruits to gather on game day.

The building contains a third floor, but that floor was constructed for the wrestling program, which uses it as a wrestling room for practices. The floor also holds the wrestling team's locker room and coaches' offices.

2004..... Bryan Randall 2005 Cedric Humes, Marcus Vick 2006..... Branden Ore 2007..... Tyrod Taylor 2008...... Darren Evans 2009...... Ryan Williams 2010... Darren Evans, Tyrod Taylor 2011.....David Wilson 2012..... Logan Thomas

### **Outstanding Receiver**

Outstanding	Receiver
1989	. Myron Richardsor
1990	Nick Culler
1991	Bo Campbel
1992	Antonio Freemar
1993	Antonio Freemar
1994	Bryan Stil
1995	Jermaine Holmes
1996	Bryan Jennings
1997	Shawn Scales
1998	Ricky Hal
	André Davis
	Emmett Johnsor
2001	André Davis
	Ernest Wilford
	Ernest Wilford
	Jeff Kinຍູ
	Jeff Kinຍູ
	Josh Morgar
	lorgan, Justin Harpe
	Greg Boone
	Jarrett Boykir
	Andre Smith
	Jarrett Boykir
2012	Corey Fulle

### **Blacksburg Sports Club** Paul Frederick Cobb Award

This award is given in memory of former Tech player Freddie Cobb, who was awarded the Navy Cross for heroism in Vietnam. It goes to the most spirited player. 1993..... Jim Petrovich

1994	William Ferrell
1995Lawrenc	e Lewis, Jim Baron
1996	Shaine Miles
	Danny Wheel
1998	Tyron Edmond
1999	Jimmy Kibble
2000 Tee B	utler, Benny Wolfe
2001	Brian Welch
2002	Ronyell Whitaker
2003	Steve Canter
2004	James Griffin
2005	Jason Murphy
2006	Ryan Hash
2007	Scott King
2008	Jonas Houseright
2009	Greg Boone
2010I	Rashad Carmichael
2011	Eddie Whitley
2012	George George

### John William Schneider Award

This is given in memory of former player William Schneider, who was killed in an automobile crash. It goes to a player who excels in athletics, scholarship and leadership.

Scribiui	silip ullu icuucisilip.
1989	Rich Fox
1990	Lamar Smith
1991	Will Furre
1992	Kirk Alexander
1993	Marcus McClung
1994	Chris Peduzz
1995	.Chris Malone, Jeff Holland
1996	Brandon Semones
1997	Korey Irby
1998	Ken Handy
1999	Greg Shockley, Steven Hunt
	Dave Kadela
2001	Bob Slowikowsk
	Willie Pile
2003	Keith Willis

2004..... Kevin Lewis

2005..... James Anderson

2006	Nick Leeson
	Carlton Weatherford
2008	Dustin Pickle
2009	Cam Martin
2010	Beau Warren
2011	Chris Drager
2012	Antoine Honkins

### Lawrence R. White Award

This award is given in honor of the late Lawrence White, a former Tech linebacker who excelled in the weight room and was a positive role model for all Tech football players. It is aiven to the team's most outstanding strength and conditioning athlete. 1997.....Todd Washington 1998......Dwight Vick 1999..... Michael Hawkes 2000.....Josh Redding 2001..... Larry Austin 2002..... Anthony Davis 2003...... Cols Colas 2004.....Brandon Manning 2005..... Will Montgomery 2006..... Jesse Allen 2007..... Carlton Weatherford 2009..... Demetrius Taylor

### Wes Worsham Award

Named for long-time Tech supporter Wes Worsham, this award is given to a player who exceeds expectations and surprises everyone with his

2010.....Kenny Younger 2011.....Jaymes Brooks 2012..... Joey Phillips

perjormanee.	
1997	Brad Baylor
1998	Ryan Smith
1999	Tim Schnecker
2000	Josh Redding

2001	Dan Wilkinson
2002	Lamar Cobb
2003 Ch	nris Shreve, Garnell Wilds
2004	Jon Dunn
2005	Tim Sandidge
2006	Brenden Hill
2007	Jud Dunlevy
2008	Purnell Sturdivant
2009	Matt Reidy
2010	Brian Saunders
2011	Cris Hill
2012	Corev Fuller

### Edward G. Ferrell Award

This award is given in honor of the late Eddie Ferrell, whose hard work, sense of humor, devotion and unselfishness touched thousands of athletes durina his 28-vear career as a trainer at Tech. It is given to the player who best exemplifies hard work and unselfishness.

1998	Lamont Pegues,
	Angelo Harrisoni
1999	Nathaniel Williams
2000	Anthony Lambo
2001	Chad Beasley
2002	Luke Owens
2003	Doug Easlick
2004	Jason Lallis
2005	Justin Hamilton
2006	Cory Price
2007	D.J. Parker
2008	Cory Holt
2009	Richard Graham
2010	Davon Morgan
2011 Jos	sh Oglesby, Barquell Rivers
2012	Alonzo Tweedy

### Williams-Moss Award

Named in honor of John E. Williams, a former Dean of the College, and Joseph S. Moss, a former player and

coach at Tech. The award goes to the
player who demonstrates the highest
quality of leadership and character.
1999Chris Cyrus
2000Nick Sorensen
2001Jarrett Ferguson
2002 Billy Hardee
2003 Jacob Gibson
2004 Mike Daniels
2005 Jordan Trott, Blake Warren
2006 Nic Schmitt
2007 Eddie Royal
2008Brett Warren
2009 Nekos Brown
2010Tyrod Taylor
2011 Greg Nosal
2012Michael Via

### Paul Torgersen Award

Given in honor of former Tech President Paul Torgersen who has served the university with distinction for three decades in a variety of capacities. The award goes to a player who shows a commitment to hard work and great effort every time he takes the field.

1999	John Engelberger
2000	Cullen Hawkins
2001	Jake Houseright
2002	Shawn Witten
2003	Ernest Wilford
2004	James Miller
2005	Mike Imoh
2006	Cary Wade
	Duane Brown
2008	Sean Glennon
2009	Cordarrow Thompson
2010	Chris Hazlev
2011	Andrew Lanier
2012	Martin Scales

The Virginia Tech football practice fields, located between Lane Stadium and Cassell Coliseum, were renamed the Steve Johnson Practice Fields in recognition of the accomplishments and philanthropy of alumnus Steve Johnson of Bristol, Va.

# STEVE JOHNSON PRACTICE FIELDS

A standout tight end for the Hokies in the mid- and late-1980s, Johnson earned a bachelor's of secondary education from Virginia Tech in 1988. Following his college career, Johnson played for the Dallas Cowboys and New England Patriots, and he currently serves as president and owner of Bristol, Va.-based Johnson Commercial Development, one of the largest commercial developers in the southeastern United States. Johnson Commercial Development is currently developing one of the largest commercial projects in the country, the Pinnacle, a 1 million-square-foot upscale retail development under construction in Bristol, Tenn.

Johnson is a generous supporter of the to-be-developed Virginia Tech indoor practice facility, having made a \$1 million pledge toward construction. He previously contributed to the university to support construction of the Merryman Athletic Facility, which includes a room for speed and agility training that also bears his name. Johnson is a member of the Ut Prosim Society, a select group of Virginia Tech's most generous supporters.

Fundraising for the indoor practice facility is ongoing, with the project's expected cost dependent upon final site selection.





# HOME OF THE HOKIES

### LANE STADIUM/WORSHAM FIELD

The Virginia Tech football team has enjoyed over a decade of success, going to 20 straight bowl games and winning 10 or more games eight straight seasons from 2004-11. A big part of that success is the home-field advantage the Hokies enjoy at Lane Stadium/Worsham Field.

Billed as the toughest place in college football for opponents to play by Rivals.com, the Hokies play on not only one of the best playing surfaces in the nation, but with the south end zone and west side additions, the Hokies compete in one of the best stadiums in the nation.

Now entering its 49th season as an arena of collegiate football competition, Lane Stadium/ Worsham Field has gone through numerous changes, renovations and additions. But through it all, it has always been regarded as one of the finest places to watch — and toughest places for opponents to play — a college football game.

### A TOWERING NEW LOOK

The third in a series of upgrades was completed at Lane Stadium/Worsham Field prior to the 2006 season, finishing off a magnificent project on the west side of the stadium.

Ground was broken in November of 2004 for the project and crews began building around the former press box, laying the above and below ground settings, as well as removing the two light towers on that side of the stadium.

At the conclusion of the 2004 season, the old press box was removed and the structure was filled in to match what was built up during the 2004 season.

A new press area on the west side, toward the south end zone with a dining area and improved overall facilities, is just the tip of the iceberg.

Additional luxury suites, a new President's area, four private club seating areas, new concession stands, a ticket office, athletic fund offices, an athletics memorabilia area and a new student academic services area were also included in this project.

In addition, the fencing that surrounded the stadium was removed and the area on the west side exterior of the newly renovated stadium was landscaped with walkways and a weekday parking lot for ticket patrons as well as memorabilia-area and Hokie Club visitors. This includes a flagpole plaza near the southwest entrance. Dedicated to former football player and current Hokie Club supporter John Moody, it is a terrific meeting place with the U.S. flag flying alongside the commonwealth of Virginia flag and a Tech flag.

In the summer of 2003, \$1.9 million was raised to fund the ongoing planning of the west side expansion, allowing for the ground breaking of the west side project.

In 2005, the inside of the stadium was also given a new look as Hokie Stone was added to the walls in each of the end zones, so there's no question as to where the game is being played for fans watching on television.

New kicking nets were installed in both end zones and a larger video board replaced the old one on the existing scoreboard. New lights that doubled the candlepower and reduced shadows on the field were added as part of the renovation.

With continuous additions and improvements, Lane Stadium has kept up its reputation as one of the best places for college football.

### THE SOUTH END ZONE

Prior to the 2002 season, Tech added 11,120 seats in the south end zone to enclose that end of the stadium. The double-deck structure is similar to the Cleveland Browns' "Dawg Pound" section and has bleacher, bench-back and club seats. The structure is enclosed, but has gaps between the existing structure and the new one. This is because of new building codes and a desire to get fans closer to the field.

Below the south end zone stands are several features: A football visitor's locker room which can be divided and used for other sports' visiting teams in the winter and spring.

The June Oblinger Shott Media Center, which houses a press room, two press conference areas, three radio rooms, a dark room and several storage rooms.

The outside of the facility also received a new look, making the entrance more inviting. Walkways and landscaping give the south and west sides a more appealing entrance for fans and teams.

Another addition to the facility is the turf and drainage system that was replaced in the summer of 2001 as Tech became the first collegiate football team to have a new state-of-the-art GreenTech ITM natural Bermuda grass sports field system. It provides excellent drainage with irrigation lines and a vacuum system that can handle up to 16 inches of rain an hour. In the winter of 2003-04, a heating system was installed to keep the grass at an optimum temperature during the winter months.

This innovative system is in place in just a handful of other stadiums in the world and makes Worsham Field one of the finest playing surfaces around.

### A WINNING TRADITION

On Sept. 22, 1994, Tech won its 100th game in Lane Stadium in memorable fashion before a national television audience on ESPN with a 34-6 win over rival West Virginia.

On Nov. 1, 2003, Tech upset No. 2 Miami 31-7 to pick up its 150th all-time win at Lane Stadium, marking the highest-ranked opponent the Hokies have ever defeated.

Tech's overall record at Lane Stadium is 201 wins, 70 losses and six ties in 48 years of play. The Hokies are 128-33-1 at home during Coach Frank Beamer's tenure at Virginia Tech and more impressively, are 111-19 in Blacksburg during the last 20 seasons.

Since joining the ACC prior to the 2004 season, Tech has accumulated a record of 51-8 at home, including a conference mark of 29-7. The Hokies went 32-9 at Lane Stadium/Worsham field while a member of the BIG EAST.

Result Score

Opponent

### LANE STADIUM HISTORIC MILESTONES

	Date	Opponent	Nesuit	JUILE	
First Win at Lane Stadium	Oct. 2, 1965	William & Mary	W	9-7	
First Televised Game	Oct. 29, 1966	Florida State	W	23-21	
25th Win at Lane Stadium	Oct. 11, 1975	Florida State	W	13-10	
50th Win at Lane Stadium	Oct. 3, 1981	Memphis State	W	17-13	
First CBS Game	Sept. 18, 1982	Miami (Fla.)	L	8-14	
First Night Game	Nov. 25, 1982	Virginia	W	21-14	
First Game Under Coach Beamer	Sept. 12, 1987	Clemson	L	10-22	
First Win Under Coach Beamer	Oct. 3, 1987	Navy	W	31-11	
75th Win at Lane Stadium	Oct. 3, 1987	Navy	W	31-11	
First ESPN Game	Nov. 24, 1990	Virginia	W	38-13	
First BIG EAST Game	Sept. 26, 1992	West Virginia	L	7-16	
First BIG EAST Win	Oct. 16, 1993	Temple	W	55-7	
100th Win at Lane Stadium	Sept. 22, 1994	West Virginia	W	34-6	
First Thursday Night Game	Sept. 22, 1994	West Virginia	W	34-6	
Program's 1,000th Game	Sept. 4, 1999	James Madison	W	47-0	
125th Win at Lane Stadium	Sept. 23, 1999	Clemson	W	31-11	
First ESPN GameDay Appearance	Oct. 16, 1999	Syracuse	W	62-0	
Frank Beamer's 100th Win at Tech	Sept. 1, 2001	Connecticut	W	52-10	
Tech's 600th win	Sept. 6, 2003	James Madison	W	43-0	
150th win at Lane Stadium	Nov. 1, 2003	Miami	W	31-7	
First ACC Game and Win	Sept. 18, 2004	Duke	W	41-17	
250th game at Lane Stadium	Nov. 6, 2008	Maryland	W	23-13	
200th win at Lane Stadium	Oct. 13, 2012	Duke	W	41-20	

Virginia Tech's all-time record at Lane Stadium: 201-70-6 (48 years)

Longest Winning Streak at Lane Stadium: 16 games

(first, 47-0, James Madison, 1999 - last, 34-20, Boston College, 2001)

### **SERIES RECORDS**

Following is a list of the 64 schools that Virginia Tech has faced in Lane Stadium and a breakdown of the Hokies' home record against those teams since the stadium opened in 1965.

	W	L	Т	East Carolina	6	2	0	Miami (Fla.)	7	5	0	Syracuse	6	2	0
Akron	4	0	0	East Tennessee State	2	0	0	Miami (Ohio)	0	1	0	Temple	6	1	0
Alabama	0	1	0	Florida A&M	1	0	0	Navy	1	0	0	Texas A&M	1	1	0
Alabama-Birmingham	2	0	0	Florida State	4	5	1	Nebraska	1	0	0	Tulane	2	0	0
Appalachian State	4	0	0	Furman	1	0	0	Northeastern	1	0	0	Tulsa	1	2	0
Arkansas State	4	0	0	George Washington	1	0	0	North Carolina	3	1	0	Vanderbilt	3	0	0
Auburn	0	1	0	Georgia Tech	4	1	0	North Carolina State	2	1	1	Villanova	3	0	0
Austin Peay	1	0	0	Houston	0	1	1	Ohio University	3	0	0	Virginia	15	6	1
Boston College	6	3	0	James Madison	6	1	0	Oklahoma State	1	0	0	VMI	5	2	0
Bowling Green	3	0	0	Kansas State	0	1	0	Pittsburgh	4	1	0	Wake Forest	5	4	0
Buffalo	1	0	0	Kent State	2	0	0	Richmond	8	1	0	West Virginia	11	6	1
Central Florida	2	0	0	Kentucky	2	3	0	Rhode Island	1	0	0	Western Kentucky	1	0	0
Central Michigan	1	0	0	Louisville	3	0	0	Rutgers	6	0	0	Western Michigan	2	0	0
Cincinnati	3	2	0	LSU	1	0	0	South Carolina	1	4	1	William & Mary	12	2	0
Clemson	2	6	0	Marshall	3	0	0	SMU	1	0	0				
Connecticut	2	0	0	Maryland	3	0	0	Southern Miss	4	2	0	Totals	201	70	6
Duke	7	0	0	Memphis State	2	1	0	SW Louisiana	1	0	0	2013 home opponents	in <b>bold</b>	type	

A large part of that impressive record is the home-field environment created by the fans as Lane Stadium has been sold out for 93 consecutive games entering the 2013 season, starting with the final home game of the 1998 season against Virginia.

### LANE AND WORSHAM

On Sept. 5, 1992, Worsham Field was officially dedicated in honor of Wes and Janet Worsham, longtime Hokie supporters from Kilmarnock, Va. The Worshams pledged \$1 million to the university's Second Century Campaign. The

Campaign raised over \$18.6 million, almost \$1.7 million more than the original goal, thanks to the support of people like the Worshams.

The stadium is named for the late Edward H. Lane, a graduate of the university and a former member of the Board of Visitors. Lane headed an educational foundation project which raised more than \$3 million for the original construction. Lane's personal donation was the first received by the fund.

The original cost was \$3.5 million, compared with \$3.2 million spent for the addition on top of the east stands. The stadium's original capacity was 40,000, but the addition, completed in 1980, raised that number to 52,500. The relocation of bleacher seats dropped the total capacity to under 50,000.

Lane Stadium, featuring a modern lighting system and a seating capacity of 65,632 for this season after a new section of club seats were replaced on the west side in 2012, ranks as one of the nation's finest collegiate football facilities.

Before moving to Lane Stadium, Tech played its home games in Miles Stadium, which had a seating capacity of 17,000. The late Stuart K. Cassell proposed the new stadium as a part of a general plan for a number of new facilities for the school.

### THROUGH THE YEARS

Original construction of Lane Stadium began in April, 1964 and was completed four years later. The Hokies did not wait for completion, playing their first game in the stadium on Oct. 2, 1965. Tech defeated William and Mary, 9-7, that day with only the west stands and the center section of the east bleachers completed. Official dedication ceremonies took place Oct. 23 before a 22-14 win over Virginia.

Through the years, the stadium has seen several changes and renovations. In 1982, the lighting system was added to the facility.

The system was first used in Tech's nationally televised 21-14 Thanksgiving Day victory over Virginia that season. The game was broadcast on WTBS and was the first-ever nationally televised game from Lane Stadium.

Prior to the 1989 season, Lane Stadium underwent further improvements. Tech received a donation of 16 flags with the "VT" logo for the stadium. Lane Stadium also received a new paint job which included the addition of maroon and orange stripes around the inner walls of the facility.



### HOME OF THE HOKIES

LANE STADIUM/WORSHAM FIELD

In 1991, a new scoreboard bearing BIG EAST Conference logos replaced the old scoreboard at the south end of the stadium, while a new auxiliary scoreboard was placed at the north end. In the spring of 1994, renovations were completed on seven lower sections of the east stands. Renovations included replacing concrete risers and the addition of wheelchair seating.

Before the 1994 season, plaques bearing retired jerseys of Tech heroes Bruce Smith, Carroll Dale, the late Frank Loria and Jim Pyne were added to the wall in the north end zone. With the addition of the north end zone seats, the four retired numbers now fly on flag poles above those stands.

In 2002, three more flags – those bearing the names and numbers of Frank Beamer, Michael Vick and Cornell Brown – were added, retiring their jerseys, but not their numbers. In 2006, a banner for center Jake Grove was added to that collection, as well as one for Corey Moore in 2009.

In 2008, banners were placed on both the east and west sides on beams honoring conference

player of the year and national award honorees, including Bronko Nagurski Trophy and Lombardi Award winner Corey Moore and Outland Trophy honoree Bruce Smith.

Prior to the 1998 season, the oldest bleachers were replaced with new locust wood and the stands were waterproofed and top coated. On the east side, the roof on the former visitors' locker room was replaced along with the wooden bleachers in the three sections above the dressing room. Also, additional handicapped seating was added.

In addition to the seats in the north end zone constructed before the 1999 season, the interior block walls and concourse tunnels were seal-coated to match the exterior of Cassell Coliseum and the Merryman Center.

Before the 2000 season, a new scoreboard, complete with "Hokievision" was installed behind the north end zone bleachers. That board will be replaced by a massive structure for this season.

The south end zone construction project eliminated the old wooden bleachers in that area. But the north end zone bleachers were expanded down to the field, adding close to 600 new, permanent seats to make the north end zone look similar to the new south end zone. This is where The Marching Virginians – one of Tech's two marching bands – sit. These moves cut the capacity to 53,662.

Prior to the 2000 season, approximately 3,000 permanent bleacher seats were added in the north end zone, and, prior to the 1999 season, 2,100 permanent seats were added in the same end zone. In 2003, permacaps were installed over all the wooden seats to enhance fan comfort.

In the summer of 2013, a distributive antennae system (DAS) was erected behind the east stands as part of a campus-wide upgrade of cellular phone service. It increases cell phone capacity across campus and particularly on game days when nearly 60,000 people — many with smart phones — enter the stadium.



VISIT HTTP://WWW.HOKIESPORTS.COM/FACILITIES TO SEE ALL OF VIRGINIA TECH'S ATHLETIC FACILITIES

# LANE STADIUM RECORDS

### **TOP PERFORMANCES (1965-2012)**

Best Record: 7-0, 1996 Worst Record: 0-3-1, 1969

Most Points Scored: Tech - 77 vs. Akron, 1995; Opponent - 49, Houston, 1974

Highest Combined Score: 104 pts., 77-27 win against Akron, 1995 Lowest Combined Score: 3 pts., 3-0 win against Villanova, 1967

Longest Run from Scrimmage: Tech - 86 yds., tb J.C. Coleman vs. Duke, 2012;

Opponent - 89 yds., rb Wes McFadden of Clemson, 1987

Longest Pass Completion:

Tech - 91 yds., qb Steve Casey to wb Sidney Snell vs. VMI, 1979;

Opponent – 97 yards, qb Tim Hasselbeck to wr Dedrick Dewalt, Boston College, 1999

Longest Interception Return: Tech - 98 yds., ilb Jamel Smith vs. Rutgers, 1998;

Opponent – 99 yds., db Marcus Mauney of West Virginia, 1974

Longest Kickoff Return: Tech - 99 yds., Eddie Hunter vs. South Carolina, 1986;

Opponent - 100 yds., Jimmy Stewart of Tulsa, 1976

Longest Punt Return: Tech - 95 yds., Frank Loria vs. Miami (Fla.), 1967; Opponent - 88 yds., Larry Carter of Kentucky, 1978

Longest Field Goal: Tech – 61 yds., Wayne Latimer vs. Florida State, 1975;

Opponent - 56 yds., Kenny Stadlin of Virginia, 1984

Most Yards Rushing by an Individual: Tech – 253, Darren Evans vs. Maryland, 2008;

Opponent – 241, Josh Harris of Wake Forest, 2010

Most Yards Rushing by a Team: Tech - 467, vs. William & Mary, 1985;

Opponent – 441, Kentucky, 1974

Fewest Yards Rushing by a Team: Tech - minus 1, vs. Syracuse, 1987;

Opponent - minus 28, Arkansas St., 1997

Most Yards Passing by an Individual: Tech – 527, Don Strock vs. Houston, 1972;

Opponent – 498, Scott Milanovich of Maryland, 1993

Most Yards Passing by a Team: Tech - 527, vs. Houston, 1972;

Opponent - 498, Maryland, 1993

Fewest Yards Passing by a Team: Tech - 11, vs. Richmond, 1975;

Opponent – 15, Kentucky, 1974

Most Passing Attempts by an Individual: Tech - 53, Sean Glennon vs. Georgia Tech, 2006

and Don Strock vs. Houston, 1972;

Opponent - 54, Dean May of Louisville, 1983

Most Passing Attempts by a Team: Tech - 54, vs. Georgia Tech, 2006;

Opponent - 57, Appalachian State, 1982 and Maryland, 1993

Most Pass Completions by an Individual: Tech – 34, Don Strock vs. Houston, 1972;

Opponent - 31, Byron Leftwich of Marshall, 2002

Most Pass Completions by a Team: Tech - 34, vs. Houston, 1972;

Opponent - 36, Marshall, 2002

Most Pass Receptions by an Individual: Tech – 13, Nick Cullen vs. Southern Miss, 1990; Opponent - 13, Ron Sellers of Florida State, 1966 and Andre Callender of Boston

College, 2007

Most Yards on Pass Receptions by an Individual:

Tech - 194. Antonio Freeman vs. Temple. 1993:

Opponent – 180, Herman Moore of Virginia, 1990

Most Total Offense by an Individual: Tech – 516 yds., Don Strock vs. Houston, 1972;

Opponent - 516 yds., Scott Milanovich of Maryland, 1993

Most Total Offense by a Team: Tech - 641 yds., vs. Maryland, 1993;

Opponent - 649 yds., Maryland, 1993

Most Combined Total Offense: 1,290 yds., Tech (641 yds.) vs. Maryland (649 yds.), 1993

Most Touchdowns by a Team: Tech - 11, vs. Akron, 1995; Opponent - 7, Houston, 1974

Most Points Scored by an Individual:

Tech - 26, fb George Constantinides vs. Richmond, 1967;

Opponent – 24, rb Mike Dingle of South Carolina, 1990

Most Rushing Touchdowns by an Individual:

Tech – 4, five times (most recent: tb Ryan Williams vs. NC State, 2009);

Opponent - 3, three times (most recent: rb Terrell Willis of Rutgers, 1993)

Most Rushing Touchdowns by a Team:

Tech - 8, vs. Akron, 1995; Opponent - 5, Kentucky, 1974

Most Touchdown Passes by an Individual:

Tech – 4, three times (most recent: Bryan Randall vs. Florida A&M, 2004)

Opponent - 4, three times (most recent: John Turman of Pittsburgh, 2000)

Most Touchdown Passes by a Team: Tech – 5, vs. Temple, 1993;

Opponent - 4, five times (most recent: Miami, 2011)

Most Touchdown Receptions by an Individual:

Tech - 3, Antonio Freeman vs. Maryland, 1993;

Opponent – 3, two times (most recent: Larry Fitzgerald of Pittsburgh, 2002)

Most Field Goals Made by an Individual: Tech - 6, Mickey Thomas vs. Vanderbilt, 1989; Opponent - 5, Rafael Garcia of Virginia, 1994

Most Points Kicking by an Individual: Tech - 18, Mickey Thomas vs. Vanderbilt, 1989;

Opponent - 18, Rafael Garcia of Virginia, 1994

### Most Interceptions by an Individual:

Tech – 3, seven times (most recent: cb Anthony Midget vs. Miami, 1999);

Opponent – 3, Aaron Beasley of West Virginia, 1994

### Most Interceptions by a Team:

Tech - 6, vs. Rutgers, 1998;

Opponent - 5, Virginia, 1992 & 1994

### Most Interception Yardage by an Individual:

Tech - 182, fs Ashley Lee vs. Vanderbilt, 1983;

Opponent - 99, db Marcus Mauney of West Virginia, 1974

### Most Interception Yardage by a Team:

Tech - 182, vs. Vanderbilt, 1983;

Opponent - 107, by East Carolina, 1991

### Most Punts by an Individual:

Tech – 12, two times (most recent: Gene Fisher vs. Miami, 1967);

Opponent - 13, Bill Rudison of Akron, 1989 and Matt Schulte of Ohio, 2007

### Most Punt Returns by an Individual:

Tech - 10, two times (most recent: Bo Campbell vs. Akron, 1989);

Opponent - 7, Rahsaan Vanterpool of West Virginia, 1994

### Most Punt Returns by a Team:

Tech - 10, two times (most recent: vs. Akron, 1989);

Opponent - 8, Houston, 1974

Most Punt Return Yardage by an Individual: Tech – 164, Antonio Freeman vs. Pittsburgh, 1994;

Opponent - 127, Larry Carter of Kentucky, 1978

### Most Punt Return Yardage by a Team:

Tech - 164, vs. Pittsburgh, 1994;

Opponent - 127, Kentucky, 1978

Most Kickoff Returns by an Individual: Tech - 6, Marcus Mickel vs. Clemson, 1989;

Opponent – 6, four times (most recent: Tyrone Walker of Western Michigan, 2004) Most Kickoff Returns by a Team: Tech – 8, vs. Houston, 1974 and vs. Virginia, 1994;

Opponent - 9, George Washington, 1966 and Maryland, 1993

### Most Kickoff Return Yardage by an Individual:

Tech - 214, Marcus Mickel vs. Clemson, 1989;

Opponent - 142, Phil Mosser of William & Mary, 1971

Most Kickoff Return Yardage by a Team: Tech - 245, vs. South Carolina, 1973;

Opponent - 189, Rutgers, 1993

Most First Downs: Tech - 35, vs. Wake Forest, 2010; Opponent - 34, William & Mary, 1971

Fewest First Downs: Tech - 3, vs. Miami (Fla.), 1967;

Opponent - 5, Virginia, 2006 and Ohio, 2007

Most Fumbles: Tech – 11, vs. Tulsa, 1976; Opponent – 8, Richmond, 1975

Most Fumbles Lost: Tech - 5 vs. Tulsa, 1976; Opponent - 5, two times (most recent: Clemson, 1985)

Most Combined Fumbles: 17, Tech (11) vs. Tulsa (6), 1976

Most Combined Fumbles Lost: 10, Tech (5) vs. Tulsa (5), 1976

Most Yards Penalized: Tech – 163 vs. Wake Forest, 1983; Opponent – 160, Miami (Fla.), 1992

Largest Crowd: 66,233, 40 times (most recent: vs. North Carolina, 2011)†

Smallest Crowd: 10,000, vs. VMI, 1977

†capacity of Lane Stadium was reduced to 65,632 in 2012


### HALL OF FAME MUSEUM

Since the start of the 2008 football season, fans have had the opportunity to visit Virginia Tech's Hall of Fame museum located on the west side of the football stadium. Covering two stories, the museum features all Hokie sports with galleries, display cases and interactive screens. Individual athletes honored include All-Americans,



Academic All-Americans and Tech's Hall of Fame members. Fans can review the history of Tech athletics through a photo timeline. The museum is open to the public Monday through Friday between 9 a.m., and 3 p.m. It is closed on weekends and on game days.





James Anderson

Nick Becton



Jarrett Boykin



Duane Brown



Rashad Carmichael

# **HOKIES** IN THE **PROS**

These former Hokies either are/were members of a National Football League team or a United States Football League team, appearing in at least one game, or dressing on the active roster for a majority of the year, with the listed squad: (The players in **bold** and pictured were active as of June 1, 2013)

Xavier Adibi
James Anderson Chicago Bears Carolina Panthers
Antonio Banks Minnesota Vikings
Ken Barefoot Washington Redskins
Chad BeasleyCleveland Browns
Tom Beasley Washington Redskins Pittsburgh Steelers
Nick Becton San Diego Chargers
Cory Bird Indianapolis Colts
Andy Bowling Atlanta Falcons

Tom Beasley
Nick Becton San Diego Chargers
Cory Bird Indianapolis Colts
Andy Bowling Atlanta Falcons
Jarrett Boykin Green Bay Packers
Gene Breen Los Angeles Rams Green Bay Packers Pittsburgh Steelers
Cornell Brown Baltimore Ravens
Duane Brown
Duane Brown.       Houston Texans         Ken Brown.       Denver Broncos
Ken BrownDenver Broncos
Ken Brown Denver Broncos  Robert Brown Green Bay Packers  Roger Brown New England Patriots

New England Patriots
Rashad Carmichael Houston Texans
Keion Carpenter Atlanta Falcons Buffalo Bills
Al Chamblee Tampa Bay Buccaneers
Kam Chancellor Seattle Seahawks

ke Charlton	New York Giants
	Jacksonville Jaguars
	Seattle Seahawks

Eugene Chung .	Indianapolis Colts Jacksonville Jaguars New England Patriots
David Clowney	Carolina Panthers New York Jets

David Clowney Ca	rolina Panthers New York Jets
Danny Coale	Dallas Cowboys
Billy Conaty	Dallas Cowboys Buffalo Bills
John CowneWashi	ington Redskins
Ray Crittenden San New E	Diego Chargers Ingland Patriots
	nnesota Vikings een Bay Packers s Angeles Rams

Houston Texans
Buffalo Bills
<b>New England Patriots</b>
Cleveland Browns

Anthony Davis	St. Louis Rams
	Tampa Bay Buccaneers

Marcus Davis	New York Jets
Jim Davis	Jacksonville Jaguars

Gennaro DiNapoli	Dallas Cowboys
	Tennessee Titans
	Oakland Raiders

Tyronne Drakeford	Washington Redskins
	New Orleans Saints
	San Francisco 49ers

Darren Evans	Tennessee Titans
1	ndianapolis Colts

Mike Faulkner New York Jets
Mickey Fitzgerald New York Giants Atlanta Falcons

Brandon Flowers	.Kansas C	ity Chiefs
-----------------	-----------	------------

Antonio Freeman	Green Bay Packers
	Philadelphia Eagles



Kam Chancellor



David Clowney



Danny Coale



Darren Evans



Brandon Flowers



Corey Fuller CONTRACTOR OF THE PARTY OF THE

Brandon Frye Seattle Seahawks Miami Dolphins
Corey Fuller Detroit Lions
Vincent Fuller Detroit Lions Tennessee Titans
Will Furrer
Shayne GrahamCleveland Browns  Houston Texans Baltimore Ravens Miami Dolphins New England Patriots New York Giants Cincinnati Bengals Carolina Panthers Buffalo Bills
John GranbyDenver Broncos
Torrian Gray Minnesota Vikings

Eric Green . . . . . . . . . Arizona Cardinals Cody Grimm.....Tampa Bay Buccaneers

Jake Grove . . . . . . . . . . . . . . . . . Miami Dolphins

Jay Hagood ..... New York Jets

DeAngelo Hall . . . . . . . . Washington Redskins

Ricky Hall . . . . . . . . . . . . . . . . . Denver Broncos

Justin Hamilton . . . . . . . Washington Redskins

Billy Hardee . . . . . . . . . . Baltimore Stars

Justin Harper..... Baltimore Ravens Victor "Macho" Harris ... Washington Redskins

Waddey Harvey..... Buffalo Bills Michael Hawkes . . . . . . . . Carolina Panthers

Vaughn Hebron . . . . . . . . . . . . . . . Denver Broncos

Jayron Hosley ..... New York Giants

Eddie Hunter . . . . . . . . . Tampa Bay Buccaneers

Waverly Jackson . . . . . . . Indianapolis Colts

Bryan Jennings ......San Diego Chargers

Oakland Raiders

Oakland Raiders Atlanta Falcons

Kansas City Chiefs

Cleveland Browns

Philadelphia Eagles

Philadelphia Eagles

New York Jets

New York Jets **Denver Broncos** 

17
6
121
720

Shayne Graham



Cody Grimm



DeAngelo Hall

Mike Johnson Detroit Lions Cleveland Browns Baltimore Stars
Steve Johnson New England Patriots
Jock Jones Phoenix Cardinals Cleveland Browns
Joe Jones Indianapolis Colts
Kevin Jones Chicago Bears Detroit Lions
Victor Jones Detroit Lions Tampa Bay Buccaneers
Dave KadelaCarolina Panthers Atlanta Falcons
Jeff King Arizona Cardinals  Carolina Panthers
Matt LehrNew Orleans Saints Tampa Bay Buccaneers Atlanta Falcons Dallas Cowboys
Jonathan Lewis Jacksonville Jaguars Arizona Cardinals
Kenny Lewis New York Jets
Kevin McCadam Carolina Panthers Atlanta Falcons
Doug McDougald New England Patriots
Anthony Midget Tampa Bay Buccaneers
Will Montgomery Washington Redskins New York Jets Carolina Panthers
Joshua Morgan
Buzz Nutter Baltimore Colts Pittsburgh Steelers
Don Oakes Boston (N.E.) Patriots Philadelphia Eagles
Ken Oxendine Atlanta Falcons
Tony Paige
Vinston Painter Denver Broncos
Jesse PennDallas Cowboys

Willie Pile......Dallas Cowboys

Kansas City Chiefs



Jayron Hosley





Will Montgomery



Joshua Morgan



Vinston Painter

### Eddie Royal



Darryl Tapp



Tyrod Taylor



Michael Vick

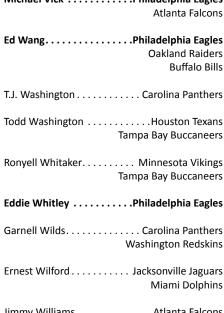
# **HOKIES** IN THE **PROS**

Carlton Powell Atlanta Falcons
George PreasBaltimore Colts
Pierson Prioleau
David PughIndianapolis Colts
Jim Pyne Philadelphia Eagles Cleveland Browns Detroit Lions Tampa Bay Buccaneers
Rick Razzano
Bill Renner Green Bay Packers
Jimmy Richards New York Jets
George Roberts Atlanta Falcons San Diego Chargers Miami Dolphins
Aaron Rouse New York Giants Green Bay Packers
Eddie RoyalSan Diego Chargers  Denver Broncos
Damien Russell San Francisco 49ers
Ricky Scales Houston Oilers
Shawn Scales Pittsburgh Steelers San Francisco 49ers
Bob Schweickert New York Jets
Mike Shaw Pittsburgh Maulers
Dave Smigelsky Washington Redskins Atlanta Falcons
Andre SmithDallas Cowboys Chicago Bears
Bruce Smith Washington Redskins Buffalo Bills
Derek SmithWashington Redskins
Gary SmithCincinnati Bengals
Nick Sorensen Cleveland Browns Jacksonville Jaguars St. Louis Rams

Bryan Still..... Atlanta Falcons

San Diego Chargers

Shyrone StithIndianapolis Coli Jacksonville Jaguar	
Don StrockCleveland Brown Miami Dolphir	
Lee SuggsMiami Dolphir Cleveland Browr	
Darryl TappWashington Redskir Philadelphia Eagle Seattle Seahawk	es
Ben Taylor Green Bay Packer Cleveland Brown	
Tyrod Taylor Baltimore Raver	ıs
Tyrod Taylor Baltimore Raver  Alonzo Tweedy New York Giant	
, ,	ts
Alonzo Tweedy New York Giant	<b>ts</b> rs
Alonzo Tweedy New York Giant  Mark Udinski Pittsburgh Maulei	rs ns
Alonzo Tweedy New York Giant  Mark Udinski Pittsburgh Maule  Dwight Vick Baltimore Raver	rs ns ns







Ed Wang



Ryan Williams



David Wilson



Jason Worilds

# HOKIES IN THE NFL DRAFT

Year	Player "5 " S: !	Pos.	Round	Pick	Overall	Team
1937 1944	Herman "Foots" Dickersor John Maskas	n B T	7 14	3 11	63 142	Chicago Cardinals Boston *
1944	Frank Ballard	G	14 15	11	95	Buffalo (AAFC)
1951	Sterling Wingo	В	28	9	337	L.A. Rams
1953	Madison "Buzz" Nutter	C	12	3	136	Washington
1954	Tom Hughes	Т	25	11	300	Cleveland
1955	George Preas	G	5	2	51	Baltimore
1955	Johnny Dean	В	7	9	82	San Francisco
1955	Howie Wright	В	21	1	242	Chicago Cardinals
1955	Jim Locke	T	27	2	315	Baltimore
1955	Tom Petty	E	30	2	351	Washington
1957	Bob Wolfenden	В	13	2	147	L.A. Rams
1957	Hilmer Olson	C	16	10	191	Detroit
1957 1958	Tom Datzell Russ Moon	T T	22 24	11 4	264 281	Chicago Bears
1959	Jim Burks	T	26	2	302	Chicago Bears Philadelphia
1960	Carroll Dale	Ė	8	2	26	L.A. Rams #
1961	Don Oakes	T	3	14	42	Philadelphia ‡
1961	Mike Zeno	G	16	4	214	L.A. Rams @
1961	Bernie Vishneski	Т	16	11	221	N.Y. Giants
1963	Gene Breen	Т	15	14	210	Green Bay ^
1964	Jake Adams	Ε	13	9	177	St. Louis §
1965	Bob Schweickert	В	3	1	29	San Francisco †
1965	Sonny Utz	FB	6	5	75	Dallas ‡‡
1967	Andy Bowling	LB	4	25	105	St. Louis
1967	Tommy Francisco	НВ	14	6	347	Denver
1967	Donnie Bruce	G	16	16	409	Oakland
1968	Ken Barefoot	TE	5	2	113	Washington
1968 1969	Jim Richards Jim "Waddey" Harvey	DB T	8	18 1	210 183	N.Y. Jets Buffalo
1969	Rick Piland	G	13	24	335	Kansas City
1970	Ken Edwards	RB	6	4	134	Buffalo
1971	Jack Simcsak	P	17	9	425	Denver
1973	Don Strock	QB	5	7	111	Miami
1975	Ricky Scales	WR	13	15	327	Houston
1975	Ken Lambert	DB	16	12	402	Houston
1976	Phil Rogers	RB	7	21	203	St. Louis
1977	Tom Beasley	DT	3	4	60	Pittsburgh
1980	Doug McDougald	DE	5	14	124	New England
1980	Kenny Lewis	RB	5	15	125	Oakland
1982	Robert Brown	LB LB	4 1	15	98 unnlamental	Green Bay
1984 1984	Mike Johnson Tony Paige	FB	6	s 9	upplemental 149	Cleveland N.Y. Jets
1985	Bruce Smith	DE	1	1	149	Buffalo
1985	Jesse Penn	LB	2	16	44	Dallas
1985	Ashley Lee	DB	8	5	201	Atlanta
1985	Joe Jones	TE	10	18	270	Dallas
1985	Al Young ††	DB	11	19	299	N.Y. Giants
1987	Eddie Hunter	RB	8	1	196	N.Y. Jets
1987	Curtis Taliaferro	LB	8	13	208	Atlanta
1988	Steve Johnson	TE	6	17	154	New England
1988	Carter Wiley	DB	12	1	306	Atlanta
1988	Victor Jones	LB	12	5	310	Tampa Bay
1990	Jock Jones Roger Brown	LB	8	19	212	Cleveland
1990 1991	Al Chamblee	DB LB	12	22 8	215 314	Green Bay Tampa Bay
1992	Eugene Chung	OT	1	13	13	New England
1992	Will Furrer	QB	4	23	107	Chicago
1992	Damien Russell	DB	6	11	151	San Francisco
1992	William Boatwright	G	7	19	187	Philadelphia
1992	John Granby	DB	12	26	334	Denver
1994	Tyronne Drakeford	СВ	2	33	62	San Francisco
1994	John Burke	TE	4	18	121	New England
1994	Jim Pyne	С	7	6	200	Tampa Bay
1995	Antonio Freeman	WR	3	26	90	Green Bay
1995	Ken Brown	LB	4	26	124	Denver
1996	Bryan Still	WR	2	11	41	San Diego
1996	J.C. Price	DT	3	27	88	Carolina
1997	Jim Druckenmiller	QB c	1 2	26 10	26 49	San Francisco
1997 1997	Torrian Gray Antonio Banks	S CB	4	19 17	49 113	Minnesota Minnesota
1997	Cornell Brown	DE	6	31	113 194	Baltimore
1998	Todd Washington	C	4	12	104	Tampa Bay
1998	Gennaro DiNapoli	G	4	17	109	Oakland
	•					

Year	Player	Pos.	Round	Pick	Overall	Team
1998	Ken Oxendine	FB	7	12	201	Atlanta
1998	Marcus Parker	RB	7	13	202	Cincinnati
1999	Pierson Prioleau	S	4	15	110	San Francisco
1999	Derek Smith	OT	5	32	165	Washington
2000	John Engelberger	DT	2	4	35	San Francisco
2000	Ike Charlton	CB	2	21	52	Seattle
2000	Corey Moore	LB	3	27	89	Buffalo
2000	Anthony Midget	CB	5	5	134	Atlanta
2000	Shyrone Stith	RB	7	37	243	Jacksonville
2001	Michael Vick	QB	1	1	1	Atlanta
2001	Cory Bird Matt Lehr	S	3	29	91 137	Indianapolis
2001	André Davis	OG WR	5 2	6 15	137 47	Dallas Cleveland
2002	Ben Taylor	LB	4	13	111	Cleveland
2002	Kevin McCadam	SS	5	13	148	Atlanta
2002	David Pugh	DT	6	10	182	Indianapolis
2002	Bob Slowikowski	TE.	6	39	211	Dallas
2002	Chad Beasley	DT	7	7	218	Minnesota
2002	Derrius Monroe	DE	7	13	224	New Orleans
2002	Jarrett Ferguson	FB	7	40	251	Buffalo
2003	Lee Suggs	RB	4	18	115	Cleveland
2003	Willie Pile	FS	7	38	252	Kansas City
2004	DeAngelo Hall	DB	1	8	8	Atlanta
2004	Kevin Jones	RB	1	30	30	Detroit
2004	Jake Grove	С	2	13	45	Oakland
2004	Ernest Wilford	WR	4	24	120	Jacksonville
2004	Nathaniel Adibi	DE	5	13	145	Pittsburgh
2005	Eric Green	DB	3	11	75	Arizona
2005	Vincent Fuller	S	4	7	108	Tennessee
2005	Jon Dunn	OT	6	7	217	Cleveland
2006	Jimmy Williams	DB	2	5	37	Atlanta
2006	Darryl Tapp	DE	2	31	63	Seattle
2006	James Anderson	LB	3	24	88	Carolina
2006	Jeff King	TE	5	23	155	Carolina
2006	Jonathan Lewis	DT	6	8	177	Arizona
2006	Justin Hamilton	DB	7	14	222	Cleveland
2006	Jimmy Martin	OT	7	19	227	San Diego
2006 2006	Will Montgomery Cedric Humes	OL RB	7 7	26 32	234 240	Carolina Pittsburgh
2007	Aaron Rouse	S	3	26	89	Green Bay
2007	David Clowney	WR	5	20	157	Green Bay
2007	Brandon Frye	OT	5	26	163	Houston
2008	Duane Brown	OT	1	26	26	Houston
2008	Brandon Flowers	DB	2	4	35	Kansas City
2008	Eddie Royal	WR	2	11	42	Denver
2008	Chris Ellis	DE	3	9	72	Buffalo
2008	Xavier Adibi	LB	4	19	118	Houston
2008	Carlton Powell	DT	5	13	148	Denver
2008	Josh Morgan	WR	6	8	174	San Francisco
2008	Justin Harper	WR	7	8	215	Baltimore
2009	Victor "Macho" Harris	DB	5	21	157	Philadelphia
2010	Jason Worilds	DE	2	20	52	Pittsburgh
2010	Kam Chancellor	FS	5	2	133	Seattle
2010	Ed Wang	OT	5	9	140	Buffalo
2010	Brent Bowden	Р	6	3	172	Tampa Bay
2010	Cody Grimm	LB	7	4	211	Tampa Bay
2011	Ryan Williams	RB	2	6	38	Arizona
2011	Rashad Carmichael	CB	4	30	127	Houston
2011	Tyrod Taylor	QB	6	15	180	Baltimore
2012	David Wilson	RB	1	32	32	N.Y. Giants
2012	Jayron Hosley	CB	3	31	94 152	N.Y. Giants
2012	Danny Coale Corey Fuller	WR WP	5 6	17	152 171	Dallas
2013 2013	Vinston Painter	WR OT	6	3 5	171 173	Detroit Denver
2013	VIIISCOTT WITHE	O1	J	J	1/3	Denver
* Mask	as was also drafted by th	e Ruffo	lo franch	ise of t	he All-Ame	erica Football Confere

<sup>\*</sup> Maskas was also drafted by the Buffalo franchise of the All-America Football Conference (AAFC) in the 10th round with the 74th overall pick in 1947.

hokiesports.com

150

<sup>#</sup> Dale was also drafted by the Minneapolis franchise of the AFL in 1960.

<sup>‡</sup> Oakes was also drafted by the Boston franchise of the AFL in the 21st round of the 1961 draft.

<sup>@</sup> Zeno was also drafted by the Boston franchise of the AFL in the fourth round of the 1961 draft.

A Breen was also drafted by the San Diego franchise of the AFL in the 16th round of the 1963 draft.

<sup>§</sup> Adams was also drafted by the Kansas City franchise of the AFL in the 12th round of the 1964 draft.

Adams was also arafted by the Naw York Jets of the AFL in the 12th round of the 1964 draft.
 Schweickert was also drafted by the New York Jets of the AFL in the fourth round of the 1965 draft.

<sup>‡‡</sup> Utz was also drafted by the New York Jets of the AFL in the 13th round of the 1965 draft.

<sup>††</sup> Young only played basketball at Virginia Tech.

# SUPER BOWL AND PRO BOWL HOKIES

### **TECH PLAYERS IN THE SUPER BOWL**

ILCHIFLAILK	TECH FEATERS IN THE SOFER BOWE						
Name	Pos.	Team	Super Bowl	Champion			
Tom Beasley	DT	Pittsburgh	XIII	Yes			
		Pittsburgh	XIV	Yes			
Cornell Brown	LB	Baltimore	XXXV	Yes			
Roger Brown	CB	New York Giants	XXV	Yes			
John Burke	TE	New England	XXXI	No			
Carroll Dale	WR	Green Bay	I	Yes			
		Green Bay	II	Yes			
		Minnesota	VIII	No			
Tyronne Drakeford	CB	San Francisco	XXIX	Yes			
Chris Ellis	DE	Pittsburgh	XLV *	No			
Antonio Freeman	WR	Green Bay	XXXI	Yes			
		Green Bay	XXXII	No			
Eric Green	CB	Arizona	XLIII *	No			
Vaughn Hebron	RB	Denver	XXXII	Yes			
		Denver	XXXIII	Yes			
Ken Oxendine	RB	Atlanta	XXXIII	No			
Pierson Prioleau	S	New Orleans	XLIV	Yes			
Rick Razzano	LB	Cincinnati	XVI	No			
Jim Richards	S	New York Jets	Ш	Yes			
Bruce Smith	DE	Buffalo	XXV	No			
		Buffalo	XXVI	No			
		Buffalo	XXVII	No			
		Buffalo	XXVIII	No			
Nick Sorensen	S	St. Louis	XXXVI	No			
Don Strock	QB	Miami	XVII	No			
		Miami	XIX	No			
Todd Washington	OL	Tampa Bay	XXXVII	Yes			
Jason Worilds	OLB	Pittsburgh	XLV *	No			
Tyrod Taylor	QB	Baltimore	VLVII	Yes			

HOKIES	INI THE	DDD	
PUNIES	113 1 11 11 11	PRU	DC JVV I

HORIES HA		DOWL	
Name	Pos.	Team	Year
Duane Brown	OT	Houston	2013
Kam Chancellor	S	Seattle	2012
Carroll Dale	WR	Green Bay	1969
		Green Bay	1970
		Green Bay	1971
Antonio Freeman	WR	Green Bay	1999
Shayne Graham	PK	Cincinnati	2005
DeAngelo Hall	CB	Atlanta	2005
		Atlanta	2006
		Washington	2010
Mike Johnson	LB	Cleveland	1991
Buzz Nutter	С	Pittsburgh	1963
Don Oakes	Т	Boston	1968
Bruce Smith	DE	Buffalo	1988
		Buffalo	1989
		Buffalo	1990
		Buffalo	1991
		Buffalo	1993
		Buffalo	1994
		Buffalo	1995
		Buffalo	1996
		Buffalo	1997
		Buffalo	1998
		Buffalo	1999
Michael Vick	QB	Atlanta	2002*
		Atlanta	2004
		Atlanta	2005
		Philadelphia	2010

<sup>\*</sup> was voted to the Pro Bowl, but did not participate due to injury

# PRIDE AND JOY OF VIRGINIA TECH FOOTBALL

Special teams are an integral part of Hokie football and one of the units is called "Pride and Joy." These NFL players and Tech support staff are also a source of pride and joy due to their commitment to Virginia Tech on and off the field. Virginia Tech has a prominent display in the Hall of Legends in the Merryman Athletic Center to honor such former players.

John Engelberger was a dominating defensive end who went from walk-on, to four-year starter at Tech, to second-round NFL Draft pick, earning All-America honors and his college degree along the way.

Waddey Harvey was a standout who started three seasons at defensive tackle and won the coveted Williams Award for leadership and character before joining the Buffalo Bills. Frank and Cheryl Beamer sponsored Harvey for recognition on the Pride and Joy display.

Before starting an NFL career, Jim Pyne, a powerful center in the early 1990s, started 41 games and allowed just one sack in over 2,700 snaps on his way to becoming the Hokies' first unanimous All-American.

Michael Vick was an electrifying quarterback who made a lasting impact on college football

while helping Virginia Tech to a national championship game and back-to-back 11-1 seasons before becoming the top NFL Draft pick in 2001.

A two-time All-American, Cornell Brown became the first Virginia Tech football player to gain consensus All-America honors as a junior when he was named to five first teams in 1995. He was selected National Defensive Player of the Year by Football News in 1995.

Lester Karlin is a veteran member of the Virginia Tech staff who made his first contribution to Hokie athletics as a student assistant in the football equipment room from 1971-73 and now as the equipment manager since 1978.

Pierson Prioleau saw action on more than 2,000 plays at rover and on special teams, while starting 36 consecutive games for the Hokies from 1995 through 1998. After helping Tech to two bowl championships, Prioleau began a productive NFL career that included a Super Bowl title with New Orleans in 2010.

Mickey Fitzgerald was a bruising tight end and fullback at Virginia Tech in the late 1970s who earned the nickname "The Incredible

Hulk" with his physical style of play. In 1977, Fitzgerald became the first Tech back of the modern era to rush for over 100 yards in each of his first four starts as a running back.

Shayne Graham is a local product out of Dublin, Va., who earned All-BIG EAST honors as a place-kicker. He helped lead the Hokies to the 1999 National Championship game, kicking a game-winner as time expired to beat West Virginia and keep the perfect season alive. He has gone on to become one of the most accurate kickers in NFL history.

Nick Cullen played in 35 games as a wide receiver over a four-year career from 1987-1990 for the Hokies. In his senior season, he flourished, catching 37 passes for 568 yards and three touchdowns, including 13 passes in a single game against Southern Miss, which still stands as a school record for most receptions in a single game.

Steve Johnson is a long-time contributor to the Tech program and has the practice fields named in his honor. The tight end had eight touchdown catches in his Tech career and played two seasons in the NFL with the New England Patriots.

<sup>\*</sup> was not on the active roster for the game



Mailing:

P.O. Drawer ACC

Greensboro, NC 27417-6724

Shipping:

4512 Weybridge Lane Greensboro, NC 27407 Administrative

Phone: (336) 854-8787 Fax: (336) 316-6097

**Communications and Advanced Media** 

Phone: (336) 851-6062 Fax: (336) 854-8797

### **DIRECTORY**

Commissioner - John D. Swofford

Executive Assistant to the Commissioner - Cecelia DiAmico

### **Senior Associate Commissioners**

Jeff Elliott - Finance & Administration

Tim Lynde - Brand Marketing

Nora Lynn Finch - Women's Basketball Operations & Senior Woman Administrator

Karl Hicks - Men's Basketball Operations

Brad Hostetter - Compliance & Governance, Human Relations

Michael Strickland - Football Operations

Amy Yakola - Public Relations & Communications

### **Associate Commissioners**

Mike Finn - Football Communications

Brian Morrison - Men's Basketball Communications

Kris Pierce - Championships

### **Assistant Commissioners**

Matt Burgemeister - Compliance & Governance

Scott McBurney - Advanced Media

Ben Tario - Football, Multimedia & Legal Affairs

John Clougherty - Men's Basketball Officials Charlene Curtis - Women's Basketball Officials

Doug Rhoads - Football Officials

Shamaree Brown - Student-Athlete Programs & Compliance

Lee Butler - Championships

Allison Doughty - Football Operations & Event Management

Brad Hecker - Women's Basketball Operations

Lynne Herndon - Business Operations

Mary Beth Koetters - Men's Basketball Operations

Christina Tracey - Information Systems

### **Associate Directors**

Steve Phillips - Communications

Amy Ufnowski - Communications

Steve "Slim" Vollinger - Advanced Media

### **Assistant Director**

Georgia Davis - Women's Basketball & Senior Woman Administrator

George Lane - Communications

**Donald Moore - Championships** 

### Office Coordinator & Desktop Publishing

**Emily Watkins** 

### Consultant

Kathy Hunt - Men's Basketball Operations

### Website Coordinator

Heather Hirschman

### Administrative Assistants

Susan Anthony - Finance & Administration

Jennie Barrett - Championships

Eden Cassidy- Men's Basketball Operations & Officiating

Tracey Haith - Student-Athlete Welfare, Compliance & Governance, Human Resources

### **ACC ATLANTIC DIVISION**

Duke

**ACC COASTAL DIVISION** 

Clemson Florida State

Maryland

**Boston College** 

**NC State** 

Syracuse

Wake Forest

Georgia Tech Miami North Carolina

Pittsburgh

Virginia

Virginia Tech

### HOKIE FOOTBALL IN THE ACC

### 2004: 10-3, 7-1 ACC

(ACC Champions; Beamer COY)

First Team

Brandon Pace, PK

Bryan Randall, QB

(POY; Offensive POY)

Darryl Tapp, DE

Jimmy Williams, DB

Second Team

Jim Davis, DT

Jon Dunn, OT

Jeff King, TE

Honorable Mention

Vincent Fuller, DB

Jonathan Lewis, DT

Jimmy Martin, OT

Will Montgomery, C

### 2005: 11-2, 7-1 ACC

(Coastal Division Champions;

Beamer COY)

First Team

Will Montgomery, C

Jason Murphy, OG

Darryl Tapp, DE

Marcus Vick, QB Jimmy Williams, DB

Second Team

Vince Hall, LB

Jeff King, TE

Jonathan Lewis, DT

Jimmy Martin, OT

Honorable Mention Brandon Pace, PK

### 2006: 10-3, 6-2 ACC

First Team

Brandon Flowers, DB

Vince Hall, LB Branden Ore, TB

Second Team

Xavier Adibi, LB

Duane Brown, OT

Brandon Pace, PK Eddie Royal, Spec.

### 2007: 11-3, 7-1 ACC

(ACC Champions)

First Team

Xavier Adibi, LB

Chris Ellis, DE Victor "Macho" Harris, DB

Eddie Royal, Spec.

Second Team

Barry Booker, DT

Duane Brown, OT Brandon Flowers, DB

Honorable Mention Vince Hall, LB

D.J. Parker, DB Carlton Powell, DT

### 2008: 10-4, 5-3 ACC

(ACC Champions)

First Team

Victor "Macho" Harris, DB

Second Team

Darren Evans, RB Sergio Render, OG

Orion Martin, DE

Jason Worilds, DE Honorable Mention

Dustin Keys, PK

### 2009: 10-3, 6-2 ACC

First Team

Ryan Williams, RB (Rookie)

Cody Grimm, LB

Matt Waldron, PK

Brent Bowden, P Second Team

Greg Boone, TE

Ed Wang, OT

Sergio Render, OG

Jason Worilds, DE

Kam Chancellor, S

Honorable Mention

Blake DeChristopher, OT

Beau Warren, C

Rashad Carmichael, CB

### 2010: 11-3, 8-0 ACC

(ACC Champions)

First Team

Tyrod Taylor, QB

(Player of the Year, Offensive Player of the Year)

Chris Hazley, PK

Jayron Hosley, CB

Second Team

Blake DeChristopher, OT Jaymes Brooks, OT

David Wilson, SP

Steven Friday, DE

John Graves, DT Bruce Tyalor, LB

Davon Morgan, S

Brian Saunders, P Honorable Mention

Beau Warren, C Andre Smith, TE

### 2011: 11-3, 7-1 ACC

(Coastal Division Champions) First Team

Blake DeChristopher, OT

(Jacobs Award for

outstanding blocker) David Wilson, TB

(Player of the Year,

Offensive Player of the Year)

Second Team Jaymes Brooks, OG

Logan Thomas, QB

Kyle Fuller, DB

Eddie Whitley, DB Honorable Mention

J.R. Collins, DE

Antone Exum, DB Cody Journell, PK

Greg Nosal, OG Bruce Taylor, LB

2012: 7-6, 4-4 ACC

**ACSMA** Second Team

James Gayle, DE

Jack Tyler, LB

Antone Exum, CB Honorable Mention

Kyle Fuller, CB

Antoine Hopkins, DT

Bruce Taylor, LB

# Media

# **ACC STANDINGS & HONORS**

### 2012 ALL-ACC FOOTBALL TEAM

As voted by the Atlantic Coast Sports Media Association (ACSMA)

### **FIRST TEAM**

### Offense

QB-Tajh Boyd, Clemson (86)
RB-Giovani Bernard, North Carolina (91)
RB-Andre Ellington, Clemson (77)
WR-DeAndre Hopkins, Clemson (80)
WR-Alex Amidon, Boston College (53)
OT-Oday Aboushi, Virginia (53)
OT-Brandon Thomas, Clemson (51)
OG-Jonathan Cooper, North Carolina (79)
OG-Omoregie Uzzi, Georgia Tech (64)
C-Dalton Freeman, Clemson (78)
TE-Brandon Ford, Clemson (54)
K-Dustin Hopkins, Florida State (79)
Spec.- Giovani Bernard, North Carolina (48)

### Defense

DE-Bjoern Werner, Florida State (89)
DE-Cornellius Carradine, Florida State (77)
DT-Joe Vellano, Maryland (80)
DT-Sylvester Williams, North Carolina (63)
LB-Nick Clancy, Boston College (66)
LB-Kevin Reddick, North Carolina (65)
LB-Steve Greer, Virginia (58)
CB-Xavier Rhodes, Florida State (66)
CB-Ross Cockrell, Duke (50)
S-Lamarcus Joyner, Florida State (59)
S-Earl Wolff, NC State (46)
P-Will Monday, Duke (73)

### SECOND TEAM

### Offense

QB-EJ Manuel, Florida State (25)
RB-Duke Johnson, Miami (47)
RB-Chris Thompson, Florida State (31)
WR-Conner Vernon, Duke (51)
WR-Michael Campanaro, Wake Forest (32)
OT-James Hurst, North Carolina (50)
TIE OT-Cameron Erving, Florida State (21)
TIE OT-Emmett Cleary, Boston College (21)
OG-Tre' Jackson, Florida State (26)
OG-R.J. Matttes, NC State (24)
C- Bryan Stork, Florida State (19)
TE-Eric Ebron, North Carolina (51)
TIE K-Chandler Catanzaro, Clemson (22)
TIE K-Casey Barth, North Carolina (22)
Spec.-Duke Johnson, Miami (44)

### **Defense**

DE-James Gayle, Virginia Tech (30)
DE-Kareem Martin, North Carolina (22)
DT-Everett Dawkins, Florida State (34)
DT-Nikita Whitlock, Wake Forest (24)
LB-Demetrius Hartsfield, Maryland (34)
LB-Christian Jones, Florida State (31)
LB-Jack Tyler Virginia Tech (28)
CB-David Amerson, NC State (46)
CB-Antone Exum, Virginia Tech (44)
S-Rashard Hall, Clemson (43)
S- Walt Canty, Duke (31)
P-Tommy Hibbard, North Carolina (40)

### Honorable Mention [Name, School, Position, Points]:

Kenny Anunike (D), de (13); Jeremiah Attaochu (GT), lb (26); Brandan Bishop (NCS), safety (20); Travis Bond (NC), og (14); Tre Boston (NC), safety (29); Darryl Cato-Bishop (NCS), de (12); Emmett Cleary (BC), ot (21); Jamison Crowder (D), wr (15); Stefon Diggs (MD), spec. (33); Jay Finch (GT), c (16); Jon Feliciano (MI), og (16); A.J. Francis (MD), de (12); **Kyle Fuller (VT), cb** (16); Mike Glennon (NCS), qb (10); Malliciah Goodman (CL), de (16); Dave Harding (D), og (14); Seantrel Henderson (MI), ot (13); Antoine Hopkins (VT), dt (10); Derrick Hopkins (VT), dt (15); Will Jackson (GT), ot (14); Timmy Jernigan (FS), dt (15); Alexander Kinal (WF), p (12); Gerald Levano (BC), p (13); Brandon Linder (MI), og (21); Ross Martin (D), pk (11); Anthony McCloud (FS), dt (10); Jake McGee (VA), te (12); Demetrious Nicholson (VA), cb (12); Denzel Perryman (MI), lb (12); Kevin Pierre-Louis (BC), lb (14); Bryn Renner (NC), qb (15); LaRoy Reynolds (VA), lb (10); Tim Scott (NC), cb (10); Perry Simmons (D), ot (11); Orwin Smith (GT), rb (13); Kenny Tate (MD), lb (12); **Bruce Taylor (VT), lb** (19); Sammy Watkins (CL), wr (19); Menelik Watson (FS), ot (13); Camden Wentz (NCS), c (12); Brennan Williams (NC), ot (13); Vince Williams (FS), lb (11)

### **2012-13 ACC BOWL RESULTS**

Date	Bowl	Site	Score
Dec. 27	Belk	Charlotte, N.C.	Cincinnati 48, Duke 34
Dec. 28	Russell Athletic	Orlando, Fla.	Virginia Tech 13, Rutgers 10 OT
Dec. 31	Music City	Nashville, Tenn.	Vanderbilt 38, NCSU 24
Dec. 31	Hyundai Sun	El Paso, Texas	Georgia Tech, 21, Southern Cal 7
Dec. 31	Chick-fil-A	Atlanta, Ga.	Clemson 25, LSU 24
Jan. 1	Discover Orange	South Florida	Florida State 31, Northern Illinois 10

# ATLANTIC COAST CONFERENCE

### 2012 INDIVIDUAL AWARDS

### **COACH OF THE YEAR**

David Cutcliffe, Duke (25)

### ACC PLAYER OF THE YEAR

Tajh Boyd, QB, Clemson (20)

ACC OFFENSIVE PLAYER OF THE YEAR Tajh Boyd, QB, Clemson (22)

# ACC DEFENSIVE PLAYER OF THE YEAR Bjoern Werner, DE, Florida State (27)

ROOKIE OF THE YEAR

Duke Johnson, rb, Miami (34)

# **OFFENSIVE ROOKIE OF THE YEAR** *Duke Johnson, rb, Miami (35)*

### DEFENSIVE ROOKIE OF THE YEAR

Ronald Darby, cb, Florida State (14)

### FINAL STANDINGS

	Atlantic Division				
9	School	ACC	Overall		
F	lorida State	7-1	12-2		
(	Clemson	7-1	11-2		
1	NC State	4-4	7-6		
١	Wake Forest	3-5	5-7		
ľ	Maryland	2-6	4-8		
E	Boston College	1-7	2-10		

1	
ACC	Overall
5-3	8-4
5-3	7-5
5-3	7-7
4-4	7-6
3-5	6-7
2-6	4-8
	5-3 5-3 5-3 4-4 3-5

### 2012 ALL-ACC HOKIES

As voted by the ACC Coaches\*

First Team	<b>Honorable Mention</b>
Jack Tyler, LB	Antoine Hopkins, DT
Second Team	Bruce Taylor, LB
James Gayle, DE Antone Exum, CB	Kyle Fuller, CB
	Marcus Davis, WR
,	Vinston Painter, OT
	Michael Via. OG

<sup>\*</sup>In 2012, for the first time under the auspices of the ACC, the league's 12 head football coaches voted for an All-ACC football team. Coaches were not allowed to vote for their own players.

# 2013 COMPOSITE **SCHEDULE**

The following list contains schedules of all Virginia Tech opponents, both conference and non-conference. ACC schools Florida State, Wake Forest, Clemson and NC State are included though Tech does not play those teams during the regular season in 2013.

### **THURSDAY, AUGUST 29**

North Carolina at South Carolina, ESPN, 6 pm Presbyterian at Wake Forest Western Carolina at Middle Tennessee State

### FRIDAY, AUGUST 30

Florida Atlantic at Miami

### **SATURDAY, AUGUST 31**

Villanova at Boston College
NC Central at Duke
Elon at Georgia Tech
Florida International at Maryland
Louisiana Tech at NC State
Penn State at Syracuse
MetLife Stadium, The Meadowlands,
East Rutherford, N.J.
BYU at Virginia
Alabama vs. Virginia Tech,
ESPN, 5:30 pm
Chick-fil-A Kickoff
Georgia Dome, Atlanta, Ga.
Georgia at Clemson, ABC. 8 pm
Old Dominion at East Carolina

### **MONDAY, SEPTEMBER 2**

Miami (Ohio) at Marshall

Florida State at Pittsburgh, ESPN, 8 pm

### THURSDAY, SEPTEMBER 5

Florida Atlantic at East Carolina

### FRIDAY, SEPTEMBER 6

Wake Forest at Boston College, ESPN or ESPN2

### **SATURDAY, SEPTEMBER 7**

South Carolina State at Clemson Duke at Memphis Old Dominion at Maryland Florida at Miami Middle Tennessee at North Carolina Richmond at NC State Syracuse at Northwestern Oregon at Virginia Western Carolina at Virginia Tech Gardner-Webb at Marshall

### SATURDAY, SEPTEMBER 14 Alabama at Texas A&M

Boston College at Southern California Georgia Tech at Duke Nevada at Florida State Maryland at Connecticut New Mexico at Pittsburgh Wagner at Syracuse Virginia Tech at East Carolina Louisiana-Monroe at Wake Forest The Citadel at Western Carolina Marshall at Ohio

### THURSDAY, SEPTEMBER 19

Clemson at NC State, ESPN

### **SATURDAY, SEPTEMBER 21**

Pittsburgh at Duke
Bethune-Cookman at Florida State
North Carolina at Georgia Tech
West Virginia at Maryland
M&T Bank Stadium, Baltimore, Md.
Savannah State at Miami
Tulane at Syracuse
VMI at Virginia
Wake Forest at Army
Colorado State at Alabama
Marshall at Virginia Tech
Western Carolina at Mars Hill

# THURSDAY, SEPTEMBER 26 Virginia Tech at Georgia Tech, ESPN

### **SATURDAY, SEPTEMBER 28**

Ole Miss at Alabama Florida State at Boston College Wake Forest at Clemson Troy at Duke Miami at South Florida East Carolina at North Carolina Central Michigan at NC State Virginia at Pittsburgh Western Carolina at Samford

### **SATURDAY, OCTOBER 5**

Georgia State at Alabama Army at Boston College Clemson at Syracuse Maryland at Florida State UTSA at Marshall Georgia Tech at Miami North Carolina at Virginia Tech NC State at Wake Forest Ball State at Virginia East Carolina at Middle Tennessee Western Carolina at Chattanooga

### SATURDAY, OCTOBER 12

Boston College at Clemson Navy at Duke Georgia Tech at BYU Virginia at Maryland Syracuse at NC State Pittsburgh at Virginia Tech Alabama at Kentucky East Carolina at Tulane Marshall at Florida Atlantic Western Carolina at Auburn

### THURSDAY, OCTOBER 17

Miami at North Carolina, ESPN

### SATURDAY, OCTOBER 19

Florida State at Clemson Duke at Virginia Southern Miss at East Carolina Syracuse at Georgia Tech Maryland at Wake Forest Old Dominion at Pittsburgh Arkansas at Alabama Wofford at Western Carolina

### **THURSDAY, OCTOBER 24**

Marshall at Middle Tennessee

### **SATURDAY, OCTOBER 26**

Boston College at North Carolina Clemson at Maryland

### **Duke at Virginia Tech**

NC State at Florida State Georgia Tech at Virginia Wake Forest at Miami Pittsburgh at Navy Tennessee vs. Alabama Elon at Western Carolina

### **SATURDAY, NOVEMBER 2**

Virginia Tech at Boston College

Clemson at Virginia Miami at Florida State Pittsburgh at Georgia Tech North Carolina at NC State Wake Forest at Syracuse East Carolina at Florida International Southern Miss at Marshall

### **SATURDAY, NOVEMBER 9**

Boston College at New Mexico State
Tulsa at East Carolina
NC State at Duke
Florida State at Wake Forest
UAB at Marshall
Syracuse at Maryland
Virginia Tech at Miami
Virginia at North Carolina
Notre Dame at Pittsburgh

Western Carolina at Georgia Southern

### THURSDAY, NOVEMBER 14

LSU at Alabama

Georgia Tech at Clemson, ESPN Marshall at Tulsa

### **SATURDAY, NOVEMBER 16**

NC State at Boston College Miami at Duke Syracuse at Florida State Maryland at Virginia Tech North Carolina at Pittsburgh Alabama at Mississippi State UAB at East Carolina Furman at Western Carolina

### **SATURDAY, NOVEMBER 23**

Boston College at Maryland
The Citadel at Clemson
Duke at Wake Forest
Idaho at Florida State
Marshall at Florida International
Alabama A&M at Georgia Tech
Virginia at Miami
Old Dominion at North Carolina
East Carolina at NC State
Pittsburgh at Syracuse
Chattanooga at Alabama
Western Carolina at Appalachian State

### **FRIDAY, NOVEMBER 29**

Miami at Pittsburgh, ABC, ESPN or ESPN2 East Carolina at Marshall

### **SATURDAY, NOVEMBER 30**

Boston College at Syracuse Clemson at South Carolina Duke at North Carolina Florida State at Florida Georgia at Georgia Tech Maryland at NC State Virginia Tech at Virginia Wake Forest at Vanderbilt Alabama at Auburn

### **SATURDAY, DECEMBER 7**

Dr Pepper ACC Championship Game Bank of America Stadium, Charlotte, N.C.

# VIRGINIA TECH FOOTBALL 2013 ACCOMMODATIONS

### **ALABAMA**

Renaissance Atlanta Waverly 2450 Galleria Parkway, SE Atlanta, GA 30339 (770) 953-4500

### **EAST CAROLINA**

City Hotel & Bistro 203 Greenville Blvd SW Greenville, SC 27834 (252) 355-8300

### **GEORGIA TECH**

(404) 261-9250

Marriott – Atlanta Buckhead 3405 Lenox Road Atlanta, GA 30326

### **BOSTON COLLEGE**

The Westin Waltham - Boston 70 Third Avenue Waltham, MA 02451 (781) 290-5600

### MIAMI

**Shula's – Miami Lakes** 6842 Main Street Miami, FL 33014 (305) 821-1150

### **VIRGINIA**

**Doubletree** 990 Hilton Heights Charlottesville, VA 22901 (434) 973-2121

# **BOWL INFORMATION**

The 2013 ACC champion will participate in the Discover Orange Bowl, unless ranked No. 1 or 2 in the final BCS poll. Those teams will play in the BCS championship game. The ACC also has agreements with seven other bowls.

### **2013-14 FOOTBALL BOWL GAMES**

(Dates and times are tentative and subject to change, 6/1/13)

BCS GA	MES				
Date	Game	Location	TV	Time	Matchup
Jan. 6	BCS Title	Pasadena, Calif.	ESPN	8:30 p.m.	BCS No. 1 vs. BCS No. 2
Jan. 3	Orange	Miami, Fla.	ESPN	8 p.m.	ACC Champion vs. BCS
Jan. 2	Sugar	New Orleans, La.	ESPN	8:30 p.m.	SEC Champion vs. BCS
Jan. 1	Fiesta	Glendale, Ariz.	ESPN	8:30 p.m.	Big 12 Champion vs. BCS
Jan. 1	Rose	Pasadena, Calif.	ESPN	5 p.m.	Big Ten Champion vs. Pac-12 Champion
NON-BO	CS GAMES				
Jan. 5	GoDaddy.com	Mobile, Ala.	ESPN	9 p.m.	MAC vs. Sun Belt
Jan. 4	BBVA Compass	Birmingham, Ala.	ESPN	1 p.m.	SEC vs. AAC
Jan. 3	Cotton	Arlington, Texas	FOX	7:30 p.m.	Big 12 vs. SEC
Jan. 1	Capital One	Orlando, Fla.	ABC	TBA	Big Ten vs. SEC
Jan. 1	Gator	Jacksonville, Fla.	ESPN2	TBA	Big Ten vs. SEC
Jan. 1	Outback	Tampa, Fla.	ESPN	1 p.m.	Big Ten vs. SEC
Jan. 1	Heart of Dallas	Dallas, Texas	ESPNU	12 p.m.	Big Ten vs. C-USA
Dec. 31	Chick-fil-A	Atlanta, Ga.	ESPN	8 p.m.	ACC No. 2 vs. SEC
Dec. 31	Liberty	Memphis, Tenn.	ESPN	4 p.m.	C-USA vs. SEC
Dec. 31	Sun	El Paso, Texas	CBS	2 p.m.	ACC No. 3 vs. Pac-12
Dec. 31	AdvoCare V100	Shreveport, La.	ESPN	12:30 p.m.	SEC vs. ACC No. 6
Dec. 30	Holiday	San Diego, Calif.	ESPN	10:45 p.m.	Pac-12 vs. Big 12
Dec. 30	Valero Alamo	San Antonio, Texas	ESPN	6:45 p.m.	Big 12 vs. Pac-12
Dec. 30	Music City	Nashville, Tenn.	ESPN	3:15 p.m.	ACC No. 5 vs. SEC
Dec. 30	Armed Forces	Fort Worth, Texas	ESPN	11:45 a.m.	MWC vs. Navy*
Dec. 28	<b>Buffalo Wild Wings</b>	Tempe, Ariz.	ESPN	10:15 p.m.	Big 12 vs. Big Ten
Dec. 28	Russell Athletic	Orlando, Fla.	ESPN	6:45 p.m.	AAC vs. ACC No. 3
Dec. 28	Belk	Charlotte, N.C.	ESPN	3:20 p.m.	AAC vs. ACC No. 4
Dec. 28	New Era Pinstripe	New York, N.Y.	ESPN	Noon	Big 12 vs. AAC
Dec. 27	Kraft Fight Hunger	San Francisco, Calif.	ESPN	9:30 p.m.	Pac-12 vs. BYU* [or ACC if slot open]
Dec. 27	Texas	Houston, Texas	ESPN	6 p.m.	Big 12 vs. Big Ten
Dec. 27	Military	Annapolis, Md.	ESPN	3 p.m.	ACC No. 7 vs. C-USA
Dec. 26	Poinsettia	San Diego, Calif.	ESPN	9:30 p.m.	MWC vs. Army*
Dec. 26	Little Caesars	Detroit, Mich.	ESPN	6 p.m.	MAC vs. Big Ten
Dec. 24	Hawaii	Honolulu, Hawaii	ESPN	8 p.m.	MWC vs. C-USA
Dec. 23	Beef O'Brady's	St. Petersburg, Fla.	ESPN	2 p.m.	AAC vs. C-USA
Dec. 21	New Orleans	New Orleans, La.	ESPN	9 p.m.	Sun Belt vs. C-USA
Dec. 21	Famous Idaho Potato	Boise, Idaho	ESPN	5:30 p.m.	MAC vs. MWC
Dec. 22	Las Vegas	Las Vegas, Nev.	ABC	3:30 p.m.	MWC No. 1 vs. Pac-12

<sup>\*</sup> If BYU is bowl-eligible, it will play in the Kraft Fight Hunger Bowl. If Navy is bowl-eligible it will play in the Bell Helicopter Armed Forces Bowl. If Army is bowl-eligible, it will play in this year's San Diego County Credit Union Poinsettia Bowl.

**ESPN** 

2 p.m.

Albuqurque, N.M.



### **DOUBLE HOSTING**

MWC vs. Pac-12

The National Championship Game rotates among the four BCS bowls every year. There will be a Rose Bowl, Orange Bowl, Sugar Bowl and Fiesta Bowl and once in a four-year period, one of the sites will serve as host for the National Championship Game a week after its traditional bowl.

The 2014 BCS National Championship will be hosted by the Rose Bowl and held at Rose Bowl Stadium in Pasadena, Calif.

Dec. 21

New Mexico

# OPPONENTS' QUICK FACTS

### **ALABAMA CRIMSON TIDE**

**Location:** Tuscaloosa, Ala. **Stadium:** Bryant-Denny Stadium

Capacity: 101,821 Coach: Nick Saban

Record at Alabama: 63-13 (six seasons)
Career Record: 154-55-1 (17 seasons)

Conference: Southeastern

2012 Record/SEC Record: 13-1/7-1 Letterwinners Returning/Lost: 48/22 Starters Returning/Lost: 14/11 Football Contact: Doug Walker

**Phone:** (205) 348-3631 **Fax:** (205) 348-8841 **E-mail:** dwalker@ia.ua.edu

Athletics Website: www.rolltide.com

### **WESTERN CAROLINA CATAMOUNTS**

**Location:** Cullowhee, N.C. **Stadium:** E.J. Whitmire Stadium

Capacity: 13,742 Coach: Mark Speir

Record at WCU: 1-10 (one season)

Career Record: Same Conference: Southern

2012 Record/Southern Record: 1-10/0-8 Letterwinners Returning/Lost: 40/23 Starters Returning/Lost: 13/9

Football Contact: Daniel Hooker Phone/Fax: (828) 227-2339/(828) 227-7688

**E-mail:** dhooker@email.wcu.edu

Athletics Website: www.catamountsports.com

### **EAST CAROLINA PIRATES**

Location: Greenville, N.C. Stadium: Dowdy-Ficklen Capacity: 50,000 Coach: Ruffin McNeill

Record at ECU: 19-19 (three seasons)
Career Record: \*20-19 (three seasons)
Conference: Conference USA

2012 Record/CUSA Record: 8-5/7-1 Letterwinners Returning/Lost: 50/17 Starters Returning/Lost: 21/7 Football Contact: Tom McClellan

**Phone/Fax:** (252) 737-1274/(252) 737-4528 **E-mail:** mcclellant@ecu.edu

**Athletics Website:** www.ecupirates.com \* Includes victory over Michigan State as Texas Tech's interim head coach during

the 2010 Valero Alamo Bowl

### MARSHALL THUNDERING HERD

**Location:** Huntington, W. Va. **Stadium:** Joan C. Edwards Stadium

Capacity: 38,019 Coach: Doc Holliday

Record at Marshall: 17-20 (three seasons)

Career Record: Same
Conference: Conference-USA

2012 Record/CUSA Record: 5-7/4-4 Letterwinners Returning/Lost: 58/22

Starters Returning/Lost: 17/5 Football Contact: Jason Corriber

Phone/Fax: (304) 696-4660/(304) 696-2325 Office E-mail: corriher@marshall.edu Athletics Website: www.herdzone.com

### **GEORGIA TECH YELLOW JACKETS**

Location: Atlanta, Ga.

Stadium: Bobby Dodd Stadium/Grant Field

Capacity: 55,000 Coach: Paul Johnson

Record at Georgia Tech: 40-26 (five seasons)

Career Record: 147-65 (16 seasons)

Conference: Atlantic Coast

2012 Record/ACC Record: 7-7/5-3 Letterwinners Returning/Lost: 54/16 Starters Returning/Lost: 15/7 Football Contact: Dean Buchan

Phone/Fax: (404) 894-5445/(404) 894-1248 E-mail: dbuchan@athletics.gatech.edu Athletics Website: www.ramblinwreck.com

### **NORTH CAROLINA TAR HEELS**

Location: Chapel Hill, N.C. Stadium: Kenan Stadium Capacity: 60,000 Coach: Larry Fedora

Record at North Carolina: 8-4 (one season)

Career Record: 42-23 (five seasons)

Conference: Atlantic Coast

2012 Record/ACC Record: 8-4/5-3 Letterwinners Returning/Lost: 39/19 Starters Returning/Lost: 13/9

Football Contact: Kevin Best

**Phone/Fax:** (919) 962-8916/(919) 962-0612

**E-mail:** kbest@uncaa.unc.edu

Athletics Website: www.GoHeels.com

### **PITTSBURGH PANTHERS**

Location: Pittsburgh, Pa. Stadium: Heinz Field Capacity: 65,050 Coach: Paul Chryst

Record at Pittsburgh: 6-7 (one season)

Career Record: Same
Conference: Atlantic Coast

**2012** Record/Big East Record: 6-7/3-4 Letterwinners Returning/Lost: 45/20

Starters Returning/Lost: 16/8 Football Contact: E.J. Borghetti

Phone/Fax: (412) 648-8240/(412) 648-8248 E-mail: eborghetti@athletics.pitt.edu

Athletics Website: www.PittsburghPanthers.com

### **DUKE BLUE DEVILS**

**Location:** Durham, N.C.

**Stadium:** Wallace Wade Stadium **Capacity:** 33,941

Coach: David Cutcliffe

Record at Duke: 21-40 (five seasons)
Career Record: 55-69 (12 seasons)
Conference: Atlantic Coast
2012 Record/ACC Record: 6-7/3-5
Letterwinners Returning/Lost: 46/20

Starters Returning/Lost: 16/9
Football Contact: Art Chase

**Phone/Fax:** (919) 684-2614/(919) 684-2489 **E-mail:** chasea@duaa.duke.edu

Athletics Website: www.goduke.com

### **BOSTON COLLEGE EAGLES**

Location: Chestnut Hill, Mass. Stadium: Alumni Stadium Capacity: 44,500

Coach: Steve Addazio
Record at BC: First season

Career Record: 13-21 (two seasons)

Conference: Atlantic Coast

2012 Record/ACC Record: 2-10/1-7 Letterwinners Returning/Lost: 44/12 Starters Returning/Lost: 18/5 Football Contact: Chris Cameron

Phone/Fax: (617) 552-3004/(614) 552-4903

E-mail: cameroch@bc.edu

Athletics Website: www.bceagles.com

### **MIAMI HURRICANES**

Location: Coral Gables, Fla. Stadium: Sun Life Stadium

Capacity: 74,916 Coach: Al Golden

Record at Miami: 13-11 (two seasons)
Career Record: 40-45 (seven seasons)

Conference: Atlantic Coast

2012 Record/ACC Record: 7-5/5-3 Letterwinners Returning/Lost: 52/16 Starters Returning/Lost: 19/5

Football Contact: Chris Freet

**Phone/Fax:** (305) 284-3244/(305) 284-2807

E-mail: c.freet@miami.edu

Athletics Website: www.hurricanesports.com

### **MARYLAND TERRAPINS**

**Location:** College Park, Md.

Stadium: Capital One Field at Byrd Stadium

Capacity: 58,973 Coach: Randy Edsall

Record at Maryland: 4-8 (one season) Career Record: 80-88 (13 seasons) Conference: Atlantic Coast

2012 Record/ACC Record: 4-8/2-6 Letterwinners Returning/Lost: 37/20 Starters Returning/Lost: 15/10 Football Contact: Matt Taylor Phone: (301) 314-7065

**E-mail:** taylormd@umd.edu

Athletics Website: www.umterps.com

### **VIRGINIA CAVALIERS**

**Location:** Charlottesville, Va.

**Stadium:** Carl Smith Center, home of David A. Harrison III Field at Scott Stadium

Capacity: 61,500 Coach: Mike London

Record at Virginia: 16-21 (three seasons)

Career Record: 40-26 (five seasons)
Conference: Atlantic Coast

2012 Record/ACC Record: 4-8/2-6 Letterwinners Returning/Lost: 42/20 Starters Returning/Lost: 16/10 Football Contact: Vincent Briedis

Phone/Fax: (434) 982-5533/(434) 982-5525

**E-mail:** briedis@virginia.edu

Athletics Website: www.virginiasports.com

nW2 40-

1959

# SERIES vs. 2013 OPPONENTS

### **ALABAMA**

Alabama leads 11-1-0					
1932	aL	6-	9		
1933	aL	0-	27		
1952	aL	0-	33		
1968	nL14	7-	14		
1969	aL	13-	17		
1970	aL	18-	51		
1972	aL	13-	52		
1973	aL	6-	77		
1978	aL	0-	35		
1979	aL	7-	31		
1998	nW30	38-	7		
2009	nL24	24-	34		

### **WESTERN CAROLINA**

First meeting

### **EAST CAROLINA**

Virginia	Tech le	ads 12	-5-0
1956	nW6	37-	2
1987	hL	23-	32
1988	hW	27-	16
1989	aL	10-	14
1990	aW	24-	23
1991	hL	17-	24
1992	aL	27-	30
1993	hW	31-	12
1994	aW	27-	20
1996	hW	35-	14
1998	hW	38-	3
2000	aW	45-	28
2007	hW	17-	7
2008	nL9	22-	27
2009	aW	16-	3
2010	hW	49-	27
2011	aW	17-	10

### **MARSHALL**

Virginia	Tech I	eads 9	-2-0	
1913	hW	47-	0	
1914	hW	54-	6	
1939	aL	0-	20	
1940	aL	7-	13	
1951	nW6	18-	12	
1952	nW6	19-	14	
1953	nW6	7-	0	
2002	hW	47-	21	
2005	hW	41-	14	
2009	hW	52-	10	
2011	aW	30-	10	

### **GEORGIA TECH**

OLO:	· O I A	,	<b>-</b> 11
Virginia	Tech le	ads 7-	3-0
1990	aL	3-	6
2004	aW	34-	20
2005	hW	51-	7
2006	hL	27-	38
2007	aW	27-	3
2008	hW	20-	17
2009	aL	23-	28
2010	hW	28-	21
2011	aW	37-	26
2012	hW (ot)	20-	17

### **NORTH CAROLINA**

Tech leads 18-11-6						
1895	nL9	5-	32			
1896	nT10	0-	0			
1897	nW10	4-	0			
1898	nL5	6-	28			
1900	aT	0-	0			

1902	nT1	0-	0
1903	nW4	21-	0
1904	hL	0-	6
1905	nW2	35-	6
1906	nT2	0-	0
1907	nW2	20-	6
1908	nW2	10-	0
1909	nW2	15-	0
1910	nW2	20-	0
1911	nT2	0-	0
1912	nW19	26-	0
1913	nW5	14-	7
1916	nW1	14-	7
1928	aW	16-	14
1929	aL	13-	38
1930	hL	21-	39
1938	aL	0-	7
1939	nL4	6-	13
1945	nL1	0-	14
1946	aT	14-	14
1998	nL25	3-	42
2004	aW	27-	24
2005	hW	30-	3
2006	aW	35-	10
2007	hW	17-	10
2008	aW	20-	17
2009	hL	17-	20
2010	aW	26-	10
2011	hW	24-	21
2012	aL	34-	48

PITT	SBU	RGH	
Tech le	eads 7-5	5-0	
1993	aW	63-	21
1994	hW	45-	7
1995	aW	26-	16
1996	hW	34-	17
1997	aL	23-	30
1998	hW	27-	7
1999	aW	30-	17
2000	hW	37-	34
2001	aL	7-	38
2002	hL	21-	28
2003	aL	28-	31
2012	aL	17-	35

### **DUKE**

Tech	leads 13-7	<b>/-</b> 0	
1937	nL15	0-	25
1938	nL15	0-	18
1948	nL1	0-	7
1949	aL	7-	55
1950	nL5	6-	47
1951	nL4	6-	55
1969	nW4	48-	12
1981	aL	7-	14
1982	aW	22-	21
1983	hW	27-	14
1984	hW	27-	0
2004	hW	41-	17
2005	aW	45-	0
2006	hW	36-	0
2007	aW	43-	14
2008	hW	14-	3
2009	aW	34-	26
2010	hW	44-	7
2011	aW	14-	10

### **BOSTON** COLLEGE

hW

COL		_				
Tech leads 15-6-0						
1993	aL	34-	48			
1994	aW	12-	7			
1995	hL	14-	20			
1996	aW	45-	7			
1997	hW	17-	7			

1998	aW	17-	0
1999	hW	38-	14
2000	aW	48-	34
2001	hW	34-	20
2002	aW	28-	23
2003	hL	27-	34
2005	hW	30-	10
2006	aL	3-	22
2007	hL	10-	14
2007	nW25	30-	16
2008	aL	23-	28
2008	nW31	30-	12
2009	hW	48-	14
2010	aW	19-	0
2011	hW	30-	14
2012	aW (ot	) 30-	23

### **MIAMI** Miami leads 18-12-0

milaiiii ie	aus 10-	12-0	
1953	aL	0-	26
1966	nL26	7-	14
1967	hL	7-	14
1968	aL	8-	13
1974	aL	7-	14
1980	nL24	10-	20
1981	aL	14-	21
1982	hL	8-	14
1987	aL	13-	27
1992	hL	23-	43
1993	aL	2-	21
1994	aL	3-	24
1995	hW	13-	7
1996	aW	21-	7
1997	hW	27-	25
1998	aW (ot	)27-	20
1999	hW	43-	10
2000	aL	21-	41
2001	hL	24-	26
2002	aL	45-	56
2003	hW	31-	7
2004	aW	16-	10
2005	hL	7-	27
2006	aW	17-	10
2007	hW	44-	14
2008	aL	14-	16
2009	hW	31-	7
2010	aW	31-	17
2011	hW	38-	35
2012	aL	12-	30

### **MARYLAND**

Series tied 15-15-0					
1919	aW	6-	0		
1920	hL	0-	7		
1921	nL4	7-	10		
1922	hW	21-	0		
1923	nW4	16-	7		
1924	nW18	12-	0		
1925	nW18	3-	0		
1926	nW4	24	-8		
1927	nL4	7-	13		
1928	nW4	9-	6		
1929	nL4	0-	24		
1930	nL4	7-	13		
1931	hL	0-	20		
1932	aW	23-	0		
1933	nW4	14-	0		
1934	nL4	9-	14		
1935	nL23	0-	7		
1936	nL1	0-	6		
1945	hW	21-	13		
1946	aL	0-	6		
1947	hL	19-	21		
1948	nL18	0-	28		
19/19	hI	7-	3/1		

1950

1993	hW	55-	28	1960	nW1	40-	6
2004	hW	55-	6	1961	nW1	20-	0
2005	aW	28-	9	1962	nW1	20-	15
2008	hW	23-	13	1963	nW1	10-	0
2009	aW	36-	9	1964	aL	17-	20
				1965	hW	22-	14
VIR	SINI <i>A</i>	١		1966	aW	24-	7
Tech le	ads 52-	37-5		1970	hL	0-	7
1895	aL	0-	38	1971	aW	6-	0
1896	aL	0-	44	1972	aL	20-	24
1899	aL	0-	28	1973	hW	27-	15
1900	aL	5-	17	1974	aL	27-	28
1901	hL	0-	16	1975	hW	24-	17
1902	aL	0-	6	1976	aW	14-	10
1903	nL2	0-	21	1977	hT	14-	14
1904	nL2	0-	5	1978	aL	7-	17
1905	aW	11-	0	1979	aL	18-	20
1923	aW	6-	3	1980	hW	30-	0
1924	hL	0-	6	1981	aW	20-	3
1925	aL	0-	10	1982	hW	21-	14
1926	hW	6-	0	1983	aW	48-	0
1927	aL	0-	7	1984	hL	23-	26
1928	hW	20-	0	1985	aW	28-	10
1929	aW	32-	12	1986	hW	42-	10
1930	hW	34-	13	1987	aL	13-	14
1931	аТ	0-	0	1988	hL	10-	16
1932	hW	13-	0	1989	aL	25-	32
1933	аТ	6-	6	1990	hW	38-	13
1934	hW	19-	6	1991	aL	0-	38-
1935	аТ	0-	0	1992	hL	38-	41
1936	hW	7-	6	1993	aW	20-	17
1937	aW	14-	7	1994	hL	23-	42
1938	hL	6-	14	1995	aW	36-	29
1939	aW	13-	0	1996	hW	26-	9
1940	nW4	6-	0	1997	aL	20-	34
1941	nL4	0-	34	1998	hL	32-	36
1942	nW4	20-	14	1999	aW	31-	7
1945	nL1	13-	31	2000	hW	42-	21
1946	nT1	21-	21	2001	aW	31-	17
1947	nL1	7-	41	2002	hW	21-	9
1948	nL1	0-	28	2003	aL	21-	35
1949	nL1	0-	26	2004	hW	24-	10

# JTRAL SITES

45

6

6-

0-33

0-42

20-

6-

17-13

14-

7-38

NEU
Roanoke
Richmond
Lynchburg
Norfolk
Winston-Sale
Bluefield, W.
Bedford
Staunton
Charlotte, N.
Danville
Knoxville, Tei
Columbia, S.
Huntington,

1950

1951

1952

1953

1954

1955

1956

1957

1958

nL1

nL1

nL1

 $\mathsf{aW}$ 

nW1

nW1

nW1

nW1 22-13

nL2

26. Memphis, Tenn. 27. El Paso, Texas nn. 28. New Orleans, La. W. Va. 29. Miami Gardens, Fla.

15. Greensboro, N.C. 31. Tampa, Fla.

16. Charleston, W. Va.

2005

2006

2007

2008

2009

2010

2011

2012

aW

hW

aW

hW

aW

hW

aW

hW

52-

17-

33-21

17-14

42-

37-

30-

17-14

14

0

13

7

0

oanoke	17. Louisville, Ky.
ichmond	18. Washington, D.C.
nchburg/	19. Raleigh, N.C.
orfolk	20. Orlando, Fla.
/inston-Salem, N.C.	21. Portsmouth
luefield, W. Va.	22. Alexandria
edford	23. Baltimore, Md.
taunton	24. Atlanta, Ga.
harlotte, N.C.	25. Jacksonville, Fla.

14. Birmingham, Ala. 30. Nashville, Tenn.

# NCAA COMPLIANCE

### VIRGINIA TECH ATHLETICS WINNING THE RIGHT WAY

# INFORMATION FOR PROSPECTS AND THEIR PARENTS

Compliance with NCAA rules is a never-ending process that requires diligence on the part of the Virginia Tech Department of Athletics and the entire university community. Below is a brief summary of the basic issues that may face a potential student-athlete during his/her recruitment by a Division I college or university.

- For NCAA rules purposes, you become a "prospective student-athlete" – commonly referred to as a prospect – once you have started classes for the ninth grade (seventh grade for men's basketball).
- A "representative of an institution's athletics interests" (commonly referred to as a booster) is defined by the NCAA as anyone who:
  - Is now, or previously has been, a member of any organization promoting the institution's intercollegiate athletics program;
  - Has made a financial contribution to the athletics program or an athletics booster organization;
  - Has helped arrange any employment for a student-athlete;
  - Has been involved, in any way, in the promotion of the athletics program.
- 3. Please be aware that any former Virginia Tech student or former or current member of the Hokie Club is automatically considered a Virginia Tech booster. According to NCAA rules, once an individual is identified as a booster, he/she retains that status forever.
- 4. A booster may not solicit the enrollment of a prospect with the goal of athletics participation in any manner (no phone calls, letters or inperson encounters). On those occasions when a booster unavoidably comes into contact with a prospect, conversation must be limited to normal civility. The conversation must conclude quickly, and no recruitment may occur.
- 5. It is not permissible for you (or your family) to receive any benefit, inducement or arrangement such as cash, clothing, cars, improper expenses, transportation, gifts or loans to encourage you to sign a National Letter of Intent or to attend any

college.

6. A "contact" is any off-campus, face-to-face encounter between you or your parent(s) or a legal guardian and a member of a college coaching staff during which any dialogue occurs beyond an exchange of greeting. NCAA rules do not permit contacts until July 1 prior to a prospect's senior year. (In men and women's basketball, contact is permitted on a prospect's first day of classes their junior year.)

- 7. An "evaluation" is any off-campus activity by a member of a college coaching staff designed to assess your academic qualifications or athletic ability, including any visit to your high school (during which no contact occurs) or the observation of any practice or competition in which you participate.
- 8. The timing for phone calls depends on the sport that is recruiting you. Football coaches may begin on April 15 of the prospect's junior year (one call between April 15 and May 31 is permitted). After May 31, regular calls not to exceed one per week may begin for football on September 1 after the junior year.

If you are a prospect, unlimited calls to you or your family may be made under the following circumstances:

- During the five days immediately before your official (paid) visit to a collegiate institution;
- On the day of a coach's off-campus contact with you;
- During the time beginning with the initial National Letter of Intent signing date in your sport, through the two days after the signing date; and
- In the sport of football only, during the 48 hours prior to and 48 hours after 7 a.m., on the initial signing date for the National Letter of Intent.
- In the sport of football, baseball, men's & women's basketball, cross country/track & field, women's lacrosse, softball and volleyball, during the permissible off-campus contact periods.
- The calendar day after you sign a National Letter of Intent or Virginia Tech's written offer of admission and/or financial aid; or Virginia Tech received a financial deposit in response to your offer of admission.
- In men and women's basketball, coaches may make unlimited phone calls at any time starting June 15 after a prospect's sophomore year.

Coaches also may accept collect calls, and athletics departments are permitted to utilize a toll-free number to receive telephone calls from you (or your family) on or after July 1 following your junior year. You or your family may call a college coach at your expense at any time.

- 9. In all sports except men and women's basketball, letters to you from coaches are permitted beginning September 1 following your sophomore year in high school. A Division I school may provide you with the following printed materials. These following materials must be sent via regular first-class mail service:
  - General correspondence, including letters, U.S. Postal Service postcards and institutional note cards;
  - Game programs which may not include posters and one Student-Athlete Handbook;
  - NCAA educational information;
  - Pre-enrollment information after signing a National Letter of Intent or other written commitment to the university;
  - Official academic, admissions and student services publications published or videotapes produced by the institution and available to all students:
  - Schedule and business cards;
  - Questionnaires which may be provided at any time; and
  - Camp brochures, which may be provided at any time (provided it is not at a competition).
- 10. An "Official Visit" is a visit by a prospect to a college where the college pays for some or all of the prospect's expenses. These expenses may include transportation, lodging, meals and/or entertainment. Official Visits are permissible once a prospect has started classes for their senior year.

The purpose of the Virginia Tech Compliance Office is to help make you aware of relevant NCAA rules and assist you in guarding your eligibility. Ultimately, however, you are responsible for protecting your eligibility. This page is provided as a quick-reference guide to give you a basic understanding of NCAA recruiting rules. We encourage you to visit our webpage at www.athletics.vt.edu/compliance for additional information and links providing comprehensive guidance concerning the full range of NCAA regulations. Also, please feel free to call or e-mail any member of the Hokie Compliance Team if you have any questions.

### COMPLIANCE TEAM



**Tim Parker**Associate AD for
Compliance & Governance



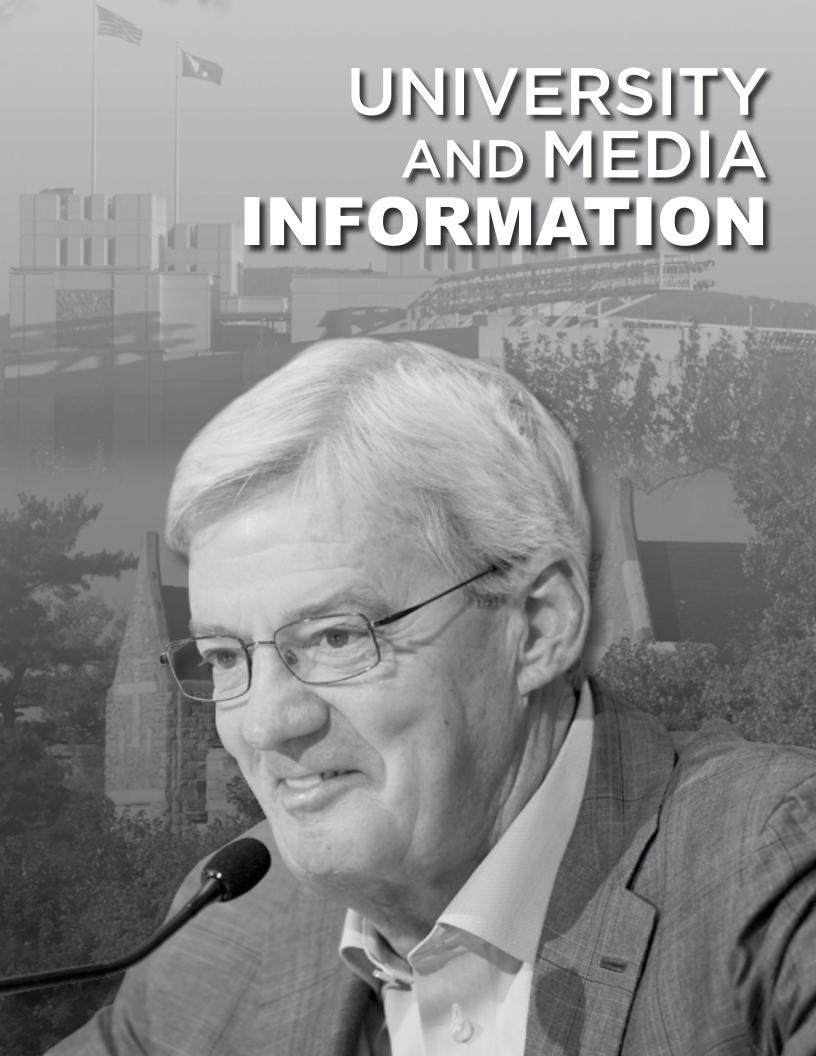
**Derek Gwinn** Assistant AD for Compliance



**Heather LaFon**Director of Compliance



**Bridget McSorley**Director of Compliance
& Athletics Title IX







# VIRGINIA TECH

Dedicated to its motto, *Ut Prosim* (That I May Serve), Virginia Tech takes a hands-on, engaging approach to education, preparing scholars to be leaders in their fields and communities. As the commonwealth's most comprehensive university and its leading research institution, Virginia Tech offers 215 undergraduate and graduate degree programs to more than 31,000 students and manages a research portfolio of more than \$450 million. The university fulfills its land-grant mission of transforming knowledge to practice through technological leadership and by fueling economic growth and job creation locally, regionally, and across Virginia.

### LEARNING

Virginia Tech's challenging academic standards and hands-on, minds-on teaching philosophy attract high-achieving students. More degree programs are available through the university's eight colleges (Agriculture and Life Sciences, Architecture and Urban Studies, Engineering, Liberal Arts and Human Sciences, Natural Resources and Environment, Pamplin College of Business, Science, and Virginia-Maryland Regional College of Veterinary Medicine) and Graduate School than at any other university in the commonwealth. Some 93 percent of all departments offer e-learning courses.

### **DISCOVERY**

The university's groundbreaking research transforms lives and communities. Virginia Tech

ranks in the top 50 research universities in the United States, and with more than 100 research centers and seven university-wide research institutes, the university also consistently ranks among the top institutions in industry-supported research. Tech's nationally and internationally recognized faculty and motivated students are involved in thousands of research projects in fields ranging from biotechnology to materials, from the environment and energy to food and human health, and from transportation to computing information. The university also boasts an award-winning park that is home to more than 140 companies.

### **ENGAGEMENT**

As part of Virginia Tech's outreach mission and in adherence to its motto, the university serves and engages the citizens of the commonwealth, the nation, and the world. The university is involved in a multitude of economic and community development projects. It manages more than \$92 million in funded economic development projects in 44 countries and encourages faculty members to develop global course content and study-abroad opportunities for students. Virginia Cooperative Extension, operated jointly by Virginia Tech and Virginia State University, has been helping people improve their economic, cultural, and social well-being for nearly a century.









### **INTERESTING FACTS & FIGURES**


- The university's annual budget for 2012-13 is more than \$1.2 billion.
- Virginia Tech has approximately 230,000 living alumni from every state and more than 100 countries.
- Virginia Tech's fully computerized library contains more than 2.3 million volumes, an array of specialized collections and numerous electronic databases.
- Virginia Tech is one of three public universities in the country that offers the combined advantages of a military-style leadership development program – here it is through the Virginia Tech Corps of Cadets – and a traditional academic and social life.
- U.S. News & World Report ranked Virginia Tech 28th nationally among public universities in its "America's Best Colleges 2013."
- U.S. News & World Report also ranked the College of Engineering's undergraduate program 16th in the nation and its graduate program 24th. The Pamplin College of Business undergrad program ranks 40th in the nation.
- A Wall Street Journal survey of 479 employers in 2010 ranked Virginia Tech 13th in the nation for preparing graduates to succeed on the job.
- Design Intelligence ranked Virginia Tech's undergraduate architecture program second in the nation for 2013. It also ranked the graduate landscape architecture program second in the U.S.
- Dining Services was ranked second in the nation for Best Campus Food in 2011 by the Princeton Review.
- The university's Department of Forest Resources and Environmental Conservation was ranked second in North America in recent study conducted by Auburn University.

The university continues to win various awards for sustainability, promoting commuting, saving energy, and for other environmental efforts.

### AT A GLANCE

- Main campus in Blacksburg, Virginia
- Comprised of eight colleges and the Graduate School
- Approximately 65 bachelor's degree programs
- Approximately 150 master's and doctoral degree programs
- Total enrollment on and off campus is about 31,000
- Main campus includes more than 125 buildings, 2,600 acres, and an airport
- Ranks 41st in university research expenditures in the United States
- Adjacent Corporate Research Center
- The Virginia Tech Carilion School of Medicine graduates its first class in spring 2014
- The Virginia Tech Research Center Arlington opened in 2011





With a bold vision built on demanding quality throughout the academic enterprise, Dr. Charles Steger has led initiatives to cement Virginia Tech's position among the nation's premier research institutions. In May he announced his intention to step down from the presidency and will serve until his replacement arrives.

"These years have been the highlight of my career in higher education, and it has been my privilege to serve as president during a period in which we have strengthened our academic programs and expanded our research and outreach programs," Steger said.

Virginia Governor Bob McDonnell on Steger's retirement, "The Commonwealth will forever be indebted to Dr. Steger for his stalwart leadership and strategic vision in transforming the land grant institution into one of the leading research institutions in the nation."

U.S. Senator Mark Warner says, "During his tenure, President Steger directed significant growth in the national stature, program quality, enrollment and endowment of Virginia Tech. He also has molded Tech into a research and development powerhouse that routinely attracts talented graduate and undergraduate students from across the country and around the world."

Steger has spent virtually his entire career at Virginia Tech, leading it from one superlative to another. Since becoming president in 2000, the university has increased its research portfolio by more than 300 percent, grown enrollment from 27,869 to 31,087, increased graduate enrollment by 12 percent, raised more than \$1 billion in private funding, added more than 2.5 million square feet of buildings, formed a school of biomedical engineering, created a school of medicine and joined the Atlantic Coast Conference.

Early in his tenure, Steger charted a course to bolster the research enterprise and compete among the nation's elite universities. He oversaw creation of broad-based research institutes capable of garnering large-scale, multi-disciplinary sponsored research grants. He made significant investments in selected life science programs. University sponsored research moved from \$192 million in 2000 to more than \$450 million today.

Virginia Tech is the only Virginia university to rank in the top 50 out of 679 universities in the nation in sponsored research.

Over the course of his presidency, Virginia Tech has increasingly become a first-choice school in the mid-Atlantic region for highly achieving students. The grade point average of incoming freshmen moved from 3.54 to 3.92 and SAT average changed from 1,173 to 1,212 during his time at the helm.

Steger partnered with Carilion Clinic to create the innovative Virginia Tech Carilion School of Medicine and Research Institute forming the fifth medical school in Virginia. The VTC Research Institute is fully operational in a new 152,000-square-foot building in Roanoke. VTCRI is now the hub for the world-wide interactive functional brain imaging network.

Other highlights of his presidency include the Principles of Community (2005) and the Virginia Tech Climate Action Commitment (2009).

In the minds of many, Steger will best be remembered for making the impossible a reality. He will be forever credited with negotiating Virginia Tech's entrance into the Atlantic Coast Conference in 2004 – a 50-year dream-come-true for Hokie fans. He recently completed a term as chair of the Presidential Oversight Committee of the Bowl Championship Series and continues to represent the Atlantic Coast Conference on the committee.

The Virginia Tech campus has been a construction zone for the better part of Steger's presidency. Under Steger, the university built 40 major buildings, exceeding all growth from 1872 to 1960.

One of the most exciting new initiatives to become reality was the completion of the new 144,000-square-foot Virginia Tech Research Center-Arlington in 2011 to enhance the university's presence in the National Capital Region and ability to compete for major research grants and contracts.

Another initiative on the horizon is the new Center for the Arts that will open in the fall of 2013. This 130,000-square-foot facility will feature a 1,300-seat performance hall, visual art galleries, and innovative creative technology lab spaces. At the intersection of North Main

Street and Alumni Mall, its location symbolizes the university's commitment to the arts and its importance to the university and the broader community.

Concurrent with the expanding research agenda, the university has expanded its outreach efforts like never before. Taking the land-grant university mission in a new direction, Steger led an effort to create Southside Virginia's Institute for Advanced Learning and Research in Danville.

With his leadership, the university has reaffirmed its core mission of undergraduate education. The university is dedicated to fostering a research-intensive environment that offers students an opportunity to learn the scientific process while enhancing their critical-thinking skills. Recognizing that graduates will be entering a global economy, Virginia Tech initiated a comprehensive International Strategic Plan and has doubled the number of students participating in international education opportunities.

During his presidency, five international centers have been established around the globe, and another is being developed in India. While dean of CAUS, Steger was the driving force behind the establishment of Virginia Tech's Center for European Studies and Architecture in Switzerland, which has hosted hundreds of study abroad students from departments across the university.


Credited with calm leadership during a very difficult period, President Steger led the university through an extended recovery period in the aftermath of the April 2007 tragedy.

In 2009, President Steger received the Chief Executive Leadership Award from the Council for the Advancement and Support of Education (CASE) District III for outstanding leadership and service in support of education. In 2010, Steger was selected as a recipient of the Michael P. Malone International Leadership Award, sponsored by the Association of Public and Land-grant Universities.

Steger is a Fellow in the American Institute of Architects (AIA) and holds the William C. Noland Award and the Distinguished Achievement Award from the Virginia Society AIA. He is a member of the National Council on Competitiveness, the Association of Governing Boards, the Economic Club of Washington, D.C., the National Institute of Building Sciences (NIBS), the Senior Advisory Group of the Northern Virginia Technology Council Board of Directors, and the Board of the Innovative Technology Authority that oversees Virginia's Center for Innovative Technology. He is Chairman of the Virginia Council of Presidents and chair of the Virginia Space Grant Consortium.

Steger received his Bachelor of Architecture degree, Master of Architecture degree, and Ph.D., in Environmental Science and Engineering from Virginia Tech. He returned to Virginia Tech and when he became Dean of the College of Architecture and Urban Studies in 1981 at the age of 33, he was the youngest architecture dean in the nation. After 12 years in that role, he was appointed Vice President for Development and University Relations (1993-2000) before being named President in 2000.

MEDIA



James C. Weaver, whose innovative ideas and work as a reformer have made him one of college athletics' most popular administrators, is the director of athletics at Virginia Tech.

Weaver, 68, was appointed on Sept. 24, 1997, and has been a tireless leader on behalf of Tech athletics. His efforts were recognized in 2009 when he accepted the prestigious John L. Toner Award, which is presented annually by the National Football Foundation & College Hall of Fame. The award is given to a director of athletics who has demonstrated superior administrative abilities and shown outstanding dedication to college athletics and particularly college football.

In his 16 years on the job at Tech, Weaver has taken steps to place increased emphasis on projects benefiting student-athletes. Under his leadership, the athletics department entered into a comprehensive agreement with NIKE beginning in 2007-08 that provides uniforms, clothing and equipment for all Virginia Tech varsity teams over an eight-year period. He created a comprehensive awards program for letterwinners and has initiated and funded an annual awards banquet. The Monogram Club was revitalized in 1998 and provides several benefits to former Hokie athletes, trainers and managers.

A top personal priority for Weaver is the continuing improvement of Tech's facilities. Progress is evident in a number of new facilities now in use or currently under construction.

A new football locker room and lounge has been constructed adjacent to Jamerson Athletic Center. The three-story building was completed in 2010 and features a spacious locker room for players and coaches, as well as a lounge on the second floor and a wrestling facility on the third floor. The vacated space in Jamerson has been renovated to provide expanded weight training, sports medicine and locker room facilities for Olympic sport teams.

Also, a new L.E.D. video display screen was constructed in the north end zone of Lane Stadium this past summer, offering a larger screen and expanded advertising opportunities. Weaver negotiated an extension with Tech's multimedia rights contract holder, IMG College, to pay for the new video display and also new video display screens for Cassell Coliseum. The agreement extends the current contract into the year 2027 and provides enhanced revenue for the athletics department.

Plans for a new indoor football practice facility have been approved. This project calls for a regulation-sized artificial turf surface in a field house tall enough to allow for punting and kicking, and it will be conveniently located near the outdoor football practice field. This field house will allow the indoor track to stay up year-round

in Rector Field House.

Other facility projects that have taken place during Weaver's tenure include the remodeling of Lane Stadium's west side, which was completed in time for Tech's 2006 home opener. It involved the construction of additional new luxury suites, a new President's area, four private club seating areas, a ticket office, athletic fund offices, a memorabilia area and a new student academic services area.

Also, Tech's basketball staffs and teams moved into their new practice facility in 2009. The \$20 million building boasts two practice gyms, a 3,000 square-foot basketball weight room, coaches' offices, film rooms and locker rooms.

Weaver presided over Tech's move into the Atlantic Coast Conference in 2004-05, when Virginia Tech and Miami were officially introduced as the 10th and 11th members of the ACC, effective July 1, 2004.

Weaver came to Tech from Western Michigan University where he was director of athletics from January 1996 until he came to Blacksburg. While at Western Michigan, he announced creation of a \$7 million football center, stabilized fluctuating revenues and installed a CHAMPS Life Skills program.

Prior to that, he was AD for three and a half years at UNLV, where he reconstructed a troubled athletic department. He drew rave reviews at UNLV for his fundraising expertise. He generated nearly \$15 million in his time there and built a new athletic complex.

Prior to landing the athletic director's job at UNLV, Weaver spent nine years at the University of Florida. He was a strong force at Florida in the field of compliance and concluded his time there as associate athletics director.

Weaver says that various schools' interest in him as a reformer through the years can be traced to Penn State. It was with the Nittany Lions' football team that Weaver first made a name for himself in athletics. He was a center and linebacker on Penn State teams coached by the legendary Rip Engle and Joe Paterno. A native of Harrisburg, Pa., Weaver was recruited to Penn State by Engle.

Weaver graduated from Penn State in 1967 with a bachelor's in psychology and rehabilitation education. He received a master's in college counselor education, also from Penn State, in 1968.

Weaver started a coaching career as an assistant at Penn State for six seasons. During that time, the Lions played in five bowl games – the Cotton, Gator, Sugar and Orange (twice).

He later was the offensive coordinator at Iowa State and head coach for one season at Villanova in 1974. He also spent five years as an assistant professor at Clarion State and three years as director of franchise sales at Athletic Attic.

Weaver and his wife Traci have four sons – Josh, Paul, Cole and Craig.



Jim Weaver poses with his family at the June wedding of son Cole Tessar to the former Jillian Rubbicco. Also pictured (I-r) are sons Paul and Craig, wife Traci and son Josh.

# DEPARTMENT

# VIRGINIA TECH ATHLETICS

- Jamerson Athletics Center
- Cassell Coliseum
- Merryman Center
- West Side Lane Stadium
- Hahn Hurst Basketball Practice Center
- Blacksburg, VA 24061
- All phone numbers are area code 540



### **ADMINISTRATION**

ADMINISTRATION	
Jim Weaver Director of Athletics	231-3977
Sharon McCloskey Senior Associate Director of Athletics/Senior Woman Administrator	231-8137
Tim East Associate Director of Athletics for External Affairs	231-6600
Tom Gabbard Associate Director of Athletics for Internal Affairs	231-1828
Chris Helms Associate Director of Athletics for Olympic Sports	231-3869
Jon Jaudon Associate Director of Athletics for Administration	231-1830
John Ballein Associate Athletics Director for Football Operations	231-9988
Tim Parker	231-2937
Mike Gentry Associate Director of Athletics for Athletic Performance	
Reyna Gilbert-Lowry Assistant Director of Athletics for Student Life	231-3956
Mike Goforth Associate Director of Athletics for Sports Medicine	231-7742
Derek Gwinn Assistant Athletics Director for Compliance	231-2696
Lisa Rudd Associate Director of Athletics for Financial Affairs	
Dave Smith Assistant Athletics Director for Communications	231-6726
Sandy Smith Assistant Athletics Director for Ticketing Services	231-6731
Jeremy Wells Assistant Athletics Director for Marketing & Promotions	231-2515
Pam Linkous Director of Human Resources and Diversity Management	
ADMINISTRATIVE SUPPORT	
Maryanne Baffi Administrative Assistant, Olympic Sports (Baseball, Softball, Women's Soccer)	
Jean Ann Bailey Administrative Assistant, Marketing and Promotions	231-2371
Vickie Graham Receptionist	
Lisa Maddox Administrative Assistant, Olympic Sports (M/W Tennis, M/W Swimming & Diving)	231-9415
Penny Martin Administrative Assistant to SWA and External Affairs	231-8137
Theresa Repass Sports Medicine Clerk	
Alison Whittaker Administrative Assistant, Olympic Sports (Lacrosse, Volleyball, Wrestling)	231-3719
Kellie Shaver Administrative Assistant, Olympic Sports (Men's Soccer, M/W Track & Cross Country)	231-5037
Carmela Smith Administrative Assistant to the Athletics Director	231-3977
Shelby Smith Internal Affairs (Golf)	231-6265
Sandy Weber Office Manager, Sports Medicine/Athletic Performance	231-7741
Joyce Wynn Administrative Assistant, Administration	
ATHLETIC FUND.	231-6618
Lu Merritt Senior Director of Development for Intercollegiate Athletics	
Diana Adkins Alumni Program Coordinator	231-8481
Angelique Baldwin Fiscal Technician	
Brandy Barrow Fiscal Technician	231-0484
Terry Bolt Director of Development for Special Gifts and the Athletic Annual Fund	231-3994
Jane Broadwater Executive Secretary	
Scott Davis Associate Director of Development for Intercollegiate Athletics	231-1936
David Everett Director of Major Gifts for Intercollegiate Athletics	231-8480
Ben Hill	231-3082
Dana Partin Fiscal Technician	231-5013
Brian Thornburg Associate Director of Development for Intercollegiate Athletics	231-8479
ATHLETIC PERFORMANCE	
Mike Gentry Associate Director of Athletics for Athletic Performance	
Gary Bennett, Ph.D Sport Psychologist	
Megan Evans Strength & Conditioning Coordinator for Olympic Sports	
Ryan Shuman Strength & Conditioning Coordinator for Olympic Sports	
Jennie Schafer Director of Sports Nutrition	
Jarrett Ferguson Director of Strength & Conditioning for Football	
David Jackson Director of Strength & Conditioning for Basketball Programs	
Terry Mitchell Director of Strength & Conditioning for Olympic Sports	
Keith Short Strength & Conditioning Coordinator for Football	231-8207
Brandon Dillard Coordinator for Basketball Programs	
ATHI ETICS COMMUNICATIONS	221,6726
ATHLETICS COMMUNICATIONS	Z31-0/2b
Anne Panella Publications Director	231-7684
Bill Dyer Associate Director	
April Goode Associate Director	231-8823
Bryan Johnston Associate Director	
Dave Knachel Photography Coordinator	
Marc Mullen	
Jimmy Robertson Editor, Inside Hokie Sports	
Damian Salas Director, Internet Services/Webmaster	
John Sours Graphic Designer/Web Designer	
Stacey Wells Graphic Designer/Web Designer	

# ATHLETICS MANAGEMENT STAFF



Sharon McCloskey Senior Associate A.D./SWA



**Tim East** Associate A.D., External Affairs



Tom Gabbard Associate A.D., Internal Affairs



Chris Helms Associate A.D., Olympic Sports



Jon Jaudon Associate A.D., Administration



John Ballein Associate A.D., Football Operations



Mike Gentry Associate A.D., Athletic Performance



Mike Goforth Associate A.D., Sports Medicine



Tim Parker Associate A.D., Compliance



Lisa Rudd Associate A.D., Financial Affairs



Reyna Gilbert-Lowry Assistant A.D., Student Life



**Derek Gwinn** Assistant A.D., Compliance



Dave Smith Assistant A.D., Athletics Comm.



Sandy Smith Assistant A.D., Ticketing Services



Jeremy Wells Assistant A.D., Marketing & Promotions



Jermaine Holmes Dir., Student-Athlete Academic Support



Pam Linkous Dir., Human Resources & NCAA Initiatives



Lu Merritt Dir., Development for Intercollegiate Athletics



Cara Walters Game Operations Manager



Russ Whitenack Director of the Monogram Club

BASEBALL	1
Mike Kunigonis Assistant Coach 231-309	R
Pat Mason Associate Head Coach 231-9970	6
Tut Museum 1	•
BASKETBALL (MEN'S)	5
James Johnson Head Coach	
Kurt Kanaskie Assistant Coach	
Andrew Moore Assistant Coach	
Ramon Williams Assistant Coach	_
To be named Director of Men's Basketball Operations . 231-441.	
Winston Curry Video Coordinator	
Sharon Spradlin Administrative Assistant 231-672	5
BASKETBALL (WOMEN'S)	Ω
Dennis Wolff	0
Tom Joyce Associate Head Coach	
To be named Assistant Coach	
Bett Shelby Assistant Coach	
Bill Old Dir. of Women's Basketball Operations . 231-7629	9
Lisa Strack Video Coordinator	
Dianne Santolla Administrative Assistant 231-499	8
BUSINESS OFFICE	
Lisa Rudd Associate A.D., Financial Affairs 231-655	
Michelle Collins Business Manager 231-6590	
Gary Steck Assistant Business Manager 231-219	
Duane French Financial Services Specialist 231-9200	
Darla Chudzik Administrative Services Manager 231-7110	
Stuart Cochran Travel Coordinator 231-635	1
CENTERPLATE CONCESSIONS	
Doug Dodson	۵
Doug Dougon	J
COMPLIANCE	
Tim Parker Associate A.D. for	
Compliance & Governance 231-293	7
Development A.D. for Compliance 221 200	

Derek Gwinn . . . . . . . . Assistant A.D. for Compliance . . . . . 231-2696

Heather LaFon Director of Compliance
EQUIPMENT
Lester Karlin Director of Equipment Services
Eric Cross Assistant Equipment Manager 231-6203
Shawn Fizer Assistant Equipment Manager 231-4696
Reuben Moguel Assistant Equipment Manager 231-0995
FACILITIES, GAME OPERATIONS AND GROUNDS
Eric Bremner Landscape/Horticulture Manager 231-2840
Jerry Cheynet Game Operations Coordinator 231-6067
Greig Denny Director, Burrows-Burleson Tennis Center/
Field House
Jessica Hartman Assistant Manager, Burrows-Burleson
Tennis Center
Tyler Brewer Fields Coordinator (Baseball) 231-6067
Andy McReynolds Fields Coordinator 231-6067
Pete Pool Facilities Coordinator (Stadium) 231-6067
Emerson Pulliam Fields Coordinator
Kent Sheets Facilities Manager 231-2199
James Torgersen Facilities Manager 231-7584
Ronnie Turpin
Casey Underwood Director of Outside Facilities 231-6067
Don Vaughn
Cara Walters Game Operations Manager 231-9963
FOOTBALL
Frank Beamer Head Coach 231-4132
Coaching Staff
Shane Beamer, Cornell Brown, Bud Foster, Torrian Gray, Scot Loeffler,
Jeff Grimes, Aaron Moorehead, Bryan Stinespring, Charley Wiles
John Ballein Associate A.D. for Football Operations . 231-9988
Bruce Garnes Deputy Director of Football Operations . 231-9991

Kristie Verniel. . . . . . . . Administrative Assistant . . . . . . . . 231-9991

# DEPARTMENT **DIRECTORY**

DEFARIMENT DIRECTORI	
GOLF (MEN'S)	Freddy Purnell Athletic Trainer 231-2284
Jay Hardwick Head Coach 231-6435	Greg Beato, D.O
Brian Sharp Associate Head Coach 231-6435	Gunnar Brolinson, D.O Physician 231-5983
·	Mark Rogers, D.O., M.A Physician
HOUSEKEEPING	Greg Tilley, D.CChiropractor 951-1183
Connie Amos Cassell/Jamerson/Merryman 231-2199	
Kelly Cahill Stadium 231-6067	STUDENT SERVICES
Kathy Carter Cassell/Jamerson/Merryman 231-2199	Reyna Gilbert-Lowry Assistant A.D. for Student Life 231-3956
Tree Dove Supervisor	Danny White Director of Student-Athlete Affairs 231-1252
(Cassell/Jamerson/Merryman) 231-2199	
Sandra Duncan Stadium 231-6067	STUDENT-ATHLETE ACADEMIC SUPPORT SERVICES
Paul Farrier Cassell/Jamerson/Merryman 231-6067	Jermaine Holmes Director of Student Athlete
Chester Handy Cassell/Jamerson/Merryman 231-2199	Academic Support Services 231-6165
Clara Kinzie Stadium 231-6067	Katie Ammons Cross Associate Director 231-2245
Eddie Mataj Stadium 231-6067	Sarah Armstrong Associate Director 231-9094
Delores Rose Cassell/Jamerson/Merryman 231-2199	Greg Beatty Assistant Director 231-1415
Pandoria Ross Cassell/Jamerson/Merryman 231-2199	Mike Swanhart Assistant Director 231-0481
Susan Slade Cassell/Jamerson/Merryman 231-2199	Antone Belt Assistant Director 231-2243
	Cory Byrd Assistant Director 231-1931
INFORMATION SYSTEMS	Terrie Repass Administrative Assistant 231-6165
Tommy Regan Director of Information Systems 231-7539	Beth Noteware Learning Specialist 231-0476
Chris Mayer Computer Technician 231-9361	Emily Clinkhammer Learning Specialist 231-1934
	Vacant
IMG COLLEGE	
Brandon Forbis General Manager	SWIMMING & DIVING (MEN'S & WOMEN'S)
Kyle Winchester Associate General Manager	Ned Skinner Director of Men's and Women's
Jon Zeitz Senior Account Executive	Swimming and Diving Program 231-5086
Eric Yopp Senior Account Executive	Ron Piemonte Head Men's and Women's Diving Coach . 231-3301
Win Joyner Account Executive	Sarah Stockwell Assistant Coach 231-4768
Chris Saccoccia Partner Services Coordinator	Reed Robelot Assistant Coach
Bill Roth Director of Broadcast Operations	Aaron Bell Assistant Coach
Andrew Allegretta Assistant Director of Broadcasting	
Mike Burnop Broadcast Commentator/	TENNIS (MEN'S)
New River Office Supply 552-6611	Jim Thompson Head Coach 231-4589
LACROCCE (WOMENIC)	Stephen Huss Assistant Coach 231-4845
LACROSSE (WOMEN'S)	
Megan Burker	TENNIS (WOMEN'S)
To be named Assistant Coach	Terry Ann Zawacki-Woods Head Coach 231-9971
10 De Hailleu Assistant Coden	Martin Sayer Assistant Coach 231-6504
MARKETING & PROMOTIONS	
Jeremy Wells Assistant A.D. for Marketing	TICKET OFFICE
& Promotions	Sandy Smith Assistant A.D. for Ticketing Services
Jimmy Skiles Director of Marketing & Promotions 231-3236	Stephen Medley Associate Ticket Manager
Grant Duncan Assistant Director	Nancy Rodriguez Assistant Ticket Manager
To be named	Corey Pelot
To be findined	To be named Assistant Ticket Manager
MONOGRAM CLUB	Monna Booth Ticket Office Assistant
Russ Whitenack Director	Bev Thomas Ticket Office Assistant
Nass Willeman	TO A CIV A FIFT D. A NID COOKS COUNTDY (MENIC A MAMERICA
SOCCER (MEN'S)	TRACK & FIELD AND CROSS COUNTRY (MEN'S & WOMEN'S)
Mike Brizendine Head Coach	Dave Cianelli Director of Track & Field
Patrick McSorley Assistant Coach	and Cross Country
Jeff Kinney Assistant Coach	Greg Jack Associate Head Coach,
Jen Kinney	Men's Track & Field
SOCCER (WOMEN'S)	Charles Foster Assistant Coach, Track & Field 231-9977
Chugger Adair	Ben Thomas Cross Country and Distance Coach 231-9978  To be pared
Erin Lycan	To be named Technical Director 231-6929
Andrew Kopp Assistant Coach 231-6660	VIDEOCDARIIV
Andrew Ropp	VIDEOGRAPHY
SOFTBALL	Kevin Hicks Director of Broadcasting
Scot Thomas Head Coach 231-2720	and Visual Media
Al Brauns	Tom Booth Director of Video 231-9990
Barbara Sherwood Assistant Coach	Jed Castro
24. 24. 4 Sher wood	Brian Walls Producer
SDIDIT (CHEED DANCE HOVIEDIDD MASCOT)	Megan Caligiuri
SPIRIT (CHEER, DANCE, HOKIEBIRD MASCOT) To be named	To be named Web Content Editor 231-9990
Grant Duncan	VOLLEVEALL (WOMENUS)
Grant Duncan	VOLLEYBALL (WOMEN'S)
SPORTS MEDICINE/ATHLETIC TRAINING	Chris Riley
Mike Goforth Associate A.D. for Sports Medicine 231-7742	Shelbylynn Adair Associate Head Coach
Katie Baer Associate A.D. for Sports Medicine 231-7742	Jen Malcom Assistant Coach
Sean Collins Athletic Trainer	
Keith Doolan Athletic Trainer	WRESTLING
Dave Dietter Athletic Trainer	Kevin Dresser
Dave Dietter Athletic Italiier	Tony Robie Associate Head Coach 231-3185
limmy Lawrence Athletic Trainer 324 5000	
Jimmy Lawrence       Athletic Trainer       231-5690         Amy Kunogonis       Athletic Trainer       231-9691	David Hoffman Assistant Head Coach 231-1119

# VIRGINIA TECH **ATHLETIC FUND**

### HOKIE CLUB WORKS TO KEEP TECH'S MOMENTUM BUILDING

The Virginia Tech Athletic Fund has been supporting Tech Athletics since 1949 and 2012 was another successful year. The Hokie Club staff would like to thank all of the members who gave generously in support of athletic scholarships, new and renovated facilities and programmatic needs. We want to welcome the new members who have joined the Hokie Club in 2012 as they will help meet the rising cost of tuition, room and board for our student athletes.

"Our membership takes pride in Virginia Tech's competitive posture in the Atlantic Coast Conference and on a national level. They express this pride with their financial support, purchase of season tickets and attendance at games both at home and on the road," said Lu Merritt, Senior Director of Development for Intercollegiate Athletics.

Donors make gifts in outright forms such as cash and real estate, or through planned or

deferred gifts such as a will or retirement plan. Visit the website at www.hokieclub.com.

The Athletic Fund is proud of its staff and its volunteers who help ensure that the 65 Hokie Clubs throughout the region continue their active efforts to support and promote athletics at Virginia Tech.

Glenn Reynolds of Blacksburg, Va., is the current president of the Athletic Fund and Jim Pearman of Salem, Va., is the vice president.



Visit the Hokie Club site for more information:

### www.hokieclub.com

Phone: (540) 231-6618 Fax: (540) 231-3260

The Hokie Club staff
(front row, I-r):
Dana Partin,
Diana Adkins,
Nancy Gabbard,
Angelique Baldwin,
Jane Broadwater
and Brandy Barrow;
(back row, I-r) Lu Merritt,
Ben Hill, Scott Davis,
David Everett,
Brian Thornburg
and Terry Bolt.

# THE MONOGRAM CLUB

### STAYING CONNECTED WITH FORMER TEAMMATES AND COACHES

Virginia Tech's student-athletes hold a special place at the university, even after their playing days are over. That is why the Tech Athletics Department created the Virginia Tech Monogram Club, an organization that caters to former athletes, cheerleaders, dance team members, student, video staff, trainers and managers.

Current Athletics Director Jim Weaver resurrected the Monogram Club in 1998 and has added several incentives for former athletes. After being hired in 2001, former track and field coach Russ Whitenack has guided the Club to new prominence. Under his leadership, the Club has served as host for tailgates after most home football games and prior to bowl games. During the weekend of the Spring Game, the Monogram Club holds a golf tournament and several socials for members and their families. Whitenack also organizes many team and sport reunions as part of his role.

Club members receive several other benefits. Each member receives a complimentary subscription to Inside Hokie Sports. Additionally,



the Monogram Club receives an allotment of 100 tickets for each home football game that it can sell on a first-come, first-serve basis. For many games, Club members are the only people who can buy individual game tickets.

The Monogram Club maintains a website for its members – www.vtmonogram.com. The site offers several new features such as the ability to search for the addresses of former teammates and get information about upcoming events and reunions. You can also use the link from Hokiesports.com

In hopes of helping former athletes reconnect with their teammates, all registered with the

Monogram Club get invitations to Virginia Tech athletics reunions and all social events.

These added perks have naturally translated into larger membership numbers for the Club. However, Whitenack wants to see those numbers continue to grow, particu-



Russ Whitenack

larly among recent graduates. A one-year membership costs \$40. A five-year membership costs \$160, and a lifetime membership costs \$800. Recent graduates are given a three-year complimentary membership if they register on line.

If you are a former Hokie athlete, trainer or manager, contact Russ Whitenack to join the Monogram Club at 540-231-9156 or rwhitena@ vt.edu. It is one of the best values in Tech athletics, and it is the department's way of continuing to say thank you for your service to the university.

# VIRGINIA TECH IMG SPORTS MARKETING

IMG College, a national leader in the collegiate sports marketing industry, is in its 18th year as the exclusive worldwide multimedia and advertising rights holder for Virginia Tech Athletics through its 2010 acquisition of ISP Sports.

In this partnership with the athletics program, Virginia Tech IMG Sports Marketing develops, produces and sells an extensive range of sports marketing opportunities for Tech. Radio play-byplay and call-in shows, television coaches shows and other related programming, Lane Stadium and Cassell Coliseum venue signage, video board and promotions, along with print and Internet advertising are available.

During its very successful partnership with Virginia Tech, IMG College has developed the Virginia Tech IMG Sports Network into the largest collegiate sports radio network in Virginia. Broadcast coverage includes the

commonwealth of Virginia, as well as portions of Maryland, North Carolina, Tennessee, Kentucky, Washington, D.C., and West Virginia.

The network's television coverage of Tech athletics is centered around Virginia Tech Sports Today, a Sunday morning magazine show aired on a network of affiliates throughout the region, including WDBJ7 in Roanoke, Comcast SportsNet in the mid-Atlantic region, and FoxSports South in the Southeast. The 30-minute show features an action-packed, magazine-style format. With its superior production, animation and videography, it has the look and feel of a national sports telecast. Virginia Tech Sports Today airs from mid-August until mid-March.

IMG College also offers Hokie Playback, a weekly re-broadcast of Virginia Tech football games.

Other advertising and marketing opportunities managed by Virginia Tech IMG Sports Marketing include the state-of-the-art videoscreens ("HokieVision") in both Lane Stadium and Cassell Coliseum, venue signage, ribbon board LED advertising and promotion, pre-game hospitality events and a wide array of print and digital opportunities across all sports.

The company provides a wide variety of sponsorship opportunities for Tech supporters at every level, through not only football and basketball but every other Virginia Tech varsity sport as well.

So, whether your interest is in radio or television media, print, promotions, signage, video board, event impact or digital ... Virginia Tech IMG Sports Marketing is your corporate connection to Virginia Tech athletics.

### VIRGINIA TECH SPORTS TODAY

Virginia Tech Sports Today can be seen every Sunday on a network of television stations throughout the mid-Atlantic region and Southeastern U.S.

WDBJ-TV Roanoke, Va. Ch. 7 11 a.m. WDBJ-TV Roanoke, Va. MY 19 10 a.m. WAVY-TV Norfolk, Va. Ch. 10 Noon WRIC-TV Richmond, Va. Ch. 8 Noon WVVA-TV Bluefield, Va. Ch. 6 Noon WCYB-TV Bristol, Va. Ch. 5 9:30 a.m. WHSV-TV Harrisonburg, Va. Ch. 3 Noon FoxSports South 9:30 a.m. CSN Washington 1 p.m.

# HOKIE

See the game again! With Hokie Playback, Tech fans can see the re-broadcast of Virginia Tech home games. Affiliates and times subject to change; check www.hokiesports.com for latest listings.

Sunday: CSN Washington, 1 p.m., Sunday: WDBJ-7, Roanoke, 11:35 p.m. Tuesday: My19, Roanoke, 11 p.m. Wednesday: CSN-Washington, Noon Wednesday: My19, Roanoke, 11 p.m. Friday: My19, Roanoke, 11 p.m.

### VIRGINIA TECH IMG SPORTS MARKETING STAFF



• Brandon Forbis is in his seventh year with IMG, serving as general manager for the company's Virginia Tech property. Prior to joining the Virginia Tech-IMG staff in February, Forbis served as general manager for IMG at the University of Richmond and the Air Force Academy, as well as associate general manager at the University of Georgia. His duties include sponsorship sales and development, daily property management and serving as the primary liaison with Tech Athletics Department administration. Forbis is a graduate of East Carolina University and holds a master's in sports management from the University of Georgia.



• Kyle Winchester joined the staff at Virginia Tech as an account executive in 2006 after working on the ISP Sports Clemson team. Winchester was named associate general manager for Virginia Tech in 2012, and assists in all aspects of sales, sponsorship fulfillment and management of the property. He graduated with a B.S., in communication studies and political science from University of North Carolina at Chapel Hill.



• Jon Zeitz joined the Virginia Tech IMG Sports Network in April of 2011 as a senior account executive. Prior to joining the Virginia Tech team, Zeitz was the general manager of marketing partnerships for Indiana University Purdue University Fort Wayne for three years, and director of sales for the Class-AA Tennessee Smokies minor league baseball team prior to that. Zeitz is a proud Virginia Tech graduate with a degree in sports management.



• Eric Yopp joined Virginia Tech IMG Sports Marketing in April of 2013, as senior account executive. Yopp brings over 13 years of sales, marketing, and management experience to the Virginia Tech IMG team. Prior to joining IMG, he spent the majority of his career with U.S. Cellular in a variety of sales and marketing roles, most recently as a marketing manager overseeing all of U.S. Cellular's corporate sponsorships in the region. Yopp is a native of Christiansburg, Va., and a graduate of Radford University.



 Win Joyner joined Virginia Tech IMG Sports Marketing in November of 2012, serving previously on IMG's Ticket Solutions team at the University of Tennessee. Joyner is a native of Ahoskie, N.C., and a graduate of Wake Forest University.



 Chris Saccoccia joined Virginia Tech IMG Sports Marketing in November of 2012, after working as an intern for the previous year. Saccoccia is 2012 Virginia Tech graduate and served as the HokieBird during his time as an undergraduate student.

# VIRGINIA TECH IMG SPORTS NETWORK

# 'FROM THE BLUE WATERS OF THE CHESAPEAKE BAY TO THE HILLS OF TENNESSEE, THE VIRGINIA TECH HOKIES ARE ON THE AIR!'

That familiar refrain – delivered by Bill Roth, the Voice of Virginia Tech football – opens every Tech sports broadcast and reflects the network's goal of reaching Hokie fans everywhere. So, whether they're sailing off Virginia's eastern shore, hiking in the Blue Ridge Mountains, or sitting in their homes anywhere throughout the Commonwealth, Tech fans know they're always within range of a Tech network radio station.

With a massive network of radio and television stations throughout the region, the Virginia Tech IMG Sports Network serves as the main communications link between Tech's football program and the Hokies' avid legion of fans.

Roth — who has been named Virginia's Sportscaster of the Year 10 times by the National Sportswriters and Sportscasters Association — is in his 26th season as the Voice of Virginia Tech football and basketball. A native of Pittsburgh, Pa., Roth graduated from Syracuse University in 1987, earning a degree in broadcast journalism. He also won the distinguished Robert Costas Academic Scholarship in 1986. This past spring, Roth received a special honor when he became just the seventh broadcaster in state history to be inducted into the Virginia Sports Hall of Fame.

Roth's cries of "TOUCHDOWN TECH!" have become a favorite of Hokie fans of all ages, and his accurate and exciting descriptions of Tech football and basketball have made him one of the most popular figures on the Tech athletic scene.

"Bill Roth is very much a part of what we're all about here," head coach Frank Beamer said. "When you hear his voice, you immediately think Virginia Tech football."

Roth hosts weekly radio and television shows featuring Tech coach Frank Beamer and his column, The Kroger Roth Report, appears on hokiesports.com and in Tech's official monthly news magazine, Inside Hokie Sports.

Former Virginia Tech tight end Mike Burnop is serving his 31st season in the booth as the network analyst. Burnop, a star for the Hokies in the early 1970s, was inducted into Virginia Tech's Hall of Fame in 2000. He still holds the Virginia Tech record for receptions in a season by a tight end with 46. Burnop owns New River Office Supply, a business operating in Blacksburg, Pearisburg and Salem, Va.

In addition to his role as analyst, Burnop handles all post-game interviews from Tech's locker room. He has shown his versatility as a broadcaster by shining as the analyst on Tech's basketball broadcasts over the years.

Virginia Tech IMG Sports Network Television programming includes Virginia Tech Sports Today, a weekly 30-minute program that is seen every Sunday on a network of TV stations and cable networks throughout the mid-Atlantic and Southeast regions. The program features highlights of every Virginia Tech game, features and interviews with Tech players and coaches.

Hokie Playback is a weekly television rebroadcast of Virginia Tech football games shown each Sunday.







Mike Burnop

### VIRGINIA TECH IMG SPORTS NETWORK 2013 FOOTBALL RADIO AFFILIATES

Abingdon/Bristol/Johnston City	WFHG-FM	92.7
Blacksburg	WBRW-FM	105.3
Blackstone/Farmville/Petersburg	WBBC-FM	93.5
Bluefield, WV	WKOY-FM	100.9
Bristol	WFHG-AM	980
Charlottesville	WKAV-AM	1400
Clifton Forge/Covington	WJVR-FM	101.9
Clinchco	WDIC-AM	1430
Clintwood	WDIC-FM	92.1
Danville/Chatham/Gretna	WMNA-FM	106.3
Galax	WWWJ-AM	1360
Gate City	WGAT-AM	1050
Harrisonburg	WSIG-FM	96.9
Jacksonville, NC	WAVQ-AM	1400
Lebanon	WLRV-AM	1380
Luray	WRAA-AM	1330
Lynchburg	WLNI-FM	105.9
Marion	WOLD-FM	102.5
Marion	WZVA-FM	103.5
Martinsville	WMVA-AM	1450
Morningside, MD	WJFK-AM	1580
New Bern, NC	WWNB-AM	1490
New Bern, NC	WWNB-FM	103.9
Onley	WESR-FM	103.3
Onley	WESR-AM	1330
Norfolk/Hampton/ Va. Beach	WNIS-AM	790
Richmond	WRNL-AM	910
Richmond	WRVA-AM*	1140
Roanoke	WSNV-FM	93.5
Staunton/Waynesboro	WTON-AM	1240
Tazewell	WKOY-FM	100.9
Warsaw	WNNT-FM	107.5
Warsaw	WNNT-AM	690
Washington, DC	WJFK-FM	106.7
White Stone	WIGO-FM	104.9
Winchester	WINC-AM	1400
Wytheville, VA	WXBX-FM	95.3

Stations and markets subject to change.

Check www.hokiesports.com for latest listings.

\*Night games only

LISTEN ON LINE: All Virginia Tech IMG Sports Network radio broadcasts and television programs are available exclusively online via HokiesXtra, on hokiesports.com.

### LISTEN ON YOUR MOBILE DEVICE OR TABLET:

Virginia Tech IMG Sports Network radio broadcasts, including games, talk shows, press conferences, and daily interviews are available through the Hokies' mobile app, HokiesXtra. The app is free to download from the iPhone App Store, Android Market, or BlackBerry App World.

LISTEN ON SATELLITE RADIO: Virginia Tech football games can be heard each week on SiriusXM Satellite Radio. The exact channel is announced on a weekly basis.

### VIRGINIA TECH IMG SPORTS NETWORK STAFF



• Andrew Allegretta is in his third season as the assistant director of broadcasting for the Virginia Tech IMG Sports Network. He serves as the play-by-play broadcaster for Virginia Tech's women's basketball and baseball teams, anchors the coverage of Tech Olympic sports broadcasts on the Hokies' digital platforms, and contributes to Virginia Tech football and men's basketball radio broadcasts. He's also a contributor to Virginia Tech Sports Today, the network's weekly regional television program. A native of Yarmouth, Maine, Allegretta graduated from Syracuse University with a degree in broadcast journalism.



Adam Witten serves as the producer and host of Virginia Tech football broadcasts.
Witten provides pre-game, in-game, and post-game reports during the course of
each game broadcast. A native of Sarasota, Fla., Witten graduated magna cum
laude from Appalachian State University in Boone, N.C., in 2004 with a degree in
electronic media/broadcasting. Witten also spent five years with the Appalachian
Sports Network, serving a variety of roles on the radio airwaves including football
sideline reporter and tailgate show host, men's basketball courtside host and analyst,
women's basketball play-by-play announcer and host of the Mountaineers' football
and basketball call-in shows.

VIRGINIA TECH IMG SPORTS MARKETING 250 South Main St., Suite 224 Blacksburg, VA 24060 Phone: (540) 961-7604

E-mail: hokipoki@vt.edu

# VIRGINIA TECH ATHLETICS COMMUNICATIONS

460 Jamerson Athletic Center (0502) Blacksburg, VA 24061 Office Phone: (540) 231-6726; Office Fax: (540) 231-6984 Website: www.hokiesports.com













Bill Dyer

April Goode

Marc Mullen

Rachel Perreault Jimmy Robertson

Donna Smith

Dave Smith is beginning his 39th year with the Virginia Tech Athletics Department and his 21st full-time season with the Hokie football team. He has been involved with the football team each of his 38 years at Tech.

Smith works with head coach Frank Beamer and the rest of the Virginia Tech coaching staff, while overseeing the day-to-day working of the Athletics Communications Office. Smith also travels with the team to road games.

Smith is a 1970 graduate of Virginia Tech with a degree in English.

All interview requests for Beamer or any coach should be made through Smith by calling (540) 231-6726.



Bryan Johnston is in his 15th year with the Virginia Tech Athletics Department and his 14th with the Hokie football team.

His main duties with the football team include acting as a liaison between the media and the Virginia Tech football players

and setting up the weekly press conferences, laying out the game notes as well as traveling with the team to road games.

A native of Chesapeake, Va., Johnston is a 1999 graduate of the University of South Carolina with a degree in sport administration.

All interview requests for any player should be made through Johnston by calling (540) 231-3387 or by email at blj@vt.edu.



Dave Knachel is in his 18th year as a full-time employee at Virginia Tech, and has been photographing Hokie sports for 32 years, since he came to the university as a student in 1981.

Prior to joining the Tech staff in 1996, he worked for local newspapers. He has also

volunteered extensively in many capacities with Special Olympics Virginia.

Knachel is responsible for photographic coverage of all varsity sports at Tech as well as producing athletics department publications.

Media requests for digital images of Tech players, coaches and administrators should be made to Knachel preferably by email at dknachel@vt.edu or by calling 540-231-1838.

### **JUST** VIRGINIA TECH, **PLEASE**

While the full name of the school is Virginia Polytechnic Institute and State University, the school is commonly referred to as "Virginia Tech." Founded in 1872, as Virginia Agricultural and Mechanical College, the university changed its named to Virginia Polytechnic Institute in 1896. Fans of the athletics department, as well as media covering the Hokies, shortened the name to VPI, but it eventually became Virginia Tech. The "State University" was added in 1970 to bring the official title to what it is today.

Those covering Hokie athletics are asked to refer to the university as simply "Virginia Tech." Virginia Tech University, VPI and SU, VPI&SU, "Vah Tech," VT or VA Tech are not recognized names and should not be used.



Anne Panella



Damian Salas



John Sours



Stacey Wells

### **DIRECTORY**

### **Dave Smith (Football Contact)**

Assistant A.D. for Athletics Communications (540) 231-6726 vtsid@vt.edu

### **Bryan Johnston (Co-Football Contact)**

Associate Director (540) 231-3387 blj@vt.edu

### **Bill Dyer**

Associate Director (540) 231-8852 wdyer@vt.edu

### **April Goode**

Associate Director (540) 231-8823 a.goode@vt.edu

### Marc Mullen

Assistant Director (540) 231-1894 marcm@vt.edu

### **Rachel Perreault**

**Assistant Director** (540) 231-2228 rachelp5@vt.edu

### **Jimmy Robertson**

Editor, Inside Hokie Sports (540) 231-4134 jrob@vt.edu

### **Donna Smith**

Secretary (540) 231-6726 sidsec@vt.edu

### **PUBLICATIONS UNIT**

### **Anne Panella**

**Publications Director** (540) 231-7684 apanella@vt.edu

### **Dave Knachel**

Photography Coordinator (540) 231-1838 dknachel@vt.edu

### **Damian Salas**

Webmaster, hokiesports.com (540) 231-8816 dsalas@vt.edu

### **John Sours**

Graphic/Web Designer (540) 231-6329 isours@vt.edu

### **Stacey Wells**

Graphic/Web Designer (540) 231-6756 swells86@vt.edu

MEDIA

# MEDIA INFORMATION

### ATHLETICS COMMUNICATIONS

Football media services are coordinated by the Athletics Communications Office, headed by Assistant Athletics Director Dave Smith and Associate Director of Athletics Communications Bryan Johnston. Please direct interview requests for any of the coaches, as well as credential requests to Smith. All player interview requests should be made to Johnston. For photo requests, please contact photography coordinator Dave Knachel.

The Athletics Communications Office is located on the fourth floor of the Jamerson Athletic Center, which is connected to Cassell Coliseum and the Merryman Athletic Center. The office is next to the Bowman Room.

All media members coming to campus during the week need to stop by the Visitor and Undergraduate Admissions Center at 925 Prices Fork Road to obtain a parking pass.

Media will be responsible for paying any fines they incur while on campus.

### THE PRESS BOX

The press box at Lane Stadium/Worsham Field comprises seven levels. Newspaper, radio and television reporters work on the fifth level.

The media area of the press box is accessible via elevators Nos. 4 & 5, which are located on the west side, in the south tower.

Admission to the press box is by credential only. Smoking is not allowed in the stands or in any enclosed area of Lane Stadium, including the press box and rest rooms.

### PRESS CREDENTIALS

Virginia Tech issues media credentials under the priorities listed below. These priorities are designed to achieve efficient use of space available for working members of the media at Virginia Tech intercollegiate athletic events.

The Virginia Tech Athletics Communications Office uses an online credentialing system for individual game requests. Email Bryan Johnston at blj@vt.edu for information on how to apply. Requests the week of the game will be honored on a space-available basis and will be left at the Will Call window at Lane Stadium/Worsham Field if they cannot be mailed. Parking passes can not be left at will call.

Spouses, dates, children, equipment carriers and non-workers are restricted from the press box, sidelines and locker rooms. Any abuse of a working credential will result in the media agency losing credential privileges. Credentials will not be issued to any person under the age of 18.

In some instances, due to space limitations, meeting the identified criteria does not guarantee credentials.

Space for the working press, radio and television is allocated by the Virginia Tech Athletics Communications Office, which reserves the right to deny credentials to any outlet.

Virginia Tech does not allow radio stations to broadcast live shows or segments from the 5th level of the press box – before, during or after a game.

- 1. Originating radio and television personnel involved in a live television or radio broadcast of a Virginia Tech intercollegiate athletic competition.
- 2. Daily newspapers, wire services, and regional and national publications that regularly and substantially report on Virginia Tech intercollegiate athletics.
- 3. Non-originating radio and television personnel producing reports on a Virginia Tech intercollegiate athletic competition. Only local radio stations with a full-time sports director conducting a regular and substantial sports show reporting on Virginia Tech intercollegiate athletics receive consideration for credentials.
- 4. Officially recognized Virginia Tech student publications and daily student electronic media outlets that regularly and substantially report on Virginia Tech intercollegiate athletics.
- 5. Requests submitted by the opposing team's Sports Information Director.
- 6. Official websites of Atlantic Coast Conference schools, non-conference opponents, and the Atlantic Coast Conference office.
- 7. Non-daily newspapers or publications that regularly and substantially report on Virginia Tech intercollegiate athletics.
- 8. Pro scouts.
- 9. Online entities that meet the requirements set out in guideline 7, below.

### Guidelines

- 1. Season media credentials are issued to those organizations that report on Virginia Tech intercollegiate athletics on a regular and substantial basis, as outlined above.
- 2. With the exception of Hokie beat reporters reporting on the team on a daily basis and producing daily reports, all passes are approved and issued on a game-by-game basis.
- 3. All passes and credentials are non-transferable without prior approval from the Virginia Tech Athletic Communication Office. Passes used by any member of a credentialed outlet without specific editorial assignment or by non-working members of the organization are subject to revocation upon University request.
- 4. Due to limited space and to ensure compliance with NCAA guidelines, credentials for "freelance" writers or photographers will not be considered without a specific assignment received in writing by the assigning organization.
- 5. Virginia Tech and the NCAA issuance prohibit the credentials to representatives of an organization that regularly publishes gambling information, such as "tout sheets" or "tip sheets." Virginia Tech will not issue credentials to organizations whose primary function is to deliver news related to the recruitment of student-athletes, unless owned and operated under a national parent company.

- 6. No credentials will be issued to individuals under the age of 18. Admission to media facilities are for working media only.
- 7. Credentials may be issued: a) to online entities that are affiliated with a national media organization; or, b) to online entities that host a website that regularly and substantially reports on Virginia Tech intercollegiate athletics, and employs for that Virginia Tech-dedicated website at least two full-time, salaried employees who write a substantial majority of all material posted on the site. Neither independent bloggers, nor fan sites where anyone can submit articles for publication, will be credentialed. Online entities must register at least 20,000 legitimate unique users per month in each of the past 12 months, and must have been in existence for a minimum of three years, to be given consideration.

An online entity that meets the requirements of either 7.a) or 7.b) and which sponsors message boards (free or pay) or chat rooms may be credentialed only if the entity enforces its policies regarding abusive, discriminatory and inflammatory material.

- 8. University personnel may deny or revoke credentials without notice and an individual shall surrender his/her credential upon request for: noncompliance with the priorities or guidelines set out in this policy; noncompliance with health, safety, or security directives issued regarding University athletic events; violations of University, Department of Intercollegiate Athletics, NCAA, or ACC policies; and for conduct for which there are reasonable grounds to believe violate state or federal law, or constitute a breach of professional ethics, including inappropriate dress and/or intoxication. Any organization that wishes to contest a denial or revocation shall: a) request the Athletics Communications Office provide a written rationale for the denial or revocation; b) submit a written response to that rationale to the Associate Athletics Director for External Affairs. After reviewing the response, the Associate Athletics Director for External Affairs, in consultation with appropriate University officials, shall issue a decision to uphold or reverse the denial or revocation. The Associate Athletics Director's decision shall be final.
- 9. The Virginia Tech Athletics Communications Office reserves the right to change this policy at any time.

### **2013 PRESEASON DATES**

Sun., Aug. 4	Team reports
Mon., Aug. 5	First day of practice
Mon., Aug. 5 - Fri., A	Aug. 10 5-day acclimation period
Sat., Aug. 10	Media Day (Media only)
Sat., Aug. 10	First day in full pads
Mon., Aug. 26	First Beamer teleconference
Tues., Aug. 27	First weekly press conference
Wed., Aug. 28	First ACC teleconference
Sat., Aug. 31	Virginia Tech vs. Alabama (Atlanta)

### **REAL-TIME TRANSMISSION**

The "Real-time" transmission of digital images, audio and data, including live game play-by-play and statistics, of any home game or any Tech-sponsored media event is the exclusive property of Virginia Tech and/or its rights holder(s). "Real-time" is defined as "live continual coverage or description of an event."

Media members blogging or using Twitter from the press box are subject to all of Virginia Tech's real-time policies.

The Atlantic Coast Conference has adapted an Internet Real-Time Policy. Virginia Tech adheres to this policy.

### **MEDIA WILL CALL**

In most cases, credentials will be mailed. Credentials may be picked up through Friday of a game week from secretary Donna Smith in the Athletics Communications Office. Credentials not

mailed or picked up will be held at the public Will Call window located a few steps from elevator No. 5, outside the press entrance to Lane Stadium/ Worsham Field. Parking passes can not be left at will call.

### **PHOTO CREDENTIALS**

The NCAA has established a control policy to keep the field free from congestion. Only photographers on assignment and members of the television media are given photo credentials. Freelance or amateur photographers will not be issued credentials.

All photographers must work outside the 30-yard lines as prescribed by the NCAA. Photographers are not permitted in the bench area. On the front line of the sidelines, as well as in the south end zone, photographers are required to kneel. Those photographers shooting from behind the second line, as well as in the

north end zone, are allowed to stand.

For those who need to transmit photos electronically, a work room for photographers is available. This room is located in the June Oblinger Shott Media Center, on the ground level beneath the south end zone. A member of the Athletics Communications staff will be on the sidelines to lend assistance during the game.

### **RIGHTS RESTRICTION**

Virginia Tech is and shall be the sole owner of any and all copyrights, intellectual property rights and proprietary rights for images, sounds and data arising from or during Virginia Tech home athletics contests and Tech-sponsored media events.

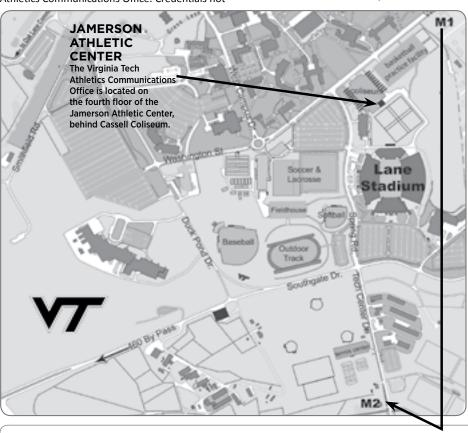
The use of photographs, video and/or audio for purposes other than traditional news coverage is forbidden. No redistribution is permitted.

### **ENG CREW RESTRICTIONS**

Electronic news gathering ("ENG") crews acknowledge and agree they shall abide by the following restrictions regarding the use of television footage of home football games of Atlantic Coast Conference ("ACC") schools. If the ACC football game is telecast by ABC or ESPN ("ABC/ESPN Games"), ENG crews (i) may not use television footage of the ABC/ESPN Game, except for excerpts consistent with ABC's or ESPN's, as applicable, news access guidelines, and (ii) may not authorize the use of any such television footage by any third parties. ENG crews acknowledge and agree that ABC and ESPN have the exclusive right to telecast live home football games of ACC schools between 3:30 p.m., and 11 p.m., east coast time (excluding telecasts of games commencing at noon east coast time that extend into overtime or whose start times are delayed by extraordinary circumstances, such as inclement weather).

### **PARKING**

Game day media parking is available on a limited basis in two media-designated areas. Requests for parking credentials should be requested when credentials are requested. If you plan to visit the Tech campus Monday through Friday, you must obtain a visitor parking permit.



### **GETTING TO CAMPUS**

The campus is located in Blacksburg, Va., about 40 miles southwest of Roanoke, Va. To reach the campus from Interstate 81, take Exit 118-B (Christiansburg) onto U.S. Route 460 West. Follow the 460 Blacksburg Bypass and turn right onto Rt. 314.

### BY AIR

Roanoke Regional Airport in Roanoke, Va., is served by major domestic airlines. Limousine services provide transportation between the airport and campus. Private planes may land at the Virginia Tech Airport, on campus.

# GAME DAY MEDIA PARKING (MEDIA PARKING PASS REQUIRED)

Media parking will be assigned in one of these two locations (M1 or M2).

### VISITOR PARKING PERMITS (NON-GAME DAYS)

Visitor parking permits are available at the Visitor Center on 965 Prices Fork Road, Monday-Friday 7:30 a.m.-6 p.m., Saturday 8:30 a.m. -2:30 p.m., and Sunday 1 p.m. -5 p.m. Visitor permits must be signed and dated by an authorized official and displayed 7 a.m. - 5 p.m., Monday through Friday, unless otherwise noted by a sign.

Dave Smith: vtsid@vt.edu		ICAL HOKIE GAME WEEK SCHEDULE			Bryan Johnston: blj@vt.edu	
SUNDAY	MONDAY	TUESDAY	WEDNESDAY	THURSDAY	FRIDAY	SATURDAY
Treatment and Weights No Interviews	Beamer on VT Teleconference 11:40 a.m.	Press Luncheon 12-1:30 p.m. Shott Media Center	Beamer on ACC Teleconference TBA (morning)	Closed Practice No Interviews	Team Travel or Walk-through No Player Interviews	Game Day  Post Game Coach Beamer
	Closed Practice Players and coaches available in person after practice for 20 mins; Phones before	Semi-Open Practice Players and coaches available after practice for 20 mins; Phones before	Closed Practice No Interviews		Coach Beamer available for group interview	and top requested players available.

### **TELEPHONES**

Newspeople desiring their own telephone or ethernet lines should submit requests to Virginia Tech CNS at (540) 231-4350. If you request your own phone, please notify the Athletics Communications Office so we can give the phone company the proper location. The same applies for photographers wishing to activate a phone or ethernet line in the south end zone work room, where two pool phones and one pool ethernet line are provided. Please make all requests well in advance of the game.

### **WIRELESS INTERNET**

Virginia Tech offers free wireless Internet to members of the media working the game. To be able to use this feature, you must have a wireless (802.11 compatible) card in your laptop, tested and configured prior to arriving. To register for this service, you are encouraged to sign up prior to arriving on game day, or in the press box or south end zone when you arrive. To obtain the URL, please contact Tommy Regan in Athletic Computing Services at vtacs@vt.edu. After registering, your e-mail address will serve as both your user name and password.

### **POSTGAME INTERVIEWS**

All postgame interviews take place in the June Oblinger Shott Media Center, located on the ground level of the south end zone. After a short cool-down period, Coach Frank Beamer will address the media on the podium, followed by four top players. When that session is completed, 4-5 of the remaining top requested players will meet with the news media after each home game. Media members with special player requests need to make those known prior to the fourth quarter.

A separate room, located directly across the hall from the Tech interview room, is available for interviews with the coaches and players from the visiting team. Directions to both interview areas will be available in the press box or through the Athletics Communications Office. Media access to visiting players will be determined by the visiting SID.

### THE ACC ON THE WEB

The ACC site on the Internet is available at www.theACC.com. The site contains current information on all facets of the Atlantic Coast Conference. In addition, in-game scores for football contests involving ACC teams will be updated in-progress. Please contact Mike Finn in the ACC media relations department for more information.

### **ACC MEDIA SITE**

CollegePressBox.com is the official media website for ACC football. Access and download weekly game notes, quotes, statistics, media guides and more for the conference and each of its 12 member schools throughout the season. Login information will be distributed to accredited media.

### **INTERVIEW POLICY**

Virginia Tech's coaches and players will be available throughout the season for interviews with members of the news media on Mondays and Tuesdays of a normal game week. It is important, however, that all requests for interviews be made through the Athletics Communications Office.

Interviews with players and assistant coaches (offense one day; defense the other) will be held in a 20-minute session after Monday's and Tuesday's practices (10 minutes for players; 10 minutes for coaches). Any media person wishing to come to practice and talk to a specific player or coach needs to contact the Athletics Communications Office before practice to get those requested on the master list. All requests for pre-practice interviews need to be submitted to Bryan Johnston by 1 p.m. You may call him at (540) 231-3387 or e-mail him at blj@vt.edu.

Players may be requested for features only before meetings on Mondays and Tuesdays if it can be arranged around the player's schedule. All phone interviews must be done before practice.

Monday's practices are closed to the media. On Tuesdays, the stretching and warm-up sessions, plus the first two periods are open to media and pro scouts. A 20-minute interview session will follow these two days for those who were requested before practice.

At no time will a player's phone number be given out and media are asked not to call, e-mail or contact the players or coaches through social networking websites (i.e., Facebook, Twitter, etc.) or ask for their contact information.

Meeting rooms, the weight room, training room, the coach's hallways and office are off-limits to media unless accompanied by a member of the Athletics Communications staff.

### BEAMER TELECONFERENCE

On Mondays during the season, Coach Frank Beamer will be available via teleconference for approximately 15-20 minutes. The interview session will begin at 11:40 a.m. Media interested in this opportunity are asked to call the Athletics Communications Office at (540) 231-6726 for the phone number.

# WEEKLY PRESS INTERVIEW SESSION

On Tuesdays prior to each Tech game, Coach Frank Beamer and selected members of the Tech team will be available to meet accredited media in the Shott Center, located in the south end zone. A light lunch will be served at approximately noon with 2-3 players going at 12:30 p.m., after the meal is served. Coach Beamer will begin his interview session at 1 p.m. All interviews will be held on the podium in the home interview room.

A video feed of Beamer, along with the players, is available both live and archived on hokiety.com.

### **TALKING TO COACH BEAMER**

The best ways to reach Coach Frank Beamer are on his Monday teleconference, his weekly press interview session on Tuesdays, on the ACC teleconference on Wednesdays or after practice.

Any additional requests should be made through Dave Smith at (540) 231-6726.

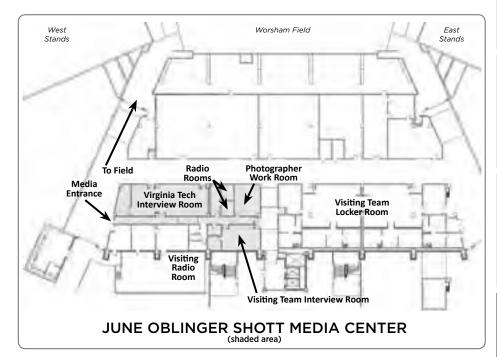
### **ACC TELECONFERENCE**

The ACC football coaches will be featured on a weekly teleconference, beginning on Wednesday, Aug. 28. The final teleconference, for the Virginia game, will be on Wednesday, Nov. 27. Each coach will be available for 10 minutes.

The teleconference number will be mailed to media members who cover Virginia Tech football. Members of the media can also secure the number and schedule by contacting the ACC office at (336) 851-6062.

### **SATELLITE FEED**

The ACC provides weekly feeds with highlights, along with coach and player interviews. Information is available through the ACC office.



# KEEPING UP WITH THE HOKIES

visit hokiesports.com

Virginia Tech's


OFFICIAL WEBSITE
is your one-stop
source for
information about
Hokie varsity sports





A FREE, WEEKLY ONLINE
PUBLICATION featuring quick updates
about athletics at Virginia Tech

**SUBSCRIBE AT hokie**sports.com



A **MONTHLY MAGAZINE** for continuing coverage of the Hokies' varsity sports



and television programs are available exclusively online via **HokiesXtra**, on **hokies**ports.com.





Connect with Hokie fans and Virginia Tech Athletics via our **FACEBOOK** and **TWITTER** pages

http://www.facebook.com/hokiesports https://twitter.com/hokiesports https://twitter.com/VT\_Football





# FACILITIES



